

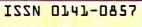
HOME-BREW SPECIAL

New Hands
Electronics
TCV/7 Kit
Transceiver
Built And
Tested by
G3RJV

Plus - Kits & Bits And Lots More!











The Removal TS-850S

Dlus

The New Ten-Tec Scout 555 Transceiver



KENWOOD PROUDLY ANNOUNCES THE TS-50S.

AN H.F. TRANSCEIVER
THAT DOESN'T MEASURE
UP TO ITS RIVALS.



If Kenwood's TS-50S wasn't the world's smallest H.F. transceiver, it would still be a mighty impressive piece of equipment.

Its maximum output of 100W, combined with 100 memory channels, gives its operators a versatility that other, bulkier H.F. transceivers struggle to match.

The multi-function microphone,

menu system and user-friendly "fuzzy logic" Direct Digital
Synthesiser makes it simple to operate on the move. And a host of features, from Advanced Intercept. Point to switchable AGC circuit, means that although the TS-50S is small, its performance is a big talking point.

Your local Kenwood specialist

dealer has the full technical story. So all that remains to add is the price: around £1000.

After all, the Kenwood TS-50S may be the world's smallest H.F. transceiver. But you don't need the world's biggest bank account to own one.

KENWOOD

JANUARY 1994 (ON SALE DECEMBER 9) VOL. 70 NO. 1 **ISSUE 1042**

> **NEXT ISSUE (FEBRUARY) ON SALE JANUARY 13**

9 **Guest Keylines**

Rob Mannion G3XFD steps down from the Keylines chair to make way for guest contributor Donna Vincent.

Novice Natter

Elaine Richards G4LFM dedicates her column to all Novice licensees - past, present & future.

Review -The Kenwood TS-850S HF Transceiver

Ed Taylor G3SOX takes a look at the well established Kenwood TS-850S.



Review -The Ten-Tec Scout 555 HF Transceiver

Peter Barville G3XJS tries out the newly-Introduced Ten-Tec Scout 555 1.8 - 28MHz transcelver



26 Kits And Bits

Tex Swann G1TEX explains where you can find those kits and building blocks for projects.

Review -The Hands Electronics TCV/7 CW Transceiver Kit

The Rev. George Dobbs G3RJV encourages you to have a go by trying out a transceiver kit from Hands Electronics.

30 Back To The Drawing Pin Board

Steve Ortmaver G4RAW has come up with a simple 7MHz receiver using his practical drawingpin board method.

Communications In The Red Zone

Adrian Knott C6KSN explains his rather novel approach to amateur communications using electromagnetic waves in the infra red zone.

Review - The Howes Communications ASL5 Audio Filter Kit

Tex Swann G1TEX has been busy building an Interesting filter kit from the C. M. Howes Communications range.

Static Control And The Constructor

Steve Best G6EJP looks at the causes and problems caused by static charges and provides tips on how to minimise the problems in your workshop.

Specifications -The Mysteries Explained

Ian Poole G3YWX unravels the mysteries of equipment specifications. He starts his series of articles by dealing with receiver selectivity.

Book Review

PW reviews The ARRL Handbook For Radio Amateurs 1994 fresh in from 'Stateside.

Special Offer

The Marine UK Radio Frequency Guide - on offer at a very special price.

Other Regular Features

- Advert Index
- 50 Antenna Workshop
- 60 Arcade, All PW Services under one roof.
- 61 Bargain Basement
- Broadcast Round Up 56
- 45 Bits & Bytes - The Computer In Your Shack
- 16 Club News
- 49 **HF Bands**
- 12 News '94
- 55 Packet Panorama
- Radio Diary 42
- 10 Receiving You Satellite Scene 53
- 46 Valve & Vintage
- 58 VHF Report

FRONT COVER ACKNOWLEDGEMENT

Our thanks for the 'home-brewing' background photograph go to Colin Bowen of Wander Ltd., - manufacturers and distributors of 'Geordie' home-brew kits. of Station Road, King's Langley, Hertfordshire WD4 8LJ. Tel: (0923) 266122. All other photographs by Tex Swann G1TEX.

COMING NEXT MONTH

Practical Wireless takes a step

back in time to the era of softly

illuminated dials and warm

cabinets with a Valve & Vintage

special

DON'T MISS IT!

Staff

NUARY

EDITORIAL & ADVERTISEMENT OFFICES Practical Wireless

Arrowsmith Court Station Approach Broadstone Dorset BH18 8PW (Out-of-hours service by answering machine)

CREDIT CARD ORDERS

(0202) 659930 (Out-of-hours service by answering machine) FAX (0202) 659950

Editor **Rob Mannion G3XFD Art Editor** Steve Hunt Layouts: Richard Gale Technical Projects Sub-Editor NG ("Tex") Swann G1TEX Production/News

Editorial Assistant

Zoë Shortland

Advertisement Manager Roger Hall G4TNT

PO Box 948 London SW6 2DS 071-731 6222 Cellphone (0850) 382666 FAX 071-384 1031

Advert Copy and Sales (Broadstone Office)

Lynn Smith (Sales), Ailsa Turbett (Production) (0202) 659920 FAX (0202) 659950

Copyright © PW PUBLISHING LTD. 1933. Copyright in all drawings, photographs and articles published in Practical Wireless is fully protected and reproduction in whole or part is expressly forbidden. All reasonable precautions are taken by Practical Wireless to ensure that the advice and date given to our readers are reflable. We cannot however guarantee it and we cannot accept legal responsibility for it. Prices are those current as we go to press.

Published on the second Thursday of each month by PW Publishing Ltd. Arrowsmith Court, Station Approach, Broadstone, Dorset BH18 BPW. Tet (0202) 659910, Printed in England by Southersprint (New Disself Ltd. Distributed by Seymour, Windsor House, 1270 London Road, Norbury, London SW15 4DH, Tet. 061-679 1899. Fax: 081-679 8997, Teles 8817945. Sole Agents for Australia and New Zealand. Gordon and Gorich Issail Ltd., South Africa. Central News Agency, Subscriptions (NLAND EZ), EUROPE CZ), OVERSEAS by ASP) CZS, payable to PRACTICAL WIRELESS, Subscription Department, PW Publishing Ltd., Arrowsmith Canton Station Approach, Broadstone, Dorset BH18 BPW. Tet. (0202) 659930, PRACTICAL WIRELESS is sold subject to the following conditions, namely that it shall not, without written consent of the publishers first having been given, be lant, resold, fixed out or otherwise disposed of by way of trade at more than the recommended selling price shown that or that it is all not be lant, resold, hised out or otherwise disposed of im a mutitated condition or in any unauthorised cover by way of Trade, or afficed to or as part of any publication or advertising, literary or pictorial matter whatsoever. Practical Wireless is Published monthly for 345 per year by PW Publishing Ltd., Arrowsmith Court, Station Approach, Broadstone, Dorset BH18 BPW. UK Second Class postage paid at Modisex. N.J. Postmaster. Send USA address changes to Practical Wireless is Published monthly for 345 per year by PW Publishing Ltd., Arrowsmith Court, Station Approach, Broadstone, Dorset BH18 PW. UK Second Class post



TECHNICAL BOOKS



A selection from our range of books for the repair trade

TELEVISION CHASSIS GUIDE. Full cross reference for all models Order MP-18. £5.95.

TELEVISION EQUIVALENTS Lists models which are the same Order MP-150. £5.95.

FAULT LISTS FOR TELEVISIONS.
Hundreds of specific faults for
dozens of different makes and
models.

Order MP-205. £6.95.

TELETEXT REPAIR MANUAL. Covers SAA range of boards. Order MP-38. £6.95.

TELEVISION REMOTE CONTROL CIRCUITS.

Dozens of Diagrams on many remotes.

Order MP-167. £10.00.

TV POWER SUPPLY CIRCUITS. Dozens of P.S. circuit stages. Order MP-219. £10.00.

SCART EUROCONNECTOR SYSTEM.

Comprehensive details of the system. Order MP-21. £3.00.

P.C. HARD DISC DRIVE REFERENCE MANUAL. Comprehensive Drive

Details.

Order MP-84. £5.00.

P.C. DIAGNOSTICS SOFTWARE.

Dozens of programs to aid you in diagnostics of PC's and Drives etc. 2 sets of 7 x 3.5" Discs per set. Set 1. Order MP-250. £12.50. Set 2. Order MP-251. £12.50.

VIDEO RECORDER AND CAMCORDER EQUIVALENTS.

Full Cross-reference guides.

Makes A-J. Order MP-217. £5.95.

Makes K-Z. Order MP-218. £5.95.

FAULT LISTINGS FOR VIDEO.

Lists Hundereds of Faults for dozens of makes and models. Volume 1. MP-206. £6.95. Volume 2. MP-228. £6.95.

VHS VIDEO RECORDER PRINCIPLES.

Detailed guide on how it works.

Order MP-58.

VIDEO TEST JIG.

Special cassette lets you operate

the machine in test mode. Order VTJ. £15.00.

VIDEO HEAD CLEANING KIT.

Special kit with comprehensive instructions on how to service heads.

Order VHCK. £4.00.

VIDEO RECORDER FAULTS.

Unique repair guide for beginners. Order MP-5. £3.95.

> WIRE ANTENNAS FOR H.F. OPERATORS.

THE aerial book for Amateurs. Order MP-243. £5.95.

TAPE
RECORDER
SERVICING.

Theory and circuits for repairs.

Order MP-201. £5.00.

TRANSISTOR RADIO REPAIR GUIDE.

Comprehensive servicing charts. Order MP-7. £2.50.

RECORD PLAYER SPEED DISC. Get your phonograph up to speed. Order MP-8. £1.00.

SWITCH MODE POWER SUPPLY I.C. TYPE TDA-4600.

Circuitry and operation explained.

Order MP-37. £6.00.

VOLTAGE REGULATORS, STABILISERS

& POWER SUPPLIES.
Identification and

specifications.

Order MP-9. £3.00.

CMOS DATABOOK.

Pinouts and circuits for 4000 series.

Order MP-10. £5.00.

TTL DATABOOK.

Pinouts and circuits for 7400 series.

Order MP-34. £5.00.

TRANSISTOR EQUIVALENTS.

Includes details on testing them. Order MP-24. £3.00.

OFFICE EQUIPMENT EQUIVALENTS.

Photocopiers & Fax machines covered.

Order MP-200. £6.00.

TELEPHONE CODE LOCATION GUIDE.

Find the Town from the Phone Code. Order MP-19. £4.00.

MANUFACTURERS EQUIVALENTS.

What makes are the same. Order MP-220. £3.00.



SERVICE MANUALS available for most equipment

Order TODAY using Access/Visa for immediate despatch. All orders plus £2.35 Post and Packing. (Overseas £5.00)

The above selection are just a few of the Hundreds of Unique Repair and Data Guides shown in our FREE catalogue - Yours for the asking.

Sent FREE with all orders or send 2 x 1st class stamps for your copy TODAY!

MAURITRON TECHNICAL SERVICES (PW)

47A High Street, Chinnor, Oxfordshire, OX9 4DJ.

Tel:- 0844-351694. Fax:- 0844-352554.





NEW IMAGE 5 7 8

We aim to give the best prices and will endeavour to match any competitors genuine offer. We stock the largest range of antennas and accessories in the UK.

ANTE	NNA ROTATORS	Sinc VAT
G-250	Yaesu Bell type Twist and switch control.	109.00
G-400RC	Yaesu Bell type Round meter 360 degrees	239.00
RC5-1	Create Bell type Round meter 360 deg. vari speed	255.00
RC5-3	Create Bell type 360 deg, van speed + preset	319.00
G-600RC	Yaesu Bell type Round meter 360 degrees	329.00
RC5A-3	Create Bell type 360 deg, vari speed + preset	625.00
RC5 B-3	Create Bell type 360 deg, vant speed + preset	939 00
G-800SDX	Yaesu Bell type 450 deg variable spd 43-90 sec/rev	395.00
G-1000SDX	Yaesu Bell type 450 deg variable spd 43-90 sec/rev	435.00
G-2700SDX	Yaesu H/D 450 deg vari speed 50-120 sec	819.00
G-400	Yaesu Bell type Meter control +/- 180 degrees	199.00
G-500A	Yaesu Elevation Meter calb +/- 90 degrees	245.00
G-5400B	Yaesu Azimuth & Elevation Dual Controller	469.00
G-5600B	Yaesu Azimuth & Elevation Dual Controller	539.00
ROTAT	OR HARDWARE	



IDEAL for 4M USE YAESU FTC-703/

66-74MHz 6 channel 3w Handheld Transceiver. Ideal for 4m packet use. Without crystals, Carr B.



40w 12 channel Mobile. Ideal for 4m mobile use. Without crystals. Carr D LIMITED QUANTITY

2M FM Handy



GS-050	Rotary Bearing Takes 1% mast	23.95
GS-065	Rotary Bearing Takes 2" mast	38.50
GC-038	Lower Mast Clamp for G-400, 600, 800, 1000	22.00
CK46	Rotary Bearing 1.5" - 2.5" mast	53.95
MCI	Lower Mast Clamp for RC5 senes	54.50



DIAWA PRODUCTS



and the same of th				
-			£	Carriage
CN101L		1.8-150MHz	69.95	В
CN 103LN		150-525MHz	79.95	В
CS201		Coaxial switch 2 way	17.50	A
CS201		GII Coanal switch 2 way	N27.5	0 A
PS120MIIA	PSU	3-15V Variable 9/12A	79.95	D
PS14011A	PSU	13.8V 12/14A	69.00	D
PS304 II	PSU	1-15V Variable 24A/30A	139.95	D
RS4 0X	PSU	1-15V Variable 32A/40A	189.00	D
LA2080H		W in 30-80W out	159.95	В
DLA80H		n 0.5-25W Input		
	auto sele	ct 80W 2m 60W 70cm out	385 00	C

ONLY £199 inc.

supplied c/w antenna and battery case

- * Frequency range 144 146MHz (130-170) expandable capability
- # 5 Watt output at 13.8V DC
- # Multi-function keypad
- # 20 memory channels
- # Dual watch
- * Pause and busy scan
- # 6 selectable tuning steps 5 50 kHz
- # High sensitivity
- # Battery save facility
- # RNB111, 7.2v, 600 MAh NICAD, £21.50
- # RNB112, 12v, 500MAh NICAD £39.95
- # Chargers available, £20-50 each

Amazing Value

Carr C



★ 150kHz - 30MHz

* Built in power unit

★ Built in automatic timer

★ All mode AM, FM, SSB, CW

★ Optional VHF converter

★ 12 channel memory ★ Direct entry keypad

LIST PRICE £659 SMC PRICE £499



See review in this issue

CARRI

Special Offers subject to availability Carriage B=£5.00 C=£7.50 D=£12.50 E=£16.50

South Midlands Communications Ltd, S.M. House, School Close, Chandlers Ford Ind. Est., Eastleigh, Hants SO5 3BY

Showroom + mail order 0703 251549 HQ showroom hours 9.30-5 weekdays 9-1pm Saturday Service Department Direct Line Monday - Friday 9am - 5pm (0703) 254247

2 year warranty on Yaesu, Icom & Kenwood transceivers

HQ Southampton (0703) 255111 Leeds (0532) 350606 London (ARE) (081) 9974476 Birmingham 021-327 1497 Axminster (0297) 34918 Chesterfield (0246) 453340

WATERS & STANTON

UK's LARGEST SELECTION

On-Glass Antennas

Models for: 2 metres **Dual Band** Scanners 30-1300MHz

Here's just what you want for the modern car. These antennas mount litmly on the glass suitace and come with intental matchine box and 13h of coax cable. You get low VSWR and no scratches on the car. Want to remove it? Just purchase the optional kit that enables the aerial to be safely removed and re-mounted with new disposable parts.

GM-144 2m	€29,95
PAO144-440 2m/70cm	£19.95
TGSP Scanner	£32.95

Order before 31st December and we'll send post tree Quote RNIB Advert

Ham Radio Catalogue

From the Super Store with all the stock, good prices and friendly staff.

Mail Order Code

Immediate despatch 24 Hour delivery on request Full Value carriage insurance 10 days option to return dinot satisfied 12 months parts and labour warranty No grey imports - just honest prices Free after sales help 3 tull time engineers Nobody beats our Service!

today. It's packed with informattern and details of our meduats. Simply SCATE through the pages to find what you want, lift up the telephone and quote your credit card number. We'll tell you on the rare occasion stat's not in stock and ask you if you want us to hold the order Look at our Mail Order Code. Can you risk dealing with anyboids else"

Cict your I RI E copy

WATERS & STANTON Radio Communications Catalogue

FREE!

Mark's Message.

By the time you read this Leicester will be over but I will still be here waiting for your calls for even more orders. You know how I like to sell so give me a call and let me do you a deal on any make of equipment you see advertised in this magazine. Latest news is our gift tokens. Ideal for presents etc. We can supply them for virtually any amounts and they can be exchanged by post, in our shops or at rallies. We have some particularly nice deals going on ht gear so let me know your needs and of course we are happy to offer part exchange. Take a look at the new TenTec Scout, it really is great value. The MFJ loop looks equally exciting. A complete hf antenna system in a loft which really works. We hope to have the new ALINCO DJ-G! Boy what a performer! Come and see it working. In fact why not come and pay us a visit. Free coffee and a decent aerial system to try your rigs out on. You'll be made very welcome. G0GBY



2m 30W Mobile for £59!

P335

This amplifier converts your 2m 1 M handheld into a 30W output mobile or hase system

- ★ 1.6W Input * Ideal for FM
- ★ 12dB power gain
 ★ SO-239/BNC plug
- 12-14V DC 74 x 50 x 24mm

This is a well made unit s have limited stocks at this projected viru have a full 12 months 1 K warrants. Ask us meely and we'll

ALINCO - - - factory fresh from the importers!



80 memories, 2 Watts on metads 5 Watts on 12V. But the unique feature is the Spectrum Display. The bargraph shows the strength of the signal you are receiving plus the strength of signals on. the 3 channels either side. Watch a spectrum displies of the activity as you une the band. It's the most amazing bandheld we mave seen

£479



DJ-180EB 2m Budget Class Rig 10 memories (Expandable)

Auto Power Off Scanning & wide-band Rx Rotary Control Ni-eads & Charger

You won't outchase a better quality rig at this price Derived from their commercial design, this rig is tough and reliable. Ideal as a second rig or/and appealing to those who don't want all the frills (and the expense). Get the adaptor and you can make it into a 5 Wart midbile And it 2 metres gets buring or goes quiet, you can always listen between 130MHz and 174MHz to pass the time

MFJ-1786 Hi-Q Loop



- * 6 Bands 10MHz-30MHz
- * Remove control
- * Fits in loft easily
- * 36" Diameter
- * 150 Watts

It works because we've been testing it ourselves! It fits easily through the average loft trap door. It's also weatherproof for outside and comes with mounting hardware for most plus control box and AC adaptor. Simply plug adaptor into 240V socket, connect it to control box and run a xoax cable between control box and loop. No other connection is necessary. The control box gives you slow and fast tuning plus built in VSWR and Power meter. A complete aerial system in one package.

Gives good low angle radiation for DX and some high angle for local work. Mount it vertically for DX and horizontal for local Performance is very similar to a dipole erected at a similar height. However, unlike a dipole, it still works well at low heights of only a few feet. Ideal for portable work. For the full information send today for the specification sheet.

DJ-580E 2M/70cms

Full CTCSS Wide-Band Rx 42 Memories **Full Duplex**

The DJ-580SP is the latest teature-packed handheld from ALINCO You get Al INCO sough engineering and excellent reliability. You even get AM airband regeive No conners have been out with the DJ 580SP and to add to its pedigree, it has been selected by many groups for RAYNI I operation. So doubt because of its auto repeater mode Cret the facts today and find out more about this lovely rig

DR-130E 2m Mobile



20 Memories CTCSS Encoder Compact size

50 Watts Output | Time Out Feature Channel or Freq. Display £359

This is the newest mobile rig to come from ALINCO and This is the newest mobile rig to come from ALINCO and with 50 Watts output it really does pack a punch. Its simple tront panel belies its many features yet making operation safer. You can switch hetween frequency display or channel numbers; nice for "on the moye" operation. Frequency control is by rotary control or up/down buttons on the mic. Repeater access is taken care of by the 1750Hz from with reverse repeater in an instant. And it you get tired of 2 metres you can always listen to the segment 130MHz - 17MHz. Everything you need to mount and operate the rig is supplied. Just connect 13,8V.

ELECTRONICS OF HAM RADIO PRODUCTS

0702 206835 or 204965

Ten-Tec Scout £589



SSB/CW 1.8MHz - 30MHz Capability!

- * 5 50Watts Output SSB/CW
- * Plug-in Band Modules (40m included)
- * Variable Xtal Filter 500Hz 2.4kHz
- * VSWR, Power & S-meter
- * Full Break-in * Built-in Speaker
- 100Hz resolution 12 Volt operation

Just arrived from USA. It's the cheapest HF rig with the famous Ten-Tee Pedigree. Just pay for the bands you want. Extra band modules £39.95. Measuring 2.5° x 7.25° x 9.75° it is ideal for mobile, base or portable. Only available direct from us. Plus a full 12 month UK backed warranty.

HF Rig Discounts!

- on most models.



Kenwood Icom Yaesu

We can give you a good deal. One that is fair to you, competitive, yet allows us to give you an honest warranty backed up by our own service department. We could shave another 5% off the price, send your rig back to the suppliers when it goes wrong and make all kinds of excuses why it is taking so long. That's not our way. We are here to serve you before, during and after your purchase. Call us old fashioned if you like. Better still call us on 0702 206835?

Price Crusher!

- * 20 Memories
- * 2 Watts Output
- * Wide-band Rx
- * Key-pad entry * Full scanning

ADI - 2m & 70cms Hand-helds

£199 (2m Version)



We've cut the price to the bone on these rigs. You get great value, guaranteed reliability and superb performance. Fully featured, these rigs are well recommended for the beginner or experienced user. You get two dry packs, one taking 4 AA cells, the other 6 x AA cells. The 70cms model is ideal for the NOVICE operator. By direct selling these we have been able to offer you the very best value. Includes aerial and belt clip. Ni-cads and chargers extra.

AD-145 2m model

£199

AD-450

70cms model

£219

EAR TALKER £29.95

Factory Direct Price

Combined ear-piece and microphone

Comes with P11 control box and clip. Models most modern hand-helds. Quote model when ordering

Mobile?

We used one with ichandheld and the quality was superh with low car more. The performance will amaze



WANTED

We want good clean modern used equipment and will pay cash or offer a part-exchange deal. Just telephone us for a quote.

DIAMOND VSWR Meters

The Best!



SX-100	L6 - 60MHz 3kW	£124.95
SX-200	1.8 - 200MHz 200W	£89.95
SX-400	140 - 525MHz 200W	£104.95
SX-600	1.8 - 525MHz 200W	£154.95

For details of the full range including the automatic

REVEX Power Checker LED display Power 0.3-5 Watts £34.95 BNC connector 20MHz - 1300MHz Just like Rubber Duck Amazing device. Just plug into any fidialheld. CB or cellular phone to read the power Levels are 0.370 S. L. 2.475W

MASPRO

The only ones you can mount vertically

without loss!

for FM Beams



144-WH5, 5 el. 2m	£29.95
144-WH8, 8 el, 2m	£39.95
435-WH8, 8 el. 70cms	£29.95
435-WM15, 15 el, 70cms	£44.95
KSR-80. Vertical mounting kit	£7 95

W9GR DSP Audio Filter £299



Cuts out almost all noise including power lines, statis ignition, lietrodynes etc. Pass bands down to 3011z and bands to sun Packet, RTTY and Amfor etc. Brings the wanted audio up and reduces the noise by several S points. It can make an SSB signal with band noise sound just like a local f M signal. Amazing device that has rocked the USA. It's not cheap at £299 but when you hear it you'll realise how much it can cirt down listening faligue

LED's are OUT!

OptoElectronics M1 10Hz - 2.4GHz £259.95

LED's are heavy on battery current and poor

in daylight The latest counter from Optical lectronics gives you a low current LCD display. This means low battery consumption, longer life between charges and 100/

visibility even in bright sanfight This latest counter from the leaders in the USA, is bristling with features. You get Amemories and a built in incroprocessor for Ofter out random noise and unstable signals. Only genuine signals are displayed. You get a bargraph signal strength meter and a choice of 6 gate times. Sensitivity peaks at 400nV so you can read to frequencies at distance no other counter can match! You also get free AC charger and relescopic antenna. Available

MFJ-1278 Data Controller 10 Modes World Leader



The most advanced and best value product of its kind on the market. Ideal for TX or just receive, you will be embralled lot days with the capabilities of this item. All you need to add or an IRM PC, receiver or transceiver, and software. Most modes an INCPC, Teceiver of transcriver, and software Most mode can be operated using shareware of MEJ-1284 pack at 229 95. Fin Fax & SSTV son need the 1289 software pack for £09.95. Come and see our dento unit in action. There's fors of activity (14 065-14,000) and data comes through at speeds faster than son can type' I ven when signals are weak. All in a narrow bandwidth that even 250Hz filters can pass.

1kW 50 Ohm Load £39.95! MFJ-250X

Just fill with transformer on cegetable of and Sou trace a really robust load. IMHz aboMHz with SO-239. Will writisfund



Special Yupiteru Purchase

MVT-5000 Scanner £229.95

25MHz - 550MHz 800MHz - 1300MHz IM - FM

We've managed to partellase the last production run of this receiver at a special price if all coverage of all the popular ghannels including the full aresult marine and from bands etc Compare the cost of its competitors! This is a fully specified scanner that comes from the most respected name Yupiterii. 100 memories and a highly sensitive receives

Includes ni-cads AC charger 12v Cigar lead



Head office: Retail and Mail Order: 22 Main Road, Hockley, Essex SS5 4QS.

Tel: (0702) 206835/204965. Fax: 205843 Retail only: 12 North Street, Hornchurch, Essex. Tel: (0708) 444765





S.R.P. TRADING

WARNING!

Your scanner is only as good as your antenna

SKY SCAN Magmount MKII

For improved performance, wide band reception, 25 to 1300MHz. Comes complete with protective rubber base. 4m RG.58 coax cable and BNC connector. Built and designed for use with scanners.£24.95 + £3.00 p&p



SKY SCAN TOP PERFORMER IN INDEPENDENT TEST!

BOOKS

Shortwave Confidential Frequency List 0-30MHz	.29.99
VHF/UHF Scanner Frequency Guide 26MHz-12GHz.	£9.95
Marine Frequency Guide	£4.95
VHF/UHF Airband Guide	£6.95
Shortwave Communications	£8.95
Scanners, 2 by Peter Rouse	210.95
Flight Routings Guide Book	£5.95

SKY SCAN V1300 Antenna

Most discones only have horizontal elements and this is the reason that they are not ideal for use with a scanner. Most of the transmissions that you are likely to receive on your scanner are transmitted from vertically mounted antennas. The Sky Scan V1300 discone has both vertical and horizontal elements for maximum reception. The V1300 is constructed from best quality stainless steel and aluminium and comes complete with mounting pole. Designed and built for use with scanners. £49.95 + £3.00 p&p

SKY SCAN Desk Top Antenna Model Desk 1300 Built and designed for use with scanners, Coverge: 25 to 1300MHz. Total height - 36ins - 9ins at widest

point. Comes complete with 4 metres of RG58 coax cable and BNC connector fitted.. Ideal indoor - high

performance antenna and can also be used as a car antenna when your car is static. REMEMBER YOUR SCANNER IS ONLY AS GOOD AS YOUR ANTENNA £49.00 + £3.00 p&p

NEW THIRD EDITION UK SCANNING DIRECTORY Essential for all Scanning Enthusiasts Price £16.95 p&p £2.75





SONY **ICF 2001D**

0.1-30MHz All mode Incl SSB+FM+AM



200 Memory Channels

MVT 7000

Handheld

8-1300 MHz

100kHz-

1300MHz

ROBERTS RG818 Multimode Cassette Radio



Receiver 87.5-108 MHz 150-519KHz 1.621-29.999MHz



VT 225

Receiver

108-142MHz

222-391MHz

1495-160MHz

The Worlds first

dedicated civil/military

We are closing on Fri 24th, Sat 25th & Sun 26th. We are open on Mon 27th to Fri 31st & On Mon 3rd January.

Christmas Sales Line

Tel: 021 460 1581



PRO-43

200 Channel Scanner 10 Monitor Channels



PRO-44 50 Channel Scanner 66-88, 108-136-975(AM) 137-174, 380-512MHz



PRO-46

100 Channel Scanner 66-88, 108-136.975(AM)



MVT 7100

Specifications

- NFM / WFM / AM / LSB USB 530 KHz 1650 MHz 1000 memory channels 500 search pass frequencies
- 10 search bands 30 channels per sec. scan speed 12v d.c. or 4 x AA power supply Back-lit l.c.d. & buttons RING FOR VERY SPECIAL PRICE



SANGEAN ATS 803A

SPECIAL OFFER £129.95

AOR AR1500EX

New Enhanced Model 500KHz-1300MHz NFM, WFM, AM + SSB.

incl. FREE power supply worth £15



RING FOR JANUARY'S BIG DISCOUNTS

Use your Credit Card for same day despatch



Mail Order: SRP Trading, Unit 20, Nash Works, Forge Lane, Belbroughton, Nr. Stourbridge, Worcs. Tel: (0562) 730672. Fax: (0562) 731002



Friendly Service Alan Hooker Radio Communications

0302 325690



42 Nether Hall Road, Doncaster DN1 2PZOpen: Monday-Saturday 10-5pm Closed Thursdays



As one of the few remaining independent retailers, we may not be part of a chain but we are still big enough to be a main agent for all the leading brands.

We are big enough to have it, but small enough to care.

Remember you are calling the man himself.

We have Icom, Kenwood & Yaesu log books & mugs NOW IN STOCK!!

Communications Centre (Photo Acoustics Ltd.)

TWO-WAY RADIO ● AMATEUR RADIO ● AUDIO VISUAL ● SALES & SERVICE 58 High Street, Newport Pagnell, Bucks MK16 8AQ. Tel: (0908) 610625 FAX: (0908) 216373

LOWEST PRICES

MAIL ORDER

LOWEST PRICES

KENWOOD

TS-950SDX	HF Transceiver with auto ATU,		Can
	DSP,150W	£3419.95	E
TS-850SAT	HF Transceiver with auto ATU	£1664.95	D
TS-850S	HF Transceiver without ATU	£1529.95	D
TS-450SAT	HF Transceiver with auto ATU	£1394.95	D
TS-450S	HF Transceiver without ATU	£1259.95	D
TS-690S	HF Transceiver with 6 metres (50W)	£1394.95	D
TS-50S	HF Mobile Transceiver, 100W	€899.95	D
TS-140S	HF Transceiver without ATU	£809.95	D

Speech Synthesizer for R5000

VHF/	UHF Transceivers	.61	
TS-790E	All Mode Triband Base Station,		
	2m/70cm fitted, 23cm option	£1664.95	D
TR-751E	All Mode 2m Mobile		
	Transceiver, 25W	€692.95	D
TR-851E	All Mode 70cm Mobile		
	Transceiver, 25W	£746.95	D
TM-241E	2m FM Compact Mobile		
	Transceiver, 50W	£341.95	D
TM-441E	70cm FM Compact Mobile		
	Transceiver, 35W	£368.95	D
TM-531E	23cm FM Compact Mobile		
	Transcerver, 10W	€449.95	D
TM-702E	2m/70cm FM Compact Dual Band		
	Mobile Transceiver, 25W	£494.95	D
TM-732E	2m/70cm FM Compact Dual Band		
	Mobile Transceiver, dual receiver	£620.95	D
TM-742E	FM Tri-Band Mobile 2m/70cm fitted,		
	10m/6m/23cm ontions	£746.95	D

VHF/	UHF Hand Portable Iran	sceive	15
TH-28E	2m FM Hand Portable Transcelver wit	h	
	PB • 13 Battery	£269.95	C
TH-48E	70cm FM Hand Portable Transceiver		
	with PB-13 Battery	£310.45	C
TH-26E	2m FM Hand Portable Transceiver		
	with PB-10 Battery	€224.95	C
TH-78E	2m/70cm Dual Band FM Hand		
	Portable with PB-13 Battery	£440.95	C
	A123A6		

	NEW		
TH-22E	2m FM Hand Portable, 5W		
	output with 9.6v Nicad	£239.95	C
TH-42E	70cm FM Hand Portable. 5W		
	output with 9.6v Nicad	£269.95	C

SECONDHAND	C	arr
Kenwood R5000 HF receiver	£799.00	D
Trig TS-430S HF Transceiver	€649.00	D
Icam IC-229A 25w 2m mobile	£199.00	D
Alinco DJ-580E Dualband hand-held	£349.00	D
Yaesu FC-707 antenna tuner	00.083	D
Yaesu FP-707 power supply/speaker	290.00	D
Yaesu FT-480R 10w 2m multimode	£269.00	D
Yaesu FT-707 HF transceiver	£290.00	D
Standard C78 70cm multimode	£289.00	D

V	Δ	E	S	TT
		النال		

w/MH-188 Hand-held Microphone	£3079.50	E
100W HF All Mode Transceiver (AC)		_
Built-in Automatic Antenna Tuner		
w/AC Power Supply		
w/MH-1B8 Hand-held Microphone	£1935.50	E
100W Compact HF All Mode Transce	iver	_
Built-in Automatic Anethna Tuner		
w/MH-1B8 Hand-held Microphone	£1320.00	D
	100W HF All Mode Transceiver (AC) Built-in Automatic Antenna Tuner w/AC Power Supply w/MH-188 Hand-held Microphone 100W Compact HF All Mode Transce Built-in Automatic Anetnna Tuner	Built-in Automatic Antenna Tuner w/MH-188 Hand-held Microphone 100W HF All Mode Transceiver (AC) Built-in Automatic Antenna Tuner w/AC Power Supply w/MH-188 Hand-held Microphone £1935.50 100W Compact HF All Mode Transceiver

	*FM Unit Optional	£792.00	[
FT-747	100W Cost-effective HF Transceiver w/Narrow CW filter		
	w/MAH. 109 Hand-hald Microphone		

100W Compact HF All Mode Transceiver

FT-840

£42,95

	'FM Unit Optional	£746.00	(
FT-650	24/28/50MHz All Mode Transceiver	13.8v DC)	
	w/MH-1B8 Hand-held Microphone	£1259.00	0

CT 726D	ANACOUAT AD Made Tennessee	-
FT-736R	VHF/UHF All Mode Transceiver	
	w/144MHz and 430MHz Modules	
	w/MH-1B8 Hand-held Microphone	
	FORMS - 44000401, 44-4 to	

£1529.00 D

HF500W Linear Amplifier. Supplied w/connection cable for FT-757GX

FT-5200	144MHz-50W/430MHz-35W Mobile Transceiver w/MH-26D8 Hand Microphone w/Tone Button w/Quick-Release Mobile Bracket	
	Built-In Antenna Duplexer	2585.00
FT-5100	144MHz-50W/430MHz-35W Mol	bile Transceiver

CT 0400U	* AARALIa FOIN Stabila Taranahara		_
	Built-in DTMF Pager Unit	2566.00	(
	Built-in Antenna Duplexer		
	w/Qulck-Release Mobile Bracket		
	w/MH-26D8 Hand Microphone w/To	ne Button	

	w/Mobile Bracket	€350.00	D
FT-7400H	430MHz-35W Mobile Transceiver w/MH-26G8J Hand Microphone		_
	w/Mobile Bracket	£449.00	D

w/MH-26G8J Hand Microphone

T-690RII	50MHz 2.5W All Mode Transceiver		
	w/FBA-8 Battery Case for 9 x "C" cells		
	w/MH-10E8 Hand Microphone		
	w/YHA-14A Rubber Flex, Antenna		
	w/FTE-2 1750HZ Tone Burst Oscillator		
	w/Shoulder Belt	£449.00	(

FT-290RII	144MHz 2.5W All Mode Transcelver		
	w/FBA-8 Battery Case for 9 x "C" cells		
	w/MH-10E8 Hand Microphone		
	w/YHA-6 Telescopic Loaded Whip Antenna		
	w/FTE-2 1750Hz Tone Burst Oscillator £449.00	0	
EDG-100	50kHz-20 MHz Communications	_	

Receiver (OC) w/o AC adaptor £479.

COM

HF TR	ANSCEIVERS	
IC-781	HF All Band, General Coverage Receiver, Bullt-In ATU and PSU,	Carr.
	Spectrum Scope £4395.00	E
IC-765	HF All Band, General Coverage Receiver,	
	Built-In ATU and PSU £2635.00	E
IC-729	HF/6m All Band, General Coverage Rx. 12v	
	£1166.00	D
IC-728	HF All Band, General Coverage Rx, 12v	
	\$895.00	D.
IC-707	HF All Band, General Coverage Rx, 12v	
	\$2805.00	D

		2805.00	D
144MH	lz		
IC-21E	2m FM Hand Portable Inc Nicad/Charl	per	
		£251.00	D
IC-2SRF	2m FM Hand Portable + Wideband Rx		
		£413.00	D
IC-P2E	2m FM Hand Portable inc Nicad/Char		_
		\$260.00	D
IC-P2ET	2m FM Hand Portable inc Nicad/Charg		
		\$269.00	D
IC-2GE	2m FM Hand Portable inc Nicad/Charg		
		£305.00	D
IC-229E	2m FM Mobile, 25W, 20 Memo, 12v	£323.00	D
IC-229H	2m FM Mobile, 50W, 20 Memo, 12v	£359.00	D
IC-275H	2m Transcelver, SSB/FM/CW, 100W 1	2v	
		£1250.00	D
			_

430MH	Z	
IC-41E	70cm FM Hand Portable inc Nicad/Charger	
	£269.00	D
IC-4SRE	70cm FM Hand Portable + Wideband Rx.	
	2440.00	D
IC-P4E	70cm FM Hand Portable inc Nicad/Charger	
	£292.00	D
IC-P4ET	70cm FM Hand Portable inc Nicad/Charger	
	£310.00	D.
IC-449E	70cm FM Mobile, 35W, 20 Memo, 12v	
	£382.00	D
IC-475H	70cm Transceiver, SSB/FM/CW, 75W, 12v	
	£1484.00	D

DUAL-E	BAND	
IC-W21E	2m/70cm FM Hand Portable inc Nicad/Charger £395.00	D (
IC-W21ET	2m/70cm FM Hand Portable inc Nicad/Charger £440.00	D D
IC-X2E	70/23cm FM Handportable inc Nicad/Charger £512.00	D
IC-X21ET	70/23cm FM Handportable inc Nicad/Charger £535.00	D
IC-3230H	2m/70cm FM Mobile, 45W/35W, 30 Memo, 12V £625.00	
IC-2410E	2m/70cm FM Mobile, Dual Watch, 25W 36 Memo, t2V £611.00	D

RECEIV	ERS		
IC-R9000	100 kHz - 2 GHz Receiver, CRT D	isplay	
		£4356.00	E
IC-R7100	25 - 2000 MHz Receiver	£1255.00	D
IC-R100	Wideband Receiver	£566.00	D
IC-R72E	General Coverage Receiver		
	with Stand By Battery	£773.00	D
IC-R71E	General Coverage Receiver	£953.00	D
IC-R1	Handportable Receiver	£355.00	C

IC-NI	nanoportable neceiver	1333.00	C
MULTIE	BAND		
IC-970H	Multiband All Mode Transceiver, 12V	£2332.00	D
IC-UXR96	Wideband Rx Unit	£325.00	В
IC-UX97	1200MHz Band Unit	£789.00	В
IC-UX98	2.4GHz Band Unit	£1359.00	8
IC-901E	Multiband FM Mobile, 2m/70cm std.	12V	
		£742.00	D
IC-UX19	28 MHz Band Unit, 10W	£225.00	В
IC-UX59	50 MHz Band Unit, 10W	£225.00	В
IC-UXS92	144 MHz SSB Band Unit	£269.00	В
IC-UXR91	WideBand Receive Unit	£269.00	В
IC-UX129	1.2GHz Band Unit, 10W	£395.00	В
IC-A1E	2m/70cm/23cm FM Handportable		
	inc Nicad/Charger	£683.00	C



AUTHORISED AGENTS FOR KENWOOD, ICOM, YAESU & ALINCO. FULL SERVICE FACILITIES AVAILABLE

SPEND UP TO £1,200 INSTANTLY WITH A PHOTO ACOUSTICS LTD. CREDIT CHARGE CARD

PART EXCHANGE WELCOME, ASK FOR KERRY G6IZF OR ANDY G4YOW

RETAIL SHOWROOM OPEN MONDAY - FRIDAY 9.30 - 5.30, Saturday 9.30 - 4.30

Goods normally despatched within 24 hours. Please allow 7 banking days for cheque clearance. Prices correct at time of going to press - E&OE



Guest Keylines -Donna Vincent News & Production Editor PW

As promised in the December 1993 'Keylines' Rob Mannion G3XFD has stepped aside from writing this column for this month and next. This month it is my turn to 'Guest' in the Keylines chair.

Firstly, let me introduce myself. I am Donna (Toad) Vincent, News & Production Editor for PW. This means that as well as looking after the News and Production on the magazine, I have the task of keeping both Rob G3XFD and Tex G1TEX in line, which is the hardest part of my job!

Many of you, who I've had the pleasure of meeting or talking to over the telephone have asked why I



have the nickname of 'Toad'. The nickname came about because of Rob's eating habits. As a lot of you know Rob is a little on the large side with a rather healthy appetite and at one time in the editorial office we had a tuck shop run by Elaine Richards G4LFM. One day Rob, who was supposed to be on a diet, asked me to go and buy him a bar of chocolate. Now Elaine knew that Rob was meant to be dieting and after watching me deliver the chocolate to him, promptly threatened to tell his wife! It was at this point that Rob turned to me and said "You're a real Toad, fancy telling Elaine it

was for me", and that was it, the name stuck and has been with me ever since, along with the various Toad items which include a mug with a resident toad. So that's the story of my 'Toad' nickname, it's not because I have webbed feet!

Another editorial mystery that I've been asked to explain is why Rob takes forever to answer the letters that arrive at the PW offices. The reason for the delay in letter answering is that Rob tends to know a lot of people, places and train stations and if you fall into any of these categories your letter is likely to be on the personal reply pile of letters.

This means that not only will you get an answer to your query but a chatty letter with Rob explaning any connections he has with you or your area! Of course we do try to reply to letters as soon as possible but the sheer volume of mail we receive, added to the fact that we are trying to stick to our publishing schedules, all adds to the backlog. So please bear with us.

Finally I would like to on behalf of the PW team wish you all a Merry Christmas and a Happy New Year and who knows, as I am currently studying for my RAE maybe I'll work some of you on the air in years to come.

Next month PW's Technical Projects Sub-Editor, Tex Swann G1TEX takes over the Keylines

Our Donna

COMPETITION CORNER Spot The Difference

Mark the ten differences between the two cartoons, showing Donna 'Toad' Vincent in our Editorial Office in Broadstone, as visualised by our 'tame' cartoonist John Worthington GW3COI.

FIRST PRIZE: 1 YEAR SUBSCRIPTION OR £20 BOOK SERVICE VOUCHER.

SECOND PRIZE: 6 MONTH SUBSCRIPTION OR £10 VOUCHER.


☐ SUBSCRIPTION

☐ VOUCHER

Name
Address
A CONTRACTOR OF THE CONTRACTOR
(

Send your entry (photocopies acceptable with corner flash) to: Competition Corner, Spot The Difference Competition, January 1994, PW Publishing Ltd., Arrowsmith Court, Station Approach, Broadstone, Dorset BH18 8PW. Editor's decision on the winner is final and no correspondence will be entered into. Entries to reach us by Friday 21 January 1994.

GOOD LUCK!





SOMPETITION 199

RECEIVING

STAR LETTER

Practical Wireless Rediscovered

Dear Sir

I was pleasantly surprised to discover your address recently, and to learn that *PW* is very much alive!

Throughout most of the 1960s and the mid 1970s, when I was employed in the Far East, I used to eagerly await my copy of PW each month, and I must say, I was never disappointed by the quality of its contents.

However, having moved to California in 1978, I must regretfully admit that I lost touch with *PW*, which was if I remember correctly, undoubtedley one of the best publications, for enthusiast and professional alikel

Having said that, I would like to add, this serendipitous discovery of your address has prompted me to want to resume my subscription to PW. Therefore, I would appreciate very much if you would kindly let me know how I may set about doing this with economy and despatch!

If I am not asking too much of you Sir, I would also like to take this opportunity to find out how best I can lay my hands on a copy of PW that had a project titled 'World's Smallest Radio' based on the Ferranti ZN414 a.m. i.c. (I believe it was sometime between 1973 and 1976). I shall be indebted to you, if you would let me have a back copy of this issue or a reprint of this particular project or even just a photocopy of this article.

I have hunted high and low here in the USA for back copies of *PW* and particularly a copy of this issue, but alas, to no avail! I am looking forward to my next copy of *PW* and let me thank you in advance for your co-operation. Long live *PW*!

Mark Rasiah California USA

Editor's comment: After a plea written in those terms Mark...who could refuse! I'm pleased to say that by the time PW is in print, you should have your ZN414 circuit from the magazine in question. Strangely enough, we have a project using the ZN414 coming up later in 1994, the marvellous little t.r.f. i.c.s can still provide a very useful service and make excellent little portable receivers.

Self Training

Dear Sir

With reference to the letter from Colin Kendrick GOSTW in the July 1993 issue of *Practical Wireless*, when it comes to hobbies, the important thing is not to take them too seriously. But, where amateur radio is concerned, surely we must pay at least passing attention to the 'self training' aspect stipulated in our licence.

Of course we can't all drone on about radio all the time, but the letter from Colin Kendrick really takes the cake!

Trivia quizzes, crosswords, bingo? Surely these belong more in

the local pub or on CB than on our valued amateur bands? What is happening to our hobby - hardly anyone makes anything anymore, very few talk about radio, and now Mr Kendrick advocates the playing of silly games on the air. Far from 'use it or lose it', it will soon be a case of 'abuse it then lose it'.

I can only comfort myself with the thought that this kind of 'operator' usually doesn't last long before returning to CB, which is after all, where this type of rubbish belongs.

There! I've said it. Now wait for the reaction!

Andy Howlett G1HBE Cheshire

Scottish Complaint

Dear Sir

It is not all that often that I feel the need to write to PW and complain, but on this occasion, I feel that I must.

With reference to Club News, *PW* March 1993, pages 19 and 20 and *PW* April 1993, pages 16 and 17. Why are the Scottish Clubs all lumped together under the general heading of 'Scotland'?

All the other British Clubs are listed under their counties, so why treat Scotland differently?

Why put Aberdeen (Grampian), Dundee (Tayside), Stirling (Central) and Wigtownshire (Dumfries and Galloway) under a Country and not a County/Region heading?

I noticed in the March edition that the Wigtownshire club was mentioned twice, once under 'Scotland' and once (correctly) under Dumfries and Galloway.

I have also noticed that in previous editions of *PW*, the Dundee Club was the only club to be wrongly headed. I suppose there might be room for confusion with the Club in Tayside and the Secretary's address in FIFE!

It has always been a pleasure to read PW and it's a pity to spoil it with something like this.

Wallace Shackleton GM0GNT Tayside

Editor's reply: Sorry to cause offence Wallace. It's all down to a question of space, and as the former GM3XFD (Ross-Shire, Highland Region) you'll appreciate I know the geography and administrative areas of Scotland well. We'll try our best to avoid the problem in future.

Standard Of Operation

Dear Sir

I have been an avid listener since 1953 when I was six. Over the years I have noticed that as the RAE becomes easier, the standard of operation drops.

Almost every time I tune in, I hear somebody causing somebody else problems. I think that in this present time with the use of computer controlled rigs, it should be possible to

give the make, model and serial number of a high speed data burst which could be after every transmission, my problem transmission could then be traced easier.

What is the opinion of your readers?

G. Bramwell Greater Manchester

Second Childhood

Dear Sir

I am 84 and therefore in my second childhood...and harking back to my first. What has this got to do with Wireless?

Well, in those far off days I used to listen to Daventry, Eiffel Tower and the BBC...on a crystal set.

Now I am wondering if it is possible to recreate such a set and whether it would receive f.m.?

If so, are there any ancient firms that have still got the parts necessary and give guidance regarding coils and condenser values?

If you don't know, could I put a small advert in that might ring a bell - in somebody's attic!

There is no Mr Raymond in Lisle Street now but perhaps your files go back to those days - I seem to remember *Practical Wireless* and certainly *Popular Wireless* and *Wireless World*, the last was my guide to valve sets.

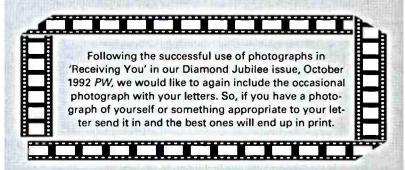
Gerald Carr London

Editor's reply: Various 'vintage style' wireless sets, with modern receivers are available now Gerald, particularly in London. However, I've no doubt readers might have some other ideas for you.



Send your letters to the editorial offices in Broadstone. They must be original, and not duplicated in any other magazine. We reserve the right to edit or shorten any letter. The views expressed in letters are not necessarily those of *Practical Wireless*. The

Star Letter will receive a voucher worth £10 to spend on items from our Book or other services offered by *Practical Wireless*. All other letters will receive a £5 voucher.



Lucrative Source Of Income

Dear Sir

Rallies: Is this the right word to call what now has become a lucrative source of income to fund many of our clubs?

They are certainly a far cry from those of the late 1950s and early 1960s, but of course, it is only we of the long teeth that have those memories.

Gone are the top band mobiles with their home-brew rigs and aerials, some even with a top band horizontal on the roof! Now replaced, alas, with a slick

commercial 114 or 430MHz mag mount complete with black box. Amateur Radio?

For all practical purposes, I think the word mobile can now be deleted from these so called rallies. In fact, why not just call them 'markets' for this is what they have degenerated into.

Toys, trinkets and toffee among other things now being on sale. Profit seems to be the driving force, entrance fees, unthought of in the 1950s, are now being pushed up and up, but the last straw is this never ending quest for profit in the charging, to put items on the Bring & Buy stall. If the item remains unsold, then you lose the £1 or whatever it was to enter it in the first place.

Very few events cater for the comfort and well being of their visitors. It is becoming very difficult to find a suitable place in which to relax and chat with friends. A family outing? Totally out of the question, unless they are all in the rugby business!

Of the many events which I get to in the year in this Northern territory, one stands out for its friendly and comfortable atmosphere, the QRP Mini Convention at Rochdale. The promoters here have got their priorities right. Others please notel

I suppose these alleged Rallies serve a purpose, but we are living in a fast changing world and I am afraid that hoping for past memories to once again come alive is wishful thinking.

Let us hope therefore that organisers of the future will be more thoughtful and caring for their many visitors, who, after all, are the ones that keep the show on the road.

J. G. Openshaw G2AYG Lancashire

June And July Practical Wireless

Dear Sin

I have been meaning to write and congratulate you on the two latest issues of *PW*, namely the June and July issues. Although I hold a Class A licence, I confess at not using the mode of c.w., preferring to use 'phone. But the special c.w. issue and the fact that it came out close to National Field Day has made myself (and at least one other Class A to decide to get our speed back to NFD level). I also know of at least one Class B who also wants to get the c.w. for next years NFD.

I also enjoyed the QRP issue as I am a member of the G-QRP Club and I now find that the block of flats where I live has a piped TV system and I now find that I am breaking through, (along with p.m.r., 27MHz etc., signals), so I have built a 50dB switched attenuator, in 1dB steps, which goes between the final and drive so reducing power from 100W to approximately 10mW, so I am, able to work h.f. still.

I am not able to run outside antennas and I am looking forward to reading the next *PW* 'special' issue on antennas, which might give me some ideas. I am currently running a home made trapped dipole run dog-legged around the loft with separate dipoles for 14, 21 and 28MHz from the same feeder as I was not happy with the v.s.w.r. on those bands. I am looking for an aerial which would work, reasonably on all bands so therefore maybe a multi trapped dipole?

Finally, has PW considered 'sponsoring' a low power c.w. event on h.f. to increase the usage of c.w. by Gs on h.f. and to get us lowly people lacking in confidence in using the key?

Anyway, keep up the good work and maybe I may have a c.w. QSO with you.

Chris Baker G4LDS

Essex

Editor's reply: We're pleased you enjoyed the June and July issues Chris. The QRP h.f. idea is also interesting. Other readers' comments are welcomed! Send in your news, photographs and product information to Donna Vincent at the editorial offices in Renadstone

Coming Soon - New Mainline Catalogue

Mainline Electronics, the largest broadline component distributors in the UK, have recently informed PW that they are currently preparing their new catalogue.

The new 128-page cataloque will contain components from Avantek, Hewlett Packard, Watkins Johnson and ITT Selectro to name a few. There will also be new v.h.f/u.h.f. transverters, 10GHz transverters and 1691 Meteor Satellite kits available.

Watch this space for more details on the New Mainline Catalogue.

Ten-Tec Revival

Waters & Stanton Electronics have, as a result of the recent Ten-Tec revival, available a video produced by the manufacturers. The video contains a ten minute introduction to the Ten-Tec brand, as well as a demonstration of the functions and facilities of their top range Omni VI transceiver.

Waters & Stanton feel that the video would be ideal for radio clubs to borrow to show to their members. Any club that would be interested in borrowing a copy of the Ten-Tec video should get their secretaries to send a self addressed label to Jeff Stanton at Waters & Stanton Electronics, 22 Main Road, Hockley, Essex

SS5 40S.

The 1993 Practical Wireless 144MHz ORP Contest

Steve Clements G1YBB from the Hereford VHF Contest Group GW1VDF/P, overall winners of the PW 1993 QRP Contest, is pictured being presented with the special prize of a Cushcraft 144MHz antenna by Mike Ellis (left), Specialist

Antenna Systems and contest adjudicator Dr. Neill Taylor G4HLX (right). The presentation took place at the 1993 Leicester Amateur Radio Show on October 30.

The Oldham Radio Club, runners up in the 1993 contest, were also present at the show represented by Steve Crane G0KUY. Steve was presented with the runners up prize of a Portable Battery Pack donated by Bob Keyes GW4IED of Key Solar Systems.



Howes ATU Kit

Dave Howes G4KQH has recently informed PW of his latest kit, the CTU150, added to the C. M. Howes Communications range.

The Howes CTU150 antenná matching unit kit has been designed for use with h.f. transceivers running up to 150W PEP. The unit covers 1.8 - 30MHz by using 12 switched inductance settings and two wide-spaced tuning capacitors in a 'T match' configuration.

All the a.t.u. components are mounted on a glass-fibre printed circuit board, which is screen printed with the part locations to aid accurate assembly. Howes can also supply an optional hardware pack, the HA150R, consisting of an aluminium case with printed and punched front panel, plus knobs and coax sockets to accompany the kit.

The CTU150 kit costs £49.90 plus £1.50 P&P and the HA150R hardware pack costs £16.90 plus £4 P&P and both are available from C. M. Howes Communications, Eydon, Daventry, Northants NN11 6PT. Tel: (0327) 60178.





Rexon Handy Transceiver

South Midlands Communications Ltd... have introduced the

Rexon handy transceiver to their range of products. The Rexon is manufactured by the Rexon Technology Corporation in Taiwan and is available for 144 or 430MHz operation.

The RL-102 features include 20 memory channels, 5W output, selective tuning steps from 5 50kHz. There's also a back light keyboard, multi-fuction l.c.d. read-out and tone and code squelch.

South Midlands Communications have an introductory offer on the RL-102, for a limited time the transceiver is available for £179 including VAT (normal selling price £199).

For more details contact South Midlands Communications Ltd., S. M. House, School Close, Chandlers Ford Industrial Estate, Eastleigh, Hants SO5 3BY. Tel: (0703) 255111.

Crash Course

Just as PW was going to press we received details of a 12 week Radio Amateur Examination crash course being run in Nottingham. The course starts on Thursday 6 January 1994 at the Arnold & Carlton College, Nottingham in preparation for the May RAE examination.

For more details contact the course tutor. Alan Lake G4DVW on (0607) 382509.

Jaytee To Distribute Vågårda Radio Antennas

Jaytee Electronic Services, who are based at Herne Bay in Kent have recently been appointed sole UK distributor for the Vågårda Radio AB, Sweden, range of v.h.f/u.h.f antennas.

The antenna range available consists of dipoles and yagis for the 50, 144 and 430MHz amateur bands. The antennas are manufactured from aluminium and are resistant to salt water, with all attachments being made from non-corrosive stainless steel, making them very well suited for harsh environments. Jaytee are also looking to set up a full dealer network of retall outlets with full technical support.

For more information on the full range of Vågårda antennas contact Lee Adams G4RKV at Jaytee on (0227) 375254 or Fax: (0227) 365104.



New Alinco Hand-Held


The latest hand-held to be launched by Alinco is the DJ-G1 and is said to be the first hand-held to feature a spectrum 'scope type of display.

The DJ-G1 is a conventional 144MHz handheld transceiver that has the ability to recieve on 430MHz. There is also, as with all Alinco hand-helds, the provision for expanding to the receive frequency including a.m. reception on the civil airband.

The newest feature of the DJ-G1 is the spectrum analyser, this means that the receiver not only monitors the frequency to which it is tuned but also monitors the three channels either side. This facility gives a total of seven channels being monitored at any one time. The channel activity is shown by a series of vertical bar graphs in the top part of the window display.

Other features on the DJ-G1 include 80 memory channels, DTMF squelch (DSQ pager), illuminated keypad, auto dialler and low power indicator.

Waters & Stanton Electronics, 22 Main Road, Hockley, Essex SS5 4QS. Tel: (0702) 206835 are supplying the Alinco DJ-G1 for £349 including VAT.



New HF Mobile

Icom have recently produced a new h.f. all-band transceiver in the form of the IC-707. Icom say that due to the well thought out spacing of the switches, to avoid accidental input and the large function display they consider the IC-707 is the ideal rig for the newcomer to h.f. operation. The IC-707 measures 240 x 95 x 239mm making it conve-

nient for use in a variety of locations.

The IC-707 features include 32 memory channels, 100W output power, general coverage on all bands ranging from 500kHz - 30MHz, a band stacking register and a noise blanker to help reduce pulse type noise. The rig also comes ready supplied with a HM-3 hand microphone.

The IC-707 is available for £895 from Icom (UK) Ltd., Sea Street, Herne Bay, Kent, CT6 8LD. Tel: (0227) 741741.


New Antenna Tuner Kit

Lake Electronics of Nottingham have recently produced the TU3 antenna tuner kit to add to their range. The TU3 has been primarily designed for the short wave listener who uses a long-wire type of antenna covering the 1 - 30MHz bands, although for the Novice and QRP enthusiast it can handle up to 20W of r.f.

The design for the TU3 is based on the L-Match and the circuitry can be arranged into three different configurations. This results in a versatile a.t.u. that is able to match a wide range of receiver, antenna and frequency combinations.

Measuring 170 x 140 x 50mm the unit is housed in an aluminium case, finished in matt black with a brushed aluminium front and back. The TU3 kit is also supplied with all the necessary components and hardware, including prepunched panels and case.

Lake Electronics, 7 Middleton Close, Nuthall, Nottingham NG16 1BX can supply the TU3 antenna tuner kit for £44 plus £4 P&P or ready made for £54




Amateur Amplifers

Nevada Communications of Portsmouth have recently advised *PW* of their new range of v.h.f. amplifiers, which have been introduced into their range. The new range of amplifiers can provide 30-100W output for the 144MHz amateur band at low cost.

Of particular interest is the NBC-50R Docking Booster which can boost the out-

put of your handheld to over 50W. The unit is supplied with a built-in 18dB GaAs



FET pre-amplifier and a range of five adaptors designed to fit most well known makes of hand-held.
Specifications for the NBC-50R include 144-146MHz, 1-5W, 13.8V d.c. and f.m. mode.

The NBC-50R booster is available for £99.95 from Nevada Communications, 189 London Road, North End, Portsmouth, Hants P02 9AE.



Successful Leicester Show

Frank Elliott G4PDZ organising secretary for the Leicester Amateur Radio Show committee has reported that the 1993 show held at the Granby Halls, Leicester was the most successful yet. Ticket sales for the show exceeded 8600 over the two day event.

The Leicester Show committee would like to offer their thanks to the members of the Leicestershire Radio Clubs and Societies for the time they gave up to steward the event. Thanks also go to all those who visited the exhibition.

Frank G4PDZ who retired early in 1993 from the amateur radio business, has been involved with the organising of the Leicester Amateur Radio Show for the past 11 years. This is a position that he hopes to hold for many more years to come.

NOWERE

Elaine Richards G4LFM, PO Box 1863, Ringwood, Hants BH24 3XD.

Elaine Richards G4LFM starts this month with the phrase, "I dedicate most of this column to novice licensees - past, present & future", and says that the overwhelming topic in the post bag this month is the Novice Licence. Elaine hopes the following will help, R. Cahill and J. Collins amongst others

Becoming A Novice

If you are thinking about becoming a novice, the first place to go for the information you need is to the Radio Society of Great Britain, Lambda House, Cranborne Road, Potters Bar, Herts EN6 3JE. Tel: (0705) 659015.



I 'phoned them on a Monday morning asking for information. It arrrived on Thursday morning, not bad!

I was sent a leaflet called Novice Licence Training Scheme, a copy of D-i-Y Radio (a very enjoyable read that even had competitions in it), How to become a Radio Amateur by the Radiocommunications Agency and details of the exams, where they are held, who runs courses and the names of senior instructors. Altogether it is a really informative package.

A Novice Licensee has access to certain amateur bands using low power without having to go for the full Radio Amateur's Exam. There are three steps to follow.

First you must successfully complete the Novice Licence Training Course. This is a practical training course run by the RSGB all over the country, so you shouldn't have to travel too far. Your local radio club may be running a course, so it's worth checking with them.

For step two you need to sit and pass the Novice Radio Amateur's Examination. This is held four times a year and is just a single paper which should last about one and a quarter hours there are 45 multiple choice questions to answer.

The final step only applies if you want to use the frequencies below 30MHz. To do this you need to pass a 5w.p.m. Morse test.

Local radio clubs are very involved in the Novice Licence. But how do you find out about the local club? They aren't likely to be listed in the 'phone book.

There are several ways to contact a club, the RSGB can help yet again, or if you like, you can write to me and I can dig out of my files the nearest clubs to you. You'll find that if you speak to the secretary of the club before you go, they'll look out for you and make you very welcome.

Finally, the only other bit that I can tell you about is the cost of the licence. It's £15 a year for those over 21, but if you're under 21 once you've passed all the necessary exams, it's free!

Novice Meetings

News on Novice meetings now. I've heard from Con GW0FJH, the secretary of the Pontypool & District Amateur Radio Society. Every 2nd Wednesday of the month between 7 and 9pm they hold a meeting especially for holders of Novice Licences.

At each meeting there are at least two fully licensed members present to supervise the use of the Club Station. Or they are on hand to help with any practical or theoretical problems the Novices may have

The only drawback to these meetings I can see is that Novices need to become members of the clubbut if you're under 18 that means 20p per visit, so it's hardly a king's ransom! And that's the only down side I can find from the project they are running. The Pontypool club meet at Pontypool Community Education Centre (The Settlement), Pontymoile, Pontypool. If you live in the area and would like to know more, contact Con on (0495) 762604.

I've also heard from Eileen Mainwaring 2W1BPS, her husband is a local instructor in Llandeilo. So far her log has just three QSOs in it, but I'm sure that will change once she gets her hands on a better rig.

Eileen's husband has sent in a tip for a little circuit to add to Smeters, but I'll have to make space for that next month.

Awards

Since mentioning the BARTG Quarter Century Award the other month, I've received details of other awards available from them.

The British Amateur Radio Teledata Group (BARTG) Members Award is available after making contact, or hearing, 25 different BARTG members. There are further endorsement stickers available for every subsequent 25 members worked or heard.

The contacts can be on any of

the amateur bands although you can get an 'all 80m' award, for example, if you work all the members on just one band.

You must send either the QSL cards for the 25 contacts (they are returned to you) or alternatively, you can photocopy both sides

of the card. You must be able to see both callsigns to show that two-way contact took place.

If you belong to a radio club, then there is an alternative. You must get a check-list of the BARTG-members worked, showing the date, time, band, callsigns, BARTG membership number, RST, etc., and get this signed by **two** officers (or committee members) at your local club.

Finally, if you log or work the 25 stations during a BARTG contest, then your contest log is sufficient

The cost of the award is £1.50 in the UK, US\$6 or 30 recent IRCs if you're overseas. The update stickers cost either 20p for the UK, US\$1 or 3 recent IRCs. If you send QSL cards, you should add 50p or 5IRCs for their return.

Claims should be sent to:

BARTG Awards Manager, Nigel P. Roberts G4KZZ, 6 Perk End, Forsbrook, Staffordshire ST11 9DR.

Looking At Antennas

Let's now look at antennas. One problem when you're starting out in any hobby is there never seems to be enough money for all the things you want. Often after buying the 'rig of your dreams' there's not enough money left to get an antennas

I've received details of some very reasonably priced h.f. antennas from Waters and Stanton Electronics. The single band antennas are helical whips with adjustable resonators, with one available for each of the bands between 1.8 and 28MHz (160 and 10m). The price for these antenna start at £19.95.

A 5-band version with auto switching is also available. The power rating for these antennas is 250W p.e.p. More details from Waters & Stanton Electronics, Tel: (0702) 206835.

And Finally.....

I would like to introduce keen Novice Ned. He'll often have a message for you! Also I'd like to take this chance to wish all the readers of PW a Merry Christmas and Happy New Year and look forward to lots more of your letters in 1994.

Unfortunately due to the pressure of schedules I am unable to bring you the answers and winners to last month's questions but all being well these will appear next month.



Novice Ned says: "Contact the RSGB or your local radio club to find out more about becoming a Novice".



400 Edgware Road, London W2

Telephone: 071-723 5521 Telex: 298765

Opening times: 9.30am-5.30pm Tuesday-Friday. 10am-4.30pm Saturday Closed Monday but open 'till 7pm on Wednesday



STANDARD

YAESU

ALINCO AEA

32

KENWOOD DRAKE

WELTZ

ANTENNAS ACCESSORIES

STANDARD C5608D TWIN BAND MOBILE

for only £575.00 (Limited Quantity)

- True Twin Band
- 40 Memory Channels
- Simultaneous RX & TX
- Solid-State Construction
- Flexible Car-Installation
- 50W/40W (VHF/UHF) RF Power
- High 0.158 uV Sensitivity (12dB SINAD)



TRANSMITTER:		AME	UNF
RF Power Output	Hi	50 W	40 W
	Mid	10 W	10 W
	Lo	3 W	3 W
Modulation Method		Reactance Modula	tion
Spurious Emissions		60 dB	
Maximum Deviation		±5.0 kHz	
Harmonic Distortion (at 1 kHz)		5%	
Frequency Stability (-20°C60°C)		:0.001%	
Fequency Setting Accuracy		±1.0 kHz	

RECEIVER:		VMF	UHF
Circuitry	Doub	le Conversion Sug	erheterodyne
Intermediate	1st IF	21.8 MHz	23.05 MHz
Frequency	2nd IF	455 kHz	455 kHz
Sensitivity (12dB SINAD)		0.158 µV	
Threshold Squeich Sensitivity		0.112 µV	
Selectivity (2-Signal method)		60 dB	55 dB
Audio Power Output		3 W (10% d	istortion
S/N ratio at 0.5 µV input		30 dB	

STANDARD C558

Dual band with AM. 20 channels £429 inc nicads and charger £499



C528 **Dual band** simultaneous transmit/receive 20 channels. Now includes nicad and wall charger

*£420



SWR meters - Diamond

cell case only

SX100 1.6-60MHz 30/300/3kW PL259	£124.95
SX200 1.8-200MHz 5/20/200 Watts PL259	£89.95
SX400 140-525MHz 5/20/200 Watts PL259	£104.95
SX600 1.8-595MHz 5/20/200 Watts PL259	£164.95
\$X1000 1.8-1300MHz 5/20/200 Watts PL+"N"	£229.95
SX200 automatic 1.8-200WHz 5/20/200 Watts PL259	£129.95
SX900 1.8-160+430-1300MHz 5/20/200 Watts	£259.00
SA450 9 way aerial & changeover switch Special F	nce £1450

PL+"N"

1 - 1 - 1 - 1 - 1 - 1 - 1 - 1 - 1 - 1 -	
Aenais - Diamond Base	
CP5 10-15-20-40-80 mtr vert. ngid radials	£265.0
CP6 as above with 6 mtrs.	£275.0
X30 2m/70cms fibre glass 3dB/5 5dB gain 1.3m long	£64.9
X50 9m/70cms fibre glass 4.5/7.9d8 gain 1.7m long	79.9
CPSS 9 mtr colinear 9:5/8 6.5dB gain	£49.9

THE NEW STANDARD C408

The latest in the "standard" range is probably the smallest set yet produced.

It has 230 MW R.F. output from 2 x AA cells - ideal for local Q.S.O's and repeater working. An idea that comes to mind for those of you with dual banders that will act as a repeater, is that you will have a portable microphone anywhere around the house!

We are waiting for full specs and leaflets.

The projected price is just under £200.



DUE TO THE FLUCTUATING EXCHANGE RATE, PRICES MAY VARY PLEASE PHONE BEFORE ORDERING -

lectronics



Bedfordshire

Bedford & DARC. Tuesdays, 8pm. Club Shack, Church End, Ravensden, Bedford. December 14 - TV Licensing, 21st - Xmas Festivities. M. G. Reeves G6YNW on (0234) 349004.

Shefford & DARS. Thursdays, 8pm. Church Hall, Ampthill Road, Shefford, Bedfordshire. December 9 - The G4MED Challenge, 16th - Chairman's Mince Pie Night, January 6 - Welcome Back, 13th - Constructors Contest G8EMJ. Paul G1GSN on (0462) 700618.

Cheshire

Stockport RS. 2nd & 4th Wednesdays, 7.45pm. Room 14, Dialstone Centre, Lisburne Lane, Offerton, Stockport, Cheshire. December 15 - Xmas Party. Jim France G3KAF on 061-439 4952.

Cornwall

Poldhu ARC. Tuesdays and Fridays, Wednesdays HF Net, 7.30pm. (0326) 290638.

Derbyshire

Buxton Radio Amateurs. Lee Wood Hotel, Buxton, 8pm. December 14 - Social Evening, January 11 - Live Morse Night. Derek Carson G4IHO on (0298) 25506.

Derby & DARS. Wednesdays, 7.30pm. 119 Green Lane, Derby. December 22 - Xmas Party, January 5 - New Year Surplus Sale. Hayley Winfield G7PXA on (0773) 856904.

Devon

Exeter ARS. 2nd Mondays, 8pm. The Moose International Centre, Blackboy Road, Exeter. January 10 - Welding Techniques by Basil Bolt. Ray Donno on (0392) 78710.

Torbay ARS. Fridays, 7.30pm. ECC Social Club, Highweek, Newton Abbot. December 10 - TARS Xmas Party. W. Hipwell G3HTX on (0803) 526762.

Dorset

South Dorset RS. 1st Tuesdays, 7.30pm. Wessex Lounge of Weymouth Football Club. December 12 - SRDS Xmas Dinner, January 4 - Meeting details to be confirmed. Mike Lenzi G7HNY on (0305) 773860.

Down

Bangor & DARS. 1st Fridays, 8pm. Bangor Technical College, Room A13. December 11 - Xmas Dinner, Winston Hotel, Bangor, tickets from Terry Gl3USS, January 7 -Quiz Night at Winston Hotel. Keith GIOSSA on (0247) 883315.

East Yorkshire

North Ferriby United ARS. Fridays, 8pm. North Ferriby Utd., FC Social Club, Church Road, North Ferriby, East Yorkshire. December 10 -Amateur Television by Clive GEOZ, 17th - Xmas Social, January 7 - Dn The Air Night. Frank Lee G3YCC on (0482) 650410.

Essex

Braintree & DARS. 1st & 3rd Mondays, 8pm. The Clubhouse, Braintree Hockey Club, Church Street, Bocking. December 13 - Cheese & Wine Party, January 3 - Widgets 2, 10th - Club Net. J. F. Button G1WQQ c/o G4JXG, 88 Coldnailhurst Avenue, Braintree, Essex CM7 5PY or Publicity Secretary on (0376) 327431.

Colchester RA. Colchester Institute, Sheepen Road, Colchester. December 16 - Cheese & Wine Xmas Party. Trevor Bradbeer G70WC on (0206) 764034.

Vange ARS. Thursdays, 8pm. Barnstaple Community Centre, Long Riding, Basildon, Essex. December 9 - Television, 16th -Xmas Buffet, January 6 - Junk Sale, 13th - Guns by Bob G3IUC. Doris on (0268) 552606.

Greater London

Crystal Palace & DRC. 3rd Saturdays, 7.30pm. All Saints Parish Rooms, Beulah Hill, London SE19 (opposite junc. Grange Road). December 18 - Xmas Social & Video/Film Show. Wilf Taylor G3DSC on 081-699 5732 or Bob Burns G300U on (0737) 552170.

Edgware & DRS. Watling Community Centre, 145 Orange Hill Road, Burnt Dak, 8pm. December 9 - Junk Sale, January 13 - AGM. Rod Bishop GOSQL on 081- 204 1868. Silverthorn RC. Fridays, 7.30pm. The Chingford Community & Adult Education Centre, Friday Hill House, Simmons Lane, Chingford, London E4 6JH. December 10 - Night On The Air, 17th - Xmas Party. Andrew Mowbray GOLWS on 081-529 4489 between 5.30 & 6.30pm weekdays only.

Southgate ARC. 2nd & 4th Thursdays, 8pm. Winchmore Hill Cricket Club Pavilion, Firs Lane, Winchmore Hill, London N21. December 9 - AGM. Brian Shelton GOMEE on 081-360 2453.

Greater Manchester

Rochdale & DARS. Mondays, 8pm. The Cemetery Hotel, 470 Bury Road, Rochdale, Lancs. December 20 - Xmas Talk. Brian on 061-653 8316 or Dave (0706) 32502.

Gwynedd

Dragon ARC. 1st & 3rd Mondays, 7.30pm. Four Crosses Hotel, Menai Bridge. December 20 - Xmas Party. Tony Rees GW0FMQ on (0248) 600963.

Hampshire

Basingstoke ARC. 1st Mondays, 7.30pm. Forest Ring Community Centre, Sycamore Way, Winklebury, Basingstoke. December 27 - 144MHz Direction Finding Competition. (0256) 25517.

Itchen Valley RC. 2nd & 4th Fridays, 7.30pm. Scout Hut, Brickfield Lane, Chandlers Ford. December 10 - Astronomy & Amateur Radio by Alan Dowdelf, 25th - Usual Xmas Day Net on S22. Les Kennard G3ABA on (0703) 732997.

Winchester ARC. 3rd Fridays, 7.30pm. Red Cross Centre, Durngate House. December 17 -Xmas Party. Peter Simpkins. G3MCL on (0962) 865814.

Hereford & Worcester

Bromsgrove ARS. 2nd & 4th Tuesdays, 8pm. Lickey End Social Club, Alcester Road, Burcot, Bromsgrove. December 14 - Xmas Dinner. Mr B. Taylor GOTPG on (0527) 542266. Bromsgrove & DARC. 2nd Fridays. Avoncroft Arts Centre, South Bromsgrove, Worcester. December 10 - Xmas Party, Waseley Country Park. Joe Poole G3MRC on (0562) 710010.

Hertfordshire

Dacorum AR & TS. 1st (informal) & 3rd (formal) Tuesdays, 8pm. The Heath Park, Cotterells, Hemel Hempstead. December 21 - Club Xmas Dinner. Nicholas Camp, 48 Northfield Road, Harpenden, Herts AL5 5HZ.

Hoddesdon RC. Alternate Thursdays, 8pm. Conservative Club, Rye Road, Hoddesdon, Herts. December 9 - AGM, 23rd - Xmas Social. Roy G4UNL on 081-804 5643.

Stevenage & DARS. Tuesdays, 7.30pm. Stevenage Day Centre, Chells Way, Stevenage. December 14 - Xmas Dinner, 21st - Natter Night. Neil Ravilious 2E1ASZ on (0438) 350882.

Humberside

Goole R & ES. Fridays, 7.30pm. West Park Pavilion, West Park, Goole, last Fridays at the 'Old George Inn', Market Place, Goole. December 10 - Junk Sale, 17th - Xmas Lecture, 27th - Lifeboat Evening, January 3 - On The Air Night, 10th - Repeater Report. Steve Price G8VHL on (0405) 769130.

Kent

Bromley & DARS. 3rd Tuesdays, 7.30pm. The Victory Social Club, Kechill Gardens, Hayes, Kent. December 14 - Xmas Party. Alan G7GBH on 081-777 0420

Clifton ARS. Fridays. Earl Of Derby Public House, Dennetts Road, London SE14. December 17 -Cheese & Nibbles Evening. Karl Lewis on 081-859 7630.

Medway AR & TS. Fridays.
Tunbury Hall, Catkin Close,
Tunbury Avenue, Walderslade,
Chatham, Kent. Visitors & new
members welcome. December 17 Xmas Social, January 7 - The VIP
Quiz by John G6IVP. Mrs Gloria
Ackerley G70VI, 40 Linwood
Avenue, Strood, Rochester, Kent
ME2 3TR. Tel: (0634) 710023.

South East Kent ARC. Wednesdays. Duke Of Yorks School, Guston, Nr. Dover. December 15 - Xmas Social, January 5 - Novice Evening, 12th -Kanga Kits Presentation. Paul Turvey G1PJJ on (0304) 214030.

Lancashire

Bury RS. Tuesdays, 8pm. The Mosses Community Centre, Cecil Street, Bury, Lancashire. December 14 - AGM, 22nd -Ragchew & Xmas Preparation. Steve Gilbert G30AG on 061-881 1850 or Colin Fox G3HII on (0204) 883212.

Hesketh ARC. Every other Tuesday. Birkdale, Southport. December 10 - Club Xmas Dinner. Bernie G7DEM on (0704) 63344.

Leicestershire

Charnwood AR Contest C. 1st & 3rd Sundays. The Albion, Loughborough. December 19 -Xmas Meeting, 26th - Club Net. Phil on (0509) 232927.

Lincolnshire

Grantham RC. 1st & 3rd Tuesdays, 8pm. Kontak Sports & Social Club, Barrowby Road, Grantham. December 21 - Cheese & Wine Evening, January 4 - Intruder Watch by Dave G4MQM. John Kirton G8WWJ on (0476) 65743.

Merseyside

Liverpool & DARS. Tuesdays, 8pm. Churchill Club, Church Road, Wavertree, Liverpool. December 14 - Night On The Air, 21 - Xmas Party, 28 - Open Night, January 4 -Quiz, 11th - GX3AHD On The Air. Ian Mant G4WWX on 051-722 1178.

Wirral & DARC. Irby Cricket Club, Mill Hill Road, Irby, Wirral, 8pm. December 15 - D&W, The Hotel Victoria, Heswall, 22nd -Chairman's Night, 29th - D&W, The Ridger, Newton, January 5 - D&W, The 12th Man, Greasby, 12th -AGM. Paul Robinson GOJZP on 051-648 5892.

Norfolk

Fakenham ARC. 1st Tuesdays, 7.30pm. Trinity Church Room, Hempton. January 4 - Microwaves by John G4BYV. (0485) 528633.

King's Lynn ARC. 7.30pm. The King's Lynn Scout HQ, Chequers Lane, North Runcton, Nr. King's Lynn. December 16 - Xmas Social. Derek Franklin GOMQL on (0553) 841189.

Norfolk ARC. Wednesdays, 7.30pm. University Arms, South Park Avenue, Norwich. December 15 - Xmas Party, January 5 - Club Quiz, 12th - Real Radio Evening. Dale Simkin on (0603) 37393.

Nottinghamshire

Mansfield ARS. 2nd Mondays, 7.30pm. Polish Catholic Club, off Windmill Lane, Woodhouse Road, Mansfield. December 13 - Xmas Social. Mary GONZA on (0623) 755288.

Nottingham ARC. Thursdays, 7.30pm. Sherwood Community Centre, Mansfield Road, Nottingham. January 6 - Forum & On The Air Night, 13th - Bring Your Gear Night. Simon GOIEG on (0602) 501733,

Scotland

Grampian

Banff & DARC. 1st & 3rd Fridays. Banff Castle, Castle Street, Banff, Aberdeenshire AB45 1DL. December 17 - Club Quiz Night. Martin Andrew GM6VXB on (03465) 82061.

Tayside

Dundee ARC. Tuesdays, 7pm.
College of Further Education,
Graham Street, Dundee.
December 14 - Medical Imaging
by Paul Rudd GMOCQL & Magnetic
Resonance Imaging by Dr.
Malcolm Nimmo GM8JVZ, 21st Construction Night, January 11 Construction Night. George Millar
GM4FSB, 30 Albert Crescent,
Newport-on-Tay, Fife DD6 8DT.

Shropshire

Salop ARS. Thursdays, 8pm. Oak Hotel, Shrewsbury. December 9 -Annual Construction Competition Advice by Terry Hall G8DIQ, January 13 - EGM at Beauchamp Hotel, Shrewsbury. Sheila Blumfield GOSST on (0743) 361935.

Somerset

Wincanton ARC. 1st & 3rd Mondays (except Bank Holidays -2nd & 4th), 7.30pm. The Community Lounge, King Arthur's Community School, Wincanton, Somerset. December 20 - General Discussion, January 10 - Packet Radio by Mr W. Brennan G3CQE. Dave G3ZXX on (0963) 34360 or Andy G1FPW on (0747) 51381.

Yeovil ARC. Thursdays. Red Cross HQ, Grove Avenue, Yeovil, Somerset. December 9 - Quartz Crystals by G3USC, 16th - Club Station On The Air, 23rd - Mince Pies and Goodwill On The Air, January 6 - Checking VHF Rigs For Deviation, 13th - Bring & Buy Junk Sale. Cedric White G4JBL on (0258) 73845.

South Yorkshire

Barnsley & DARC. Mondays 7pm. Three Horseshoes, Barnsley Road, Brierley, Nr. Barnsley, South Yorkshire. J. P. Caledon-Scott G4LRS on (0226) 203448.

Sheffield ARC. Mondays 7.30pm. Firth Park Pavilion, Firth Park Road, Sheffield. December 13 - Xmas Dinner at the Devonshire Arms, 20th - Xmas Toast. (0742) 446282.

Suffolk

Felixstowe & DARS. December 20 - Social Video Night. Paul Whiting G4YQC on (0394) 273507.

Surrey

Dorking & DRS. The Friends Meeting House, South Street, Dorking, 7.45pm. December 10 -Annual Dinner, 21 - Xmas Meeting, Surprise Evening With Refreshments, January 11 -Informal Evening at the Falkland Arms, Dorking. John Greenwell G3AEZ on (0306) 631236.

Surrey RCC. 'Terra Nova' The Waldrons, Waddon, Croyden, Surrey. December 20 - Natter Night, January 3 - Oscilloscopes For Amateurs by Phill Pardy GOOHI and Peter Burton G3ZPB. Berni G8TB on 081-660 7517.

Sutton & Cheam RS. 3rd
Thursdays, 7.30pm. Sutton United
Football Club, The Borough Sports
Ground, Gander Green Lane,
Sutton, Surrey. Natter Nights - 1st
Thursdays. December 16 - Xmas
Buffett & Get Together. John
Puttock G0BWV, 53 Alexandra
Avenue, Sutton SM1 2PA.

The Kingston & DARS. 3rd Wednesdays, 8pm. Alfriston, 3 Berrylands Road, Surrey KT5 8RB. December 15 - Christmas Special. Ray Fuller on 081-398 1128.

Wimbledon & DARS. 2nd & last Fridays. St. Andrews Church Hall, Herbert Road, Wimbledon SW19. December 10 - Xmas Social.George Cripps G3DWW on 081-540 2120.

Warwickshire

Mid-Warwickshire ARS. 2nd & 4th Tuesdays. December 14 - Xmas Meeting. Don Darkes G8HRI on (0926) 424465.

Stratford-Upon-Avon & DRS. 2nd & 4th Mondays, 7.30pm. Home Guard Club, Main Road, Tiddington, Stratford-Upon-Avon, Warwickshire. December 13 - How To Get Started On Satellite And Work The World On VHF/UHF by John Heath G7HIA, 25th - Morning On The Air, January 10 - New Year Social. Alan Beasley G0CXJ on (0608) 82495.

Please send in all of your 'Club News' items to Donna Vincent at the editorial offices in Broadstone.

West Midlands

Solihull ARS. 3rd Thursdays. The Shirley Centre, 274 Stratford Road, Shirley, Solihull, West Midlands. December 16 - Xmas Party. (0827) 53344 daytime.

South Birmingham RS. 1st Wednesdays, 8pm. Club House open on Mondays, Thursdays & Fridays 8pm. Hampstead House, Fairfax Road, West Heath, South Birmingham. December 10 - Xmas Party, January 12 - Holes In The Ground by Dudley Canal Trust. 021-474 3784.

West Sussex

Mid-Sussex ARS. Thursdays, 7.45pm. Marle Place Further Education Centre, Leylands Road, Burgess Hill, West Sussex. December 17 - Grand Xmas Dinner, January 13 - AGM. Chris Coward G3YTU on (0444) 458992.

West Yorkshire

Halifax & DARS. 1st & 3rd Tuesdays, 7.30pm. December 21 -Xmas Social. David Moss GODLM on (0422) 202306.

Keighley ARS. The Ingrow Cricket Club, Ingrow, Keighley, 8pm. December 9 - Natter Night, 16 -Xmas Buffett, 23 - Natter Night. Kathy Conlon GORLO on (0274) 496222.

Spen Valley ARS. Thursdays, 8pm. Old Bank Working Men's Club, Mirfield. Alternate Thursdays - 'Noggin & Natter Nights'. December 16 - RAFARS by Peter GOJKW. Tony Galvin GOIKD on (0532) 534437.

Wiltshire

Trowbridge & DARC. 1st & 3rd Wednesdays, 8pm. Southwick Village Hall, 8pm. December 15 -Natter Night. Ian GOGRI on (0225) 864698.

Merry Christmas and a
Happy New Year to all my
regular contributors and
readers. This column will
continue to support Radio
Clubs around the UK in
1994. Toad.

STARTEK

FREQUENCY COUNTERS



New ATH Series say goodbye to random counting and false readings. A new range of

advanced, inexpensive portable counters from the USA. All come complete with telescopic antenna and UK power supply. Hands-free operation, automatic read and hold signal within 80ms. One-shot feature for lock and display.

Model ATH-50

5Hz - 2800MHz, one shot, high speed	£289
Model ATH-30 1 - 2800MHz, one shot, high speed	£269
Model ATH-15 1 - 1500MHz, high speed, auto dropout	£199
Model 1350 1 - 1300MHz. 3 gates, economy model	£129

New AQR General Coverage Receiver



Wave Receiver with hi-tech Direct Digital Synthesizer design and Collins mechanical filter inside. We will be one of the first to stock these receivers - ring for latest delivery and price information.



EXCLUSIVE! NEW VIDEOS MATEUR RADIO

Getting Started in ...

Ham Radio	£19.95
Packet Radio	£19.95
Amateur Satellites	£19 95
DX-ing	£19.95

Radio Clubs - buy all 4 for the £59.00 price of 3.

NEW FULLY ADJUSTABLE HANDHELD STAND

Neat and simple! Complete with fly-lead and BNC An ideal accessory

£19.95



SEND 3 CHEQUES TODAY... ND HAVE ONE OF THESE TOMORROW

LASTEST HE RIG with auto ATU.

- ★ 100W output
- # Gen. cov. receive
- · Excellent performance

Price £1495



1st cheque = £4992nd & 3rd cheques = £498 each

YAESU FT-5100

Twin band mobile 2m/70cm

- * Dual receive
- ★ 50W output
- * Small, neat design
- * Easy-read display

SAVE Price £499 £200



1st cheque = £1672nd & 3rd cheques = £166 each

ADI AT48-70cms Handheld

- ★ Ideal for novice user
- ★ DTMF pager option
- ★ Ext. DC power socket
- ★ c/w 2 battery cases

Price £199

1st cheque = £67 2nd & 3rd cheques = <u>£6</u>6 each



KENWOOD TS-50S

Micro-sized 100W HF Rig

- * Programmable function mic
- ★ 100 easy-use memories
- ★ Matchina auto ATU
- ★ All mode inc. FM
- ★ Best p/x price on your old rig

Price £999



1st cheque = £3332nd & 3rd cheques £333 each



Drake R8E - To own one of these receivers Drake R8E - To own one of these receivers is a dream in itself - everything you could ever want in facilities and performance is in the R8E. Drake are no newcomers to radia - they have been No. 1 in the USA since 19431 Unlike other expensive receivers the Drake has all Its filters fitted as standard, therefore, there are no hidden extra costs. Its performance is truly staggering! With an excellent dynamic range coupled with superb filtering it takes a lot of beating! Multiple scan facilities, easy use 100ch. memory, all mode coverage and synchronous declector for improved AM reception are just a few of its extensive range of lacilities.

★ Twin VFO's ★ Selectable AGC ★ Passband Tuning ★ Timer Function ★ RS232 Interface.

★ Built-in pre-Amp ★ Dual Noise Blanker ★ Non-Volatile Memory ★ 100kHz - 30MHz Wide Coverage

Options

Matching Speaker	£49.95
P.C Drive Software	£59.95
Full W/Stop Manual	£29.95
VHF Convertor (Internal)	£225.00

£995

FROM AUSTRALIA WE INTRODUCE . . . OUTBACKER

Outstanding new mobile antennas from Austrolia, A commercial design, proven in the Outbock for 22 years. If you are going mobile, this antenno is all you will need. The Outbacker covers from 160 thru' to 10m, inc. WARC bands, without the need for an ATU. Catch Paul GOAFF using his on top bond and 17ml

OUTBACKER

7m long, 300W 80 thru' 10m. £189.95

OUTBACKER (T)
As above but inc. top band£219.00

OUTBACKER JNR.

2m long, 100W, 80 thru' 10m ..£179.95

PERTH

2. Im long, 300W, 80 thru' 10m ..£199.95

PERTH (T)
As above but inc. top band£235.00

HEAVY DUTY BASE SPRING £59.95

NEW TS ANTENNAS EOD VHE/IIHE

TOR VIII/OIII	
T5M1002, 144MHz mobile	£22.95
TSM1309, 2/70cms mobile	£29.95
T5M1022, 70cms mobile	£19.95
TSM1316, 2/70cms mobile	£21.95
T5M1339, 2/80cms mobile	£26.95
TSB3002, 144MHz base	£39.95
T5B3301, 2/70cms base	£79.95
TSB3603, 2/70/1200 base	299.95
T583302 2/70cms base	C60.05



EXTENDAMAST

10m Retractable Mast, suitable for dipoles, long wires, VHF/UHF beams, GSRV, and many other antennas. A new and expensive aluminit retractable most for home

and portable use. Erect in minutes, Includes steel auv nings for your own individual guying requirements wire not included). A base plate is available as an

989 82 + P62



VECTRONICS SPECIAL OFFER

- only £129.95 + £4.75 p&p

- Canadian-built ATU 1.8 30MHz 150W & 300W PEP 300W dummy load Dual reading SWR/PWR 3 way antenna switch

THE FASTEST MAIL ORDER COMPANY



USE YOUR CREDIT CARDS FOR SAME DAY DESPATCH



CALL US ANY TIME, DAY OR NIGHT - FOR ANYTHING 05-613900 or 0705-66

Got a Fax? Then FAX us on - (0705) 690626

2 MTR **ADI MODEL AT-18** HANDHELD

A new fully functional handheld with direct keypad entry and LCD display. All the usual facilities are included, tone burst, memories, ext. spkr. mic sockets, optional CTCSS and DTMF pager boards. Each radio comes c/w 2 empty battery cases, carry strap, belt clip, rubber duck antenna.

... selling fast RF Output 5W with 12V DC £179.00

NEW VHF MODELS

144 MHz DOCKING BOOSTER

MODEL NBC-NOR

50W RF output with built-in 18dB GaAs FET pre-amp. Supplied with a range of adaptors for popular handhelds.

> Introductory price only £99.95



MOBILE AMPLIFIERS



A complete new range or economically priced 2m

NB-30R, 2m 35W Amp£69.95 NB-50R, 2m 65W Amp£99.95

NB-80R, 2m 100W Amp£119.95

NB-100R, 2m 110W Amp.....£149.95

TEN-TEC SCOUT 555 Simplicity at its best!

Direct from the Ten-Tec factory in America comes this new concept in mobile HF communications. An SSB/CW transceiver that utilises easy plug-in band modules. It's small enough to fit in a briefcase yet packs an impressive 50 Watts punch. For those keen CW operators, there's even a built-in lambic Keyer and unique and revolutionary patented "Jones" filter with variable bandwidth control from 500Hz to 2.5kHz.

- Complete with 40m band module
- Legendary QSK and superb electronic keyer
- Multi function signal meter
- Easy plug-in band module (inc. WARC bands)
- * Superb sensitivity and dynamic range
- * Full range of optional accessories available
- Electronic keyer employs "Curtis type B chip"
- No need for expensive optional filters
- Simple, affordable and fun to use



PAY BY POST DATED CHEQUES -**INTEREST FREE**

Simply divide the price into 3 equal payments. Write 3 cheques dated in consecutive months starting with todays date. Write your telephone number and cheque card number/expiry date on the back of each cheque.

Post them to us enclosing your name & address and we will (subject to status) send your goods immediately.

The hardest part is deciding what to buy?

LOW LOSS CABLE

Superb japanese low loss cobie with aluminium foil and braid double earth screening, tough weather resistan yet flexible. Fantastic lov



loss - suitable for high power and frequencies up to 3GHz.

5D-FB (8.1mm - 0.055dB/mh).... \$0.75/mtr 80-FB (11.1mm - 0.039dB/mtr).. £1.79/mtr 100-f8 (13.1mm - 0.031dB/mft).. .£2.75/mtr losses quoted at 100MHz

EARTALKER



A completely new concept in microphone technology. The Eartalker is a combination of earphone and microphone which is worn

within the ear. It provides outstanding transmitted audio quality and is suitable for all leading brands of handheld (Call for details on your particular model), Separate volume, PTT switch £29.95 and control box.....

TRADING POST

We buy as well as sell new and used radio equipment, please feel free ta call Paul or John on our Hotline for an instant quote on either P/X or Buy-Ins.

HF Transceivers
Orake TR7+PS7 PSU/MS7 Spkr
Icom 701 HF and matchina PSU
kom IC725 mobile HF
Icom IC730 mobile HF TX
kom IC737 ex-demo, as new
Kenwood TS43D/5 HF TX
Kenwood TSS30/S HF TY CS49
Kenwood TS530/S HF TX
Sommerkamp FT101ZD £495
Tokyo HX240 2m-HF transvertor
Tokyo HT115 15m monobander
Yoesu FT One HF base TX. £1050
Yoesu FT707 HF mobile TX£475
Hand-helds
Alinco 01560 dual band handie\$340
Alinco DJ580 dual band hand-held
CTE Sender 145 2m hand-held and nicad£155
Kenpro KT22 2m hand-held, vgc
Kenwaod H215 2m hand-held \$135
Kenwood TH26 2m hand-held, boxed, vgc
Mobile Transceivers
Icom IC28E 2m mobile TX/RX
Standard (5800 2m mobile RX/TX
Standard (7800 70cm mobile, 25W
Ten-Tec Scout 40m mod. ex-demo. £499
Yaesu F1227 memoriser 2m mobile
Yoesu FT230R 2m mobile, boxed£175
Scanning receivers
Alinco DJ-X1 hand-held, vgc
AOR 2100 base scanner 20 channels £199
AOR 2100 base scanner 20 channels
AOR AR1000 hand-held, 1000 channels
AOR AR1000 hand-held, 1000 channels
AOR AR1000 hand-held, 1000 channels
AOR AR1000 hand-held, 1000 channels \$185 Beacar 200XLT hand-held, c/w 900MHz \$165 Foirmate HP100 scanner \$175 FOX TM568 2m. Xtal receiver \$65 kom R100 mobile scanning RX \$425
AOR AR1000 hand-held, 1000 channels \$185 Beaccat 200XLT hand-held, c/w 900MHz \$165 Fairmate HP100 scanner \$175 FDK TM568 2m. Xtal receiver \$65 kom R100 mobile scanning RX \$425 Kenwood R21 mobile scanner \$315
AOR AR1000 hand-held, 1000 channels \$185 Bearcar 200XLT hand-held, c/w 900MHz \$165 Fairmate HP100 scanner \$175 FDK 1M568 2m. Xtal receiver \$65 Kom R100 mobile scanning RX \$425 Kenwood R21 mobile scanner \$315 Yaesu FRG9600 scanning RX \$365
AOR AR1000 hand-held, 1000 channels \$185 Beaccat 200XLT hand-held, c/w 900MHz \$165 Fairmate HP100 scanner \$175 FDK TM568 2m. Xtal receiver \$65 kom R100 mobile scanning RX \$425 Kenwood R21 mobile scanner \$315
AOR AR1000 hand-held, 1000 channels \$185 Bearcar 200XLT hand-held, c/w 900MHz \$165 Fairmate HP100 scanner \$175 FDK 1M568 2m. Xtal receiver \$65 Kom R100 mobile scanning RX \$425 Kenwood R21 mobile scanner \$315 Yaesu FRG9600 scanning RX \$365
AOR AR 1000 hand-held, 1000 channels \$185 Beacar 200XLT hand-held, c/w 900MHz \$165 Fairmate HP100 scanner \$175 FOX 1M568 2m. Xtal receiver \$65 kom R 100 mobile scanning RX \$425 Kenwood R?1 mobile scanner \$315 Yaesu FRG9600 scanning RX \$365 Yupiteru MYT-7100 almost new \$315 Shortwave receivers
AOR AR1000 hand-held, 1000 channels \$\ \text{\$185}\$ \\ Beacar 200XL1 hand-held, c/w 900MHz \$\ \text{\$165}\$ \\ FOK 1M568 2m. Xtal receiver \$\ \text{\$65}\$ \\ kom R100 mobile scanning RX \$\ \text{\$425}\$ \\ Kenwood R21 mobile scanning RX \$\ \text{\$315}\$ \\ Yugiteru MYI-7100 almost new \$\ \text{\$315}\$ \\ Shortwave receivers \$\ \text{\$036}\$ \\ Ordan R100 mobile scanning RX \$\ \text{\$335}\$ \\ Shortwave receivers \$\ \text{\$036}\$ \\ Ordan R100 mobile scanning RX \$\ \text{\$335}\$ \\ Ordan R100 scanning RX \$\ \text{\$355}\$ \\ Ordan R100 scanning RX \$\ \text{\$335}\$ \\ Ordan R100 scan
AOR AR 1000 hand-held, 1000 channels \$185 Beacar 200XLT hand-held, c/w 900MHz \$165 Fairmate HP100 scanner \$175 FOX 1M568 2m. Xtal receiver \$65 kom R 100 mobile scanning RX \$425 Kenwood R?1 mobile scanner \$315 Yaesu FRG9600 scanning RX \$365 Yupiteru MYT-7100 almost new \$315 Shortwave receivers
AOR AR 1000 hand-held, 1000 channels \$185 Bearar 200XLT hand-held, c/w 900MHz \$165 Foirmate HP100 scanner \$175 FOK 1M568 2m. Xtal receiver \$65 kom R 100 mobile sconning RX \$425 Kenwood R21 mobile sconner \$315 Yaesu FRG9600 scanning RX \$336 Yupiteru MYI-7100 almost new \$315 Shortwave receivers Orake R8E "as new" condition \$750 kcm K71E shortwave receiver \$675 kcm K71E shortwave receiver \$675 kenwood R2000 RX+VHF conv \$525 Love HF275 C/w keypod RX \$395
AOR AR1000 hand-held, 1000 channels \$185 Bearar 200XL1 hand-held, c/w 900MHz \$165 Foirmate HP100 scanner \$175 FOK 1M568 2m. Xtal receiver \$65 kam R100 mobile scanning RX \$425 Kanwood R21 mobile scanning RX \$345 Yughteru MY1-7100 almost new \$315 Shortwave receivers Orake R8E "as new" condition \$235 kam IC71E shortwave receiver \$675 Kemwood R2000 RX+VHF corw \$255 Sony SW55 portable RX \$395 Sony SW55 portable RX \$219
AOR AR1000 hand-held, 1000 channels \$185 Bearar 200XLT hand-held, c/w 900MHz \$165 Foirmate HP100 scanner \$175 FDK 1M568 2m. Xtal receiver \$65 kam R100 mobile scanning RX \$425 Kanwood R21 mobile scanning RX \$315 Yaesu FRG9600 scanning RX \$335 Yupiteru MVT-7100 almost new \$315 Shortwave receivers \$00 kam KC71 E shortwave receiver \$65 kam KC71 E shortwave receiver \$655 kemwood R2000 RX+VHF corv \$525 kam KC71 E shortwave receiver \$655 kemwood R2000 RX+VHF corv \$525 kam KC71 Shortwave receiver \$655 kemwood R2000 RX+VHF corv \$525 kam KC71 Shortwave receiver \$655 kemwood R2000 RX+VHF corv \$525 kam KC71 Shortwave receiver \$655 kemwood R2000 RX+VHF corv \$525 kam KC71 Shortwave RX \$295 kam KC71 Shortwave RX \$255 kam KC71 Sh
AOR AR1000 hand-held, 1000 channels
AOR AR 1000 hand-held, 1000 channels \$185 Bearar 200XL1 hand-held, c/w 900MHz \$165 Foirmate HP100 scanner \$175 FDK 1M568 2m. Xtal receiver \$65 kcm R100 mobile scanning RX \$425 kcmwood R21 mobile scanning RX \$315 Kcmwood R21 mobile scanning RX \$335 Yupiteru MYI-7 100 almost new \$335 Shortwave receivers Orake R8E "as new" condition \$750 kcm KC71E shortwave receiver \$675 kcmwood R2000 RX+WIF corw \$525 kcm KC71E shortwave receiver \$675 kcmwood R2000 RX+WIF corw \$525 kcm KC71E shortwave receiver \$675 kcm KC71E Shortwave RC71E Shortwave RC71
AOR AR1000 hand-held, 1000 channels \$185 Bearar 200XL1 hand-held, c/w 900MHz \$165 Foirmate HP100 scanner \$175 FDK 1M568 2m. Xtal receiver \$65 kam R100 mobile scanning RX \$425 Kenwood R21 mobile scanning RX \$435 Yupiteru MVT-7100 almost new \$315 Shortwave receivers \$315 Shortwave receivers \$315 Shortwave receivers \$235 kenwood R21 mobile scanning RX \$235 Shortwave receiver \$235 kenwood R2000 RX+VHF conv \$235 kenwood R2000 RX+VHF conv \$255 kenw GR2000 RX+VHF conv \$255 kenw GR2000 RX+VHF conv \$257 kenwood R2000 RX+VHF conv \$
AOR AR 1000 hand-held, 1000 channels \$185 Bearar 200XL1 hand-held, c/w 900MHz \$165 Foirmate HP100 scanner \$175 FDK 1M568 2m. Xtal receiver \$65 kcm R100 mobile scanning RX \$425 kcmwood R21 mobile scanning RX \$315 Kcmwood R21 mobile scanning RX \$335 Yupiteru MYI-7 100 almost new \$335 Shortwave receivers Orake R8E "as new" condition \$750 kcm KC71E shortwave receiver \$675 kcmwood R2000 RX+WIF corw \$525 kcm KC71E shortwave receiver \$675 kcmwood R2000 RX+WIF corw \$525 kcm KC71E shortwave receiver \$675 kcm KC71E Shortwave RC71E Shortwave RC71
AOR AR1000 hand-held, 1000 channels \$185 Bearar 200XLT hand-held, c/w 900MHz \$165 Foirmate HP100 scanner \$175 FOK TM-568 2m. Xtal receiver \$65 kam R100 mobile scanning RX. \$425 Kenwood R21 mobile scanner \$315 Yaesu FRG9600 scanning RX. \$365 Yupiteru MVT-7100 almost new \$315 Shortwave receivers \$150 kam IC71E shortwave receiver \$250 kam IC71E shortwave receiver \$250 kam IC71E shortwave receiver \$250 kenwood R2000 RX+VHF com
AOR AR1000 hand-held, 1000 channels \$185 Bearar 200XL1 hand-held, c/w 900MHz \$165 Foirmate HP100 scanner \$175 FDK 1M568 2m. Xtal receiver \$65 kam R100 mobile scanning RX \$425 Kenwood R21 mobile scanning RX \$435 Yupiteru MVT-7100 almost new \$315 Shortwave receivers \$315 Shortwave receivers \$315 Shortwave receivers \$235 kenwood R21 mobile scanning RX \$235 Shortwave receiver \$235 kenwood R2000 RX+VHF conv \$235 kenwood R2000 RX+VHF conv \$255 kenw GR2000 RX+VHF conv \$255 kenw GR2000 RX+VHF conv \$257 kenwood R2000 RX+VHF conv \$

١	ralips/ Spoukols	
ı	Adonis AM508 desk mic, boxed	£75
١	Microwove modules 144/1005	
ı	Micrawave modules 2m transvert	285
ı	Microwave modules 70cms transvert	
	Nevada TM 1000 high power ATU	£75
ı	Tokyo HL1K/6 6m high power amp	£695
ı	Vectronics VC300 ATU+pwr mtr	
ı	Ynesu FL2000R HF amplifier	6350

Call us now - even if we haven't listed your radio, for what we know to be unbeatable P/X deals.

SHOWROOMS: 1A MUNSTER ROAD, NORTH END, PORTSMOUTH PO2 9BS **OPEN 6 DAYS A WEEK!** MAIL ORDER: 189 LONDON ROAD, NORTH END, PORTSMOUTH PO2 9AE

The Kenwood TS-850S



Keen operator Ed Taylor G3SQX takes a look at the Kenwood TS-850S, an h.f. transceiver which has established itself well since its introduction into the UK during 1991.

times, because the documentation is in six languages!). Everything is there in writing if you need to know.

However, the basic operation of the TS-850S is straightforward. Although not quite as intuitive as the TS-940 (for example), most of the controls work as you would expect.

The Kenwood TS-850S 1.8 to 30MHz h.f. transceiver.



There are advantages in reviewing equipment which has been available for a year or two. The first flush of excitement will have died down, and a more considered judgement is possible.

Another advantage is that existing users can assess reliability. Comparisons may also be made with competing equipment.

The TS-850S appeared in Britain during 1991, and has been popular since. It's an h.f. transceiver covering nine bands, operating from 12V, and is designed with many facilities and provides good value for money.

Not Much Competition

Surprisingly, there has not been much competition for the TS-850S. With the extra facilities the transceiver contrasts with most 12V rigs, which are fairly sparse with features, although it costs less.

In my opinion, Kenwood are following the trend towards smaller equipment, allowing simple portable and mobile operation. On the other hand, mains-operated transceivers are becoming bulkier and this is where the 'features wars' take place.

I think that the TS-850S is a bit of a hybrid. It provides many of the best aspects of both types.

Other manufacturers may have underestimated the demand for a fairly large transceiver such as the TS-850S. They've missed the chance of providing a rig with the facilities of a base station, combined with the possibility of 'occasional' portable use.

Two Approaches

There are two approaches to getting new equipment going. You can sit down, read all the documentation, and cautiously try each facility.

Alternatively, you can simply plug the equipment in and switch on, hoping for the best. With the Kenwood, I started off with the 'study first' method.

After about an hour, I just connected up and started having QSOs. This was much more fun!

I enjoyed using the TS-850S. There are many facilities available, and they are all explained in the manual (six

Clean Receiver

The TS-850S has a very 'clean' receiver. Even doing the '7MHz at night test'. I kept the Advanced Intercept Point button (AIP) pressed all the time on the lower bands. This circuitry reduces the sensitivity of the rig, but provides improved handling on the noisy bands.

The filters are good, and on s.s.b. it gives a reasonable compromise between audio quality and selectivity. It's possible to switch in various filters at each of two i.f.s, giving an ever-narrowing passband.

Concentric **Slope Tune** controls cut the r.f. bandwidth from the upper and lower ends. This effectively reduces QRM in crowded conditions. However, for any reasonably serious c.w. operating, I think that one or more of the additional filters would be needed.

In practice I found the notch filter was most useful. On some transceivers, the notch function seems to be an afterthought, but the TS-850S was able to deal with quite severe interfering heterodynes.

I also liked the dual-speed tuning knob. The normal tuning rate can be reduced to 1kHz per revolution by pressing the Fine key, which is excellent for c.w. When you combine this with the VFO CH key (which lets you click up and down in 10kHz steps), the choices for rapid QSYs are very flexible.

Transmitting

On the transmitter side, I was pleased with the reports on s.s.b. I tend to keep the processor running at a reasonable level all the time, and favourable comments were received on the audio.

It was easy to set the processing. The operator is able to select the Meter Peak Hold option, and can then switch the meter to Compression Level. This facility allows continuous monitoring, and ensures that the compression level is not too high.

There's also a key which gives a high boost to the voice, which seemed to add to intelligibility in noisy conditions. It might have the opposite effect if used by a YL, and experimentation would be needed.

I checked the c.w. output, and found it to be

HF Transceiver

acceptable, with a narrow bandwidth and no key clicks. Although the manual suggests that there will be a shortening of characters if full break-in is used at high speed, the effect was minimal at 40 words per minute (about my limit).

Using full break-in, there is a little more clatter in the headphones than with the TS-930/40 transceivers - a pity, because quiet QSK operation was a hallmark of Kenwood's equipment.

Metering was particularly good, making full use of the bar-graph style. My prejudices against this type of display disappeared completely, and I now find the needle movement on my own equipment harder to read. I suppose this is how they persuade us to buy new gear!

The s.w.r. monitor was very useful. Unfortunately you can only meter s.w.r. or compression level one at a time.

Memory System

The memory system on the Kenwood TS-850S takes a little mastering, but it works well. There are 100 memories, each storing mode and filter information. They are useful for nets, broadcast stations, contests and DXpeditions, etc.

I found the Quick Memory feature to be extremely valuable. Five frequencies can be stacked up and recalled easily on demand. This is ideal for temporary storage, where you can quickly page through the five to find the one you want and then retrieve it.

I also like the Kenwood system of dealing with split operation, to transmit on one v.f.o. and receive on the other. On the TS-850S there's little chance of transmitting on the wrong v.f.o., which is not the case with many rigs.

When on the air, it's helpful to monitor your transmit frequency, which can be done with the TF SET key. This control permits tuning of the transmit v.f.o., even if the dial lock is set. I consider these to be a well thought out combination of features.

There's also a choice of 35 selectable parameters through a menu selection on powering up. The parameters cover such options as changing step sizes for tuning, selecting frequency shift tones (f.s.k.), varying the c.w. keyer functions, and so on.

Most people will only need to adjust half a dozen of the selectable parameters. However, they are nonetheless useful to have available.

Another facility on the TS-850S, not available on all rigs is frequency input from numeric keys. I used this less than expected.

But when you actually need numeric key entry, there's no substitute for just entering the frequency required and having immediate access to it. This facility forms the basis for direct frequency control by computer, which switches directly to the frequency and mode derived from a DX spot on a Packet Cluster.

Automatic Antenna Tuning

The review TS-850S was fitted with the automatic antenna tuning unit, which I highly recommend. The automatic a.t.u. remembers the setting for each band. It also compensates for variations in the s.w.r by a quick press of the Auto Tune key.

The auto a.t.u. specification suggests that it will match an s.w.r. of up to 2.5:1. But in practice, I found it can cope with s.w.r. levels worse than this.

If the automatic system fails to match, you can adjust the a.t.u. manually. I had to resort to manual tuning to load my 7MHz dipole on 1.8MHz! This was an unfair test. Practical Wireless, January 1994 which taxes the most versatile tuners!

However, loading the 7MHz antenna up on 1.8MHz worked, and I had some perfectly R5 QSOs as a result. There is an insertion loss with the a.t.u., approximately IdB, so it's not really noticeable.

Another useful option on the TS-850S is the Digital Recording Unit (DRU). This stores c.w. or 'phone messages for later transmission.

The DRU is invaluable in contests. It enables a CQ to be sent while you're drinking a cup of coffee or checking multipliers, as well as saving the voice in a long s.s.b. event!

The speech quality from the d.r.u. is reasonable, sounding like a voice over the telephone. It's not quite as good as the real thing, but is pretty close.

Other extras are available to carry out digital speech processing, interface to a computer, to provide voice indications of functionality, and a range of other options. But, of course, all these extras add to the initial cost.

Cost And Purpose


When considering facilities, you have to remember the cost. You also have to consider the purpose for which the equipment was designed.

There's no point in complaining about the lack of a feature which would normally only be found in a radio costing twice as much. Bearing this in mind, I still have a few grumbles about the way in which some of the many facilities of the TS-850S have been implemented.

For example, on the TS-850S there's a knob which purports to be an audio tone control. The knob is supposed to provide top cut, but the effect is negligible. It does no harm, but it's a waste of precious space.

Additionally, the RIT/XIT control, which allows the receiver or transmitter to be varied a little either side of the main dial frequency, is not well implemented. The knob is too small, given that it will be used almost as much as the tuning knob itself (this is a failing of many rigs).

When I used the RIT/XIT control on the TS-850S, the amount of variation (maximum ±2.54kHz) is not really enough for s.s.b. In use, I found it difficult to reset accurately to zero, although this can be done remotely, under computer control.









I think that a 'clear' button would be useful on the RIT/XIT control. It would help if the designers should sit down with a contest operator or DXer, using all modes, and find out exactly what is needed.

As a c.w. operator'l was pleased that there is an internal keyer. This facility can be operated with a standard paddle. It is selected with a back panel switch.

However, the keyer facility would be better done with an extra socket for the paddle, retaining a socket for direct keying. As it stands, an operator using a computer keyboard for sending (more or less standard now in contests) has to switch out the internal facility, and use an external keyer if this is also required.

Filter System

The filter system on the Kenwood TS-850S works well, but it's not ergonomically perfect. To change from (let's say) maximum s.s.b. selectivity to maximum c.w. selectivity requires several pushes of two buttons (one for each i.f.).

So, why have the designers allowed for stepping through the different levels of selectivity with a single switch? After all, it's not of great interest to the user where the selectivity is achieved.

It was convenient however, to be able to monitor the outgoing signal on s.s.b., with a variable level control. This knob could also allow adjustment of the c.w. sidetone level, rather than the preset method actually used on the TS-850S.

Summing Up

In summing up, I think the TS-850S is generally well-designed. It also sells at a reasonable price, and fits a market niche largely overlooked by its competitors.

The TS-850S is also easy to get used to and has a surprising number of features. During the review period I talked to several owners and, without exception, they were pleased with their rigs.

None of the TS-850S owners I spoke to had had any reliability problems. Any criticism was prefaced with a remark to the effect that they couldn't see how they would have done better for the cost, and I'm inclined to agree. I am also grateful to GOOFE, G4IFB and WA2UGT, who spent time discussing their experiences of the TS-850S with me.

PW

Manufacturer's Specifications

Modes

Output power

Transmitter freq. coverage

Receiver coverage

Intermediate freqs.

Selectivity

Audio output

Selectable RIT and XIT

Memory channels

Power requirements

Dimensions

Weight

I.s.b., u.s.b., c.w., a.m. and f.s.k.

10 to 40W (a.m.), 20 to 100W all other modes.

1.8, 3.5, 7, 10.1, 14, 18.1, 21, 24.9 and 28MHz amateur bands.

100kHz to 30MHz (down to 30kHz with reduced specification)

73.05, 8.83MHz and 455kHz

(s.s.b. and c.w.) 2.4kHz, (a.m.) 6kHz, (f.m.) 12kHz at 6dB down

1.5W into 8Ω at 10% distortion

1.2 or 2.4kHz each side of centre frequency

100

12 to 16V d.c. at 20.5A, negative earth.

339 x 135 x 375mm

10.9kg (not including a.t.u. and accessories)

Note: The above are a brief summary of what we consider to be the most important specifications from a very comprehensive list. Editor.

My thanks go to Martin Lynch of 140-142 Northfield Avenue, London W13 9SB. Tel: 081-566-1120, FAX: 081-566-1207, for the loan of the review transceiver. They can supply the TS-850S at a cost of £1849.95, plus £10 P&P. They can also supply the TS-850 without the automatic a.t.u. for £1699.95.



MARTIN LYNCH

THE AMATEUR RADIO EXCHANGE CENTRE

For Global Reach

The Competition-Class

TS-850S+

In one design, Kenwood proved to the world that Engineering and Performance can be offered to the operator at a cost effective price. Isn't it time you proved if to yourself?



During December and January, Martin Lynch is offering the TS-850S on ZERO INTEREST over a whole 18 months. Deposit £439.00 with eighteen payments of only £70.00. Total Price £1699.00.

Phone or write for details.

A full written quotation is available on request.

140-142 NORTHFIELD AVENUE, EALING, LONDON W13 9SB



Jel: 081 566 1120

FAX: 081 566 1207





The last time PW readers heard from Peter Barville G3XJS, he was describing his QRP DXpedition to Monaco in our QRP 'special' in July. This time however, Peter has had the chance to try out a newly-introduced h.f. rig from the USA - the Ten-Tec Scout 555 1.8 to 28MHz transceiver.

I have long thought that the amateur radio market lacks suitably priced quality h.f. equipment. By this I mean equipment that's within the financial reach of those less able to afford the (now) very expensive and sophisticated compercial equipment.

Ten-Tec's reputation for producing high performance transceivers is well known. And I had heard about the Scout's introduction (at Dayton 1993) with interest.

The Scout 555 was introduced by Ten-Tec as a "Back to basics - With real performance" rig. It also promised to be a truly budget-priced transceiver.

The Ten-Tec Scout is supplied as a single band s.s.b./c.w. transceiver. However, it's capable of operating on all bands, 1.8 to 28MHz (including WARC) with the addition of extra plug-in band modules.

The plug-in band modules are approximately the size of a packet of ten cigarettes. They locate into the front of the rig on the left hand side.

The correct sideband is automatically selected for each band and there's no mode switch. For review purposes, the Scout I had on loan came with the 7 and 14MHz modules.

Traditional Oscillator

Unlike the Japanese manufacturers, Ten-Tec prefer to use a traditional variable frequency oscillator (v.f.o.) with crystal mixing (rather than a synthesiser). The Scout is no exception to their rule.

The Scout v.f.o. tunes from 2.2 - 2.7MHz and is permeability tuned, with the tuning knob varying the oscillator inductor. This results in a very positive feel to the tuning, but with a slightly less 'free' feel. Back-lash was virtually non existent.

Ten-Tec have employed their Frequency Lock System (FLS) with the Scout v.f.o., which automatically compensates for oscillator drift. This seems to work well, and I did not notice any appreciable drift when using the rig.

Internal Keyer

The internal keyer (an emulated Curtis type B) is adjustable between five and 50w.p.m. by a very unusual system. It's achieved by switching the digital read-out to indicate keying speed, adjustment is made by touching the 'Dit' paddle to increase the speed, and the 'Dah' paddle to reduce it!

Transmission on c.w. is not possible while the speed is being adjusted. Some c.w. operators may find this 'preset speed' an inconvenience. Also, there's no battery back-up, and therefore the Scout will always return to its default value of 25w.p.m. after the rig has been turned off.

Ten-Tec's superb c.w. QSK (full break-in) is legendary. It's one of the reasons why the Scout is a joy to use on c.w.

There is no transmit/receive switch provided on the Scout. However, for those who would prefer, the p.t.t. switch on the microphone could be used on c.w. as a

Ten-Tec Scout 555 HF Transceiver

The Ten-Tec Scout 555 h.f. transceiver, fitted with the 7MHz band module.

transmit override switch - with the microphone gain turned to zero!

Variable Bandwidth Filter

The Scout has a 9-pole 'Jones' type variable bandwidth filter with front panel control between about 500Hz and 2.5kHz. This avoids the need for an additional expensive narrow c.w. i.f. filter, and it works very well indeed.

The c.w. keying waveform on the monitor-scope looked very good. On air reports were of a pleasant 'soft keyed' sounding signal.

Similarly, reports received on s.s.b. (using the optional Ten-Tec hand-held electret microphone) were good. The rig easily delivered 50W (measured on a Bird Thruline power meter) into a 50 Ω dummy load.

The preset power control (accessed through the bottom cover) enables the power to be reduced to a minimum of 3W. I would have liked an externally adjustable power control, but was pleased to find provision for reducing the output to true QRP levels. The c.w. side-tone level adjustment control is also accessible through the bottom cover.

The transmitter is protected from instantaneous damage from load impedances ranging from a dead short to an open circuit. No damage should occur if the rig is inadvertently operated into a short, or open, circuit. Operation at full (or near full) power is allowed with an v.s.w.r. of up to around 2:1.

The Receiver

The receiver performed very well indeed. It appeared to cope without difficulty with the strong 7MHz signals after dark.

There are some spurious signals noticeable when tuning across the 500+kHz tuning range, but the strongest of these fell outside the 7 and 14MHz bands (the two modules supplied with the review model). The weaker spurious signals will not normally present a problem.

Noise from the digital frequency read-out is present on one or two discrete frequencies. But again this is not a problem in practice.

Summing Up

In summing up my impressions, I must say that I enjoyed using the Scout very much indeed. I found its performance very effective. It's a compact 'no frills' rig which is fun (and easy) to operate, and will make an ideal transceiver for portable working.

I did not have the opportunity to try it as a mobile rig. I actually wondered whether its mechanical frequency stability will be quite adequate, but there should be no difficulty finding somewhere to mount it in the car.

The Scout's price in the USA is \$495, with each additional band module \$25. At those prices, the Scout



makes an excellent budget rig.

In the USA I would be very tempted indeed to buy one myself, together with two or three suitable band modules, for portable use. However, at the current UK price of £589 (and £39.95 for each band module), it's hard to recommend the Scout.

It's a pity, but the cost of the rig, plus modules for every h.f. band, will approach that of a Kenwood TS-50S. Ten-Tec have given us the "Back to basics - With real performance" rig - and all that's missing in the UK is the "budget price"!

My thanks go to Waters & Stanton Electronics of 22 Main Road, Hockley, Essex SS5 4QS. Tel: (0702) 206835 or 204965, FAX: (0702) 205843, for the loan of the review model which they can supply for £589 plus P&P. Extra band modules are available for £39.95 plus P&P.

PW



Fig. 1: Changing the band module on the Ten-Tec Scout 555.

After seeing his copy of the G3XJS review, Jeff Stanton G6XYU of Waters & Stanton sent us the following comments in answer to points raised by Peter Barville. Editor.

Many thanks for letting me see the draft of Peter Barville's interesting review of the Scout transceiver. I was pleased to see that like other reviewers, he is generally very enthusiastic but there are one or two points I would like to clarify.

Peter compares the Scout with the Kenwood TS-50 but should bear in mind that the Kenwood rig has no v.s.w.r. meter, no variable band width filter and no electronic keyer, all of which the Scout has as standard. Peter mentions the American price of the Scout but omits to mention the local sales tax which would be added. Is the Dollar price relevant? You would never quote the Yen (Japanese) price.

However, I have saved the best news until last. This is that as we are selling the Scouts in such large quantities we have been able to renegotiate the selling price and from our next advertisement the UK retail price including VAT will be £499. Additional modules remain priced at £39.95 each.

Jeff Stanton G6XYU Waters & Stanton

Electronics.

Manufacturer's Abridged Specifications

General

Frequency coverage

Modes

Frequency control

Offset tuning

Antenna

Power requirements

Power requirements

Dimensions

Weight

Receiver

Type Intermediate frequency

Sensitivity

Dynamic range

Audio output

Transmitter

Single sideband generator

Output

Carrier suppression

Unwanted sideband

Keyer

Frequency offset (c.w.)

Metering Microphone All amateur bands 1.8 to 28MHz (plug in modules)

c.w., u.s.b., u.s.b. (selected automatically for band in use)

Permeability controlled crystal mixer v.f.o.

±1kHz nominal (on receive)

500 unbalanced

12 to 14V d.c., 600mA receive

10A transmit @ 50W output, 4.5A @ 5W output

64 x 184 x 248mm

2.4kg

Superhet (with 9-pole crystal filter adjustable 500Hz to 2.4kHz)

6.144MH

0.35μV typical for 10dB @ 2.4kHz bandwidth

85dB at 20kHz.

1W into 8Ω with less than 2% distortion

Balanced modulator and 8-pole crystal filter 50W a.l.c. controlled, internal power level control

-45dB typical

-45dB typical

lambic (Curtis i.c.) 5-50w.p.m.

700Hz

s.w.r. or forward power

200 to 50kΩ 5mV outputs (built-in power for electret inserts)




Fig. 2: An internal view of the Model 555 transceiver, showing the heatsinking for the p.a. stage (right).

Practical Wireless, January 1994

Kits And Bits

Tex Swann G1TEX, explains where you can find find those kits and building blocks for projects.

If you've read the articles 'Setting Up Your Workshop' and 'Tex's Tips' in the December 1993 issue of *PW*, then you're probably now looking for something to build.

This article is to give you an idea of who can supply which parts.

There are some (although now becoming rare) corner shops where you can buy components and boxes. I'm not going to try and mention those shops here, even though they do a good job. This article is about where to get hold of those radio bits and pieces.



components, and a set of

instructions on how to put them

all together, are ones that I term

most people will choose, and they

full kits. These are the kits that

You will find Dick Pascoe GOBPS of Kanga fame at many rallies.

KITS OF PARTS

Let me start with kits of parts, or part kits to get you going more quickly. Kits can be of three main types: basic, full and excellent. Since the demise of Heathkit, not many suppliers fall into the top end of excellent. Cost alone makes kits of this type rather more expensive than most of us can afford.

To explain the method of coding kit types, I assume that a basic kit is merely a p.c.b. and the more difficult to find bits. This type of kit may be the cheapest form of building and a degree of knowledge may be necessary to complete it. If you are unsure about your abilities, perhaps you should wait until you feel more confident.

Kits supplied with all

provide excellent value for money.

Some full type kits cross over into the excellent category. In this group you get all the bits, including wire, screws and other hardware parts along with the instructions. This group of kits is good for those starting out in building projects.

Most of the 'homegrown' kits fall into the top end of full and the lower end of excellent, and will be suitable for the vast majority of readers. Some beginners may need help with parts of some projects. If you are unsure, build it with a friend.

COMPLETE HOME-BREW

The final type of project is the complete home-brew, possibly even designing it yourself. If this

type of project is for you, then we have included firms that will supply bits and pieces for your project.

If you don't want to do your own design, than p.c.b.s are available, from Badger Boards for most previous PW projects. Reprints of the various projects are available from the PW Book Service. Prices

vary, depending on how many issues of *PW* the project appeared in.

KIT SUPPLIERS

Of the kit suppliers we know of, most are to be found at rallies. Many suppliers support low transmitter power working (QRP is less than 5W of r.f.), and are active supporters of the GQRP club. Novice Licence holders should find these kits an ideal, not to mention cheap, entry onto the bands.

Badger Boards can supply p.c.b.s for PW kits. John Badger fully supports Novice and Full RAE students. As an instructor he has knowledge of their requirements. He has developed many electronic kits to further the self teaching side.

self teaching side of amateur radio. C. M. Howes Comunications have been

have been producing some very good kits for some years. At rallies, Dave is happy to discuss the projects in more detail. The kits are designed to a very high standard and come with information on general soldering and workshop practice (see the

audio filter kit review in this issue). The latest kit is the CTU150 antenna tuner handling up to 150W of r.f.

Cirkit Distribution can supply kits for all sorts of projects, many of which are radio related. See their catalogue for more details.

Hands Electronics Kits is a comparitively new name on the kit scene, but one that aims to become well known. Kits are available from test equipment to complex transceivers. See the Hands Kits TCV/7 review elsewhere in this issue.

J.A.B. Electronic Components can supply both kits of *PW* projects, and parts for other projects. Their latest catalogue sheets give details of many kits in a variety of price brackets. They can also supply almost any part you need for your own project.

Jandek manufacter a range of inter-related kits for the radio hobbyist. These kits range from the Noise Bridge that Peter Dodd finds so useful in his 'Antenna Workshop', to full blown transceivers covering most h.f. bands. More details of their range, can be found in their catalogue sheets.

Kanga Products may be found at most rallies. Look out for the Kangaroo sign on the day. Underneath the 'Kangaroo' you'll find Dick Pascoe selling and discussing the G3ROO kits. Kanga supply bits and pieces as well as kits, the kits cover a range of projects, and are suitable for all levels of skill.

Kent Keys make a variety of kits for Morse keys. So, you've




A wide range of Velleman kits are available from Maplin Electronics.

built a transceiver, and that works well, why not build your own Morse key, and make it a full blown home-brew station?

Lake Electronics, another kit manufacturer that has been around for a long time. Alan Lake is heavily involved with Novice Licence training and his kits, 'With all the bits', show this. Only space and a few tools are neccessary to complete these kits.

LMW Electronics Ltd. is a comparatively new firm that specialises more in microwave projects, with transverter kits for



Waters & Stanton Electronics import the American Ramsey kits.

the 23, 13 and 9cm bands. They can supply power amplifiers for these bands, along with pre-built preamplifiers for the 934MHz CB frequency band.

Mainline Electronics is one of the best sources for hard-to-get r.f. parts. They also stock kits for some of the projects from the ARRL Handbook. Look out for microwave transverters and v.h.f. or u.h.f. power amplifiers.

Maplin Electronics have a

30mm thick catalogue, available through high street newsagents. Shown in it are many pages of projects to build, along with bits and pieces for your own projects.

Waters & Stanton Electronics stock not only the commercial equipment, they also stock a variety of kits to make. Their catalogue shows that their stock range includes Howes, MFJ and the well known range of Ramsey kits from the USA.

FURTHER READING FOR IDEAS

There are many books that a builder of home brew projects. The following are just a short list of what we feel are useful books. Prices are shown with each book, but please note P&P charges must be added to each order. For more details, refer to the Book Service pages in the Arcade section of PW.

ARRL UHF/Microwave Experimenter's Manual is a compilation a various projects for the more advanced builder. £14.50

A Beginner's Guide To Modern Electronics Components by Robert Penfold. £3.95

G-QRP Club Antenna Handbook a book concerning itself with antenas and transmission lines but with some projects to build. £5.00

Hints And Kinks For The Radio Amateur is a compilation of ideas that have been published in QST magazine. £4.95

How To Design And Make Your Own PCBs by Robert penfold.

Just the book if you want to do it all yourself. £2.50

More Advanced Power Supply Projects All transmitters and receivers need a source of power. Robert Penfold shows you how to make all types. £2.95

QRP Classics, a number of low power (QRP) simple projects for hobbyists. £9.95

Solid State Design For The Radio Amateur designing your own projects with examples to follow. £10.95

Test Equipment Construction Test equipment is often forgotten when building projects at home. This book shows some simple projects to build. £2.95

W1FB's QRP Notebook. Doug De Maw is well known for the quality of his home-brew projects. Another one of the 'W1FB's....' series of books. £7.95

ADDRESSES

Badger Boards, 87 Blackberry Lane, Four Oaks, Sutton Coldfield B74 4JF. Tel: 021-353 9326.

C. M. Howes Communications, Eydon, Daventry NN11 6PT. Tel: (0327) 60178

Cirkit Distribution Ltd., Park Lane, Broxbourne, Herts EN10 7NQ. Tel: (0992) 444111 or FAX (0992) 464457.

Hands Electronics, Tegryn, Llanfyrnach, Dyfed SA35 0BL. Tel: (0239) 77427.

JAB Electronic Components, The Industrial Estate, 1180 Aldridge Road, Great Barr, Birmingham B44 8PB. Tel: 021-366 6928 or FAX 021-366 6237.

Jandek, 6 Fellows Avenue, Kingswinford, West Midlands DY6 9ET. Tel: (0384) 288900.

Kanga Products, Seaview House, Crete Road East, Folkestone, Kent CT19 4AU. Tel: (0303) 276171.

R. A. Kent (Engineers), 243 Carr Lane, Tarleton, Preston, Lancashire PR4 6YB. Tel: (0772) 814998 or FAX (0772) 815437.

Lake Electronics, 7 Middleton Close, Nuthall, Nottingham NG16 1BX. Tel: (0602) 382509.

LMW Electronics Ltd. 12 Bidford Road, Braunstone, Leicester LE3 3AE. Tel: (0533) 630038.

Mainline Electronics, PO Box 235, Leicester LE2 9SH. Tel: (0533) 777648/780891 or FAX (0533) 477551.

Maplin Electronics, PO Box. 3, Rayleigh, Essex SS6 8LR. Tel: (0702) 554161. FAX (0702) 553935.

Waters and Stanton, 22 Main Road, Hockley, Essex SS5 4QS. Tel: (0702) 206835 or FAX (0702) 205843.

THE FOLLOWING SUPPLIERS PRODUCE KITS OR SUPPLY PLANS OR PARTS. SPACE DOESN'T ALLOW US TO LIST MORE DETAILS. PLEASE CONTACT THE SUPPLIER FOR MORE DETAILS.

Brian Jordan G4EWJ, 42 Ben Nevis Road, Birkenhead L42 6QY. Tel/FAX 051-643 8506.

(Suppliers of Toko coils and other components)
Bonex, 12 Eleder Way, Langley Business Park, Slough, Berkshire SL3 6EP. Tel: (0753) 49502.

(Heathkit Support)

Cedar Electronics 12 Isbourne Way, Broadway Road, Winchcombe, Cheltenham, Glos GL45 5NS. Tel: (0242) 602402.

Coltec Electronics 330 Brays Road, Sheldon, Birmingham B26 2PS. Tel: 021-722 2429 or 021-628 7839.

Greenweld Electronics, 27 Park Road, Southampton SO1 3TB. Tel: (0703) 236363 or FAX (0703) 236307.

Marco Trading, The Malting, High Street, Wem, Shrewsbury SY4 5EN. Tel: (0939) 232763 or FAX (0939) 233800.

(Plans Only)

F. G. Rylands, 39 Parkside Avenue, Millbrook, Southampton SO1 9AF. Tel: (0703) 775064

Spectrum Communications, Unit 4, Grove Trading Estate, Dorchester. Tel: (0305) 262250.

InterTAN (Tandy) UK Ltd., Tandy Centre, Leamore Lane, Walsall, West Midlands. Tel: (0992) 710000.

(PW Tiny TIM)

Walford Electronics, Upton Bridge Farm, Long Sutton, Langport, Somerset TA10 9NJ.

REVIEW

As a keen home-brew enthusiast, the Rev. George Dobbs G3RJV is very willing to encourage others to 'have a go' and he's tried out a transceiver kit from Hands Electronics, a relatively new name to the amateur scene in the UK.

The Hands Electro Transceiver Kit



One of my earliest amateur radio mentors always maintained that his ideal evening "was a good pipe of tobacco and a few watts on forty metres". Thirty years ago 7MHz was probably a more userfriendly band, but it still has the potential to give a lot of enjoyment with a modest amount of power.

Some time ago I reviewed the Hands RX1 Superhet Receiver kit for 3.5MHz. I found it capable of producing good results, so I was interested to try the TCV/7, a development from the RX1 receiver circuit to a 7MHz 10W c.w. transceiver.

SUPERHET RECEIVER

The TCV/7 is a superhet transceiver in kit form. It has the now familiar NE602, MC1350P, NE602, LM386 line up in the receiver.

It may be a popular arrangement, but the TCV/7 lineup requires quite a few touches of design skill to achieve the optimum results. The NE602 is not the world's best front end mixer and many a superhet transceiver has been thwarted by a poor i.f. filter.

The TCV/7 includes a

separate v.f.o. with RIT (receiver off-set tuning) circuitry. The first NE602A receives the antenna input via a three-pole Butterworth type bandpass filter.

The signal is then matched into the i.f. crystal filter. This filter is a 4-pole ladder type using 4.4336MHz crystals, which are mass produced for use in colour televisions.

The builder can opt for two nominal bandwidths, 2.2kHz or 500Hz. The MC1350 i.f. amplifier has a manual gain control but a.g.c. may be added with an optional board.

The second NE602A functions as a combined b.f.o. and Product Detector and feeds the LM386 Audio Amplifier.

THE TRANSMITTER

The transmitter takes the v.f.o. signal and mixes it, in another NE602A, with a crystal oscillator. The resulting signal passes through a band-pass filter terminated with a Pi attenuator with resistance values to set the output power of the transmitter.

The TCV/7 is somewhat unusual in having an LM6321 buffer. This device has the ability to accept a high impedance input

and drive a low impedance load.

The LM6321 drives a 2N3353 transistor in Class A feeding a 2SC1969 power amplifier. The 2SC1969 is rated at 18W, but in the TCV/7 is run at under 10W output. A 3-pole, 7-element, low pass filter cleans up the signal for transmission.

The control circuit offers semi-break-in facilities. This changes the circuitry from receive to transmit and mutes the receiver to allow monitoring of the signal.

THE KIT

The TCV/7 Kit is supplied with two printed circuit boards (main board and v.f.o.) all the components and a comprehensive manual. A case kit is also available at extra cost.

The p.c.b.s are high quality glass fibre boards. They are fully tinned and have all component placings screen printed on the top side. The manual layout drawings show exact copies of the placement markings at about twice the size.

EASY BUILD

It was easy to build the kit when following the "tick as you go"

mics TCV/7 CW

method of the manual. Most of the inductors are ready wound but there are some which need to be wound by the constructor.

The only likely problems could occur with the coupling transformers. But to overcome this, a series of simple drawings show how these are wound.

COMPREHENSIVE SECTIONS

The manual contains a comprehensive test and alignment sections. The only test equipment required is a high impedance multimeter, a general coverage receiver, a 50Ω dummy load and a power meter.

The text describes how a simple power meter can be made, Hands Electronics have also worked out the v.f.o. tuning values very well. The transceiver I built tuned across the required range within a couple of minutes.

After the d.c. checks on the main board, I switched on and could hear amateur signals immediately. I heard DL3KKN calling CQ.

So, throwing caution to the wind, I called DL3KKN on the unaligned TCV/7 into my doublet antenna. He came straight back and gave me a report of RST589 from Bonn! Feeling pleased, I carried out the rest of the alignment procedure.

INPUT FILTER TIP

The input band-pass filter can be aligned using signals on the band and I've a small tip here. It's tempting to peak for maximum noise. On 7MHz this is unwise because you can be peaking adjacent broadcast signals.

The best method is to choose a weak signal. Then tune for maximum before slightly detuning until the background noise reduces without much loss of the required signal.

The provided values for the Pi attenuator pad, which controls the transmitter output, produced 7W of r.f. output. Slightly more or much less is possible by changing the values.

In a few evenings of casual use, I worked all across Europe with the 7W and the simple doublet antenna. I opted for the 500Hz ladder filter values and I was amazed at how well it worked for such a simple filter. It produced very pleasant c.w. reception.

I had two criticisms of the kit. The muting of the receiver was poor on the highest setting of the i.f. gain control. The control voltage could not override the effect of the front panel control.

Also the reset on the r.i.t. was not centred. I telephoned Hands Electronics about these two points, As a result of our discussion changes have been made to

the values in both circuits. Sheldon Hands told me he welcomes feedback from kit

a telephone help

service.

SUMMING UP

In summing up, I must say that I liked the TCV/7. It was easy to build, easy to get working and gave pleasing results. The input filter handles 7MHz very well during the difficult evening conditions.

I feel that the TCV/7 could make a main rig for a modest amateur station. Set to 5W output, the rig would be a worthwhile QRP transceiver for 7MHz.

My thanks go to Sheldon Hands of Hands Electronics at Tegryn, Llanfyrnach, Dyfed, Wales SA35 OBI. Tel: (0239) 77427 for supplying the kit for review. The TCV/7 kit costs £85 plus £2.50 Postage and

Prices for the case kit and the a.v.c./audio filter kit Packing. are available on application.





Fig. 1: Inside view of the transceiver as completed by Rev. George Dobbs G3RJV.

Back To The Drawing Pin Board 7 MHz direction of the Drawing-pin board 7 MHz d

The Drawing-pin board 7MHz direct conversion receiver project described by Steve Ortmaver G4RAW.

Steve Ortmayer G4RAW is very keen to encourage others to rediscover basic construction. So, he collared the entire stock of drawing pins in Yorkshire to come up with a simple 7MHz receiver using his practical drawing-pin and board method. Try it out rediscover radio construction!



In Milan in 1398, a row broke out when the builders of the Cathedral were accused of not sticking to accepted theory. "Theory is one thing, practice is another" they said. They did not know much theory, but they knew how to build a Cathedral, Well, Milan

Cathedral is still there, so perhaps they were right!

The same is true of some radio amateurs who may not know much theory, but have some good practical ideas. Doug DeMaw W1FB is someone who knows all the theory and all the practice as

well! This simple d.c. receiver is based on ideas in his Design Notebook which is full of great projects.

THE CIRCUIT

The circuit is laid out on drawing pins to follow the circuit diagram. The v.f.o. can be built first and checked for output with a diode probe.

The frequency covered can then be checked by listening to it on a receiver or with a frequency counter. You may have to experiment with the number of turns or

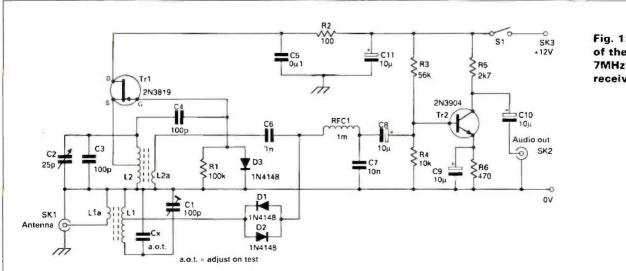


Fig. 1: Circuit of the basic 7MHz d.c. receiver.

SHOPPING LIST Metal film miniature 0.25W 10% 100Ω R2 470Ω R6 $2.7k\Omega$ R5 10kΩ R4 R3 56kΩ 100kΩ R1 Capacitors Variable preset 100pF C1 (or smaller value (Cx) plus fixed capacitor) Variable C2 Jackson type 25pF Disc ceramic C3, 4 100pf C6 1nF 10nF **C7** 100nF C5 Electrolytic 10V d.c. C8, 9, 10, 11 10µF Inductors 40 turns 26s.w.g. on T68-2 toroid L1 Lla 4 turns over L1 L2 32 turns 26s.w.g. on T68-2 toroid L2a 6 turns over L2 RFC1 1mH Semiconductors Diodes 1N4148 D1, 2, 3 2N3819 1 Tr1 2N3904 Tr2

MISCELLANEOUS

Antenna socket to suit (phono type or BNC), 3.5mm jack socket for earpiece/earphones, d.c. power socket (or other size to suit), s.p.s.t. miniature toggle switch. Wooden base-board (softwood off-cut or from DIY store), drawing pins (heavy duty artist's brass type are best), connecting wire, p.c.b. off-cut for front panel.

Fig. 2: Base-board layout for the direct conversion receiver showing drawing-pins used as soldering points.

with the value of C3. I only had a 50pF tuning capacitor and this gave the best coverage with C3 omitted.

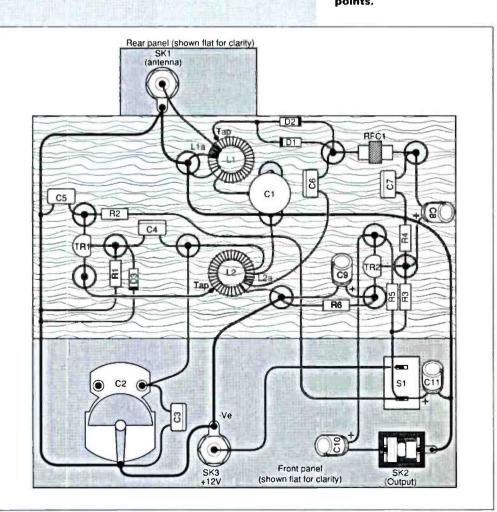
The a.f. amp can be built and checked by connecting up a sensitive earpiece and applying a wet finger to the audio input. The rest of the circuit can be air tested with a good antenna.

ADDING AN LM386 AUDIO AMPLIFIER

You should be able to hear strong signals by peaking C1. Better results can be obtained by adding the LM386 audio amplifier which I described in the 'Challenger' 3.5MHz receiver on page 36 of the January 1992 PW.

Even better results can be had by adding a simple radio frequency pre-amplifier. Build it - and have fun rediscovering radio construction!

PW



Communications In The Red Zone

Adrian Knott G6KSN has come up with a rather novel approach to amateur communications using electromagnetic waves. Adrian's system uses the infra-red end of the spectrum to avoid the crowded bands and provide a rather 'different' project.

I've always been fascinated by the different ways of electronically processing speech and sending it to some remote location via electromagnetic radiation. This circuit uses a frequency modulated subcarrier superimposed on a main carrier at 319THz (940nM).

The system I'm describing is immune to most forms of interference which its a.m. counterparts suffer from very badly. It also has a good range and introduces very little distortion to the original signal and would be ideal for data transmission up to at least 2400 Baud.

PROJECT ORIGINS

The project origins started when I tried out an a.m. baseband system. The received audio quality was

excellent but it was very severely affected by mains hum from any incandescent bulbs in the vicinity.

Additionally, the original system had no a.g.c. So, as a consequence, I had to re-think the situation.

If an I.e.d. is pulsed on and off very quickly and the speed of the pulses is altered in sympathy with the desired audio, an f.m. signal superimposed on the light carrier will be created.

I eventually chose 65kHz for the centre frequency. This is a compromise between being able to switch the l.e.d. cleanly and modulator linearity.

The receiver can now be 'tuned' to 65kHz. The input signal is limited and then fed to a frequency discriminator/demodulator, and there's no more mains

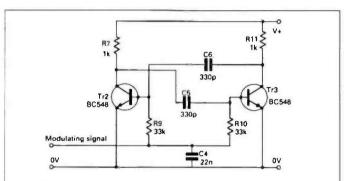


Fig. 1: A simple square wave generator, capable of being frequency modulated, forms the basis of the G6KSN infra red communications project (see text).

hum since the receiver is tuned well above the mains frequency.

With the new approach there are no more problems with received audio level. This is because it will remain constant (for a given deviation) and only the signal to noise ratio will change (the noise gradually increasing as the signal gets weaker).

THE TRANSMITTER

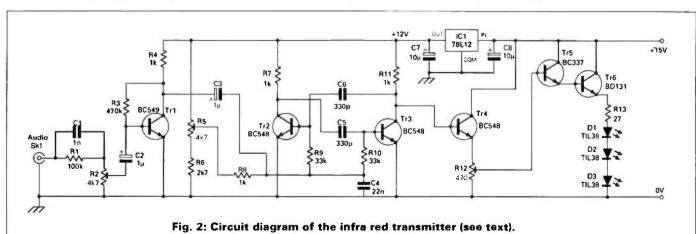
Let's now take a look at the transmitter. A simple square wave generator, capable of being frequency modulated in the form of the astable multivibrator is shown in Fig. 1.

The transmitter output

frequency, being proportional to Vin. (within limits) is ideal for the purpose. The final circuit is shown in Fig. 2.

The input from R2 via the pre-emphasis components R1 and C1 is fed into the base of Tr1 via C2. The transistor Tr1 forms an audio amplifier which provides the modulating voltage for the astable multivibrator, Tr2 and 3, whose free running frequency is set by R5 to 65kHz (peak deviation is about ±12kHz).

The collector of Tr3 whose output is a square wave, is fed to the voltage follower/buffer Tr4. The transistors Tr5 and 6 form the output driver and are configured as a Darlington pair.



The resistor R13 serves as a current limiter. It can be used to monitor the diode drive which is set by R12 and must be set such that the l.e.d. (s) are not over-driven.

RECEIVER CIRCUIT

The receiver circuit diagram is shown in **Fig. 3**. The infra-red signal is received by D4 which is d.c. coupled to the wideband amplifier Tr7.

The output of Tr7 is capacitively coupled to the tuned circuit formed by C10 and L1. The now filtered output is fed to the base of Tr8, this is another amplifier which brings the signal level up sufficiently to directly drive the TBA120S f.m. limiter/detector.

The capacitor C13 is included to roll off the very high frequencies which may otherwise cause instability. The capacitors C16 and 18 are included to enhance the low frequency response of the i.c. This is because the internal capacitors are for use at typically 10.7MHz, and they don't provide adequate coupling in this application.

The tuned circuit formed by L2, C17 is damped by R20. This damping effect is in order to improve the bandwidth and thus minimise distortion.

The demodulated output is taken from pin 8 of the i.c. via C20. The capacitor C19 is part of the de-emphasis noise reduction circuitry.

Variable resistor R21 sets the audio level. It also feeds into op-amp IC3 which is biased to run from a single rail. The transistors Tr19 and 10 form the audio output stage, the standing current being set by R29.

The main feedback path is via R26 and 27, and C24. These components set the gain of the amplifier and also help to minimise distortion.

The loudspeaker is a.c. coupled to the emitter junctions of Tr19 and 10. These devices should preferably be matched for gain (H_{fe)}.

CONSTRUCTION STRAIGHTFORWARD

Construction is quite straightforward and the two units can be built on Veroboard or in similar fashion. Layout is not critical because the frequencies handled are not high.

If full duplex working (two-way operation) is required then obviously two of each circuit will be required. By carefully positioning the TX and RX diodes and employing a screen between them, telephone style conversation can be achieved.

Incidentally, L1 should not be mounted directly next to L2 otherwise the receiver may tend to self oscillate. In my prototype these inductors were mounted about 75mm apart.

The diodes should be fed remotely via screened cable. But watch the capacitance of the cable used to connect the receive diode since the impedance is rather high.

Unscreened cable should not be used. If you do, it may cause the transmitter to radiate or the receiver to pick up one of the v.l.f. transmissions such as MSF on 60kHz.

SETTING UP

When the construction stage is completed you can start setting up. Begin by checking the boards for any unwanted solder bridges, etc.

If all appears to be well, you can set the receiver R21 to minimum volume. Then set R29 to minimum resistance and with a multimeter (set to read milliamps) in line, apply 12-15V to the receiver.

The current consumption should be very low, about 10mA. If it's much more than this, switch off immediately and check for shorts on the board.

If all is well, advance R29 so that the current rises by 2-3mA. Then turn up R21 and white noise should be heard on the loudspeaker.

Now you can start with the transmitter. Turn R2 to minimum, R5 to its central position and R12 to minimum.

MONITOR CURRENT

Now apply 15V and again monitor the current which should be only a few milliamps. Next, you can rotate R12 clockwise and the current should start to increase.

If all is well, disconnect the meter and re-apply power. Set the meter on the low volts range (0-3V typical) and monitor the voltage across R13.

Now you can adjust R12 for the required drive level, i.e. l_{av} =V/27. So, for 1, 2 or 3 TIL38s this can be set about 75mA or 2V on the test meter.

If more than three diodes are to be used, it's better to

add another feed resistor from the emitter of Tr6. But of course each resistor/diode combination should be identical. Watch also for the temperature of Tr6, as a heatsink may be required for large stacks.

You can now adjust R5. And if a frequency counter is available this may be set precisely to 65kHz by monitoring the emitter of Tr4.

If a frequency counter is not available, R5 can be set approximately by placing the transmitter unit close to a long wave receiver. The receiver is then tuned to the harmonics.

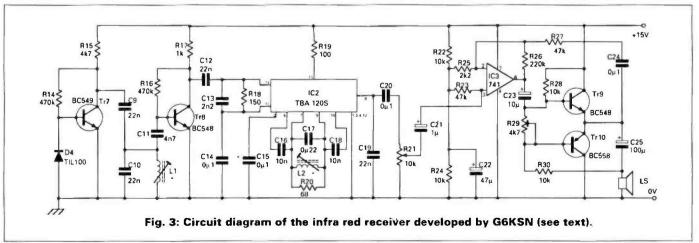
WHISTLE TUNED

The harmonics should occur at 195 and 260kHz. A 3kHz whistle should be heard when tuned to Radio 4 at 198kHz. But, make sure by checking at 260kHz because it may be oscillating at 48.7kHz (4th harmonic 195kHz).

Once the receiver is tuned, apply audio line level to the transmitter (about 500mV r.m.s.) and set R1 at the midway point. If the transmitter is now brought close to the receiver, the receiver noise should reduce and audio should be resolved.

Now adjust L2. Then you should separate the transmitter and receiver until the signal becomes noisy. Then adjust L1 on the receive board for best signal to noise ratio.

If the core of L1 has to be screwed fully in, then C10 can be increased to 27nF and L1 retuned (in practice this is unlikely to happen). The units are now aligned and may be installed.





The old adage a leopard never changes his spots, is very true. The only **IMAGE** we've changed at Martin Lynch is the size of the showroom! Moving to much larger premises has

enabled us to hold even more stock, with even more choice. What hasn't changed is the courteous service, after sales back-up and customer care. Prices too, haven't changed, they're still the most competitive in the country. If you see your new rig advertised at a better package deal elsewhere, but would rather have 'peace of mind' buying from someone who has always cared, then give my sales team a ring. If it's a genuine quote, we'll match it.

Wouldn't you rather buy from Martin Lynch?



Second Hand Equipment

People print lists. Little lists. If you want to see 1650 sq ft of space crammed full of good clean gear, then call in. If you're overseas or can't make the journey then send for your FREE LIST. It goes on & on & on... Yes it is all guaranteed, yes we can offer INTEREST FREE ON MOST OF IT, IMANY part time companies cannotl. and we will willingly take other goods as trade in. We are still collecting clean used gear FREE OF CHARGE IN THE U.K., (if you've got the original packing), so get dialling for a quote and our courier will be around the same day.



Due to the Increase in space, we now have a very large selection of books on show. With titles from the RSGB and many other publishers, you will be sure to find the title you are after. PW & Short Wave are also available!

make full use of our **EIGHT** demonstration

lartin's January Bundles

MID TO UPPER RANGE USER

Vaesu FT9900C



Buy a brand new FT990 100W HI base statem and and Buy a brand new Friend Tolki If base stirbon and will throw in a matching MD1-C8 BASE ARCROPHONEL and let YOU DAY FOR A WHOLE EIGHTEEN MONTHS, FREE OF INTERESTI

Deposit only £468.00, with eighteen payments of £79.50, total £1899, ZERO APR.

Kenwood TS-8505



With or without Auto ATU and three yearly. Niter its introduction, result Rob. Marinors report in this fisture to see why the ment at TRENVOOD are pleased with themselves. Smilet spen to the Yassus ET990, the choice its yours - they're both excellent! Add E149 for the lauto atu.

Deposit only £439, with 18 payments of only £70,00. Total £1699, Zero

Ideal for the starter or second station

Yaesu FT840



The latest HF-air bend transcener from Views Looks like intFT690, without a flew to the turnmings. The Views illnecophone included in this one! Indicate a good 13 8V supply end a VCI american turner paus a 172 size 65/6V anterims and you are away!

Deposit only £325, with only twelve payments of £66.25. Total £1120.00 ZERO APR.

MID RANGE HE OPERATION

Icom IC737



I seid it was good before Perer Hart & Rob Marmon did you want harms. I've got plenny Satisfaction comes guierner work with this one 100W of pure HP power and a synthetic that's moother than loger Halls head Waft a free maching \$9.21 specified worth 6.00W of pure HP published with a free maching \$9.21 specified worth \$6.54.

Deposit only £409, with twelve payments of only £95.00 Total £1549,00 Zero APR

Kenwood TS-6905



Deposit E439,00 with twelve payments of only E105,00, Total E1699, Zero APR

MOBILE & PORTABLE H.F.

Kenwood TS-505



it broke all records when it was introduced and it till has no competitors. The TS-50S really itoes push out a cool. 100W covers 500km-30mhz. and operates on all modes Buy one during December & January and we'll include the carrage. Itself

Deposit £195, with twelve payments of only £66.66. Total £995.00 Zero APR.



performance my the NEW IC707 for sue

Deposit £195, with twelve payments of only £50.00. total £895.00. Zero APR.

DUAL BAND VHF

Yaesu FT530R

rlandle idberation. The only triing to Change on this one is the price. YAESU U.R. have bought if DOWNII So. Next. I. Date:

DOWNISS

Powel Dutil

RX entended receive, autorepeat, it's got it all incouding

CTCSS. Buy one on FREE

PINANCE and cliam your FREE

YAESU EXTRA ACCESSORY

Deposit E99,00 with twelve payments of only E33,33, total E499,00 Zero APR

ICOM IC-W21ET

For those of you that don't ale all the buttons, then maybe the IC W21E pwithout

she one for you tots of trick. hynctions and easy to constite. Excellent while for money

Deposit £49.00 with twelve payments of only £33:33. Total £449.00 Zero APR.

Kenwood TH78E

Dest selling Duni bunders the TH78E comes complete with nicads. charger & antenna. The only Handle with 'Alpha-Tag' for memories

Deposit £89 00 w

Alinco DES80

Setting the standard for dual handers. Airico have nelped keep the prices down and given your more features. at the same time! Free

twelve payments of only £33.33. Total £479.00 Zero APR.

SINGLE BANDERS

NEW!!

Yaesu FT-11R & FT41R

The very latest on the single band scene, Yaesu have introduced two new Handies for either 2M or 70CM. These include full paging' facilities, extended range, (with AM AirBand RX for the FT-ETR) and a host of other features. Truly palm size, these two will set the standards for other one banders.

Deposit £39.00 with twelve payments of only £22,50. Total £309,00 (FT-11R)



40-142 NORTHFIELD

Excellent savings on all Yaesu, Kenwood, Icom, Alinco and other well known brands, extended low or zero interest finance, even "buy now pay later" schemes are available across the entire range of products over £200.

Gift Vouchers

If you haven't bought your partner, friend or relative a Christmas present, then why not treat them to a Martin Lynch GIFT VOUCHER. At only £25 each, there is no time limit and you can add to it whatever you like. Postage is FREE and they're available now! Payment by credit card, cash, cheque or real money!

Alinco DJ-180

simple to use "I should own a 2M handle" bracket. No frills just great value. C/W Nicads &



Icom IC-21E/4IE

Still the smallest single bander on the market next to the TH-22, this machine mathers to the smallest the same to the smallest the same to the sam really is the size of a packet of cigarettesi



with twelve payme enty £16.75. Total £249.00 (IC-2IE)

Kenwood TH-22/44

The very latest in 'pocket' two way.
Remember the TH-217 this is



DUAL RAND MOBILES



The only Dual bander with a

Deposit £148.00 with

Kerrwood TM-732E



Deposit £158.00 with twelve payments of only £44.25. Total £689.00 Zere APR.

VHF MULTI-MODES

We sold hundreds last year

thought the mob down south-were giving you a deal - forget it! For genuine buyers call into the shop. I won't quote a price on the phone, so get travelling.

Deposit E to obscene to print. Monthly payments E complete bewildermen

Kenwood TS-790E



Deposit E469.95 with twalve payments of only £115.00. Total £1849.95 Zero APR

Icom IC970H

When from build something to beat everyone else, they sure do it in style! You may have to trade in the lods, but

posit 6670.00 and erily E110.00. Total E2650 Zero APR

Yaesu FT290R mk11



Here are just a few examples of their unbestable range:

The full range of MFJ Products are now

MFJ-249 Digital SWR Analyser £229.00 MFJ-1786 Super Mag. Loop MFJ-949E Antenna Tuner with load £299.00 MFJ-948 Antenna Tuner £149.00 MFJ-1278BX All mode Packet Controller

Antenna, Cables and Accessories

Moving to a bigger premises means loads more hardware, the full range of Yaesu Rotators, coax from all the best manufacturers, antenna mounting hardware, including Chimney lashings, poles, clamps, rawibolts, we've got it all, include antennas from: Diamond, Comet, Create, Tonna, KLM, CushCraft, Capco, Outbacker, DeeComm, Sandpiper, Panorama, the list is endless. Mail Order no problem.

Vectronics VCI Antenna Tuners

Direct from Canada, the antenna tuners from Vectronics offer incredible value. Most buyers say they couldn't be bothered to run round and get all the bits at these prices!

VC-300DLF

300W ATU with metering, PEP, Durnmy Load, Bal/Unbal + open Wire £149.95 HFT1500 3KW ATU, version of above, without Dummy Load. £399.00

Packet & Decoders

Moving to a larger premises has also enabled us to show off our massive range of new & used datacomms equipment. Here is just some of the range stocked: AEA PK-900

£549.95 Free Financell £385.00 Free Financell £169.95 £139.00 AEA PK-232MBX AEA PK-88 Tiny 2 TNC

KPC-3 MFJ 1278 £139.00 £339.95 Universal M400 M900 M1200 £399.95 £529.00 M8000 £1279.00 Momentum MCI 1200 £229.00 £189.00

STOP PRESS !!!

As from the first of January, Martin Lynch will be able to supply the full range of Tony G4OGP'S AA&A 'CAPCO LOOPS'. For

vears my customers

have been telling me how good they are. I've recently visited many owners who've been using them and the results are staggering. Whether you're using a FT747 or a top flight FT1000, if the space is limited, try the new range of CAPCO LOOPS for yourself. For a limited period I'm offering them on interest free, it couldn't be easier!

AMA-3 200W 13.9 - 30 Mhz

AMA-4 100W 1.8 - 4.2Mhz AMA-5 150W 3.5 - 11Mhz AMA-6 150W 6.9 - 24Mhz

Antenna Tuning Units

SPC-300D Roller Coaster, 300W RMS. 1kW peo SPC-3000D Roller coaster 1kW RMS, 3Kw pep

Variable frequency antenna

And don't forget the high power range of baluns, all ratio's.

RECEIVERS

someone jacked the price through the roof... well it's back down to earth again and I'm grung FREE Nicads & charger and FREE FINANCEII

Deposit £99.00 with tweive payments of only £33.33. Total £499.00 Zero APR.

Yaesu FT790R mk11

Just like the FTZ90, if you're a NOVICE and want the ultimate in 70CM multi-mode communication, Yaesu and my new price is a real winner! O.K. so you'll still get FREE NICADS & CHARGER in the deal!

Deposit £1 10.00 with twelve payments of only £40.75, Total £599.00 Zero APR.

kom IC-275H/475H

The best in single band 100W base stations! A deal offering you either on a specially extended 18 month free finance offer for January only!

Deposit £389.00 with EIGHTEEN payments of only £55.55. Total £1389 (IC275H)

Yaesu FRG-100

Remember when Yaesu introduced this excellent 'second receiver' for the shack and then the price shot up? Well the got lifteen pieces at a pre-basily once AND.

osk £99.00 with twelve payments of only £33.33. Total £499.00 Zero APR.

Telephone FAX: 081 566 1207

Old Shop

286

Northfield Avenue

New Shop

140-142

Northfields Station

By Tube, still the same Piccadilly line and get off at Northfields, but turn RIGHT, (instead of left for the old shop), walk less than five hundred yards and the showroom is on your left hand side. For those of you who know RUPERTS Vintage Wireless shop, we're opposite! By car, much the same as before, i.e the same road, still between the M4 & the M40 motorways. Phone for precise details.

HOW TO GET HERE

NEW OPENING HOURS!! Monday - Saturday 9:30 till 6:00, late night shopping Thursdays, till 8 o'clock

ING. LONDON W1





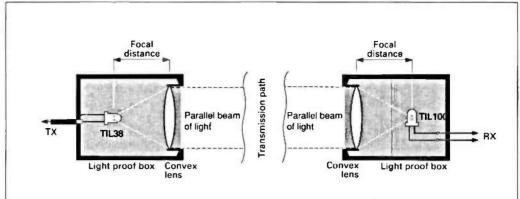


Fig. 4: To extend the range of the infra red communications system, a suitable lens is required for each installation. For practical operation, G6KSN recommends mounting the optical assembly on photographic tripods (see text).

READY FOR USE

The infra-red units are now ready (reddy?) for use. If the required path is indoors then no more needs to be done. If, however, the path is long or is in a brightly lit location, then a tube fitted over the receive diode should minimise interference from the sun, etc.

If the path is very long but still 'optical' then lenses may be required. Placing the transmit (only one is used now) and receive diodes at the focal lengths of converging lenses (Fig. 4) depending on lens quality, ranges of several kilometres should be possible.

In general if the path is 'optical' and the lenses are sufficiently good, then the system will work. For ranges up to 1km lenses of 32mm diameter should be adequate.

The receive diode should be mounted in a tube. I found that plastics drainpipe works well, as this minimises incidental radiation from the sun.

Communications via obstructed pathways are also possible, providing that some means of scattering the light round the obstruction is available. Signals via scatter of reflection from buildings are likely to be very weak.

OBSTRUCTED PATHWAYS

With obstructed pathways, large lenses giving high 'gain' must be used in order to obtain an acceptable signal to noise ratio. With any lenses in use, the 'beam' is very tight and alignment will be critical (to within a couple of degrees in both horizontal and vertical directions, so be warned!).

I recommend that a tilt and pan mount should be used and it must be mechanically very stable. For portable use, a photographic tripods work well.

I've also got a tip about the weather. If the diodes are to be mounted for outdoor use, it's a good idea to weatherproof the installation to prevent the ingress of moisture.

HOURS OF FUN IN THE RED ZONE

In use, the unit has proved reliable and has provided me with hours of fun experimenting with various pathways, etc. I hope my 'red zone' project will be of use to others either for fun, or

perhaps some more serious work in this fascinating part of the electromagnetic spectrum.

PW

SHOPPING LIST

Resistors		
Carbon/Me	etal Film 1	W 5%
27Ω	1	R13
Carbon/Me	etal Film O.	.4W 5%
68Ω	1	R20
100Ω	1	R19
150Ω	1	R18
1kΩ	5	R4, 7, 8, 11, 17
2.2kΩ	1	R25
$2.7k\Omega$	1	R6
$4.7k\Omega$	1	R15
10kΩ	4	R22, 24, 28, 30
33kΩ	2	R9, 10
47kΩ	2	R23, 27
100kΩ	1	R1
220kΩ	1	R26
470kΩ	3	R3, 14, 16
Skeleton P	reset (Line	ar law)
470Ω	1	R12
$4.7k\Omega$	3	R2, 5, 29
Skeleton P	reset (Line.	ar law)
10kΩ	1	R21

Capacitors		
Miniature	disc ceram	ic
1nF	í	CÍ
2.2nF	1	C13
4.7nF	1	C11
10nF	2	C16, 18
22nF	5	C4, 9, 10, 12, 19
Miniature	Polyester	
100nF	4	C14, 15, 20, 24
220nF	1	C17
Miniature	Polystyrene	5%
330pF	C5, 6	
Miniature	electrolytic	16V working
1µF	3	C2, 3, 21
10μF	3	C7, 8, 23
47µF	1	C22
100µF	1	C25

Inductors L1	50t close wound enamelled copper wire
	(e.c.w.) on a 5mm former with a ferrite
	core.
L2	100t pile wound e.c.w. on a 5mm former with a ferrite core.

Semiconduc	tors	
Transistors		
BC337	1	Tr5
BC548	5	Tr2, 3, 4, 8, 9
BC549	2	Tr1, 7
BC558	1'	Tr10
BD131	1	Tr6
Diodes		
TIL38	3	D1, 2, 3 (or any infra-red
		transmitter diodes)
TIL100	1	D4 (or any infra-red detector spectrally (colour) matched to Ds 1-3)
Integrated ci	rcuits	•
·741	1	IC3 (any manufacturer)

MISCELLANEOUS

78L12

TBA120S

Interconnecting wire, miniature coaxial cable, suitable boxes and hardware to house the project, plugs and socket to suit, lenses and housing (optional), loudspeaker, a regulated 15V power source.

For the optional optical components (mirrors, filters, lenses and lens housings) contact:

Comar Instruments at 70 Hartington Grove,

Cambridge, Cambridgeshire CB1 4UH. Tel: (0223)

245470.

IC1 (any manufacturer)

FFORDABLE PAC

It is now possible to use the above computers to run Packet Radio with an outlay of much less than £100!!

Commodore, PC and Spectrum systems allow HF and VHF working, while the Atari system only offers VHF. PMS facilities are available on the Commodore, and the Spectrum if a microdrive is fitted. Digipeating facilities are offered on all versions. The Spectrum modern can also be supplied with a centronics printer port. We supply a fully tested modern, with a free copy of suitable software

Commodore 64, Atari ST and PC Modems

Baycom Agency Spectrum Modem .

£75.00 £85.00

Spectrum Modem with printer port ... S.A.F. for details £4 Post & Packing

Unit 45. Meadowmill Estate, Dixon Street Kidderminster DY10 1HH Tel: (0562) 753893



Please mention

when replying to advertisements



Toroidal Transformers for 13.8V DC Power Supplies

9T845 16.1 VOLT AT 42 AMPS (PW MARCHWOOD PSU)

8C267 18 VOLT AT 27.8 AMPS (500VA)

Complete standard range of 107 types of **ILP Toroidal Transformers and the full** range of ILP Audio Amplifier Products

Low Profile Encapsulated Transformers

A range of 30 types from 4VA to 30VA suitable for PCB mounting





Write or phone or fax for free Data Pack

UK DISTRIBUTORS FOR () L P



Jaytee Electronic Services

143 Reculver Road, Herne Bay, Kent CT6 6PL Telephone: (0227) 375254 Fax: 0227 365104

THE ONLY MAGAZINE FOR THE LISTENER

short wave ma

Regular features include:

- Reviews of the latest equipment
- Propagation, Data Decoding, Info in **Orbit and Airband**
- Scanning where to listen and the latest news and views
- SSB utility listening
- Junior listener for 6–16 year olds
- Satellite T.V. news and gossip



pw publishing ltd.

Arrowsmith Court, Station Approach, Broadstone, Dorset BH18 8PW . Tel: 0202 659910 . Fax: 0202 659950

Mail Order to: Eydon, Daventry, **Northants NN11 6PT** Tel: 0327 60178

NEW! Higher Power ATU Kit

The new HOWES CTU150 has been introduced to meet the demand for a higher powered version of our much liked CTU30 30W ATU (kit: £39.90). The CTU150 is designed for use with the popular 100W HF transceivers and covers 1.8 to 30MHz. The "T match" configuration (using 2 high voltage tuning capacitors and 12 switched inductance



settings) gives a wide matching range and useful extra RF filtering. It suits coax fed and longwire antennas. The optional hardware pack is styled to match our other equipment and enables you to achieve a smart finish for your project.

CTU150 Kit (£49.90) + HA150R hardware (£16.90) = £66.80



ADD DIGITAL READ-OUT!

Add digital accuracy to your analogue radio! The HOWES

DFD4 + CA4M DFD4 is am excellent way to bring older equipment up to date. Suits FRG7, FT101, TS520 etc. etc.
DFD4 kit: £49.90. CA4M hardware pack: £24.90. Optional PMB4 allows extra 5 IF offsets. PMB4 kit: £9.90

Other kits are also available to give digital read-out with our communications receivers, transmitters and transceivers.

EASY TO BUILD RECEIVER KITS

TRF3 Shortwave Broadcast TRF receiver, Great fun to build and use, educational tool As featured on BBC World Service "Waveguide" programme. AM/SSB/CW reception. Makes a great present for the junior op

Complete electronics kit plus hardware pack: £41.40

DXR10 Three band (10, 12 & 15M) Amateur radio SSB & CW receiver. Matching transmitter kits available to enable expansion into transceiver. Complete receiver kit with HA10R hardware pack and DCS2 "S Meter": £64.30



TRE3 + HA33R Hardware pack

DXR10 + DCS2 Kits + HA10R Hardware



TRANSMITTERS

Kit Assembled PCB AT160 80 & 160M Bands AM/DSB/CW 10W PEP adjustable £39.90 £62.90 QRP CW Transmitter, 40M or 80M versions £15.50 £22.90 MTX20 20M 10W (adjustable) CW Transmitter £39.90 HTX10 10 & 15M SSB/CW Exciter (inc crystal filter) £49.90 £79.90 HPA10 3/10W PEP Linear Power Amplifier to suit HTX10 £39.90 £58.90 Matching VFO kits are available for all the above

ACTIVE ANTENNAS AND PRE-AMPS

AA2	150kHz to 30MHz Active Antenna Amplifier	£8.90	£13.90
AA4	25 to 1300MHz Active Antenna	£19.90	£27.90
AB118	118 to 137MHz Optimised VHF Air-band Antenna	£18.80	£25.90
SPA4	4 to 1300MHz Receiver Pre-amplifier	£15.90	£22.90



CLEAN UP **YOUR** RECEPTION!

DUAL BANDWIDTH AF FILTER: £29.80

 Reduce noise and interference!
 Sharp SSB/Speech filter with faster roll-off than IF crystal filters! • 300Hz bandwidth CW filter • Printed and punched front panel • All aluminium case · Simply connects between radio and external 'speaker or 'phones · Suits all general coverage receivers and transceivers . Excellent receiver upgrade!

ASL5 Filter Kit (£15.90) + HA50R Hardware (£13.90) = £29.80

PLEASE ADD £1.50 P&P for kits or £4.00 P&P if ordering hardware.

HOWES KITS contain good quality printed circuit boards with screen printed parts locations, full, clear instructions and all board mounted components. Sales, constructional and technical advice are available by phone during office hours. Please send an SAE for our free catalogue and specific product data sheets. Delivery is normally within seven days.

73 from Dave G4KQH, Technical Manager.



Introducing an exciting new range of British made, high quality, high performance VHF and UHF products

SIX METRES

6M5s, 5 element, 9.0dBd, 5.2M boom 6M3s, 3 element, 7.0dBd, 2.3M boom

FOUR METRES

4M5s, 5 element, 9.0dBd, 3.7M boom 4M3s, 3 element, 7.0dBd, 1.7M boom

2M3s, 3 element, 7.0dBd, 1.0M boom

TWO METRES

2M18dx, 18 element, 15.0dBd, 11.0M boom 2M16dx, 16 element, 14.5dBd, 9.4M boom 2M14dx, 14 element, 13.8dBd, 7.7M boom 2M12dx, 12 element, 13.0dBd, 6.1M boom 2M10dx, 10 element, 12.0dBd, 4.6M boom 2M8s, 8 element, 11.0dBd, 3.6M boom 2M6s, 6 element, 9.5dBd, 2.5M boom

SEVENTY CENTIMETRES

70CM30dx, 30 element, 17.5dBd, 7.0M boom 70CM24dx, 24 element, 16.3dBd, 5.4M boom 70CM18dx, 18 element, 15.0dBd, 3.7M boom 70CM12s, 12 element, 12.9dBd, 2.0M boom 70CM6s, 6 element, 9.5dBd, 1.0M boom

TWENTY-THREE CENTIMETRES

23CM15s, 15 element, 14.0dBd, 1.15M boom 23CM25dx, 25 element, 16.5dBd, 2.06M boom 23CM35dx, 35 element, 18.0dBd, 2.84M boom

POWER DIVIDERS AVAILABLE IN HALFWAVE AND QUARTERWAVE FOR 2M, 70CM AND 23CM. CROSSED YAGI'S AND VERTICALS AVAILABLE SOON

For full information on this new range of products, please send S.A.E. to:

Presenting the finest range of DX antennas and accessories

FULL RANGE OF HF AND VHF AMATEUR AND COMMERCIAL ANTENNAS AVAILABLE. PLEASE ASK FOR FULL DETAILS.

Trefonen, Oswestry, Shropshire SY10 9DJ Phone 0691 670440 Fax 0691 670282

OPENING HOURS Mon-Fri — 8.30-5.30 Saturday — 9.00-1.00

The Howes Communications ASL5

Audio Filter Kit

Tex Swann G1TEX, the PW Technical Projects Sub-editor has been busy building an interesting filter kit from the well known C. M. Howes Communications range.

The Howes Communications dual bandwidth
ASL5 filter kit, built into the associated
HA50R enclosure.

One of the main features to be found on a modern commercial transceiver or receiver, must be a variable bandwidth control. This effectively sets the audio bandwidth to suit the incoming signal type.

In operation, you set the bandwidth control wide for listening to broadcasting stations. It's then set to narrow for speech on single sideband (s.s.b.) mode or very narrow for Morse. (c.w.)

On many commercial transceivers or receivers this control is actually applied at one, or other, of the i.f. frequencies. However, when constructing a simple set for everyday use, this technique may not be easy or cheap to apply.

Fortunately, it's possible to

kit, its specifications, and what tools were required. There's also one and a half pages of important Do's and Don'ts for kit builders.

As this is a review of a kit, I decided to follow the assembly instructions to the letter. So, beginning on the third page, I was instructed to insert the terminal pins into lettered holes on the p.c.b.

FULL MARKS

I awarded full marks to the Howes instructions for two small diagrams. These showed a terminal pin and how it should look when inserted into the board.

Then it was on to the resistors. In the instruction sheets,




Fig. 1: Close-up photograph of the completed ASL5 dual bandwidth audio filter, as built by Tex Swann G1TEX.

add an audio bandwidth limiter after demodulation. In essence, this is what the C. M. Howes Communications ASL5 is.


TOP QUALITY

The ASL5 kit arrived well packed with top quality components. Along with the silk-screened p.c.b. and components in sealable plastics bags were six A4 pages of instructions.

The first two pages of the instructions consisted of general information. These described the

the resistors are listed in ascending value order. Each value has its colour code shown along with the positions to receive those values. Again, I awarded full marks for two more small diagrams showing how to read the colour code.

Then I came to the capacitor installation stage. Their value markings were also described more than adequately, along with the positions to be filled. I was also impressed with the paragraph on how to identify the '+' and '-' leads of electrolytic capacitors.



There follows two pages of advice and diagrams of linking the ASL5 board into a typical setup, It was all very easy to follow and p.c.b. assembly took about three hours.

The final page of instructions includes the full circuit diagram. This reveals that the units are twin dual cascaded filters followed by an audio amplifier.

An audio level control is fitted in the narrow band filter output. This allows the subjective level on c.w. to be brought up to the other two bandwidths.

BOXING IT UP

My next job was to start boxing the project up. I had chosen the C. M. Howes Communications HA50R to compliment the filter kit

The housing kit consists of two pre-formed pieces of heavy gauge bright aluminium sheet. One piece, which becomes the bottom, has a neat screen-printed panel already fitted to the prepunched front panel.

I only had to drill four 3mm holes for panel mounting bolts which were supplied. I then had to drill three larger diameter holes for the power cable (grommet supplied) and for two 3.5mm jack sockets (also supplied).

Marking out, drilling the holes and mounting the p.c.b. was not difficult. But this work and making a fairly neat job of wiring the three l.e.d.s that show the selected bandwidth, took me another four hours.

It took me four hours to complete the job because I had to hunt for some suitable hook-up wire. I also had to find a length of audio coaxial cable.

The lack of the audio coaxial cable has to be a (largish) minus point I'm afraid. I would have felt disappointed to have arrived at this point as a beginner on a

Sunday afternoon, to find that I needed some other wire to get it up and running, as it's not mentioned in the instructions.

Dave Howes commenting on the review said "Audio coaxial cable is not required for wiring the module within the screened metal case, only for the external inter-connecting jack leads. It's non inclusion in the hardware pack is because it is not required".

SUMMING UP

In summing up, I must say that the project worked very well indeed. I tried the completed project out on the *PW* Tiny TIM in the middle of the evening on a very crowded 3.5MHz band segment.

On switching to the **Speech** filter the incoming audio became much cleaner and easier to listen to. Off frequency signals were reduced from annoying, to just about audible but of no concern.

I could hear a few c.w. signals. But with my poor ability to read Morse code, and the general babble of other signals I would have given up had I not tried the Narrow setting of the unit.

When switched to **Narrow**, and with a little retuning to bring the c.w. tone into the passband of the filter, the Morse became much more readable. I even found it easier to identify the few Morse characters I do recognise.

I think the project provides an excellent add-on for radio listening. I would rate the pair of kits as ideal for the beginner and the more experienced builders.

My thanks go to C.M. Howes Communications at Eydon, Daventry, Northamptonshire NN11 6PT, tel: (0327) 60178, for the two kits which they can supply for £29.80 plus £4 p&p.

Static Control And The Constructor

How often have you been walking into a department store and received a static shock as you have touched the counter? Apart from the pain and the surprise, just consider the effect this could have on electronics components.

It's worthwhile to return to the basics, remembering those science experiments from school. You'll probably remember that some materials when rubbed cause a static charge to be built upon them.

The effect is called triboelectric charging (from the Greek 'tribein' to rub). This varies in both type of charge (negative or positive) and potential, which is based upon the triboelectric series of the materials in question.

Varying surface conditions make it difficult to get a reliable indication of the resulting charge, so I've not shown that table. However, it's enough to say that the further apart the two materials are in the series, the greater the potential.

BODY CHARGE

76]

Walking across a floor causes your body to charge up. It does so in the same way as the science experiment charged up the material.

In fact, any movement causes your body to become charged. As

10ns 20ns 30ns 40ns 50ns 60ns 70ns 80ns

Fig. 1: A rough graphical model of the

discharge current waveform for the

human body (see text).

by your shoes, the charge

and that's when you'll say

perhaps, the average human

"Ouch"! And surprisingly

sensation level for static

discharges is about 3000V.

obviously goes somewhere!

you are insulated from the floor

touch an earthed object (a large

metal body can be classed as an

earth), the potential is discharged

The human body can be regarded roughly as 100-300pF bulk 'capacitor' with a discharge

resistance of 50-5000 Ω . Female

radio enthusiasts usually have a

slightly higher capacitance due to

thinner soles on their footwear. A

current waveform for the human

Some examples of the voltage

rough model of the discharge

that can be developed while

body is shown in Fig. 1.

In practice, as soon as you

carrying out the normal day to day shack operations are shown below.

Walking across a carpeted floor: up to 35000V

Walking across a vinyl floor: up to 12000V

Working at the bench in the shack: up to 6000V

Picking up a polythene bag from the bench: up to 20000V

from the bench: up to 20000V Standing up from your seat and stretching: up to 1000V If you reduce your

If you reduce your capacitance by sitting on a stool and lifting your feet form the floor, as Q = CV (Q = charge, C = capacitance and V = voltage), Q will remain the same but as the capacitance has decreased (roughly halved), the voltage will increase (roughly doubled).

As your capacitance and voltage vary by the same factor, your stored energy value (= 1/2 CV²), also increases in proportion to the reduction in capacitance. Sceptics may ask where this energy has appeared from! The answer is that it's from the mechanical effort of lifting the foot

LIMIT TO VOLTAGE

There is a top limit to the voltage that you can charge your body up to. This is due to the finite minimum capacitance that your

body has (in the region of 30pF) and the corona which will bleed off charge around 35000V.

Now look at the data available for the susceptibility of some electronic devices, as shown in **Table 1**. From the data it's obvious that if nothing is done to try and reduce the potential on your

body, serious damage is likely to occur to electronic devices.

The problem of high static voltages is but one difficulty. Another is caused by the rise time of the current peak of the discharge, and this is an important consideration.

For example, discharges from the end of the finger have a relatively slow rise time which may damage devices. However, discharges from the end of a screwdriver etc., produce the shortest rise time which is almost guaranteed to destroy the device.

Devices are reported to fail in the following ways:

1: Junction burnout. When a semiconductor junction is carrying high current, the junction melts.

2: Dielectric breakdown. When the insulating silicon dioxide layer



Steve Best G6EJP takes at look at the causes of the many problems caused by static charges. Steve also provides tips on how you can minimise problems in the workshop.

Fig. 2: A Residual Current Circuit Breaker (see text).

of the device is punctured. (This may also refer to the capacitors). **3: Metallisation melt**. When the bond wires inside the device act as fuses.

Now we have some idea about the values involved, what can the amateur do to reduce the risk of damaging his precious components. Remember, that even when a device is in a p.c.b., damage can still occur, so rigs under repair are at risk too.

The storage of components is a good area to start with. So, try answering the three questions below:

Do you?

1: Use small plastic bags to hold lose components in?
2: Use polystyrene to avoid bending legs of components?
3: Use polystyrene ceiling tiles to push components into during assembly?

If you are like me, most of you will admit to answering yes to at least one, if not more of the

three questions. Unfortunately, by using the three methods outlined in the questions you're likely to 'kill' devices or at least reduce their efficiency or working life.

One solution is to store components in the tailor made plastics bags which have a dissipative coating. Or if that's not possible, how

not possible, how about plugging the components into the black conducting foam used in the electronics industry for holding components, then putting them into the bags? To protect them, Dual In Line (DIL) i.c.s can be stored in i.c. tubes as these are specially treated.

BLACK FOAM

The black foam is also useful for holding components during assembly. This is because working on the bench is a hazard unless

the surface is of the static dissipating type.

Work mats are available but quite expensive, but are well worth the expense if you do lots of construction. For the occasional constructor, a large static dissipative bag, cut open and connected to earth via a crocodile clip with a $20 \mathrm{M}\Omega$ resistor in series with the lead, is better than nothing. (Remember of course that only the inside of the bag is static dissipating, so this side must be upwards facing).

How about investing in an anti-static wrist strap, which when connected to the wrist and a suitable earth point, will discharge these potentially device 'killing' voltages, safely? (Warning: these straps have a high value resistor in series with the lead, and home-brewed straps could be dangerous).

Suitable wrist straps and earth point plugs are available from most mail order suppliers. A Residual Current Circuit Breaker

Device Type Range of vulnerability 30-1800/V VMOS MOSFET 100-200∕∨ **GaAsFET** 100-300/V **JFET** 140-7000/V OP-AMP 190-2500/V CMOS 250-3000/V Bipolar transistor 380-7000A 1-000-2500/V TTL device

Table 1: Killer voltages for common components.

(RCCB) on the shack mains will help avoid risk of shock.

A humid atmosphere will help reduce the values of the static charge. But I would advise against buckets of water in the shack!

Remember, that if you are working with high voltages, and you are connected to earth via a wrist strap, it could be lethal. All good shack safety precautions must be taken, so it's better to kill a component than kill yourself!

PW

Specifications -The Mysteries Explained

Ian Poole G3YWX begins to unravel the mysteries of equipment specifications in the first part of a series of articles. And to start off Ian deals with receiver selectivity.

receiver specification is concerned, as it is overcome by the receiver gain. Similarly the ripple in the pass

normally quoted. Because the filter response does not fall away infinitely fast it's necessary to choose a point on the response where the pass band can be defined. This is normally taken to be the point where the response has fallen by 6dB, i.e. to half the voltage or a quarter of the power.

band, or the in-band ripple is not

The pass band is then the band width between the two -6dB points. To be totally correct the pass band is In fact to give an indication of the shape of the filter response a 'shape factor' is sometimes quoted.

The shape factor is simply the ratio between the pass band and the stop-band bandwidths. Thus a filter having a bandwidth of 3kHz at -6dB and 6kHz at -60dB would have a shape factor of 2:1. For this figure to have real meaning the two attenuation figures must also be quoted. In other words it might quote a shape factor of 2:1 at 6/60

Filters may also be quoted in terms of the number of poles they

possess. To explain this in any detail requires looking at some filter theory. However it is sufficient to say that for every crystal a filter contains, there will be a pole.

Put simply, an eight pole filter has eight crystals. In fact most filters today have six or eight poles.

DIFFERENT **BANDWIDTHS**

IF THERE'S ANY ASPECT OF EQUIPMENT SPECIFICATIONS PUZZLING YOU, PLEASE WRITE

AND LET IAN POOLE KNOW. WRITE TO 'SPECIFICATIONS -THE MYSTERIES EXPLAINED', C/O OF THE PW OFFICES IN BROADSTONE.

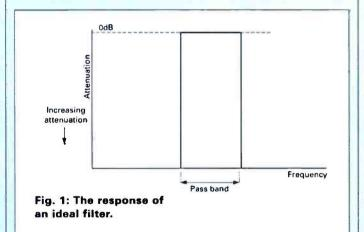
> Often a receiver will have several different bandwidths quoted. This is because different bandwidths are required to receive different types of transmission.

> The bandwidth used on communications receivers for a.m. is normally about 6kHz, although for m.w. broadcast reception a wider bandwidth might be needed. However, s.s.b. reception needs a bandwidth of just 3kHz and most receivers use between 2.2 and

For Morse reception much narrower bandwidths can be used, For c.w. work 250Hz filters are sometimes available, although most people prefer a wider filter and use 500Hz.

I hope I've solved some of the mysteries of specifications for you.

PW



specifications are quoted it's necessary to look at the characteristics of the filters which are used. In an ideal world a filter characteristic would look like that shown in Fig. 1.

To investigate how selectivity

One of the most important features

of any radio is its ability to pick out

unwanted ones on other frequencies.

This characteristic called selectivity

is at the heart of any receiver. As a

result, receivers boast a number of

The selectivity of the receiver which

signal and reject others on adjacent

channels is governed chiefly by the

i.f. stage a high quality crystal filter

is generally used in most of today's

Crystal filters allow

selectivity to be achieved. They often render signals inaudible when

they are just a few kilohertz off

exceedingly high levels of

selectivity in the i.f. stages. In the

enables it to accept the wanted

figures and specifications about their selectivity characteristics.

ACCEPT AND

REJECT

receivers.

channel

the required signal and reject the

From Fig. 1 you can see that a signal will suffer no attenuation within a certain band of frequencies known as the pass band, and it will be heard in the receiver speaker. Outside this band is the stop-band where the signals are highly attenuated, and consequently can't be heard.

A PERFECT FILTER

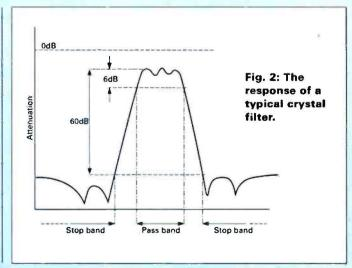
Unfortunately it is not possible to make a perfect filter. A more realistic characteristic with a number of imperfections is shown in Fig. 2. It can be seen that there is a small amount of loss, often about

The loss caused by a filter is not important as far as the overall

the amount by which the reponse has fallen should be quoted, e.g. a bandwidth of 2.2kHz at -6dB. If the response figure is not quoted it is most likely to be -6dB.

It is also important to know how quickly the filter response falls outside the passband. To give an indication of this, a second point on the response is defined. This is usually a point where the response has fallen to -60dB i.e. the voltage level is one thousandth of the inband level, or the power is a millionth of the in-band level.

The difference between the -6dB and -60dB bandwidth points on the curve show how quickly the response falls away. Ideally the two figures almost should be the same.



It's The Big One....

Fresh In From 'Stateside The ARRL Handbook For Radio Amateurs 1994 Has Arrived

You can almost imagine a fanfare as this amazingly popular book arrives in from the USA. The 'Handbook' has got to be the single most comprehensive book available for radio amateurs anywhere in the world. Now in its 71st edition, the book continues to grow in size and reputation every year. The 1994 Handbook runs to over 1150 pages with 39 chapters and appendices.

The 1994 edition of the handbook continues the tradition set by previous years and it's packed with all the basic information and latest circuits with the added bonus of some really up-to-date projects. Ideas for 1994 include W9GR's new digital signal processing project which introduces you to the exciting technology with the traditional 'hands on' approach appreciated by *PW* readers.

There's also an up-date and new circuit approach for the popular Curtis-keyer-on-a-chip. The Digital Equipment chapter includes a new version - small enough to fit in virtually any rig. For the h.f. operator there are new versions and several completely new projects to build. Many of the projects have p.c.b. templates supplied separately at the back of the book

The ARRL Handbook Editor Robert Schetgen KU7G has moulded yet another marvellous collection of theory, projects, practical ideas and dedicated subject chapters into yet another winner. I found the sections dealing with v.h.f., u.h.f., video and space communications to be particularly interesting.

If you enjoy a really good read, backed with plenty of technical articles and projects served up in a light, informal but informative style - The ARRL Handbook For Radio Amateurs 1994 is just right for you. Find the biggest stocking you have for Christmas - it's a big book!

G3XFD

Although the ARRL Handbook For Radio Amateurs 1994 continues to grow in reputation - we have managed to keep the price down again. Get your copy for just £18.95 plus £1 P&P.

Radio Diary

If you're travelling long distances to rallies, it could be worth 'phoning the contact number to check all is well, before setting off.

*December 12: Centre of England Christmas Radio, Satellite, Computer & Electronics Rally is being held at the Sports Connexion Centre, Leamington Road, Ryton on Dunsmore, Coventry A45/A423. Doors open at 11am, 10.30am for disabled visitors, admission £1. Over 80 traders, Bring & Buy, talk-in on S22. Bar and hot food all day, ample free parking. Christmas special 'Spot The Cracker' on many of the trade stands to win a prize. Frank Martin on (0952) 598173.

1994

January 23: Oldham ARC are holding their annual radio rally at the Queen Elizabeth Hall, Civic Centre, West Street, Dldham, Lancashire. Large trade presence, free parking, doors open at 11am, 10.30am for disabled visitors. Morse testing available, talk-in on S22, Bring & Buy, Free programme draw prize and mobile contact prize, Kathy G4ZEP, OTHR.

February 13: 3rd Northern Cross Rally is being held at the Rodillian School on the A61 between Leeds and Wakefield (near junction M1/M62). Doors open at 11am, 10.30am for disabled visitors and Bring & Buy. Usual dealers, ample parking, bar & refreshments, Morse test and talk-in on S22. Dave Gray on (0532) 827883.

February 26: The 9th Rainham Radio Rally is being held at a new and larger venue at the Rainham School for Girls, Derwent Way, Rainham, Gillingham, Kent. Junction 4 M42, well signposted. Traders, ample parking, Bring & Buy, refreshments. Admission £1, children under 16 Free, Talk-in on S22. G7JBO on (0634) 365980.

*March 12/13: The London Amateur Radio & Computer Show will be held at the Picketts Lock Centre, Picketts Lock Lane, Edmonton, London N9. Large trade presence, free parking, lectures and disabled facilities. Bring & Buy, special interest groups, talk-in on S22, (0923) 893929.

March 27: Bournemouth Radio Society are holding their 7th Annual Sale at Kinson Community Centre, Pelhams Park, Milhams Road, Kinson, Bournemouth. Doors open at 10am. Talk-in from G1BRS on S22. Amateur Radio and Computer Traders, clubs and specialised groups. Admission £1 including free raffle ticket, lan G2BDV QTHR on [0202] 886887.

April 3: Launceston Amateur Radio Club will be holding its 8th amateur radio rally at Launceston College. Doors open at 10.30am, well known traders, ample parking, RSGB Morse tests on demand (bring two passport photographs). Roy GOIKC on (0409) 221624 or Rodney & Joy on (0566) 775167.

THE ARRL

April 17: Bury Radio Society will be holding a rally at the Castle Leisure Centre, Bolton St. Bury. Doors open at 11am, 10.30am for disabled visitors. Bring & Buy, talk-in on S22, refreshments and bar available. Laurence on 061-762 9308 evenings.

May 2: Dartmoor Radio Rally will be held at Yelverton Memorial Village Hall, Meavy Lane, Yelverton, Devon. Trade stands, Bring & Buy, refreshments etc. Parking, access for disabled, doors open 10.30, talk-in on S22. Ron (0822) 852586.

May 8: Midland Amateur Radio Society/Drayton Mobile Radio Rally is being held at Drayton Manor Park, Tamworth, Staffs (A4091). Doors open at 10.30am, usual traders, flea market, car boot and club stands. Peter G6DRN on 021-443 1189.

May 8: The 10th Yeovil QRP Convention will be held at the Preston Centre, Yeovil, Somerset. Doors open 9am - 5pm, free car parking. Traders, QRP kits and components plus club Bring & Buy and QRP club stand. Natter area and refreshments. Peter G3CQR, QTHR on (0935) 813054.

May 29: The 18th Annual East Suffolk Wireless Revival will be held at The Maidenhall Sports Centre, Stoke Park Drive, Ipswich, Suffolk, Attractions include vintage radio display, Novice stall, RAIBC, BYLARA, RAYNET. Non radio stalls and refreshments. Talkin on S22. Bob Baal on (0394) 271257.

June 19: Denby Dale & DARS Annual Mobile Rally will be held at Shelley High School. Phil G4FSQ on (0484) 644827.

June 26: The 37th Longleat Amateur Radio Rally is being held at Longleat House, Warminster, Wiltshire. Shaun O'Sullivan GBVPG on (0272) 860422 (office hours) or (0225) 873098



Reg Ward & Co Ltd.

I Western Parade, West Street, Axminster, Devon, EX13 5NY. Telephone: Axminster (0297) 34918

(Largest Amateur Radio Shop in the South West) One Stop for West Country values & a good deal more

YAESU

- 100KHz 30MHz
- l.s.b., u.s.b., c.w., a.m. & f.m.
- 32 Memory channels
- Optional internal a.t.u.

Our Price **£1169**

500KHz - 30MHz

KENWOOD

- l.s.b., u.s.b., c.w., a.m., f.m.

 - 100 Memory channels
 - · Optional matching AT-50 a.t.u.



Our Price **£895**

TS 50S HF Mobile TCVR

ICOM

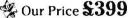


- 500kHz 30MHz
- u.s.b., l.s.b., c.w., a.m & f.m.
- 32 Memory channels
- Stable output power & high sensitivity
- Band stacking register

IC-707 HF All Band TCVR Our Price \$825

YAESU

- 144 430MHz f.m., a.m., rx.
- Dual receive V+V, U+U or V+U.
- Extended receive 118-180. 300-500, 800-950 MHz
- 41 Memory channels per



Supplied complete with 5W nicad + charger

FT-530 Dual Band Handle 🐐

KENWOOD



- 144-430 MHz
- Dual Frequency receive
- 50 multi-function memory channels
- Alphanumeric memory & message paging
- DTSS function (dual tone squelch system)

\$489.95

Our Price \$440

144-530MHz

FM Handheld

→ TH-78

TCVR

- 46 Memory channels per band
- 50 W,V, 35 W,U, output
- Dual receive V+V, U+U, or V+U

Our Price **£499**



FT-5100 Dual Band FM Mobile TCVR

Large Second Hand Stock Easy Parking Opposite

Offers available only while stocks last.

Instant credit available Mail/Telephone order by cheque or credit card Cheques cleared before goods despatched.



STOCK ITEMS USUALLY *OESPATCHED WITHIN 48HRS* *************

MORSE TUTOR KIT £29.95

MTR1 - MORSE TUTOR WITH REPLAY (caseless) *** See review in PW June 93 ***

MDD1 Morse Display and Dictionary add-on kit £34.95 Brian Jordan, 42 Ben Nevis Road, Birkenhead, L42 6QY Tel/Fax: 051 643 8506. Callers by appointment please.

ELECTRONICS VALVES & SEMICONDUCTORS

Phone for a most courteous quotation

081-743 0899 Fax: 081-749 3934

We are one of the largest stockists of valves etc, in the U.K.

COLOMOR (ELECTRONICS) LTD.

170 GOLDHAWK ROAD LONDON W12 8HJ

THE INTERNATIONAL GROUP FOR APT, HRPT, ETC. INNOVATIONS, CONSTRUCTION, HARDWARE, SOFTWARE

REMOTE For All **IMAGING** JOURNAL

PUBLISHED QUARTERLY

WEATHER SATELLITE

Enthusiasts

GROUP⊕ For a Free Information Pack and Membership details send a large SAE to the Membership Secretary, Ray Godden, Rig-Sub, P.O. Box 142, Rickmansworth, Hertfordshire, WD3 4RO, England



IMPROVE YOUR YAESU

- E Double balanced mixer for quieter receiver £24.00 10 18 8 24 MHz kit £23.00

CW filters for FT101E/B/ZD. 707, 107, 902, 102 - State which £54 P.A. & Driver valves, Also repairs, Enc. s.a e. please. P&P £1.50 per order (Closed Mon & Thurs.)

New & S.H. p. exch. – Icom Yoesu & AOR on dem. G3LLL HOLDINGS, AMATEUR ELECTRONICS 45 JOHNSTON STREET, BLACKBURN, BB2 1EF 5 miles J31 M6, (0254) 59595 Hols? Phone First

TEST EQUIPMENT **MAINTENANCE**



Did you know that we provide repair and calibration services, supply technical manuals, and spare parts for test equipment - manufactured by over 100 different companies?

POWER SUPPLIES, SIGNAL GENERATORS. SPECTRUM ANALYSERS, AMPLIFIERS. FREQUENCY COUNTERS, MULTIMETERS (ANALOGUE & DIGITAL), OSCILLOSCOPES, POWER METERS ETC. ETC.

FULL TECHNICAL SUPPORT INCLUDING PROFESSIONAL DESIGN, DEVELOPMENT, COMMISSIONING, CONTRACT MAINTENANCE AND SYSTEM INTEGRATION

Hesing Technology (HT)





Cromwell Chambers, 8 St. Johns Street Huntingdon, Cambridgeshire PE18 6DD

Tel: (0480) 433156 Fax: (0480) 413357



COASTAL COMMUNICATIONS

YOUR 'LOCAL' INDEPENDENT EAST COAST DEALER

MODELS ALL ON DISPLAY AT COASTAL

KENWOOD

New TH22E/42E Handies

ICOM

New IC707 HF Rig

YAESU

New FT840 HF TCVR

SANTA CALLS AT COASTAL FIRST

FREE MAIL ORDER **DELIVER FOR** finance no deposit, 28 days until 1st payment, take your new radio away within the hour Payments over nine months subject to status

CO LINEARS COAX RECEIVERS SCANNERS MICROPHONES DUAL BANDER UHF DIPLEXERS TRI BANDERS FILTERS TRI PLEXERS MORSE KEYS YUSTLER VHE SWR METERS SWITCHES KENPRO RSGB BOOKS TERNUT HF VERTICALS MICROSE UPITERU

BUY NOW . PAY

90 DAYS

1st PAYMENT

NEW AT COASTAL NOW!

H/HELD SP/MIC's £19.95 DIPLEXERS 1.3/170 350/540Mhz £2
TRIPLEXERS 1.3/90 130/200 380/500Mhz £29.99 £39.99

Dual base antennas

2m/70cms 3.5/6.0dB 1.29m €54.95 2m/70cms 4.5/7.2dB 1.79m £59.95 2m/70cms 6.0/8.4dB 2.22m £94.95 2m/70cms 8.5/11.9dB 5.4m £179.95 B'CHARGER 9.4v 80ma £14.95 KT22 & KT44 H/held £158.95 BC10 Charger £17.95

USED GEAR!

Available at time of going to press. Call us to check!

ET707 EP700 EC700 5545 no: TS180 5525 no: IC-R72 £649.00; TR7200G 2m mobile £135.00; FT230R £165.00; IC260E £295.00; IC240 £125.00; FT780R £295.00; FT290R £295.00; TH26E £199.00; TH27E £229.00; TH77E £335.00; DC10 £10.00; RN Trans 2m/6m £175.00; TVHF230C 2m/Hf 9 bands £195.00.

> MERRY **XMAS** all our customers

19 Cambridge Road, Clacton-on-Sea, Essex CO15 3QJ

Tel. 0255 474292

This month Peter Hunter GOGSZ has a mixed bag, which should please everyone reading the column.

Spectrum, BBC, VIC20, C64,

CPC6128, Atari ST, etc., then

Technical Software

'Birthday Bargain' special on

the following is for you.

have been running a

most of their products.


Because the demand has

been so great, they have

extended the 'special price'

of the RX-8 for the BBC for a

further period. Contact them



of 60 in Germany called the ZX-TEAM. Six of the group are radio amateurs. There are user groups in the Netherlands and Canada. Peter feels sure their must be ZX81 users in the 'Fatherland of Sir Clive'.

I haven't been able to find any information, but if anyone can help please write to me, or direct to: Peter Liebert-Adelt DK4BF Luetzowstrasse 3, D 38102 Braunschweig, Germany.

Pride And Joy

Ted G8VEL sent me a photograph of his 'shack' layout a little while ago (see Fig. 1). This got me thinking that a lot of you out there may want to share your 'pride and joy' with other readers. So I decided a new feature 'Readers' Spot' is called for.

If you'd like to see your 'computerised shack' featured in 'Bits & Bytes' just send me a clear photograph, with your name and any other information and I'll do the rest. Please, do not write on the back of the 'photo. Photographs can't be returned, so make sure it's a spare.

Amiga Group

If you belong to the Amiga Amateur Radio Users Group (AARUG) please note that the new PD library manager for surnames A - M is: Ross Mckinnon GOTXK, 30 John Smale Road, Barnstaple, N. Devon EX31 2HR. And please don't forget the return postage.

If you're not a member of the AARUG, but would like to be, then write to: Bob Welbeloved G3LMH, 8 Orchard Close, South Wonston, Winchester S021 3FY. Please enclose a large s.s.a.e. (1st class stamp) and a 3.5in disk.

Whist on the subject of the Amiga, if you (or your



any radio related software or hardware that you would like to see mentioned or reviewed in this column, just send it to me and I'll try and include it in the next

Public Domain Software Library (PDSL) have a new CD-ROM, QRZ Ham Radio. This disk was made in May 1993, so it's very up to date. Apart from thousands of amateur radio programs: logbooks, antenna design, packet, contest, etc., etc. it also includes the entire FCC 1993 Callbook!

available issue.

A very fast search program is included on the PDSL CD-ROM, just type in the callsign and the information is almost instantly dsiplayed on screen. The QRZ Ham Radio disk is available for £25 plus VAT & postage from: PDSL, Winscombe House, Beacon Road, Crowborough, Sussex TN6 1UL Tel: (0892) 663298.

Upgrades

Now let's look at upgrading. If you are one of the many who upgraded from the Spectrum to the SAM Coupe, you will be happy to know that there is software available for all the popular modes, plus much more.

For more information write to lan D. Spencer, DJ0HF/G3ULO, Fichtenweg 10C, 53804 Much, Germany including an IRC for return postage.


If you use any other

Fig. 1: The computerised shack of G8VEL.

at: Fron, Upper Llandwrog, Caernarion, Gwynedd LL54 7RF. Tel: (0286) 881886.

Also, J & P Electronics have software, filters, packet controllers and other addons for most of these machines. J & P can be contacted at Unit 45. Meadowmill Est. Dixon Street, Kidderminster DY10 1HH. Tel: (0562) 753893.

That's it for another month. and indeed for 'Bits & Bytes' first year. It'll be interesting to see what 1994 brings! Your letters etc., to me Peter Hunter GOGSZ, 2 Mayes Close, Bowthorpe, Norwich NR5 9AR. Tel/ Fax: (0603) 748338. Packet: G0GSZ @ GB7LDI.#35.GBR.EU. 73 de Peter.





N D

Ron Ham invites you once again to enter the friendly atmosphere of PW's very own 'wireless shop'. But, watch out for those sprigs of holly hanging from those storage racks!

Valve(

Firstly, may I wish all of my readers a very happy Christmas and a prosperous new year. Secondly, I want to thank many of you for your kind remarks about 'Valve & Vintage'.

You have entered into the spirit of the column. And believe me your letters, comments and tips about the various items of vintage equipment that I have mentioned, are much appreciated.

Vintage Wireless Day

Despite the rain, it was a happy gettogether for the many collectors and enthusiasts who visited the special Vintage Wireless Day, held at the Amberley Chalk Pits Museum (West Sussex), on September 11.

Everyone attending the vintage wireless day was pleased to welcome Tom Morita, a collector from Japan, who was paying a flying visit to the UK. Tom heard about the event through this column and stayed an extra day to be at the Chalk Pits

The Chalk Pits event was organised by David Rudram. David is the Honorary Curator of the

museum's wireless exhibition and he was assisted by radio engineer Ron Weller.

Ron and I were young engineers together at the same firm 45 years ago. During the Wireless day we were delighted to meet Joe Hastings, another of our former colleagues.

We remembered some of our work together all those years ago. Each day, Joe, Ron and myself took our turn in connecting up about 150 2V lead-acid accumulators from wireless sets for charging!

As guests, Joan and I met many old friends among the exhibitors and visitors. The magazines Radio Bygones and 405-Alive were represented by Geoff Arnold. G3GSR and Barbara his wife, and Andy Emmerson G8PTH (Andy writes the ATV 'Focal Point' column in PW) respectively.

Gerald Wells was there representing the British Vintage Wireless Society. A 405-line television display was demonstrated by Bill Journeaux with his own collection and Ron Weller, who had prepared the museum's sets for the

Famous **Booklets**

Periodically, original copies of such famous wireless booklets, from the 1920s as The Popular Wireless Radio Handbook and Wireless Questions Simply Answered appear on the second hand market. However, if you can't find a copy, your luck has changed!

Reprints of the 1920s booklets are now available from Peter & Valerie Wallage. Peter and Valerie now have 18 of the publications on their reprints list.

The Wallages had a selection on their stand at the Chalk Pits special event. Each one measures approximately 145 x 206mm, have between 30 and 45 pages, and the post-free price varies between £2.95 and £3.95.

I think the Wallage reprints are good value for money. Particularly for illustrated

publications that are a mine of contemporary information for wireless collectors. Readers who are interested can obtain the Vintage Wireless Booklets contents and price list by sending an s.a.e. to: Peter and Val Wallage at 48 Albert Road, Ashford, Kent TN24 8NU.

One of my favourites in the Vintage Wireless series is the already mentioned Handbook, Pages 7, 8, and 9 entitled 'Selected Radio Definitions' are especially interesting. In addition, among its 32 pages, are 15 plus circuits, a page of circuit symbols and easy to read text were busy. They kept everyone entertained with contemporary music and live interviews with visitor and exhibitors.

Visitors to the event could also see themselves on the video screen. This was provided by courtesy of roving TV cameras, operated by members of the Video Repeater Group.

Beautifully restored sets and speakers from the 1920s and 30s were shown by Mr. R Brett-Knowles, John Narburgh, Mr Patten and Bob Smallbone. Gramophones were shown by Mr.

K. Stroud.

A replica of the Baird 30-line television system, was demonstrated by Dave Sumner. Dave had built the mechanical system himself.

As well as showing a 1920s McMicheal 'Super Range Portable Four' David Rudram pointed the way for future collectors. He is seen in Fig. 1, next to his McMicheal.

David is shown holding a Philips NT300 (left), a Wonder 880 a.m. pocket radio and a Sinclair Micromatic (right). These are all from his considerable collection of receivers.



Fig. 2: When Dave Higginson attended the 'novelty' transistor special Vintage Wireless Day at the Amberley Chalk Pits Museum, he became Proud Owner the proud owner of a rare Marconiphone Model 82 superhet receiver.

dealing with antennas and earths, batteries, components and loudspeakers.

Peter told me what they're aiming at. He said "we're aiming to preserve and make available to enthusiasts, in reprint form, at a reasonable cost, information on their hobbies from ephemera such as booklets, books and magazine features which are now hard to

Hospital Radio

During the vintage wireless day, a team from our local hospital radio service 'Coastway Hospital Radio'

Among the visitors to the Chalk Pits

Museum event was Dave Higginson, Fig. 2. Dave soon became the proud owner of a Marconiphone Model 82 superhet receiver which he plans to renovate.

Because the Model 82 has an unusual design, I took the opportunity on behalf of Valve & Vintage readers to have a detailed look at it. The set, made in the 1920s, was recently found in a garage.

Although complete, Figs. 2 and 3 show the deterioration of the cabinet and the remnants of rotting wire on the frame antenna. Fortunately the 'G. Marconi' emblem (lower centre) has survived



Fig. 1: David Rudram, Honorary **Curator of the Wireless Museum at** Chalk Pits Museum, with part of his collection of 'novelty' transistor receivers. Among them is a Sinclair 'Micromatic', produced by (now Sir) Clive Sinclair who of course once worked on the Practical Wireless editorial team.

Vintage Ham

the damp and the woodwork of the cabinet is complete.

The sub-chassis holding the eight valves and other components is mounted on a strip metal, skeleton frame, Fig. 4. Some of the wiring is bare and where necessary it's insulated with black china beads.

Typical inter-valve transformers with their 'I', and 'O' primary and 'I' and O' secondary markings are at the top centre. The multiple contact, two-way, wave change switch (top right) is mounted below the tuning coils.

One of the valves and a side




Fig. 3: The Marconiphone Model 82 bought by Dave Higginson will need restoration as it had been stored in a garage for many years. Fortunately, Dave is a professional radio and television engineer who can carry out the work himself (see text).

view of the framework can be seen on the right of Fig. 2. The dial and the three-gang tuning capacitor, mounted at an angle, are visible in the centres of Figs. 2 and 4 respectively.

It's thanks to Dave Rudram, who located and identified the Marconi receiver and Dave Higginson who purchased it from the original finder, that I had the chance to photograph such a rare set for you all to see.

Readers may also find it useful

to know that Dave Higginson of 28 High Street, Misterton, Doncaster, Yorks DN10 4BU (0427) 890768, is a professional radio and television engineer. Dave says he'll give estimates, without obligation, for repairs and renovation of vintage sets.

One Valved Receivers

A recent episode of 'V&V' reminded Mr E. Redshaw (Belper, Derbyshire) of the one valved receivers he and his friends built, around 1928, at the age of 14. Mr

Redshaw says he'll never forget the wooden baseboards, Ebonite or plywood front panels and the Mullard PM1 'A', 'HF' and 'HL', series of 2V filament valves and the Igranic, Lissen or Telsen coils and transformers.

"We didn't get into cabinets for some years!", Mr Redshaw wrote. He added that "one 'house' set resided on a table, along with all the batteries".

The moving-coil loudspeaker, mounted on a baffle-board, hung from the ceiling above. His father used to "twiddle the knobs" on dark nights trying to get German stations on the medium-wave, especially to hear their military bands.

Marconi CR100

My recent reference to the Marconi CR 100 has prompted several of you to write to me about this wartime communications

receiver. One letter came from John Long (Cambridge).

John told me that he served as a Radio Officer on a Merchant Navy Aircraft Carrier during the Second World War. He knew the Marconi CR100 communications receiver as the Royal Navy 'B28' with a blue front panel and a black cabinet.

John's ship also had the lowfrequency version of the CR100, a 'B29'. This they used to copy weather forecasts from Whitehall.

From my memory John, the

appearance of the 'B29' matched the 'B28'. The frequency coverage ranged from 10 to 600kHz in several bands.

After the Second World War the Royal Navy replaced these sets with the 'B40' and 'B41' respectively. They worked well, but were still just as weighty!

"A lot of the ex-Royal Navy sets will have a RIS (radar interference suppression) input up on the top left of the front panel". So wrote Ron Wilson (Exeter).

Ron continued, "This terminal is connected to the suppressor grids of the two r.f. stages and should be disconnected and the suppressor grids connected to their respective cathodes". Ron was a Petty Officer radio mechanic in the Royal Navy during the Second World War.

Ron is very familiar with the 'B28'. He would like to emphasise the need to be very careful of the smoothing capacitors.

On one occasion Petty Officer Wilson had drawn a set from storage and was getting it ready for service. A few minutes after switch-on Ron says "there was an almighty bang. The electrolytic had exploded, the lid of the set was open and the can dented the ceiling of the workshop".

As a result, the inside of the set was covered "with an infernal mess". Ron told me that these sets

tended to drift in frequency but "experienced operators, keeping listening watch on specified frequencies, would prop the front of the lid open to reduce heat and consequent drift".

"About five years ago a rather dirty but original CR 100 came into my possession" said John Hoban (Bolton) who wrote in to say he was overcome by "great waves of nostalgia".

John, remembering the fun he had operating a CR 100 back in the late 1950s, embarked on a restoration project that lasted several months. The set was completely stripped with only the mains transformer and valve holders left on the chassis.

He replaced all the perished rubber wiring with modern coloured wire. He even opened the i.f. transformers for re-wiring!

John spent a long time on the coil packs. He also replaced the Paxolin wafers with ceramic on the wave change and i.f. band-pass switches.

Changing from Paxolin to ceramic was achieved by raiding other switches from his stock for bits. He cleaned all of the small silver-plated switch contacts in a jewellery cleaner and when complete, added a single application of Electrolube.

John has used Electrolube for many years and tells me that it is available from Maplin Electronics. Apart from replacing the 'small' capacitors and resistors and realignment throughout, John also sprayed the front panel in a gunmetal grey (and re-lettered it) and finished the case in metallic silver.

Well done John! I've no doubt that all your hard work was worth it at the end.

Well, that's the lot for this time. And I'm looking forward to your company next time the PW 'wireless shop' is open for business next month. In the meantime you can write to me at 'Faraday', Greyfriars, Storrington, West Sussex RH20 2HF.




Fig. 4: The sub-chassis of the Marconiphone Model 82 (see text).



A CHRISTMAS PRESENT

Wouldn't it be wonderful to pass on the pleasure which amateur radio has given you?

You can buy D-i-Y Radio Magazine as a gift subscription this Christmas and open up the doors to the wonderful world of amateur radio.

D-i-Y Radio is the magazine for beginners of all ages published by the Radio Society of Great Britain. It encourages a long term interest in radio and electronics and may even help towards a worthwhile career.

For just **£9.00*** we will send the person of your choice a bumper pack of goodies, including a personalised message from yourself.

This pack will include:

- A Christmas card and message from you - maximum ten words please.
- The latest fun packed edition of D-i-Y Radio
- An RSGB Map of Western Europe (900mm wide and 1200mm high)
- An RSGB pen
- A Morse Code information leaflet
- An 'I love amateur radio' badge
- AND a large plastic wallet to keep them all in!

PLUS . . . a further five editions of *D-i-Y Radio* at two-month intervals during 1994.

All for only **£9.00***

A CHRISTMAS PRESENT THAT WILL BE REMEMBERED THE WHOLE YEAR THROUGH

Please make your cheque payable to the RSGB and send it to the address below. Remember to include the name and address of the person you wish to give D-i-Y Radio to as a gift along with your greetings message.

* Overseas prices on application.



RSGB (Dept PW12) Lambda House, Cranborne Road, Potters Bar, Herts. EN6 3JE

QUARTZ CRYSTALS

MADE TO ORDER CRYSTALS

FREQUENCY RANGE FREQUENCY RANGE 1.5 TO 2.0 MHz 2.0 TO 4.0 MHz 3rd OVT 21.00 TO 60 MHz 3rd OVT 60.00 TO 75 MHz 4.0 TO 6.0 MHz 5th OVT 60 to 110 MHz €6.75 6.0 TO 22 MHz 5th DVT 110 00 TO 126 MH-7th OVT 125.00 TO 175 MHz 9th OVT 170.00 TO 225 MHz 22 TO 26 MHz OELIVERY: Approx. 2 weeks

Unless otherwise requested fundamentals will be supplied for 30 pf. load capacities and overtones for series resonant operation.
Where applicable please state the make and model number of the equipment the crystals are to be used in.
HOLDERS – Availability, as follows.
HOLDERS – Availability, as follows.
HOLDERS – Availability as follows.
HOLDERS – Availability as follows.
HOLDER J. HOLDERS – Availability and ELDER – AVAILABILITY –

ALL AT £4.00 EACH (except Yaesu crystals) TX CRYSTALS FOR 2 METRES TX CRYSTALS (HC25) 4/MHz 30pf 4/MHz 30pf 5/Scaner SR9 - (Crystals) 80-87, S8-523 5/Scaner SR9 - (Crystals)

RX CRYSTALS (HC6) TX CRYSTALS (HC6)

AMHI 30h7 - AMHI 56h6 189 - RO-R7

4METRE CRYSTALS FOR 70.26 IN HC64U TX 8.78250 RX 29.7800

7CCM CRYSTALS FOX MULTI UIT SU16 SU18 SU20 R80 R81 R82 R83 R84 R85 R86 R87 R88 R89 R810 R811 R813

R814 R815

CONVERTER CRYSTALS IN HC18 U42 000, 26 000, 105 6666

FREQUENCY STANDARDS HC50U 10000ct HC18/U 10 00MHz 10 70MHz 100.00MHz

TONEBURST, I.F. & MPU CRYSTALS IN HC18 7.168MHz (for 1750 HZ Tone), 10.245 (for 10.7 LF.) 4,000 5 6688

10.245MHz 15 00000

VAESU CRYSTALS FOR FT101's etc £5.75 each. List send SAE.
CRYSTALS SOCKETS HC25 £0.40 each MINIMUM ORDER CHARGE FOR SOCKETS £2.00 unless ordered with crystals. Please allow up to 14 days deliver

PRICES INCLUDE P&P and VAT

QuartSLab MARKETING LTD

P.O. Box 19 Erith Kent DA8 1LH

Tel: 0322 330830 Fax: 0322 334904 Full list available on request, please send S.A.E. with all enquiries

Go for it!

Change your rig with G3RCQ. We sell NEW equipment as well as 2nd user - We supply all the leading Brand Names - give RCQ a try. 0% Finance! don't ask, can you honestly see Finance Companies lending you money for NOTHING? We prefer to sell New Equipment at LOWER prices without the cost of finance added, this coupled with low overheads at RCQ means we can be very very competitive.

TOP CASH 0% Commission TOP CASH

Send for full information pack of telephone Dave G3RCQ or Alan, basically we will sell your equipment for you and return to you cash at the figure you set, there are NO deductions, all we ask is that you set a realistic price, we can advise.

we buy, sell, swop, p/exchange

Don't forget our list of ever changing equipment can be obtained by sending S.A.E. We pay cash for clean equipment, We also swop, p/ex, or buy for cash.

VISA Tel Dave G3RCQ 0708 374043 Mobile 0850 320134

Tel Alan 0268 752522

Head Office 9 Troopers Drive, Harold Hill, Romford, Essex RM3 9DE



25-520 & 760-1300MHz AM/FM

400 Memories



108-174 380-512 806-960 200ch H/H **PRO 39** PRO 44 108-174 380-512 50ch H/H £149 99 108-174 806-956 100ch H/H PRO 46 PRO 43 AR 1500EX 108-174 220-512 806-999 AM/FM 200ch £249.95 0.5-1300 AM/FM/WFM/SSB 1000ch 66-88 PRO 41 136-174 406-512 H/H 10 ch £99.95 FREE UK Scanning Directory with any scanner over £100 worth £16.95

All scanners include FREE pap in the U.K. 12 months warrants LINK ELECTRONICS



216 Lincoln Road, Peterborough PE1 2NE Tel: (0733) 345731 Send large S.A.E. for details



Paul Essery GW3KFE passes on some h.f. operating tips, news from your letters and information on activities on the bands.



When you're on the air, you must be able to know immediately when the set-up deviates away from being top-notch. Normally however, the tools you have available are few. Usually there's the s.w.r. indicator, field-strength meter, multi-range test meter and the rig's own meter.

rig's own meter.
Once you have things to your liking, you're only looking for changes. Be careful, though. Always record the beam heading, the precise position and reading of the f.s. meter, a.t.u. setting, and the power input, at 50kHz intervals across each band.

By recording the data I've suggested, you ought to be able to spot changes of a very small order. On the receiving side, a quick and quite severe check is to look at a dummy load through the a.t.u.

You should be able to notice the change of noise level as you peak the a.t.u. tuning. Or, if you're using an older rig, observe the same effect as you tune up. A tune round the band will soon show you that your filters and your audio are working correctly.

Back for a moment to the pile-ups. Remember that when the DX operator works split-frequency they do so to prevent all but the very experienced operators from working them.

It's up to you to work out their operating pattern and so get the contact!

Conditions Variable

Recently, conditions have been variable with days of no sunspots, and others with lots. Occasional openings on 28MHz for a few minutes, lots of SID (Sudden lonospheric Disturbance) events blacking things out. At the time of writing though, things were looking up.

Don G3NOF notes that the 14MHz morning long-path openings to VK and ZL were good up to 0900UTC. He says the short path to W6, VK, Asia and KL7 around 1500-1900. He says 18MHz has also been pretty fair, with N. Americans sometimes from 1030 up to midnight. On 7MHz Don

reports that South America has been noted between 2200-2300UTC.

Coming Events

Now it's time to look at coming events. The 3Y1, Peter 1st Island expedition is still a 'go'. But at the time of writing the arrangements are still being finalised. Keep an ear open for this - it'll be a 'biggie!'

The BV9 Pratas effort is reported as slipping. It may not take place until late

All 1.8MHz band addicts should remember the 1994 CQ WW 160 Metre Contest. The c.w. leg runs between 2200UTC January 28 to 1600 on the 'Phone weekend over February 25-27.

Intending contesters should note that the rules specify a DX window between 1.825-1.835MHz. This is to attract the rare countries, who will listen outside the window. A change to the rules makes the /MM stations worth five points but no longer valid for multiplier status.

Notice also that for this contest KH6 and KL7 are counted as countries not states. Also, the WAE countries are added to the DXCC ones, so GM Shetland for instance counts as another country.

Disqualification rules are more severe now. Those who are borderline - e.g. just short of the 3% dupes mark - may have a warning and have this indicated in the published results. So play, but be aware!

Mailing date for logs is February 28 and March 31 respectively. They should go to: David L. Thomson K4JRB, 4166 Mill Stone Court, Norcross, GA30092 USA. Please indicate 'c.w.' or 'Phone' on the envelope.

Your Letters

Time to look at your letters now. A note from GW3JSV up the road from me, tells that he has worked ZD8M. This operator started on September 17 and will be there until March 1994. No cards have been printed as yet.

Alas, Ted G2HKU has

been in the wars again. A quick (very quick, complete with blue flashing lights) trip to the bandage factory meant radio activity has fallen this month.

Nonetheless, despite the hospital trip, Ted caught VQ9QM on 10MHz. He also worked him again on 18MHz, where ZD9SXW was also hooked with QRP. The latter was also raised on 24MHz using full power.

Ted also picked up TA6JM on 18MHz. Equipment at G2HKU comprises an Omni-V at 70W, IC-721S at 5W. On the QSL front, Ted mentions that T97T is via SM5AQD, and TA6JM is via SP7LZD.

Another operator who has not been feeling to good, is G4ITL. He had a heart attack in August and comments that he isn't quite what he was before. Our message of 'best wishes and get well soon' go to both G4ITL and G2HKU.

A late holiday cut into the operating time for John G3BOQ in Hastings. On 1.8MHz John found OHOBCI, 4X4NJ (at 1756UTC!) and 5V8ZS, and he notes that while the lads in the north west of England and Ireland have been working the ZLs-split frequency - in both the morning and the evening openings, the south eastern England stations have heard the ZL either weakly or not at all.

The geographical advantage for the north western operators on 1.8MHz is in accordance with theory. This states that the grey-line path can only cross both countries at certain times of the year, and even then favours the western parts.

Thanks to a misplaced paperclip I nearly missed out Leighton GWOLBI. Leighton uses a 338 end-fed on 1.8MHz from Trelewis.

Leighton's low power signals got out to G0EOB in north Devon in daylight, GM3OXU, GD0L0E/QRP, and DJ8WL. The trap dipole used on 7MHz got him across the 'pond' to N3RS and KP2JA, while 14MHz yielded a new one in HT1T.

John G3BDQ has gone to a GAP antenna for 3.5/7MHz. It is only used for listening on 3.5MHz, as the s.w.r. is too high in the DX segments. But on 7MHz the antenna netted ZD9SXW, who has been giving the bands a right shaking-up from Tristan da Cunha. (Roger is due to go QRT as I write this, with well over 20 000 contacts in the log). On 21MHz TI8PRS/4 vies with the TZ70(Mali) found on 14MHz; and on 18MHz 3B8CF is back in business, joined by 3B9FG.

In Stevenage, Angle
GOHGA notes that she has
been having a few 1.8MHz
contacts. But for G3JUT
Angle had to move down to
3.5MHz as signals were
weak.

Down west now, to Yeovil and Don G3NOF. Don tried 3.5MHz for the Edgware Activity Period, while on 7MHz he contacted UHBEA who has a four-element Quad on the band, and an S-9 signal to go with it.

9 signal to go with it.
On 14MHz Don's pick
was VK9MM on Mellish
Reef. On 21MHz, the odd
African opening was noted,
amid generally very 'patchy'
conditions.

Don reports that 24MHz gave the odd brief openings and TI7DBS was perhaps the best. The 28MHz band on the other hand resulted in no contacts, with only PY/LU stations being heard. For his 18MHz report Don noted at around 0900 there have been short path openings to Asia, VK, and ZL. There have been Africans at any time of day, and north Americans from 1030 through to midnight. Pick of the crop here were TI7DBS and 707XX.

Arthur Milne

Arthur Milne G2MI passed away on October 6. In 1939 Arthur took over the RSGB OSL Bureau 'for a short time' which was to stretch out to over 40 years. Arthur was President of RSGB in 1954, and a main GB2RS News reader for many years too.

That's it for another month. As usual, the deadline is the middle of the month, addressed to me at 287 Heol-y-Coleg, Vaynor, Newtown, Powys SY16 1RA.

E N D

Antenna Workshop

This month Peter Dodd G3LDO describes a multi-band antenna with the ability to be used on 7, 14 and 21MHz without an a.t.u.

The antenna described here, was designed for a site where planning restrictions wouldn't allow a separate antenna mast. However, a short mast on the roof of the chimney of the house was permitted.

The antenna can be accommodated in a garden with a maximum length of 16 metres, and it will operate on 7, 14, and 21MHz without an a.t.u. The loop has reasonable DX characteristics with a relatively low angle of radiation.

My research into a suitable antenna narrowed to a full wave (on the lowest frequency of 7MHz) loop. I was very interested in the experimental results of L. V. Mayhead, G3AQC [‡1]. His work involved measuring polar diagrams of different u.h.f. loop antenna configurations close to the ground.

John Devoldere, ON4UN also favours low height, full wave loops for low band DX. His book [‡2] gives a wealth of information on antennas for low band DXing.

Equilateral Triangle

A loop antenna in the form of an equilateral triangle needs only

one support point. If this support point is a mast fixed to the chimney then it overcomes the planning restrictions described above.

I decided to try to model this loop antenna using the computer modelling program ELNEC. This was to try to determine the antenna DX characteristics and to find the optimum point to feed the antenna.

Wishing to investigate other loop shapes, I started with an equilateral triangle delta loop antenna so that I could compare it with existing documented results. The first model was fed at the apex, resulting in a mainly horizontal polarization with pronounced vertical directivity, Fig. 1.

The reason for the antenna's vertical directivity is, that the polarisation is mainly horizontal. The results I found agree with existing data relating to low horizontal antennas.

Because of the pronounced vertical pattern this configuration is not suitable for DX. Although, the antenna would be useful for short skip QRP contacts.

When I moved the feed point on the antenna model to one of the lower corners. I obtained a much improved low angle radiation pattern. The result was probably due to the antenna being predominantly vertically polarised

On the basis of the test results, I decided to build a real wire delta loop at my QTH, where the chimney is near the centre of the house. This means that the loop must be tilted from the vertical

As the house is not in the centre of the plot, I felt this would be similar to the situation for most of you who try to reproduce this antenna. The constraints of the location, mean that the loop cannot be an equilateral triangle. The best I could manage was an asymmetrical, tilted delta loop, Fig. 3. From this drawing, you can see the antenna comes close to the ground.

Possible Danger

There is a possible danger of someone receiving an r.f. burn if they touched the antenna when the transmitter is on. For this reason I recommend using insulated wire for the lower half of the antenna.

As a loop antenna is not a high Q device, extremely high

88-11-1993

voltages, such as those found at the tips of a dipole, do not occur. So, the thickness of the insulation on the lower section of the antenna depends on the r.f. power used. For very high power I would use 50Ω coaxial cable with the outer braiding removed.

As this was experimental loop antenna, I used 2.6 mm wire with 1.0 mm thickness of insulation, obtained from the local scrap yard. Using an earthed wire, and 100 watts into the antenna, I was unable to draw a spark through the insulation of the element with this test.

For the top part of the antenna, I used bare copper wire. You could use insulated wire for all the loop, but lighter wire for the upper part, and a lightweight support, has a lower visual impact.

Using thinner wire doesn't have much affect on the antenna performance, because the radiation resistance of a loop is fairly high.

First Experiments

My first experiments were carried out with the coaxial feed connected directly to the loop. I

KLARC 3.83

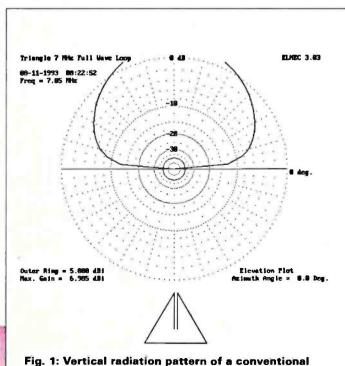


Fig. 2: Vertical radiation pattern of a conventional delta loop fed at bottom corner.

delta loop fed at top.

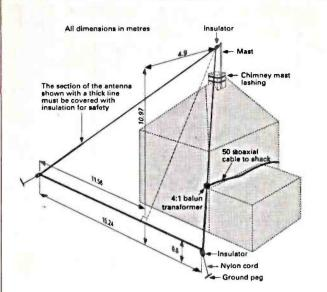


Fig. 3: House and asymmetrical loop antenna.

found the s.w.r. was over 3:1. As I didn't have a noise bridge, I couldn't measure the feed point impedance. But most literature places the feed point impedance of a loop antenna above 100Ω .

After fitting a 4:1 balun, see Fig. 4, the s.w.r. dropped enough so that the antenna could be used without an a.t.u. The s.w.r. measurements for this antenna, with the balun, are shown in Fig. 5.

I tried feeding the antenna, first at the top apex then at one of the lower corners. With the antenna fed at the top the results were as predicted by ELNEC.

When fed at the lower point the results were not as good as I expected them to be. This could have been an environmental effect, or that my antenna is not an equilateral triangle.

I decided to model this tilted, lop-sided antenna creation using ELNEC. I've not attempted to model its environment - but more of this later.

When the antenna was fed at either bottom corner the results were not as good as if the loop had been an equilateral triangle. I gave this antenna configuration up as a poor performer, so I tried modelling other feed points on the loop.

The best results occurred when the antenna was fed about one third up from the bottom on the most vertical of the triangle sides.

Constructional Details

Now, a bit more on the constructional details. Note that the lowest leg of the triangle is only 0.6m above ground.

The insulated corners are held in position with a tentpeg like arrangement. Although with a fence, together with shrubs and small trees I found enough fixtures for the lower corners.

The antenna apex is supported on a 2.5m length of scaffolding pole fixed to the chimney about 9m above the ground, with a double TV antenna pole lashing kit.

This method of attachment gives the antenna enough height and a reasonable clearance above the roof. The apex of the loop is nearly 11m high.

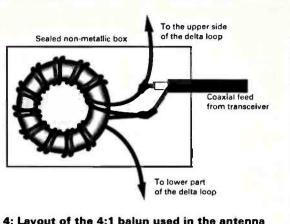


Fig. 4: Layout of the 4:1 balun used in the antenna system.

The antenna feedpoint, with my antenna, came level with the flat roof of the house extension. This was a convenient point to experiment with matching devices, feeding the antenna with a 4:1 balun.

Environmental Effects

Now, a bit more about the environmental effects on the performance of the antenna. Traditional multi-band antennas, such as the G5RV, just don't work at this house. Loop antennas fare much better.

The only long antenna that worked here was the Barker & Williamson BWD 1.8-30 Antenna. This antenna, reviewed in 'Antenna Workshop' (PW Feb. '93) worked quite well, even though it has relatively low efficiency due to a terminating resistor.

My house is a bit of an r.f. black hole. This is due to house plumbing, comprising of a mixture of steel, lead and copper pipes. The spiders web of telephone wires that radiate from a nearby telegraph pole to many houses in the area doesn't help either.

The new asymmetrical tilted loop antenna worked quite well considering its average height above ground. I have worked quite a lot of DX with this antenna and I feel that is is a space saver for the lower frequency bands.

In a later 'Antenna Workshop' I will describe how this antenna can be used on other h.f. bands.

PW

References
[‡1] 'Loop Antennas Close to
Ground' a section in *h.f.
Antenna Collection'. An RSGB
Publication

[‡2] Low Band DXing by John Devoldere, ON4UN. An ARRL Publication

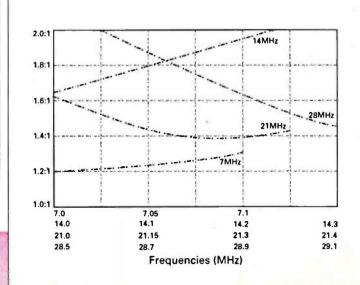


Fig. 5: Plotted s.w.r. curves of full-wave (on 7MHz) delta loop.

SUMMER 1993 CATALOGUE



The new enlarged Cirkit Catalogue is out now!

- ➤ 32 more pages
- New range of Kenwood 'scopes
- The latest scanning receivers and accessories
- New section of low cost security products
- ➤ Extended range of Velleman kits including: 250W 12Vdc to 220Vac inverter, in-car amplifier power supply, 200 and 400W amplifiers, suppressed lamp dimmer, halogen lamp dimmer, day/night thermostat and telephone remote control unit
- ➤ New test equipment, includes: 2.3GHz bench frequency counter, EPROM emulator/programmer, portable 'scopes and bench function generators
- ➤ Host of new components, including: compression trimmers, variable capacitors, connectors, fuses, and fuseholders, potentiometers, IC's, soldering irons and lead free solder
- Published 27th May 1993

➤ Available from most large newsagents or directly from Cirkit

> Send for your copy today!







T DISTRIBUTI

Park Lane · Broxbourne · Hertfordshire · EN10 7NQ Telephone (0992) 444111 - Fax (0992) 464457

NCO OPEN DAY AND SALE 10 AM - 6 PM

Still at old prices!



Detachable front

TM-732E The ultimate 'Mini' 2m/70cms



Superb HF transceiver.

FREE this month deals PHONE! Auto ATU when you buy 850!



£469 2m/70cms handy + RX. 108-136AM/136-176FM 410-470FM/850-950FM

with any Kenwood TH-78E handy Extra Nicad worth £38!

TH-48E SPECIAL! We have 2 demo models (As New) £349 £249 Icom's Tx(2mRx)

LINCO STILL **OLD PRICES** DJ-180EB



2m Handheld + Ext RX. EXTRA NICAD FRFFI





FREE DELIVERY (opt'l modules £39!) Sony ICF-2001D

0.1→30MHz, (All mode) + AM (2269) port SWI" 0.1-30MHz airband + FM broadcast. "FREE WORLD CLOCK"

£829 all mode. Free delivery. £899 Sale price Sangean ATS-803A

IC-707

"best £119.95

(All mode incl SSB)

NOW IN STOCK!

<u>THIS MONTH ONLY!</u> FREE DELIVERY ON THESE SCANNERS

MVT-7100 The best Handy money can buy! 01-1650MHz (All mode)

AR-1500EX →1300MH All modes (Incl's SSB)

AR-2000 (AM/FM/WFM)

SPECIAL OFFER

IC-R7100 25-2GHz all mode £1249 £1399 Sale price £1249 (HF option available – not recommended) Matching Antenna £109.95


WHITCHURCH M1 JNC4 (2 MINS)-A41 \$\\\\A406 HIGH STREET HERE 132 Where to find us

★ Outside office hours (Sales)08:

Sales:- (Phone/Fax) 132 High Street, Edgware,

* FREE PARKING *





There can be little doubt that the RS-10 is our most popular satellite. It's sensitivity, constant mode 'A' activity and ease of use with non-specialised equipment ensure the transponder is kept busy. In fact, more stations are to be found on RS-10 than all of the other satellites put together.

In South Africa Frank ZR1AGD is a PW reader and a regular RS-10 user. He runs just 10W of uplink power into a $5\lambda 8$ length base loaded vertical

Frank tells me that the satellite is still in excellent condition with all temperatures and supply voltages nominal. Frank also reports that he puts the telemetry and callsigns of stations worked via RS-10 onto the Capetown packet network every weekend.

Translation Frequency

The usual method used in calculating your translation frequency from 145 to 29MHz is to add a figure to the downlink you are listening on, to give the uplink that will put you on that frequency. This is roughly \$16.500MHz.

Recently, WD8LAQ has done some more precise frequency measurements. He's found that the exact addition figure is 116.5048MHz, plus or minus up to 3.7kHz of Doppler shift. Whether this change is due to an earlier approximation, or to a slight drift of RS-10's oscillator through time is unknown.

To help, I've provided Table 1. This gives a small chart that may be read off to give the Doppler shift corrected uplink to downlink frequency relationships.

To use the table, just tune your downlink to the desired clear 29MHz frequency. Then leave it there, and look up the required uplink frequency from the table.

The AOS column gives the uplink at acquisition of signal. The TCA column gives the uplink at time of closest approach and the LOS column that uplink required at the time of loss of signal.

All the information is for a typical pass going from 10°




Fig. 1: The launch of a RS-series amateur radio satellite from the Russian Northern Cosmodrome at Plesetsk.

up to 40° of maximum elevation for the pass. It should give you your frequency within 1kHz, well within your receiver's audio passband.

By following the procedure you should hear your signals coming down from RS-10's transponder. But please remember to do it this way round. Don't calculate your expected downlink for an already transmitted uplink, otherwise you may inadvertently find yourself on top of an established QSO.

The normal practice in a pass is to gently adjust your uplink frequency transmitted to allow for the Doppler change. This is so that your downlink from the satellite stays reasonably constant.

If you rely upon changing your downlink as you QSY, you then run the risk of being unpopular. This will be due to the chance of 'colliding' with other QSOs on adjacent frequencies (see Table 1.).

If you need values in between the 5kHz points, then just add on, e.g. for a 29.362MHz downlink, the increment of 2kHz to the 145.8615 MHz uplink given for AOS for a 29.360MHz downlink. You'll then have an uplink transmitting frequency of 145.8635 at AOS. If you add the 2kHz to the TCA figure of 145.8648, and you will then get 145.8668MHz, and so on.

Radio Sputnik Visit

Nico Janssen PAODLO reports that he recently visited the Radio Sputnik command centre near Moscow. There he met Leonid Labutin UA3CR, his son Evgeny RA3APR, Sergei Samburov RV3DR, and the operators of RS3A.

Together with Andy Mirinov RK3KPK they pass on the following information on the Russian satellites.

Current RS Operations are as follows. For a number of technical reasons, command problems, interference and the like, the radio amateur satellite systems RS 10/11 and RS 12/13 cannot presently be switched to modes other than those presently in use.

Consequently, for the immediate future, RS-10 may be expected to continue to operate in mode A (145MHz uplink and 28MHz downlink) and RS-12 in mode K (21MHz uplink and 28MHz downlink). In the meantime RS-11 and RS-13 will remain switched off and in 'standby' mode.

New Satellite System

The new Russian 70kg amateur satellite system RS-15 is now complete and ready for launch. It will be built into another Cosmos navigation satellite, similar Pat Gowen G310R provides the latest news on both the current and future Russian RS satellites programme.

to NAVSAT Cosmos-2123 that houses RS 12/13.

At the moment it's not known exactly when the launch of the RS-15 satellite will be. But as soon as an older spacecraft in this series of navigation satellites reaches the end of its operational life the replacement with RS-15 on board will be launched into its circular 2300km high 67° inclination orbit.

The RS-15's assembly consists of a mode 'A' 145MHz up and 28MHz down 5W linear transponder. There are also 0.4/1.2W beacons at either end of the 40kHz linear non-inverting downlink passband.

The antennas are quarter wave monopoles for both uplink and downlink. The RS-15 spacecraft will have a bulletin board with two megabytes of memory, a command complex, and a 64 channel metered parameter telemetry system. The frequencies to be used are:

Uplink passband: 145.857 to 145.897MHz

Downlink passband: 29.357 to 29.397MHz Beacon 1: 29.398MHz.

Beacon 2: 29.353MHz.
Anyone interested in experimental work with RS-15 have been invited to contact: V. Yamnikov at the Laboratory of Aero-Cosmic Technology, ROSTO; ul. Zemlynoi Wal 46/48; Moscow 103 064, Russia. Or you send via e-mail to RW3DZ @ RW3DZ.PUBLIC.SU for A. Zaitzev, or RW3DZ @ RK3KP.>#MSK.RUS.EU via

PACKET.


There are no plans for any further RS satellites after RS-15. The only project that the RS team is involved in now is the voice experiment satellite VOXSAT. In this project, the Russian team will work together with AMSAT-LU to build this amateur satellite system also to be built into a Russian satellite.

That's all from the world of amateur radio in orbit this time. Cherio for now and Happy Christmas to one and all

E N D

Table 1. RS-10 Uplink Frequency Table

Downlink	Uplinks		
	AOS	TCA	LOS
29.360	145.8615	145.8648	145.8681 (c.w. only)
29.365	145.8665	145.8698	145.8731
29.380	145.8815	145.8848	145.8881
29.385	145.8865	145.8898	145.8931
29.390	145.8915	145.8948	145.8981
29.395	145.8965	145.8998	145.9031
29,400	145.9015	145.9048	145.9081



Poor old RF Byrne is wondering where to start with Digital Radio...he should have phoned Siskin of course! Our latest Digital Radio catalogue has just rolled off the press and it's packed with the up to the minute product news for Packet Radio, PacTOR, AMTOR, RTTY, Automatic CW, Navtex and FAX for just about any home computer available today.

We are the official importer for Interflex, PacComm, BayCom & Symek Packet Radio products and authorised dealers for Kantronics, AEA & ICS,. Our only business is Digital Radio so whether you are just starting out or a seasoned 'Pro' debating whether to update why not give us a call today?



Siskin Electronics Ltd. PC House, 2 South Street, Hythe, Southampton SO4 6EB. Fax: 0703 847754

Tel: 0703 207155/207587 (8am to 8pm)

RST RST LANGREX SUPPLIES LTD PHONE FAX DISTRIBUTORS OF ELECTRONIC VALVES 081 684 081 684 TUBES AND SEMICONDUCTORS AND I.C.S. 1166 3056 1 MAYO ROAD • CROYDON • SURREY CR0 2QP 24 HOUR EXPRESS MAIL ORDER SERVICE ON STOCK ITEMS

	8 8	EL95	2.00	PY800	1.50	68A7	6.00	6SK7	3.00
AZ31	4.00	EL 360	18.50	PY801	1.50	68E6	1.50	6SL7GT	4.58
CL33	8.00	EL509	10.00	QQVQ2-6	19.50	68H6	2.50	6SN7GT	4.50
DY86/7	1.50	EM34	12.00	QQV03-10	5.00	6 8 J6	2.25	6557	3.00
EB8CC Mull	0.50	EMB1	4.00	QQV03-10 Mull		68N6	2.00	6U8A	1.50
E180F	4,50	EMB4	4.00	QQV03-20A	25.00	5807A	3.50	6V6GT	4.25
E810F	25.00	EM87	4.00	QQV06-40A Mul	40.00	68R7	6.00	6X4	3.00
EABC80	1.95	EN91 Mull	7.58	QV03-12	10.00	68R8A	4.00	6X5GT	2.58
EB91	1.50	EY51	3.50	U19	10.00	68S7	11.00	12AT7	2.25
EBF 80	1.50	EY86	1.75	UABC80	1.50	68W6	4.50	12AU7	2.25
EBF89	1.50	EY88	1.75	UBF89	1.50	68W7	1.50	12AX7	3.00
EBL 31	12.50	E280	1.50	UCH42	4.00	6BZ6	2.50	12AX7A GE.	7.00
ECC33	7.50	EZ81	1.58	UCH81	2.50	6C4	1.95	128A6	2.5
ECC35	7.50	GY501	3.00	UCL82	2.00	6C6	5.00	12BE6	2.54
ECC81	2.25	GZ32 Mult	0.50	UCL83	3.00	6CB6A	3.00	12BH7A GE	6.58
ECC82	2.25	GZ33	4.50	UF89	3.00	6CD6GA	5.00	12BY7A GE	7.06
ECC83	3.00	GZ34 GE	7.50	UL41	12.00	6CL6	3.75	12E1	20.00
ECCB5	3.50	GZ37	4.50	UL84	2.00	6CG7	7.50	12HG7 12GN7	6.54
ECC88 Mult	6.00	KT61	10.00	UY41	4.00	6CH6	6.00	30FL1/2	1.58
ECC91	2.00	KT66	12.58	UY85	2.25	6CW4	8.00	30P19	2.54
ECF80	1.50	KT88	15.00	VR105/30	2.58	606	5.00	3008(PR)	120.00
ECH35	3,58	N78	9.00	VR150/30	2.50	6005 GE	17.50	572B	70.00
ECH42	3.50	OA2	2.70	Z759	35.00	6D068	12.50	805	50.00
ECH81	3.00	082	2.76	Z803U	25.00	6EA8	3.50	807	5.00
ECL80	1.50	DC3	2.50	2021	3.54	6EH5	1.85	811A	18.50
ECL82	3.00	003	2.50	3828	20.00	6F6	3.50	812A	62.50
ECL83	3.00	PCF80	2.00	4CX250B EIMAC		6GK6	4.80	813	27.50
ECL86 Mull	3.50	PCF82	1.50	4CX250B STC	45.00	6H6	3.00	833A	15.00
ECLL800	25.00	PCF86	2.50	5R4GY	6.00	6HS6	4.96	866A	25.00
EF37A	3.58	PCF801	2.50	5U4G	5.25	6J5	3.00	872A	28.00
EF39	2.75	PCF802	2.50	5V4G	4.00	6.16	3.00	931A	25.00
EF40	5.00	PCLB2	2.00	5Y3GT	2.50	617	4.00	2050A GE	18.00
EF41	3.50	PCL 83	3.00	523	4.00	SJB6A GE	17.50	5751	8.00
EF42	4.50	PCL84	2.00	5Z4GT	2.50	6JE6C	20.00	5763	18.00
EFBO	1.58	PCL B5	2.50	6AH6	4.00	BJS6C G€	15.00	5814A	4.00
EF85	1.58	PCL86	2.50	BAK5	4.50	6K6GT	3.00	5842	12.00
EF86	7.58	PCL 805	2.50	6AL5	1.00	6K7	4.00	6080	8.50
EF91	1.96	P0500	6.00	6AM6	1.95	6K8	4.00	61468 GE	15.00
EF92	2.15	PL36	2.50	6ANS	5.00	6KD6 GE	16.50	6550A GE	15.0
EF183	2.00	PL81	1.75	6ANBA	4.50	6L6G	8.58	68838 GE	18.0
EF184	2.00	PL82	1.50	6AQ5	3.25	6L6GCSYL	12.58	6973	11.00
EL32	2.58	PL83	2.50	6ARS		6L6GC Siemens	4.50	7025 GE	7.9
EL32	10.00	PL84	2.00	6AS6	25.00 6.00	6L6GC GE	9.50	7027 A GE	17,50
	6.00	PL504	2.50	6AS7G	8.50	6L 7		7199	18.00
EL34 Siemens EL36	4.00	PL508	5.50	6AT6	2.00	6L 06	3.58	7360	25 DC
						6Q7			
ELL80	25.00	PL509	6.00	6AU5GT	5.00		4.00	7581A	12.00
EL81	5.00	PL519	6.00	6AU6	2.50	6RHH8/6KN8	12.00	7586	15.0
EL84	2.25	PL802	6.00	6AW8A	4.00	6SA7	3.00	7587	23.0
EL84 Mult	8.00	PY81	1.50	687	4.00	6SC7	3.00	7868	12.80
EL86	2.75	PY88	2.00	688	4.00	6SG7	2.50	8417GE	17.50
EL91	4.00	PY500A	4.00	68A6	1.50	6SJ7	3.00	Prices correct we	

VISA

OPEN TO CALLERS MON-FRI 9AM – 4PM. CLOSED SATURDAY QUOTATIONS FOR ANY TYPES NOT LISTED. OVER 6000 TYPES AVAILABLE FROM STOCK. OBSOLETE ITEMS A SPECIALITY.

P&P 1-3 VALVES £1.00. 4-6 VALVES £2.00 ADD 17.5% VAT TO TOTAL INC P+P

THE VINTAGE WIRELESS BOOK LISTING philished regularly containing 100s of out of print, old and collectable wireless and amateur radio book

shed regularly containing 100s of out of print, old and collectable wireless and amateur radio b magazines etc. Send six first class stamps for 100 page catalogue or £3.75 for next four issues.

ESSENTIAL NEW BOOKS

JANES MILITARY COMMUNICATIONS 1989. Tenth edition. A vast volume of 862 pages, large format, wraps. Contains descriptions, photographs and basic details of the world's military communications equipment. Brand new in carton, Published at £80, Special offer £45 inclusive of

postage UK, Overseas extra. WINNING THE RADAR WAR - by Jack Nissan, A new book on WW2 radar. The suspense filled WINNING THE RADAR WAR – by Jack Nissan. A new book on WW2 radar. The suspense filled story of the experiments, breakthroughs and electronic eavesdropping, Includes details of German radar. Author was one of leading technicians. 224 pages. Hardback, Illustrated. \$9.95 + £2 p&p. THE AUTHORISED BIOGRAPHY OF SIR BERNARD LOVELL. Includes detailed chapters on the development of warrime radars, Hy5 and various centemetric equipment etc. 320 large format pages. Many illustrations. £8.75 p&p £2.25.
SECRET WARFARE. THE BATTLE OF CODES AND CIPHERS. One of the few books on cryptography. Details the development of modern intelligence using codes and ciphers. Illuminates top secret strategies of deciphering, including a history of their use and World War 2 employment. Well illustrated with previously unpublished material. £5.50 including p&p. EARLY WIRELESS – by Anthony Constable. Much Information for the wireless historian. 167 illustrations. Laminated boards. £8.50 p&p £2.

CHEVET VINTAGE SUPPLIES

Dept P.W. 157 Dickson Road, Blackpool FY1 2EU Tel: 0-253 751858 or 0253 302979





STORNO CQP.863 UHF Hand-held RTs we have no tech info on these but for use in 450/470 Mc/s band F.M. provision for 12 chan most fitted with crystals for min 5 chan, supplied with mike, earpiece and Ae less battery fair condition. £14.50 each 2 for £27. DUMMY LOAD WATTMETER. Marconi TF1205/S DC to 500 Mcs 500 wat cont or load only 1 Kw for 10 min for 50ohm equipment N conn two part unit good cond. £95. FREQ COUNTERS. Advance type TC8 7 digit to 32 Mc/s bench unit for 240 tested with book, £36.50, RADIOSONDE UNITS these provide readings of Air Temperature in the upper Atmosphere used for Gunnery, comprises Temp Sensor unit, Modulator and Crystal controlled Tx operating in the 450/550 Mc/s range, all transis with aerial ass in polystyrene box, reqs DC supplies est + and - 15v normally from dry battery, new unused. £12.50 each 2 for £22. R216 VHF Rx 20/155 Mc/s in 5 band AM, FM, Cw film scal, Xtal Cal, etc in case size 12 x 9 x 10" see list full spec, note regs ext power unit details of this and Rx supplied. £95. AERIAL RODS spare Dir and Refl elements for Army 50/100 Mc/s Yagis these are calibrated 50/100 Mc/s length closed 4tt open 10tt approx dia nom %" to fit 1%" boom good condition. £14.50 per pair or £25 for tw pairs.

Above prices are inclusive, goods ex equipment unless stated new 2 x 24p stamps for list 52/1.

A. H. SUPPLIES

Unit 12 Bankside Works, Darnall Road, Sheffield S9 5HA Phone: (0742) 444278

25 The Strait

Tel: 520767

Lincoln LN2 1JF

Partners J.H.Birkett

J.L.Birkett

G6XBH G1RAS G8UUS

VISIT YOUR LOCAL EMPORIUM

Large selection of New/Used Equipment on Show

AGENTS FOR: YAESU • ICOM • KENWOOD • ALINCO

Accessories, Welz Range, Adonls, Mics, Mutek Pre-Amps Barenco Mast Supports, DRAE Products, BNOS Linears & PSU's

* ERA Microreader & BPS4 Filter, SEM Products * * Full range of Scanning Receivers *

AERIALS, Tonna, Full Range of Mobile Ants BRING YOUR S/H EQUIPMENT IN FOR SALE

JUST GIVE US A RING **Radio Amateur Supplies**

3 Farndon Green, Wollaton Park, Nottingham NG8 1DU Off Ring Rd., between A52 (Derby Road) & A609 (likeston Road)
Monday: CLOSED. Tuesday-Friday 10.00am to 5.00pm. Saturday 9am to 4pm

G6XBH G1RAS G8UUS Tel: 0602 280267

J. BIRKETT

SUPPLIERS OF ELECTRONIC COMPONENTS

FIRST CLASS DOUBLE BEARING AIR SPACED VARIABLE CAPACITOR 100pl either and @ £4.95.

BLOCK PAPER CAPACITORS Auf 600v w. @ £1 50 But 600v w. @ £7.50

BLOCK PAPER CAPACITORS 4uf 500v. © £1.50, 8uf 600v. w. © £2.50.

MAJINS TRANSFORMERS all 250 VAC input. Type 1, 6.5 voit 10 amp 6.3 voit 3 amp © £7.50 (pāp £4).
Type 2, 300 - 300 voit 250mÅ © £5.50 (pāp £4). Type 3, L. F. (Loke 9 H. 250mÅ © £5.00 (pāp £4).
CRIMP ON 50 OHM N TYPE PLUGS 500, 4 for £2.00.
12 TO 1 SLOW MOTION DRIVES © £2.50, ¼ TEXRIBLE COUPLERS © £1.30.
AIR SPACED VARIABLE CAPACITORS with slow motion drive 350+400pf © £3.50, 200-300pf © £3.50
200 MHz. DUAL GATE MOS FETS BP810 © 4 for £1.00.
WHIRE ENDED DIODES BY255, 1300 PIV 3 amp © 4 for £1.00.
R. S. COMPONENTS POLYCARBONATE CAPACITORS wire ended 0.22uf 600v.w. © 5 for £1.00.
SMALL ELECTROLYTICS 150001200v.w. © 5 for £2.00.

on drive 350+400pt @ £3 50, 200+300pt @ £3 50

R. S. COMPONENTS POLYCARBONATE CAPACITORS wire ended 0.22uf 600v.w. @ 5 for £1.00.
SMALL ELECTROLYTICS 150001.20v.w. @ 1 for £2.00.
GLASS 100KHz CRYSTAL with base @ £2.55, HC6U 1MHz @ £1.95.
MULLARD 0.C171 @ 95p, 4 for £3.40, £711.5 @ 95p, 4 fill & @ 95p.
GLOBOTYPE YARRIBLE CAPACITORS 15pt, 5pt, 50pf, 100pl all at £3.50 each,
Ga AS FETS 18GHz out of spec. devices @ 3 for £2.00.
MOTOROLA R.F. POWER FETS MRP 138, 15 west 400MHz 24 volt with data @ £9.95 each, £15 pair.
SMALL ELECTROLYTICS 10,0007 40v.w. @ 50p, 4 for £2.00, 1500ut 200v.w. @ 3 for £2.00.
EL-EQUIPMENT TELEPHONE EAR PIECES 50p each, 6 for £2.50. SMALL J 5 VOLT D.C. FANS with resistor for 12 volt @ £2 50

ACCESS, SWITCH and BARCLAY CARDS accepted

C.M. HOWES KITS. Available by post and for callers.

Roger Cooke G3LDI, brings you more information on how to address those packet messages for 'Down Under'.



"The original specifications for packet H-addresses (as specified by N6VV, WORL! et al) was a maximum of four fields (with a minimum of two fields in any H-address). The fields are read order from right to left, and are: Continental, Country, State/Provincial and Sub-state fields.

To show how this addressing is implemented, let's have a look at lan's H-address as shown last month in the column. lan's full address was VK6KC @ VK6KS.#PER.#WA.AUS.OC OC (Continental field) stands for Oceania (mandatory item).

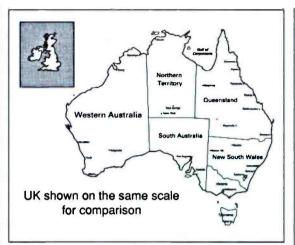
AUS (Country field) stands for Australia (mandatory item).

#WA (State/Provincial field) stands for Western Australia (optional item). #PER (Sub-state field) stands for Perth (optional item).

Not shown, is the Local Area Network (PERLAN) that is rarely given. This is an optional item. Also not shown is the BBS callsign, which is not strictly part of the H-address".

All Four Fields

"In the case of my Haddress (& all those in WA for that matter) we use all four fields although the first three are enough for routing around Australia. We use the Sub-State field because of the sheer size of the state



of WA. This allows for easy routing of intra-state mail.

When H-addresses were being implemented in Australia about three years ago, we found ourselves with the dilemma of how to structure the state field of our H-addresses. The State abbreviations don't have the same number of characters.

Unlike the US post office, which uses only two characters for its state abbreviations (e.g. HI for Hawaii, CA for California etc.), we have states with two and three letter abbreviations. States, such as New South Wales (NSW) and Victoria (VIC) do not use the # character in the State field.

Originally the # char was to be used for the State or Sub-state fields, to eliminate any possible conflicts with continental or country H-address fields. An example is the possibility of confusing SA for the state of South Australia with SA for the continent of South America.

Those states with only two letter abbreviations Western Australia (WA) or New Territories (NT) use the # as the first character, padding the sub-state field out to three characters.

In Victoria, due to its small size, most BBSs have direct connections with each other, and can route mail based on callsigns alone. However, in WA we are spread over an enormous area, and using the sub-state field solves

many problems.

The beauty of Haddressing scheme, is that
the H-addresses (areas)
remain constant, although
the callsigns of various
BBS's are relatively volatile.
The moral of the story is that
if you use H-addresses
properly, whether a BBS
uses # or not, will be
irrelevant.

Having said this, if sysops set up their routing tables correctly, it shouldn't matter as the H-address is parsed (checked) from right to left (in order of largest domain to smallest) until a match is found. When you think about it, it makes perfect sense as one entry can cover a massive area.

Addressing Information

I also sought some addressing information from Brian VK4BBS, who's been running his own BBS (VK4BBS) for some years now. He's sent some details of the various Australian state area H-addresses. Use them, and take some of the heat off your poor overworked, and definitely underpaid, sysop. VK1 Australian Capital Territory = .ACT.AUS.DC VK2 New South Wales = .NSW.AUS.OC VK3 Victoria = .VIC.AUS.OC VK4 Queensland = .QLO.AUS.OC VK5 South Australia = #SA.AUS.OC VK6 Western Australia =

#WA.AUS.OC VK7 Tasmania = .TAS.AUS.OC VK8 Northern Territory = #NT.AUS.OC VK9 & VK0 no apparent packet activity.

Brian says that he has a White Pages Oata Base with some 9000 plus callsigns in it at present and if any UK station would like to make use of this please do.

In brief, the commands are: SP REQWP @ VK4BBS, Subject: Query msg: I callsign (info on that callsign) I@ Callsign/BBS (info of stations currently using that BBS) I@ GB* (Info of UK BBSs and users currently in Data Base)

End the message with a 'control+Z' (NO TEXT)

The text in *italics* is not typed in, and is for information only.

In a Similar way, for VK information, use '1@ VK4*' for info on VK4 users, or '1@ VK*' for all VK users and BBSs currently in the data base. Use IH Area like IH GBR or IH JPN etc all known users and BBS within

the H-address of GBR and JPN etc etc

IZ 41* etc etc all stations known in data base to have a Zip starting with 41.

End with control Z (NO TEXT)

Note: IH #23 would give a list of all known users and BBSs within the areas used in both UK and ZL who have #23 in the H-addressing.

Regards Brian VK48BS

VK4BBS.BNE.QLD.AUS.OC Satellite Gateway Brisbane

I have purposely left the complete H-address of both VK6KS and VK4BBS in the text so that you may address any queries you may have to lan or Brian, knowing the address will be correct!

Space has caught up with me once again! News, views and pictures to G3LDI, QTHR or G3LDI @ GB7LDI. Happy packeting.

E N D

In this month's look at the h.f. braodcast bands Peter Shore has details of new winter programme schedules, as well as some interesting programme news

It's not only listeners who read this column each month in *Practical Wireless*. Staff in radio stations around the world read it too.

grand to

I've recently received a letter from Nigel Holmes, Radio Australia's Transmission Manager. Nigel noticed that I had mentioned some of the station's transmissions in the June issue of the magazine. Nigel kindly sent me a copy of Radio Australia's operational schedule which details all transmissions from each of their four short wave sites, together with bearings, power and language.

I sat down and extracted all the English language broadcasts from Radio Australia's transmitters that radiate 100kW or more, and are likely, to have some chance of being heard in the UK.

The transmission times from Carnarvon are: 0000-0530, 0700-0900 on 17,750 with 300kW on a bearing of 347°; 0600-0700 on 17.670, 300kW, 347°; 1430-2100 on 7.260, 300kW, 325°; 0000-0100 on 1.3605, 100kW, 347 1300-1430 on 13.755, 100kW, 347°; 1430-1800 on 11.660, 100kW, 325°; 0030-1200 on 15.240, 250kW, 347°; 0730-0900 on 21.525, 250kW, 347°; 2100-0000 on 11.855MHz, 250kW, 347° From Darwin: 0900-0930, 1000-1030 on 13.605, 250kW, 340° and from Shepparton (all transmitters 100kW) at 2100-0730 on 15.320, 355 1430-1600 on 9,770, 329°.

Perhaps you'd let me know, via the PW Editorial Offices in Broadstone how you get on picking up Radio Australia on these channels, or on any others that I have not listed.

You may also be interested to learn that an additional two 250kW transmitters have been installed at the Darwin site. Test transmissions were carried out during October, and the transmitters should be on the air serving by the time you read this.

Look out on 7.26, 7.30, 9.54, 9.825, 13.755, 15.24, 15.63, 17.63, 21.825 and

25.75MHz. Transmissions on 17.63 and 25.75 will alternate between normal full carrier a.m. and carrier reduction of 6, 12 or 20dB, in effect testing for a possible future introduction of single sideband broadcasting.

Winter Schedules

The winter schedules for both Radio Prague in the Czech Republic and Radio Slovakia International have reached me. English from Prague can be heard at: 0700 on 11.990, 9.505, 7.345 and 6.055; 1130 on 15355, 11.99, 9.505, 7.345 and 6.055; 1600 on 15.505, 13.58, 11.99, 7.345 and 6.055; 1800 on 13.58, 11.99, 9.49, 7.345 and 6.055; 2100 and 2200 on 9.49, 7.345, 7.265 and 6.055MHz. All broadcasts last either 27 or 30 minutes. English from Bratislava to Europe is at 1930 on 9.44, 7.345 and 5.915MHz.

Radio Vilnius, Lithuania, is still on air despite financial problems. Two English broadcasts are carried on the single short wave frequency of 9.71MHz at 2000 and 2230 daily. There is also a service in English to the Americas on 7.15MHz from a Russian transmitter Tuesday to Saturday.

Programme News

Now for some news of programmes. From Deutsche Welle in Cologne on Christmas Day, listeners will be able to hear the opera Hänsel and Gretel in the series Arts on the Air.

On December 18, Development Forum will look at the work of the 'Bread for the World' charity and its efforts to ensure justice for the poor.

Programmes are on short wave, and the Astra satellite.

There has been a study carried out into Deutsche Welle service following the merger with Deutschlandfunk during 1993. It looks as though there will be another hour of English added for European

audiences. However, the

smaller services, such as the Scandinavian languages and Dutch, are under threat as they will have to rely on satellite following the closure of the medium wave transmitter on 1269kHz medium wave. This was scheduled to happen at the end of 1993 because it is considered too costly to run. This sender also carried the European English service.

If no other German station takes over the 600kW transmitter, it should be possible to hear one of four low-powered Spanish stations on the channel. Or, assuming it is still operational, a 750 transmitter in Novi Sad in the former Yugoslavia may be received.

There should be more space on the bands now that Radio Free Europe (RFE) has closed its Hungarian service and transmissions to Afghanistan under the name of Radio Free Afghanistan.

Other services will be reduced in the coming months as budget cuts implemented by the Clinton Administration take effect. RFE/RL's budget this year is around US\$225 million, but will fall in the next three years to just \$75 million. The two stations' technical operations will be merged with those of the Voice of America.

The Armenian international station, Radio Yerevan, has English, French and Spanish language news bulletins in some transmissions. European listeners should try at 2200 when an hour long broadcast, including French at about 2230 and English at around 2245, is transmitted on 11.92, 9.704 and 7.44MHz.

On Sundays, it is reported that there is a transmission at 0900 on three frequencies in the 19 metre band: 15.51, 15.484 and 15.445MHz.

Live Broadcasts

I can confirm that many international stations do not produce any live broadcasts

- including news. I came across Radio Ukraine International during the seige of the Russian White House in October and there was not a mention of the events in Moscow as the evening broadcast began. This seems a curious way to run a radio station to me!

If you would like to sample broadcasts from Kiev, tune in to English at 2200-2300 on 9.86, 9.745, 9.685, 9.505, 7.24, 7.195, 6.02, 6.01, 5.96 and 4.825MHz; 0100-0200 on the same channels and 7.205, 7.38 and 10.344 all upper sideband

Radio Canada International has English to Europe: 0600 on 11.905*, 9.76, 9.74*, 7.155*, 6.15, 6.05*MHz; 1430 on 17.82*, 15.325+, 15.315*, 11.935*, 11.915+, 9.555*; 2130 on 17.82, 15.325, 15.14, 13.69, 13.65, 11.945, 7.26*, 5.995*; 2300 (Sundays) on 11.94, 11.845, 9.755, 9.535, 7.23*, 5.995*, 5.96.

There are relays of the domestic CBC programmes to Europe at 0000, 2300 and 2330 on weekdays only, on many of the same frequencies, {* indicates relay from BBC Skelton, # means not Sunday, + denotes relay from Sines, Portugal).

Channel Africa's winter schedule for English broadcasts is: 0300-0500 on 9.73 and 5.96; 0500-0600 on 11.745, 7.23; 0600-0700 on 17.71, 7.23;1000-1100 on 17.805; 1100-1200 on 9.73; 1500-1800 on 15.24, 7.27MHz.

Finally, details of daytime transmissions from Swiss Radio International are: 0500 and 0600 on 6.165 and 3.985 (Monday to Friday); 0700 on 6.165 and 3.985; 1100 on 9.535 and 6.165MHz. Other broadcasts are carried only on satellite. Space has caught up with me again so until next time keep listening and sending me those tips from the broadcast bands.

E N D

NEW! 40M QRP TX/RX KIT

COMPLETE TO THE LAST NUT!

- * 2W CW OUTPUT
 - * 7.0-7.1 MHz
 - * STABLE VEO
 - * SIDETONE
 - + RIT
 - * AUDIO FILTER
 - * CASE AND ALL HARDWARE INCLUDED *

DTR7 - KIT £87.50 READY BUILT £140.00

Post, packing & insurance £4.00 Send SAE for Brochure or call Alan, G4DVW on 0602 382509



AKE ELECTRONICS

7 MIDDLETON CLOSE, NUTHALL, NOTTINGHAM NG16 1BX (Callers by appointment only)





Suppliers of R. F. Connectors - Microwave - A.C.O.'s - Waveguide also high-voltage switches and transformers

VHF Log-Periodic Antenna Type MA752 30-88MHz

Ex-army pro-quality. Construction by Racal Antennas. This antanna is transportable and comes in a convenient carrying holdall. The antenna can be assembled by one person in less than 15 min. Mounting can be either vertical or horizontal. Polarisation on a ground mounted 9m mast (as above)

General spec:- Input impedance 50 Ω

VSWR:-

400 watts 2.6:1

Gain:

Brand new **£225.00**



Lightweight Telescopic Mast Type MA798

Ex-army pro-quality. Construction by Racal Antennas. Height extended – 9m height closed – 2.17m. Weight of mast 10.6kg weight of accessory kit 25kg. Mast can be extended by hand, foot-pump or 12 volt Halfords car type compressor. Telescopic mast 9m comes with installation kit - (guy ropes, hammer, stakes etc).



Brand new £295.00 new price in excess of £1100.

Callers welcome by appointment - Old Officers Mess, Hoo Farm, Humbers Lane, Horton, Telford, Shropshire TF6 6DJ Telephone 0952 605451 - Fax: 0952 677978

Towers and Masts Quality at a Good Price

- ★ Telescopic, tiltover
- ★ Fixed
- Static, mobile
- 4.5m and 3m section modules for low retracted height
- ★ Fully galvanised to BS729

Over 50 models available from 3m -30m telescopic and 60m fixed including the popular and proven SM30 and CM35 masts. Design windloads based on CP3 CHAP V pt 11 1972 (38 m/s minimum 85 mph) and BS8100 1986.

Used by such professional bodies as: BT; Home Office; DTI; British Aerospace; British Gas; the Police; Hutchinson Telecommunication; Motorolla and Marconi

> Also available are the highly anticorrosive, precision manufactured strong, portable ALI masts and towers.

AQ6-20 'SPACE SAVER'

compact 4 bander with 2, 3 or 4 elements. 6, 10, 15 & 20m. Unique fully sealed coils ● Hi 'Q' close coupled capacity hat loaded yagi with optimised performance

- Ideal for small spaces
 Full specification sheet available. • 3 Ele £236
- 2 Ele £161 • 4 Ele £310

ALTRON COMMUNICATIONS EQUIPMENT LTD

Send large SAE for full details or phone for quote.

UNIT 1, PLOT 20, CROSS HANDS **BUSINESS PARK, CROSS HANDS** DYFED, S. WALES, SA14 6RE Tel. 0269 831431 Fax 0269 845348

that brings the 1993-94

140 pages, A4, copiously illustrated, bang up to date and with bonus vouchers. Send cheque/PO for £1.50

that brings the



with choice of very wide ranges of famous-name quality electronic components and associated gear sent promptly on receipt of your order. A service

that

have been providing constructors with continuously since 1965. With this Catalogue, you will find our service the best ever. Send for your copy NOW!

ELECTROVALUE LTD., 3 CENTRAL TRAD Telephone 0784 442253	ING ESTATE, STAINES TW18 4UX Fax 0784 460320
I enclose Cheque/PO/Credit Card Novalue £1.50 for your 1993-94 Catalogue	
Name	
Address	

This month David Butler G4ASR has news on propagation, moonbounce techniques and what's been happening on the microwave bands.



Fig. 1: The e.m.e. antennas at the QTH of SM2CEW in Sweden (see text).

October was an amazing month. Everything was there. Tropo, aurora and the Orionids meteor shower. For the specialist there was the ARRL moonbounce contest.

On the 50MHz band multi-hop Sp-E and t.e.p. openings to Africa and South America. What more could you ask for!

Tropospheric Conditions

It's always expected that the autumn season brings with it enhanced tropospheric conditions and again we weren't let down.

The period from October 19 through to the beginning of November was arguably the best for some considerable time. It didn't seem to matter where you were located. Literally the whole of the UK got in the action.

Joe Ludlow GW3ZTH reports that the BBC weather map on October 19 indicated a strong possibility of an opening to Scandinavia. Quickly packing up his eight leadacid accumulators (to power the 400W solid-state p.a.) he headed for his portable QTH.

Between 1630-2130UTC GW3ZTH/P made 77 QSOs on the 144MHz band with stations in 22 locator squares. Many SM, OZ and OL operators were worked. Joe reckons that the opening was caused by a cold front passing NE/SW through the centre of the high pressure system.

On October 29, inter-UK conditions on the 144MHz band were excellent. As a result G00FE (1090) on the south coast reported hearing the GB3LER beacon and GM0ILB (1P90) on the Shetland Islands.

A number of stations in central England also heard the OY6VHF beacon in locator IP62. Now that is unusual!

Heading for November, the conditions got even better. Some operators, including GW4VEQ (1073) and G4RGK (1091) heard 12FAK and I2FHW on October 30-31.

At my OTH (1081) on October 31, the 144MHz band was open from HB9 and OE through OL to OZ and SM. The 430MHz band was also in tremendous shape.

The stations of HB9SNR and HB9MIN/P were in much demand, the latter being worked by **GM4JJ**J. Further to the east OE3XUA (JN77) and OE5XBL (JN68) were being contacted by stations situated in southern and central England.

The club station G6RAF (1092) were heard having a marvellous time! They were working DX from southern France through Czechoslavakia and into Scandinavia.

The microwave bands also experienced tropo ducting. Following a contact with HB9MIN/P on the 430MHz band Neil Underwood G4LDR (1090) tried for a QSO on the 10GHz band.

The Swiss station HB9MIN/P, running 15W to a 1m dish, was heard straight away at S9+. Although Neil was only running 100mW to a 500mm dish he received a 53 report in a two-way 10GHz contact lasting 20 minutes. Signals over the 775km path were strong enough to be relayed back on the 430MHz band.

Auroral Events

During October a total of four auroral events were recorded in central England. These occurred on October 11, 25, 26 and 27, slightly less than that recorded in the previous month.

You must bear in mind that the report on auroral events relates to what was heard in the middle of the UK. Stations in Scotland and northern England will detect more activity and will have openings to different locations.

Not very much appears to have been worked on the 50MHz band. Perhaps operators don't like working stations less than 1000km away!

On the 144MHz band there was some DX to be found particularly in the openings on October 25 and 27. But not all was plain sailing, as both openings coincided with other propagation modes.

On the 50MHz band it was possible to make auroral contacts when beaming north. By turning the beam to the south it was also possible to work stations around the Mediterranean area via Sp-E.

On the 144MHz band it was a similar situation, with the exception that Sp-E was replaced by enhanced tropo. If you beamed north you could work DL, OZ and SM via auroral reflection.

If both stations beamed at each other then contact could be made on tropo! Now try sending on the key "CQ OX but only via aurora please". Yes I know that CQA is supposed to signify that, but it didn't stop the tropo DX from calling!

The 50MHz Band

Now it's time to look at the

50MHz band in depth. Ouring October this part of the v.h.f. spectrum certainly lived up to its reputation for being the 'magic' band. (Although I cannot understand what is particularly 'magic' about listening to white noise for hours at a time!).

Just when you thought that E-layer propagation had died away up it popped again. In addition to that there was also some t.e.p. into Africa and South America, a few auroras, the Orionids meteor shower and even some tropo. Enough to keep everyone happy!

The Sp-E propagation was quite remarkable and was noted nearly every day between October 9-30. At times it was knocked out by auroral activity. At other times it co-existed with it.

According to the DX Cluster, the 50MHz band was open to over 20 European countries via Sp-E during October. On some days double-hop Sp-E was observed extending propagation down into northern Africa.

Eric F5JKK (previously F1JKK, TA5ZA, TL8MB, XU0UN) has recently become active from Mauritania. He first came on signing 5T5/F5JKK but now has the call sign 5T5JC.

Eric will be QRV from Atar (IL30AM) for two years. On October 8 between 1638-1728UTC he had his first opening on the 50MHz band to EH, F, I and 9H.

At 1650UTC Eric heard the beacons GB3NHQ and GB3RMK, but nobody answered his CQ calls. Where were you?

Two days later, on the 10th, 5T5/F5JKK had another opening to the UK. He then contacted a number of stations including GJ4ICO, GJ8ORH, G3WOS, G3ZYY, G4CCZ and G4IGO.

There were also a number of other openings into Africa. On October 5 around 1730UTC the V51VHF beacon was heard in the south of England but no other Namibian stations were active.

A good opening occurred on October 14 between 1800-1900UTC. Many operators in central England reported working A22BW, ZS6WB, Z23JO and 7078M.

A similar event took place around the same time on October 24. Stations in northern England were heard working 7Q7JL and 7Q7RM.

An opening to South America occurred around 2100UTC on October 11. The band had been open to CT via Sp-E and a little later to EH8ACW in the Canary Islands. This extended to Brazil and the station of PY5CC made a number of contacts with stations in F and ON before contacting a few G stations.

Moonbounce Scene

Let's now take a look at what's been happening on the moonbounce scene. The first leg of the ARRL e.m.e. contest on October 9-10 created much interest on the v.h.f. and u.h.f. bands.

One of the more unusual stations active was that of the Toronto VHF Society VE3ONT in Ottawa. They were using a 46m diameter radio telescope on the 144 and 430MHz bands.

Of course with an antenna of that size signals were going to be enormous. However, although they were loud it seemed they were not as strong as expected.

Nevertheless on the 144MHz band they appeared to be about 3dB stronger than the old W5UN array. And that's quite strong!

A total of 236 world-wide QSOs were made with 43 multipliers. In this contest a multiplier is W & VE call areas plus DXCC countries.

On the 430MHz band the group were plagued with a 120Hz buzz on all received signals. The antenna feed consisting of a multi-turn helix didn't perform as expected with a consequent loss of antenna gain.

It was calculated that single-Yagi stations with 100W would be able to contact the station, but the results didn't show this to be the case. Even so a total of 166 QSOs and 37 multipliers were made on this band.

Nick Gregory GOHIK tried listening for VE30NT on the 430MHz band. He was using an Yaesu FT-780 transceiver and a 48element Multibeam fed with Andrews LDF4-50 Heliax. However, he didn't hear anything on October 9 from the Canadian station.

Peter Sargent GOBJJ also attempted to hear 430MHz signals from VE30NT. Peter was using an Yaesu FT736R transceiver, a Landwehr pre-amplifier and 12-element crossed Yaqi.

The antenna was configured for r.h.c.p. and was also steerable in azimuth and elevation. However, he also heard nothing identifiable despite intensive listening between 0500-0930UTC.

On October 10 VE3ONT was scheduled to operate on the 144MHz band. At the station of G0BJJ e.m.e. signals from VE3ONT were first heard at 0609UTC.

On the 144MHz band Peter was using the FT-736R, Landwehr pre-amplifier and a 9-element crossed Yagi with elevation. He reports it was brilliant and well worth the effort!

I had a brief listen during moonset on both October 9 and 10. Using a single 18-element Yagi and an FT-221GTi a number of e.m.e. stations on the 144MHz band were heard.

The stations I heard included OL8DAT, HB9CRQ, K2GAL, SM2CEW, SM5FRH, UZ2FWA and VE3ONT. Contacts were made with K5GW and W5UN. The photograph, Fig. 1, shows the e.m.e. arrays at the QTH of SM2CEW.

John Regnault G4SWX (J002) was active on the 144MHz band during the contest. He runs 4 x 16-element Yagis each 8m long and an 8877 power amplifier.

A total of 41 QSOs and 28 multipliers were made. These included contacts with 17 x W and 3 x VE. A station in Alaska, KL7X, was called for 40 minutes but the pile up was huge, and regrettably he was not worked

Microwave Bands

Up in frequency now, to the microwave bands. There's been some tremendous work recently on the 10GHz band by the G3WDG/G4KGC duo.

More e.m.e. contacts have been made with the 3m dish (shown in the May issue) since working SM4DHN and WA7CJO earlier in the year. During May QSOs were completed with DJ7FJ and I4CHY.

The station of OJ7FJ runs 15W into a 3m dish with linear polarity. That of I4CHY runs 20W into a 4m dish with circular polarity.

On September 12 the station of WA5VJB was contacted in a QSO taking 20

minutes to complete. The American station was running 58W into a 3m dish.

Further improvements have been made to the system at the G3WDG/G4KGC QTH. A new waveguide input h.e.m.t. low-noise amplifier with an FHX16 device is being used.

This gives a front-end noise figure of 0.65dB and produces an overall system noise figure of about 0.8dB at 10.368GHz. A new p.a. consisting of two 20W t.w.t. (travelling wave tube) amplifiers combined in a magic Tee gives nearly 40W output. Incidentally a 'magic Tee' is a waveguide combiner (or splitter) device with mystical qualities!

Remote control and monitoring (RC&M in professional circles) of both the antenna steering and transmit systems is now possible from the warmth of the shack at G3WDG/G4KGC. The dish position is indicated by the use of 10-turn potentiometers.

The 10-turn potentiometers are chain driven from the dish mount. This system allows the dish to be pointed fairly accurately at the moon.

With the G3WDG/G4KGC system, the readout accuracy is not so important as tracking is accomplished by listening to moon noise. With the new l.n.a. in place about 2dB of lunar noise is detectable.

A p.i.n. diode attenuator has now been included in the drive to the t.w.t. amplifier. Remote power monitoring at the dish feed is fed back to the shack.

The technique adopted by Charles and Petra enables them to carry out echo testing at reduced powers. When conditions are favourable it is possible to hear echoes from the moon with as little as 4W output!

Earlier in the year G3WDG/G4KGC carried out e.m.e. tests with WA7CJO. That station runs 350W output on the 10GHz band and calculations showed that it would be possible to hear him with a 1.2m dish.

This prompted John Fell GOAPI and Andy Talbot G4JNT to combine their talents and attempt some small-dish e.m.e. tests. Along with G7DKS and 2E1AES a series of listening series of listening series of listening Ctober 9-10 at the Flight Refuelling Club (G4RFR) in Dorset.

The G4RFRF receiving system consisted of a 1.6m off-set fed dish, a h.e.m.t. pre-amplifier and G3WDG



Fig. 2: A 10GHz

transverter using

kits designed by

Suckling G3WDG

Dr. Charles

(see text).

down-converter. (The photograph, Fig. 2, shows a typical G3WDG 10GHz transverter).

With this system the operators at G4RFR found it was possible to hear 0.3dB of moon noise and signals from WA7CJO on 10.3681GHz. Although weak, they were peaking \$1.

The G4RFR set-up is probably the smallest dish system to hear 10GHz e.m.e. signals so far. John Fell G0API has now started work on using a 3m dish from the Flight Refuelling Radio Club

Activity via this mode is certainly capturing the interests of a number of operators. The station of **ON6JZ** running 20W into a 1.8m dish recently made contacts with SM4DHN and WA7CJO. The gear was then transported to the QTH of PA3CSG who also worked the same two stations.

The performance from these small-dish systems is very impressive. A few tens of watts and a 2-3m dish and you have the capability of working a number of countries around the world. This brings 10GHz e.m.e. within reach of many UK operators running conventional narrow-band systems and a small t.w.t. amplifier.

Deadlines

It's that dreaded deadline time again! Please send your letters to reach me by the end of the month at the very latest. Don't forget that I can also receive messages via packet radio @ GB7MAD or at my DX cluster GB7DXC.

Photographs of your shack, antennas or any v.h.f. activity are especially welcome. Other pictorial items such as QSL cards, awards, certificates etc, are also useful.

E N D

ARCADE

The PW Shopping Arcade

Welcome to the *Practical Wireless* 'Arcade'. In this section of the magazine, you'll be able to find all those important services 'under one roof' - just like the shopping arcades you see in the High Street.

Let you eyes 'stroll through' the Arcade every month and you'll find all departments open for business including: The Book Service, PCB Service, Binders and details of other *PW* Services. Make a regular habit of 'visiting' the Arcade, because in future, you'll have the chance of seeing special book offers and other bargains. And don't forget, this Arcade is open wherever you're reading *PW*!

Services

Queries:

Practical Wireless, PW Publishing Ltd., Arrowsmith Court, Station Approach, Broadstone, Dorset BH18 8PW.

We will always try to help readers having difficulties with *Practical Wireless* projects, but please note the following simple rules:

- 1: We cannot deal with technical queries over the telephone.
- 2: We cannot give advice on modifications either to our designs, to commercial radio , TV or electronic equipment.
- 3: All letters asking for advice **must** be accompanied by a stamped self-addressed envelope (or envelope plus IRCs for overseas readers).
- 4: Make sure you describe the problem adequately, with as much detail as you can possibly supply.
- 5: Only one problem per letter please.

Back Numbers

Limited stocks of many issues of *PW* for past years are available at £2.00 each including post and packing. If the issue you want is not available, we can photocopy a specific article at a cost of 85p per article or part of article. Over the years, *PW* has reviewed many items of radio related equipment. A list of all the available reviews and their cost can be obtained from the Editorial Offices at Arrowsmith Court, Station Approach, Broadstone, Dorset BH18 8PW for a stamped self-addressed envelope.

Binders

PW can provide a choice of binders for readers' use. Plain blue binders are available, each holding 12 Issues of any A4 format magazine. Alternatively, blue binders embossed with the PW logo in silver can be supplied. The price for either type of binder is £5.50 each (£1 P&P for one, £2 for two or more).

Send all orders to PW Publishing Ltd., FREEPOST, Arrowsmith Court, Station Approach, Broadstone, Dorset BH18 8PW.

Constructional Projects

Components for *PW* projects are usually readily available from component suppliers. For unusual or specialised components, a source or sources will be quoted.

Each constructional project is given a rating to guide readers as to the complexity.

Beginner: A project that can be tackled by a beginner who is able to identify components and handle a soldering iron.

Intermediate: A fair degree of experience of building radio or electronic projects is assumed, but only basic test equipment will be needed to complete any tests and adjustments.

Advanced: A project likely to appeal to the experienced constructor. Access to workshop facilities and test equipment will often be required. Definitely not for the beginner to attempt without assistance.

Mail Order

All items from PW are available Mail Order, either by post or using the 24hr Mail Order Hotline (0202) 659930. Payment should be by cheque, postal order, money order or credit card (Mastercard and Visa only). All payments must be in sterling and overseas orders must be drawn on a London Clearing Bank.


Are You All At Sea Regarding UK Marine Frequencies?

You don't have to be with this month's special offer of the Marine UK Radio Frequency Guide

With your copy of the Marine UK
Radio Frequency Guide you can
find your way around all the
short wave and v.h.f. marine
radio network frequencies in the
UK. The book offers a complete
guide for the discerning listener.

The 62-page guide is packed with information on all aspects of marine communications including frequencies, type of traffic on that frequency, location of stations, calling and traffic frequencies. The book concentrates on and provides comprehensive details on the short wave and v.h.f. channels

around Britain, but also provides



useful information on long distance marine communications from the Portishead transmitter in the County of Avon.

Altogether, it's a fascinating insight to communication at sea,

The Marine UK Radio Frequency Guide is an offer not to be missed by the keen listener. Get your copy for the special offer price of £2 plus £1 P&P, £1.75 P&P

(Normal price £4.95 plus £1 P&P UK, £1.75 P&P overseas).

To order your copy, please complete the form on page 65 of this issue or telephone our Book Service on (0202) 659930 for credit card (Access, Visa & Mastercard) transactions.

BARGAIN BASEMENT

Write your advertisement in BLOCK CAPITALS - up to a maximum of 30 words plus 12 words for your address - and send it together with your payment of £2.35 (cheques payable to PW Publishing Ltd.), or subscriber despatch label and corner flash to: Zoë Shortland, PW Bargaia Basement, Arrowsmith Court, Station Approach, Brosdstone, Dorset BH18 SPW.

Subscribers must include the despatch label bearing their address and subscription number to qualify for their free advert.

Adverts published on a first-come, first-served basis, all queries to Zoë Shortland on (0202) 659910.

Advertisements from traders, or for equipment that is illegal to possess, use or which cannot be licensed in the UK, will not be accepted. No responsibility will be taken for

For Sale

934MHz equipment, the perfect halfway stop between CB and amateur radio. Chat with the other half without the need for RAE. Propagation similar to 430MHz. Ian, Middlesex. Tel: (0992) 718105.

AMT3 new, offers. KW109 metering fault, offers. Aluminium scaffold tubes, 6 metres long, 40mm 4.5mm thick wall, £35 each. Collect. Ten-Tec 20A p.s.u., regulation fault, offers. Admirality hand books, Vols 1 & 2. Harvey Jackson, Cumbria. Tel: (0229) 889635.

AOR-AR2002 scanner, also discone, p.s.u., (5amp) 0-1.R.O., £260. Linear partially converted for 144MHz (should give 80W, with instructions). G16PYP not QTHR.Alan. Tel: (0365) 64605 after 6pm.

Collins KWMZA with p.s.u. 312B5 v.f.o. mic etc., 7553 RX. Dentron 160XV transceiver 1.8MHz from 3.5MHz input, 100W, all in good condition, offers? Tel: Maidstone (0622) 739936 evenings/Sunday or weekdays FAX: (0622) 630383.

Complete h.f. station FT-1012, £400, SEM Tranzmatch 1.8-28MHz a.t.u., £60. Daiwa CN620A 1.8-150MHz IkW power/s.w.r. meter, £50. Sony PRO-80 scanner, £200, all excellent condition, buyer collects. Nic G4WFX, Hemel Hempstead. Tel: 071-431 1907.

Eddystone 770R and 850/4. £80 each. Racal RA317 receiver, £300, R216 receiver, £100. Racal 1SB adapter RA 298D and RA 398C, £60 each. Advance oscilloscope, £20. Tel: Surrey 081-654 8544.

Eddystone 840 communications receiver, good order with spare unused set of valves and circuit diagram, £60. Buyer collects. Tel: Glos (0453) 762504.

Ex RAF R1155 radio with full diagrams and literature, some modification. Osram 912 valve amplifier with literature, best offers. Neame, Salisbury. Tel: (0722) 790484.

G4MH, 14-21-28MHz, mini beam, new, save £50, £110. Rotator, £25. IBM Olivetti PC M24 XT keyboard and mono monitor, £100. Buyer must collect. Tom, Kettering. Tel: (0536) 522007.

Kenwood Trio R1000 receiver, 50kHz-30MHz, manual, boxed, perfect, £195, a.t.u. model SST T1 500W, £20. Tel: Middlesex 081-366 6172.

Kenwood TS-790E 144MHz/430MHz TX/RX with P552 p.s.u., as new, £1390, 1296MHz unit for TS-790E, £270. SP31 ext speaker (new), £55. IF232C interface and PC control software, £100. Paul G4XHF, Sussex. Tel: (0293) 515201 evenings or (0622) 696437 days.

Lattice mest heavy duty telescopic tilt over, overall length 60ft, retracts to 25ft, complete with winches, £325 o.n.o. Elyn, Sheffield. Tel: (0742) 899307.

Linguaphone Courses: Various, including French, Dutch.

Norwegian, Spanish, Italian and Greek, ranging from £12 to £20. Reader's Digest 'At Home With French' record course £12, contact Rob G3XFD at the PW office for further details on these and other language courses.

Portable Computers. Amstrad NC100 easy to use notebook including p.s.u., £100 o.n.o. Also a Sinclair Z88 notebook, £75 o.n.o. Both include word processor, spreadsheet, Comms link and BBC basic, willing to haggle or w.h.y. Tex at the PW editorial offices (0202) 659910.

RCA AR88 receiver, good condition, not working. Transformers and valves perfect, professional crystal oscillator built-in, slight attention needed. Tel: Southend-On-Sea (0702) 351574.

Receivers, valve, Bush DAC10 two band, Murphy 4506 three band. Weimar 4680 four band, all for, £50 or, £20 each. Grundig sat. 1400 with Dryfit rechargeable battery, type 476, £100. G30XV, QTHR. Tel: (0327) 702265.

Sony ICF-20010 short wave receiver, 0.15-30MHz, all-mode plus f.m. broadcast and a.m. airband, boxed, unwanted present, £205. Fairmate HP2000 hand-held scanner 0.1-1300 a.m./f.m./w.f.m., with case, two antennas and charger, excellent condition. Tel: Isle of Man (0624) 822728.

Trio MC-50 cardioid microphone on p.tt. base, £15. Crotech 3030 single trace triggered 15MHz oscilloscope operating manual, £100. Thandar digital multimeter DM235, £30, all in mint condition, postage extra. Tel: Scotland (0387) 811304 anytime.

Trio TS-120S transceiver, digital read-out, s.s.b./c.w., g.w.o., £225 o.n.o. Alinco ALM 203E 144MHz transceiver, hand-held NiCads, charger, d.c./d.c. converter, spkr/mic, mobile stand, case, £75 o.n.o. David GOSKK, Staffs. Tel: (0827) 68754.

Trio TS-700G all-mode 144MHz transceiver, excellent condition, £280 o.n.o. Tel: Essex (0245) 266027.

Wobbulator Taylor in good working order, £15. Audio signal generator, large vintage type, excellent condition, £15. Racal RA17 MkII with product detector, good order, £150, Tel: Barnsley (0226) 288718.

Yaesu FRG-8800

communications receiver, allmode, mint condition, boxed, £375. Tel: Devon (0803) 864033.

Yaesu FT-10120 fitted all WARC bands, c.w., filters, f.m. fan, mic, boxed, traeated with loving care. Also s.w.r. meter, new, unopened rig, £425, meter, £30. Tom GOTCJ, Leics. Tel: (0533) 888403.

Yaesu FT-747 GXII f.m. fitted, excellent condition, boxed, manuals and leads etc., £500. Lemm 351/P 400W h.f. solid state linear amplifier with preamp, £100. Kevin G70KV, Essex. Tel: (0992) 652752 after 6pm.

Yaesu FT-790 430MHz multimode transceiver. Ft/7010 10 watt matching linear, NiCads, charger and case, £300 (inc manuals). Two antennas:-MB48 and Tonna 19-ele: one mobile 3 x 5\lambda , £45. Excellent base or mobile. G4YAZ, QTHR. Tel: (0679) 64393.

Wanted

B48 radio equipment for fitting in Abbot AFV and plugs, harness etc., good price paid and user handbook also required. J. Barnes, 6 Cross-a-Moor, Ulverston, Cumbria LA12 0RT. Tel: (0229) 584466.

Can anyone help me find a heliograph or WWI signalling lamp in wooden box with Morse key on top. Reward offered by G3ELH, Hants. Tel: (0730) 264971.

Orake T-4XB with or without AC-4 p.s.u., also looking for R4B, any condition considered, in fact, interested in anything Drake, w.h.y. Geoff G4DED, QTHR. Tel: (0865) 372215 or FAX: (0865) 842039. Eddystone receivers, 358, EC10, 1000 series, 870A, 960, EB35, EB36, speakers etc. £10. Cash offered for any complete scrap receivers, collection possible. Wanted Eddystone literature, catalogues etc. Peter Lepino, Surrey. Tel: (0374) 128170 or FAX: (0372) 454381 anytime.

Help! can anyone help me find a complete 16pin linking cable for FDK mutti 750E/FDK expander 430, tried trade sources with no success, best price paid. Peter G6MCE, Cheshire. Tel: 061-973 8006.

Restoring military receiver PCR2, 1956, need original power supply and/or information on power supply. David Eady, 113 Sussex Gardens, Hucllecote, Gloucester GL3 3SP. Tel: (0452) 619931 after 6pm.

Sony CRF-220 for spares, condition unimportant, but short wave bands must work. Also, Eddystone general coverage valve receiver in mint condition, also quality valved double beam scope in perfect order. Judith Webber, Devon. Tel: (0392) 215898 after 6pm or at weekends.

TCS-12 TX in reasonable condition and reasonable price. G4(ZM, QTHR. Tel: (0788) 811295.

Exchange

Hitachi full size VHS camcorder, 8 plus zoom with 0.05 -2X-5X tele lenses - image generator, titling kit bait's etc., cost, £1300, swap for good quality receiver/scanner. Tel: East Sussex (0424) 755593.

Realistic PRO-43 switchable a.m.fr.m. hand-held, boxed, as new, still under warranty, cost, £230 new, extras, for 2 metre hand-held, same age and warranty, depending on make and model, consider cash adjustment. Tel: Glos (0684) 295770 anytime.

BARGAIN BASEMENT ORDER FORM PLEASE WARD Please insert this advertisement in the next available issu Practical Wireless. I enclose Cheque/P.O. for £(£2.35) made payable to PW Publishing Ltd. Name Address	FOR SALE/ WANTED/ EXCHANGE		
Access, Visa and Mastercard accepted	CONTACT DETAILS		
Card number	FOR ADVERT	(30)	
Signature			
Subscription Number (free ad for subscribers)			(12) Basem
A photocopy of this form is acceptable, but you must still send in this corner flash as proof of purchase			dain By 19









The books listed have been selected as being of special interest to our readers. They are supplied direct to your door. Some titles are overseas in origin.

HOW TO ORDER. PLEASE USE THE ORDER FORM ON PAGE 65.

POST AND PACKING; add £1.00 for one book, £2.00 for two or more books (overseas readers add £1.75 for one book, £3.50 for two or more for surface mail postage) and send a postal order, cheque or international money with your order to PW Publishing Ltd, FREEPOST, Arrowsmith Court, Broadstone, Dorset BH18 8PW. Please make your cheques payable to PW Publishing Ltd. Payment by Access, Mastercard, Eurocard or Visa also accepted on telephone orders to Poole (0202) 659930. Books are normally despatched by return of post but please allow 28 days for delivery. Prices correct at time of going to press. Please note: all payments must be made in Sterling.

LISTENING GUIDES

AIR BAND RADIO HANDBOOK 4th Edition David J. Smith

David J. Smith
Extensively revised & updated
(October 1992). Air band radio
listening enables you to listen-in on
the conversations between aircraft
and those on the ground who control
them, and is an increasingly popular
and fascinating hobby. A new chapter
on military air band has been added.
The author, an air traffic controller,
explains more about this listening
hobby. 190 pages. £7.99

THE COMPLETE SHORT WAVE LISTENER'S HANDBOOK 3RD EDITION Hank Bensett, Harry Helms & David

This book is a comprehensive guide to Inis book is a comprehensive guide to the basics of short wave listening. Everything you need to get started as an s.w.l. is explained in a clear and easily understood manner. Receivers, antennas, frequencies, propagation, Q-codes, etc. are all covered 294 pages. £13.95

DIAL SEARCH 1992/94

George Wilcox The listener's check list and guide to The listener's check list and guide to European radio broadcasting, Covers m.w., l.w., v.h.f. & s.w., including two special fold-out maps. Also includes a full list of British stations, a select list of European stations, broadcasts in English and 'Making the Most of Your Portable'. 46 pages. £4.25

FLIGHT ROUTINGS 1993

Compiled by T.T. & S.J. Williams
This guide was produced with the sole aim of assisting airband listeners to quickly find details of a flight, once they have identified an aircraft's callsign. Identifies the flights of airlines, schedule, charter, cargo and mail, to and from the UK and Eire and overflights between Europe and America. 122 pages. £5.95

FERRELL'S CONFIDENTIAL

FERRELL'S CONFIDENTIAL FREQUENCY LIST she Edition Compiled by Geoff Halligey Spirally bound, this easy-to-use reference book covers 1.6 - 28MHz in great depth, all modes and utility services, with new reverse frequency listing showing every known frequency against each callsign, who's using what frequency and mode, what's that callsign? These are some of the answers this book will help you find. 544 pages. £17.95

GUIDE TO FACSIMILE STATIONS

Joerg Klingentuss
The new edition of this super reference book covers the world's facsimile stations, their frequencies and methods of working. There is a rection covering the apulgment section covering the equipment needed to receive FAXes over the radio. To give you an idea of what is available there are many pages of off-air received FAX pictures.
392 pages. £18.00

GUIDE TO UTILITY STATIONS

11th Edition
Joerg Klingenhuss
This book covers the complete short
wave range from 3 to 30MHz together
with the adjacent frequency bands
from 0 to 150kHz and from 1.6 to 3MHz. It includes details on all types of utility stations including FAX and RTTY. There are 19549 entries in the frequency list and 3590 in the alphabetical callsign list plus press

services and meteorological stations. Included are RTTY & FAX press and meteor schedules. There are 11800 changes since the 10th edition. 534 pages. £24.00

HF DCEANIC AIRBAND **COMMUNICATIONS** 4th Edition

Bill Laver
HF aircraft channels by frequency and band, main ground radio stations, European R/T networks and North Atlantic control frequencies. 31 pages. £3.95

INTERNATIONAL RADIO STATIONS GUIDE BP255 Peter Shore

Peter Shore
As in Broadcast Roundup', his column in PW, Peter Shore has laid this book out in world areas, providithe listener with a reference work designed to guide around the evermore complex radio bands. There are more complex radio bands. Inere are sections covering English language transmissions, programmes for DXers and s.w.l.s. Along with sections on European medium wave and UK f.m. stations. 266 pages. £5.95

INTERNATIONAL VHE EM GUIDE

7th Edition. Julian Baldwin G3UHK & Kris Partridge G8AUU This book gives concise details of repeaters & beacons world-wide plus coverage maps & further information on UK repeaters. 70 pages. £2.65

MONITORING THE YUGOSLAV

Langley Pierce
A guide to movitoring the Yugoslav
radio transmissions of the UN, aircraft
and shipping engaged in the civil war
in the former Yugoslavia. 28 pages. £4.85

NEWNES SHORT WAVE LISTENING

HAND BOOK Joe Pritchard G1UQW

Joe Princhard Diowall short wave listeners. Covers construction and use of sets for the s.w.l. who wents to explore the bands up to 30MHz. Also covers the technical side of the hobby from simple electrical principles all the way to simple receivers. 276 pages. £15.95

POCKET GUIDE TO RTTY AND FAX

A handy reference book listing RTTY A handy reference book listing RTTY and FAX stations, together with modes and other essential information. The listing is in ascending frequency order, from 1.6 to 26.8MHz. 57 pages. £3.95

RADIO LISTENERS GUIDE 1993

Clive Woodyear
This is the third edition of this radio listener's guide. Simple-to-use maps and charts show the frequencies for radio stations in the UK. Organised so that the various station types are listed separately, the maps are useful for the travelling listener. Articlas included in the guide discuss v.h.f aerials, RDS, the Radio Authority and developments from Blaupunkt 56 pages. £2.95

SHORT WAVE INTERNATIONAL FREQUENCY HANDBOOK Formerly the Confidential Frequency List and re-published in April 93, this book covers 500kHz-30MHz. It contains duplex and channel lists, callsigns, times and modes, broadca. callsigns, times and modes, broadcast fisting and times. 192 pages. £9.95

UK SCANNING DIRECTORY

This spiral bound book lists over 12000 UK spot frequencies from 25MHz to 1.213GHz. Articles on scanning in the UK. 250 pages. £16.95

VHE/UHE AIRBAND FREQUENCY

VHF-UHF AIRBAND FREQUENCY
GUIDE 4th Edition
A complete guide to civil & military
airband frequencies including how to
receive the signals, the frequencles
and services. VOLMET, receiver
requirements, aerials and much more
about the interesting subject of
airband radio are included.
123 pages. £6.95

VHF/UHF SCANNING FREQUENCY

This book gives details of frequencies from 26MHz to 12GHz with no gaps and who uses what. Completely revised and enlarged (February 1993), there are chapters on equipmen requirements as well as antennas, the aeronautical bands, as well as the legal aspect of listening using a scanner. 156 pages. £3.95

WORLD RADID TV HANDBOOK 1993

Country-by-country listing of I.w., n & s.w. broadcast and TV stations. Receiver test reports, English language broadcasts. The s.w.l.'s 'bible', £15,95.

ANTENNAS (AERIALS)

AERIAL PROJECTS BP105 Practical designs including active, loop and ferrite antennas plus accessory units. 96 pages. £2.50

ALL ABOUT VERTCAL ANTENNAS W. J. Drr W6SAI & S. D. Cowan W2LX Covers the theory, design and construction operation of vertical antennas. How to use your tower as a vertical antenna and compact vertical designs for restricted locations. All about loading coils and a.t.u.s. 192 pages. £7.50

ANTENNA EXPERIMENTER'S GUIDE Peter Dodd G3LDO Although written for radio amateurs, this book will be of interest to anyone this book will be of interest to anyone who enjoys experimenting with antennas. You only need a very basic knowledge of radio & electronics to get the most from this book. Chapters include details on measuring resonance, impedance, field strength and performance, mast and materials and experimental antennas. 200 pages. £8.90

ANTENNA IMPEDANCE MATCHING

Wilfred N. Caron
Proper impedance matching of an antenna to a transmission line is o concern to antenna engineers and to every radio amateur. A properly matched antenna as the termination for a line minimises feed-line losses. Power can be led to such a line without the need for a matching network at the line input. There is no mystique involved in designing even mystique involved in designing even the most complex multi-element

ARRL ANTENNA BOOK 16th Edition

A station is only as effective as its antenna system. This book covers propagation, practical constructional details of almost every type of antenna, test equipment and formulas and programs for beam heading calculations. 789 pages. £14.50

ARRI ANTENNA COMPENDIUM

ARKI. AN LEGITAL COMP. LITERIAM
Volume One
Fascinating and hitherto unpublished
material. Among the topics discussed
are quads and loops, log periodic
arrays, beam and multi-band
antennas, verticals and reduced size
antennas. 175 pages. £3.50

ARRE ANTENNA COMPENDIUM

Volume Two
Because antennas are a topic of
great interest among radio amateurs,
ARRL HQ continues to receive many more papers on the subject than can possibly be published in *QST*. Those papers are collected in this volume. 208 pages. £9.50

ARRL ANTENNA COMPENDIUM

Volume Three
Edited by Jerry Hall K1TD
As the title suggests, this book is the
third in the continuing series on
practical antennas, theory and
accessories produced by the ARRL.
The book reflects the tremendous interest and activity in antenna work, and provides a further selection of antennas and related projects you can build. 236 pages. £3.50

BEAM ANTENNA HANDBOOK
W. I. Drr W6SAI & S. D. Cowan WZLX
Design, construction, adjustment and
installation of h.f. beam antennas. The
information this book contains has
been complied from the data obtained in experiments conducted by the authors, and from information provided by scientists and engineers working on commercial and military antenna ranges. 268 pages. £7.50

G-QRP CLUB ANTENNA HANDBOOK Compiled and edited by P. Linsley G3PDL & T. Nicholson KA9WRI/GWOLNQ. This book is a collection of antenna

Inis book is a collection of antenna and related circuits taken from Sprat, the G-QRP Club's journal. Atthough most of the circuits are aimed at the low-power fraternity, many of the interesting projects are also useful for general use. Not intended as a text book, but offers practical and proven circuits. 155 pages 6500 circuits. 155 pages. £5.00

HF ANTENNA COLLECTION

(RSGB) Edited by Erwin David G4LQJ This book contains a collection of useful, and interesting h.f. antenna articles, first published in the RSGB's Radio Communication magazine, between 1968 and 1989, along with other useful information on ancillary topics such as feeders, tuners baluns, testing and mechanics for the antenna builder. 233 pages. £9.50.

INTRODUCTION TO ANTENNA THEORY BP190

H. C. Wright M. C. Wright
This book deals with the basic
concepts relevant to receiving and
transmitting antennas, with emphasis
on the mechanics and minimal use of
mathematics. Lots of diagrams help with the understanding of the subjects dealt with. Chapters include Information on efficiency, impedance, parasitle elements and a variety of different antennas. 86 pages. E2.95

NDVICE ANTENNA NOTEBOOK

Doug DeMaw W1FB
Another book from the pen of W1FB,
this time offering 'new ideas for
beginning hams'. All the drawings are
large and clear and each chapter ends with a glossary of terms. It is

written in plain language and you don't need to be a mathematician to build and erect the support structures that are presented in this book.

124 pages. £6.95

PRACTICAL ANTENNA HANDBOOK

Joseph J. Carr
As the name suggests, this book offers a practical guide at everything to do with antennas, from h.f. to microwaves. It also has sections on propagation, transmission lines antenna fundamentals and a helpful introduction to radio broadcasting and communication. The book neatly balances a practical approach with the minimum of mathematics, good diagrams and a lively text. 437 pages. £20.95

RADID AMATEUR ANTENNA HANDBOOK W. I. Orr W6SAI & S. D. Cowan W2LX Yagi, Quad, Quagl and LPY beam antennas as well as vertical, horizontal and sloper antennas are covered in this useful book. How to judge the bast location. DX antenna judge the best location, DX ante ight, ground loss and radials. 188 pages. £7.50

SIMPLE, LOW-COST WIRE
ANTENNAS FOR RADIO AMATEURS
W. I. Orr W6SAI & S. D. Cowan WZLX
Efficient antennas for Top Band to 2m,
including 'invisible' antennas for
difficult station locations. Clear
explanations of resonance, radiation
resistance, impedance, s.w.r.,
balanced and unbalanced antennas
are also included. are also included. 188 pages. £7.50

W1FB'S ANTENNA NOTEBOOK Doug DeMaw W1FB This book provides lots of designs, in ints book provides lots or designs, in simple and easy to read terms, for simple wire and tubing antennas. All drawings are large and clear making construction much easier. There is no high-level mathematics in this book, just simple equations only when necessary to calculate the length of an antenna element or its matching 123 pages. £6.95

WIRES & WAVES Collected Antenna Articles from PW

Antenna and propagation theory, including NBS Yagi design data. Practical designs for antennas from medium waves to microwaves, plus accessories such as a.tu.s, s.w.r. and power meters and a noise bridge. Dealing with TVI is also covered. 160 pages. £3.00

YAGI ANTENNA DESIGN

Or James. L. Lawson W2PV
This book is a polished and expanded version of a series of articles first published in *Ham Radio* following on from a series of lectures by the author, who was well-known as the expert on Yagi design. Chapters include simple Yagi antennas, loop antennas, effect of ground, stacking and practical antenna design. 210 pages. £10.95

25 SIMPLE AMATEUR BAND

AERIALS BP125
E. M. Noll
How to build 25 simple and now to boild 25 simple and inexpensive amateur band aerials, from a simple dipole through beam and triangle designs to a mini-rhombic. Dimensions for specific spot frequencies including the WARC bands are also given. 63 pages. £1.95











25 SIMPLE INDOOR AND WINDOW AERIALS BP136 E. M. Noll

Designs for people who live in flats or Designs for people who live in hets of have no gardens, etc., giving aurprisingly good results considering their imited dimensions. Information is also given on short wave bands, aerial directivity, time zones and dimensions. 50 pages. £1.75

25 SIMPLE SHORT WAVE BROADCAST BAND AERIALS BP132

BROADCAST BAND ARRIALS DETAIL
E. M. Noil
Designs for 25 different short wave
broadcast band aerials, from a simple
dipole through helical designs to a
multi-band umbrella. Information is muth-band umbrells. Information is also given on short wave bands, aerial directivity, time zones and dimension tables that will help spot an aerial on a particular frequency. 63 pages. £1.95

25 SIMPLE TROPICAL AND MW BAND AERIALS BP145

E. M. Noll
Simple and inexpensive aerials for the broadcast bands from medium way to 49m. Information is also given on band details, directivity, time zones and dimensions. 54 pages. £1.75

MORSE

INTRODUCING MORSE
Collected Articles from PW 1982-1965
Ways of learning the Morse Code,
followed by constructional details of a
variety of keys including lambic,
Triambic and an Electronic Bug with a
528-bit memory as well as a practice
oscillator and Morse tutor.
48 pages. £1.25

SECRET OF LEARNING MORSE CODE

Mark Francis
Updates for the Novice Licence.
Designed to make you proficient in
Morse code in the shortest possible time, this book points out many of the pitfalls that beset the student. 84 pages. £4.95

SATELLITES

NEWNES GUIDE TO SATELLITE TV

Derek Stephenson
This book, the 2nd edition, is a hard bound volume, printed on high quality paper. The author is a satellite repair paper. The author's a satelline repair and the book covers all information needed by the installation engineer, the hobbyist and the service engineer to understand the theoretical and practical aspects of satellite reception with dish installation and how to trouble shoot when picture quality is not up to anticipated reception. Mathematics has been kept to a minimum. 284 pages. £17.95

SATELLITE BDDK - A Complete Guide

SATELLITE BDDK - A Complete Guide to Satellite TV Theory and Practice John Breeds
This book deals almost exclusively with television broadcast satellites and Is a comprehensive collection of chapters on topics, each written by a expert in that field. It appears to be aimed at the professional satellite system installer, for whom it is invaluable, but it will be appreciated by a much wider audience - anyone interested in satellite technology.
280 pages. 530.00 280 pages. £30.00

SATELLITE EXPERIMENTER'S

SATELITE EXPERIMENTER'S HANDBOOK 2nd Edition Martin Davidoft KZUBC
The book is divided into four main sections - History, Getting Started, Technical Topics and Appendices, it provides information on spacecraft built by, and for, radio amateurs. In addition, it discusses weather, TV-broadcast and other satellites of interest to amateurs. interest to amateurs. 313 pages. £14.50

SATELLITE TELEVISION

All Little Tellevision
A layman's guide
Peter Pearson
Pictures from space, that's what
satellite television is all about
Orbiting satellites, 35000km high,
receive TV signals from stations on
the earth and re-transmit them back
again. This book explains all you need

to know to set up your own satellite. TV terminal at home, dish and accessories, cable and tuner. 73 pages. £1.00

SATELLITE TELEVISION INSTALLATION GUIDE

A practical guide to satellite television. Detailed guide-lines on installing and aligning dishes based on practical experience. 56 pages. £13.00

WEATHER SATELLITE HANDBOOK

4th edition Or Raigh E. Taggart WB8DQT This book explains all about weather Inis book explains all about weather satellites, how they work and how you can receive and decode their signals to provide the fascinating pictures of the world's weather. Planty of circuit diagrams and satellite predicting programs. 192 pages: £14.50

AMATEUR RADIO

ALL ABOUT VHF AMATEUR RADIO W. I. Orr W6SAI Written in non-technical language, this book provides information covering important aspects of v.h.f. radio and tells you where you can find additional data. If you have a scanner, you'll find a lot of interesting signals in the huge span of frequencies covered, 100-300MHz & 50, 420, 902 & 1250MHz bands.

AMATEUR RADID CALL BOOK (RSGB)

AMATEUR RADIO CALL BOOK (RSGB)
Latest Edition
Over 60000 callsigns are listed
including El stations. Now
incorporates a 122-page section of
useful information for amateur radio
enthusiasts and a new novice callsign
section. 444 pages £9.50

ARRL HANDBOOK FOR RADIO AMATEURS 1994 This is the 70th edition of this handbook and contains the best information from previous issues. New for this edition is some information on feedback-loop design for power supplies a per patient. information on reemack-loop design for power supplies, a new gel-cell charger project, updates on antenna systems and new coverage of baluns propagation programs are compared and colour SSTV and telephone FAX machines are also covered. Finally there's a new section on 'for the workbench' with new projects for the reader to build. 1214 pages. £18.95

ARRL OPERATING MANUAL

ARRI OPERATING MANUAL
Another very useful ARRI, book.
Although written for the American
amateur, this book will also be of use
and interest to the UK ameteur. Topics
covered range from short wave
listening through operating awards to
repeaters, operating and satellites.
684 pages. £12.95

ARRL SATELLITE ANTHOLOGY

ARKI. SATELLITE ANTHOLOGY
The best from the Amsteur Satellite
News column and articles out of 31
issues of QST have been gathered
together in this book. The latest
information on OSCARs 9 through 13
as well as the RS satellites is
included. Operation on Phase 3
satellites (OSCAR 10 and 13) is
covered in leftail covered in detail. 97 pages. £5.95

ARRI LIHF/MICROWAVE EXPERIMENTER'S MANUAL

EXPERIMENTER'S MANUAL Various Authors
A truly excellent manual for the keen microwave enthusiast and for the budding microwaver. With contributions from over 20 specialist authors. Chapters covering techniques, theory, projects, methods and mathematics. and mathematics, 446 pages, £14.50

COMPLETE DX'ER

COMPLETE DX'ER
Bob Locher
This book covers equipment and
operating techniques for the DX
chaser, from beginner to advanced.
Every significant aspect of DXing is
covered, from learning how to really
listen, how to snatch the rafe ones
out of the pile-ups and how to secure
that elusive OSL card.
204 pages £7.95

HINTS AND KINKS FOR THE RADID

AMATEUR
Edited by Charles L. Hutchinson and
Oavid Newkirk
A collection of practical ideas
gleaned from the pages of OST
magazine. Plenty of projects to build,
hints and tips on interference, c.w.
and operating and snippets of
information from amateurs who've
tried and tested the idea.
129 pages £4.95

HOW TO PASS THE RADIO AMATEURS' EXAMINATION (RSGB) Clive Smith G4FZH and George Benbow G3HB

Bendow G3HB
The background to multiple choice exams and how to study for them with sample RAE paper for practice plus maths revision and how to study for the exam. The majority of this book is given to sample examination papers so that candidates can familiarise themselves with the examination and assess their ability. 88 pages. £6.70.

INTRODUCTION TO AMATEUR
COMMUNICATIONS SATELLITES
BP230. A. Pickard
This book describes several currently
available systems, their connection to
an appropriate computer and how
they can be operated with suitable
software. The results of decoding
signals containing such information
as telemetry data and weather
pictures are demonstrated.
102 pages. £3.35

INTRODUCTION TO AMATEUR RADIO

I. D. Poole
This book gives the newcomer a comprehensive and easy to understand guide through amateurradio. Topics include operating procedures, jargon, propagation and setting up a station. 150 pages. £3.50

INTRODUCTION TO RADIO WAVE PROPAGATION BP293 J.G. Lee

J.G. Lee
How does the sun and sunspots affect
the propagation of the radio waves
which are the basis of our hobby?
They affect the ionosphere, but inter a recture tonosphere, but differing frequencies are treated differently. Find out how to use charts to predict frequencies that will be the most profitable. What effect will noise have on the signal? Find out with this book. 116 pages. £3.95

INTRODUCTION TO VHF/UHF FOR RADIO AMATEURS 8P281

RADIO AMATEURS BP281
1.D. Poole
An excellent book to go with the new Novice or full callisign. Nine chapters and an appendix deal with all aspects and frequencies from 50 to 1300MHz. Topics include propagation, descriptions of the bands, antennas, receivers, transmitters and a special chapter on scanners.
102pages. £3.50

PASSPORT TO AMATEUR RADIO

PASSPORT IT A MARKET RADIO Reprinted from PW 1981-1982
The famous series by GW3JGA, used by thousands of successful RAE candidates in their studies. Plus other useful articles for RAE students including emission codes, explanations of diodes, s.s.b. and decibels. 87 pages. £1.50

PRACTICAL GUIDE TO PACKET OPERATION IN THE UK Mike Mansfield G6AWD

Mike Manstield G&WU
Introduces the concept of packet
radio to the beginner. Problem areas
are discussed and suggestions made
for solutions to minimise them. Deals
with the technical aspects of packet taking the reader through setting up and provides a comprehensive guide to essential reference material. 220 pages. 23.55

ORP CLASSICS

QRP CLASSICS
Edited by Bob Schetgen
Operating QRP is fun. The equipment
is generally simple and easy to build,
but often performs like more
sophisticated commercial
equipment. Some QRP Field Day
stations operate a full 27 hours on a
car battery- it's the perfect
equipment for emergency
communication when the power fails.
Extracts from QST and the ARRL
Handbook. 274 pages. £9.55

RADIO AMATEUR CALLBOOK INTERNATIONAL LISTINGS 1994 72nd Edition The only publication listing licensed

radio amateurs throughout the world.
Also includes DXCC Countries list,
standard time chart, beacon lists and
much more. Over 1400 pages. £19.50

RADIO AMATEUR CALLBOOK NORTH AMERICAN LISTINGS 1994

American Listings 1994
Table Edition
Listings of US amateurs (including Hawaii). Also contains standard time chart, census of amateur licences of the world, world-wide QSL bureau, etc. Over 1400 pages. £19.50

RADIO AMATEUR'S QUESTIONS & ANSWER REFERENCE MANUAL 4th Edition. R. E. G. Petri GBCCJ

R. E. G. Petri GBCCJ
This book has been compiled especially for students of the City and Guilds of London Institute RAE. It is structured with carefully selected multiple choice questions, to progress with any recognised course of instruction, although is is not intended as a text book. 280 pages. £7.35

RAE MANUAL RSGB

RAE MANUAL RSGB G.L Benbow G3MB The latest edition of the standard aid to studying for the Radio Amateurs' Examination. Updated to cover the latest revisions to the syllabus. Takes the candidate step-by-step through the course. 127 pages. £6.70

RAE REVISION NOTES

George Benbow G3HB
If you're studying for the Radio
Amateur's Examination, this book
could be useful. It's a summary of the
salient points of the Radio Amateurs'
Examination Manual, the standard Extendation Manual, the standard textbook for the exten. It's A5 size and therefore can be carried with you wherever you go. Easy-to-read, it's divided into 13 chapters with topics like receivers, power supplies, measurements, operating procedures, licence conditions and a summary of the formulae all dealt ith. 92 pages. £4.00

VHF/UHF DX BODX
Edited Ian White G3SEK
An all round source of inspiration for the v.h.f.u.h.f. enthusiast. Written by acknowledged experts this book covers just about the technicalities of v.h.f./u.h.f. operating.
270 pages. £18.00

W1FB's DESIGN NOTEBOOK

WTFB's DESIGN NOTEBOOK
Doug DeMAW WTFB
This book is aimed at the nontechnical amateur who wants to build
simple projects and obtain a basic
understanding of amateur electronics.
Your workshop does not need to be
equipped like an engineering lab to be
successful as an experimenter. Don't
let a lack of test equipment keep you
from enjoying the thrills of
experimentation. 195 pages. 28.50

WIFB'S HELP FOR NEW HAMS Doug DeMaw WIFB This book covers everything from getting acquainted with new getting acquainted with new equipment to constructing antennas, station layout, interference and operating problems to on-the-air conduct and procedures. 155 pages. £6.95

WIFB's QRP NOTEBOOK

2nd Edition

Doug 0e Maw WIFB

The new improved and updated 2nd edition of this book, covers the introduction to QRP, construction methods, receivers and transmitters for QRP. This workshop-notebook style publication, which is packed with new designs for the keen QRP operator, also covers techniques, accessories and has a small technic reference section. 175 pages £7.95

YOUR GATEWAY TO PACKET RADIO

YOUR GATEWAY TO PACKET RADID Stan Horzepa WAILOU What is packet radio good for and what uses does it have for the "average" amateur? What are protocols? where, why, when? Lots of the most asked questions are answered in this useful book, it included details of networking and space communications using packet. 278 pages. £8.95

THEORY

ARRL ELECTRONICS DATA BOOK

ARR. ELECTRONICS DATA BOOK
Doug DeMaw WIFB
Back by popular demand, completely
revised and expanded, this is a handy
reference book for the rf. designer,
technician, amateur and
experimenter. Topics include
components and materials, inductors
and transformers, networks & filters,
digital basics and antennas and
transmission lines. 260 pages. £8.95

Elements of Electronics - Book 6 BP111

BP111
F.A. Wilson
This book studies sound and hearing, and examines the operation of microphones, loudspeakers, amplifiers, oscillators, and both disk and magnetic recording. Intended to give the reader a good understanding of the subject without getting involved in the more complicated theory and mathematics. 308 pages. (3.95)

BEGINNERS GUIDE TO MODERN
ELECTRONIC COMPONENTS BP285.
R.A. Penfold
This book covers a wide range of
modern components. The basic
functions of the components are
described, but this is not a book on
electronic theory and does not
assume the reader has an in-depth
knowledge of electronics. It is
concerned with practicalities such as
colour codes, deciphering code colour codes, deciphering code numbers and suitability. 166 pages. £3.95

EVERYDAY ELECTRONICS DATA BOOK Mike Tooley BA

Mike Tooley BA
This book is an invaluable source of
information of everyday relevance in
the world of electronics. It contains
not only sections which deal with the
essential theory of electronic circuits,
but it also deals with a wide range of
practical electronic applications.
250 pages. 18.95

FILTER HANDBODK
A Practical Design Guide
Stefan Niewiadomski
A practical book, describing the
design process as applied to filters
of all types. Includes practical
examples and BASIC programs.
Topics include passive and active
filters, worked examples of filter
design switched canaging and inters, worked examples of inter design, switched capacitor and switched resistor filters and includes a comprehensive catalogue of pre-calculated tables. 195 pages. £30.00

AN INTRODUCTION TO THE ELECTROMAGNETIC WAVE BP315

ELECTROMAGNETIC WAVE BP315
F. A. Wilson
This little book deals effectively with a difficult abstract subject - the invisible electromagnetic wave. Aimad at the beginner, the book with its basic approach to electromagnetics antennas, waves, propagation and constraints is a good starting point, complete very simple but clear diagrams and the minimum of mathematics. 122 pages. £4.95.

FROM ATOMS TO AMPERES BP254

FROM ATOMS TO AMPERES BP254
F.A Wilson
Explains in simple terms the absolute fundamentals behind electricity and electronics. Topics include the use of SI units, gravity, magnetism, light, the electron, conduction in solids and electrical generators.

244 pages. E3.50

NEWNES PRACTICAL RF HANDBOOK

In Hickman
This book provides an easy-to-read introduction to modern r.f. circuit design. It's aimed at those learning to design r.f. circuitry and users of r.f. equipment such as signal generators and sweepers, spectrum and network analysers. 320 pages. £16.95

PRACTICAL ELECTRONICS
CALCULATIONS AND FORMULAE
BPS3. F. A. Wilson
Written as a workshop manual for the
electronics enthusiast, there is a
strong practical bias and higher
mathematics have been avoided
where nossible where possible. 249 pages. £3.95











REFLECTIONS

Transmission Lines & Antennas M. Walter Maxwell W2DU with well will help dispel the half-truths and outright myths that many people believe are true about transmission lines standing ways agreement. lines, standing waves, antenna matching, reflected power and antenna tuners. 323 pages. £14.50

SOLID STATE DESIGN FOR THE RADIO

SOLID STATE DESIGN FOR THE RADIA AMATEUR Les Hayward W7201 & Doug DeMaw W1FB Back in print by popular demand! A revised and corrected edition of this control of the print of the print of the control of con useful reference book covering all espects of solid-state design.
Topics include transmitter design, power amplifiers and matching networks, receiver design, test equipment and portable gear. 256 pages. £10.95

TRANSMISSION LINE TRANSFORMERS Jerry Sevick W2FMI

Jerry Sevice WZPMI
This is the second edition of this
book, which covers a most intriguing
and confusing area of the hobby. It
should enable anyone with a
modicum of skill to make a balun, etc. Topics include analysis, characterisation, transformer parameters, baluns, multimatch transformers and simple test equipment. 270 pages. £13.50

RADIO

AIR & METEO CODE MANUAL

AIR & METEO CODE MANUAL
13th Edition.
13th Edition.
13th Edition.
13th Edition.
14th Edition of the World
Meteorological Organisation Global
Telecommunication System operating
FAX and RTTY meteo staffons, and its
message format with decoding
examples. Also detailed description of
the Aeronautical Fixed
Telecommunication Network amongst others. 358 pages. £18.00

HIGH POWER WIRELESS EQUIPMENT Articles from Practical Electricity 1910-11

Edited by Henry Walter Young A reprint of interesting practical articles from the very early days of radio, when materials and methods described are from another era. Subjects covered ranges from aerials through detectors to things like Tesla and his wireless age. 99 pages. £7.70

MARINE SSB OPERATION

J. Michael Gale
How do you stay in touch when you sail off over the horizon and into the san of over the include and into the blue? What you need is a single sideband radio, a marine s.s.b. This book explains how the system works, how to choose and install your set and how to get the best out of h. There is also a chapter on amateur side with the emphasis on the radio with the emphasis on the increasingly important maritime mobile nets, 96 pages, £9.95

MARINE VHF OPERATION

J. Michael Gale A v.h.f. radiotelephone is essential A v.h.f. radiotelephone is essential equipment for any sea-going boat, but what can you do with it? Who can you call, and how do you make contact? Which channel do you use, and why? What is the procedure for calling another boat, calling the family through the steephone system or through the telephone system, or making a distress call? This book will tell you. 47 pages. £6.95.

PASSPORT TO WORLD BAND RADIO

1994
This book gives you the information to Inis book gives you the information texplore and anjoy the world of broadcast band listening. It includes features on different international radio stations, receiver reviews and advice as well as the hours and language of broadcast stations by frequency. The 'blue pages' provide a channel-to-channel guide to world band schedules. 416 pages. £14.50.

RADIOTELETYPE CODE MANUAL 12th Edition Joerg Klingenfuss

Joerg Klingenfuss
This book gives detailed descriptions
of the characteristics of telegraph
transmission on short waves, with all
commercial modulation types
including voice frequency telegraphy
and comprehensive information on all
RTTY systems and c.w. alphabets.
96 names 1100 96 pages. £11.00

SCANNERS 2
Peter Rouse GU10KD
The companion to Scanners, this provides even more information on the use of the v.h.f. and u.h.f. communications band and gives constructional details for accessories to improve the performance of scanning equipment. 261 pages. £10.95

SHORT WAVE COMMUNICATIONS
Peter Rouse GUIDNO
Covers a very wide area and so
provides an ideal introduction to the
hobby of radio communications.
International frequency listings for
aviation, marine, military, space
launches, search and rescue, etc.
Chanters on basic radio proposation Chapters on basic radio propagation. how to work your radio and what the controls do, antennas and band plans. 187 pages. £8.95

SHORT WAVE RADIO LISTENERS' HANDBOOK . Arthur Miller

In easy-to-read, non-technical language, the author guides the reader through the mysteries of amateur, broadcast and CB transmissions. Topics cover equipment needed, identification of stations heard & the peculiarities of the various bands. 207 pages, £7.99

WORLDWIDE HF RADIO HANDBOOK Martyn R. Cooke
This book lists high frequencies used by aircraft and aeronautical ground stations. Divided into sections, Military, Civil, etc. The book should be easy to use. 124 pages. £6.95

WRTH EQUIPMENT BUYERS GUIDE

1993 Edition Willem Bos & Jonathan Marks A complete and objective buyer's guide to the curent short wave receiver market. For the novice and the experienced listener, this guide explains how to make sense of the specifications and select the right radio for your listening needs. 270 pages. £15.95

1934 OFFICIAL SHORT WAVE RADIO

MANUAL Edited by Hugo Gernsback A fascinating reprint from a bygone age with a directory of all the 1934 s.w. receivers, servicing information, constructional projects, circuits and ideas on building vintage radio sets with modern parts. 260 pages. £11.50

BEGINNERS

ELECTRONICS SIMPLIFIED - CRYSTAL SET CONSTRUCTION BP92

FA Wilson
Especially written for those who wish
to take part in basic radio building. All
the sets in the book are old designs
updated with modern components. It
is designed for all ages upwards from
the day when one can read intelligently and handle simple tools. 72 pages. £1.75

INTERFERENCE

INTERFERENCE HANDBOOK (USA)

William R. Nelson WA6FQG How to locate & cure r.f.i. for radio amateurs, CBers, TV & stereo owners. Types of interference govered are spark discharge. electrostatic, power line many are suggested. 250 pages. £9.50 ny 'cures'

DATA REFERENCE

NEWNES AUDID & HI-FI ENGINEER'S POCKET BOOK Vivian Capel

This is a concise collection of practical and relevant data for anyone working on sound systems. The topics covered include microphones, gramophones, CDs to name a few. 190 pages. Hardback £10.95

NEWNES COMPUTER ENGINEER'S

POCKET BOOK
This is an invaluable compendium of facts, figures, circuits and data and is indispensable to the designer, student, service engineer and all those interested in computer and microprocessor systems. 255 pages. Hardback £12.95

NEWNES ELECTRONICS POCKET

5th Edition

Presenting all aspects of electronics in a readable and largely non-mathematical form for both the enthusiast and the professional engineer. 315 pages. Hardback £12.95

NEWNES RADIO AND ELECTRONICS ENGINEER'S POCKET BOOK 18th Edition Keith Brindley

Useful data covering math, abbreviations, codes, symbols, frequency bands/allocations, UK broadcasting stations, semiconductors, components, e 325 pages Hardback, £10.95

POWER SELECTOR GILIDE AP225

J. C. J. Van de Ven This guide has the information on all kinds of power devices in useful categories (other than the usual alpha numeric sort) such as voltage and power properties making selection of replacements easier, 160 pages. £4.95

FAULT FINDING

GETTING THE MOST FROM YOUR MULTIMETER BP239 R. A. Penfold

This book is primarily aimed at beginners, It covers both analogue and digital multi-meters and their respective limitations. All kinds of testing is explained too. No previous knowledge is required or assumed. 102 pages. £2.95

HOW TO USE OSCILLOSCOPES & OTHER TEST EQUIPMENT BP267

R.A. Penfold
Hints and ideas on how to use the test fault find on electronic circuits. Many diagrams of typical waveforms and circuits, including descriptions of what waveform to expect with particular faults, or distortion in audio amplifiers. 104 pages. £3.50

MORE ADVANCED TEST FOUIPMENT CONSTRUCTION BP249
R.A. Penfold

A follow on from Test Equipment Construction (BP248) this book looks at digital methods of measuring at digital methods of measuring resistance, voltage, current, capacitance and frequency. Also covered is testing semi-conductors, along with test gear for general radio related topics. 102 pages. £3.50

MORE ADVANCED USES OF THE MULTIMETER BP265
R.A. Penfold

R.A. Penfold
This book is primarily intended as a
follow-up to BP239, Getting the most
from your Multi-meter. By using the
techniques described in this book you
can test and analyse the performance
of a range of components with just a
multi-meter (plus a very few
internessive components in some inexpensive components in some cases). The simple add-ons described extend the capabilities of a multi-meter to make it even more useful. 96 pages. £2.95.

OSCILLOSCOPES, HOW TO USE THEM, HOW THEY WORK 3rd Edition lan Hickman

This book describes oscilloscopes ranging from basic to advanced models and the accessories to go with them. Oscilloscopes are essential tools for checking circuit operation and diagnosing faults, and an enormous range of models is available. 248 pages. £15.95

TROUBLESHOOTING WITH YOUR TRIGGERED-SWEEP OSCILLOSCOPE

TRIGGERED-SWEEP OSCILLOSCOPE Robert L Goodman
This book steers you through the various features - old and new - that scope technology provides and is an invaluable guide to getting the best out of your scope. An overview of available scopes will help you choose the one that best suits your needs. Areas covered include spectrum analysis, test applications, multipletrace displays, waveform analysis, trace displays, waveform analysis, triggering, magnified sweep displays, analogue and digital scopes, etc. 309 pages: £17.50.

TELEVISION

ATV COMPENDIUM
Mike Wooding G6IQM
This book is for those interested in amateur television, particularly the home construction aspect. There isn't a 70cm section as the author felt this was covered in other books. Other fields such as 3cm TV, are covered in depth. A must for the practical ATV enthusiast. 104 pages. £3.00

GUIDE TO WORLD-WIDE TELEVISION

TEST CARDS Edition 3
Kaith Hamer & Garry Smith
Completely revised and expanded, this is a very handy and useful reference book for the DXTV enthusiast. Over 200 photographs of Test Cards, logos, etc., world wide. 60 pages. £4.95

CONSTRUCTION

CIRCUIT SOURCE BOOK 2 BP322
R. A. Penfold
This book, as its name implies, is a
source book of circuits. The circuits
provided are mostly of interest to the
electronics enthusias are are almost
all based on integrated circuits.
Topics covered include various
oscillators monostables timers. oscillators, monostables, timers, digital and power supply circuits. 214 pages. £4.95.

COIL DESIGN AND CONTRUCTION MANUAL BP160
B.B. Babani
Covering audio to r.f. frequencies, this book has dasigns for almost everything. Sections cover such topics as mains and audio output transformers, chokes and r.f. coils.
What is the required turns ratio? This book will show you how to find out. book will show you how to find out. Text and tables. 106 pages. £2.50

HOW TO DESIGN AND MAKE YOUR OWN PCBs BP121
R. A. Penlold
The purpose of this book is to familiar/se the reader with both simple and more sophisticated methods of producing p.c.b.s. The emphasis of the book is very much on the practical aspects of n.c.h design the practical aspects of p.c.b. design and construction, 66 pages, £2.50

MORE ADVANCED POWER SUPPLY PROJECTS BP192 R. A. Penloid

R. A. Peniold The practical and theoretical aspects of the circuits are covered in some detail. Topics include switched mode power supplies, precision regulators, dual tracking regulators and computer controlled power supplies, etc. 92 pages. £2.95

PROJECTS FOR RADIO AMATEURS AND SWLS BP304 R A Penfold

R. A. Penfold
This small book covers the construction and use of radio frequency and intermediate frequency projects, and audio trequency projects. And audio frequency projects. Under the first heading ideas include a crystal calibrator, an antenna tuning unit, a wave trap, a b.f.o. and other useful projects. On the audio side projects include a bandpass fitter, a by-pass switch, a c.w/RITY decoder and many other practical lideas and many other practical ideas and suggestions for the home constructor. 92 pages. £3.95.

POWER SUPPLY PROJECTS BP76

R. A Penfold

This book gives a number of power supply designs including simple unstabilised types, fixed voltage regulated types and variable voltage tabilized fixed recommendations. stabilised designs. 89 pages £2.50

SHORT WAVE SUPERHET RECEIVER CONSTRUCTION BP276 R.A. Penfold

A general purpose receiver to build, from antenna to audio, described in understandable English. 80 pages £2.95

TEST EQUIPMENT CONSTRUCTION

P248. R. Penfold
Describes, in detail, how to construct some simple and inexpensive, but extremely useful, pieces of test equipment. Stripboard layouts are

provided for all designs, together with wiring diagrams where appropriate, plus notes on their construction and use. 104 pages. £2.95

50 (FET) FIELD EFFECT TRANSISTOR PROJECTS BP39

FG.Rayer 50 circuits for the s.w.l., radio amateur, experimenter or audio enthusiast using f.e.t.s. Projects include r.f. emplifiers and converters, test equipment and receiver aids, tuners, receivers, mixers and tone controls. 104 pages. £2.95

COMPUTING

BASIC PACKET RADIO

DASIC PACKET NAUTU
JOE Asser W3/G3ZCZ
Joe, who has worked on packet redio
for some time, is the author of the
excellent Lan-Link computer program.
So it comes as no surprise that it
features in this book. Well sulted to beginners and experts alike this bo is a mine of information. 364 pages. £19.95

INTRODUCTION TO COMPUTER **COMMUNICATIONS (AN) BP177** R. A. Penfold

R. A. Penfold
Details of various types of modem and
their applications, plus how to
interconnect computers, modems and
the telephone system. Also networking systems and RTTY, 72 pages. £2.95

NEWNES AMATEUR RADIO COMPUTING HAND BOOK Joe Pritcherd G1UOW

Joe Pritcherd G1UOW
Shows how radio emateurs and
listeners can "listen" to signals by
reading text on a computer screen.
This book also covers the application
of computers to radio 'housekeeping'
such as log-keeping, OSL cards,
satellite predictions and antenna
design as well as showing how to design as well as showing how to control a radio with a computer. 363 pages. £15.95

PCs MADE EASY

Second Edition
James L. Turley
A friendly, comprehensive
introduction to every personal
computer - including Macs! This book
is packed with valuable tips on every aspect of computer technology available today and will help you to get comfortable with your computer - fast. 438 pages. £14.95

UPGRADE YOUR IBM COMPATIBLE AND SAVE A BUNDLE Second Edition

Second Edition
Aubrey Pilgrim
Aimed at the owners of the IBM
compatible computer, this book
provides a very straightforward and
easy to read guide on upgrading. The
author has adopted a friendly and
information strate and the base are informative style and the there are many excellent illustrations. Typically American in approach and style, the book provides much information and an excellent read.

245 pages. £16.95

MAPS

RADID AMATEUR'S MAP OF NORTH AMERICA (USA)

Shows radio amateur prefix boundaries, continental boundaries and zone boundaries. 760 x 636

OTH LOCATOR MAP OF EUROPE

Traxel DKSP2
Radio Map Service
This comprehensive map of the
European callsign area has now been
updated and enhanced. This well
thought out, coloured map covers
from N. Africa to Iceland and from
Portural in the west to Iran In the Portugal in the west to Iran In the east. Folds to fit into the 145 x 240mm clear envelope. 1080 x 680mm. 0/S

RADIO AMATEUR'S PREFIX MAP OF THE WORLD (USA)

Showing prefixes and countries, plus listings by order of country and of prefix, 1014 x 711mm. £3.50

SUBS CLUB

Be sure of your copy of *Practical Wireless* every month and qualify for the Subscribers' Club as well.

Special offers and discounts are normally available to members, including those abroad.

See That Power With This Month's Subscribers' Club Special Offer!



Once again PW has found an interesting item for Subscribers' Club Members and this time it's in the form of a novel plugin power checker. The Revex Power Checker PC 705 is ideal for hand-held transceivers and has a built-in BNC plug so that it can connect straight into the antenna socket of your rig. Capable of indicating power output levels of up to 5W, the Revex Power Checker's

seven red l.e.d. indicators can be clearly seen through the transparent plastics viewing window. The number of l.e.d.s illuminated provide an indication of the power output of the transmitter.

The checker can be used to check power outputs from transmitters in the range of 20 to 1300MHz. It can also be employed to provide comparisons between different transceivers and as an indication of battery status.

As the Revex Power Checker uses the r.f. energy from the transmitter itself, it does not need any batteries. It can also be used as a very short range antenna for indoor communications, etc.

Normal price for the Revex Power Checker PC 705 is £34.95 plus £1 P&P (UK), £2 P&P (overseas) but to Subscribers' Club Members the unit is on offer for £31 plus £1 insured P&P (UK), £2 insured surface P&P (overseas).

Offer open until 13 January 1994 (UK), 10 February 1994 (overseas).

ORDER FORM FOR ALL MAIL ORDER PURCHASES IN PRACTICAL WIRELESS

CREDIT CARD ORDERS TAKEN ON (0202) 659930 FAX ORDERS TAKEN ON (0202) 659950

Or please fill in the details ticking the relevent boxes, a photo copy will be acceptable to save you cutting your beloved copy!

To: PW Publishing Station Approach,		
SUBSCRIPTIONS		
PRACTICAL WIRELESS	1 YEAR	☐ £22.00 (UK)
		□ \$45* (USA)
Please start my subso	ription with	☐ £25.00 (Europe)
the	issue.	☐ £27.00 (Rest of World)
	0 (Europe) 🚨 £45.00 (T WAVE MAGAZINE 1 YEAR Rest of World)
SUBS CLUB OFFE Please send me © £31 plus £1.00 (t	Revex Power C	
DINDEDE		
BINDERS	DIA/Dinderles O	CE ED
Please send me	PVV Binder(s) @	£5.50 each. £
Postal charges	(1442)	
£1 for one, £2 for tv	vo or more (UK).	£
	he following book	
*********************	•••••	,
		£
***************************************	•••••	£
☐ Please send me Frequency Guide fo £1.75 overseas surf	r £2 plus £1 P&P L	
Destal absence		
Postal charges.	1111	
£1 for one, £2 for tv £1.75 for one, £3.50		£ overseas) £
£ 1.75 for one, £3.50	ior two or more (overseas).
	GRAND TOTAL	
	GUAND IOTHE	

Name	•••••					
Address		• • • • • • • • • • • • • • • • • • • •	*********		********	
Telephone No	**********		Post			
I enclose cheque/PO (Paya	able to	PW P	ublish	ing L	td) £	
Charge to my Access/Visa	Card 1	the am	ount	of	£	
Card No.				П		
Valid from	to					
Signature		T	el:			

CREDIT CARD ORDERS TAKEN ON (0202) 659930 FAX ORDERS TAKEN ON (0202) 659950

Classified Ads

To advertise on this page see booking form below.

Educational

COURSE FOR CITY AND GUILDS Radio Amateurs Examination. Pass this important examination and obtain your licence, with an RRC Home Study Course. For details of this and other courses (GCSE, career and professional examinations, etc) write or phone – THE RAPID RESULTS COLLEGE, DEPT JX110, Tuition House, London SW19 4DS. Tel: 081-947 7272 (9am-5pm) or use our 24hr Recordacall service 081-946 1102 quoting JX110.

HEATHKIT EDUCATIONAL PRODUCTS/UK DIS-TRIBUTOR Spares and Service Centre. Cedar Electronics. 12 Isbourne Way, Broadway Road, Winchcombe, Cheltenham. Glos. GL54 5NS. Tel: (0242) 602402.

R.A.E. PAY AS YOU LEARN CORRESPONDANCE. £3 per lesson includes tuition. Ken Green, C. Eng., M.I.E.E. Chylean, Tintagel, Cornwall. (0840) 212262.

Wanted

WANTED FOR CASH Valve communication receivers and domestic valve radios (working or not), Items of Government surplus wireless equipment and obsolete test equipment. Pre-1965 wireless and audio components and accessories. Pre-1975 wireless and TV books and magazines. Also, most valves wanted for cash. Must be unused and boxed. CBS, 157 Dickson Road, Blackpool, FY1 2EU. Tel: (0253) 751858 or (0253) 302979.

For Sale

VALVES GALORE Most valves available from stock. Otherwise obtained quickly. Please send SAE stating requirements or telephone. VALVE & ELECTRONIC SUPPLIES Chevet Books, 157 Dickson Road, Blackpool FY1 2EU. Tel: (0253) 751858 or (0253) 302979.

JAPANESE SEMICONDUCTORS and Transmitting Tubes for broadcasting, communication and industrial use. Quotation sent on request. TSUTOM YOSHIHARA, OSAKA, JAPAN Fax: 81-6-338-3381.

FT-707 HF TRANSCEIVER, 10-80m, power unit + microphone + car power leads. £395. Tel: 0260 276496

SONY CRF320 32 band receiver, Unmarked £375, Craven Arms (0588) 673227, Salop.

Receivers

B.F.O. KITS Resolves single side-band on almost any radio, £16.49. H. CORRIGAN, 7 York Street, Ayr KA8 8AR.

Transceivers

BUDGET 2M FM RIGS WITH CONVERSION DATA:
PYE CAMBRIDGE FM10B boot unit only: £7. PYE
WESTMINSTER LW15FM boot unit only: £15. UK
mainland carriage £8 any quantity. VAT inclusive.
Cellers welcome (phone first). GAREX ELECTRONICS
STATION YARD, SOUTH BRENT TQ10 9AL 0364 72770

Computer Software & Hardware

ULTIMATE MORSE TUTOR for PC's and ATARI £30.00. Interface cable supplied. Free demo, PLEASE state computer type and disk size.

BOSCAD Ltd, 16 Aytoun Grove, Baldridgeburn, Dunfermline, FIFE KY12 9TA. Tel: 0383 729584, evenings.

PC/IBM Radio Shareware, definitely the best value package available, 12 compressed discs crammed with quality programmes! Only £19.95. Telephone (0489) 782110 24 (hrs) for brochure.

Service Sheets

TECHNICAL MANUALS, AR88, CR100, R210, HRO, £5 each. Cirkits only. 150 pence, plus S.A.E., lists thousands. Bentley, 27 De Vere Gardens, Ilford Essex IG1 3EB. Phone: 081 554 6631

Whilst prices of goods shown in advertisements are correct at the time of going to press, readers are advised to check both prices and availability of goods with the advertiser before ordering from non-current issues of the magazine.

DISCLAIMER

Some of the products offered for sale in advertisements in this magazine may have been obtained from abroad or from unauthorised sources. *Practical Wireless* advises readers contemplating mail order to enquire whether the products are suitable for use in the UK and have full after-sales back-up available.

The publishers of *Practical Wireless* wish to point out that it is the responsibility of readers to ascertain the legality or otherwise of items offered for sale by advertisers in this magazine.

Miscellaneous

DIY Inexpensive radio projects. Easy to make, SAE, RYLANDS, 39 Parkside Avenue, Southampton SO1 9AF.

PC TECHNICAL SHAREWARE

ould you like to see the best range of low cost (echnical and scientific public domain and shareware for IBM PC in the UK?

HUGE RANGE includes: PACKET, FAX, RXTX control, PCB design, Circuit and ANTENNA analysis, QSO logging, CAD ELECTRONIC AND MECH engineering, SCIENTIFIC, MATHS AND STATS, MEDICAL, PROGRAMMING, SOURCE CODE, DATA, EDUCATION, WINDOWS, BUSINESS and lots more. Write phone or fax today for your free 124 page printed catalogue.



The Public Domain Software Library Winscombe House, Beacon Road Crowborough, Sussex TN6 1UL Tel 0892 663298, Fax 0892 667473

Please mention Practical Wireless

when replying to advertisers

ORDER FORM FOR CLASSIC The prepaid rate for classified advertisements is 42 pence per a single column centimetre (minimum 2.5cm). Please add 17.5% Publishing. Treasury notes should always be sent by registered Advertisement Dept., Practical Wireless, Arrowsmith Court, Stati	word (minimum 12 words), box VAT to the total. All cheques, post. Advertisements, togethe	number 70p extra. Semi- postal orders, etc., to be a er with remittance should	display setting £13.90 per made payable to the PW be sent to the Classified
Please insert this advertisement in the	issue of Practical \	Wireless (if you do no	t specify an issue we
will insert it in the next available issue of PW) for	insertion/s. I enclose Ched	ue/P.O. for £	
12 minimum, please add 17.5% VAT to total).			
Name:			
Address:			
Telephone No.:			
Box Number @ 70p: Tick if appropriate			

Category heading:





IS YOUR CLUB PLANNING OR HOLDING AN EVENT OR RALLY?

3(0202) **659920**

to find out the

SPECIAL ADVERTISING RATES available for

RADIO CLUBS



SUREDATA

AMSTRAD REPAIRS AND SECOND USER SALES

TeVFax: 081-902 5218 Second User HOTLINE 0831 616519 (after hours)

SECOND USER EQUIPMENT Just arrived in stock a selection of PC1512/1640, some with 20Mb hard drives and colour monitors, Ideal to get in to packet radio or a second PC for the kids, Prices from £95 for a SD mono. Phone for a price on the specification of your choice. UPGRADES Our very popular 3.5° disk drive upgrade kits for PCW 8256/8512/9512 and PC1512/1640 are still available. A phone call will get you advice and a price. REPAIRS Phone for a diagnosis and estimate.

UNIT 5. STANLEY HOUSE, STANLEY AVENUE, WEMBLEY, MIDDX HAD 4JB

BMK-MULTY
Advanced HF Digital
Communications

GROSVENOR SOFTWARE (G4BMK) (PW) 2 Beacon Close, Seaford, E. Sussex, BN25 2JZ. Tel: 0323 893378 8-module program for IBM PC £120 Amtor • CW • FAX • Logger • PacTor RTTY • SSTV • Tuner

Any subset available. Individual modules from £15
4-module program for Atari ST - £50
Matching built BART G modem £59 + £2 UK p&p
State callsign, disk size and 8 or 25-way RS232 port
Add £3 p&p (Europe) or £8 (elsewhere)



Advertisements are expected to conform to rules and standards laid down by the Advertising Standards Authority. Most do. The few that don't we'd like you to write in about.

And if you'd like a copy of these rules for press, poster and cinema advertisements, please send for our booklet. It's free.

The Advertising Standards Authority.
We're here to put it right.

ASA Ltd., Dept. Y, Brook House, Torrington Place, London WCIE 7HN.

Practical Wireless PCB Service

Enquiries, orders and remittances should be sent to:

Badger Boards, 87 Blackberry Lane, Four Oaks, Sutton Coldfield B74 4JF. Tel: 021-353 9326, marking your envelope PW PCB Service. Cheques should be crossed and made payable to **Badger Boards**. When ordering please state the article title as well as the board number. Please print your name and address clearly in block capitals and do not enclose any other correspondence with your order.

We have talked to Badger Boards about the club and group discount on orders, and they are happy to continue this service. Club secretaries and group leaders should contact Badger Boards direct for the new discount rates.

Please allow 28 days for delivery.

Board	Article (Project) Title	Issue		WR286 WR287	Meon-4 (RF PA) Morse (Speedbrush)	Jun 91 May 91	02
WR315	PW Bourbon 3.5MHz TX	Aug 93	114 (77	WR255	Meon-4	May 91	- 13
WR314	UHF Pre-Amplifier	Dec 92		WR285	Scope Probe PSU	Apr 91	10
WR313	10MHz Transmitter	Nov 92	O	WR284	Scope Probe	Apr 91	35
WR312	Receive/Mixer (Getting Started)	Nov 92		WR283	Sudden Receiver	Mar 91	ယ
WR311	Oscillator BFO (Getting Started)	Sept 92	ALL	WR282	Repeater Toneburst	Feb 91	9
WR310	1.2GHz Pre-scaler	Aug 92		WR281	High Voltage PSU	Jan 91	w
WR309	Volt Reg/Divide by 100	Aug 92	BA	SET	WR263/264 +WR276-80	Jul 90	26
WR308	TTL 1MHz Oscillator (Getting Started)	July 92	>	A A	Marland Transmitter	Sep 90	10.0
WR307	Crystal Checker (Getting Started)	June 92	D	WR272	NiCad Recycler	Jun 90	FOR
SET	WR303/304/305/306	Apr 92	ଜା	WR275	Low Voltage Alarm	Jun 90	0
	Inductance Bridge	The state of the s	m	WR273	Valve PSU	May 90	
WR302	GDO (Getting Started)	Apr 92	J	WR274	RX Attenuator	May 90	F
WR301	Challenger Receiver	Feb 92		WR271	Product Detector	Apr 90	
WR300a	OSCAMP Oscillator	Mar 92	ō	WR270	Badger Cub	Apr 90	\overline{a}
WR300	OSCAMP Amplifier	Feb 92	×	WR269	Glynme	Feb 90	TO-DATE
WR299	Multivibrator (Getting Started)	Jan 92		WR268	Irwell (RF PA)	Feb 90	5
WR297/298	Additional Beaver boards	7 / 4 TIP	RD	WR264	Irwell (Relay)	Feb 90	4
SET	WR295/296 PW Beaver	Oct 91	S	WR263	Irwell (VFO)	Jan 90	mi
SET	WR292/293/294 Chatterbox	Aug 91	DI B	WR267	PW 49'er	Jan 90	70
SET	WR290/291 Robin Freq. Counter	Aug 91	0	WR266	Tuned Active Antenna	Jan 90	. .
SET	WR292/293/294 Chatterbox	Aug 91	Z	WR265	Tuned Active Antenna (PSU)	Jan 90	PRIC
WR289	Meon-4 (Control)	Jul 91	A Call	WR199	Meon 50MHz Transverter	Oct 85	m
WR288	Morse Master	Jun 91	L. Sant L	WR161	Marchwood 12V 30A PSU	Jul 83	S

Badger Boards, 87 Blackberry Lane, Four Oaks, Sutton Coldfield, B78 4JF Tel: 021 353 9326

YOUR LOCAL DEALERS

WEST SUSSEX MAIL ORDER BREDHURST **ELECTRONICS LTD.**

High St., Handcross, West Sussex Tel: (0444) 400786 Fax: (0444) 400604

Situated at the Southern end of M23 Easy access to M25 and South London. СОМ

Open Mon-Fri 9am-5pm Sat 9,30am-4.30pm.

SOUTHAMPTON

South Midlands Communications

Official Yaesu Importer

S.M. House, School Close, Chandlers Ford Industrial Estate, Eastleigh, Hants SO5 3BY. Tel: 0703 255111

PORTSMOUTH

Nevada Communications

visit our showrooms for Icom, Kenwood, amateur radio products and a large range of scanning receivers. New and part exchange welcome.

> 189 London Road North End. Portsmouth. Hants, PO2 9AE Tel: 0705 662145

MARTIN LYNCH

For all your amateur radio needs 140-142 Northfield Avenue Ealing London W13 9SB

081 566 1120

081 566 1207

CLOSED WEDNESDAY

HERNE BAY СОМ ICOM (UK) LIMITED

The Official Icom Importer Unit 8, Sea Street Herne Bay, Kent CT6 8LD Tel: 0227 741741

Fax: 0227 741742 Open Tuesday-Friday 9-17,30, Saturday 9-17,00 SCOTLAND

JAYCEE **ELECTRONICS LTD**

20 Woodside Way, Glenrothes, Fife KY7 5DF Tel: 0592 756962 (Day or Night) Fax No. (0592) 610451 Open: Tues-Fri 9-5; Sat 9-4

KENWOOD, YAESU & ICOM APPROVED BEALERS

A good stock of new and secondhand equipment always in stock

Please mention **Practical Wireless** when replying to advertisements

DEVON

Reg. Ward & Co. Ltd.

The South-West's largest amateur radio stockist. Approved dealer for Kenwood, Yaesu and Icom

> 1 Western Parade, West Street, Axminster, Devon, EX13 5NY Tel: 0297 34918

(Closed 1.00-2.00 and all day Monday)

BUCKINGHAMSHIRE

Photo-Acoustics Ltd.

Approved Kenwood, Yaesu and Icom dealer (part exchange always welcome)

58 High Street, Newport Pagnell, Buckinghamshire MK16 8AQ Tel: 0908 610625

(Mon-Fri 9.30-5.30, Sat 9.30-4.30)

TRADE

MANUFACTURERS/IMPORTE ALL MOONRAKER PRODU RADE ENOURIES WELCOME WONTONER WOONRAKER (UK) LTD, UNT 12.
CRANFIELD ROAD UNITS CRANFIELD ROAD, WORDEN SANDS, BUCKS MK17 BOR

TEL (0908) 281705 FAX (0908) 281706

AVON/SOMERSET QSL COMMUNICATIONS

We stock all makes of equipment for the Amateur and Listener. PART EXCHANGE WELCOME

Unit 6 Worle Industrial Centre, Coker Road, Worle
Western-Super-Mare, BS22 OBX
Tel: (0934) 512757 / (0850) 707257 Fax: (0934) 512757

YORKSHIRE

VAESII

СОМ Kenwood

Alan Hooker **Radio Communications**

42, Netherhall Road, Doncaster Tel: 0302 325690

> Open Mon-Sat 10-5 pm Closed Thursdays

CORNWALL

24kr, 7 days a week

SKYWAVE

RADIO AMATEUR AND MARINE **COMMUNICATIONS SERVICES**

> ICOM, YAESU, NAVICO. JAYBEAM, etc.

47 Trevarthian Road, St. Austell Cornwall PL25 4BT Tel: 0726 70220

RING LYNN ON THE ADVERTISING HOTLINE (0202) 659920

SCOTLAND/IRELAND

TENNAMAST SCOTLAND

Masts from 25ft - 40ft Adapt-A-Mast

PRICES FROM

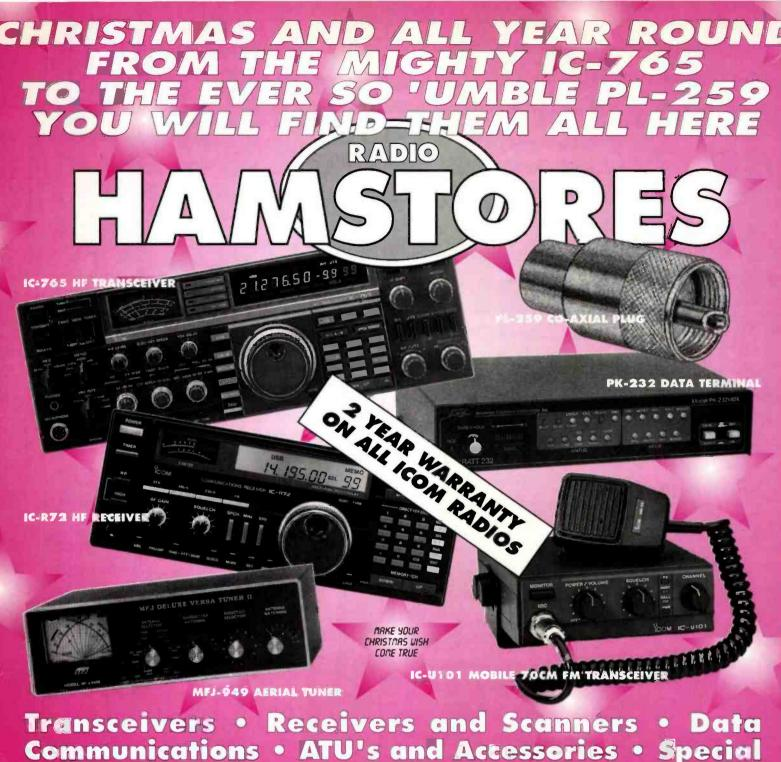
£150 (Inc. VAT) - £521.75 (Inc. VAT) (0505) 503824

81 Mains Road, Beith, Ayrshire, KA15 2HT ULSTER AERIALS (0247) 873670

Index to Advertisers

Aerial Techniques	57	Hesing Technology	44	Nevada Communications	18,19
AH Supplies	54	Holdings Amateur Electronics	44	Photo Acoutics	88
Alan Hooker	7	Howes CM	38	Quartslab	48
Altron Communications	57	Icom	Cover iii	Radio Amateur Supplies	54
ARC Ltd	53	J & P Electronics	37	Reg Ward	43
Brian Jordan	44	J Birkett	54	Remote Imaging	
Chevet Books	.,54	Jaytee	37	RSGB	48
Cirkit	52	Kenwood	Cover ii	Siskin Electronics	54
Coastal Comms	44	Lake Electronics	57	SMC	3
Colomor Electronics	44	Langrex Supplies	54	Specialist Antenna Systems	38
Eastern Communications	67	Lee Electronics	15	SRP Trading	6
Electrovalue	57	Link Electronics	48	Suredata	67
G3RCQ	48	Maplin Electronics	Cover iv	Telford Electronics	57
Grosvenor Software	67	Martin Lynch	23,34,35	Walford Electronics	67
Haydon Communications	52	Mauritron	2	Waters & Stanton	425

PUBLISHED on the fourth Thursday of each month by PW Publishing Ltd., Arrowsmith Court, Station Approach, Broadstone, Dorset BH18 8PW. Printed in England by Southernprint (Web Offset), Factory Road, Upton Industrial Estate, Poole, Dorset BH16 5SN, Tel: (0202) 622226. Distributed by Seymour, Windsor House, 1270 London Road, Norbury, London SW16 4DH, Tel: 081-679 1899, Fax: 081-679 8907, Telex: 881245. Sole Agents for Australia and New Zealand — Gordon and Gotch (Asia) Ltd.; South Africa — Central News Agency Ltd. Subscriptions INLAND £21, EUROPE £23, OVERSEAS (by ASP) £25, payable to SHORT WAVE MAGAZINE, Subscription Department, PW Publishing Ltd., Arrowsmith Court, Station Approach, Broadstone, Oorset BH18 8PW. SHORT WAVE MAGAZINE is sold subject to the following conditions, namely that it shall not written consent of the publishers first having been given, be lent, re-sold, hired out or otherwise disposed of by way of trade at more than the recommended selling price shown on the cover and that it shall not be lent, re-sold, hired out or otherwise disposed of ln a mutilated condition or in any unauthorised cover by way of Trade, or affixed to or as part of any publication or advertising, literary or pictorial matter whatsoever.



Communications • ATU's and Accessories • Special Offers • Antennae • Books • Directories • Connectors Adaptors
 Cables
 Tested Second-hand Equipment Ideal Christmas Gifts and lots, lots more!

BIRMINGHAM: (3UST OFF M5 MOTORWAY JUNCTION 2) - GORDON & JOHN International House, 963 Wolverhampton Rd. Oldbury, West Midlands B69 4RJ. Tel: 021 552 0073 Fax: 021 552 0051. RSGB VISA COM SWITCH

LONDON: - PAUL - 11 Watford Way, Hendon, London NW4 3JL, Tel: 081 202 0073 Fax: U81

1 202 8873 Industrial Estate, Sea Street, Herne Bay, HERNEBAY: - CHRIS - Unit 8, Herne Bay V

OPENING TIMES: Mondays to Fridays: 09:00-17:00 & Saturdays: 09:00-16:00

Kent CT6 8LD. Tel: 0227 741555 Fax. 022 41742

