

Bits & Bytes, The Computer In Your Shack

Plus Spot The Difference Competition & Much More!

RADIO ENTHUSIASTS SELLING MAGAZINE FOR AMATEUR BEST THE UK'S THE THREE POINTS OF THE KENWOOD TRIANGLE REPRESENT ADVANCED TECHNOLOGY, QUALITY AND STYLE

HATS OFF! TH-22E/42E FM HANDHELD TRANSCEIVERS

The news is out. And it's too exciting to keep under your hat.

Kenwood's new TH-22E (144MHz) and TH-42E (430 MHz) redefine handheld communications, with a palm-size format and impressive performance.

They're small and light enough to carry anywhere, but offer over 5 watts output (with a 9.6V battery) and long hours between charges. The secret's in the FET power module, a world first in this class for sophisticated power management.

Other features? From the user friendly menu system to the 40 EEPROM memory channels, Kenwood's new handheld FM transceivers offer numerous category-leading features and first-class performance. So it's hats off to Kenwood – the transceivers that cap the rest.

KENWOOD

KENWOOD



MARCH 1994 (ON SALE FEBRUARY 10) VOL. 70 NO. 3 **ISSUE 1044**

NEXT ISSUE (APRIL) ON SALE MARCH 10

Staff

Broadstone

(0202) 659910

Practical Wireless

Arrowsmith Court

Station Approach

Dorset BH18 8PW

FAX (0202) 659950

CREDIT CARD ORDERS

14 Novice Natter

Elaine Richards G4LFM has some more advice on radio railles and takes a look at the Alinco DJ-480 u.h.f. f.m. transceiver.



Review - The Yaesu FT-840 HF Transceiver

Clive Hardy G4SLU takes a look at one of the latest products from the Yaesu range.

25 The PW Jubilee **14MHz SSB Mobile Transceiver Part 1**

The Rev. George Dobbs G3RJV starts his description on how to construct a useful ORP mobile h.f. transceiver.



The Lizard Meets CAATA John Hotching G4ATA tells the story of his v.h.f. DXpedition to the Lizard penInsula in Cornwall.



In-Car Insurance And Amateur Radio Equipment

Jim Stroud explains what's involved when insuring valuable mobile amateur radio equipment

32 A Hands-Free Mobile Microphone

Steve Farrow G8IWY keeps his hands on the steering wheel but still manages to enloy amateur radio on the move.

34 London Amateur **Radio & Computer Show** 1994

Come and meet the staff of PW and SWM on Stand T in the Red Hall on March 12 and 13th.

38 Building The Piptone

Pip Brain GOPIP describes how to build his Piptone for use on 144MHz.

40 Specifications

Ian Poole G3YWX concentrates on signal to noise

Review - The Kenwood TH-228 144MHz Hand-Held Transceiver **Richard Newton GORSN** tests this very small and Interesting transceiver

from Kenwood.

1994

59 singles Save On Davton '94 Singles are welcome on the PW holiday to the Davton HamVention



Other Regular Features

- 68 Advert Index
- 54 Antenna Workshop
- Arcade All PW Services under 59 one roof
- **Bargain Basement** 64
- **Broadcast Round Up** 58
- 49 **Bits & Bytes**
- 16 Club News
- 50 HF Bands
- 12 News '94
- Packet Panorama 52
- 17 Radio Diary
- **Receiving You** 10
- Satellite Scene 51
- **VHF Report** 56

COVER PHOTOGRAPHY Craig Dyball

COMING NEXT MONTH

Practical Wireless delves into low power operating with a QRP special, plus all your regular features and much more. DON'T MISS IT!

(0202) 659930 (Out-of-hours service by answering machine) (0202) 659920 FAX (0202) 659950

Editor Rob Mannion G3XFD Art Editor Steve Hunt Layouts: Richard Gale **Technical Projects Sub-Editor** NG ("Tex") Swann G1TEX **Production/News** Donna Vincent

EDITORIAL & ADVERTISEMENT OFFICES

(Out-of-hours service by answering machine)

Practical Wireless, March 1994

Editorial Assistant Zoë Shortland Advertisement Manager Roger Hall G4TNT PO Box 948 London SW6 2DS 071-731 6222 Cellphone (0850) 382666 FAX 071-384 1031


Advert Sales and Copy (Broadstone Office) Lynn Smith (Sales), Ailsa Turbett (Production)

Copyright © PW PUBLISHING LTD. 1994, Copyright in all drawings, photographs and articles published in *Practical Wireless* is fully protected and reproduction in whole or part is expressly droiden. All reasonable precaudions are taken by. *Practical Wireless* to ensure that the advice and data given to our readers are reliable. Wo cannot however gutarantee h and we cannot accept legal responsibility for it. *Prices are taken by*. *Practical Wireless* to ensure that the advice and data given to our readers are reliable. Wo cannot however gutarantee h and we cannot accept legal responsibility for it. *Prices are taken by*. *Precised Wireless* to ensure that the advice and data given to our readers are reliable. Wo cannot however gutarantee h and we cannot accept legal responsibility for it. *Prices are taken by*. *Precised Wireless* to ensure that the advice and data given to our readers are reliable. Wo cannot however being southerprint (World Ott) southerprint (World Ott) and (Dustributed by Seymour, Windsor House, 1270 London Road, Nortury, London SVI4 640H, Tel: 061-073 1895, Fax: (861-57) 8997, Tolixo: 8812945. Sole Agents for Austraña and New Zealand - Gordon and Gotch (Asla) Ltd., South Africa - Central News Agency, Subscriptions (NLAND E22, EUROPE E23, OVERSEAS (by ASP) E27, payble to PRACTICAL WIRELESS. Subscriptions (Department PW Publishing Ltd., Arrowsmith Court, Station Approach, Broadstone, Dorset BH18 BPW, Tel: (2020) 559300, PRACTICAL WIRELESS is sold subject to the following conditions, namely that it shall not, without written consent of the publishers first having been given, be lent, resold, hired out or drevvise disposed of by way of Irade are more than the recommended Solling price shown on the cover, and that It shall not written and the lent, resold, hired out or drevvise disposed of in a mutilated condition or in any unauthorised cover by way of Trade, or affixed to or as part of any publication or advertising, literary or pletorial matter wrhatsoevere. *Practical Wireless* Is Published M





WINTER 1993/94 CATALOGUE



The new enlarged Catalogue is out now!

- > New direct phone lines for prompt service
- ➤ 16 more pages
- ► £££'s worth of discount vouchers
- ➤ 100's new products
- > 240 pages, 26 sections, over 4000 products
- New section of entertainment and accessories including disco equipment, audio mixers, car amplifiers, crossovers, speakers and boosters
- > Complete range of Velleman kits now stocked
- > The latest scanning receivers and accessories
- ► New Ni-cad batteries and chargers
- > New range of telephone equipment and accessories
- ► Published December 1993
- Available from most large newsagents or direct from Cirkit





WATERS & **UK'S LARGEST SELECTION OF**





SSB/CW 1.8MHz-30MHz Capability!

- 5-50Watts Output SSB/CW
- Plug-in Band Modules (40m included.) *
- Variable Xtal Filter 500Hz-2.4kHz *
- VSWR, Power & S-meter
- Full Break-in Built-in Speaker
- 100Hz resolution 12 Volt operation

Just arrived from USA. It's the cheapest HF rig with the famous Ten-Tec Pedigree. Just pay for the bands you want, Extra band modules £39,95. Measuring 2.5" x 7.25" x 9,75" it is ideal for mobile, base or portable. Only available' direct from us-Plus a full 12 month UK backed warranty.

Special Yupiteru Purchase.

MVT-5000 Scanner £229.95

25MHz - 550MHz 800Mhz - 1300MHz AM - FM

We've managed to purchase the last production run of this receiver at a special price. Full coverage of all the popular channels including the full aircraft, marine and ham bands etc. Compare the cost of its competitors! This is a fully specified scanner that comes from the most respected name, Yupiteru. 100 memories and a highly sensitive receiver.

Includes ni-cads AC charger 12v Cigar lead, softcase. Antenna, Earpiece

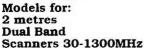
2m 30W Mobile for £59!

P335

This amplifier converts your 2m FM handheld into a 30W output mobile or base system.

- **RF** sensing
- 1.6W Input
- Ideal for FM 12dB power gain
- SO-239/BNC plug
- 12-14V DC
- 74 x 50 x 24mm

On Glass Antennas



This is a well made unit which

we have purchased at a silly price. We have limited stocks at

this price and you have a full 12 months UK warranty. Ask us

nicely and we'll send it post free!

Here's just what you want for the modern car. These antennas mount firmly on the glass surface and come with internal matching box and 17ft of coax cable. You get low VSWR and no scratches on the car. Want to remove it? Just purchase the optional kit that enables the aerial to be safely removed and re-mounted with new disposable parts.

2m/70cm

	GM-144 2m
	GM-270 2m/7
	TGSP Scanner
Y	

£29.95 £39.95 232 95

New! AOR-3030 Receiver £689 30kHz-30MHz



The latest receiver from AOR is amazing value using Collins fitters it boasts 7 different modes and frequency steps down to 5Hz. You get 100 memory channels and a lovely silky smooth tuning drive. We've tried it and it really is a beauty. Not the latting drives the terms of many Japanese receivers, but a good looking professional job that really looks the business. Phone or write for information. And remember, you get a good solid deal from us and a meaningful warranty.

W9GR DSP Audio Filter



Cuts out almost all noise including power lines, static, ignition, hetrodynes, etc. Pass bands down to 30Hz and bands to suit. Packet RTTY and Amtor etc. Brings the wanted audio up and reduces the noise by several S-points! It can make an SSB signal with band noise sound just like a local FM signal!

Amazing device that has rocked the USA. It's not cheap at 2299 but when you hear it you'll realise how much it can cut down listening fatigue.

MASPRO The only ones you can mount vertically without loss!

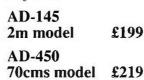
for FM Beams	Y	
Ŧ	7	\square

144-WH5, 5 el, 2m	£29.95
144-WH8, 8 el, 2m	
144-WH10, 10 el. 2m	£49.95
435-WH8, 8 el, 70cms	£29.95
435-WH12, 12 el, 70cms	
435-WM15, 15 el. 70cms	£44.95
KSB-50, Vertical mounting kit	£9.95
KSB-80, Heavy duty offset boom	£24.95

Price Crusher!

- * 20 Memories
- * Wide-band Rx
- Key-pad entry
 - £199 (2m Version)

We've cut the price to the bone on these rigs. You get great value, guaranteed reliability and superb performance. Fully featured, these rigs are well recommended for the beginner or experienced user. You get two dry packs, one taking 4 AA cells, the other 6 x AA cells. The 70cms model is ideal for the NOVICE operator. By direct selling these we have been able to offer you the very best value. Includes aerial and belt clip. Ni-cads and chargers extra



All accessories now in stock

Ham Radio Catalogue

From the Super Store with all the stock, good prices and friendly staff.

Get your FREE copy today. It's packed with information and details of our products. Send 2 first class stamps. Simply scan through the pages to find what you want. lift up the telephone and quote your credit card number. We'll tell you the on rare



occasion if its not in stock and ask you if you want us to hold the order. Look at our Mail Order Code. Can you risk dealing with anybody else?

HF Rig Discounts!

... on most models.



Kenwood Icom Yaesu

Keinwood Icom Iaesu We can give you a good deal. One that is fair to you, competitive, yet allows us to give you an honest warranty backed up by our own service department. We could shave another 5% off the price, send your rig back to the suppliers when it goes wrong and make all kinds of excuses why it is taking so long. That's not our way. We are here to serve you before, during and after your purchase. Call us old fashioned if you like. Better still call us on 0702 206835!

MFJ-1278 Data Controller £339 10 Modes World Leader



The most advanced and best value product of its kind on the market. Ideal for TX or just receive, you will be enthralled for days with the capabilities of this item. All you need to add is an IBM PC, receiver or transcriver and software. Most modes can be operated using shareware or MT_2 -1284 pack at £29.95. For Fax & SSTV you need the 1289 software pack for £69.95. Come and see our demo unit in action. There's lots of activity (14.065-14.080) and data comes through at speeds faster than you can type! Even when signals are weak. All in a narrow bandwidth that even 250Hz filters can pass!



The Best!

1.00	. 3	
 	= !	
 - 51 -		1.1
		341

SX-100	1.6 - 60MHz 3kW	£132.95
SX-200	1.8 - 200MHz 200W	£92.95
SX-400	140 - 525MHz 200W	£109.95
SX-600	1.8 - 525MHz 200W	£134.95
For detai	ils of the full range includ send for our cat	ling the automatic models, alogue.

Practical Wireless, March 1994





ADI - 2m & 70cms 2 Watts Output Hand-helds Full scanning

ECTRONICS 0702 206835 or 204965 HAM RADIO PRODUCTS

ALINCO - factory fresh from the importers!

DJ-G1E 2m Tx Dual-Band Rx With Spectrum Display



80 memories, 2 Watts on nicads. 5 Watts on 12V, But the unique feature is the Spectrum Display. The bargraph shows the strength of the signal you are receiving plus the strength of signals on the 3 channels either side. Watch a Spectrum Display of the activity as you tune the band. It's the most amazing handheld we have seen!

D.J-580E 2M/70cms

14550

1

Wide-Band Rx 42 Memories Full Duplex

The DJ-580E is the latest feature-packed handheld from ALINCO. You get ALINCO tough engineering and excellent reliability. You even get AM airband receive. No corners have been cut with the DJ-580E and to add to its pedigree, it has been selected by many groups for RAYNET operation. No doubt because of its auto repeater mode. Get the facts today and find out more about this lovely



DJ-180EB £229

2m Budget Class Rig 10 memories (Expandable) Auto Power Off Scanning & wide-band Rx Rotary Control Ni-cads & Charger

You won't purchase a better quality rig at this price. Derived from their commercial design, this rig is tough and reliable. Ideal as a second rig or/and appealing to those who don't want all the frills (and the expense). Get the adaptor and you can make it into a 5 Watt mobile! And if 2 metres gets boring or goes quiet, you can always listen between 130MHz and 174MHz to pass the time. Get the full details now.

DR-130E 2m Mobile



50 Watts Output 20 Memories **CTCSS Encoder** Time Out Feature Channel or Freq. Displa **Compact size**

CTCSS Encoder Compact size This is the newest mobile rig to come from ALINCO and with 50 Watts output it really does pack a punch. Its simple front panel belies its many features yet making operation safer. You can switch between frequency display or channel numbers; nice for "on the move" operation, Frequency control is by rotary control or up/down buttons on the mic. Repeater access is taken care of by the 1750Hz tone with reverse repeater in an instant. And if you get tired of 2 metres you can always listen to the segment 130MHz-174MHz. Everything you need to mount and operate the rig is supplied. Just connect 13.8V.

LED's are OUT! **Opto-3300** 1MHz-2.8GHz £169.95

The problem with LED counters is that you can't see them in daylight and they consume massive amounts of current. The new M-3300 counter has LCD readout and is super sensitive.

- * 6 gate times
- * Hold switch

* Serial etc.

- ★ Pocket size 10MHz standard
- * 50 Ohm BNC
- ★ Highly sensitive
- ★ Ni-cads and charger



UK SCANNING DIRECTORY

We've got the new 3rd edition in stock. Is it legal or is it not? Get your copy before the whole lot get taken off the market! As a service to our many mail order customers we are offering this post free. £16.95



★ No frequency pulling

rig.

The '203' is a brand new idea in dip meters. It uses a single probe for complete coverage of 1.8-30MHz. None of the old vices of dip meters! Handbook tells you how to measure resonance, velocity factors, capacitance. inductance, circuit Q and other parameters.

HF Mobile Aerials Low - Low - Prices! From Pro-Am in the USA

These single-band fibre-glass antennas are imported direct by us from the USA. They have a fibre-glass bottom section and stainless steel top adjustable whip. Highly efficient and with 3/8" stud thread. We can supply matching bases or PL-259 adaptor.

PHF-10/15 or 20m Antenna	£19.95
PHF-40m Antenna	£22.95
PHF-80m Antenna	£24.95
PHF-160m Antenna	£54.95
PL-259 Adaptor	£4,95
3401 3 section magnetic mount	
AB5-10, 15, 20, 40 & 80 5 bander £79,95	







Communications Centre (Photo Acoustics Ltd.)

TWO-WAY RADIO ● AMATEUR RADIO ● AUDIO VISUAL ● SALES & SERVICE Tel: (0908) 610625 FAX: (0908) 216373 58 High Street, Newport Pagnell, Bucks MK16 8AQ.

VADOTT



HF All Band, General Coverage Receiver, Built-in ATU and PSU,

HF TRANSCEIVERS

Spectrum Scope

IC-781

IC-UX19

IC-UX59

IC-UXS92 IC-UXR91

IC-UX129

IC-A1E

28 MHz Band Unit, 10W

50 MHz Band Unit, 10W

144 MHz SSB Band Unit

WideBand Receive Unit

1.2GHz Band Unit, 10W

inc Nicad/Charger

2m/70cm/23cm FM Handportable

LOWEST PRICES

Carr.

P.0.A. E

KENWOOD HF Transceivers TS-950SDX HF Transceiver with auto ATU, Carl **DSP,150W** P.O. A Ε P.O.A. TS-850SAT HF Transceiver with auto ATU D TS-850S HF Transceiver without ATU POA D TS-450SAT HF Transceiver with auto ATU P.O.A. D HF Transceiver without ATU TS-450S P.0.A D TS-6908 HF Transceiver with 6 metres (50W) P.0.A. D HF Mobile Transceiver, 100W P.0.A TS-505 D TS-1405 HF Transceiver without ATU P.O.A. D **HF Receivers** R-5000 HF High Performance Communications POA D Receiver DCK-2 DC Kit for R-5000 P.0.A VHF Converter for R5000 VC-20 VS-1 P.O.A. Speech Synthesizer for R5000 P.O.A. **VHF/UHF Transceivers** TS-790E All Mode Triband Base Station 2m/70cm fitted, 23cm option P.O.A. D TR-751E All Mode 2m Mobile Transceiver, 25W P.O.A. D TR-851E All Mode 70cm Mobile Transceiver, 25W P.O.A. D TM-241E 2m FM Compact Mobile Transceiver, 50W P.O.A. D TM-441E 70cm FM Compact Mobile Transceiver, 35W P.O.A. 0 TM-531E 23cm FM Compact Mobile Transceiver, 10W P.O.A. D' TM-702E 2m/70cm FM Compact Dual Band Mobile Transceiver, 25W P.O.A. D TM-732E 2m/70cm FM Compact Dual Band Mobile Transceiver, dual receiver P.O.A. D TM-742E FM Tri-Band Mobile 2m/70cm fitted, P.O.A. D 10m/6m/23cm options **VHF/UHF Hand Portable Transceivers** 2m FM Hand Portable Transceiver with TH-288 PB - 13 Battery P.O.A. С TH-48F 70cm FM Hand Portable Transceiver P.O.A. C with PB-13 Battery TH-26E 2m FM Hand Portable Transceiver P.O.Á. C with PB-10 Battery 2m/70cm Dual Band FM Hand TH-78 Portable with PB-13 Battery P.O.A. C NEW TH-22E 2m FM Hand Portable, 5W output with 9.6V Nicad P.O.A. C **TH-42E** 70cm FM Hand Portable, 5W P.O.A. C output with 9.6V Nicad arı

SECO	NDHAND	LIST		Carr
Kenwood R	5000 (As New)		£799.00	D
Trio TS-430	S		£579.00	D
Alinco DJ-5	80E Dualbander		E349.00	C
Yaesu FC-7	07 ATU		£89.00	D
Standard C	78 UHF mobile		£289.00	EO.C
Trio TS-530	S with SSB filter		£495.00	D
Sony ICF-2	001D receiver		£189.00	D
AR-2800 Sc	anner		£349.00	D
YAESU FRG	-7 Receiver		£119.95	D
ICOM IC-RS	(Demo)		£2499.00	D
	U+SWR meter		£85.00	D
	11RH Mobile 45W		£229.00	D
	12E Mobile 25W		£199.00	D
	X-200 SWR meter		£59.00	8
Special	Offers subje	ect to	availability	Car

	200W HF All Mode Transceiver Built-in Automatic Antenna Tuner	Ca	rr.
	w/MH-188 Hand-held Microphone	P.O.A.	£
FT-990	100W HF All Mode Transceiver (AC) Bullt-in Automatic Antenna Tuner w/AC Power Supply		
	w/MH-1B8 Hand-held Microphone	P.O.A.	E
FT-890AT	100W Compact HF All Mode Transceive	er	
	Built-in Automatic Anetnna Tuner w/MH-188 Hand-held Microphone	P.O. A.	D
FT-840	100W Compact HF All Mode Transceive	er	
	w/MH-188 Hand-held Microphone *FM Unit Optional	P.O.A.	D
FT-747	100W Cost-effective HF Transceiver w/Narrow CW filter		
	w/MH-188 Hand-held Microphone FM Unit Optional	P.O.A.	D
FT-650	24/28/50MHz All Mode Transceiver (13		
	w/MH-188 Hand-held Microphone	P.O.A.	D
FL-7000	HF500W Linear Amplifier. Supplied w/connection cable for FT-757GX	P.O.A.	D
FT-736R	VHF/UHF All Mode Transceiver w/144MHz and 430MHz Modules w/MH-188 Hand-held Microphone		
	50MHz and1200MHz Modules optional	P.O.A.	D
FT-5200	144MHz-50W/430MHz-35W Mobile Tr. w/MH-2608 Hand Microphone w/Tone w/Quick-Release Mobile Bracket		
	Built-in Antenna Duplexer	P.O.A.	D
FT-5100	144MHz-50W/430MHz-35W Mobile Tr w/MH-2608 Hand Microphone w/Tone w/Quick-Release Mobile Bracket Bullt-in Antenna Duplexer		
	Bullt-in DTMF Pager Unit	P.O.A.	D
FT-2400H	144MHz-50W Mobile Transceiver w/MH-26G8J Hand Microphone		
	w/Mobile Bracket	P,O.A.	0
FT-7400H	430MHz-35W Mobile Transceiver w/MH-26G8J Hand Microphone		
	1.2		n
	w/Mobile Bracket	P.O.A.	D
FT-690R11	50MHz 2.5W All Mode Transceiver w/FBA-8 Battery Case for 9 x "C" cells w/MH-10E8 Hand Microphone w/YHA-14A Rubber Flex. Antenna	P.O.A.	
	50MHz 2.5W All Mode Transceiver w/FBA-8 Battery Case for 9 x "C" cells w/MH-10E8 Hand Microphone	P.O.A.	D
	50MHz 2.5W All Mode Transceiver w/FBA-8 Battery Case for 9 x "C" cells w/MH-10E8 Hand Microphone w/YHA-14A Rubber Flex. Antenna w/FTE-2 1750Hz Tone Burst Oscillator w/Shoulder Belt 144MHz 2.5W All Mode Transceiver w/FBA-8 Battery Case for 9 x "C" cells w/MH-10E8 Hand Microphone	P.O.A.	
FT-690R11	50MHz 2.5W All Mode Transceiver w/FBA-8 Battery Case for 9 x "C" cells w/HH-10E8 Hand Microphone w/YHA-14A Rubber Flex. Antenna w/FTE-2 1750Hz Tone Burst Oscillator w/Shoulder Belt 144MHz 2.5W All Mode Transceiver w/FBA-8 Battery Case for 9 x "C" cells	P.O.A.	

IC-765 HF All Band, General Coverage Receiver, Built-in ATU and PSU P.O.A. Built-in ATU and PSU HF/6m All Band, General Coverage Rx. 12v P.O.A. E IC-729 D HF All Band, General Coverage Rx, 12v IC-728 P.O.A. D IC-707 HF All Band, General Coverage Rx, 12v P.0.A. D 144MHz 2m FM Hand Portable Inc Nicad/Charger IC-21E POA b IC-2SRE 2m FM Hand Portable + Wideband Rx. P.0.A. 2m FM Hand Portable Inc Nicad/Charger P.O.A. D IC-P2E 2m FM Hand Portable Inc Nicad/Charger P.O.A. D IC-P2ET D IC-2GE 2m FM Hand Portable inc Nicad/Charger P.O.A. D IC-229E 2m FM Mobile, 25W, 20 Memo, 12v P.O.A. D 2m FM Mobile, 50W, 20 Memo, 12v D IC-229H P.0.A. IC-275H 2m Transceiver, SSB/FM/CW, 100W 12v P.O.A. D 430MHz 70cm FM Hand Portable Inc Nicad/Charger P.O.A. IC-41E 70cm FM Hand Portable + Wideband Rx. P.O.A. D IC-4SRE 70cm FM Hand Portable inc Nicad/Charger P.O.A. D IC-P4F 70cm FM Hand Portable inc Nicad/Charger P.O.A. D IC-P4ET 0 1C-449E 70cm FM Mobile, 35W, 20 Memo, 12v P.O.A. 70cm Transceiver, SSB/FM/CW, 75W, 12v P.O.A. 0 IC-475H D DUAL-BAND 2m/70cm FM Hand Portable Inc Nicad/Charger P.O.A. IC-W21E D IC-W21ET 2m/70cm FM Hand Portable Inc Nicad/Charger P.O.A. D 70/23cm FM Handportable inc Nicad/Chard IC-X2F 70/23cm FM Handportable inc Nicad/Charger P.O.A. PNA D IC-X21ET D IC-3230H 2m/70cm FM Mobile, 45W/35W, 30 Men 12V P.O.A. D 2m/70cm FM Mobile, Dual Watch; 25W 36 Memo, 12V IC-2410E D P.0.A RECEIVERS 100 kHz - 2 GHz Receiver. CRT Display IC-R9000 P.O.A. E 25 - 2000 MHz Receiver. IC-87100 P.O.A. D IC-R100 Wideband Receiver P.O.A. General Coverage Receiver with Stand By Battery IC-R72E P.O.A. D IC-R71E **General Coverane Receiver** P.O.A. D C IC-R1 Handportable Receiver P.O.A. MULTIBAND Multiband All Mode Transceiver, 12V P.0.A. D IC-970H IC-UXR96 IC-UX97 Wideband Rx Unit 1200MHz Band Unit P.O.A. 8 IC-UX98 2 4GHz Band Unit 2.4GHz Band Unit Multiband FM Mobile, 2m/70cm std, 12V P.O.A. P.O.A. B IC-901E

arriage B=5.00 C=£7.50 D=12.50 E=16.50



AUTHORISED AGENTS FOR KENWOOD, ICOM, YAESU & ALINCO. FULL SERVICE FACILITIES AVAILABLE SPEND UP TO £1,200 INSTANTLY WITH A PHOTO ACOUSTICS LTD. CREDIT CHARGE CARD PART EXCHANGE WELCOME, ASK FOR KERRY G6IZF OR ANDY G4YOW RETAIL SHOWROOM OPEN MONDAY - FRIDAY 9.30 - 5.30, Saturday 9.30 - 4.30 Goods normally despatched within 24 hours. Please allow 7 banking days for cheque clearance. Prices correct at time of going to press - E&OE

D

C P.O.A.

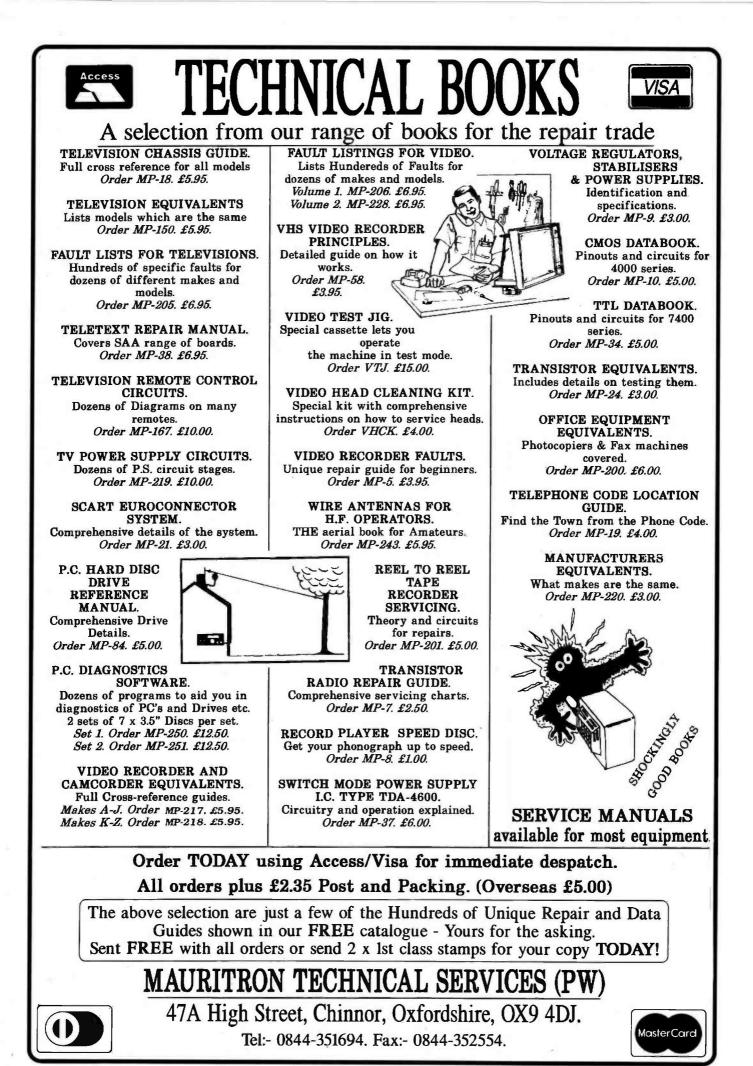
VISA

P.O.A. P.O.A. B B

P.O.A. R

P.O.A. B

P.0.A.



Practical Wireless, March 1994



he idea of having guest writers for 'Keylines' seemed a good idea at the time! I was pleased to provide the opportunity for other members of the editorial team to say their piece.

However, I was unprepared for one result of vacating the 'Keylines' chair. Ouite a few letters and telephone calls came in to ask if I had further health problems! I'm pleased to report that this was not the case. and all is well with the G3XFD 'review and test report'!

The 'guest' editorials just seemed a good idea to introduce the rest of the team who I may have (unintentionally) hidden from you by my somewhat large shadow!

However, as the idea seems to have generated some fresh thinking and comments, the PW team hope to publish more guest editorials later in the year.

Relaxing from the busy editorial desk over the Christmas holiday



period enabled me to enjoy orking on the h.f. bands again. Recently, I've obtained a Trio TS-120V and it's been rather busy on QRP c.w.!

From the various OSOs Pye enjoyed with other amateurs, it seems obvious from comments received that amateur radio in the UK is suffering from various problems. Some, such as recruiting more young people into the hobby, have to be seen from the long term 'investment' point of view. Others however, should in my opinion be tackled now!

The number one problem for amateur radio in the United Kingdom must surely be training for and sitting the Radio Amateur Examination. It's becoming increasingly difficult (and more expensive) for potential candidates to study for and then take the examinations as fewer colleges, etc, offer the subject.

Fortunately, more radio clubs are offering RAE classes. And, I think that in the near future, the majority of RAE courses will be provided by clubs. This will be because amateur radio will not be seen as 'commercially viable' by the newly commercialised further education establishments.

To back up the club RAE class facilities. I think that amateur radio in the UK, should operate and oversee the examination. Surely, this should be possible?

I've heard critical comments about the way the Radio Society of Great Britain runs the Morse Testing Service, But, on the whole it works well. The main point is that nowadays the Morse Test is far more accessible than it ever was!

So, why shouldn't the RSGB run the RAE centres and oversee the examination? As far as I'm concerned, candidates for the RAE would benefit from a far greater number of exam centres, it should be cheaper, clubs would thrive and fewer people would be discouraged from trying our hobby.

The second main problem for amateur radio in the UK is the way that the licence system is operated. The Radiocommunications Agency department of the Department of Trade & Industry, contract the licence service out. And that's where the trouble lies!

Amateur radio licensing is very specialised and we are (relatively speaking) few in number. The present contractors, Subscription Services Ltd. (SSL), also handle the British TV Licence and many other licences connected with communications.

I can't speak for the other services SSL operate from their Bristol offices...but I know how badly and inefficiently they run the amateur licence system. I have first hand knowledge because of the pleas for help from frustrated radio amateurs received in the PW office.

To be fair to SSL, I should mention that they always act very quickly when dealing with complaints I've enquired about. However, I feel that the majority of the problems should not have occurred in the first place.

In the long term, I think that the issuing and control of the amateur radio licence should be under the control of amateur radio itself in the UK. We would then have it under the control of people who understand amateur radio. And in my opinion this fact alone could remove many of the present difficulties and confusion.

Why shouldn't amateur radio be under the control of the people actually in the hobby? Personally, I think that in this increasingly cost conscious climate in the UK, amateur radio will only be able to survive if its control is handed to radio amateurs themselves.

Rob Mannion G3XFD

COMPETITION CORNER Spot the Difference





Name Address

Send your entry (photocopies acceptable with corner flash) to: Competition Corner, Spot The Difference Competition, March 1994, PW Publishing Ltd., Arrowsmith Court, Station Approach, Broadstone, Dorset BH18 8PW. Editor's decision on the winner is final and no correspondence will be entered into.

Although you'll always find one or two problems when enjoying amateur radio on the move, you are unlikely to meet an over zealous parking attendant like this poor chap did!

There are 12 differences to mark on the right hand version of the cartoon this month, good luck.

FIRST PRIZE: A year's subscription to Practical Wireless or a £20 book voucher.

CONFETTION CORNER SECOND PRIZE: A six month subscription to Practical Wireless or £10 book voucher.

SUBSCRIPTION

VOUCHER

Entries to reach us by Friday 25 March 1994.

Send your letters to the editorial offices in Broadstone. They must be original, and not duplicated in any other magazine. We reserve the right to edit or shorten any letter. The views expressed in letters are not necessarily those of *Practical Wireless*.



The Star Letter will receive a voucher worth £10 to spend on items from our Book or other services offered by *Practical Wireless.* All other letters will receive a £5 voucher.

Specifications - The Mystery Explained

Dear Sir

I found Part One of your 'Specifications -The Mysteries Explained' by Ian Poole G3YWX most interesting. I hope that Ian will go through the full specifications list sheet, i.e., r.f. intercept point, r.f. intermodulation, reciprocal mixing, SINAD, and deemphasis, pre-emphasis, etc.

To comprise the issue we have adjacent channel selectivity, image rejection, intermodulation rejection, a.g.c. hang time, r.f. sensing and hold times and roofing filters.

The terms I've mentioned must be very bewildering for the novice and the newly licensed, when trying to determine which rig to purchase.

F. A. Blake G8FYD Oxfordshire

Editor's reply: The editorial team were pleased to read your comments Mr Blake. Ian Poole intends to make his series as comprehensive as possible and he will be pleased to consider any requests and ideas passed on to him via the Broadstone office.

Packet And More Packet

Dear Sir

What is happening to 144MHz? Packet, packet and more packet. The 144MHz allmode section is now all data communication all by three Raynet 'channels'. Local f.m. nets, F2A practice, DX f.m. and various other activities have been swept aside by the dictatorial v.h.f. committee to accommodate packet.

Over 50% of the all-mode (SIC) section has now been going over to packet with much of the rest of this part of the band, also in the bands of various other data modes. Consideration or planning to accommodate the existing traffic on these frequencies is non-existent.

Can anybody tell me where I can now chase 144MHz f.m. DX. Notes to the bandplan state (*Radcom* March 1991) that those wanting to use 144MHz for f.m. DX should use the all-mode section.

I have not heard or read of new frequencies allocated for the existing traffic in this part of the band. I, for one, will continue to use them till new frequencies are found.

Long live real radio! M. Austin G1RGL London

Ten-Tec Scout Review

Dear Sir

The review of the Ten-Tec *Scout* 555 (Jan 1994) referred to the high price in Britain compared to the USA. The retailer seemed to think his price satisfactory, but nevertheless, has now reduced it from £589 to £499. With £1 being approximately equal to \$1.50, even £499 looks expensive compared with \$495, and the plug-in band modules particularly so at £39.95, more than double the US price of \$25 each.

The retailer stated that the dollar price is not relevant, but of course it is it shows how we are being ripped off!!! *The 1994 ARRL Handbook* has a cover price of \$25. You are advertising it at £18.95, which is reasonable, so those plug-in modules for the Ten-Tec Scout should be similarly priced.

I have just seen a letter in a computer magazine referring to the prices of a couple of Microsoft items in the USA and in Britain, where the \$1-£1 rate has been used. In reply, Microsoft explain why costs may be a bit higher here than in the USA, but consider the \$1-\$1 rate is unfair. Elsewhere I have learned that CDs cost considerably more here than in the USA.

Many years ago I worked a G station where the operator was using a FT-250 transceiver, which at the time was available in Britain for £250. He told me that he had bought his in Tokyo for the equivalent of £100, brought it back by ship as personal luggage and paid £11 import duty (no purchase tax then payable on amateur radio gear), If he could buy one and legally import it for £111, why were the UK dealers charging £250?

It might be revealing if you could find the retail prices, including VAT e.t.c., of popular amateur radio items and list them in £sterling, Yen, Deutschemarks and US Dollars (the latter three with their £ equivalents) and then we could see what the extent of the rip-off is, and, one hopes, persuade the dealers to apply fair prices.

Meanwhile, I will try to find out what it would cost me to do a personal import of a Ten-Tec Scout 555, with all band modules from 3.5 to 28MHz. Walter Farrar G3ESP Pontefract

Editor's comment: To answer G3ESP's questions, we asked Waters & Stanton to comment.

Dear Sir

Thanks for faxing a copy of Mr Farrar's interesting letter about the UK pricing of amateur radio equipment and the Ten-Tec Scout inparticular. Waters & Stanton are the UK distributors of the Ten-Tec range but unfortuantely the manufacturers can only allow us a minimal trade discount for their American retail price. We then have the expense of buying in quantity, paying in advance bank charges etc., paying for freight, insurance, import duty and finally our old friend VAT.

This would give us a 'landed' price which of course we could use when selling to UK customers. However, of course, we must advertise the fact that we have the goods. We must also finance a year's guarantee, carry spares and accessories, undertake service work and still produce a profit form each sale as I have the responsibility of maintaining 20 jobs here.

My trade newspaper tells me that electrical outlets as a whole reduced by 10% last year alone as firms went bust. We have all seen several amateur radio outfits go to the wall. Without exception they were all firms who gave it away and what do their customers now do for service, spares and parts?

I hope Mr Farrar was pleased to see that we managed to reduce our price from £589 to £499 but the old chestnut of expecting UK prices to be two thirds of the US price just does not work in practice.

Thanks for letting me see the letter. I think it is better to get the reply in the same issue as the complaint. Jeff Stanton G6XYU Waters & Stanton Electronics

Rewinding Transformers

Dear Sir

The article on re-winding transformers in *PW* December 1993 by Paul Essery GW3KFE, shows the writer to be of much experience. I have myself re-wound dozens and a lot of know-how has been built up over many years.

Old valve type radios were excellent sources of transformers. Large and small, and they were really well made and very suitable for re-winding as they were almost never varnished.

The layers of windings were usually interleaved with fine waxed paper. So the wire was readily re-usable so that you could wind a transformer for your own needs with a little effort. Full power efficiency need not be a problem as most re-winds are operated well below full capacity for small pieces of equipment.

It is practically impossible to re-wind a bobbin by holding it in your hand. You need some kind of winding device, best clamped in a vice.

Long fully threaded bolts with nuts and very large washers with a handle of some sort at one end in a home made frame, or a hand drill, will take care of different sized bobbins. Small cubes of wood with a hole through the middle will fit into the bobbin will keep it centred, and a screw through the hole on the end washer will stop it slipping during winding. Meccano parts are very useful.

To avoid losing count (very easy) of the number of turns of wire when you are winding, use pen and paper, and every 100 turns **STOP** without fail and subtract them from the total, as in a game of darts, or devise a counter of some sort, until all are done.

It is impossible for an amateur to lay the thin wire so that the turns lie side by side. But the thicker wires for l.t. secondaries are easier for this.

Pile winding is easier layer by layer across the bobbin and just as effective, and a layer of fine waxed paper can be added after each traverse across if desired. The only problem being that you may fill up the bobbin before all the turns are on.

Suitable waxed paper can be found in old large paper type smoothing capacitors as in old valve radios or junk shops. Electrolytics types are useless for this of

* * STAR LETTER * *

course.

Colour coded flex can be used for the lead-outs from the ends of the windings, e.g., red for primary windings, yellow for centre taps etc., coming out from holes in the bobbin cheeks (but **NOT** on lamination sides).

Where they join to the winding the wires should be hooked over like a walking stick handle. This is so that a tug will not put a direct strain on the soldered joint where the winding wire is attached and covered with insulation tape.

The final leads can be put firmly in place before the last layer or two are wound on, but leave both ends free for one to be attached after the winding is finished. Insulation tape between windings is essential, but too much can stop you getting all the wire on.

For mains transformers about seven to eight turns per volt, per square inch of core area is about right, for different sizes you must calculate the turns ratio accordingly. The main thing is to have a go and learn by your experience. **H. Wilkes**

Mid Glamorgan

Letter From G3BIK On RAE

Dear Sir

Looking at the December *PW* I glanced at 'Receiving You' and noticed a letter from Mr Ed Chicken G3BIK.

Normally I would not take much notice, but his letter, to me at least, seemed very valid. I agreed on his points of view regarding question matter and content. In fact, last year I had quite a lengthy debate with City & Guilds over much of the same ground (and lost, it seems).

But having said all of this I was totally astounded by his opinion on recommended changes. It is my considered view that after the Morse test fiasco, anyone with a modicum of intelligence would not allow the RSGB to get their inefficient hands upon the RAE.

Many of my friends and colleagues who are RSGB members were not consulted about the Novice licence, although all members were balloted.

It's about time that the RSGB got its act together and looked after the real interests of its members and kept its nose out of things that it cannot possibly manage to run efficiently.

Peter Crowley GOGPF West Midlands

Editor's comment: We hope to have other readers' s comments on this topic next month, including those of the RSGB. Something has to be done to make the task of finding an examination centre, and the sitting of the RAE, easier and cheaper. What's YOUR suggestion?

British Library Charges

Dear Sir

In reply to Brian Pethers' letters on British Library charges in the December issue of *PW*, I would like to explain briefly how the system works.

Each library authority buys, in advance, a supply of vouchers from the British Library, which costs approximately £4 each. Then, when visiting to borrow a book from the British Library, a voucher is filled in and sent off to them. If the book in question is in stock in a foreign library, then three vouchers are required.

Obviously, each libraries policy is different. Here in Rochdale, the library bears the full cost of borrowing books, which is paid for from the book₁purchase fund. The reader pays only the normal 50p reservation fee. Therefore, someone doing a lengthy course of study or research will have virtually free access to the information he needs. It is unfortunate that in these times of cutbacks, libraries must pass on some of the cost of various services. It therefore appears that in this instance, Kent libraries are having to recoup the whole cost of inter-library loans.

Ann Murray GOSYM Rochdale Central Library Manchester

Editor's comment: Thank you for the explanation Ann. You are the first librarian radio amateur I've come accross. I always direct newcomers to the hobby to their local library for books and information. In fact, I think all libraries should have a radio amateur in stock, or at least the full information where the local club can be contacted. That's how I first made contact with the Southampton RSGB Group over 40 years ago!

Callsign Confusion

Dear Sir

While attending the local rally, I glanced at the new edition of the *RSGB Callbook* and found, to my amazement, my callsign G7REF was listed as being allocated to Raynet Epping Forest. A misprint perhaps or an identity crisis?

Upon phoning Subscription Services Ltd. in Bristol, it became clear that my newly issued callsign G7REF was not really mine, for it had previously been issued to Raynet Epping Forest.

With apologies from SSL, who did not try and blame 'the computer', I was informed I would become G7RMG. Who knows, maybe in a month it might be different yet again?

PS: 'RMG' could stand for a Real Mean Gun (given that my other hobby is shooting). Geoff Chapman G7RMG, late G7REF

Dorset

Send in your news, photographs and product information to Donna Vincent at the editorial offices in Broadstone.


Amateur Radio Delivers

On the evening of January 6 1994 at 9.30pm Chris Cooper G7MNH was driving his wife Angela to Hillingdon Hospital, West London, where she was due to give birth to their latest child (they already have three sons, a dog and a cat). Unfortunately on the drive to the hospital, in heavy snow, their minibus broke down.

Chris immediately put out an SOS call on GB3HL using his Yaesu FT-2700RH which was supplied by Martin Lynch. Within minutes they were rescued by George G7IJR

George rushed Angela and Chris to the hospital where three hours later Angela gave birth to a daughter, Vicky to add to the Cooper Clan. Chris insists that all his family are going on the Novice course as soon as they are old enough!





Eastern Communications Timely Deal

The Norfolk based company Eastern Communications have recently been appointed sole UK agents for Mosley Electronics Inc. beam antennas. Mosley Electronics Inc. are world famous for their full range of beam antennas, manufactured in St. Louis, Missouri, USA.

The Mosley range of beams feature 5-element h.f. monobanders, 9-element multibanders, h.f. verticals as well as v.h.f. and u.h.f Yagis. The latest model to be manufactured is the TA-53M 4-element lightweight five band beam antenna. The TA-53M gives a 3-element performance on all five bands, this means you only need to buy the one beam antenna instead of two, to get the required results.

For more information on the Mosley range of antennas or a copy of their catalogue contact **Tim Thirst G4CTT at Eastern Communications, Cavendish House, Happisburgh, Norfolk NR12 ORU. Tel: (0692) 650077**. Eastern Communications are also the manufacturers of an amateur radio world clock. The clock is of the quartz variety and is nine inches in diameter making it easy to see across the radio shack.

The time on the clock is given in both 12 and 24 hour format and the center of the clock displays a three colour global map showing countries with their true bearing in degrees from London. The clock operates from a single 1.5V AA sized battery (not supplied).

Further details on the clock are available from Eastern Communications, Cavendish House, Happisburgh, Norfolk NR12 ORU who can supply the clocks for £24.95 including P&P and VAT (UK).



Last Chance Software

Technical Software the Welsh based software company, have decided to close down the radio software side of their business so that they can concentrate on other things.

The radio software and associated hardware sales will end on March 4 1994. This will be the last chance to buy any of the radio software products so you are advised to get your orders in quickly while stocks are still available.

For details of last minute bargains send an s.a.e. to Technical Software, Fron, Upper LLandwrog, Caernarfon, Gwynedd LL54 7RF or telephone on (0286) 881886.

Aberystwyth Bring & Buy

The Aberystwyth & **District Amateur** Radio Society are holding a Bring & Buy Sale at the Aberaeron Youth Club on Saturday March 12 1994 Other clubs and individuals are invited to take part and should contact Katy **GW0SFO** on (0545) 580675 before March 7 for more details.

RSGB Presidential Installation 1994

On January 15 1994 at the Forte Crest Hotel in Glasgow the installation ceremony of the 1994 President of the Radio Society of Great Britain, Ian Suart GM4AUP took place.

lan GM4AUP is the youngest ever RSGB President at the age of 39. He has been involved with the Radio Society of Great Britain since 1969 and has been a member on various committees. These have included Chairman of both the Data Communications and Administrative Body Commitees.

And although lan's not Scottish, hailing from Cumbria, he's married to a Scot Linda and works as a broadcasting engineer for National Transcommunications Limited (NTL), formerly the transmission side of the Independent Broadcasting Authority. Ian leads the RSGB into 1994 as the 60th President in the society's 80th year.

Ian Suart GM4AUP 1994 President of the Radio Society of Great Britain (photo courtesy of the RSGB)





New Audio Filter

Waters & Stanton have recently added a new audio filter to their range. The W9GR DSP audio filter uses an LMS algorithm which works on correlation or repetitiveness and samples the audio signal at regular intervals. The manufacturers claim that the W9GR can transform difficult s.s.b. and c.w. reception.

Any signals which are correlated from one sample to the next are regarded as being speech and are then passed to the audio output. Noise, static and other forms of interference which cannot be correlated are classed by the filter as being unwanted and are

therefore rejected by the filter. For c.w. operation the filter uses narrow band-pass filtering with bandwidths of 200, 100 and 30Hz. There are also filter positions for use with h.f., Packet, RTTY and SSTV

The W9GR DSP audio filter operates from a 12V supply at 250mA and gives an audio output of 2W/ into 80

For more information on the W9GR DSP audio filter **contact Waters & Stanton** Electronics, 22 Main Road, Hockley, Essex SS5 4QS. Tel: (0702) 206835 who can supply the filter for £299.

Phase Indicator

Alpha Electronics, based in, Greater Manchester have added a new hand-held Phase Sequence Indicator to their range of products.

The Phasetek 800 is powered by a single 9V battery and is housed in a rugged yellow plastics case. The test leads are

fused and are colour coded red, yellow and blue. The indicator operates with an a.c. voltage range of 90 to 660V and has a bandwidth of 40 to 100Hz.

The connection and phase sequence are indicated by a series of four l.e.d.s, when all three green l.e.d.s are lit the sequence is correct. If the red l.e.d. lights this means that there is a phase or connection error

The Phasetek 800 is available for £69.95 including VAT from Alpha Electronics Plc., Units 5 & 6, Linstock Trading Estate, Wigan Road, Atherton, Greater Manchester M29 0QA. Tel: (0942) 873434.

Oops!

1

Practical Wireless would like to apologise to all readers who attempted to complete the Wordsearch competition as featured in the February 1994 issue. E

Unfortunately, the bottom line of the Wordsearch disappeared making it impossible to find the words Birmingham and Valve. Anyone who hasn't already sent in their 0 V entry and wishes to do so is

8

0

1 F

F asked to complete the Wordsearch as far as possible. N Readers can be assured that all entries received will be valid.

U

X

The PW Art Department apologises profusely for any inconvenience caused by our Christmas carelessness. For those who savour value for money, we have therefore included the missing line so that entrants may practice some home-brew if they wish - Art Editor!

Acorn Applications

Steve Hunt G3TXQ of Northampton has recently developed a number of software applications for the Acorn RISCOS range of computers. Applications include a filter designer, a receiver noise figure/intercept point analysis tool, an inductance ready reckoner and a Smith Chart design aid.

More information on the Acorn RISCOS software applications can be obtained by contacting Steve Hunt, 21 Green Street, Milton Malsor, Northampton NN7 3AT. Tel: (0604) 858090 after 7pm.

Price Increase

Chas Miller Editor of The Radiophile has recently notified Practical Wireless of a price increase to The Radiophile subscription charges. With effect from January 1 1994 the prices have increased to £18 (UK) and £23 (overseas) for six issues.

All enquiries regarding The Radiophile should be made to Larkhill, Newport Road, Woodseaves, Stafford, ST20 ONP.

Club Callsign

The International Short Wave League (ISWL) would like PW to remind readers that their club callsign GX4BJC/GX4BJC/P will be active throughout 1994 using a variety of modes and bands.

The club callsign is allocated to a different ISWI member each month and that member uses the call as much as possible during that time. The ISWL hope that this approach will increase the awareness of ISWL to the radio community

ISWL club callsign is entitled to receive a Club Callsign QSL card. The QSL cards will be dispatched on receipt of an incoming QSL or reception report. The QSL manager is Dave Beale GODBX and all QSLs and reception reports should be sent to him direct or via the bureau.

To receive your Club Callsign QSL card send an s.a.e. to Dave Beale GODBX/G-10618, 'Kenwood', London Road, Louth, Lincolnshire LN11 8QH.

Anyone who works the

Timewave Technology

Just as this issue of Practical Wireless was going to press we received an announcement from Nevada Communications of Portsmouth of their appointment as UK distributors for Timewave Technology Inc.

Timewave Technology are an American company who produce two audio digital signal processors. They are designed to dramatically reduce noise, interference and to eliminate heterodynes.

The first of these digital signal processors is the DSP-9 which the manufacturers claim to be an easy to operate filter for use on c.w. and s.s.b. The DSP-9 is available for £169. The second is the DSP-59 multi-mode filter which has over 320 filter variations and is designed for use on RTTY, SSTV, AMTOR, PACTOR, h.f., s.s.b., c.w., a.m. and v.h.f. Nevada can supply the DSP-9 for £299.

More information on the Timewave Technology audio digital signal processors can be obtained from Nevada Communications, 189 London Road, North End, Portsmouth, Hants PO2 9AE. Tel: (0705) 662145.



I'll start this month by continuing the story of how to get the best from your rally visit. **Mike Stott GONEE** had so much good advice that I couldn't fit it all into the last column! So, here's Part 2.

- 7: Haggling on second-hand or used equipment means a whole new ball game, but you need to get three things straight in your mind first.
- A: Will it do the job? by that Mike means is it the correct part, will it fit and has it the same specifications as the part it has to replace.
- B: Look at the general condition, do you think it will work (there is a lot of good looking junk around, so be careful). If you have someone with more experience with you, then use your hand-held CB or amateur radio and call them up, get them to take a look at it. But don't expect them to give you a guarantee, they'll probably advise you on a maximum price to pay.
- C: Is it in the right price range, remember you could have to fix it when you get home. Mike thinks that this is part of the fun of buying junk, but remember with junk and second-hand equipment you most probably won't get any form of guarantee from the seller.

Some of the longer established and more reliable dealers (you can usually recognise them as they are the older ones with grey hair and end up having to sit down about half way through the rally!) will often say if it will not work bring it back at the next rally and they will exchange it. They are the ones you can 'haggle' with as they come from an age when amateur radio was 'true Ham radio' and they bought junk by the ton to resell to amateurs.

8: Don't act too keen! This is a signal to the dealer that you want it at any cost and that's what it will be. If he sees this, back off and say it's OK, then go and look at another stand. Don't leave it too long as the bargain that you have found could be spotted and picked up by someone else. So, if you have it in your hand when asking the price, put it down at the back of the pile and maybe look at something else and put this on the top to protect your find. Then you can move away and have a think about it or get advice.

Elaine Richards G4LFM, PO Box 1863, Ringwood, Hants BH24 3XD.

all

Getting it home! Now you have made your purchase, did you think how to get it home? A 100kg old valved receiver will take a bit of getting to the car park or train station three miles down the road! And what happens when you get it home? In the past Mike has left equipment out in the garden until it could be brought in under the cover of darkness. But just spare a thought for what Mum, Dad, wife, girlfriend, etc., is going to say when they see it!

Many thanks to Mike for his advice, I hope you can see that rallies can be a lot of fun and are well worth taking the time to attend. I'll be taking a light-hearted look at some other aspects of amateur radio with Mike as the month's go by.

Money And Books

As you are reading this after the chaos of Christmas, money will probably not be in plentiful supply - most of the bills from December seem to come home to roost about now. I recently received a helpful letter from J. C. James in Cheshire with some advice on how to obtain technical books from unusual sources.

Mr James gave me an impressive list of the books he has bought in the last year from collector's markets for as little as 10p! A couple of the eleven titles he mentions are *Principles of Electronics* by H. Buckingham and E. M. Price (1964) and *Wireless for Beginners* by C. L. Boltz (1964) and both are well worth reading. I used these way back in my college days.

Some of the technical books you find in secondhand shops aren't very new, but the basics and principles of electronics haven't changed much, technology has just moved on a bit farther that's all. You could also try your local book shop, I know my local one has a very good second-hand section that can produce some interesting titles. I would be interested to hear from readers who have been able to find interesting radio and electronic books cheaply, perhaps car boot sales and jumble sales are worth trying. Drop me a line and let me know.

Packet Expensive

Last month I mentioned Stephen Clayton 2E1CFC, who said he'd like to try packet but it's too expensive to get a Terminal Node Controller (TNC) at the moment.

Is there anyone out there who's got a TNC surplus to requirements that they'd be willing to donate or sell very cheaply to get a youngster like Stephen started?

In fact, have any of our experienced amateurs got equipment that they don't use anymore that could be given or sold cheaply to a youngster just starting out. If you fit into either of the categories, drop me a line and let's see if we can put people together.

It would be interesting to see what the youngsters think of the new modes or bands as they try them out. I'm having a turn-out of the shack to see what I can unearth to start the ball rolling.

The Alinco DJ-480 430MHz Hand-Held Transceiver

Also this month, the Editor very kindly has given me an extra page. This is so I can try out the Alinco DJ-480 430MHz band hand-held transceiver and give you a quick user's point-of-view.

If you're looking for a new transceiver you'd do well to take a close look at this set from Waters and Stanton. The DJ-480 is a really neat and easy-to-use unit that's designed with the newcomer in mind. Despite this, it has top quality performance and will no doubt appeal to all.


The first thing that impressed me was the brilliant styling. The finish is a sort of semi-matt dark grey Fig. 1: The Alinco DJ-480 430MHz handheld transceiver.



that was very comfortable to the touch and was not as slippery as some of the rigs I've seen recently. Because this model doesn't include a keypad, the main panel layout was very straightforward and that's why I thought it was easy-to-use.

As you can see from Fig. 1, the DJ-480 is very nicely sculptured and I found that it fitted very comfortably into my hand. The only snag with this sophisticated design is that it is designed to be held in the left-hand leaving the right-hand free to operate the controls. While this is fine for most of us, left-handed people may find operation not quite so comfortable. This is not a problem exclusive to the DJ-480 as most modern handhelds follow this, so I suppose that left-handed people just get clever at using a radio the wrong way round!

The manual for the DJ-480 is also well worth a mention as it was all in English. So you won't have to wade through half a dozen other languages to find the right section!



Full Features

As you may have guessed from the model number, the DJ-480 is designed for use on the 430MHz amateur band. So it has a full set of features to give simplex and repeater operation.

When in use, the operating frequency is shown on the very clear liquid crystal dislay on the front panel. This display was used to show all sorts of things from transmitter power through to the memory channel.

Without a key-pad, setting the frequency is done using a knob on the top panel. This has about twenty click stops per turn with each click changing the frequency up or down by a pre-set step. These steps can be set to 5, 10, 12.5, 20 or 25kHz so you can tune through the band either slowly or quickly depending on what you feel like. Although the DJ-480 is

Although the DJ-480 is designed to cover the 430-440MHz amateur band the frequency range can be extended to 410-465MHz by pressing the **FUNCTION** and **LAMP** buttons at switch-on. Actually, the review model's coverage extended from 400 to 520MHz!

For rapid tuning across such a wide band it's best to change the tuning steps to 1MHz by pressing and holding the **FUNCTION** button. There was also a useful **SCAN** button that set the receiver automatically scanning up or down through the frequency range. This will appeal to those who like to scan around the u.h.f. bands looking for interesting transmissions!

To help you remember all those favourite frequencies, the DJ-480 has 10 channel programmable memories. As well as the operating frequency, these memories hold the transmit off-set that's needed when working through repeaters.

As I mentioned earlier, the transmitter section includes all the features required by a modern transceiver. These include a high/low power setting, variable off-set for repeaters and tone burst.

When buying a new

transceiver it's always important to check just how much you're getting for your money. With the DJ-480 you get a 700mA/h NiCad battery pack complete with a complimentary 240V a.c. charger plus a belt clip, wrist strap and compact helical antenna. In simple terms you have all you need to get on the air but you will have to wait for the NiCad to charge-up! which didn't take long once I'd found my two-pin adaptor.

Range Of Accessories

As the DJ-480 is part of a much larger range of transceivers, you have access to a wide range of accessories. You can buy additional battery packs if you're keen on portable operation. These accessories include a high power 12V unit and a long life 7.2V battery.

If you prefer to use dry batteries or use your own AA size NiCads you can buy the EDH-11 battery pack. You can even get a quick charger if you get fed up with the 14 hours needed for the standard charger. For those wanting mobile operation there's a separate mobile mount available.

Now to the important bit, the cost. Waters and Stanton tell me that you can buy this little radio complete for £259. The prices of radio has certainly changed since I bought my IC-2E when I was first licensed, you can't imagine how expensive a 430MHz rig was in those days!

I haven't bothered with all the technical specifications. As if you're really interested, a glossy brouchure from the dealer can give you all you can want to know without wasting valuable space here.

I liked the look and feel of this little hand-held and that's a big part of the decision when you're trying to choose a rig to suit. Probably if you have very large hands you won't like the smallness of the set, but many Novices will either be ladies or youngsters and we're not condemed with that problem! My thanks go to Waters

A Stanton Electronics, 22 Main Road, Hockley, Essex SS5 40S. Tel: (0702) 206835 for the loan of the DJ-480.

Don't Forget

Finally don't forget to keep sending me your letters with your questions, together with any hints and tips you'd like to pass on to other keen Novices. Cheerio for now.



Novice Ned says "Don't forget to take notes and compare prices at rallies"!

Practical Wireless Dealers

All the radio dealers listed here stock current copies of *Practical Wireless* Magazine.

Alyntronics 129 Chillingham Road Newcastle-Upon-Tyne NE6 5X1

Amdat 4 Northville Road Northville Bristol BS7 0RG

Amateur Electronics Holdings 45 Johnston Street Blackburn BB2 1EF

Amateur Radio Communications 38 Bridge Street Newton Le Willows Merseyside WA12 9BA

Arrow Electronics Unit 17 6 Harmony Row Govan Cross Glasgow GH1 3BA

BBC Bush House World Service Shop The Strand London WC2 4PH

Bredhurst Electronics High Street Haywards Heath West Sussex RH17 6BH

Cirkit Holdings Park Lane Broxbourne Herts EN 10 7NQ

Electronics Equipment Bank 323 Mill Street Vienna VA 22180 USA Haydon Communications 132 High Street Edgware Middlesex HA8 7EI

Martin Lynch 140/42 Northfield Avenue Ealing London W13 9SB

PMR Industrial Estate Gwaelod-y-Garth Cardiff CF4 8JN

Radio Place 5675a Power Inn Road Sacramento CA95824 USA

Skywave Marine Slades Road St Austell Cornwall PL25 4HG

The Short Wave Centre 95 Colindeep Lane Sprowston Norwich NR7 8EQ

J Townsend PO Box 415 Pierceton IN 46562 USA

Ward Electronics 422 Bromford Road Ward End Birmingham B8 2EX

Waters & Stanton 22 Main Road Hockley Essex SS5 4QS

Antrim

Carrickfergus AG. Tuesdays, 7pm. Downshire Secondary School, Downshire Road, Carrickfergus.GI0JOF on (0960) 351807.

Avon

Shirehampton ARC. Fridays. February 11 -Neural Networks, March 4 - Wonderful World Of Weather Satellites. Ron Ford on (0272) 770504.

Bedfordshire

Shefford & DARS. Thursdays, 8pm. Church Hall, Ampthill Road, Shefford, Bedfordshire. February 10 - Top Band OF by Stewart G3RXQ, 17th - Members Activity Night, 24th -AGM, March 3 - Members Activity Night. Paul G1GSN on (0462) 700618.

Berkshire

Maidonhead & DARC. The Red Cross Hall, The Crescent, Maidenhead, 7.45pm. February 15 - Space The Risk Business by Geoff Hall, March 3 - Quiz with Reading DARC. Neil G8XYN on (0628) 25952.

Newbury & DARS. 4th Wednesdays, 7.30pm. Bucklebury Memorial Hall, February 23 -Junk Sale, Norman on (0635) 863310.

Buckinghamshire

Aylesbury Vale RS. 1st & 3rd Wednesdays, 8pm, Village Hall at Hardwick. February 16 -Talk by Richard Biltcliffe, March 2 - Quiz with Chesham & DARS at Chesham. Martyn G4XZJ on (0296) 81097.

Cheshire

Mid-Cheshire ARS. Wednesdays, Morse & RAE classes held. Cotebrook Village Hall, Cotebrook, nr. Northwich, Cheshire. February 16 - Pancake Night, 23rd - Video Night, March 2 - On Air/Construction Night, 9th -Talk by Bob G4UJS of the Northern Lights Contest Gorup. Mike Baguley G7LOD on (6666) 331210.

Stockport RS. 2nd & 4th Wednesdays, 7.45pm, Room 14, Dialstone Centre, Lisburne Lane, Offerton, Stockport, Cheshire. February 11 - Packet Radio by G3SHF, 25th - Computer Hardware/Software by Fistec Ltd, March 4 -Q & A On Radio & Computers, 9th - Amateur Satellites by Neville Paul G3AUB. Jim France G3KAF on 061-439 4952.

Derbyshire

Buxton Radio Amateurs. Lee Wood Hotel, Buxton, 8pm. February 22 - QSL Card Night, March 8 - Construction Night, Derek Carson G4IHO on (0298) 25506.

Devon

Appledore & DARC (Devon). 3rd Mondays, 7.30pm, Appledore Football Clubroom. February 21 - Satellite Communication by Dennis Kitchen GOFCL. Reg Lyddon G4ETJ, 0THR on (0237) 477301.

Exeter ARS. 2nd Mondays, 8pm. The Moose International Centre, Blackboy Road, Exeter. February 14 - Skittles Evening. Ray Donno on (0392) 78710.

Plymouth RC. Tuesdays, 6.30pm RAE class, 7.30pm Morse class, 8pm club activities. (As from June for the summer, meetings will be fortnightly). The Basement, The Royal Fleet Club, Devonport. F. P. Russell G7LUL, 63 Fleet Street, Keyham, Plymouth PL2 2BU on (0752) 563222.

Torbay ARS. Fridays, 7.30pm. ECC Social Club, Highweek, Newton Abbot. February 18 -AGM. W. Hipwell G3HTX on (0803) 526762.

Dorset

Bournemouth RS. 1st & 3rd Fridays, 8pm. Kinson Community Centre, Pelhams Park, Millhams Lane, Kinson, Bournemouth. February 18 - G3TD2 Phasing Transceiver Construction by Malcolm GOUCX, March 1 -Committee Meeting, 3rd - 7th Annual Sale Planning, Lan G2BDV on (0202) 886887.

Poole RAS. 2nd Fridays, 7pm. Lady Russell-Coates House, Lower Constitution Hill Site, Bournemouth & Poole College of FE. February 11 - Owen On Oil, A talk about the oil industry by Owen GOSOH, March 11 - Final Steps In A Simple Transceiver by GITEX. Vernon Cotton G3BCI on 0202) 760231.

South Dorset RS. 1st Tuesdays, 7.30pm. Wessex Lounge of Weymouth Football Club. March 1 - Annual Members Bring, Buy & Barter. Mike Lenzi G7HNY on (0305) 773860.

Down

Bangor & DARS. 1st Fridays, 8pm. Bangor Technical College, Room A13. March 4 -Basic Computing by Gordon McBriar Gl6FZI. Keith Gl0SSA on (0247) 883315.

Durham

Bishop Auckland RAC. Thursdays. Novice classes & City & Guilds classes for RAE A & B examinations. Village Hall, rear of 1 High Road, Stanley, Crook, Co. Durham DL15 9SN. Mike Shield GOPRQ on (0388) 766264.

East Sussex

Crowborough & DARS. Thursdays, 8pm. Plough & Horses, Crowborough. February 24 - Antenna Design in Miniature by Eric G3TXZ. Michael Smith G6UUO on (0892) 661807.

East Yorkshire

North Ferriby United ARS. Fridays, 8pm. North Ferriby Utd., FC Social Club, Church Road, North Ferriby, East Yorkshire. February 11 - On The Air Night, 18th - Members Problems And Tips, 25th - AGM. Frank Lee G3YCC on (0482) 650410.

Essex

Braintree & DARS. 1st & 3rd Mondays, 8pm. The Clubhouse, Braintree Hockey Club, Church Street, Bocking, February 14 - Club Net, 21st - Sausage & Mash Dinner, 28th -Club Net, J. F. Button G1W00 c/o G4JXG, 88 Coldnailhurst Avenue, Braintree, Essex CM7 5PY or Publicity Secretary on (0376) 327431.

Colchester RA. Colchester Institute, Sheepen Road, Colchester. HF Construction by Peter GODZB, 24th - Rallies And Practical Wireless by Rob Mannion G3XFD, March 10 - HF Construction by Peter G0DZB.Trevor Bradbeer G70WC on (0206) 764034.

Vange ARS. Thursdays, 8pm. Barnstaple Community Centre, Long Riding, Basildon, Essex. February 10 - Aerials-Noise Phasing by Robin G3JW0, 17th - Home Brew Hints & Tips, 24th - AGM, March 3 - Junk Sale. Doris on (0268) 552606.

Fife

Dunfermline & DARC. Thursdays, 7.30pm. Former RAF Station, Outh Muir located by the A823 Dunfermline to Crief Road. February 10 -HF Operating Evening, 17th - Moonbounco by David Anderson GM4JJJ, 24th - Construction Evening, March 3 - Ten-Tec Night.

Greater London

Acton, Brentford & Chiswick ARC. 3rd Tuesdays, 7.30pm. Chiswick Town Hall, Heathfield Terrace, London W4. February 15 -Kit Building For Beginners. Colm Mulvany GOJRY on 081-749 9972.

Clifton ARS. Kidbrooke House Community Centre, Room 9, 90 Mycenae Road, Blackheath SE3 7SE. February 11 - What's In A Computer?, 25th - Film Evening. Keith Lewis on 081-859 7630.

Cray Valley RS. 1st & 3rd Thursdays, 8pm. Progress Hall, Admiral Seymour Road, Eitham SE9. February 17 - Penguin Night VP8SSI by Bob Treacher, March 3 - Annual Construction Contest. Bob Treacheron 081-850 1386.

Crystal Palace & DRC. 3rd Saturdays, 7.30pm. All Saints Parish Rooms, Beulah Hill, London SE19 (opposite junc. Grange Road). February 19 - AGM and Construction Contest. Wilf Taylor G3DSC on 081-699 5732 or Bob Burns G300U on (0737) 552170.

Edgware & DRS. Watling Community Centre, 145 Drange Hill Road, Burnt Oak, 8pm. February 10 - WAB by Rob Snar G40BE, 24th - Morse Training Evening/On The Air, March 10 - AMTOR by Hank Kay G0FAB. Rod Bishop G0SQL on 081- 204 1868.

Loughton & DARS. Room 12 of Loughton Hall, 7.45pm, February 18 - Meccano- Its History And Present Popularity by Alan Curtis, March 4 - Packet Radio Update by John Ray G8DZH. John Ray G8DZH on 081-508 3434.

Silverthorn RC. Fridays, 7.30pm. The Chingford Community & Adult Education Centre, Friday Hill House, Simmons Lane, Chingford, London E4 6JH. February 11 -Night On The Air/Social, 18th - Preparation For Thinking Day On The Air, 25th - Night On The Air, March 4 - Preparation For RSGB London Amateur Radio & Computer Exhibition. Andrew Mowbray GOLWS on 081-529 4489 between 5.30 & 6.30pm weekdays only.

Southgate ARC. 2nd & 4th Thursdays, 8pm. Winchmore Hill Cricket Club Pavilion, Firs Lane, Winchmore Hill, London N21. February 10 - Introduction Into 24cms ATC by Adrian Hurt GOOJY, 24th - Radio On The Air. Brian Shelton GOMEE on 081-360 2453.

Greater Manchester

Rochdale & DARS. Mondays, 8pm. The Cemetery Hotel, 470 Bury Road, Rochdale, Lancs. February 21 - Talk by Rev. George Dobbs 63RJ.V. Brian on 061-653 8316 or Dave (0706) 32502.

Gwynedd

Dragon ARC. 1st & 3rd Mondays, 7.30pm. Four Crosses Hotel, Menai Bridge. February 21 - Talk by Bob Williams GW3CGN, March 7 - Technical Demonstration by Geoff Spencer GW4DRR. Tony Rees GW0FMQ on (0248) 600963.

Hampshire

Itchen Valley RC. 2nd & 4th Fridays, 7.30pm. Scout Hut, Brickfield Lane, Chandlers Ford. February 12 - Open Meeting & Natter Night, 25th - Visit from Rob Mannion G3XFD Editor of *Practical Wireless*. Les Kennard G3ABA on (0703) 732997. The Three Counties ARC. Every other Wednesday, 8pm. Railway Hotel, Liphook Hampshire. February 16 - History Of Dunsfold Aerodrome by Paul McCue, March 2-RAYNET by Bob Bloodworth G4VWP. Tom Mine on (0428) 606298.

Hereford & Worcester

Bromsgrove ARS. 2nd & 4th Tuesdays, 8pm. Lickey End Social Club, Alcester Road, Burcot, Bromsgrove. February 22 - RSGB Night, March 8 - RA Relief Expeditions by G Dellbridge G0PMF. Mr B. Taylor G0TPG en (0527) 542266.

Hertfordshire

Dacorum AR & TS. 1st (informal) & 3rd (formal) Tuesdays, 8pm. The Heath Park, Cotterells, Hemel Hempstead. February 15 -Amateur Radio Licensing by Stephen Harding G4JGS. Nicholas Camp G7KFG. 48 Northfield Road, Harpenden, Herts AL5 5HZ.

Hoddesdon RC. Alternate Thursdays, 8pm. Conservative Club, Rye Road, Hoddesdon, Herts. March 3 - Preparation for London Amateur Radio Show. Roy G4UNL on 081-804 5643.

Stevenage & DARS. Tuesdays, 7.30pm. Stevenage Day Centre, Chells Way, Stevenage. February 15 - Video Evening, 22nd - The 1993 Coast To Coast Walk by Ralph G7HFD. Neil Ravilious 2E1ASZ on (0438) 350882.

Humberside

Goole R & ES. Fridays, 7.30pm. West Park Pavilion, West Park, Goole, last Fridays at the 'Old George Inn', Market Place, Goole. February 11 - HF Listening by Richard Sugden GOGLZ, 18th - Quiz 'Who's Hobby Is It Anyway?', 25th - Social Evening. Steve Price G8VHL on (0405) 769130.

Isle Of Wight

Isle of Wight RS. Unity Hall, Mill Square, Wootton, Isle of Wight PO33 4HS.February 19 - Thinking Day On The Air, 20th - VHF Convention at Sandown Park (0983) 872620.

Kent

Bromley & DARS. 3rd Tuesdays, 7.30pm. The Victory Social Club, Kechill Gardens, Hayes, Kent. February 15 - RAYNET by Phil Williams G6AQP. Alan G7GBH on 081-777 0420

Medway AR & TS. Fridays. Tunbury Hall, Catkin Close, Tunbury Avenue, Walderslade, Chatham, Kent. Visitors & new members welcome. February 11 - Construction Contest, 25th - AGM, March 5 - Boxing Contest by Gloria G70VI. Mrs Gloria Ackerley G70VI, 40 Linwood Avenue, Strood, Rochester, Kent ME2 31R. Tel: (0634) 710023.

Lancashire

Fylde ARS. 2nd & 4th Tuesdays, 7.45pm. Blackpool South Shore Lawn Tennis Club, Midgeland Road, South Shore, Blackpool. February 22 - Informal, March 8 -Preparations for NARSA Rally. Eric Fielding G4IHF on (0253) 726685.

Leicestershire

Charnwood AR Contest C. 1st & 3rd Sundays. The Albion, Loughborough. February 20 -Contest Planning, 25th-27th CQWW 160 Contost. Phil on (0509) 232927.

Lincolnshire

Grantham RC. 1st & 3rd Tuesdays, 8pm. Kontak Sports & Social Club, Barrowby Road, Grantham. February 15 - Overcoming EMC Problems by GADUB, March 1 - Club Quiz. John Kirton G8WWJ on (0476) 65743.



Merseyside

Liverpool & DARS. Tuesdays, 8pm. Churchill Club, Church Road, Wavertree, Liverpool. February 15 - Debate-The Place Of The Computer In Amateur Radio, 22nd -Surplus Sale, March 1 -Astronomy by GOMSO, 8th -Club On The Air. Ian Mant G4WWX on 051-722 1178. Norfolk

Fakenham ARC. 1st Tuesdays, 7.30pm. Trinity Church Room, Hempton. March 1 -ATV Demonstration by Mark GOLGJ. Dave G4DCJ on (0485) 528633.

Norfolk ARC. Wednesdays, 7.30pm. University Arms, South Park Avenue, Norwich, February 16 - Science For All by Arnold G3PTB, 23rd - On The Air Night/Construction. Dale Simkin on (0603) 37393.

Nottinghamshire

.

Mansfield ARS. 2nd Mondays, 7.30pm. Polish Catholic Club, off Windmill Lane, Woodhouse Road, Mansfield, February 14 - Are We Being Conned? by Charles G4ZZG. Mary G0NZA on (6623) 755288.

Nottingham ARC. Thursdays, 7.30pm. Sherwood Community Centre, Mansfield Road, Nottingham. February 10 - 144MHz DF Foxhunt Talk by Ed GOINA, 17th - Surplus Equipment Sale, 24th - Construction/Activity Night, March 3 - Forum/On The Air Night, 10th - Tuning The Club's HF Rig & Amplifier by Trevor GOIXR. Simon GOIEG on (GGU2) 507733.

Shropshire

Salop ARS. Thursdays, 8pm. Oak Hotel, Shrewsbury. February 10 - Quiz between SARS & Powys RC, 24th - Demo on FAX/SSTV by Clem GOALV, March 10 - Construction Project Discussions by Terry G8DIQ & Paul G7LRB, Sheila Blumfield GOSST on (0743) 351935.

Somerset

Wincanton ARC. 1st & 3rd Mondays (except Bank Holidays - 2nd & 4th), 7.30pm. The Community Lounge, King Arthur's Community School, Wincanton, Somerset, February 21 -Open Evaning, March 7 - CR100 & CR150 Receivers & Transmitters by George Grisdale G5GZ. Dave G3ZOX on (0963) 34360 or Andy G1FPW on (0747) 51381.

Yeovil ARC. Thursdays. Red Cross H0, Grove Avenue, Yeovil, Somerset. February 10 -Development Of A Ballistic Missile by GSJJ, 17th - Original Semi-Conductor Transmitter by G3MYM, 24th - Club Station On The Air/Committee Meeting. Cedric White G4JBL on (0258) 73845.

South Yorkshire

Sheffield ARC. Mondays 7.30pm. Firth Park Pavilion, Firth Park Road, Sheffield. February 14th - Talk on JOTA, 21st - Operation Of Clubs HF Equipment, 22nd - Ten Pin Bowling, 28th -Packet Station, March 1 - RAYNET, 7th - Inter Club Quiz Round 2. (0742) 446282.

Suffolk

Ipswich RC. February 16 - Antennas by Frank Howe G3FIJ, 23rd - CW Evening, March 2 -Construction Contest, 9th - Social, Mrs S. Elden G8HYE, 124 Larchcroft Road, Ipswich IP1 6PD.

Sudbury & DRA. 1st Tuesdays, 8pm. Wells Hall Old School, Great Conrad, Sudbury, Suffolk. 3rd Tuesdays, 8pm. Five Bells Public House, Bures Road, Great Conrad, Sudbury, Suffolk. February 15 - Natter & Noggin, March 1 - PCB Computer Aided Design by Colin GOPAO. Tony Harman G<Y on (0787) 313212 or G<Y @ GB7NNA.

Please send in all of your 'Club News' items to Donna Vincent at the editorial offices in Broadstone.

Surrey

Dorking & DRS. The Friends Meeting House, South Street, Dorking, 7.45pm.. February 22 -Crime Prevention, March 8 - Informal Evening, John Greenwell G3AEZ on (0306) 631236.

Horsham ARC. Guide Hall, Denne Road, Horsham, West Sussex, 8pm. March 3 -Surplus Equipment Sale. Peter Stevens G8SUI on 0737} 842150.

Surrey RCC. Terra Nova' The Waldrons, Waddon, Croyden, Surrey. February 21 -Natter Night, March 7 - Surplus Sale. Berni G8TB on 081-660 7517.

Sutton & Cheam RS. 3rd Thursdays, 7.30pm. Sutton United Football Club, The Borough Sports Ground, Gander Green Lane, Sutton, Surrey. Natter Nights - 1st Thursdays. February 17 - Construction Contest, March 3 Natter Night. John Puttock G0BWV, 53 Alexandra Avenue, Sutton SM1 2PA.

Wimbledon & DARS. 2nd & last Fridays. St. Andrews Church Hall, Herbert Road, Wimbledon SW19, February 25 - Desert Island Radio George Cripps G3DWW on 081-540 2120.

Tayside

Dundee ARC. Tuesdays, 7pm. College of Further Education, Graham Street, Dundee. March 8 - Construction Night, 15th - Lecture, 22nd - Construction Night, 29th - Lecture. George Millar GM4FSB, 30 Albert Crescent, Newport-on-Tay, Fife DD6 8DT.

Warwickshire

Stratford-Upon-Avon & DRS. 2nd & 4th Mondays, 7.30pm. Home Guard Club, Main Road, Tiddington, Stratford-Upon-Avon, Warwickshire. February 14 - Test Equipment Evening, 28th - Junk Sale. Alan Beasley GOCXJ on (0608) 82495.

West Sussex

Worthing & DARC. Wednesdays 7.30pm. Parish Hall , South Street, Lancing, Worthing, West Sussex. February 16 - Phase Lock Loops by G0SWH, 23rd - Oiscussion Evening, March 2 - Computers, 9th - Club Dinner. G4GPX on (0903) 753893.

West Yorkshire

Halifax & DARS: 1st & 3rd Tuesdays, 7.30pm. February 15 - Junk Sale. David Moss GODLM on (0422) 202306.

Keighley ARS. The Ingrow Cricket Club, Ingrow, Keighley, 8pm. February 10 – Navigation by GOBWY, 17th - Natter Night, 24th - Practical Fractals-A Hands On Electronics Experience by Lance Kean, March 3 - Natter Night, 10th - Local Life Between The Wars by Ian Dewhirst. Kathy Conlon GORLO on (0274) 495222.

Wiltshire

Salisbury R & ES. Tuesdays, 7.30pm. 3rd Salisbury Sea Socut Hut, St Marks Avenue, Salisbury. David Kennedy G7GWF on (0722) 330971.

Trowbridge & DARC. 1st & 3rd Wednesdays, 8pm. Southwick Village Hall, 8pm. February 16 - Natter Night, March 2 - Worked All Britain Awards Group by Ivan G3GKC. Ian G0GRI on (0225) 86459.

Radio Diary

February 13: 3rd Northern Cross Rally is being held at the Rodillian School on the A61 between Leeds and Wakefield (near junction M1/M62). Doors open at 11am, 10.30am for disabled visitors and Bring & Buy. Usual dealers, ample parking, bar & refreshments, Morse test and talk-in on S22. Dave Gray on (0532) 827883.

*February 20: The Great Northern Rally, G-MEX, City Centre, Manchester. All the usual attractions, including free tea and coffee until 10am, cafeteria for hot and cold refreshments, licensed bar, Bring & Buy, Talk-in on 144MHz via GB1GMEX. Admission £1.50, doors open at 10.30, close at 5pm with priority for the disabled. Further information on 061-748 9804.

February 26: Tyneside Amateur Radio society are holding their eighth annual rally at the Temple Park Centre, South Shields. 18,000 sq. feet of floor space, all one level, direct access to the exhibition floor, ample car parking for exhibitors and visitors, comprehensive catering and leisure facilities. Jack GODZG on 091-265 1718.

February 26: The 9th Rainham Radio Rally is being held at a new and larger venue at the Rainham School for Girls, Derwent Way, Rainham, Gillingham, Kent, Junction 4 M42, well signposted. Traders, ample parking, Bring & Buy, refreshments. Admission £1, children under 16 Free, Talk-in on S22. G7JBO on (0634) 365980.

*March 12/13: The London Amateur Radio & Computer Show will be held at the Picketts Lock Centre, Picketts Lock Lane, Edmonton, London N9. Large trade presence, free parking, lectures and disabled facilities. Bring & Buy, special interest groups, talk-in on S22. (0923) 833929.

March 20: Tiverton South West Radio Club are holding their 1994 Mid Oevon Rally at the Pannier Market, Tiverton. Doors open at 10am. Easy access, only minutes from junction 27 on the M5. Excellent free parking, two halls of trade stands, Bring & Buy stall and mobile snack bar. Further displays and full refreshment facilities in the club room bar which is open throughout the day. Talk-in on S22. G4TSW, Mid Devon Rally, PO Box 3, Tiverton, Devon.

*March 20: Norbreck Amateur Radio, Computing & Electronics Exhibition, Norbreck Castle Hotel, Queens Promenade, Blackpool, Lancashire. Extended free car parking with free shuttle service, novice licence details and demonstrations, Bring & Buy, competitions, refreshments, talk-in on S22. Doors open 11am (disabled entry with ramp from 10:45am) close 5pm. Admission £1.50, over-55s £1.00, under-14s free. Peter Denton G6CGF. Tel: 051-630 6790.

March 27: Bournemouth Radio Society are holding their 7th Annual Sale at Kinson Community Centre, Pelhams Park, Milhams Road, Kinson, Bournemouth. Doors open at 10am. Talk-in from G1BRS on S22. Amateur Radio and Computer Traders, clubs and specialised groups. Admission £1 including free raffle ticket. Ian G2BDV 01THR on (0202) 866887.

March 27: Pontefract & DARS are holding their 14th Annual Components Fair & Spring Rally at the Carleton Community Centre, Carleton, Pontefract. Doors open at 11am, 10.30 for disabled. Bring & Buy, traders, bookstall, licensed car and refreshments, Morse tests, tombola, traders, car boot spaces available, admission by prize programme, 3 prizes plus special draw for the ladies. GUNOE, QTHR on (0977) 677006.

April 3: Launceston Amateur Radio Club will be holding its 8th amateur radio rally at Launceston College. Doors open at 10.30am, well known traders, ample parking, RSGB Morse tests on demand (bring two passport photographs). Roy GOIKC on (0409) 221624 or Rodney & Joy on (0566) 775167.

April 4: Centre of England Easter Radio, Satellite, Computer & Electronics Show are holding their show at the Sports Connexion Centre, Learnington Road, Ryton on Dunsmore, Coventry A45/A423. Doors open at 10.30am, admission £1.50, senior citizens, £1.00. Held in two large halls, over 80 traders, Bring & Buy, talk-in on S22, bar and hot food all day, ample parking. Frank Martin G4UMF on (0952) 598173.

April 16: The Spring All Micro Show Radio Rally and Electronics Fair is being held at Bingley Hall, Staffordshire Showground, Weston Road, Stafford (A518 Stafford-Uttoxeter Road) AA signposted from Junction 14 on M6. Doors open 10am, adults E2 on day (advance tickets E1.50), children under 14 free. As usual we are supporting local charity stalls, free parking, licensed bar from 11am, refreshments, meals and a cafeteria. (0473) 272002

April 17: Bury Radio Society will be holding a rally at the Castle Leisure Centre, Bolton St. Bury. Doors open at 11am, 10.30am for disabled visitors. Bring & Buy, talk-in on S22, refreshments and bar available. Laurence on 061-762 9308 evenings.

May 1: The BATC Rally, Sports Connextion, Coventry will be among the largest indoor radio events of 1994 - around 320 trading tables, flea market, outside TV displays etc. Mike Wooding G61QM.

May 2: Dartmoor Radio Rally will be held at Yelverton Memorial Village Hall, Meavy Lane, Yelverton, Devon. Trade stands, Bring & Buy, refreshments etc. Parking, access for disabled, doors open 10.30, talk-in on S22. Ron on (0822) 852586.

May 2: Mid-Cheshire ARS Rally will be held at Civic Hall, Winsford, Cheshire. Doors open at 11am, (10.30am for disabled visitors). £1 entry and free car parking. Dave G4XUV on (0606) 77787.

May & Midland Amateur Radio Society/Drayton Mobile Radio Rally is being held at Drayton Manor Park, Tamworth, Staffs (A4091). Doors open at 10.30am, usual traders, flea market, car boot and club stands. Peter G6DRN on 021-443 1189.

May 8: The 10th Yeovil QRP Convention will be held at the Preston Centre, Yeovil, Somerset. Doors open 9am - 5pm, free car parking. Traders, QRP kits and components plus club Bring & Buy and QRP club stand. Natter area and refreshments. Peter G3CQR, QTHR on (0935) 813054.

May 22: The 37th Northern Mobile Rally will take place at the Flower Show Hall on the Great Yorkshire Show Ground, Harrogate, North Yorkshire. Mike GOMKK. (0423) 507653 evenings or GOMKK @ GB7CYM.

*Practical Wireless and Short Wave Magazine in attendance.

If you're travelling long distances to rallies, it could be worth 'phoning the contact number to check all is well, before setting off.



Yes we've torn up the price list for the London Amateur Radio Show

	FT1000 200 watt HF base station transceiver Dual receiver.	PECIAL SHOW PRICE	and every purchase	FT 1000 Options BPF1, BPF unit for 2nd receiver£79 DVS2 digital voice recorder£179 XF-C, D, E, F, 2nd RX filters each£89
	The ultimate for the serious DXer.		at the show	
2		£3149	WOUL	FT990 FREE
	FT990 Options		you	DVS2
	XF109M SSB 2kHz filter XF455K 250Hz cw filter		get a	
1	SP6 external L/S	£120	free	8 0 0 0 C C C C
		1 .	entry	0
-	11 1 1 1 1 1 2 0 0 0 . sza	ALCES .	to	TS850S Options
al all		PRICES	our	PS52 main PSU£299 SP31 External L/S£77.95
C			daily	DSP100 digital signal unit£499
	TS850S	••	draw	
	•	1.0.		
			for	FT736R Options FEX736/50 6m module£259
	SP SH	ow -	a	FEX736/1.2 1.2GHz module£519
		ICE	Rexon	SP767 external L/S£79
1	3 = 5 5 5 f = 🤍 🥐 5 😽		handi	
	FT736R	£1499		
	FT890 Options			SPECIAL
		£299		PRICES
	YF100- 500Hz cw filter	£69		
	YF101 2.6kHz SSB filter	£89		0 6 6 - 0 100
			뇗	FT890
		1	0 1	FT890
	Packan	e de	als al	so available.
			Contraction of the second	$C = \pounds 7.50$ $D = \pounds 12.50$ $E = \pounds 16.50$
	2 year warranty on Showroom + Mail order 0703	all new Yae 251549 HQ	e <mark>su, Icom an</mark> showroom h	d Kenwood Transceivers. nours 9.30–5 weekdays 9–1pm Sat
Access			NAME OF TAXABLE PARTY.	y 9am - 5pm (0703) 254247 Est., Eastleigh, Hants SO5 3BY
Q :	Southampton (0703) 255111		the second se	606 London (ARE) 081 1997 4476
		1		Practical Wireless March 1994

Practical Wireless, March 1994

He

THE LONDON BARGAIN STORE

And SMC will match any genuine offer on Icom, Kenwood and Yaesu transceivers and give you a 2 year warranty "not just the manufacturers guarantee". That's twice as much peace of mind than offered by other dealers!!



The Yaesu FT-840 HF Transceiver





The FT-840 is one of the latest h.f. transceivers from Yaesu. It is the baby brother of the Yaesu FT family of h.f. transceivers.

The FT-840 is a compact unit with two v.f.o.s and 100 memories that has general coverage receive and 100W p.e.p. output on the amateur bands.

In standard form the FT-840 operates in c.w., s.s.b. and a.m. modes with f.m., including repeater shift, as an optional extra. It has a speech processor as standard. Narrow band filters for a.m. and c.w. can be added.

The FT-840 is supplied with a power lead, spare fuse, 40-page operating manual, and the MH-1B8 fist microphone. Supplied with the manual is a separate circuit diagram and a colourful world prefix map.

Power requirement of the FT-840 is 13.8V d.c. at a maximum of 20A. For the review I was supplied with the matching Yaesu FP-800 power supply.

Same Size

The FP-800 power supply unit is the same size as the FT-840 itself, and has a forward facing extension speaker. The p.s.u. is fitted with the lead to power the FT-840, and the supplied extension speaker connecting lead.

The 13.8V output from the p.s.u. is also available via two screw terminals on the rear panel. The mains voltage input to the FP-800 unit is through an IEC connector.

The mains lead on the unit supplied to me had moulded on plugs fitted at both ends. Unfortunately, the lead is fitted with a European Schuko plug, not the standard UK 13A three-pin plug.

Rather than chop the supplied connecting lead about, 1 used a redundant kettle lead with UK 13A plug fitted. Surely Yaesu know what type of plugs are used in the UK? I wondered briefly about the warranty implications of using the wrong or modified lead.

Audio quality from the forward facing extension speaker is obviously better than from the transceiver's small internal top facing speaker, but not by a wide Clive Hardy G4SLU takes a look at one of the latest products from the Yaesu range, the FT-840 transceiver, its associated power supply and automatic antenna tuning unit.

margin. Sometimes the clarity of communications quality speech is improved by the greater treble response of the internal speaker.

Automatic Antenna Tuning

The FC-10 fully automatic antenna tuning unit is the same depth and height as the FT-840 transceiver, but half the width. The automatic a.t.u. is controlled from the FT-840, and it was connected for most of the time to my trapped dipole antenna.

With the FP-800, FT-840, and FC-10 combination connected together the first task was to set up the FC-10. There are 10 memories which store the FC-10 setting for each band, with two memories allocated to the 28MHz band.

Two buttons on the FT-840 control the FC-10. The TUNER button switches the FC-10 in and out of circuit with the status indicated on the display.

Pressing the START button initiates the FC-10 automatic a.t.u. to start matching the antenna system to the transceiver's output. Unless the mismatch is greater than the FC-10 can cope with, it takes only a few seconds for the automatic a.t.u. to select its settings and store them in the memory.

If the FC-10 fails to match the antenna system after 30 seconds it gives up and the display shows HI-SWR. Once the FC-10 has been set up on a band it returns to those settings each time the band is selected, and then makes minor adjustments to its settings for the actual frequency selected.

Whilst the FC-10 automatic a.t.u. is setting itself WAIT is shown on the display. During band and frequency changes the setting takes only a fraction of a second. You would have to be very fast on the p.t.t. to transmit before it had set itself!

During the review period the FC-10 managed with ease to match my five band non WARC trap dipole to all 10 amateur bands. The unit had similar success matching my 40m long wire antenna with its associated central heating piping counterpoise.

To prevent heat build up inside the FC-10 there's an internal side ventilation fan which cuts in automatically. The fan is apparently triggered by particular FC-10 settings, rather than any actual rise in temperature.

The Transceiver

Now it's time to look at the transceiver itself. On taking it out of the box the FT-840 appeared to be a radio that could be driven without reference to the manual. Despite this, it's obviously always a good idea to read the manual.

I did read all the manual eventually. It's all in English and includes helpful step-by-step guides to explain several of the operating procedures.

However, operating amateur radio equipment for the first time without reading the manual, seems to have become an accepted way of assessing a radio's user friendliness. And in this respect the FT-840 scores well.

A transceiver that's easy to use doesn't distract the operator from the main purpose. That of course, is sending and receiving information!

Well Laid Out

The front panel on the FT-840 is well laid out and the basic function of each control is clearly marked. The large liquid crystal display (l.c.d.) is back lit orange and is very clear.

As well as frequency the l.c.d. display also shows mode, memory channel, and other status information. Next to it on the left is the moving coil combined S, power, and ALC (automatic level control) meter.

To the left of the tuning knob are found the main receiver and all the transmitter controls. To the right are the band and v.f.o. switching buttons, plus the i.f. shift and receiver incremental tune controls (r.i.t.).

On the FT-840 the receiver incremental tune is labelled CLAR, for clarifier. The memory select, scan, and FC-10 control buttons are to the right of the display.

One revolution of the main tuning knob produces 500 tuning steps. In s.s.b. mode the rate is 10, or 100Hz per step.

The FAST button selects the rate. In a.m. and f.m. modes both rates are increased ten fold.

The rear panel has a total of 16 controls or connections. Apart from the usual antenna, d.c., key, earth, and p.t.t. connections there are also four mini DIN sockets.

The DIN sockets comprise one each for two of the models of automatic a.t.u. usable with the FT-840, one to control the FL-7000 linear or FC-1000 ATU, and a CAT socket.

The controls adjust the side tone level, semi break-in timing, and speech processor compression. Other sockets are for p.t.t., external ALC input, constant level a.f. output, and a 200mA output 13.8V d.c. supply.

Ordinary Memories

There are 90 ordinary memories which store frequency, mode, split frequency if required, etc. And it is very simple to transfer data to and from these memories.

Programming the ten band search memories is a little more difficult. This was the only area of operating the FT-840 that caused me to dive for the manual.

It's not that the process of programming the band search memories was particularly complex. But it took a couple of readings and several attempts to crack the system.

The suggested use of the band search memories is to scan each amateur band, as each memory can be programmed with an lower and upper limit, e.g. 7.000 and 7.100MHz. Other than storing one or two net frequencies perhaps, I don't think the memory functions are that useful.

Serious contest operators may disagree. But I feel that the FT-840 is a 'bread and butter' radio which they probably wouldn't use.

I suspect that 10 ordinary memories alone would suffice most FT-840 owners. After a couple of days I found I wasn't using any of the memory functions.

Scan Facility

The scan facility on the Yaesu FT-840 permits scanning of either the memories or the v.f.o. frequency. Operated from the front panel the VFO SCAN is only in one direction - upwards.

The scan rate on the FT-840 is adjustable from 1 to 200 tuning steps a second, but it defaults to 10. Personally, I would trade the VFO SCAN for non locking Up/Down tuning buttons on the front panel. It would save a lot of twiddling of the main tuning knob to get around the band.

There are **Up/Down** buttons on the microphone which act as scan buttons in **VFO** mode if pressed other than momentarily. In memory mode they are duplication of the memory **Up/Down** buttons on the front panel. Various operating settings can be selected by holding down one or other of the front panel buttons when switching the radio on. The list is too long to include here, but examples are beeper enable/clisable and last digit (10 Hertz) display/hide.

Extras Available

Apart from the FP-800 p.s.u. and FC-10 automatic a.t.u., several other extras are available. These include the FC-800 remote automatic a.t.u., recommended for mobile installations. There's also

an external loudspeaker with audio filtering, and a more stable (±2ppm against ±10ppm) master oscillator.

The higher stability master oscillator v.f.o. is probably necessary for some data modes. However, I only used the FT-840 for speech modes and no stability problems were encountered.

An interface is available to facilitate operation of the FT-840 by external computer. But the manual points out that Yaesu are unable to supply any suitable software, and half a page is devoted to the RFI problems likely to be encountered when a computer and h.f. radio are in close proximity.

Equipment Assessment

Unless a piece of equipment is thoroughly examined on the test bench, any assessment of performance is purely subjective. I have no doubt that the FT-840 conforms fully to its technical specification.

The FT-840's receiver did all that I expected it to, and travelled the globe via the antenna socket Simply put, it does the job!

Don't take my comments as a lack of enthusiasm for the FT-840. I like the transceiver. Although not bristling with controls the FT-840 has all the essentials.

On receive, the 12dB attenuator and **IF SHIFT** controls make life easier when the bands get crowded. The squelch only really becomes necessary if f.m. is fitted, which it wasn't on the review model. A pity, as






Fig. 1: Internal view of the Yaesu FT-840 transceiver

Fig. 2: Internal view of the Yaesu FP-800 power supply unit.



Practical Wireless, March 1994



Frequency Mode (b.w.)	150 to 250kHz	250 to 500kHz	500kHz to 1.8MHz	1.8 to 30MHz
s.s.b./c.w. (2.4kHz)	<5µV	<2µV	<1µV	<0.25µV
Measured	<2µV	<1µV	<.25µV	<0.12µV
a.m. (6kHz)	<40µV	<16µV	<8µV	<1µV
Measured	<10µV	<2µV	<2µ∨	<1µV
f.m. (8kHz)				<0.25µV

28MHz f.m. can be interesting.

No adverse comments were passed on the transmitted audio quality by other stations, so all was well there. Incidentally, the characteristics of the transmitted audio can be waried slightly to suit the operator's voice.

The variation of transmitted audio characteristics can be achieved by a switch on the rear of the microphone. This reduces its response to frequencies below 1500Hz. Additionally, the speech processor does give that little extra 'bite' which can be useful.

I found that the FT-840 is straight forward to operate, particularly with the automatic a.t.u. It would make an ideal first h.f. radio for someone wanting a new, but less expensive transceiver. Its price and performance should put it into quite a few shacks.

Summing Up

In summing up, at the end of the day I'll 'put it in a nutshell' so to speak. I think the FT-840 is a neat box of tricks that performs all the usual repertoire of gymnastic feats I've come to expect from a modern transceiver.

for £299 and the FC-10 for £299.

Get me my cheque book, I want one! Any discount for cash?

Specifications

100kHz - 30MHz (1)

(1)

f.m. (F3E)

-10 to +50°C

13.5V (±10%)

1.8 - 29.7MHz (No transmit outside amateur band edges)

±10ppm (±2ppm 0 - 40°C)

s.s.b./c.w. 10/100Hz () a.m./f.m. 100HZ/1kHz ()

1.2A (max) on receive () 20A (max) on transmit

100W (p.e.p.) adjustable (25W

>50dB below peak output (✔) >45dB on 10/18MHz bands (✔) >50dB (unwanted sideband) (4)

47,055 (1st), 8.215MHz (2nd)

238x93x243mm (WHD)

Approx 4.5kg ()

Carrier on a.m.) (

±2.5kHz (not checked)

dual conversion superheterodyne

(455kHz f.m. only)

s.s.b./a.m., see table

<2uV or better (V)

distortion (V)

f.m. 0.2µV (1.8-30MHz)

>60dB (1.8-30MHz) ()

>70dB (1.8-30MHz) ()

1.5W (4Ω load) @<10%

4 - 8Ω loudspeakers

±1.2kHz

±2.5kHz

50Ω (SO239 socket)

Sideband J3E (u.s.b./l.s.b.) , c.w. (A1A), a.m. (A3E), Optional

General Frequency ranges Receiver Transmitter

Frequency stability Modes

Tuning Steps

Antenna impedance Operating temperature Power supply

Dimensions Weight

Transmitter Power output

Spurious radiation

FM deviation

Receiver

IF Frequencies

IF shift Clarifier Sensitivity

Squelch sensitivity IF rejection Image rejection Audio output

What the () means!

When we have a rig in for review in *PW*, we check the rig on our test equipment to see how well it measures up to the manufacturer's quoted specification. The specification figures we feel are important to you, the reader, we checkout and highlight with our *PW* (\checkmark).

We use a (\checkmark) sign after a measurement figure, to mean that the reviewed rig matched (within measurement limits) the quoted specification. We use a (\checkmark +) sign to means the rig bettered the specification by a good margin. The ultimate accolade is a (\checkmark ++) sign, meaning the margin was excellent. GITEX



My thanks go to Yaesu UK Ltd., Unit 2 Maple Grove Business Centre, Lawrence Road, Hounslow, Middlesex TW4 6DR. Tel: 081-569 4282 for the loan of the FT-840. Yaesu UK ltd. can supply the FT-840 for £879, the FP-800

Practical Wireless, March 1994



ELECTRONICS VALVES **& SEMICONDUCTORS**

most courteous quotation 081-743 0899 Fax: 081-749 3934

Phone for a

We are one of the largest stockists of valves etc, in the U.K.

COLOMOR (ELECTRONICS) LTD.

170 GOLDHAWK ROAD LONDON W12 8HJ



40m YEOVIL converter - new or refront - TCVR can now do CW and SSB on 20, 40, and 80m	£25
 DIGITAL COUPTER – 5 digit kHz and MHz to 60+ MHz – 2 channels, add or subtract – for DC or superhet rigs (any IF) or as test gear 	£49
• TINY TIM - simple 80m phone TCVR now available	£75
CONSTRUCTION CLUB for kit stage payments and HOT IRON newsletter	£5
SAE for details to:	
Walford Electronics, Upton Bridge Farm, Long S	utton,
Langport, Somerset TA10 9NJ. Tel 0458 24	1224

	PC KITS and PC BITS
SOME EXAMPLES OF KITS:- (Single floppy, no display)	33MHz 3865X - £240 40MHz 386DX40 - £300 33.MHz, 4Mb Local Bus 486 - £.650 Wide variety of display cards, monitors and hard drives to add to basic kits. Kits include full assembly instructions, many configurations available to your exact specification or incorporating your own parts
Display Adaptors - MGA - 18.00, CG Controllers and I/O - Range of Floppy, IDE, systems with BIOS that do not support IDE dr Power Supplies - Just about every shape and Plus express power supply in	uding rack-mount e.g. De-Euxe Desktop with 230W PSU, full Rafe shielding - 85.00, Full Size AT Case - 65.00 3A - 20.00, EGA - 25.00, Range of VGA cards from 256K to 2Mb for every requirement and budge MFM, RLL, SCSI, ESDI controllers for 8-bit, 16-bit, EISA and Local Bus, e.g. AT IDE Controller with BIOS(fi rives) - 50.00, VESA Local-Bus IDE controller - 50.00, MFM/RLL - 31.00(XT) or 45.00 (AT), 4-floppy - 32.00 power range e.g. 200W Standard - 42.00, 150W XT - 40.00, 200W L_50.00, 220W Large Tower or full size AT 65.00 repairs for only 50.00 (e.g. most Dell, Compaq, Opus, Tandon etc PSUs) PSU and motherboard) 386SX-33 - 130.00, 386DX=40= 190,00, 486DLC40VL - 340.00
Contraction of the second s	wriation. Credit Cards accepted, Public Sector P.O.s.accepted (with small surcharge). Goods supplied subject to our standard terms and conditions.

Single Band Receiver



RECEIVER KITS

TRF3 Shortwave Broadcast TRF receiver for AM/SSB/CW, 5.7 to 12.8MHz. Complete electronics kit plus Hardware Pack: £41.40 DcRx Single Band SSB/CW for 80, 40, 20M amateur bands or 5.45MHz HF Air.

Complete kit with HA80R Hardware Pack and DCS2 "S Meter": £57.70 DXR10 Three band 10,12 & 15M SSB/CW complete kit with HA10R Hardware Pack and

DCS2 "S Meter": £64.30 ms are also available with assembled PCB modules, and as basic electronics kits without the hardware

ACCES	SORY KITS optional hardware packs also available	Kit	Assembled PCB
AP3	Automatic Speech Processor	£16.80	£24.90
DFD4	Add-on Digital Read-out for superhet radios	£49.90	£69.90
CTU30	ATU covers all HF bands + 6M for receiving or 30W TX	£39.90	£46.90
CTU150	ATU - all HF Bands up to 150W	£49.90	£57.90
ST2	Morse Side-tone or practice oscillator	£9.80	£15.90
XM1	Crystal Calibrator for frequency checking	£16.90	£22.90
TRANSI	MITTER KITS - expandible into transceivers with matching rece	iver and VFO	kits
CTX	40 or 80M Band versions very popular QRP TX	£15.50	£22.90
MTX20	20M 10W CW TX - work the World!	£29.90	£39.90
AT160	Dual Band 80 & 160M AM/DSB/CW .5 to 10W PEP	£39.90	£62.90
HTX10	10 & 15M SSB/CW Exciter (matching PA etc. available)	£49.90	£79.90

AA2 150kHz to 30MHz ACTIVE ANTENNA

The HOWES AA2 is the active antenna for general coverage HF reception. Broad-band performance that does not tail off at the higher frequencies. The neat compact answer for those with limited space, holiday use, mobile operation etc. Two selectable gain settings, local or coax powering (12 to 14V). Good strong signal performance, IP3 + 38dBm. Easy to build, and much liked by customers! AA2 Kit: £8.90

Assembled PCB Module: £13.90



AA4 ACTIVE ANTENNA FOR SCANNERS

Covers 25 to 1300MHz. Broad-band performance in a neat, compact package. Just over 16 inches long - the answer to space/visibility problems for home or portable use. A low noise microwave IC gives good performance with a low parts count, making construction straightforward. Excellent performance in a small space! AA4 Kit: £19.90

Assembled PCB Modules: £27.90

AB118 AIR-BAND ACTIVE ANTENNA

Optimised for the VHF air-band, 118 to 137MHz. Excellent long range reception with omnidirectional coverage using an end-fed half-wave antenna element with low noise preamplifier, band-pass filter and switchable 10dB attenuator. Fits standard 1.5 inch plastic water pipe for easy weather-proof installation, or use it "naked" in the loft. Should transform your air-band reception if you are still using a general purpose antennal AB118 Kit: £18.80 Assembled PCB modules: £25.90



DUAL BANDWIDTH AF FILTER: £29.80

· Reduce noise and intelerence! · Sharp SSB/Speech filter with faster roll-off than IF crystal filters! • 300Hz bandwidth CW filter • Printed and punched front panel • All aluminium case · Simply connects between radio and external 'speaker or 'phones · Suits all general coverage receivers and transceivers . Excellent receiver upgrade!

ASL5 Filter Kit (£15.90) + HA50R Hardware (£13.90) = £29.80

PLEASE ADD £1.50 P&P for kits or £4.00 P&P if ordering hardware.

HOWES KITS contain good quality printed circuit boards with screen printed parts locations, full, clear instructions and all board mounted components. Sales, and technical advice are available by phone during office hours. Please send a good size SAE for our new (and bigger) free catalogue and specific product data sheets. We have lots more kits in the range! Delivery is normally within seven days.

73 from Dave G4KQH, Technical Manager.



Amateur Racio Move

The PW Jubilee 14MHz SSB Mobile Transceiver part 1

I pass like night, from land to land; I have strange power of speech Samuel Taylor Coleridge From The Ancient Mariner.

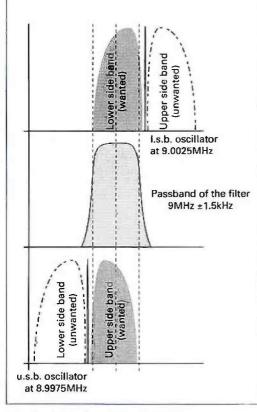
t's a sad fact that there are few home made single sideband transmissions heard on the amateur bands. I guess it's because most amateurs think it's beyond their skill and means to generate an s.s.b. signal.

Perhaps it's because most constructors have images of complex circuits and expensive test equipment. They may also be concerned about having to lay out a lot of money which might not bear fruit.

The PW Jubilee is aimed at encouraging you to have a go! It's an attempt to offer a relatively inexpensive and easy to build s.s.b. transceiver for the 14MHz band.

The Jubilee transceiver, although not a

Fig. 1.1: An illustration of the techniques behind the generation of a single sideband suppressed carrier transmission. In effect, the three diagrams would be superimposed, forming one illustration, but for clarity we have separated them (see text).



beginner's project can be built by anyone who can read a diagram, identify parts and make good solder joints. It requires no specialist test equipment.

You'll need a good multimeter (preferably of analogue type) and a simple diode probe. The only other item needed is a short wave receiver, to do all the required checks.

The Jubilee could make a base station transceiver. It's also ideal for portable or mobile use.

Describing The Transceiver

I'll begin by describing the make-up of the transceiver. And the best starting point is the i.f. board.

The i.f. board forms the heart of the Jubilee. It provides an i.f. amplifier at 9MHz, the b.f.o., product detector and audio stages on receive. It also provides the microphone audio stages, balanced mixer and filtering to provide a single sideband output at 9MHz.

The i.f. board does all the hard work in a single sideband transceiver. It could be used for any single band, or multiple bands with appropriate mixing and amplification.

The r.f. mixer board contains mixers for both the receiver and transmitter. A band-pass input filter selects the required 14MHz signals.

In the Jubilee, the r.f. board has a simple driver amplifier. The amplifier allows the board to drive a ready-built Cirkit power amplifier to some 12 to 15W of r.f. output.

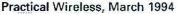
With this project, the mixers are driven by the same variable frequency oscillator (v.f.o.). This provides a signal at 5MHz, which with the 9MHz of the i.f. stages and s.s.b. generator, places the transceiver output on the 14MHz band.

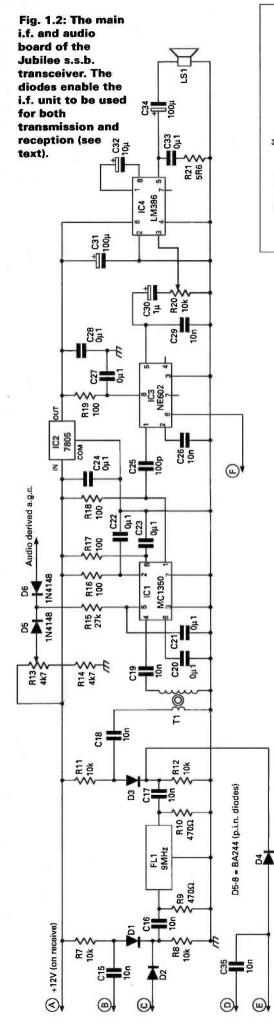
The v.f.o. board includes extra components. These components allow receiver incremental tuning (r.i.t.).

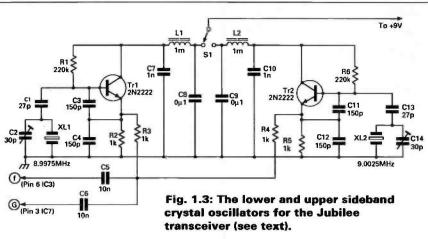
The mixer board drives the previously mentioned Cirkit power amplifier. This is a well known broad band r.f. amplifier kit. It has a small modification to allow it to be switched on in the The Reverend George Dobbs G3RJV describes a useful QRP mobile h.f. transceiver. It started life on his workbench during PW's 60th anniversary year - hence the name 'Jubilee'. And, as usual, George starts off with a suitable quotation!

The prototype PW Jubilee 14MHz h.f. s.s.b. transceiver, designed and built by Rev. George Dobbs G3RJV.









transmit mode.

Mounted alongside the power amplifier is an s.w.r. bridge, which in effect is a through-line bi-directional wattmeter. There's also a 7-element low pass filter.

The boards I've described form a complete single sideband transceiver, but two extra optional boards can be added to the Jubilee.

As described, the Jubilee i.f. amplifier has no system of automatic gain control (a.g.c.). But a simple external board can provide an audio derived a.g.c. facility.

The basic modules work only on single sideband. However, by adding an extra board with a c.w. oscillator and key operated change-over system, the transceiver will operate on Morse.

The i.f. bandwidth on its own, is a little too wide for comfortable sessions on c.w. However, I've produced a small passive filter to improve the situation.

The modular system of construction I've adopted, makes the Jubilee easy to build. It also makes it possible to test as construction proceeds.

A more inventive constructor could opt to use some of the Jubilee modules with other favourite circuits. For example, you could use the i.f. board with a variety of mixer circuits for transmit or receive.

If the Jubilee is the first s.s.b. project you're attempting, the illustration, **Fig. 1**, should help. The diagram illustrates the priciples behind the operation of the i.f. filter (in the case of the Jubilee it's 9MHz).

Putting it very simply, to generate a single sideband supressed carrier signal (this is the correct term, although most of us just refer to it as 's.s.b.') we first have to generate a signal (the 'carrier'). The audio signal from the microphone is 'mixed' (modulated) onto the carrier. The result is an amplitude modulated signal.

Because the a.m. signal produced in a balanced modulator, the carrier frequency (9.0025 on l.s.b., 8.997MHz on u.s.b.) is balanced out and is very much reduced in the signal fed to the crystal filter FL1. Then, either the upper or lower sideband signal frequency only is allowed through the filter, amplified and transmitted.

The i.f. filter has the effect of greatly attenuating the unwanted

sideband. And, much to our advantage, this process can be 'two way' and can be used on receive or transmit, as in the Jubilee.

The Circuit

The circuit of the main transceiver i.f. board is shown in **Fig. 2**. As previously mentioned, the board forms the basis of a whole 9MHz transceiver i.f. system.

The filtering on the i.f. board, at 9MHz, is performed by a Showa 2.4kHz crystal filter, FL1. This filter is available at a special price from the G-QRP Club, although any comparable narrow band crystal filter would work with the board.

The diodes, D1, 2, 3 and 4 switch the r.f. input and output through the filter. This enables the same filter to serve as the i.f. filter and s.s.b. generator filter.

On receive, the i.f. input from the receiver mixer is selected by D1 and 3 through the filter. The resistors R9 and 10 provide impedance matching for the filter. The capacitors C16 and 17 isolate the filter at d.c. from the switching diodes.

A transformer, T1, matches the filtered intermediate frequency signal into the i.f. amplifier. The i.f. amplification is provided by an MC1350P integrated circuit.

The MC1350P i.c. has become popular in recent years for providing simple i.f. amplifiers. It has a gain control pin (pin 6) which can be part of an a.g.c. circuit.

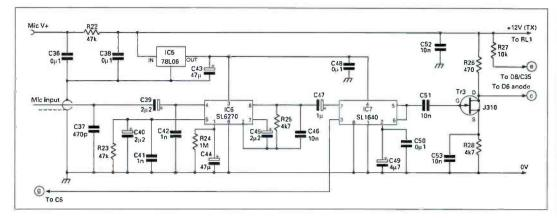
In its most basic form, the Jubilee front panel control, R13, provides a variable control voltage to vary the i.f. gain. This can be upgraded with the add-on a.g.c. amplifier option.

The output from the i.f. amplifier is coupled via C25 to an NE602 integrated circuit, IC3. This provides the function of a product detector.

The NE602 has become the radio constructors delight of recent years. It combines a double balanced mixer, internal oscillator and voltage regulator all in a single 8-pin DIL package.

In this application the NE602 is (shamefully!) under-used. I've used it as a single ended mixer to form a product detector with switched oscillators. The oscillators also serve as the signal source for the s.s.b. generator and the correct b.f.o.

Practical Wireless, March 1994



frequency signal is fed in on pin 6 of IC3.

Yet another radio constructor's favourite, the LM386, is used as the audio amplifier. In this circuit it's run in the high gain mode, although I cannot recall seeing any circuit where it's used in the low gain mode!

The variable resistor, R20, is the audio gain control and C33 and R21 form a Zoebel filter to stabilise the output. The board is capable of driving a loudspeaker in quiet locations. For mobile use a headphone and a boom microphone arrangement is preferred.

Later, I'll describe a very simple audio filter which can be added to the audio gain control. This is simply a tuned circuit at about 800Hz, made from a 83mH inductor and a 0.47μ F capacitor.

Single Sideband Simple

In the Jubilee project, the single sideband generator section is very simple. The VOGAD chip, IC6, is the Plessey SL6270 device that provides up to a 60dB a.g.c. range which can be preset by the value of R25.

The microphone input has been designed for use with a polarised electret microphone. This has two advantages: the use of a boom microphone headset for mobile or portable use and the possible use of cheap microphone elements.

The resistor, R22, decoupled by C36 and 38 provides the polarising voltage for the microphone. Some types of electret microphone elements have a

separate polarising connection which should be connected to Mic V+.

Most boom microphones send the polarising voltage down the microphone input wire. If this is so, Mic V+ is joined to 'MIC' on the printed circuit board. The capacitor, C39, isolates the input of IC7.

Another Plessey device, the SL1640 is used as the balanced modulator. This mixes the audio input at pin 7 with an upper or lower sideband crystal oscillator on pin 3.

The resulting double sideband signal from the SL1640 is coupled via C51 to a J310 f.e.t. transistor to amplify the signal. The diode, D4, switches the double sideband (d.s.b.) signal to the crystal filter which removes the unwanted sideband. The diode, D2, then routes the signal to the 'TX OUT' pins on the printed circuit board.


The board has two separate beat frequency oscillators (b.f.o.s). These are selected by switching a 9V line to the required oscillator via S1.

The oscillators are 2N2222 bipolar transistors run at low level to avoid carrier leakage. The board provides space to add a screen around the oscillators.


In practice I had no problems without a screen. But as a precaution I grounded the cases of the b.f.o. crystals.

That's about it for now. Next time, I'll describe the assembly, the testing stages, provide the shopping list and give you some ideas for add-on units. **PW**

Fig. 1.5: A view of the underside of the Jubilee transceiver, with the main v.f.o. (mounted in the die-cast aluminium box) at the top of the photograph. Fig. 1.6: Looking down into the completed transceiver project, with the main 9MHz crystal filter visible at the bottom (see text).



Practical Wireless, March 1994



Amaleur Radio On The Move

Fig. 1.4: Circuit of the microphone amplifier/limiter and balanced modulator board used in the transceiver (see text).



The Lizard Meets GAATA!

Keen 'square' collector John Hotching G4ATA tells the story of how he mounted a v.h.f. DXpedition to the Lizard peninsula in Cornwall, and raised money for the BBC's Children In Need Appeal at the same time.

> Fig. 1: The antennas at the G4ATA DXpedition at Trethvas Farm.



he idea of taking part in a DXpedition to a rare square appealed to me. So, when my wife said that I could go away for a week on my own with the radio gear, I jumped at the chance!

It was around the end of May 1990 the idea was agreed. I immediately set to work on organising things as guickly as possible.

I eventually decided on the week August 10-17 to cover the peak of the Perseids meteor shower. I would also be reasonably sure of decent weather even in this country!

Lizard Location

I eventually decided on The Lizard Peninsula in Cornwall as the best location. It seemed to be the most easily accessible 'rare' square.

I had already got in touch with the Clerk of the Parish Council of the Lizard. This resulted in a telephone call from Jim G4WSH, who's a resident in the Lizard.

Jim put me in touch with the owner of Trethvas Farm, located just to the north of the village. I then received permission to use one of the farmer's fields.

I decided on raising money for the BBC's Children In Need Appeal. This is because I believe it's a very worthy cause and I have two of the monsters myself!

Sponsorship forms were then printed and distributed around work associates, friends and neighbours. This was done along with a covering letter trying to explain my intentions.

I decided to activiate 50, 144 and 430MHz. Then I set about the task of persuading friends to loan equipment to supplement my own.

I should at this point say that a big 'thank you' must go to Dave G4IAU and Steve G7CCL, who loaned me their mobile tower for the week. Also to

> the North Wakefield Radio Club G4NOK who loaned the rotator, 144 and 430MHz antennas. And last but not least, Dave G8GXP for the loan of the 430MHz p.a.

> About two weeks before my departure, I gathered everything together for assembly and testing. I didn't want to travel over 400 miles and then find that I was short of something!

Someone wanted to join me! Jason Russell (soon to become G7IDR) asked to come along. A branch manager from one of my sponsors, had also promised to give me a hand if necessary. After seeing how much gear we had, he was rapidly contacted so we would have an extra vehicle.

Loading The Equipment

On Thursday August 1990, the job of loading up the equipment was started. After a final check, we set off for Cornwall at about 10.30pm. We eventually arrived at our destination at 8.15am. I had a choice of three fields in which to camp and set up the station.

After a couple of hours we met John G4ZTR, Dave G4VIX and Mark G6CMS. They came to set up their 50 and 70MHz station in the same field (it's a small world isn't it). Our neighbours introduced themselves as three members of the Windbreakers Contest Group.

It was then time to say 'goodbye until next Friday' to our helper who headed home. We then wound up the tower, guyed it off, and went on the air.

The first contact and QSO was made on 144MHz at 14.00UTC with G4YGT/P in IO82 square. The only areas of note worked on 144MHz were IN85 and IN73. There was also one of only two GD stations worked - GD4IOM in 1074.

After a break to keep a sked on 3.5MHz with G4HKY in West Yorkshire, near my home QTH, activity on 144MHz was resumed. This brought EA1TA in IN53 to the log-book.

From the Principality, GW4LXO requested me to QSY to 50MHz to give him a new square on the band. And, after a couple of brief QSOs on 50MHz, my return to 144MHz brought the first QSO with my home locator square in the shape of Dave G8GXP (IO93).

The following three hours resulted in contacts in IOs 70, 71, 80, 81, 82, 90, 91, 92, 93, JOs 01, 02, 10, 21 & 22. There were also a smattering of EAs.

On the morning of the 11th the rig was not turned on until half an hour before my first meteor scatter (m.s.) sked. A QSO with EA1NV in IN73 was the result of a call to the east!

The following m.s. sked with I1TXD was not completed. The activity for the rest of the afternoon was all on 144MHz apart from a QSO on 50 and one on 430MHz. The squares worked included IOs 70, 72, 80, 81, 90 & 92, INs 78, 88, 98, 53, 73 and JO01.

We then went on to the 430MHz Activity Contest. The first 20 minutes was quite promising, as we had QSOs on 430MHz in JOs 00, 01 and 02 and IOs 90 and 82.

After working Malcom G4MKF on 144MHz, he asked if I was QRV on 430MHz. This provided another seven QSOs on 430MHz in IOs 71, 81, 82, 83 and 91.

Working on my past experience of 430MHz contests, I thought that 16 contacts in two hours was good. I felt quite hopeful for the activity periods for the rest of the week.

Improving My French

I decided to relax for a while on 144MHz and start improving my French! A CQ call to the south east brought F6HRE in IN93GK. My thanks go to him for perservering with my poor French!

Listening to the GB2RS news on the Sunday morning, I heard my expedition featured. After this I set about the task of working 144MHz with a little more heart.

With the beam to the east, a string of Dutch stations were worked. Quite a few of the PA stations promise to listen out for me on 430MHz later on in the day.

A couple of German stations were worked in JOs 31 and 32. There was also ON2ABC in JO11VB who informed me that he was only running 750mW!

Later, I had a sked with Roger G0LVH at 12.00UTC. I heard G0LVH calling me via tropo and sent him a report of 51. But he obviously didn't hear anything from me. I was quite surprised not to get any meteor bursts during the sked, especially on 50MHz.

Jason, who had in the previous 24 hours become G7IDR, was idly tuning around 144MHz when we heard TM1BRE in IM88MU calling. We exchanged 59+ reports both ways, and the beams were still pointing to the north after the previous sked!

After the promises of the Dutch stations to listen out for me on 430MHz at 19.00 hours. I started calling, feeling quite confident of having a busy time. How wrong I was!

After working G8LPY in IO90, the only stations heard were G4AGE, and G4YQP who is located in Mullion, five miles away! I then had a m.s. sked which was completed after 40 minutes and JO90 was added to the list of squares, and Poland to the list of countries worked.

My next sked was with HG3DXC in JN96 at 23.00. I heard YU2CV at about S8. I completed with HG3DXC in 15 minutes, sending him 37 and receiving R27. Then I completed with YU2CV in JN95WK. I then rounded off the day by completing a sked with IW1AZJ (JO35) in 24 minutes.

Monday Activities

Monday 13th's activities started with FC1KHN/P in J000 on 144MHz and also on 430MHz at just after 09.00UTC. I then joined the v.h.f. net on 14.345MHz to arrange skeds.

Next on the agenda was a sked with G0JHC in IO83 on 50MHz. This was to be my first attempt at meteor scatter on 50MHz and I completed with G0JHC in nine minutes.

The 144MHz band was fairly quiet until my sked with Y22IC (JO63SP) at 13.00. It was successfully completed in 44 minutes.

I had two skeds that evening with Stewart GM4AFF. I received a short burst from Stewart almost immediately. I was sending him a 27 report when, at 19.40, he appeared via tropo at 52.

We were both very surprised to make the QSO via the tropo mode. Our exchanges of information were made very quickly before the propagation disappeared. He was to be my one and only QSO with GM from The Lizard.

After that QSO with GM4AFF I had several stations waiting to call me. I worked GD4XTT (IO74), GW3JXN (IO72), G4HGT (IO93) and G4ASR (IO81) who also requested that I QSY to 50MHz. I then returned to 144MHz and worked G6EBH (IO93) and Adrian G0LBY also in IO93.

Marconi Memorial

Jason and I decided to drive into Helston to use a bank and have a look around. On the way back to the Lizard we decided to call and pay homage to the man himself, and visited the Marconi Memorial at Poldhu Point.

Back at camp, at 16.30 a call on 144MHz resulted in me working G0CUZ (IO82), G1NCZ (IO93) and GW1PDN (IO81) who also requested a QSO on 50MHz. He was a nice 59 signal on 50MHz and was one of the very few tropo QSOs to be had on the band.

Just at this time, when I wanted to turn the beam to the north east from the south east, the rotator failed. After about ten minutes I managed

to work OH3MF off the side of the beam and received a 56 report from him at 19.16 hours.

The rotator controller appeared to be all right, so I decided to bring the tower down to check the rotator. That appeared to be in order, and the fault corrected itself!

During the following 45 minutes on 50MHz from 20.00 to 20.45, I worked SM0CVHH (JO89), SM6HYG (JO58), SM0NI (JO99), SM6KXN (JO67), SM6PU (JO67), SM6FHZ (JO67), LA3BO (JO59),

LA1QCA (JO59), OZ4VV (JO46), OZ1JX (JO46), OZ6QX (JO56), OZ1OF (JO46), OZ1HRA (JO46) and OH5NQ in KP30ER..

On 430MHz I constantly received better reports than I sent on the band. I found stations that were obviously copying me satisfactorily were very difficult to work.

On the morning of Wednesday 15th, calls on 50, 144 and 430MHz

went unanswered. In desperation I tuned up the FT-707 on 7MHz and worked a few G stations. After lunch, calls on 144MHz brought QSOs

with F1ANH (IN98) and FC1NQ (IN87) at around 15.00 hours. I then caled CQ on c.w. and my call was answered by FD1PCV in JO0VJ!

On Thursday 16th I was hoping that 50MHz would open with some decent propagation. So a fairly close ear was kept on the band.

The First QSO of the day was on 144MHz with Peter G4YPC. I also had a brief QSO with him on 430MHz (so the receiver was working after all!).

For the remainder of the day contacts on 144MHz were few and far between. The only one of any note for us was with G0DVY in JO03CI a new square.

A couple of times it seemed that something might occur on 50MHz when the band became quite noisy with television transmissions and such. Around 13.30 hours I copied ZB2VHF at 599 for about five minutes.

On 50MHz at about 19.25 my calls were rewarded at 19.31 when I worked DL7ZL in JO62NK, followed by OEs 1LWA/8 (JN76), 6DGG (JN87) and 8HIK (JN76). Italians then appeared on the band at about 19.45 hours.

The early DL and OEs were joined by Italians in JNs 61, 71, 54, 70, 55, 64, 63, 53 and 52 along with DK2EG (JN59), OE5OLL (JN68), DL7QY (JN59), SV1OE (KM17), F6BNX (JN33) and EA3EHQ/M (JN01). To finish off I worked 9H5AA, 9H1PA (JM75), IT9JLU (JM78) and 9H5EX (JM75).

The Last QSO

The last QSO on 50MHz was at 22.05 hours. I went to bed with a smile, feeling quite pleased with the last evening's contacts.

Rising with the lark on Friday morning I had one last spell on 144MHz. The last three QSOs on the band were made just before 07.00 hours.

We finally left Trethvas Farm after thanking the owner and his wife for their hospitality, at around 16.00UTC. Apart from the rainy weather, the journey home was uneventful. We finally arrived back in West Yorkshire at about 1am local time, tired but pleased. I enjoyed the trip, raised around £800, and I'd do it again if my wife would let me!

A summary of the expedition

A summary of th	to expedition	14		
50MHz	60 QSOs	14 countries	36 squares	SV10E
144MHz	185 QSOs	17 countries	42 squares	YU2CV
432MHz	24 QSOs	4 countries	14 squares	ON5NY



John G4ATA on air during the DXpedition to the Lizard peninsula in Cornwall where he was assisted by Jason G7IDR.

Amateur

On The Move

Radio

In-Car Insurance and Amateur Radio Equipment

Jim Stroud is a professional when it comes to advising on insurance matters. In his short article Jim takes a look at what's involved with insuring our valuable mobile amateur radio equipment.

> The subject of insurance is complicated, but the general guidelines l've provided should help make matters easier to understand. However, if you would like further information contact me, Jim Stroud, on 034-284 4000.

great deal of interesting editorial comment and correspondence has appeared in recent issues of *Practical Wireless* regarding the thorny problem of mobile equipment insurance. As many readers will have discovered, the attitude taken by insurers in both the Company and Lloyd's motor insurance markets, varies considerably.

If owners of amateur radio and ancillary equipment are relying on insurance cover under their motor policies, then they need to check the position very carefully with their respective insurers.

Equipment Covered

Amateur Racio Move

The type of equipment covered under a motor policy may be varyingly described as 'audio and/or communication equipment, citizens band radio equipment, sound reproduction equipment', etc. Some definitions being more restrictive than others.

For nearly every motor insurer a pre-requisite to cover is that this equipment is fitted permanently within the car. In some cases it's a requirement that the fitting has been carried out by the manufacturer. Under some policies cover extends to include equipment kept within a private garage.

Where cover is provided, a claim limit is normally included within the policy and can be between £250 and £750. Under most motor policies these days there's a £100 theft excess, although some companies waive this excess if the theft takes place from a car within a locked garage.

The cover available under a motor policy can also vary according to the type of vehicle and policyholder. No cover, for example, may be provided for policies effected in the name of a company, rather than an individual.

Furthermore, while some insurers will provide a measure of cover under a comprehensive policy, they will not provide any cover under a Third Party Fire and Theft contract. The insurance is not normally provided at all under a Commercial Vehicle policy.

Claims, where payable, are based upon the market value of the equipment and are not settled on a replacement 'new for old' basis.

Important Consideration

Another important consideration concerning the limited cover available under a motor policy, is the effect a claim for mobile equipment will have on the no claim discount. In most cases, one claim will affect the bonus by reducing it by two stages.

For example, a 60% 'no claims bonus' would reduce to 40%, or a 50% bonus to 30%. In the event of two such claims, the bonus could be lost entirely.

Even where a bonus has been protected, it may not be wise to make small claims. Under most policies only two claims can be made in any three or five year period, without the bonus being affected.

In cases where the equipment has been damaged in an accident under a comprehensive policy, there may possibly be the chance of a recovery from a third party insurer. This may be done without the bonus being affected, but losses of equipment in the main will, of course, arise from thefts.

There is a specialist insurance cover available for amateur radio equipment available through Amateur Radio Insurance Services (ARIS). This will provide cover on all mobile and portable radio equipment. Cover is effective on a replacement 'new for old' basis, or covering the full cost of repair where applicable.

Under the ARIS scheme, where loss or damage to the insured equipment results from theft from a motor vehicle, the policyholder is required to pay the first 25% of each claim. The insurers limit of liability will be £1000 for each separate occurrence, less the 25% mentioned above. This limit however, may be increased to £2,500 (less the excess) on payment of an additional premium.

The £1000 and £2500 limits do not apply while the insured amateur radio equipment is at, or in transit to, or from any rally, field day or other meeting held under the auspices of the RSGB or any affiliated club or organisation. The ARIS policy is, however, only available to RSGB members or members of an RSGB affiliated club or society.

More recently the cover in respect of mobile equipment has been extended to include portable telephones. This is subject to the payment of an additional premium.

Policy Restrictive

From what I've already mentioned, you'll realise that the cover available under a motor insurance policy is very restrictive in most cases and nonexistent in others. However, the specialist insurance provides a large measure of cover in most cases.

Let's consider a typical case. I'll use a theft of equipment valued £2,500 from a car for the example.

Under a motor policy, provided the equipment has been permanently fitted, many policies would cover up to a maximum of £250. However, the claim would be reduced to £150 after deduction of the policy excess. And, any claim would be paid on the basis of the market value, with a possible affect on the no claim discount.

With the specialist insurance, assuming the higher limit of £2,500, there would be a 25% deduction. There would also be an amount of up to £1,875 payable on replacement 'new for old' basis.

In the event of damage to equipment rather than theft, there will be no cover under a third party fire and theft motor policy. Under a comprehensive policy, in many cases cover would be restricted to £250 less any voluntary or compulsory policy excess, again with claims payable on a market value basis and possibly affecting the bonus.

Under the specialist insurance, accidental damage cover would be payable in full up to an amount of £2,500 on a replacement new for old basis.



Yaesu Musen

FT1000

Awarded the best of everything, the Yaesu FT1000 Is their flagship, why not make it yours too? I know it retails at three & a half goard, but can do workers to the price and give you options on paying the balance. If you want to make a serious investment on the very best transceiver in the world, then come and see mel

FT990

If you don't feel the necessity or

having the FT1000, then why not choose the FT9907 It's built along side it's big brother and still offers most of the main features - including "digital" fittering that no other radio hasil The price has already been teatures including urgan including other radio has! The price has already beer slashed by Yaesu U.K. and I'm offering even better tempters to relieve you of your cash!

FT890

The world's smallest 100/v H.F. transceiver with auto-attu', is true, (the TS-S05 has a tuneer the same size as the radio), buil if you want a compact H.F. station with features only found on bigger machines, then take a closer look at the FT890. The auto-attu-attually fits inside the radio, making it a truly portable H.F. system. system

Launched at the Leikester show bast year, this NEW H.F. transceiver costs less than many receivers available on the market and offers stunning periodimarke. The RadCom team loved it and so do I - you can have one from ont 61-

The only H.F. base station to feature proper digital signal processing, 150 watts, all mode

Intern to 14,275 Intern to 14,275 and hear Edg. GOBBO, hell tell you how good it is on transmit yourself

wert in PW. the TSR50 set the

have one from only £13.50 a

TS950SDX

general

coverage, dua

receive and lots

TS850S

Recently revie

sub £ 2K

tadici's and

Judging by

we gel

FRG100

Now the price is back to what it was twelve months ago, this excellent 50KHz-30MHz receiver is an absolute winner. Yaesu have



FT736R

F 1/3 G1K The only VHF/UHF base station to offer EVERTHING in one box, the FT736R has proved to be the DXers choice for 2/6/70 or 23cm, Yasu tell me they have a permanent wating list for this one, despite it being several years old. For complete flexibility on all the upper bands, including a built in FSU, hull stellte operation and much more. If you want one roder, cline me a cline. want one today, give me a call

FT260R mk11

Orce again, Yasua have the market to themselves, the FT290/890/7908 series are the only multimodes operating on 2, 6 or 70cm offering full portubility. If required. Clip on the optional linear amphiler and you turn if finto a full blowt base/mobile instalation!

FT5200

Trio-Kenwood

The only DualBand mobile 2/70 FM tran-sceiver with a "quick release" front panel, to new LOWER price for this model makes it a mustif full duplex, optional CTCSS and remic cable kit make this line most versatile of all to le of all the nde" talk hores

FT2200/7200 The latest in a long line of FM transceivers, these two are the most compact and easy to

every month, you obviously appreciate the

machine as well Rather like a popular car, you machine as well Rather like a popular car, you either know someone with one, had one and wish you never sold it, or haven't yed got round to investing in the best HF base station since Tho Launched their TSS30 all those years ago. I'm here and I'm ready to take your moneyff

use vet. A full 35 watts on ity, or 50 watts on two. these two new "super models" are the ones to go for.

FT530R

FTS3OR Think you've seen a good deal elsewhere? Think again When Yaeuu introduced ther new DualBand handie to replace the ET470R. customers couldn't believe the build guathy and features contained in such a neal package. No, it's not the smallest, but then unless you're a ballenna with danty little fingers, who cares? Unlike ail the competitors, the FTS3DR has CTCSS fitted and comes supplied with NGC & Charger. The price? You won't believe it!

14.8

th NiCads

FT11R/41R

Eknow you probably think the Japanese have gone bonkers building VHF portables, but you've just got to see what Yaesu

we done with these two No larger than a packet of cigarettes, the NEW FTT1/41R handles are full-FTTT/41R handles are full-feature machines with all the "trick" facilities built in. The volume & squeich are controlled by up & down buttons, leaving the top panels with only one knob - the channel change knob. See one today!

does produce a

clean 100w. output. does possess a multimode

R5000

Still the shortware

receiver and built to

Kenwood s

Icom

THE NEW ICOM IC-736

100 watts on HF + 100 watts on SIX! Due in March 1994, the IC-736 is a worlds first all mode all band 100w given you so much in one package. Based on the already best selling 1C-737 introduced last year, just look at the additional features:

- * 100 watts from 160m 6m inclusive
- YESI 100 watts on Six! * Built in Mains PSU
- ★ Dual Antenna ports
 ★ Now with R.F Gain control
- * Dual display * See & check second VFO instantly
- * Mid-size package



Solit the trend setters amongst the "BIG BOYS" on VHF, 100w on either 2m or 70cm is the way to go. When I first took the pair home I thought there was something wrong with the receivers - meyre that quiet Throw out your old F1225R0, even with muTek, believe me, it doesn't compare.

The alternative kom Dual Bander is available with or without keypad. They are great value and still offer all the extended receive features

that is so incortant today. Why I don't know, but there it is. What ever happened to AM on 2 and luning 'low to high?"

smallest shape with the most buttons on it.1

haven't counted them all, but the first person who does and tells me face to face, gets a free case for it worth £161

The latest in slim-line single band FM handies. If you're fed up with the bits you'll never use, but just want a good 2 or 70 radio then look no further. They are sensibly priced tool

IC275H/475H

ICW21E/ET

TH22/42E

CELLULAR

TELEPHONES!

No other radio offers you so much - for so less. Have Icom got it right? I should say sol The price is right and so is our special opening offer. Call now.

Icom IC737

ICOM ICT337 If you're not enthused about the NEW IC736, or simply don't want 6M or possibly a power supply, then take a special look at the IC737, It's been a favourie of mine since it's introduction tak year. Voted one of Peter Han's favourite rigs, his comment "amongst the best receivers Vie ever tested" is absolutely true. They're in stock at a special price to suit you.

Icom IC728/9

Sub ETK will bring you a neat 100w HF station called an IC728. If you want 6m then add £300 or so pounds and buy the fabulous IC729. Both have digital synthesisers giving unparalleled "smoothness" and real VFO like tuning.

just good RF performance, (they must be, "muTek" hasn't touched, them since they were introduced!). These two witners continue to sell, despite any recession.

TS790E

receiver with general coverage and is just about the anazing piece of kit five ever seen out o Japan. Don't continue being a mushroo sitting in the dark, ask about one today.

For those of you that like TSBS0 style looks but want take a look at the new TS90E. Comes fitted with 45 watts on 2 & 15790E. Comes fitted with 45 watts on 2.6. 70, you can add a 10x 32cm module and have a triple band base all in one boal They are good. I used one at home for a while, until Chris, GIFNMI sold my own machine to a customer. What ever next.

TM241E/441E Simple to use high power 2 or 70 FM mobiles, No more to say. We love 'em. Get your money out and lets haggle

TH78E The TH78E still has the most features per pound offered on a dual bander. It's the

Alinco

Mail order: Please note

that delivery on major

items is £10.

buy your Cellular Hand Telephone from Martin Lynch, all competitively priced, and with the security of buying from the largest Amateur **Radio Retailer**

You can now

in the country. Call the sales

SWITCH

ASGB

VISA



team today for more information.

Alinco DJ580



Now the "classic" amongst the Dual Banders, there are probably more of these sold in the U.K. than any other Handie. Try one for size.

Probably the strongest and most versatile 2 or 70 handle available. One of the few to come with a proper "stand-in" charger at the all in price.





T\$450/690\$

ploy from last year! To put the record straight, the radio really is the size of a 2m multimode

I CAN SUPPLY THE FULL RANGE OF TONY G40GP'S AA&A 'CAPCO LOOPS'

Whether you're using a FT747 or a top flight FT1000, if the space is limited, try the new range of CAPCO LOOPS for yourself. For a limited period I'm offering them on interest free, it couldn't be easier!

MARTIN LYNCH

G4HKS

THE AMATEUR RADIO EXCHANGE CENTRE

Magnetic Loops AMA-3 200W 13 9 - 30 Mhz £749.95 AMA-4 100W 1.8 - 4.2Mhz... AMA-5 150W 3.5 - 11Mhz... .£399.50 .£299.95 AMA-6 150W 6.9 - 74Mhz

VFA, Variable frequency antenna

And don't forget the high power range of baluns, all ratios.

Super Low Finance Available On All Products

Tel: 081 566 1120 Fax: 081 566 1207

Wouldn't You Rather Buy From Martin Lynch?

high quality of construction. You can add an internal VHF option to cover 108-174 MHz for a minimal cost and additional filters throughout the

Take is from me, these two 25 watt multimodes for 2 & 70 are still unmatched by any other manufacture. No fulls no gimmicks,



TR751E/851E

Alinco DJ180/480



140-142 NORTHFIELD AVENUE, EALING, LONDON W13 95B



A Hands-Free Mobile Microphone

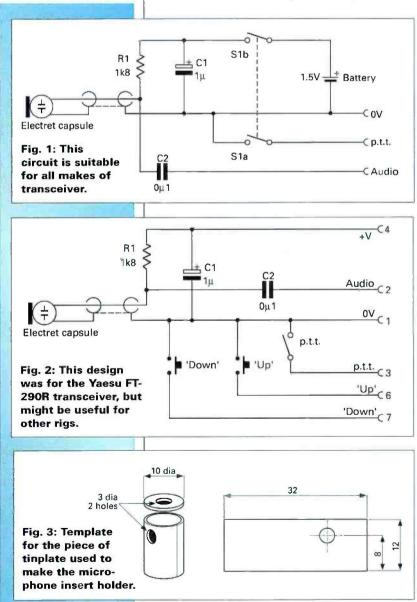
Steve Farrow G8IWY shows you how to keep your hands on the steering wheel, while still enjoying amateur radio on the move. obile operation has been popular for many years. Surplus p.m.r. transceivers can be bought very cheaply and even the latest Japanese mobile black box doesn't cost more than an arm and half a leg.

It's safety first these days. Drivers, such as the amateur radio operator, with one hand on the wheel and the other clamped tightly around a microphone, or the mobile telephone user, are now looked upon as a hazard by the the police.

Having once been the cause of a particularly frightening near miss, I resolved that such a situation **must not** occur again. I, like many others, am a Yaesu FT-290R owner, and there is a hands-free microphone and control box available for that rig

But I found the price demanded for the genuine microphone and control unit outside my pocket. So I set out to design my own.

Factors I considered important were, that there



had to be no modifications to the vehicle - so boom mikes were out.

Secondly, the microphone had to be self contained with the p.t.t. switch and microphone insert in one unit and instantly transferable from car to car. Finally and most importantly, the unit had to be **safe** in use.

Balancing the three factors, led to a halter style microphone that hangs around the neck and positions the insert only an inch or so from the lips. However, it is at the same time safe in the event of an accident.

I've used a readily available electret insert that is compatible with the vast majority of transceivers in common use. The insert does however require a d.c. power source, which is why there are two variants of the microphone.

Look at the circuit of the 'universal' model **Fig. 1**, containing a small battery as a power source. This unit, microphone and p.t.t. switch only, can be used with any transceiver. Construction instructions apply to either variant of the unit.

The second unit **Fig. 2**, receives its power from the transceiver and has been built for, and tested with the Yaesu FT-290R. However, it should be usable with any transceiver with a positive d.c. voltage, of between 1.5 and 9V, available at the microphone socket.

Construction

The microphone is easy to construct without using difficult to obtain parts. The basic mechanical components are a wire coat hanger, a short length of net curtain spring, a die-cast box and a small piece of tinplate.

Referring to **Fig. 3**, cut the two pieces of the microphone insert mount from a piece of tinplate and solder together as shown to form a cylinder with one open end.

Take the coat hanger and cut both arms immediately below the twisted section. Discard the hook and the twisted section. Straighten the wire and file one end to a point.

Cut a 100mm length of net curtain spring and using a small self tapping screw, secure the mount to one end of the spring. With a twisting motion, and taking care not to skewer your hands in the process, secure the other end of the spring to the pointed end of the coat hanger.

Based on the type of unit you wish to build, drill the box and lid in accordance with **Fig. 4**. Thoroughly de-burr and de-grease the box, the lid and microphone insert mount. Spray these and the spring with paint of your choice.

After waiting 24 hours for the paint to dry thoroughly, apply instant lettering. Spay the lid and box with a clear varnish to protect the lettering against abrasion.


Carefully solder a 1m length of miniature screened cable to the microphone insert, with the screen going to the negative side of the microphone, **Fig. 5**. Fit a cable tie tightly to the

CONTINUED ON PAGE 37

Practical Wireless, March 1994

Coming Soon ...

... the event with something of interest for all Radio Amateurs and SWLs



SATURDAY 12 MARCH & SUNDAY 13 MARCH

10.00 a.m – 5.00 p.m. both days

Lecture Programme

Saturday 12 March

Sunday 13 March

- 12 noon 2pm "Understanding Propagation Reports and Predictions", by Ray Flavell, G3LTP
 - ts 12 noon 2pm "LONNY the London to New York Packet Radio Wormhole", by Julian Prictoe.
- 2pm 4pm "Don't Panic (dealing with EMC problems)", by Robin Page-Jones, G3JWI, and Dave Lauder, GOSNO.
- 2pm 4pm "Features a by Ken Ash

"Features and Use of The KAMPlus", by Ken Ashcroft, G3MSW.

Lee Valley Leisure Centre

(PICKETTS LOCK)

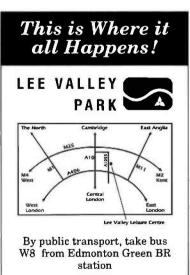
Picketts Lock Lane, Edmonton, London, N9.

FOR ENQUIRIES CALL 0923-893929

RadioSport Ltd,

126 Mount Pleasant Lane, Bricket Wood, Herts, AL2 3XD,

The London Amateur Radio & Computer Show is presented by RadioSport Ltd, in co-operation with the Radio Society of Great Britain and Southgate Amateur Radio Club



The London Amateur Rad Lee Valley Leisure Centre, Saturda

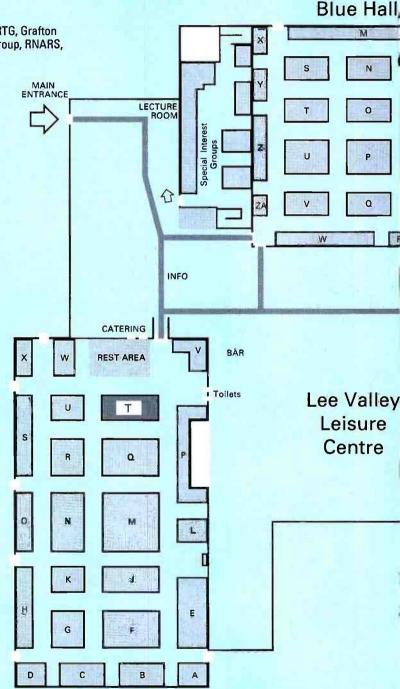
Blue Hall Balcony

Special Interest Groups

Air Training Corps., Amsat UK, Arnold G. C. & Partners, BARTG, Grafton ARS, Guide Dogs For The Blind, RAOTA, Remote Imaging Group, RNARS, RSARS, Worked All Britain

Red Hall Exhibitors

AAA Ltd
AOR (UK) Ltd.
ARE Communications Ltd.
Agile Sales
Badger Boards
Bajan Computers
Bill MacDonald
Bonex Ltd
Cheshunt & DARC
Compelec
Display Electronics
Dosher, J
Gadget Computer Services
Garex Electronics
Ham Radio ProductsV
Hesing TechnologyV
Holderness, R. J.
ICS Electronics Ltd.
Icom UK Ltd
Martin Lynch
Nevada
Oasis Compter Systems
PW Publishing Ltd.
Personal Comp. Solutions
Peter Rodmell Communications
Radio Research
RAIBC
RAYNETV
SEM
South Midlands Communications
Sandpiper
Shacklog
Specialist Antenna Systems
Syon Trading
Trident Systems
Trio Kenwood UK Ltd
UBM
Venus Electronics
Westlake, W.H.
Yaesu UK Ltd



Red Hall

The 1994 London Amateur Radio & Computer S

 Additional room for companies and organisations who could not be accon feet of show space
 100 extra tables
 Modern facilities
 Well illuminate

io & Computer Show 1994 19 12th & Sunday 13th March 1994

Blue Hall Exhibitors

	AJP Communications AKD Computer Junk Shop Damson Computing Deecom Eastern Communications
L	Grosvenor ARS Haydon Communications Howes Communications Kent, R.A. Loutronics PTV Electrical Services Poole Logic Proops
	RN Electronics

RSGE

RSGE

Green Hall

G

BRING & BUY

H

BAR, CARVERY

Toilets

Radio Shack Ltd.	G
Satellite Surplus	R
Silverthorne Radio Club	
Software City	U
Strikalite	M
Taurus	l
Telford Electronics	M
Tennamast Scotland	N
Trade Centre PMR	S
Waters & Stanton	W
Wilson Valves	Τ
Wraith, T.W.	U

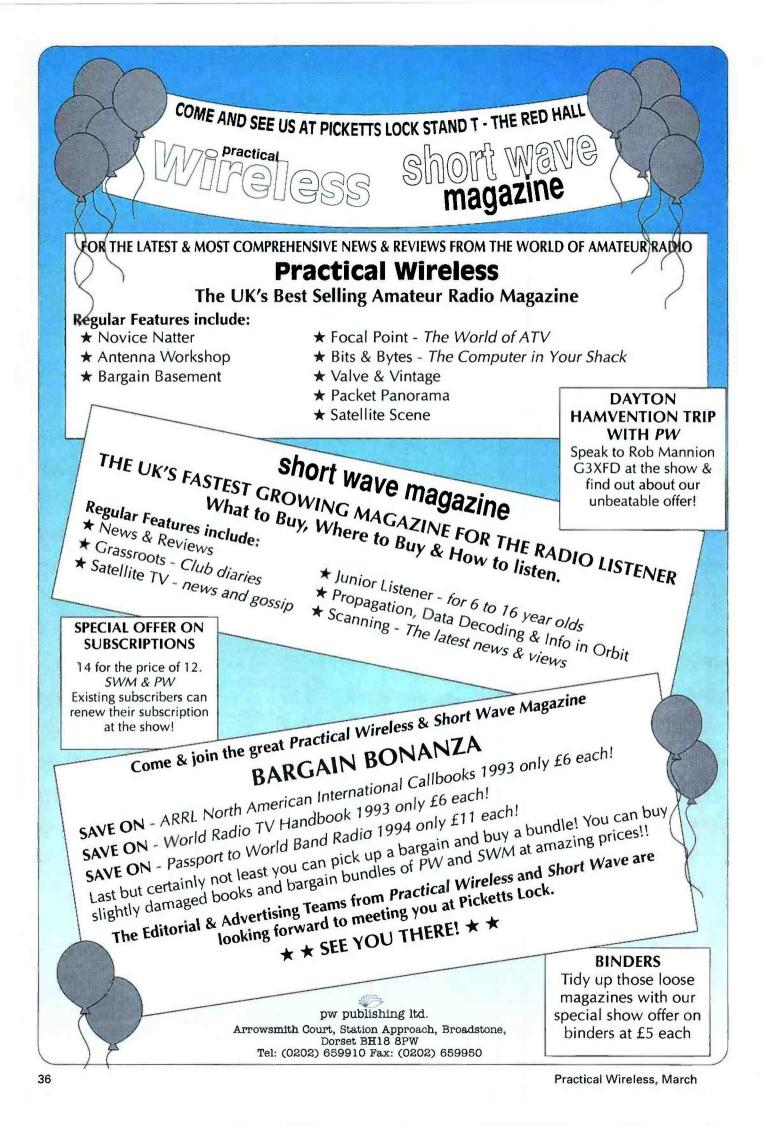


Algebra Computers	À
Amstrutt	Α
Electrocomp	Α
Field Electrics	Е
G-QRP Club	
Kanga Products	
Lee Electronics	
Len Cooke Enterprises	
Lowe Electronics Ltd.	
Micro Solution Computers	
Microgenesis Ltd	F
Quill Marketing	
R & D Electronics	
RSGB	
Rich Electronics	G
Ripmax PLC	
Robert Keyes	Δ
SGS	Δ
S W Shareware	
Squire V	
Vector Computing	
W E Software	П

how returns to its popular three hall format

modated previously

No problem in parking
An extra 15, 400 square
An extra 15, 400 square
An extra 15, 400 square



CONTINUED FROM PAGE 32

cable about 10-15mm from the insert as strain relieve.

Feed the end of the cable through the hole in the mount, and pull the microphone insert into position in the mount. Secure the insert in the mount with a little epoxy resin glue.

Next cut a 15x30mm piece of p.c.b. material. Using a small hacksaw, make three saw cuts through the copper where shown in **Fig. 6**.

Now fit the two wire links and the three components to the copper side of the board where shown. Trim the screened cable from the microphone to length and solder the outer to the 0V pad of the p.c.b. and the inner to the pad linking C2 and R1.

Suitable Sleeving

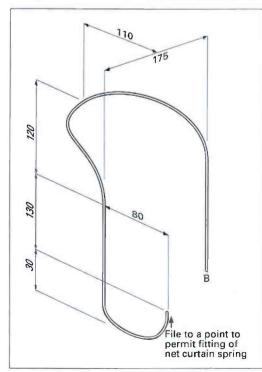
Slide a length of suitable heatshrink sleeving over the cable and coat hanger, but don't shrink it just yet. Fit the box onto the free end of the coat hanger, bend the wire and secure it with a fillet of epoxy resin as shown in **Fig. 4**.

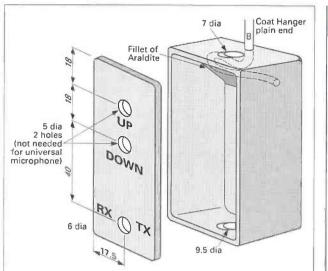
Wait for 24 hours for the resin to fully harden, then fit grommets into the two remaining holes in the ends of the box. Feed the cable through the grommet adjacent to the coat hanger. Fit another cable tie tightly to the microphone cable within the box to secure the cable.

Now you can set to and shrink the heatshrink sleeving covering the coat hanger and cable. Starting from the shape specified in **Fig. 7** adjust the wire shape to your personal preference.

Fit the p.t.t. switch, and if building the FT-290 version, the **Up** and **Down** push buttons on the lid of the box. After checking that the components won't foul on the switches, secure the p.c.b. and, if appropriate, a battery holder for a single AA size cell to the inside of the box using epoxy resin.

Use a suitable length of multi-stranded miniature coaxial cable and 7/0.2 equipment wire, connect up the box as shown in the relevant circuit diagram. If you're using separate wires, the leads to the transceiver should be loomed together with a length of heatshrink sleeving and trimmed to the





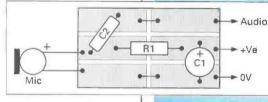
required length before fitting the microphone plug.

Cables inside of the box should have strain relieving cable ties applied tightly to the cable loom inside the

box adjacent to the grommet. Check the wiring again, and if appropriate, insert an AA size battery in the battery holder. Screw the lid of the box on and paint over the joins to seal the box

On the microphone, as a finishing touch, glue a spare foam earpad from a personal cassette player over the end of the microphone insert mount.

Setting Up



-Ve is connected to the case of insert

> Fig. 5: Base view of an electret microphone insert.

Amateur

Racio On The Move

Fig. 4: An

exploded view of

the control box

before assembly

Fig. 6: The 'p.c.b.' is simplicity itself.

Good news! No adjustments, or setting up were found to be necessary to modulation levels when the microphone was used with an FT-290R. On-air reports have reported no 'woolliness' or problems with excess vehicle noise pick-up. Indeed, comments have been made about the 'clean', 'crisp' signal.

Happy, and most importantly, SAFE motoring!

PW

Fig. 7: Bend the wire to this general shape before adjusting to suit yourself. The control box is fitted at the end marked B.

Shopping List

Resistor 0.25W

1.8kΩ	1	R1
Capacito	rs	
0.1µF	1	C2 (pc
4.7µF	4	C1 (rad

C2 (polyester or monolithic ceramic) C1 (radial lead miniature electrolytic)

Miscellaneous

An electret microphone insert (FS34W), a miniature DPDT toggle switch (FH04E), two sub-miniature push buttons (JM47B), a wire coat hanger, a 100mm length of net curtain spring and small self tapping screw to fit one end, a small piece of tinplate 45x20mm, a small piece of p.c.b. material 30x15mm. 2.5m of 6mm heatshrink sleeving (PB25C), miniature screened cable, 7/0.2 equipment wire, three small cable ties, epoxy resin, paint, clear varnish, instant lettering, a microphone plug to fit the transceiver, a suitable die-cast box, (an AA battery holder (YR59P) if building the 'universal' version). (Codes in brackets after items are the Maplin electronics order codes).

Amateur Racio Move

Building The Piptone

With a name like Pip and a callsign like GOPIP, what better project to cover than a piptone! So, Pip Brain GOPIP describes his interesting idea which he uses on 144MHz. 've used this piptone design on 144MHz s.s.b. for a number of years without any problem. My design evolved because many published designs appeared to be overcomplicated.

The other designs I'd seen invariably required a p.c.b. In addition to this, they generally used a CMOS mixed hexadecimal i.c., which can be hard to get hold of. And they tend to be expensive.

Other designs used two or more i.c.s. In contrast, this design uses a single 4001B, quad NOR gate which is very common, and at around the 20p mark it is also one of the cheapest.

The project shouldn't take too long to construct. In my opinion it is an ideal project for the beginner or expert alike.

The Circuit

Basically, the two main parts of the circuit consists of a simple ring of two types of oscillator. These are made up of R3 and 4, C3 and gates c and d of IC1.

The oscillator is set to produce a 1kHz tone and is coupled to the transmitter's microphone input by C4 (see my note under 'Capacitor Selected' regarding the choice of this component).

The timing circuitry consists of gates a and b of IC1, with C2, R2 and D1. The transistor, Tr1, is used to switch the rig between receive and transmit, this assumes the p.t.t. line needs to be grounded for transmission.

I used a germanium transistor to keep the voltage drop across the transistor to a minimum. A silicon transistor in this application may not switch the transceiver properly.

If this switching system is not suitable for

your equipment, use Tr1 to drive a microminiature relay.

The switch S1 is the new p.t.t. or microphone switch. And the switch, S2, turns the pip tone off when its use would be inappropriate, such as for local or f.m. contacts.

The optional 100Ω current limit is for those who add a 13.8V line to an unused pin on the microphone socket. I put this inside my IC-202 transceiver. It adds a little protection in case of accidental short circuíts.

New Switch

When the new p.t.t. switch is closed, pin 3 of IC1a goes high. This instantly charges the timing capacitor C2 via D1, at the same time the oscillator is inhibited by a high on pin 12 on IC1c.

The rig is put into transmit by a low being applied to the base of Tr1 from pin 9 on IC1b. When the p.t.t. is released, the transceiver is held in the transmit position until C2 discharges via R2 (if S2 is closed, C2 is discharged rapidly via pin 3 IC1a).

However, because pin 3 on IC1a is now low, the oscillator is enabled and the tone is output. When C2 is discharged, the rig is put back into receive by pin 9 on IC1b going high and switching Tr1 off.

At the same time, the oscillator is again inhibited by applying a high to pin 13 via D2, acting as an auxiliary input to this gate. The duration of the tone is governed by C2 and R2, increasing their values, increasing the length of the tone.

The pitch of the tone is governed by C3 and R4. Increasing these values, decreases the pitch. The values I've shown provide the recommended 0.5 second duration with a 1kHz tone.

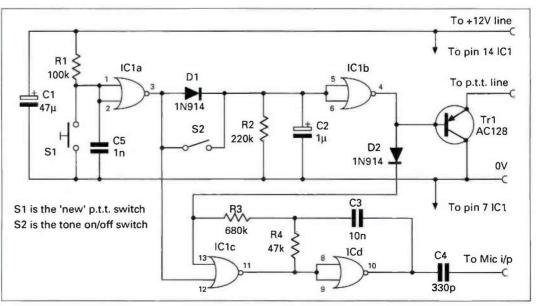


Fig. 1: Circuit of the piptone designed and built by Pip Brain GOPIP.

Capacitor Selected

The capacitor, C4, should be selected to produce the correct input on to the microphone line. Another way of doing this is to use a larger value capacitor and to adjust the level with a variable resistor.

To set the tone output level make sure S1 and

Shopping List

Carbon film 0.4W 5%

1

1

7

1

1

1

1

1

1

Electrolytic radial leads 16V working

Polyester 5% miniature

R4

R1

R2

R3

C4

C5

C3

Resistors

100Ω

 $47k\Omega$

100kΩ

220kΩ

680kΩ

330pF

1nF

1µF

10nF

Capacitors

2 are open. Then short the C2 side of S2 to the R1 side of S1. This forces the rig into transmit with the tone running continously.

I recommend the level is set to that the transceiver's r.f. indicator in s.s.b. mode (with the tone running) shows a transmitted output slightly less than that of an f.m. or c.w. carrier. This helps avoid over driving or distortion.

Incidentally, the capacitor, C4, on a Yaesu FT-290R MkI was found to be 100pF. On an Icom IC-202S it was 330pF. You should experiment with values in this range to get the best results for your

transceiver.

Finally, although the CMOS chip is a buffered type, it's still good practice to observe the usual anti-static handling precautions. I hope you enjoy the project - go on and have a 'GOPIP' for yourself! Amabeur Radio On The Move

PW

Miscellaneous

A small piece of Veroboard or perfboard, a small push-button switch (to become the new p.t.t. switch), a sub-miniature s.p. switch (tone on/off), interconnecting wire.

47µF	1	C1
Semicond	luctors	
4001B	1	IC1
1N914	2	D1, 2 (or 1N4148)
AC128	1	Tr1 (any <i>pnp</i> transistor type may be suitable)

Reg	Ward & Co Ltd.	

Optional limiting resistor in +12V line

C2 (preferably a bead tantalum type)

Largest Amateur Radio Shop in the South West. One stop for West Country Values and a good deal more. 1 Western Parade, West Street, Axminster, Devon EX31 5NY Phone: Axminster (0297) 34918 Fax: Axminster (0297) 34949

Working the Satellites? Yaesu FT-736R * 25W Output power 2/70cm	Daiwá	PS120Mklia	9/12A PSU	\$79.95 (D)	Yaesu FT-840 * 100kHz - 30MHz. * 100W Output pwr. * 1.E. shift control to vary
10 full duplex crossband * Retains 12 satellite up/downlink modes. 2 full duplex V.F.O.'s allows receive & transmit frequency to be displayed & tuned independently or linked to tune synchronously	Comet	PS140MKIIa PS304 CM.420	24/30A PSU 0.2m/70cm 15/50W SWR/PWR	\$69.00 (D) \$129.95 (D) \$54.95 (B)	L. F. Sint Control of Vary receiver passband. 100 memorles, frequency & mode store. Switched fan.
* Metering of transmitter or receiver parameters selectable during full duplex operation. Our price £1399.00		CD 120	1.8-200MHz 200W SUR/PWR 1.8-60MHz 2kW SWR/Power	£117.95 (B) £104.50 (B)	★ Special reverse c.w. sideband feature helps sidestep adjacent interference. Our price \$879.00
ICOM 1C970H * The highest-class multi-band transceiver, giving you 144, 430 and optional 1200MHz operation plus continuous 30-905MHz coverage for necelving.	Daiwa	CD 270D CN101L	140/5.25MHz 200W SWR/PWR 1.8-150MHz 1.5kW	£91.50 (B)	Kenwood TS-140S * 500kHz- 30MHz.
Simultaneous dual hand receive capability. Y Pritect for satelite communications with an automatic frequency tracking function and 10 satelite memory channels. Completely independent MAIN and SUB dials, volume and squeich contrnis for convenient operation. Extra-large function display that shows all required information.	Tokyo Hypower	CN103L HC400L	SWR/PWR 150-525MHz 200W SWR/PWR 160-10m 350W A.T.U.	\$69.95 (B) \$79.95 (B) \$235.00 (C)	★ 100W of output pwr. ★ Dual mode noise blanker with level control. ★ c.w. full and seni break in plus vox. ★ RIT, 20dB antenuator, switchable AGC.
 Large MÅR dial with click function that gives you a comfortable tuning lećl. Advanced Icom DDS System installed for last PLL lockup times. Up to 396 memory and 5 call channels. a bull4in pager, code squelch, optional pocket beep functions and so on. Our price \$2325.00 	Daiwa	HX240 CS201 CS 201G2	2M-HF Transverter 2 way aerial SW 50239 skts 2 way aerial		* Bluit In speech compression with audio compression amplifier. Our price \$805.00
 ★ High Sensitivity RCVR. ★ Up to 45 Watts Output pwr. on 2m 35W on 70cm ★ Selectable full duplex, cross-band operation. 	Comet	CS401 CF 30MR CF 50MR CF BPF2	SW 'N' skts 4 way aerial SW 50239 HF Lowpass filter 6m Lowpass filter 2m Band pass filter	\$27.50 (A) \$79.00 (B) \$38.95 (A) \$38.95 (A) \$31.65 (A)	ICOM IC-707 * 500kHz - 30MHz. * 10HW of output pwr. * 32 Memories (Incl. 5 split memories)
 Separate main/sub frequency displays, 5 meters, SQL & AF controls. Dual muting (main/sub). Satellite communications with frequency correction. 	Toyo AKD	T 25 T 100 WA3	3kW Dummy load 100watt dummy load HF Wavemeter urriage in brackets	\$14.50 (A) \$50.00 (B) \$50.83 (B)	 ★ 10dB amplifler & 20dB antenuator. ★ RIT control shifts receive frequency. ★ Noise blanker reduces pulse type noise.
Our price \$1595.00	.(A)		= 5.00 (C) $= 7.50 (D) $= $$	12.50	Our price \$805.00

Specifications – The Mysteries Explained

This month Ian Poole G3YWX concentrates on signal to noise ratio in the third part of his series dealing with the mysteries of equipment specifications.

The two major features of any radio, is the performance associated with tuning and sensitivity. Up until now I have looked at various aspects of the radio concerned with tuning in terms of the rejection of unwanted signals. However, this month I am going to start to take a look at the mysteries involved with the specifications of receiver sensitivity.

Obviously, a sensitive receiver is a prime requirement of any amateur radio station. A 'deaf' or insensitive set will severely limit the capability of any station, because the weak and interesting stations will not be heard. To overcome this problem it is possible to add further stages of amplification. However, there is a limit to the number of stages which can be added to hear even weaker signals.

One of the reasons for the limit of stages is that each stage generates a small amount of noise. This has the effect of masking out the weaker signals and as such it is the limiting factor in the sensitivity of the receiver.

It is found that the noise generated by the first stages in the receiver will be amplified by the succeeding stages. As a result it is the noise performance of the first stages that is the most critical.

Specifying Sensitivity

There are a number of different ways of specifying the sensitivity of a receiver. As noise is the limiting factor, the figure is always related in some way to the noise actually generated in the receiver.

The most obvious way is to specify the difference between the signal and the noise under given conditions as shown in Fig. 1. Obviously the greater the difference between the signal and the noise, the better the sensitivity and the weaker the signals that can be heard.

Often, the noise performance is expressed as the ratio between the level of the noise and the signal or the signal to noise ratio. However, as the level of the input signal will obviously have an effect on the signal to noise ratio, this also has to be stated. This means that a signal to noise ratio is expressed in decibels (dB) for a given input signal (usually in microvolts μ V).

Receiver Bandwidth

Apart from the input signal level, a number of other factors can affect the signal to noise ratio. One of these factors is the receiver bandwidth.

Noise does not consist of a single signal on one frequency. Instead, it is spread out evenly over the whole band. This means that more noise will be picked up if a wide bandwidth is used. As a result of this it is always necessary to specify the bandwidth of the receiver.

Although a.m. is not widely used for amateur communications these days, it is still used for h.f. broadcasting. As such the a.m. performance is important.

When measuring the signal to noise ratio, the final signal which is measured is the audio output. When using a.m. this is not only dependent upon the signal level, but also on the

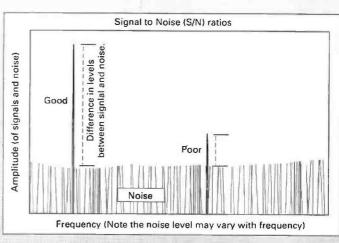


Fig. 1: The difference between signal and noise (see text).

amount of modulation on the carrier. This means that the level of modulation has to be included. Normally a level of 30% is used as standard for this purpose.

Signal to noise figures are normally found in the specification sheets for h.f. communications equipment. Typically a good h.f. receiver will be able to achieve a sensitivity of about 0.5μ V for 10dB S/N in a 3kHz bandwidth. For a.m. operation the figure might look something like 1.5μ V for 10dB S/N in a 6kHz bandwidth and a sound modulation level of 30%.

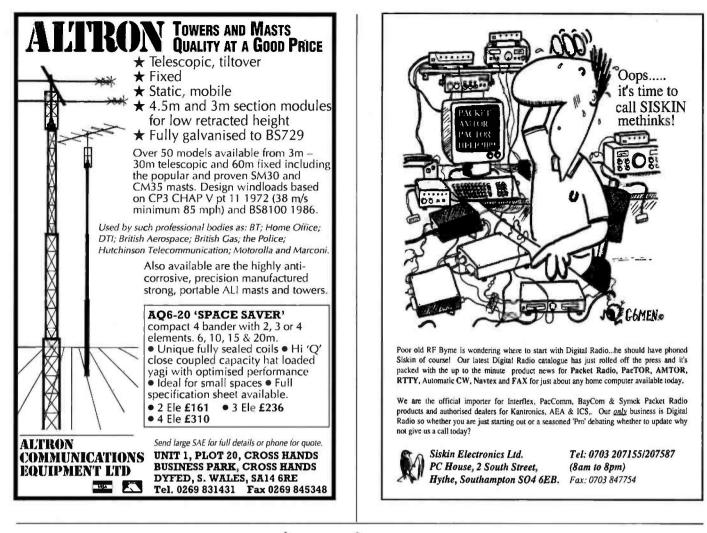
It is unlikely that major improvements will be seen on

figures like these. Whilst it is possible to achieve a better performance using today's technology, there is little to be gained. The reason is that general atmospheric noise picked up by even a modest antenna will be much, greater than the receiver generated noise. Accordingly any improvements in receiver noise performance will not be detected.

In the next part in this series I will take a look at another method of specifying the noise performance of a receiver.

PW

IF THERE'S ANY ASPECT OF EQUIPMENT SPECIFICATIONS PUZZLING YOU, PLEASE WRITE AND LET IAN POOLE KNOW. WRITE TO 'SPECIFICATIONS – THE MYSTERIES EXPLAINED', C/O THE PW OFFICES IN BROADSTONE.





Introducing an exciting new range of British made, high quality, high performance VHF and UHF products LONDON AMATEUR RADIO & COMPUTER SHOW

SIX METRES 6M5s, 5 element, 9.0dBd, 5.2M boom 6M3s, 3 element, 7.0dBd, 2.3M boom FOUR METRES 4M5s, 5 element, 9.0dBd, 3.7M boom 4M3s, 3 element, 7.0dBd, 1.7M boom TWO METRES 2M18dx, 18 element, 15.0dBd, 11.0M boom 2M16dx, 16 element, 13.8dBd, 7.7M boom 2M14dx, 14 element, 13.8dBd, 7.7M boom 2M12dx, 12 element, 13.0dBd, 6.1M boom 2M10dx, 10 element, 12.0dBd, 4.6M boom 2M8s, 8 element, 11.0dBd, 3.6M boom 2M6s, 6 element, 9.5dBd, 2.5M boom 2M3s, 3 element, 7.0dBd, 1.0M boom



SEVENTY CENTIMETRES 70CM30dx, 30 element, 17.5dBd, 7.0M boom 70CM24dx, 24 element, 16.3dBd, 5.4M boom 70CM18dx, 18 element, 15.0dBd, 3.7M boom 70CM12s, 12 element, 12.9dBd, 2.0M boom 70CM12s, 6 element, 12.9dBd, 1.0M boom 70CM6s, 6 element, 9.5dBd, 1.0M boom

TWENTY-THREE CENTIMETRES 23CM15s, 15 element, 14.0dBd, 1.15M boom 23CM25dx, 25 element, 16.5dBd, 2.06M boom 23CM35dx, 35 element, 18.0dBd, 2.84M boom

POWER DIVIDERS AVAILABLE IN HALFWAVE AND QUARTERWAVE FOR 2M, 70CM AND 23CM. **CROSSED YAGI'S AND VERTICALS** AVAILABLE SOON.

For full information on this new range of products, please send S.A.E. to:



Practical Wireless, March 1994

Phone 0691 670440 Fax 0691 670282

Mon-Fri — 8.30-5.30 Saturday — 9.00-1.00 Saturday



Don't forget our list of ever changing equipment can be obtained by sending S.A.E. We pay cash for clean equipment, We also swop, p/ex, or buy for cash.

VISA Tel Dave G3RCQ 0708 374043 Mobile 0850 320134 Tel Alan 0268 752522 Head Office 9 Troopers Drive, Harold Hill, Romford, Essex RM3 90E

THE VINTAGE WIRELESS BOOK LISTING ularly containing 100s of out of print, old and collectable wireless and amateur radio es etc. Send six first class stamps for 100 page catalogue or £3.75 for next four issue

ESSENTIAL NEW BOOKS

JANES MILITARY COMMUNICATIONS 1989, Tenth edition. A vast volume of 862 pages, large format, wraps. Contains descriptions, photographs and basic details of the world's military communications equipment. Brand new in carton. Published at £80. Special offer £45 inclusive of

communications equipment. Brand new in carton. Published at 280. Special other £43 inclusive of postage UK. Overseas extra. JANES COMMANO INFORMATION SYSTEMS 1989–1990. (C31 Systems). Large format, wraps, 208pp. Contains descriptions, photographs and basic technical details of the world's military command, communications and intelligence-gathering systems, including radar equipment. Brand new in carton. Published at £80, Special offer £40 inclusive of UK postage. Overseas extra. RADAR DEVELOPMENT T0 1945. A remarkable work published for the I.E.E. edited by R. Burns. A hefty volume. 12' x 8½'. By former/present radar experts. 528pp. Progresses from the 1930's to 1945. Includes the various systems used by UK, Germany, Italy, Japan, USSR, USA and france. Compiled by professional historians. Containing many historical photographs, drawings and technical information hitherto unaccessable. The most authoritative early radar book to date. Originally £69. Our price £39.95 including UK postage. Foreign postage extra.



VISA

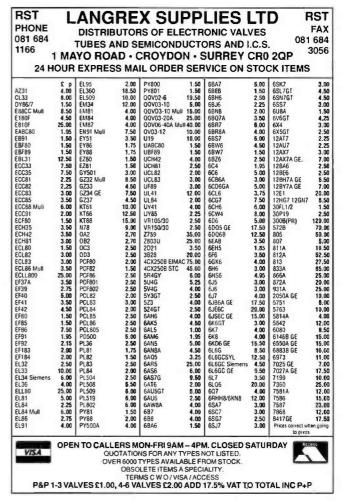
NEW! TU3 Antenna Tuner * Ideal for receivers with a long wire Antenna on the H.F. bands, 1-30MHz Versatile! The touch of a switch gives anyone of 3 different arrangements. Quality case - black with printed aluminium front & back facias. Measuring only 170-140-50mm. * Kit complete with ALL components and hardware including pre-punched case and panels. Price £44 Plus £4.00 P & P Ready made £54 Plus £4.00 P & P Send SAE for Brochure or call Alan, G4DVW on 0602 382509 AKE ELECTRONICS VISA 7 MIDDLETON CLOSE, NUTHALL, NOTTINGHAM NG16 1BX (Callers by appointment only)

SPECTRUM COMMUNICATIONS

We have moved to a new prestigous factory and shop at UNIT 68 Poundbury West Estate, Dorchester, Dorset, DT1 2PG, 0305 262250 Opening times: 9-1 2-5 Tue-Fri, 9-1 Sat. Closed Sun & Mon.

KITS & READY BUILT PRODUCTS

RITO & HERDI DOILI		
TRANSVERTERS	Boxed kit	Boxed built
28/50MHz 25W out, TRC6-10L	£138.00	£187.50
28/70MHz 25W out, TRC4-10L	£138.00	£187.50
28/144MHz 25W out, TRC2-10L	£138.00	£187.50
28/144MHz 25W out, rep shift TRC2-10RL	£145.75	£203.50
144/50MHz 25W out, TRC6-2iL	£145.75	£203.50
144/70MHz 25W out, TRC4-2iL (built only)		£203.50
LINEAR AMPLIFIERS		
50MHz 3W in 24W out RF switched, TA6S1	£56.25	£70.50
144MHz 3W in 24W out RF switched, TA2S1	£56.25	£70.50
50MHz as above plus preamp TARP6S	£72.75	£98.25
144MHz as above plus preamp TARP2S	£72.75	£98.25
SPEECH PROCESSOR		
Amplitude and frequency processor SP444E	£26.25	£40.00
RECEIVE PREAMPS		
28MHz 20dB gain, 100W handling RP10S	£28.50	£39.00
50MHz 20dB gain, 100W handling RP6S	£28.50	£39.00
70MHz 20dB gain, 100W handling RP4S	£27.50	£39.00
144MHz 20dB gain, 100W handling RP2S	£27.50	£39.00
50MHz as above, masthead RP6SM	£39.50	£49.00
144MHz as above, masthead RP2S	£39.50	£49.00
COMMUNITY BROADCAST EQUIPMENT		
87.50-108MHz synthesized 0.5W transmitter (CTX100V	£135.00
0.5W in, 25W out broadcast amplifier TA100C	3	£110.00
87.50-108MHz 'Slim Jim' style aerial		£30.00
48.475MHz 1W link transmitter LTX48		£106.00
48.475MHz link receiver LRX48		£150.00
TRANSMIT TONES	PCB KIT	PCB BUILT
1750Hz repeater toneburst, AT1750	£5.00	£7.50
Piptone, like APOLLO beep, PT1000S	£7.00	£10.50
Kaytone, morse dah-di-dah, KT1000	£10.25	£17.50
PLUS MANY OTHER KITS FOR AMAT	EUR AND CE	RADIO VISA
VAT & P&P inclusive prices. Send SAE	for free Ful	l Catalogue.



The Kenwood TH-22E 144MHz Hand-Held Transceiver

Richard Newton GORSN takes a look at a very small and interesting hand-held transceiver produced by Kenwood.

The Kenwood TH-22E is a very small v.h.f. hand-held transceiver. It has a frequency coverage of 144 to 145.995MHz.

As supplied, the transceiver comes with a charger, a 6V 600mAh NiCad battery pack. There's also a helical antenna, belt clip, instruction manual and the normal schematic diagrams.

When I first saw the TH-22E I could not help wondering whether something so small would be practical to use or actually work at all. I would say now, to put your minds at rest, my fears were largely unfounded.

Idea Of Size

To give you some idea of the radio's size without using dimensions, I compared it to an audio cassette tape holder. The TH-22E is not quite as wide as the cassette case, about the same in length and just a bit deeper.

The comparison I carried out was with the battery pack but without the antenna. The TH-22E is incredibly light. Using my Salta kitchen scales, the radio and battery pack weighed approximately 90z!

The radio is simple in appearance. Indeed it's marketed as an inexpensive option to the more expensive 'all singing all dancing models'.

The Kenwood marketing approach is an innovation I greet with open arms. There's a distinct lack of new good quality inexpensive equipment these days.

The transceiver's casing is finished in charcoal grey. The front part of the body is made from plastics, the rear is all metal, which presumably forms the heat sink.

The top panel of the radio houses the BNC antenna connector. There's also a red l.e.d. transmit indicator, a rotary ON/OFF/VOLUME control and the multiple purpose rotary control.

The multiple purpose control selects the operating frequency, frequency steps and memory channels. It also selects transmit offsets, tone frequencies, changes the different CPU menu items and also controls the squelch.

Top Panel Controls

The top panel controls are mounted on a hard rubber base that covers most of the top of the radio. I must confess this concerns me a little as surfaces like this are prone to collect dust, dirt and grime very easily.

The type of hard-rubber base used on the TH-22E also discolours quickly, especially considering this unit can so easily be carried in a pocket or hand bag. However, the cover can be removed quite easily and cleaned separately. It will also withstand more knocks than hard plastics.

The left hand side panel, as the radio faces you, has the press to talk button, lamp button and monitor or squelch defeat button on it. The press to talk has a secondary function when used with the function key, used to toggle the transmitted r.f. power.

With the supplied battery pack the choices are 3W, 500 or 50mW. With a 12V supply the high power changes to 5W.

The lamp button when pressed, will illuminate the l.c.d. display with a green light for five seconds. Used with the function key it will latch the lamp on continuously.

The monitor or squelch defeat button breaks the squelch on the displayed frequency while the button is depressed. To set the squelch threshold the operator has to use the function key with the monitor key, then adjust it using the second rotary control on the top panel.

If my description of setting the squelch threshold seems cumbersome - it's because it was! However, once I had set, the threshold I found that I did not have to re-adjust it again.

The right hand side panel has the speaker/microphone jacks and external power supply socket. These are covered with soft rubber covers.

Frequency Read-Out

The front panel on the TH-22E has six control buttons on it, along with the l.c.d. display. The display is small, but the frequency read-out is large enough to read adequately.

However, those who have difficulty reading, may have problems seeing smaller function indicators. In fairness this is a criticism that could be levelled at a vast majority of the miniature hand-held transceivers of today.

The six buttons on the front control the v.f.o. to memory switching, key lock and call frequency recovery. They also control tone alert, tone burst, frequency steps (these can be set to 5, 10, 12.5, 15, 20 or 25kHz), repeater shift and reverse frequency monitoring.

The function key is also on the front panel. There's also a removable panel to accommodate an optional DTMF key pad.

Transceiver Menu

The transceiver also has a menu that can be set up by the user. Don't let this worry you though, as it's an advanced facility that you only need use if you want to!

The TH-22E menu facility will enable you to set such things as a 'time out' alarm. This means that the operator can decide how long the transceiver will transmit before automatically reverting to receive. Although the TH-22E will transmit again straight away, it's a timely reminder for wafflers like me!

Take it from me, to be able to turn off the beep that sounds when a button is pressed is a 'Godsend' to an eager reviewer. Especially a reviewer who is sitting up in bed at lam trying out the functions of the TH-22E next to his wife who hates radio at the best of times! (especially when it's his turn to feed the newly-arrived 'junior operator'! Editor).

The scan facility can be set to stop for approximately five seconds on a busy frequency. Alternatively it can be set to remain until the carrier drops.

The TH-22E menu also enables the operator to control such things as the battery save function and the automatic power-off facility. The menu also has applications if the DTMF keyboard option is fitted.


The TH-22E is also able to transmit CTCSS tones. This facility enables it to access repeaters using CTCSS (these are mostly found in the United States or on the continent at the moment). However, if you wish your TH-22E to decode CTCSS tones and therefore have a CTCSS controlled squelch, you'll have to purchase the optional CTCSS module.

Simple To Use

My impression of the Kenwood TH-22E is that it's easy and simple to use. The controls are well situated for both



Fig. 1: Internal view of the Kenwood TH-22E 144MHz transceiver, clearly showing that the battery pack takes half the available space on this extremely light and very portable handheld.



144 to 145.995MHz (~)

4 to 15V (6V nominal)

Average 45mA()

Approx 15mA

Approx 1.3A

Approx 1.3A

Approx 290g

Approx 5W()

Approx 3W()

Reactance

45.05MHz

455kHz

Approx 0.5W()

Approx 30mW()

-60dB or less (V)

±3.5kHz to ±5kHz(4±4kHz)

Double conversion superheterodyne

-16dBµ (0.16 µV) or better ()

200mW or higher (8Ω load).(✔)

-20dBµ (0.1µV) or better ()

12kHz or more (+++)\$

28kHz or less (+++) ‡

2kO

50Ω

Approx 0.5A(✔)

Approx 250mA()

56 x 116.5 x 24.5mm

65 x 130.5 x 29.8mm

5.0 to 16.0V (13.8Vnominal)

F2, F3 (f.m.)()

-20° to +60°C

Specifications

General

Frequency range Mode Temperature range External power supply Battery voltage range

Current Requirements

Receive with no signal Battery saver on Transmit (H),@13.8V Transmit (H),@6.0V Transmit (L) @6.0V Transmit (EL) @6.0V Microphone impedance Antenna impedance

Dimensions

Without projections With projections Weight

Transmitter

Power output High @13.8V High @6V Low @6V Extra Low @6V Modulation Maximum frequency deviation Spurious emissions

Receiver

Circuitry 1st intermediate frequency 2nd intermediate frequency Sensitivity 12dB SINAD Squelch sensitivity Selectivity (-6dB) Selectivity (-40dB) Audio output (10% distortion)

What the 🗸 means!

When we have a rig in for review in PW, we check the rig on our test equipment to see how well it measures up to the manufacturer's quoted specification. The specification figures we feel are important to you, the reader, we checkout and highlight with our PWV.

We use a \checkmark sign after a measurement figure, to mean that the reviewed rig matched (within measurement limits) the quoted specification. We use a \checkmark + sign to means the rig bettered the specification by a good margin. The ultimate accolade is a \checkmark ++ sign, meaning the margin was excellent.

 \pm Selectivity on this rig is excellent, and would be suitable for a crowded 12.5kHz channel spacing. For instance, 80μ V f.m.(\pm 4kHz) signals 12.5kHz away caused no problems. At \pm 25kHz no breakthrough was experienced at the limits of the signal generator. G1TEX left and right-handed operation and all are well labelled.

The buttons on the front panel are situated in individual recesses. They're recessed to prevent accidental use, but not so much as to make them inaccessible.

Functions such as the automatic shift selection are helpful. This is used when you're tuned to a repeater frequency. Another factor is the ease with which the transceiver's 40 memories can be programmed, which all go towards making this a very user friendly piece of equipment.

The hand book that comes with the TH-22E is excellent. It's well thought out and easy to understand.

When I came to look at the battery compartment, however, I'm afraid my enthusiasm wilted a little. The slim battery pack slides up into the case of the radio, which is not unusual these days. But the securing mechanism on this model is one I have not encountered before.

Securing System

It's difficult to describe the battery holder securing system in words, but it involves a large plastics thumb clip. This is about the size of a penny, and it's an integral part of the battery pack anchoring into slots in the die-cast metal case.

The securing mechanism is not of a standard I would expect from Kenwood. It's certainly not in keeping with the radio as a whole.

In my opinion, the battery securing mechanism is illconceived, and quite obviously the cheap option. Above all, it's extremely difficult to operate. I struggled for some time to release the battery!

Not wishing to make a criticism such as this on my observation alone, I enlisted the help of some friends. The verdict was unanimous.

Not one of my friends was able to release the battery without a struggle. Someone with weak fingers, such as a person suffering from Arthritis would struggle a great deal.

It has been pointed out to me that the battery is charged while still in the TH-22E. Therefore the occasions when the battery would have to be removed are few and far between. This is a valid point, but it's always my intention, when writing a review, to be impartial and fair.

Take It Anywhere

Kenwood advertise the TH-22E as being so small and light that it encourages the owner to take it anywhere. Well, I have to agree!

I thought the wife of a friend of mine summed up the TH-22E quite well. She looked at the transceiver, turned to her husband and said, "I would allow you to take that on holiday, I would even keep it in my handbag for you". Need I say more!

Summing Up

In summing up I must mention that the true test of the TH-22E took place over the Christmas period at my parent's home in Minehead, Somerset. While there, my father John G8EAM helped me put the radio through its paces.

The TH-22E performed incredibly well. The transceiver's transmitted audio was first class. On receive, how speakers that small, can give such an excellent audio reproduction I will never know!

Several days running Dad took the TH-22E on the daily walk with his dogs. Using the extra low power level of 50mW, we would stay in constant contact for about an hour, hand-held to hand-held.

My Dad was full of praise for the little rig. He found it very easy to use and had no difficulty reading the display.

In conclusion, I found the Kenwood TH-22E to be a very good radio. In fact it was 'a breath of fresh air'. It's reassuring to find a relatively inexpensive transceiver which is well made, easy to use and reliable.

In use the TH-22E is simple. But it has enough advanced functions to easily hold its own in today's 'gimmicks and frills' filled market place.

I would imagine that the 430MHz version will be very popular with Novice licencees. I had a tear in my eye when I had to hand this one back!

My thanks go to Trio-Kenwood, UK Limited, Kenwood House, Dwight Road, Watford, Herts WD1 8EB. Tel: (0923) 816444. The TH-22E is available for £239.95 from any of the Kenwood approved dealers.

Press Any Button For Service.



BOOKS

The Society publishes a wide range of books on amateur radio at discount prices to members.

CONTESTS

Many RSGB contests are organised each year as a fun way to test your operating skills.



EQUIPMENT INSURANCE

This essential safeguard has been arranged specially for members at advantageous rates.



OPERATING AWARDS

A wide range of operating awards are available to help you set operating goals and reward your achievements.



PLANNING PERMISSION

There is a special booklet and expert help available to members seeking help with planning matters. The Society has an outstanding record of gaining permission for members where previously it had been refused.



QSL BUREAU

This invaluable service sends and receives your QSL cards on a world-wide basis, dramatically reducing your postage costs.




RADIO COMMUNICATION MAGAZINE

A brilliant monthly magazine, packed with the latest news, technical features, members' ads and much more.

FOR MEMBERSHIP DETAILS AND A COPY OF OUR COMPREHENSIVE BOOK LIST CALL RSGB HQ ON 0707 659015

Or Visit Our Stand at the



SATURDAY 12 MARCH & SUNDAY 13 MARCH

Where you will be able to join the RSGB, purchase books at members' discount prices, seek help and advice

Radio Society of Great Britain (PW3) Lambda House, Cranborne Road, Potters Bar, Herts EN6 3JE Ron Ham welcomes visitors to the *PW* vintage 'wireless shop' once again. Ron's main topic this month concerns the 50th anniversary of the 1944 'D-Day' invasion of the Second World War, and military equipment.

It's going to be a busy year! I say this because throughout 1994 collectors of all types of military equipment will no doubt be taking part in the multitude of exhibitions and events that are being organised to celebrate the 50th anniversary of D-Day and the Allied advance through occupied Europe.

Last month in the 'Valve & Vintage' special issue of PW, 1 discussed the wireless equipment used by the army at the time. As a result, 1 feel that readers, inside and outside the vintage wireless fraternity, will want to know more about the sets concerned.

Now readers, please keep in mind that a 'wireless is a wireless'. Whether it was made for domestic use or specifically for the armed forces, it still has capacitors, resistances, transformers and valves. For instance, a VR100 valve, used in an RAF receiver requires the same voltages and similar circuitry as it does in a civilian wireless where it's known as a KTW62.

Power Source

When you first obtain any exservice radio gear, check its power source. This is because the power source is the deciding factor on how the valve heaters are wired.

Let's consider valves, like the VR100, using a 6.3V heater supply. If the set has a 6V supply then you can expect to find the heaters wired in parallel. However, if it's used with a 12V source then the heaters may be wired in series-parallel.

With series-parallel working two 6.3V valves in series in effect become 'one' at 12.6V. And another pair, making 12.6V, can be wired in parallel with the first two across the 12V supply and so on. Obviously, if one heater burns out then its partner, with a good heater, is also out of action.

Watch for series resistances in the low-tension circuits of the 18, 38 and 46 sets. This is because their valves have 2V filaments connected to the 3V section of a combined high tension, low tension and grid bias dry battery.

I was reminded of the 18, 38 and 46 set valves by Walter Farrar G3ESP (Pontefract). Walter told me that a number of R109 receivers were modified for special duty and the circuit may not be suitable for the fitted 2V filament valves (the AR8 and ARP12).

So, before you try one of the 18, 38 or 46 sets, check that resistances are fitted in the valve heater circuitry or you may burn them out.

Army Valves

The 'civvy' equivalents to the AR8 and ARP12 army valves are listed as CV1306 (HL23DD) and CV1331 (VP23) respectively. Be warned though, as both use the Mazda octal bases and NOT the International Octal base.

The two types of octal bases may look the same, but they're not the same! The pin spacing is different and they are not interchangeable.

Both valves types are directly heated. So, in this case, the bit that lights up is called a filament, not a heater. The valves have 2.5V, 50mA filaments and require up to 120V on their anodes. The AR8 is a double diode

Valve(

triode (DDT) and it's visible at the bottom right of the receiver chassis in Fig. 5. In this receiver the diodes are used as detectors and the triode section for audio output.

Note the centre contact (slider) on the volume control is connected to the top-cap (the control grid) of the AR8. Before removing that clip, hold down the cap with a pencil and ease the clip upwards. This should prevent damage to the valve.

The power amplifier (p.a.) valve in these sets is an ATP4 (Army Transmitting Pentode). Unlike the others, the filament current drawn by this valve is 300mA and it requires 150V on its anode.

Although it has a Common Valve number (CV1366), a Mazda V248A, I feel sure that the ATP4 was only a military special. Also, I cannot be sure about the filament voltage because one book says 2V and another 2.6V.

Typical Equipment

The 18 set is typical of Second World War radio equipment used for communications between fighting units. Briefly, the set was designed to be carried on one man's back and operated by another while the troops were on the move.

The casing of the 18 set contains a two valved (AR8 & ATP4) transmitter, Fig. 1, and a four valved receiver, Fig. 2. The power is derived from a dry battery housed beneath the transmitter at the bottom of the case. This is fed to the receiver via the 5-pin socket at the top centre of the transmitter panel.

All controls are clearly marked and simple to use. The sender frequency is selected on the right hand, master oscillator, control and the output to the antenna is 'pcaked' by the left hand tuner in conjunction with the eight-position switch at the top right of the meter.

The receiver is even simpler. This is tuned with the same type of control, Fig. 2 and the audio output to the headset is adjusted by the knob to the right of the two headphone sockets.

Note that each of the three tuning dials, Figs. 1 and 2, have a very positive slow motion drive. plus a dial mechanism lock (top right Fig. 1 and left of dial Fig. 2). The 'small' knobs are all the same with a centre screw fixing to their respective shafts.

Both units illustrated are 50 years old and in original condition. So it's not surprising that those spindle screws are very tight.

If removal is necessary, first get some penetrating oil and ease it in around the screw-heads. Then find a screwdriver that exactly fits the slot and, while turning the screwdriver, grip the shaft.


Other nuts and bolts on the chassis are secured with some form of glue to stop them vibrating loose. Traces of this are visible on the nuts on the rear of the front panel in Fig. 5.

The dominant features on the sender chassis on the 18 set, Fig. 3, are the power amplifier valve (ATP4 centre), the master oscillator unit (left, with AR8 inside) and the transmitter tank coil (right). The under-chassis wiring, valve holders,

Fig. 2: The receiver chassis of the 18 set showing interconnecting h.t./l.t. connecting lead (see text).



Fig. 1: Front panel of the transmitter 'sender' chassis on the 18 set man-pack transmitter receiver (see text).



Vintage

potentiometers, jack-sockets and 'small' components are shown in Fig. 4.

Three ARP12s and one AR8 are used on the receiver chassis, Fig. 5, the underside of which can be seen in Fig. 6. Watch out for perished insulation, especially in places where wires pass through the chassis or screening cans (centre. Fig. 5).

If you have to replace any capacitors or resistors when you're renovating vintage equipment, try and get a similar type and put them back in the same position as the original. The careful positioning is very important around trimmers (lower right Fig. 4 and centre left Fig. 6) and tuning coils (inside box and right Fig. 3 and also hetween the left hand valves in Fig. 5 and almost top left in Fig. 6).

Famous Transceiver

I've often referred in 'V&V' to the famous 19 transceiver that was used in Allied tanks and armoured cars during the Second World War. At that time most of the South Downs, above Storrington, were restricted for military training.

After the troops moved on for the invasion a Churchill tank, which had been used for target practice, was left in a field. Obviously the farmer wanted it moved and I am told that it was 'pushed' into a nearby bomb crater and buried.

In 1992, Martin Mace a local military enthusiast and friends began the excavation. Their work was finally rewarded on November 20 1993, when heavy lifting gear and their crews from the 118 Recovery Company REME (Royal Electrical & Mechanical Engineers) of the Territorial Army pulled the tank out and across the field.

Preparations for the final pull on the buried tank can be seen in Fig. 7. Unfortunately the wireless equipment had gone but the turret was dug out later.

Can Anyone Help?

Now it's time to put out a 'Can anyone help?' call on behalf of readers. I'll start with a request for




Fig. 7: Recovering the Second World War Churchill tank from a former bomb crater in West Sussex (see text).

a service manual or circuit of a Ferranti 125. This is a 3-band receiver, using the UCH42 series of valves, for Mr. S. Evans, Euonymus, Burton Row, Brent Knoll, Somerset TA9 4BX.

Next, a copy of the *Practical* Handbook Of Valve Radio Repair, by Charles Miller is needed by John McCabe, 121 Garvaghy Road, Portadown, Co. Armagh, N. Ireland BT62 1EH.

Finally, a 2-pin plug for the front panel of an R109 receiver, a manual for a Layfayette HA700 and the dial cord drawings for an Eddystone ECR receiver are needed by Andrew Humphriss (0926) 400876. I hope someone can help our readers out, but it's time for me to shut up the shop for this month as I've run out of space. However, don't forget the 'V&V' letter box is open all the time and I look forward to reading your letters which can be sent to 'Faraday', Greyfriars, Storrington, West Sussex RH20 2HE.







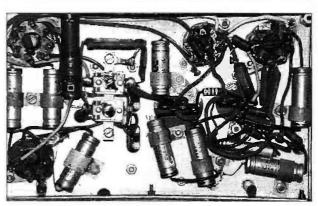
Fig. 3: Inside view of the 18 set transmitter chassis (the v.f.o. is in the screened compartment).


Fig. 4: Under chassis view of the 18 set transmitter section.

Fig. 5: Receiver section of the 18 set.

Fig. 6: Underside view of the 18 set receiver.









P R Н U Ξ R G 0 G Ŝ Ζ Т

This time Peter Hunter GOGSZ asks the question what is the most popular use of the computer in the shack?





in the shack?' Whilst I've never really given this a lot of thought in the past, I can honestly answer, without any doubt, that there's no 'clear' leader.

However, packet radio and log keeping are undoubtedly at the top of the list. Almost every operator with a computer in the shack uses one, if not both, of these facilities.

Whilst packet can be operated without a full blown computer (i.e. by using a 'dumb terminal'), the majority of packet systems are connected to a computer of some description. This isn't the case with a logbook of course.

A note pad and pen is all that's needed for logging. But, if you do a lot of logging, and especially if you need to search back through the log, then a computerised log is a must.

Packet Software

So, is there much software to pick from? Where packet radio is concerned there are a lot of programs for the PC. especially in the 'Shareware' market. Only a handful of these can be considered to be in the 'top league', and of these Lan-link is without a doubt the best that I've seen (if you know of a better one, please send me a copy).

On the commercial side, most of the multi-mode units have 'dedicated' software packages available at extra cost. However, commercial, as well as non-commercial (Shareware, public domain etc.), software for computers other than the IBM compatibles, seems to be extremely rare. These machines are usually limited to one, or maybe two, programs, and these are not up to the standard of the PC programs. Why is this?

With packet being such a popular mode around the world and in spite of many amateurs using computers such as the AMIGA, the ST, and the BBC range (to name just a few), all good programmers seem to be concentrating their efforts on computers with the Intel Inside motive.

This is a great pity really, as all of these machines mentioned have powerful capabilities. The Amiga 1200 for instance is a full 32 bit machine, with built in IDE hard disk drive controller (with space for an internally fitted hard drive). It is capable of driving a multiscan monitor with SVGA graphics, plus a lot more. So come on you

programmers, how about some software? I'll be more than happy to review or publicise it for you, just send it direct to me at the address at the end of this page.

Logbook Programs

Logbook programs however, are a different matter altogether. These are available for just about every computer on the market. Some are free, some cost a few pounds and some cost a lot. Logbook programs come in different shapes and sizes. From the 'all singing, all dancing', super wonderful do everything, down to the very basic and simple information storage. programs.

One of the better logbook programs is the G4TYF Log. This is a program that does everything you could ever want an electronic logbook to do. The G4TYF Log comes on two disks and includes a very easy to read 20 page printed manual

An INSTALL program on disk takes all the work and worry out of getting the files onto your hard disk. Whilst this logbook is easy to use, it is extremely powerful in use. Log entries are saved to a file (LOG 1, LOG 2, LOG 3, etc.), these files, each of which hold 2000 entries, (and there is no limit to the number of these files you can have) are automatically

C	allsign	GATYF	HQC	l Entry	Callsign	Nane
	lart Tine.					
- Fi	requency	7.050			GANAB	
- Pe	ouer	100			N9DHM	CHARL-LE
- Mi	de	FJE			GBOLFC	LEE
- D	¢	59			KASKRY	DOM
R		59			GOISN	GEOFF
- Ha	ane	Ernie			UBSQDF	EUGENE
- 0	th	Bp Auckl	and Durhan		GM4TYF	Ernie
- 1	.a.B	RAFFARS			GOKIF	
- Lo	ocator	TENZTEN			GATYF	Ernie
- Ri	enarks	Version	2.08 issued	12/12/92	RABARN	ALPHONSE
- D.	ate	16-12-93			UZITNW	MIKE
E	nd Tine				LAOFN	DOROTHY
		1.1.4		I> Help	UA3DR	LEO
-		Date of c	ontact		RAZEM	UNERIE NA
<u> </u>				-	PCZSBJ	
-11-9	93 22:04 2	2:04 145.5	30 20 FJE	59 59 ./	GATYF	Ernie

Fig. 1: A screen grab of the G4TYF Log in action.

created by the program.

The reason for this is so that they can easily be saved to a floppy disk for backup purposes. However, when searching for a callsign (just press the F (for Find) key) and the program will search all the log files that it can find. This also applies when adding a new entry to the log. If the station has been worked before, all relevant information (name, OTH, etc.) will be automatically inserted, as will today's date and the current time (see the screen dump in Fig (1).

A configuration file allows you to pre-enter information about your station, this includes the type of rig and antenna system for h.f., v.h.f., u.h.f., etc, this information is used for automatic entry into appropriate sections of the program. The G4TYF Log also has very powerful printing capabilities for printing QSL and Info labels, as well as log pages. An ICON (LOG .ICO) is included on the disk for running the program from Windows.

The good news is that the G4TYF Log is available for the IBM type of PC, and also for the Amiga. Both versions operate in much the same way, so what I have said here applies to both.

The one exception is that the Amiga version can run from floppy or hard disk, whereas the PC version is designed for hard disk use only. However, if you only have a floppy drive machine, a special version (which has all the power and facilities of the hard disk version) is available on request.

There is also a demo version of the G4TYF Log which is available free of charge! Just send a formatted floppy and return post and packing. The free demo has all the facilities of the full package, but is limited to just 30 entries.

If you're an individual or club, running a Special event station, a GB version (full package) is also available free. Just send a copy of the authorization document from **RSGB** with your request.


The G4TYF Log costs just £25 (any version). Or £26 Sterling if overseas. This includes the printed manual and free updates for one year, as well as postage etc. Send your money (and don't forget your callsign) to: G4TYF Log, 64 Gurney Valley, **Bishop Auckland DL14 8RW.** A telephone helpline is available, if you need more information telephone (0388) 607500. Many thank's to G4TYF for sending the review copy.

That's it for another month. Keep those fingers on the keyboard. 73 to you all, de Peter Hunter G0GSZ, 2 Mayes Close, Bowthorpe, Norwich NR5 9AR. Tel/Fax: (0603) 748338 Packet: G0GSZ @ GB7LDI.#35.GBR.EU



This month Paul Essery GW3KFE takes a look at the use of QSL Managers, conditions on the band and your letters.





Years ago, you made a contact, then sent - and in due course received - the card. Then came the 'Age of the Manager!' At one time QSL

managers were useful. I recall the enormous help given by the then G3NMH to the VP8 gang. At that time a letter to VP8 took months to, arrive, so a manager was justified.

Justification for a manager still applies to a few outlying spots - ZD7 and VR6 come to mind. But I think it's not in any way relevant to the majority of todays QSL managers who are in it, (despite their denials) for the money.

If that's the way the modern amateur wants things, so be it. However, the demands for dollar bills, IRCs and so on are totally unjustified where two groups are concerned: the newcomer to the DX hobby, and the pensioners.

It seems to me that the system needs a radical shake-up. If we must go on with silly bits of pasteboard on the shack wall, let it be a requirement that a DX station or manager guarantee that any requests coming via the Bureau system will be honoured in the same way.

Looking At Conditions

Looking at conditions, these continue like the weather ... essentially awful! Current h.f. conditions, by the way, can always be got from a listen to DK0WCY on 10.144MHz.

The bulletin from DKOWCY has the following form. First comes the relative sunspot number R.

Secondly from DK0WCY comes the flux. Thirdly comes the Boulder (USA) observations for the value for AK.

Next (fourthly) DK0WCY provides the Wingst, Germany, AK. The fith parameter is the NOAA figure for K.

The sixth paramater from DKOWCY is SUNACT, the forecast for solar activity. The seventh is MAGFIELD giving the state of the earth's

magnetic field.

The eighth parameter is the chance of short wave fadeouts (SWF). Finally, number nine provides an indication of h.f. band conditions.

Even if you've forgotten your Morse, just memorise letter W - on DKOWCY. The Ws are WARNINGS implying problems!

You might follow this with a ten-minute round of the beacons on 14.100MHz. Each beacon transmits for one minute in ten, with power levels altered every 15 seconds as follows: 100W, 10W, 1W, and 0.1W. If all this isn't too

discouraging, I suggest you go and work some DX!

Pitcairn Island

There's a population of 59 on Pitcairn Island, VR6. With twelve of the Islanders holding amateur licences at the time of writing, they must be the highest density amateur radio population in the world!

On a different tack, I hear the Pratas Island DXpedition is still a doubtful starter. Personally, I'll be very surprised if this one gets anywhere!

A possible new DXCC country is proposed by DK9KX. It's Huangyan Dao, otherwise known as Scarborough Reef at 15.07N and 117.51E, a possession of the People's Republic of China. A detailed proposal is, Lunderstand, in the hands of the DXAC as this is being prepared.

Increased interest in IOTA has led to a proposal for c.w. spot frequencies. The IOTA Committee therefore proposes 28.040, 21.040, 14.040, 7.020, and 3.520,MHz on a non-interference basis.

The CQ WW WPX Contest will as usual run the s.s.b. leg over the last weekend in March. The c.w. leg will be held in the last weekend of May. So, don't say I didn't mention it in good time!

Your Letters

I've 'gone on a bit' this time and it's time to look at your letters. So we must be brief on the mail - sorry folks! First off, there's Angie GOHGA in Stevenage. She has been somewhat occupied with sked contacts and v.h.f., much to the detriment of DX. On the other hand, even skeds keep the inside of the rig - and hence the spiders warm and dry!

Listener Matt Spencer runs a Sangean AT803A receiver. Matt uses 30m of wire for his antenna, eastwest, at his QTH in Redhill, Surrey. On 3.5MHz he managed some East Coast Ws, VEs, VOs, UA9MA, and X5AE, Banyaluka.

Listening on 7MHz brought Matt Europeans plus V26B. On 14MHz HK1HHX, OA4ANR, PT7CB, P40L, and YV5NCJ show how directive such an antenna can be. Finally Matt's 21MHz report showed where east and central North America were prominent, plus Canadians, and AK1L for 10TA NA55 off the Maine Coast of the USA.

I've also got a first letter from Mark Trotman GOTYA, from Barnwood, Gloucestershire. Mark prefers c.w. but will take an s.s.b. contact if it's worth it! On 28MHz, Mark seems to

have done better than most. He worked with ZD9SXW, 3B8FQ, JY5FA, plus, in the CQWW SSB Contest, numerous N. American, Caribbean and S American stations.

On 7MHz Mark worked J6BX, KL7RA, 3A2LU, and on 14MHz FY0LK. The TS-690 at 100W does the electronics, and for 28MHz there is a 3/4L wave vertical, plus a halfsized G5RV at around 12m for the other bands.

Now to G2HKU in Sheppey. Ted says he doesn't recall so prolonged a period of lousy conditions and I agree. However, Ted notes OY9JD on 1.8MHz c.w., plus ON7BW on sideband. On 3.5MHz, Ted only mentions Europeans but all on low power from the IC-721S. While on 7MHz there was T9/PA3DZN.

On 10MHz, the low-power rig snapped up OJ0/OH1VR plus also G5RV himself on 14MHz. As for 18MHz, again the QRP c.w. but this time ZB2/G3MRC and 9H1AZ. Taking 70W was necessary though to connect with PYOFM on Fernando do Noronha. Another Fernando do Noronha station was PYOF on 21MHz along with YN/SM00IG. Finally, 28MHz brought JGDX.

Don G3NOF in Yeovil is optimistic enough to lay most of the blame for the band conditions at the door of short daylight hours. Between 1400-1500, Don noted openings; short path to VR6 and long path to VK9XN

'Clicks' of the month for Don include VK9XO for Christmas Island and VQ9NY on 14MHz, plus TI2Cc on 21MHz. On 18MHz Christmas Island had turned into VI9XN as well as VK9XO, to complement VR6TA. Finally 24MHz for ZF2ML and 9Y4N although Don doesn't mention antennas, power levels or times.

Finally, Leighton Smart GWOLBI in Trelewis who has been otherwise occupied with a community-based scheme. However, Leighton found time to fit an amplified microphone to his FT-747, to the benefit of his sideband results.

On 1.8MHz, GM3YXM in Ullapoool was a long sideband chat at the 1W level, plus OY9JD and GI0KOW. Leighton's 3.5MHz QRP provided PA3GEG, SM6JXO IK3LLD, all on c.w. As for 21MHz sideband, Leighton managed YU1AXY, UB5KEI, and SV2BFN.

Finally

Finally, I must thank all those who were so kind as to send me Christmas cards. Deadline for next time, as usual, the middle of the month; the address 287 Heoly-Coleg, Vaynor, Newtown, SY16 1RA. If you have any views on the QSL front or any other operating gripe, please let me know!



PAT GOWEN G3IOR

The latest details on the coming Phase III-D satellite were given out by the designers and engineers at the recent University of Surrey AMSAT-UK Colloquium. They are passed on to us by **Richard Limebear** G3RWL of AMSAT-UK.

Seene

New Mode Classification

The coming Phase-III-D spacecraft won't carry integrated transponders as such. It will carry separate receivers and transmitters that can be interconnected by a matrix to permit any four independent connections.

The original mode classification such as mode 'A', J, etc. will cease. It will be replaced by a designation of interconnection according. to band.

New Terminology

The new terminology will call the 145MHz band 'V', the 1.2GHz band 'L'. The 5.6GHz band will be called 'C', 435MHz band 'U', the 2.4GHz Band 'S' and the 10GHz Band 'X'.

In the new system the first letter denotes the uplink, e.g. the frequency band that the user transmits on. The second is that which the satellite transmitter downlinks, e.g. that to which users listen.

So, an on board 435MHz receiver connected to a 145MHz transmitter, originally called 'mode B', will in future be called 'mode UV'. And a 1.2GHz receiver connected to a 2.4GHz transmitter will be called 'mode LS', and so on.

A completely new uplink will be present on C band, using approximately 5.654 GHz. The 10GHz band downlink power will be some 40 watts pep. Automatic on board doppler shift correction is planned.

Passband Very Wide

Compared to existing satellites the passband of some of the links will be very This month Pat Gowen G310R reports on the up and coming PHASE-III-D satellite with its superior amateur space-communication capabilities.

wide, up to 500kHz in fact! It's intended that while half of the link will be for voice and c.w., the other half will be allocated for high speed digital use.

The lower frequency bands will have 9600bps digital links but we can expect even more rapid links on the higher bands. There should be no shortage of supply for all these new systems, as on board power generation will make 800W available from the spacecraft's 28V supply.

Signal Levels

Both OSCAR-10 and OSCAR-13 were found to be disappointing in the signal user levels provided. But it can now confidently be said that Phase-III-D should give an adequate signal for users without specialised antennas and receiver front ends.

The OSCAR-13 145MHz transmitter runs 50W to a 5.5dB gain antenna, resulting in 180W e.r.p. (effective radiated power). However, PHASE-III-D will have 300W going to a 11.1dB gain antenna. The PHASE-III-D antenna will produce 3.86kW e.r.p. This is a gain of 12.9dB or more than 16 times over.

On 435MHz the gain from PHASE-III-D's antenna over OSCAR-13 is 13.6dB. This is 20 times the strength, as Phase-III-D will produce 300W to a 15.3dB gain antenna.

On 2.4GHz the PHASE-III-D's 160W to a 19.5dB gain antenna will result in 14.26kW e.r.p. This will be an improvement of 32.5dB over OSCAR-13, which satellite has just 1W to a 9dB gain antenna. On 10.5GHz the new spacecraft will have an e.r.p. of 25.3kW!

Builder Found

Readers may recall that in my earlier information of the coming PHASE-III-D satellite no mention was made of mode 'B' (now mode 'UV'). This was because at that time no builder could be found to design and counstruct the 145MHz




Fig. 1: Decal for the coming Phase-III-DD Spacecraft.

downlink transmitter. Enquiries by AMSAT-UK to find a specialist were successful. The 145MHz will now be desdigned and built by Mike Dorsett G6GEJ, a member with considerable expertise in this field.

The on-board RUDAK-3 unit will be compatible with PACSAT protocol use with at least 1200 and 9600 bps and other baud rate speeds.

The DAMA protocol may be implemented as a tool to limit uplink collisions. This protocol polls selected ground stations to transmit rather than the open access method normally used for terrestrial working.

The Rudak computer will also be capable of taking over control of the spacecraft in the event of a failure of the Internal Oscar-13 Housekeeping Unit (IHU).

Three Cameras

The pictures from the Japanese SCOPE experiment will be digitised and downlinked via RUDAK-3. The SCOPE will be equipped with three cameras. Two will be earthpointing, the other will be for celestial imaging.

Spacecraft stabilisation will be initially achieved by magnotorquing the spinning spacecraft until it's placed into the final intended orbit. From then on the spin will be damped and momentum wheels brought in to provide 3-axis stabilisation.

Heat pipes will be used to provide thermal control, otherwise the side of the stable satellite facing the sun would be too hot whilst the opposite side freezes. The great advantage of this technique is that it will allow the antennas to point earthward at all parts of the orbit.

Replacement In July

The new replacement spacecraft will be launched in July 1995. This is just about the time that OSCAR-13 will plunge into earth's atmosphere.

The PHASE-III-D satellite has been designed for a planned 10 to 15 year lifetime. So a timely replacement with dramatically improved function will result. This will allow the continuity of intercontinental satellite DX on the proviso that the needed funding can be found.

Appeal For Funding

The AMSAT groups around the world have launched an appeal for funding the new spacecraft, at a cost of some £3.25 million. All users and enthusiasts are invited to contribute.

In Britain, AMSAT-UK, who have already raised £15 000, will gladly receive your contribution. Please send your donation to: AMSAT-UK, 94 Herongate Road, Wanstead Park, London E12 5EQ, United Kingdom.

Donations in the form of cheques, Visa, Mastercards and Eurocards are all acceptable. In return you will receive an illuminated scroll acknowledging your support.



Roger Cooke G3LDI, continues his look into TPK the terminal program and has news of New Zealand packet radio working. before providing the latest update of his support of Amsat Phase3D.



Fig. 2: This is Ralph's station, his packet setup sits on another desk. How about those awards on the wall then?

decoded without your intervention. Full crash recovery of

aborted binary downloads using error checking extended protocol YapC.

On-Line, windowing text editor, with fully automated callsign and routing capture facilities. This assembles the outgoing message headers for you. You can include sections of a received message automatically to aid the clarity of your replies.

Both TPK and FBB help files are on-line and available at your terminal by use of a Hot-Key, so you never need to request overthe-air HELP.

You can monitor traffic from selected callsion in a separate window whilst connected to another station.

It also has programmable function keys and macro commands, full mouse support, and G8BPQ TheNode interface. The software is so useful, the list does on... I've shown you a few

things that TPK can do, and

Fig. 3: What a great registration number on his car.



The packet station at 2L2AAV.

TPK works with most TNC's including TNC-2 and clones, PK-232 and Kantronics. Example set-up files for TPK, and reference set-up files for TNC2's with either 1.1.6, 1.1.7 or 1.1.6+PMS are included.

The author is Gerard Regnard FC1EBN @ F6ABJ.

New Zealand Packet

Recently during a recent speech(!) QSO with a station in New Zealand, we started discussing packet radio. My contact was Ralph Cooper ZL2AAV who sent me the following information and photographs.

Ralph lives in Marton and is very active on the h.f. bands, but he also uses packet, Like so many DXers he uses the packet cluster to keep up to date with the latest DXpeditions and so on.

Packet in New Zealand continues to expand at an explosive rate. And there is a very comprehensive Network linking both North and South Island.

There are many permanent hill-top 'Netrom' sites and a BBS network as well as h.f. gateways linking with Asianet. There are also Satellite gateways sending traffic via UO-22. Most of the Network software uses Thenet with a few oddities, such as 'Rose'. The repeater network for the North Island and the BBS



network are quite comprehensive. However, since my information is now fairly old, it's probably been improved since then.

One of the most popular terminal programs in New Zealand is Lanlink. A test message from Ralph took just under 24 hours from writing to my reading it.

Mail from the UK will go via either GB7LAN, the Satgate, or an h.f. link such as mine to SV1IW or UA6LU, then to 3B8, YB0, and finally 71.

Packet Book

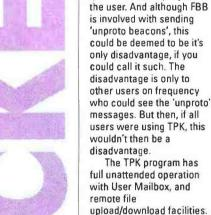
Since my Packet BBS Survival for the Beginner is selling well and producing some pennies for the Amsat Phase3D fund, there is now available the OOC file for FBB BBS, spiral bound in the same way, price £9 inclusive postage. Again, profit to the Phase3D fund.

The BBS Survival Guide is now on the second printing, with some suggested modifications. My thanks to those who bought one and I hope it is proving helpful.

That's it for another month. News views as always to G3LDI @ GB7LDI, QTHR or Tel: (0508) 70278. Happy packeting!



Practical Wireless, March 1994



Panonana

Last month I gave a general view of TPK, the terminal

program that's gaining in

popularity. I've had several

requests to give some more

information on it and what it

I've found TPK really is quite a versatile program for

The TPK program has

The BBS software FBB

sends out each message

header as a broadcast

beacon. This part of the

and it builds up a list of

header is captured by TPK

message headers identical

need to connect to the BBS

With LIST mail, you

you want to see, or select

Key-Word search, and TPK

will acquire the data using

at your station is checked

for presence of '7PLUS'

data, and extracted.

Completed files are

assembled and then

Message data received

FBB style compressed

forwarding.

"tag" each message (or file)

to the BBS. So you never

at all.

does.



Fig. 1: Ralph Cooper ZL2AAV, taken in a rare moment when not using packet radio, or award chasing.





R.P. TRA

£14.99

SANGEAN Portable SW Antenna ANT 60 Greatly improve reception power of portable shortwave receiver . Easy hookup to snap onto

external AM antenna jack extends to 7 metres (23 feet

telescoping rod antenn or plug into radio's

Suitable for all kinds of shortwave radios.

MVT 7100

FREE POST AND PACKING WITH THIS ISSUE ONLY

Portable for indoors and outdoors.

For more information and prices send SAE to:-AA&A Ltd., Sycamore House, Northwood, WEM, Shropshire SY4 5NN TEL. 0948 75666 FAX. 0948 75668

We shall be at Pickets Lock displaying our range of

LONDON

COMPUTER SHOW

Tel: (0562) 730672

Fax: (0562) 731002

(CFPCO) LOOP Antennas & ATU's, Baluns etc.

Tel: 021 460 1581

Antenna Workshop

This month Peter Dodd G3LDO, in response to some of your letters, explains a few terms that are causing difficulties.

From some of the letters I have received from readers it's apparent that there is some confusion with some of the terms used in antenna technology. So in this Antenna Workshop, I'll try and define some of these terms as a glossary.

In Fig. 1, an electromagnetic wave is radiated from the antenna. This (3-dimensional) electromagnetic radio wave (also known as a free space wave) has a wavefront that can best be envisaged as the surface of a rapidly inflating balloon. Imagine this balloon starts to inflate the moment the transmitter was switched on.

An electromagnetic radio wave comprises both electric and magnetic components. The sinusoidal r.f. energy at the anfenna generates a sinusoidal magnetic field (also known as the H-field). This fluctuating H-field, in turn generates an electric field (also known as the E-field). An electromagnetic field is said to be polarised, by convention, the plane of polarisation being that of the Efield.

The space around an antenna is broken down into two (distance) zones. These two zones are classified as the near zone*, and the far zone* respectively. In the far zone the H and E fields combine to produce the electromagnetic wave.

Because of this combination of E and H fields, antenna field strength measurements are normally made with an E-field meter (a diode field strength meter is an E-field meter ‡). These measurements must be taken some distance (in wavelengths) from the antenna.

In the far zone the E and Hfields decrease at a rate inversely proportional to the distance squared. A series of signal strength measurements, at a fixed distance in three dimensions, all around the antenna will produce a plot known as a polar diagram or radiation pattern.

Polar diagrams of some antennas are shown in Fig. 2 and Fig. 3. (Remember that these are sections through a 3dimensional plot). A vertical slice through a 3dimensional plot is known as an elevation plot. A horizontal slice is called a azimuth nlot.

Transmission Lines

A transmission line is an arrangement of conductors used to transfer r.f. energy from one point to another. Radiation loss is prevented by ensuring that the electromagnetic field (E-field) from one conductor is balanced everywhere by an equal and opposite one from another.

There are two types of transmission lines, both types normally comprise of two conductors. Open wire feeders comprise of a pair of parallel wires, with insulators to maintain the spacing.

The second type of transmission line is arranged with one conductor (tube) enclosing the second conductor. Insulation is used to maintain the distance between the conductors. The flexible form of this feeder you'll all know as coaxial cable.

A transmission line has a surge or characteristic impedance that is dependent on the dimensions of the parts. This is the apparent impedance the lines would have if they extended to infinity.

The impedance of many open wire feeders is between 300 and

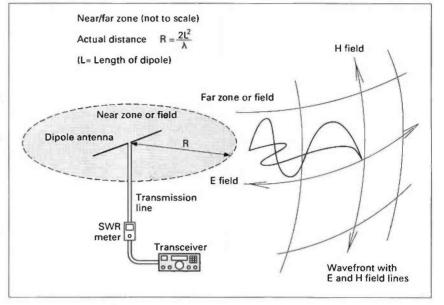


Fig. 1: Radiation of an electromagnetic wave.

 600Ω . Coaxial cables used for communications systems, normally have an impedance of 50 or $70/75\Omega$.

Tuned Circuit

Connecting an inductor and capacitor together forms a tuned circuit that has a natural resonant frequency. Such a tuned circuit is said to have 'lumped' constants.

An antenna system also has a natural resonant frequency, though in this case the inductance and capacitance are distributed along the conductors. In this case the circuit is said to be a linear or distributed circuit.

Because r.f. energy surges along the conductor twice in one cycle, the shortest conductor to resonate at a given frequency is a half-wave (at one frequency only) dipole. In this antenna, the current is at a maximum at the (centre) feedpoint. In many antennas the radiation and the feed impedances are the same.

On a 'long wire' antenna the current and voltage distribution varies sinusoidally, 90° out of phase with each other, along its length.

The feed impedance can be measured using a receiver noise

bridge, and is the relationship of the applied r.f. voltage and the resultant r.f. current at the feedpoint.

The radiation impedance is a function of the total power radiated by the antenna and the value of the r.f. current (at one point) squared.

At Resonance

At resonance the capacifive and inductive reactances are equal, so cancelling out. At resonance only, the feed impedance is purely resistive. At frequencies above and below resonance the feedpoint has inductive and capacitive reactance respectively.

When the antenna feed impedance and the transmission line characteristic impedance are the same, all the r.f. power is transferred to the antenna. Any difference between these two impedances causes some of the r.f. energy to be reflected back towards the transmitter. Because both these waves are travelling on the same transmission line in opposite directions, at the same velocity, they will create interference patterns, or standing waves.

Measuring the peaks and troughs of the standing waves,

allows the degree of mismatch to be measured. The standing wave ratio (s.w.r.) is measured using an s.w.r. meter and indicates the ratio of mismatch. If we consider the characteristic impedance of the transmission line to be 50Ω , then a load of either 100 or 25Ω will create a mismatch ratio (s.w.r.) of 2:1.

The transmission line connecting the transceiver to the antenna also has resonance at some frequency (or harmonically related frequencies). If the resonant frequency of the feeder is the same as the transmitter, then radiation may occur from the transmission line. This re-radiation can severely distort the antenna pattern.

Beam Or Array

An antenna system comprising several elements spaced some distance apart is known as a beam or array.

The gain (compared to a reference antenna) is achieved by controlling the amplitude and the phase of the currents in each of the elements. This is achieved in one of two ways;

- 1: By connecting the transmission line to one driven element. All the other parasitic elements, by their proximity, are coupled to the driven element.
- 2: By connecting transmission lines to all of the elements and controlling their currents through one, or more, phasing networks.

An array can have the maximum field of radiation broadside to the elements i.e. perpendicular to the axis of the array (and the plane containing the elements). This type of array is called a broadside array.

Beam antennas, such as a Yagi, whose maximum radiation occurs at right angles to the plane of its elements, are known as an endfire antennas.

The r.f. current flowing in resonant driven elements is greatest at the resonant frequency. The gain of a beam or array is also the greatest at one frequency. The frequencies, above and below the optimum frequency, where the power gain has fallen by 3dB, gives the antenna bandwidth.

Directivity Gain

The **directivity gain**, in a given direction, is defined as the ratio of the radiation intensity in that direction to the radiation of a reference antenna.

Radiation from a practical reference antenna can't have equal radiation intensity in all directions. For this reason a hypothetical point source reference antenna, that radiates equally in all directions, has been devised.

The theoretical antenna is known as an isotropic radiator, and is used as a reference when

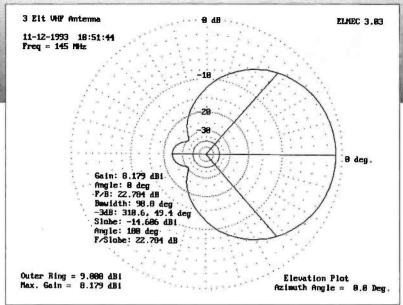
mathematical modelling an antenna. The term **dBi** is then used (the i signifying an isotropic radiator as reference) when using this reference, see Fig. 2 and 3.

Because it is impossible to construct a point source reference antenna we need something more practical when making antenna measurements. In this case a resonant reference dipole is often used. The term **dBd** (d for dipole) is used in this case

The front to back ratio is the ratio of the radiation intensity of the main forward lobe compared with the radiation intensity of the maximum rear lobe see Fig. 2. The half-power point each side of the main forward lobe is termed the beamwidth.

Effective radiated power (e.r.p.) is the r.f. power at the antenna, multiplied by the gain of the antenna.

The ground under the antenna acts as a reflector. The phases of reflected and directly radiate waves produce lobes, **Fig. 3**. The angle of the lowest lobe with the greatest



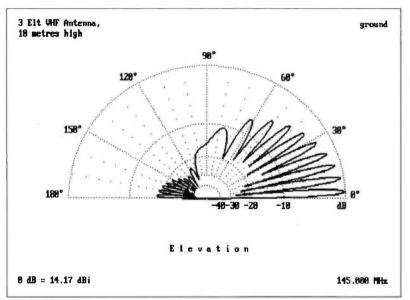


Fig. 2 (Top): Free space elevation polar diagram, illustrating gain, front-to-back ratio and beamwidth.

Fig. 3 (Below): Polar diagram showing ground effect on a 3-element Yagi 5 wavelengths high.

gain is termed the angle of radiation.

For simplicity this ground effect is often ignored when making a mathematical model of an antenna. Such a model is called a free space model. Fig. 2 shows a free space model of the same antenna shown. * I've used the term zone rather than the better known term 'field' (i.e. Far Field). I've chosen to do this so that I can use the term 'field' to describe the electrical and magnetic fields in the same paragraph.

The late D. J. Smillie GM4DJS, described a dipole field strength meter on page 36 of the February 1993 issue of *Practical Wireless.*

DAVID BUTLER G4ASR

David Butler reports on the activities on the v.h.f. and u.h.f. amateur bands and has some interesting feedback from readers on using light waves for communications. David rounds off by providing details on publications aimed at the v.h.f. and u.h.f enthusiast.

report

The lack of any decent tropo, the scarcity of auroral propagation and the recent gales all conspired to make conditions during December rather poor. At my QTH, the winds on December 9 were gusting to 100kph at 1600UTC, about 6 hours before the maximum.

The photograph, Fig. 1, shows part of the remains of my 6-element Yagi for the 50MHz band. The stub mast was literally ripped off the top of the rotator with part of the upper bell- housing.

The mast with the 50MHz Yagi (11m long boom) and the 70MHz Yagi lodged on top of a fir tree about 7m up hanging by the feeders. Hopefully, radio conditions (and the weather!) will have improved by the time you read this!

During the period February to April we can look forward to the possibility of some auroral openings. This will be followed by the Sporadic-E season from May through to July. So, get your antennas repaired now!

Tropo Conditions

There was very little tropo of note during December. But **Reg Wooley GW8VHI** reports further of the excellent conditions during October and November.

Reg is the driving light behind G6RAF. This callsign belongs to the RAF North Luffenham Club station and it is found in operation mainly on the 144 and 430MHz bands.

On this 144MHz band G6RAF uses an FT-726R transceiver driving an SSB Electronics amplifier giving 110W output. The antenna system consists of 2 x 21element Yagis at 23m above ground fed with LDF4-50 heliax cable.

In the last week of October a high pressure system sat over northern England. This allowed Reg to work many stations situated in Scandinavia and northern Germany. During the evening of October 29, propagation was particularly good over large areas of Europe. This enabled contacts to be made by G6RAF into northern Germany (J043, J052) through Switzerland (JN37) and down into central France (JN06, JN17).

At 1815UTC Reg was tuning around and heard a station speaking Russian, mentioning the callsign SP2NJI. After a few overs he realised that the station he was listening to was working SP2NJI.

Reg realised that he was actually hearing RB5PA in locator KO21. This sort of propagation is pretty infrequent, and it's one of those fleeting occurrences that really needs getting in the log!

The only problem facing Reg at G6RAF was to break the pile-up of DL stations calling. However, at 1832UTC he eventually got through and a contact was made with RB5PA. A truly remarkable QSO!

On the following days, before the high pressure slipped away, more DX contacts were made by Reg at G6RAF. Included in the list were HB9ACA (JN36), HB9MIN/P (JN37), HB9SNR (JN36), OE5XBL (JN68), OK1AGE/P (JO70), OK1VEI (J070), SM7CMU (J057), and SM7LXV (J065).

The station of I2FHW was heard at G6RAF on October 31 working ON4GG, but he could not be raised. During the middle of November the tropo conditions were 'up' again with the 430MHz band open from Scandinavia through to Spain.

Contacts worked by G6RAF on s.s.b. included EA1DKV (IN53), EA1TA (IN53), LA6VBA (J048), OZ7IT (J046), SM4DHN (JP60) and SM4JWI (JP70). Further high pressure on December 3-4 enabled the Swiss beacon HB9F (432,984MHz) to be copied but very little else was reported by Reg at G6RAF.




Fig. 1: David Butler G4ASR suffered from a bad case of wind recently and his antenna system suffered badly.

Monitored Packet

A thought recently occurred to **Ben Summers G0S00** whilst looking at monitored packet radio text. He noticed that during high pressure periods his 'heard' list showed packet bulletin boards and nodes from some distance away.

Ben tells me he doesn't have an amazing site or large antennas but reckoned that this data could be used as a form of propagation indicator. Packet radio, it seems, can be very useful for this purpose.

Packet radio means that there are hundreds of stations operating on one frequency, all giving their locators and working in a computer readable format. All you would need is a computer to listen to a user packet channel on the band you're interested in.

Your computer could then work out the distances between you and the other stations and sound a warning when they exceed a certain threshold. And more than that, the system could also give you an idea in which direction to beam!

Interestingly, and coincidentally I have received information from Dirk Koopman G1TLH. Dirk is sysop of the GB7TLH BBS, who has written a program to do exactly what Ben G0SOQ had in mind. The program allows traffic on multiple ports and frequency bands to be logged automatically.

Dirk's computer program will then give out lists and scatter charts of distances and bearings on demand to users of the node. The diagram, Fig. 2, shows a typical distance scatter chart. Stations heard are arranged into a matrix of Distance by Time in 30 minute slices, on a rolling 24hour basis.

The vertical axis on the matrix in **Fig. 2**, is autoscaling according to the distance away of the best DX station. Each slot in the matrix is either a space (meaning nothing heard) or a digit.

With Dirk's system, the higher the value of the digit the more packets were heard in that 30 minute slot from all stations at that distance. Therefore, when conditions are good further away, slots are filled with higher value digits.

Of course, to get a clear interpretation you need to see the scatter diagrams on a regular basis. In this way you can instantly spot an 'up' day from a typically normal day.

The program developed by Dirk also automatically keeps a log of stations more than 400kms (settable parameter) away. At a glance, this instantly shows when conditions are really good.

The diagram, Fig. 3, shows part of the log for June 11 1993 during two Sp-E events. The first event, between 1556-1601UTC, was to Spain and Portugal and the second between 1651-1656UTC to Italy. More information on how to access this data can be obtained from G1TLH @ GB7TLH.

Aurora Events

Only a handful of auroral events were reported in December effecting the 50 and 144MHz bands. They occurred on December 1, 2, 16 and 17.

Dave Ackrill GODJA (1093) reports working EI8HZ and SM3EQY on the 50MHz band on December 2. This was during an opening late in the evening between 2130-2345UTC.

On the 144MHz band the only DX of note was SM5BSZ (J089) which was reported by Richard Gardner G4WKN (1092). The Swedish station runs 1.5kW into 4 x 14-element Yagis with the ability to alter the antenna polarisation.

The 50MHz Band

Now let's turn to the 50MHz band. I didn't expect to receive many reports during December, and I wasn't far wrongl

Apart from minor auroral events the only other openings were due to the passing of the Geminids meteor shower. This peaked between December 12-14 and allowed contacts to be made with stations up to 1500kms or so away

Neil Carr GOJHC (1083) operated during the maximum of the shower on December 12. Between 1715-1800UTC Neil made s.s.b. contacts with DL7QY, F1BHB, OK1MAC, OK2TU, OZ1BVW, PA3DYS, SM7FJE and SP6JLW.

The Red

Do you remember the article 'Communications in the Red Zone' by Adrian Knott **G6KSN** in the January edition of PW? It described an infra-red communication system operating at 319THz.

David Reynolds G3ZPF reports that in 1970, the year he was licensed, he built equipment operating at optical wavelengths. It started when David's vounger brother received an 'electronic experimenter' kit for his birthday.

David and his brother built an amplifier and used the base/emitter junction of a photo-transistor mounted in a headlight reflector. It was all quite conventional, except that the transmitter consisted of an old radio

with a small mirror glued to the cone of the loudspeaker.

When outside. the speaker was positioned so that the sun's rays were directed onto the receive 'head' across the field. With the radio playing, music could be resolved clearly at the other end.

The range of David's optical project was limited by how accurately the light beam could be directed at the remote receiver. This arrangement gave no inertial slurring of the type that affected systems which used amplifiers modulating light bulbs.

David remembers looking at the transmitter from the opposite end of the field, where it was possible to see the light twinkling. However, he never worked out whether the mirror caused a.m. or f.m. of the sun's rays. Perhaps the weight of the mirror caused the loudspeaker cone to rock in the vertical plane instead of moving sideways David

The receiver 'died' one day when the sunlight through the shack window caught the headlight reflector. This caused the photo-transistor, mounted at the focus, to be 'cooked'. Dave Akrill GODJA recalls building a light-beam telephone many years ago. He remembers having difficulty getting the DCP71 photo-transistor specified for the project.

Actually, he found the trick was to use a plastics cased OC71 and scratch off the black paint!

Specialist Magazines

Readers of 'VHF Report' interested in the more technical aspects of v.h.f. construction and up-to-date operating news may be interested in my personal list of specialist magazines. It's not exhaustive, but it does provide a good selection of quality v.h.f. publications.

I'll start off by mentioning Dubus which is the premier European v.h.f., u.h.f. and microwave magazine for the serious DXer. It's written in English and German and is published four times a year.

Each issue of Dubus contains about 100 pages with a mix of operating news and state-of-the-art technical and constructional

600+ 1 11 1 1111 1 4004 1 111 1 f i 11 1 1 1 111 1 1 1 1 1 1 1111111 11 200+32112211111223242434332123222234132121122211111 2111111111111112121122115111141342345846342211 1111111111132226312241111212223332356311222111 311111111111111111162322222222323239333322579451 24 18 12 6 X axis is time in 30 minute slots Y axis is distance in 50km increments

Distance Scatter Chart Friday November 19 1993 00:09:25 Port 4 Frequency 144.675 Stations: 79 Best DX: GM4AFF Distance: 522km Bearing: 338 deg

(15:56 11Jun93):144.675 dx: (15:56 11Jun93):144.675 dx: (15:56 11Jun93):144.675 dx: (15:56 11Jun93):144.675 dx: (16:01 11Jun93):144.675 dx: (16:51 11Jun93):144.675 dx: (16:56 11Jun93):144.675 dx: EAlBAA distance: 1101 heading: 201 EA2CNT distance: "1410 heading: 196 CTOSB distance: "1740 heading: 196 EA1PH distance: "1410 heading: 196 EA1U distance: "1410 heading: 197 I40SC distance: "1479 heading: 139 IW2EKO distance: "1479 heading: 139 articles. A recent issue, for example, contained details

of the G3WDG 10GHz system, a 1kW p.a. for 1.3GHz and open-wire feeds for 430MHz Yagis.

Subscriptions for Dubus, start with the March issue, and can be obtained from the UK agent. Roger Blackwell G4PMK, 57 Station Road, Scholes, Leeds LS15 4BY.

The magazine VHF Communications is the international edition of the German publication UKW-Berichte. It's published quarterly and contains about 60 pages of v.h.f., u.h.f. and s.h.f. technology.

VHF Communications is a very high quality magazine describing only state-of-theart equipment. Printed circuit boards, modules and software applicable to the articles are also fully supported. The UK agent is Mike Wooding G6IQM, 5 Ware Orchard, Barby, Rugby, Warwickshire CV23 8UF

The VHF-UHF DXer is a monthly UK newsletter for DXers on the bands above 50MHz. Each issue contains about 20 A5 pages covering up-to-date operating news and constructional articles.

The latest copy of VHF-UHF DXer gave reports for the 50, 144, 430MHz and microwave bands. Information about the BCC meteor scatter contest. VE30NT e.m.e. contest and the 6th International e.m.e. conference were also included.

Technical articles covered the VHF-UHF DXer included a 50MHz transverter (by G4DDK of PW Meon fame) and a 144MHz low noise amplifier by WB3JYO. Subscriptions can be obtained from the Editor, Dave Hardy G8ROU,

Thorntree House, Wensley, Matlock, Derbyshire DE4 2LL

Although not obtained on subscription it's well worth joining the UK Six Metre Group just to get the magazine! Six News is a 60page quarterly journal. It aims to provide the best information available on all aspects of the 50MHz band.

Six News includes DXnews, DX-reports, beacon news, propagation and technical articles. Equipment reviews, QSL addresses and readable and informative articles by 50MHz experts are also covered

The UK Six Metre Group has over 800 members in over 50 countries around the world. Subscriptions for the UKSMG can be obtained from Chris Gare G3WOS, Old White Lodge, 183 Sycamore Road, Farnborough, Hampshire GU14 6RF.

VHF Convention

The RSGB will be holding it's 1994 VHF Convention on Sunday February 20 at Sandown Park Exhibition Centre, Esher, Surrey. There will be a comprehensive trade exhibition, specialist groups and equipment test facility.

A full lecture programme and Morse testing facilities have also been arranged. Further details can be obtained from Geoff Stone G3FZL on 081-699 6940


That's the lot for this month as I've run out of space! Please send your reports to me at Yew Tree Cottage, Lower Maescoed, Herefordshire HR2 OHP or via packet radio @ GB7MAD or the DX Cluster system.



Fig. 2: Distance scatter chart produced by computer program written by Dirk Koopman G1TLH (see text).

S Ε R Н Ρ 0 R Т

Peter Shore takes his regular look at the broadcast bands. Peter has some news of developments to Monitor Radio International and Australia's domestic service.







Last July, Deutsche Welle (DW) took over responsibility for European language broadcasting from Detuschlandfunk. From the beginning of January, English language programmes have moved from medium wave to short wave. Two frequencies are in use, 5.96 and 7.285MHz at a new time of 2000 to 2050 UTC.

Deutsche Welle's English Service can also be received on Astra, but there is a change to the transponder. The station can now be found on transponder 2 (RTL Plus). and the audio subcarrier at 7.74MHz

Monitor Radio International, known until November last year as the World Service of the Christian Science Monitor, has been working hard to sell its original North American short wave transmitting station, WCSN.

The WCSNSender was located at Scotts Corner, Maine, on the east coast of the US. The site has a 500kW ABB-built transmitter, feeding to a TCI dual-band curtain antenna, formed of a 4 x 4 dipole array that is horizontally slewable.

The station in Maine is new in broadcasting terms. Construction started in 1985 and the station was on the air by March 1987. Now Monitor **Badio** is consolidating its North American operation to its newer site in Cypress Creek, South Carolina, with the call sign WSHB. There are two 500kW ABB transmitters and five TCI dual-band antennas.

Ed Evans, the Senior Station Manager, told me on the 'phone from the site that negotiations to sell the Scotts Corner station were well advanced and that a contract was due to be signed in January. Work has also started to install a third transmitter at WSHB to take over WCSN transmissions.

At the present, WSHB carries much more output than the site further north in Maine. The last chance to tune in to Monitor Radio International from WCSN must be coming soon.

The new winter schedule

lists for WCSN are: 0400-0500 on 9.84MHz to Africa with a 75 bearing; 0500-0600 on 9.84MHz also to Africa but with a 90° bearing; 1800-1900 on 21.64MHz, to Africa with a 90⁰ bearing; 1900-2000 on 21.64MHz, also to Africa but with a 105 bearing; 2000-2100 on 13.77MHz to Africa with a 90° bearing; 2100-2200 on 5.85MHz to Africa and Europe with a 60° bearing.

The WCSN site is reported to have been sold to an organisation called Prophecy Countdown Inc., based in Florida, for US\$5 million. It intended to start broadcasting on January 17, with ownership of the site completed by September.

Test Transmissions


Look out for test transmissions through until, the end of March from Adventist World Radio (AWR), broadcasting from facilities hired from Radio Slovakia. On January 8, an inauguration ceremony took place at Rimavsaka Sobota, one of two short wave sites in Slovakia, with senior members of AWR's staff.

There are two 250kW transmitters that carry Radio Slovakia's programmes to Europe, Africa, the Middle East and parts of Asia. The AWR service will be timesharing on the existing transmitters.

English language broadcasts from Radio Cairo can be heard beamed to Europe at 2115 to 2245 on 9.90MHz. There is also a chance of catching transmissions to Asia at 1215 to 1330 on 17.595 and to Africa at 1630 to 1830 on 15.255 and 2030-2200 on 15.375MHz.

China Radio International is now relayed by broadcasters in many parts of the world, as well as being carried on its own extensive transmitter network in the People's Republic. English transmissions are heard to Europe at: 2000-2100 on 9.92, 8.26, 4.13MHz; 2100-2200 on 9.92, 8.26, 6.95 4.13MHz; 2200-2300 on 7.17MHz (transmitter in Russia)

English to North America:



Radio Nederland

0000-0100 on 11.715, 9.78 (both from Mali); 0300-0400 on 11.715, 9.78 (both from Mali), 9.69MHz (Spain); 0400-0500 on 11.84 (Canada), 11.68MHz (French Guyana); 1200-1300 on 15.21MHz; 1300-1400 on 15.44, 11.66, 9.715, 8.425, 7.405MHz (also beamed to Asia).

English to Africa: 1600-1700 on 15.13, 15.11 (both Mali), 11.575, 4.13MHz; 1700-1800 on 11.575, 9.57, 8.26, 7.405, 4.13MHz; 1900-2000 on 9.44, 6.955MHz; 2000-2100 on 15.11, 11.715 (both Mali). 9.44MHz: 2100-2130 on 15.11. 11.715MHz (both Mali).

Domestic Australia

Radio Netherlands' Media Network programme recently carried a report that Australia's domestic short wave service is going to be closed down over the next few years.

There are short wave transmitters in South Australia and Western Australia beaming programmes to listeners in remote areas not served by f.m. or m.w. signals. Nowadays, though, many small communities are being equipped with their own small broadcasting stations, and satellite is changing the way people stay in touch.

Wannerwoo based VLW, outside Perth, has been operational since 1939. It transmits on 6.14 and 9.61MHz with 10kW, whilst VLM and VLQ operate on 4.91 and 9.66MHz respectively, also with 10kW. However, as these frequencies are in heavily

used parts of the broadcast band here in Europe, catching them is unlikely.

The Northern Territories transmitters at Alice Springs (2.31 and 4.835MHz), Tennant Creek (2.325 and 4.91MHz) and Katherine (2.485 and 5.025MHz) will all continue for the foreseeable future and are more likely to be heard here in Europe.

Other Hobbyists

If you are interested in short wave listening and would like to meet other hobbyists, together with some personalities from the other side of the microphone, then you may be interested in taking a short break in Paris during May.

The French DX club Amitie Radio is organising the 1994 European DX Council Conference, the annual meeting of DXers and broadcasters in Europe. The Conference, which is held in English, includes seminars and lectures about all aspects of the short wave listening hobby, as well as time for sightseeing, visits to radio stations in Paris and a good deal of socialising!

Full details are available from EDXC Conference '94, PO Box 4, St lves, Huntingdon, Cambs PE17 4FE.

That is all from the world of international radio for this month. Next month I will be casting my eve over a new radio set, so keep a look out for 'Broadcast Round-Up'





The PW Shopping Arcade

Welcome to the *Practical Wireless* 'Arcade'. In this section of the magazine, you'll be able to find all those important services 'under one roof' - just like the shopping arcades you see in the High Street.

Let you eyes 'stroll through' the Arcade every month and you'll find all departments open for business including: The Book Service, PCB Service, Binders and details of other *PW* Services. Make a regular habit of 'visiting' the Arcade, because in future, you'll have the chance of seeing special book offers and other bargains. And don't forget, this Arcade is open wherever you're reading *PW*!

Services

Queries:

Practical Wireless, PW Publishing Ltd., Arrowsmith Court, Station Approach, Broadstone, Dorset BH18 8PW.

We will always try to help readers having difficulties with *Practical Wireless* projects, but please note the following simple rules:

1: We cannot deal with technical queries over the telephone.

2: We cannot give advice on modifications either to our designs, to

commercial radio , TV or electronic equipment.

3: All letters asking for advice must be accompanied by a stamped self-addressed envelope (or envelope plus IRCs for overseas readers).
4: Make sure you describe the problem adequately, with as much detail as you can possibly supply.
5: Only one problem per letter please.

Back Numbers

Limited stocks of many issues of *PW* for past years are available at £2.00 each including post and packing. If the issue you want is not available, we can photocopy a specific article at a cost of 85p per article or part of article. Over the years, *PW* has reviewed many items of radio related equipment. A list of all the available reviews and their cost can be obtained from the Editorial Offices at Arrowsmith Court, Station Approach, Broadstone, Dorset BH18 8PW for a stamped self-addressed envelope.

Binders

PW can provide a choice of binders for readers' use. Plain blue binders are available, each holding 12 issues of any A4 format magazine. Alternatively, blue binders embossed with the *PW* logo in silver can be supplied. The price for either type of binder is £5.50 each (£1 P&P for one, £2 for two or more).

Send all orders to PW Publishing Ltd., FREEPOST, Arrowsmith Court, Station Approach, Broadstone, Dorset BH18 8PW.

Constructional Projects

Components for *PW* projects are usually readily available from component suppliers. For unusual or specialised components, a source or sources will be quoted.

Each constructional project is given a rating to guide readers as to the complexity.

Beginner: A project that can be tackled by a beginner who is able to identify components and handle a soldering iron.

Intermediate: A fair degree of experience of building radio or electronic projects is assumed, but only basic test equipment will be needed to complete any tests and adjustments.

Advanced: A project likely to appeal to the experienced constructor. Access to workshop facilities and test equipment will often be required. Definitely not for the beginner to attempt without assistance.

Mail Order

All items from *PW* are available Mail Order, either by post or using the 24hr Mail Order Hotline (0202) 659930. Payment should be by cheque, postal order, money order or credit card (Mastercard and Visa only). All payments **must** be in sterling and overseas orders **must** be drawn on a London Clearing Bank.

Practical Wireless, March 1994

Singles Save On Dayton '94!

Travelling By Yourself? - Don't Miss Out On The PW Holiday To The Dayton HamVention 1994 - Singles Are Welcome.

Single? You too can enjoy the HamVention holiday - Save on the single room supplement by sharing with a friend. Alternatively, we'll pair up single travellers so they can save money and enjoy the holiday by sharing accommodation in Dayton.

Many new friendships have grown between *PW* travellers on our previous trips. So, don't lose out because you're travelling alone. Call Rob Mannion G3XFD at the Broadstone Editorial office on (0202) 659910, and he'll give you more details on the single saver idea for Dayton '94.

We fly out from Gatwick to the HamVention on Monday April 25 1994. Our flight goes direct to Cincinatti, and our private coach takes us to the Holiday Inn at Englewood, Dayton for our seven night stay. We'll have two excursions, Including one to the world famous United States Airforce Museum and there's plenty of shopping and other attractions for the rest of the family! You can book your seat on the HamVention Holiday for only £630 per person sharing a twin-bedded room. The price includes return flight, meals on the aircraft, coach transfer, seven nights' accommodation, two day excursions by coach and HamVention admission ticket. We return home on Monday May 2, arriving at Gatwick on Tuesday morning.

Seats To Dayton HamVention 1994 are strictly limited - don't miss your chance...book now. We don't want you to miss the flight!

For further information on the holiday and details on how you can save money by sharing accommodation, contact Rob Mannion G3XFD on (0202) 659910 during office hours, alternatively you can leave a message on our answering machine or write to *Practical Wireless*, Dayton HamVention 1994, Arrowsmith Court, Station Approach, Broadstone, Dorset BH18 8PW.



The books listed have been selected as being of special interest to our readers. They are supplied direct to your door. Some titles are overseas in origin.

TO ORDER: PLEASE USE THE ORDER FORM AT THE END OF THIS SECTION.

LISTENING GUIDES

AIR BAND RADIO HANDBOOK Ath Edition

David J. Smith

Extensively revised & updated (October 1992). Air band radio listening enables you to listen-in on the conversations between aircraft and those on the ground who control them, and is an increasingly popular and fascinating hobby. A chapter on military air band has been added. The author, an air traffic controller, explains more about this listening hobby. 190 pages. £7.99

THE COMPLETE SHORT WAVE LISTENER'S HANDBOOK 3RD EDITION

Hank Bennett, Harry Helms & David Hardy This book is a comprehensive guide to the basics of short wave listening. Everything you need to get started as an s.w.l. is explained in a clear and easily understood manner. Receivers, antennas, frequencies, propagation, Q-codes, etc. are all covered. 294 pages. £14.95.

DIAL SEARCH 1992/94

George Wilcox The listener's check list and guide to European radio broadcasting. Covers m.w., I.w., v.h.f. & s.w., including two special foldout maps. Also includes a full list of British stations, a select list of European stations, broadcasts in English and 'Making the Most of Your Portable'. 46 pages. E4.25

FLIGHT ROUTINGS 1993 Compiled by T.T. & S.J. Williams This guide was produced with the sole aim of assisting airband listeners to quickly find details of a flight, once they have identified an aircraft's callsign. Identifies the flights of airlines, schedule, charter, cargo and mail, to and from the UK and Eire and overflights between Europe and America. 122 pages. 0/P

FERRELL'S CONFIDENTIAL FREQUENCY LIST 8th Edition

LIST Bin Edition Compiled by Geoff Halligey Spirally bound, this easy-to-use reference book covers 1.6 - 28MHz in great depth, all modes and utility services, with new reverse frequency listing showing every known frequency against each callsign, who's using what frequency and mode, what's that callsign? These are some of the answers this book will help you find. 544 pages. £17.95

GUIDE TO FACSIMILE STATIONS 13th Edition Joerg Klingenfuss

The new edition of this super reference book covers the world's facsimile stations, their frequencies and methods of working.

There is a section covering the equipment needed to receive FAXes over the radio. To give you an idea of what is available there are many pages of off-air received FAX pictures. *392 pages*. £18.00

GUIDE TO UTILITY STATIONS 12th Edition

Joerg Klingenfuss This book covers the complete short wave

range from 3 to 30MHz together with the adjacent frequency bands from 0 to 150kHz and from 1.6 to 3MHz. It includes details on all types of utility stations including FAX and RTTY. There are 19549 entries in the frequency list and 3590 in the alphabetical callsign list plus press services and meteorological stations. Included are RTTY & FAX press and meteor schedules. There are 11800 changes since the 10th edition. 534 pages. £24.00

HF OCEANIC AIRBAND COMMUNICATIONS 4th Edition

Bill Laver HF aircraft channels by frequency and band, main ground radio stations, European R/T networks and North Atlantic control frequencies. 31 pages. £3.95

INTERNATIONAL RADID STATIONS GUIDE **BP255**

Peter Shore As in 'Broadcast Roundup', his column in PW, Peter Shore has laid this book out in world areas, providing the listener with a reference work designed to guide around the ever-more complex radio bands. There are sections covering English language transmissions, programmes for DXers and s.w.l.s. Along with sections on European medium wave and UK f.m. stations. 266 pages. £5.95

INTERNATIONAL VHF FM GUIDE

7th Edition. Julian Baldwin G3UHK & Kris Partridge GBAUU

This book gives concise details of repeaters & beacons world-wide plus coverage maps & further information on UK repeaters.

70 pages. £2.85

MONITORING THE YUGOSLAV CONFLICT Langley Pierce

A guide to movitoring the Yugoslav radio transmissions of the UN, aircraft and shipping engaged in the civil war in the former Yugoslavia. 28 pages. £4.85

NEWNES SHORT WAVE LISTENING HAND BOOK

Joe Pritchard G1UQW

A technical guide for all short wave listeners. Covers construction and use of sets for the s.w.l. who wants to explore the bands up to 30MHz. Also covers the

technical side of the hobby from simple electrical principles all the way to simple receivers. 276 pages. £15.95

POCKET GUIDE TO RTTY AND FAX STATIONS **Bill Laver**

A handy reference book listing BTTY and FAX stations, together with modes and other essential information. The listing is in ascending frequency order, from 1.6 to 26.8MHz. 57 pages. £3.95

RADIO LISTENERS GUIDE 1994

Clive Woodyear This is the third edition of this radio listener's guide. Simple-to-use maps and charts show the frequencies for radio stations in the UK. Organised so that the various station types are listed separately. the maps are useful for the travelling listener. Articles included in the guide discuss v.h.f aerials, RDS, the Radio Authority and developments from Blaupunkt. 68 pages. £3.45

SHORT WAVE INTERNATIONAL

FREQUENCY HANDBOOK Formerly the Confidential Frequency List and re-published in April 93, this book covers 500kHz-30MHz. It contains duplex and channel lists, callsigns, times and modes, broadcast listing and times. 192 pages. £9.95

UK SCANNING DIRECTORY

3rd Edition This spiral bound book lists over 12000 UK spot frequencies from 25MHz to 1.213GHz. Articles on scanning in the UK. 250 pages. £16.95

VHF/UHF SCANNING FREQUENCY GUIDE This book gives details of frequencies from 26MHz to 12GHz with no gaps and who uses what. Completely revised and enlarged (February 1993), there are chapters on equipment requirements as well as antennas, the aeronautical bands, as well as the legal aspect of listening using a scanner. 156 pages. O/P

WORLD RADIO TV HANDBOOK 1994 Country-by-country listing of I.w., m.w. & s.w. broadcast and TV stations. **Receiver** test reports, English language broadcasts. The s.w.l.'s 'bible' £15.95



SATELLITES

NEWNES GUIDE TO SATELLITE TV

NEWNES GUIDE TO SATÉLLITE TV Derek Stephenson This book, the 2nd edition, is a hard bound volume, printed on high quality paper. The author is a satellite repair and installation engineer and the book covers all information needed by the installation engineer, the hobbyist and the service engineer to undorstand the theoretical and practical aspects of satellite reception with dish installation and how to trouble-shoot when picture quality is not up to anticipated reception. Mathematics has been kept to a minimum. minimum. 284 pages. O/P nimum.

SATELLITE BDOK - A Complete Guide to Satellite TV Theory and Practice John Breeds This book deals almost exclusively with television broadcast satellites and is a comprehensive collection of chapters on topics, each written by a expert in that field. It appears to be aimed at the professional satellite system installer, for whom it is invalueble, but it will be anorgenized by a invaluable, but it will be appreciated by a much wider audience - anyone interested in satellite technology. 280 pages. £30.00

SATELLITE EXPERIMENTER'S HANDBOOK

SATELLITE EXPERIMENTER'S HANDBOOK 2nd Edition Martin Davidoff K2UBC The book is divided into four main sections -History, Getting Started, Technical Topics and Appendices. It provides information on spacecraft built by, and for, radio amateurs. In addition, it discusses weather, TV-broadcast and other satellites of interest to amateurs. 313 pages. £14.50

SATELLITE TELEVISION

SATELLITE TELEVISION A layman's guide Peter Pearson Pictures from space, that's what satellite television is all about. Orbiting satellites, 35000km high, receive TV signals from stations on the earth and re-transmit them back again. This book explains all you need to know to set up your own satellite TV terminal at home, dish and accessories, cable and tuner. 73 pages. £1.00

SATELLITE TELEVISION INSTALLATION GUIDE 2nd Edition

John Breeds A practical guide to satellite television. Detailed guide-lines on installing and aligning dishes based on practical experience. 56 pages. £13.00



WEATHER SATELLITE HANDBOOK 4th edition Dr Ralph E. Taggart WB8DQT This book explains all about weather satellites, how they work and

they work and how you can receive and decode their provide the fascinating pictures of the world's weather. Plenty of circuit diagrams and satellite predicting programs programs. 192 pages. £14.50



Next day delivery service for orders received a.m., providing the required books are in stock. To take advantage of this be aovantage of this be sure to enclose £3.75 P&P per order (no limit to number of books ordered). Service applies to UK mainland customers only.

AMATEUR RADIO

ALL ABOUT VHF AMATEUR RADIO W. I. Orr W6SAI

Written in non-technical language, this book voriter in non-technical anguage, this book provides information covering important aspects of v.h.f. radio and tells you where you can find additional data. If you have a scanner, you'll find a lot of interesting signals in the huge span of frequencies covered, 100-300MHz & 50, 420, 902 & 1250MHz bands. 163 pages. £9.50.

AMATEUR RAOIO CALL BOOK (RSGB) Latest Edition

Over 60000 callsigns are listed including El stations. Now incorporates a 122-page section of useful information for amateur radio enthusiasts and a new novice callsign section. 444 pages. £9.50

ARRL HANOBOOK FOR RADIO AMATEURS 1994

This is the 70th edition of this handbook and contains the best information from previous issues. New for this edition is some information on feedback-loop design for power supplies, a new gel-cell charger project, updates on antenna systems and new coverage of baluns, propagation programs are compared and colour SSTV and telephone FAX machines are also covered. Finally there's a new section on 'for the workbench' with new projects for the reader to build. *1214 pages*, £18.95

ARRL OPERATING MANUAL

Another very useful ARRL book. Although written for the American amateur, this book will also be of use and interest to the UK amateur. Topics covered range from short wave listening through operating awards to repeaters, operating and satellites. 684 pages. £12.95



ABBL SATELLITE ANTHOLOGY

The best from the Amateur Satellite News column and articles out of 31 issues of *QST* have been gathered together in this book. The latest information on

OSCARs 9 through 13 as well as the RS satellites is included. Operation on Phase 3 satellites (SSCAR 10 and 13) is covered in detail. 97 pages. £5.95

ARRL UHF/MICROWAVE EXPERIMENTER'S MANUAL

Various Authors

A truly excellent manual for the keen microwave enthusiast and for the budding 'microwaver'. With contributions from over 20 specialist authors. Chapters covering techniques, theory, projects, methods and mathematics. 446 pages, £14.50

FAULT FINDING

GETTING THE MOST FROM YOUR **MULTIMETER** BP239

R. A. Penfold This book is primarily aimed at beginners. It covers both analogue and digital multi-meters and their respective limitations. All kinds of testing is explained too. No previous knowledge is required or assumed. 102 pages. £2.95



HOW TO USE OSCILLOSCOPES & OTHER TEST EQUIPMENT BP267

R.A. Penfold Hints and ideas on how to use the test equipment you have. to check out, or fault find on electronic circuits. Many diagrams of typical

waveforms and circuits, including descriptions of what waveform to expect with particular faults, or distortion in audio amplifiers, 104 pages. £3.50

COMPLETE DX'ER Bob Locher

This book covers equipment and operating techniques for the DX chaser, from beginner to advanced. Every significant aspect of DXing is covered, from learning how to really listen, how to snatch the rare ones out of the pile-ups and how to secure that elusive QSL card. 204 pages. £7.95

HINTS AND KINKS FOR THE RADIO AMATEUR

Edited by Charles L. Hutchinson and David Newkirk

A collection of practical ideas gleaned from the pages of *QST* magazine. Plenty of projects to build, hints and tins on interference, c.w. and operating and snippets of information from amateurs who've tried and tested the idea. 129 pages. £4.95

HOW TO PASS THE RADIO AMATEURS' EXAMINATION (RSGB) Clive Smith G4FZH and George Benbow G3HB

The background to multiple choice exams and how to study for them with sample RAE paper for practice plus maths revision and how to study for the exam. The majority of this book is given to sample examination papers so that candidates can familiarise themselves with the examination and assess their ability. 88 pages. £6.95.

INTRODUCTION TO AMATEUR COMMUNICATIONS SATELLITES BP290 . A. Pickard

This book describes several currently available systems, their connection to an appropriate computer and how they can be operated with suitable software. The results of decoding signals containing such information as telemetry data and weather pictures are demonstrated. 102 pages. £3.95

INTRODUCTION TO AMATEUR RADIO BP257

I. D. Poole

This book gives the newcomer a comprehensive and easy to understand guide through amateur radio. Topics include operating procedures, jargon, propagation and setting up a station. 150 pages. £3.50

INTRODUCTION TO RADIO WAVE PROPAGATION BP293

J.G. Lee How does the sun and sunspots affect the propagation of the radio waves which are the basis of our hobby? They affect the ionosphere, but differing frequencies are treated differently. Find out how to use charts to predict frequencies that will be the most profitable. What effect will noise have on the signal? Find out with this book. 116 pages. £3.95

INTRODUCTION TO VHF/UHF FOR RADIO AMATEURS BP281

I.D. Poole An excellent book to go with the new Novice or full callsign. Nine chapters and an appendix deal with all aspects and frequencies from 50 to 1300MHz. Topics

MORE ADVANCED TEST EQUIPMENT **CONSTRUCTION BP249** R.A. Penfold

A follow on from Test Equipment Construction (BP248) this book looks at digital methods of measuring resistance, voltage, current, capacitance and frequency. Also covered is testing semiconductors, along with test gear for general radio related topics. 102 pages. £3.50

TROUBLESHOOTING WITH YOUR TRIGGERED-SWEEP OSCILLOSCOPE

Robert L. Goodman This book steers you through the various features - old and new - that scope technology provides and is an invaluable guide to getting the best out of your scope. An overview of available scopes will help you choose the one that best suits your needs. Areas covered include spectrum analysis, test applications, multiple-trace displays, waveform analysis, trigoering, magnified sweep displays, analogue and digital scopes, etc. 309 pages. £17.50.

MORE ADVANCED USES OF THE **MULTIMETER BP265**

R.A. Penfold

This book is primarily intended as a followup to BP239, Getting the most from your Multi-meter. By using the techniques

include propagation, descriptions of the bands, antennas, receivers, transmitters and a special chapter on scanners. 102 pages. £3.50

PASSPORT TO AMATEUR RADIO

Reprinted from *PW*1981-1992 The famous series by GW3JGA, used by thousands of successful RAE candidates in their studies. Plus other useful articles for RAE students including emission codes, explanations of diodes, s.s.b. and decibels 87 pages. £1.50

PRACTICAL GUIDE TO PACKET OPERATION IN THE UK Mike Mansfield G6AWD

Introduces the concept of packet radio to the beginner. Problem areas are discussed and suggestions made for solutions to minimise them. Deals with the technical aspects of packet taking the reader through setting up and provides a comprehensive guide to essential reference material. 220 pages. £9.95

ORP CLASSICS

Edited by Bob Schetgen Operating QRP is fun. The equipment is generally simple and easy to build, but often performs like more sophisticated commercial equipment. Some QRP Field Day stations operate a full 27 hours on a car battery - it's the perfect equipment for emergency communication when the power fails. Extracts from *QST* and the *ARRL* Handbook. 274 pages. £9.95

RADIO AMATEUR CALLBOOK INTERNATIONAL LISTINGS 1994 72nd Edition

The only publication listing licensed radio amateurs throughout the world. Also includes DXCC Countries list, standard time chart, beacon lists and much more. Over 1400 pages. £19.50

RADIO AMATEUR CALLBOOK NORTH AMERICAN LISTINGS 1994 72nd Edition

Also contains standard time chart, census of amateur licences of the world, world-wide QSL bureau, etc. *Over 1400 pages*. £19.50 RADIO AMATEUR'S QUESTIONS & ANSWER REFERENCE MANUAL.

Ath Edition R. E. G. Petri GBCCJ

This book has been compiled especially for students of the City and Guilds of London Institute RAE. It is structured with carefully selected multiple choice questions, to progress with any recognised course of instruction, although is is not intended as a text book. 280 pages. £7.95

RAE MANUAL RSGB

RAE MANUAL RSGB G.L.Benbow G3HB The latest edition of the standard aid to studying for the Radio Amateurs' Examination. Updated to cover the latest revisions to the syllabus. Takes the candidate step-by-step through the course. *127 pages.* £6.95.

described in this book you can test and analyse the performance of a range of components with just a multi-meter (plus a very few inexpensive components in some cases). The simple add-ons described extend the capabilities of a multi-meter to make it even more useful. 96 pages. £2.95.

OSCILLOSCOPES, HOW TO USE THEM, HOW THEY WORK 3rd Edition

lan Hickman

This book describes oscilloscopes ranging from basic to advanced models and the accessories to go with them. Oscilloscopes are essential tools for checking circuit operation and diagnosing faults, and an enormous range of models is available. 248 pages. £15.95

MORSE

INTRODUCING MORSE. Collected Articles from PW 1982-1985

Ways of learning the Morse Code, followed by constructional details of a variety of keys including lambic, Triambic and an Electronic Bug with a 528-bit memory as well as a practice oscillator and Morse tutor. *48 pages* £1.25

SECRET OF LEARNING MORSE CODE. Mark Francis

Updates for the Novice Licence. Designed to make you proficient in Morse code in the shortest possible time, this book points out many of the pitfalls that beset the student.

BAE REVISION NOTES

KAE REVISION NUTES George Benbow G3HB If you're studying for the Radio Amateur's Examination, this book could be useful. It's a summary of the salient points of the Radio Amateurs' Examination Manual, the standard Autheors Examination manual, the standar textbook for the exam. It's A5 size and therefore can be carried with you wherever you go. Easy-to-reed, it's divided into 13 chapters with topics like receivers, power supplies, measurements, operating procedures, licence conditions and a summary of the formulae all dealt with. 92 pages. £4.00



VHF/UHF DX BOOK **Edited Ian White G3SEK** An all round source of inspiration for the v.h.f./u.h.f. enthusiast Written by acknowledged experts this book

covers just about everything you need to know about the technicalities of v.h.f./u.h.f. operating. 270 pages, £18.00

W1FB's DESIGN NOTEBOOK Doug DeMAW W1FB This book is eimed at the non-technical amateur who wants to build simple projects and obtain a basic understanding of amateur electronics. Your workshop does not need to be opwing the participaction by the back be equipped like an engineering lab to be successful as an experimenter. Don't let a lack of test equipment keep you from enjoying the thrills of experimentation. 195 pages. £8.50

W1FB'S HELP FOR NEW HAMS Ooug DeMaw W1FB

This book covers everything from getting acquainted with new equipment to constructing antennas, station layout, interference and operating problems to on-the-air conduct and procedures.

W1FB's ORP NOTEBOOK

The new improved and updated 2nd edition of this book, covers the introduction to GRP, construction methods, receivers and transmitters for GRP. This workshop-notebook style publication, which is packed with new designs for the keen GRP operator, also covers techniques, accessories and has a small technical reference section. 175 pages. £7.95

YOUR GATEWAY TO PACKET RADIO

Stan Horzepa WAILOU What is packet radio good for and what uses does it have for the 'average' amateur? What are protocols? where, why, when? Lots of the most asked questions are answered in this useful book. It included details of networking and space communications using packet. 278 pages. £8.95

TELEVISION

ATV COMPENDIUM

Mike Wooding G61QM This book is for those interested in amateur television, particularly the home construction aspect. There isn't a 70cm section as the author felt this was covered in other books. Other fields such as 3cm TV, are covered in depth. A must for the practical ATV enthusiast. 104 pages. £3.00

GUIDE TO WORLD-WIDE TELEVISION TEST CARDS. Edition 3

Keith Hamer & Garry Smith Completely revised and expanded, this is a very handy and useful reference book for the DXTV enthusiast. Over 200 photographs of Test Cards, logos, etc., world wide. 60 pages. £4.95

84 pages. £4.95

155 pages, £6.95 Listings of US amateurs (including Hawaii). 2nd Edition Doug De Maw W1FB



ARRL ELECTRONICS OATA BOOK Doug DeMaw W1FB Back by popular demand, completely revised and expanded, this is a handy reference book for the r.f. designer, technician, amateur and experimenter. Topics include components and materials, inductors and transformers, networks & filters, digital basics and entennas and transmission lines. 260 names f 8 95 260 pages. £8.95

AUDIO

Elements of Electronics - Book 6 BP111 F.A. Wilson This book studies sound and hearing, and

This book studies sound and nearing, and examinas the operation of microphones, loudspeakers, amplifiers, oscillators, and both disk and magnetic recording. Intended to give the reader a good understanding of the subject without getting involved in the more complicated theory and mathematics. 308 pages. £3.95

BEGINNERS GUIDE TO MODERN ELECTADNIC COMPONENTS BP285. R.A.

Penfold This book covers a wide range of modern This book covers a whole range of modern components. The basic functions of the components are described, but this Is not a book on electronic theory and does not assume the reader has an in-depth knowledge of electronics. It is concerned with practicalities such as colour codes, deciphering code numbers and suitability. 166 pages. £3.95



EVERYDAY ELECTRONICS DATA BOOK Mike Tooley BA This book is an invaluable source of information of everyday relevance in the world of electronics. It contains not only sections which deal with the essential theory of

electronic circuits but it also deals with a wide range of practical electronic applications. 250 pages. E8.95

FILTER HANDBOOK

HLTER HANDBDOK A Practical Design Guide Stafan Niewivadomski A practical book, describing the design process as applied to filters of all types. Includes practical examples and BASIC programs. Topics include passive and active filters, worked examples of filter design, switched capacitor and switched resistor filters and includes a comprehensive catalogue of pre-calculated tables. 195 pages. E30.00

AN INTRODUCTION TO THE ELECTROMAGNETIC WAVE BP315

ELECTRDMAGNETIC WAVE BP315 F.A. Wilson This little book deals effectively with a difficult abstract subject - the invisible electromagnetic wave. Aimed at the beginner, the book with its basic approach to beginner, the book with its basic approach to electromagnetics, antennas, waves, propagation and constraints is a good starting point, complete very simple but clear diagrams and the minimum of mathematics. 122 pages, £4.95.

FROM ATOMS TO AMPERES BP254

FA.Wilson Explains in simple terms the absolute fundamentals behind electricity and electronics. Topics include the use of \$1 units, gravity, magnetism, light, the electron, conduction in solids and electrical nerators generators. 244 pages. £3.50

NEWNES PRACTICAL RF HANDBOOK

fan Hickman This book provides an easy-to-read This book provides an easy-to-read introduction to modern r.f. circuit design. It's aimed at those learning to design r.f. circuitry and users of r.f. equipment such as signal generators and sweepers, spectrum and network analysers. 320 pages. £16.95

PRACTICAL ELECTRONICS CALCULATIONS AND FORMULAS BP53. F. A. Wilson Written as a workshop manual for the

electronics enthusiast, there is a strong practical bias and higher mathematics have been avoided where possible. 249 pages. £3.95

REFLECTIONS

REFLECTIONS Transmission Lines & Anterinas M. Walter Maxwell W2DU This will help dispel the hall-truths and outright myths that many people believe are true about transmission lines, standing waves, antenna matching, reflected power and antenna tuners. 323 pages. £14.50

SOLID STATE DESIGN FDR THE RADIO AMATELIR

AMAIEUR Les Hayward W7ZDI & Doug DeMaw W1FB Back in print by popular demand! A revised and corrected edition of this useful ang corrected edition of this useful reference book covering all aspects of solid-state design. Topics include transmitter design, power amplifiers and matching networks, receiver design, test equipment and portable gear. 256 pages. £10.95

TRANSMISSION LINE TRANSFORMERS

TRANSMISSION LINE TRANSPORMERS Jerry Sevick W2FMI This is the second edition of this book, which covers a most intriguing and confusing area of the hobby. It should enable anyone with a modicum of skill to make a halun, etc. Topics include analysis. characterisation, transformer parameters, baluns, multimatch transformers and simple test equipment. 270 pages. £13.50

COMPUTING

BASIC PACKET RADIO

BASIC PACKET HAUD Joe Kasser W3/632CZ Joe, who has worked on packet radio for some time, is the author of the excellent Lan-Link computer program. So it comes as no surprise that it features in this book. Well suited to beginners and experts alike this book is a mine of information 364 pages. £19.95

INTRODUCTION TO COMPUTER COMMUNICATIONS (AN) BP177

Communications (AN) BP777 R. A. Penfold Details of various types of modem and their applications, plus how to interconnect computers, modems and the telephone system. Also networking systems and RTTY. 72 pages. £2.95

NEWNES AMATEUR RADIO COMPUTING HAND BOOK

BOUK Shows how radio amateurs and listeners can 'listen' to signals by reading text on a computer screen. This book also covers the application of screen. This book also covers the application of computers to radio 'housekeeping' such as log-keeping, QSL cards, satellite predictions and antenna dosign as well as showing how to control a radio with a computer. 363 pages, £15,95

INTERFERENCE

INFLENENTENENTE MANDBOOK (USA) William R. Nelson WA6FOG How to locate & cure r.f.i. for radio amateurs, CBers, TV & stereo owners. Types of interference. covered are spark discharge, electrostatic, power line many 'cures' are suggested. 250 pages. £9.50



James L. Turley A friendly, comprehensive introduction to every

pages. £14.95

UPGRADE YOUR IBM COMPATIBLE AND SAVE &

UPGRADE YOUR IBM COMPATIBLE AND SAVE & BUNDLE Second Edition Aubrey Pilgrim Aimed at the owners of the IBM compatible computer, this book provides a very straightforward and easy to read guide on upgrading. The author has adopted a friendly and informative style and the there are many orcealled illustrations. Torically American in excellent illustrations. Typically American in approach and style, the book provides much, information and an excellent read. 245 pages. £16.95

RADIO

AIR & METED CODE MANUAL Edition

13th Edition. Deerg Klingentuss Detailed descriptions of the World Meteorological Organisation Global Telecommunication System operating FAX and RTTY meteo stations, and its message format with decoding examples. Also detailed description of the Aeronautical Fixed Telecommuclation Network amonast others Telecommunication Network amongst others. 358 pages. £18.00

HIGH PDWER WIRELESS EQUIPMENT Articles from Practical Electricity 1910-11 Edited by Henry Walter Young A reprint of interesting practical articles from the very early days of radio, when materials and methods described are from another era. Subjects covered ranges from aerials through delectors to things like Tesla and hls wireless age. 99 pages. £7.70

MARINE SSB OPERATION

J. Michael Gale How do you stay in touch when you sail off over the horizon and into the blue? What you need is a single sideband radio a marine s s h This a single sideband radio, a manne s.s.b. Inis book explains how the system works, how to choose and install your set and how to get the best out of it. There is also a chapter on amateur radio with the emphasis on the increasingly Important maritime mobile nets. *96 pages*. £9.95

MARINE VHE OPERATION

MARINE VHF OPERATION J. Michael Gale A v.h.f. radiotelephone is essential equipment for any sea-going boat, but what can you do with It? Who can you call, and how do you make contact? Which channel do you use, and why? What is the procedure for calling another boat, calling the family through the telephone system, or making a distress call? This book will tell you. 47 pages £6.95.



PASSPDRT TO WORLD BAND RADIO 1994 This book gives you the information to explore and enjoy the world of broadcast band bittonice, bisedudas broadcast band listening. It includes features on different international radlo stations, receiver reviews and advice as well as the hours and

well as the hours and language of broadcast stations by frequency. The blue pages provide a channel stochannel guide to world band schedules. *416 pages*. £14.50.

BADIDTELETYPE CODE MANUAL 12th Edition

RADIDITELETYPE GUDE MANDAL TEN Education Joerg Klingenfuss This book gives detailed descriptions of the characteristics of telegraph transmission on short waves, with all commercial modulation types including voice frequency telegraphy and comprehensive information on all RTTY systems and c.w. alphabets. 96 pages. £11.00

SCANNERS 2 Peter Rouse GU1DKD

The companion to Scanners, this provides even more information on the use of the v.h.f. and u.h.f. communications band and gives constructional details for accessories to improve the performance of scanning equipment. 261 pages. £10.95

SHORT WAVE COMMUNICATIONS Peter Rouse

GUIDKD Covers a very wide area and so provides an ideal introduction to the hobby of radio communications. International frequency communications, international trequency listings for eviation, marine, military, space launches, search and rescue, etc. Chapters on basic radio propagation, how to work your radio and what the controls do, anternas and band plans. 187 pages. £8.95

SHORT WAVE BAOID LISTENERS' HANDBOOK Arthur Miller

Arthur Miller In easy, to-read, non-technical language, the author guides the reader through the mysteries of a mateur, broadcast and CB transmissions. Topics cover equipment needed, identification of stations heard & the peculiarities of the various bands. 207 pages. £7.99

WORLOWIDE HF RADIO HANDBOOK

Martyn R. Cooke This book lists high frequencies used by alrcraft and aeronautical ground stations. Divided into sections, Military, Civil, etc. The book should be easy to use. 124 pages. £6.95

WRTH EQUIPMENT BUYERS GUIDE 1993 Edition Willem Bos & Jonathan Marks

Writem Bos & Jonannan Marks A complete and objective buyer's guide to the current short wave receiver market. For the novice and the experienced listener, this guide explains how to make sense of the specifications and select the right radio for your listening needs 270 pages. £15.95

1934 DFFICIAL SHORT WAVE RADIO MANUAL

Edited by Hugo Gernsback A fascinating reprint from a bygone age with a directory of all the 1934 s.w. receivers, servicing information, constructional projects, circuits and ideas on building vintage radio sets with modern parts. 260 pages. £11.60

CONSTRUCTION

CIRCUIT SOURCE BOOK 2 BP322 R. A. Penfold This book, as its name implies, is a source book of circuits. The circuits provided are mostly of interest to the electronics enthusiast are are almost all based on Integrated circuits. Topics covered include various oscillators, monostables, timers, digital and power supply circuits. 214 pages. £4.95.

COIL DESIGN AND CONTRUCTION MANUAL

B.B. Babani

B.B. Babani Covering audio to r.f. frequencies, this book has designs for almost everything. Soctions cover such topics as mains and audio output transformers, chokes and r.f. coils. What is the required turns ratio? This book will show you how to find out. Text and tables. 106 pages. £2.50

HOW TO DESIGN AND MAKE YOUR OWN PCBs BP121

R. A. Penfold The purpose of this book is to familiarise the reader with both simple and more sophisticated methods of producing p.c.b.s. The emphasis of the book is very much on the practical aspects of p.c.b. design and construction. 66 pages. £2.50

MORE ADVANCED POWER SUPPLY PRDJECTS *BP192* R. A. Pentold

R. A. Peniola The practical and theoretical aspects of the circuits are covered in some detail. Topics include switched mode power supplies, precision regulators, dual tracking regulators and computer controlled power supplies, etc. 92 pages. £2.95

PROJECTS FOR RADIO AMATEURS AND SWLS BP30

SWLS BF304 R.A. Penfold This small book covers the construction and use of radio frequency and intermediate

frequency projects, and audio frequency projects. Under the first heading ideas include a crystal calibrator, an antenna tuning unit, a wave trap, a b.f.o. and other useful projects. On the audio side projects include a bandpass filter, a by-pass switch, a c.w/RTTY decoder and many other practical ideas and suggestions for the home constructor. 92 pages. £3.95.

POWER SUPPLY PROJECTS BP76

R.A. Peniold This book gives a number of power supply designs including simple unstabilised types fixed voltage regulated types and variable voltage stabilised designs. 89 pages. £2.50 es,

SHORT WAVE SUPERHET RECEIVER CONSTRUCTION BP276 R.A. Ponfold

A general purpose receiver to build, from antenna to audio, described in understandable English. 80 pages. £2.95

TEST EQUIPMENT CONSTRUCTION

BP248. R.A. Penfold Describes, in detail, how to construct some simple and inexpensive, but extremely simple and inexpensive, but extremely useful, pieces of test equipment. Stripboard layouts are provided for all designs, together, with wiring diagrams where appropriate, plus notes on their construction and use. 104 pages. £2.95

50 (FET) FIELD EFFECT TRANSISTOR PROJECTS BP39

Fig.Rayer 50 circuits for the s.w.l., radio amateur, experimenter or audio enthusiast using f.e.t.s. Projects include r.f. amplifiers and converters, test equipment and receiver alds, tuners, receivers, mixers and tone controls. 104 pages. £2.95

ANTENNAS (AERIALS)

AFRIAL PROJECTS BP105

Practical designs including active, loop and ferrite antennas plus accessory units. 96 pages. £2.50



ALL ABOUT VERTCAL ANTENNAS W. I. Orr W6SA & S. D. Cowan W2LX Covers the theory, design and

construction operation of vertical antennas. How to use your tower as a

vertical antenna and compact vertical designs for restricted locations. All about loading coils and a.t.u.s. 192 pages. £7.50

ANTENNA EXPERIMENTER'S GUIDE Peter Dodd G3LDO

Although written for radio amateurs, this book will be of interest to anyone who enjoys experimenting with antennas. You only need a very basic knowledge of radio & electronics to get the most from this book. Chapters include details on measuring resonance, impedance, field strength and performance, mats and materials and experimental antennas, 200 pages. £8.90

ANTENNA IMPEDANCE MATCHING

Wilfred N. Caron

Proper impedance matching of an antenna to a transmission line is of concern to antenna engineers and to every radio amateur. A properly matched antenna as the termination for a line minimises feedline losses. Power can be fed to such a line without the need for a matching network at the line input. There is no mystique involved in designing even the most complex multi-element networks for broadband coverage. 195 pages. £11.95

ARRL ANTENNA BOOK 16th Edition

A station is only as effective as its antenna system. This book covers propagation, practical constructional details of almost every type of antenna, test equipment and formulas and programs for beam heading calculations. 789 pages. £14.50

ARRL ANTENNA COMPENDIUM Volume One

Fascinating and hitherto unpublished material. Among the topics discussed are quads and loops, log periodic arrays, beam and multi-band antennas, verticals and reduced size antennas. 175 pages, £9.50

ABRI ANTENNA COMPENDIUM Volume Two

Because antennas are a tonic of great interest among radio amateurs, ARRL HQ continues to receive many more papers on the subject than can possibly be published in *QST*. Those papers are collected in this volume. *208 pages*. £9.50

ARRL ANTENNA COMPENDIUM Volume Three Edited by Jerry Hall K1TD

As the title suggests, this book is the third in the continuing series on practical antennas, theory and accessories produced by the ARRL The book reflects the tremendous interest and activity in antenna work, and provides a further selection of antennas and related projects you can build. 236 pages. £9.50

BEAM ANTENNA HANDBOOK W. I . Orr W6SAI & S. D. Cowan W2LX Design, construction, adjustment and

installation of h.f. beam antennas. The information this book contains has been complied from the data obtained in experiments conducted by the authors, and from information provided by scientists and engineers working on commercial and military antenna ranges. 268 pages. £7.50

G-QRP CLUB ANTENNA HANDBOOK Compiled and edited by P. Linsley G3PDL & T. Nicholson KA9WRI/GWOLNO

This book is a collection of antenna and related circuits taken from Sorat the G-ORP Club's journal. Although most of the circuits are aimed at the low-power fraternity, many of the interesting projects are also useful for general use. Not intended as a text book, but offers practical and proven circuits. 155 pages. £5.00

HF ANTENNA COLLECTION

(RSGB) Edited by Erwin David G4LQ1

This book contains a collection of useful, and interesting h.f. antenna articles, first published in the RSGB's Radio Communication magazine, between 1968 and 1989, along with other useful information on ancillary topics such as feeders, tuners, baluns, testing and mechanics for the antenna builder, 233 pages. £9.50

INTRODUCTION TO ANTENNA THEORY **BP198**


H, C. Wright This book deals with the basic concepts relevant to receiving and transmitting antennas, with emphasis on the mechanics and minimal use of mathematics. Lots of diagrams help with the understanding of the subjects dealt with. Chapters include information on efficiency, impedance, parasitic elements and a variety of different antennas. 86 pages. £2.95

NOVICE ANTENNA NOTEBOOK

Doug DeMaw WIFB Another book from the pen of WIFB, this time offering 'new ideas for beginning hams'. All the drawings are large and clear and each chapter ends with a glossary of terms. It is written in plain language and you don't need to be a mathematician to build and erect the support structures that are presented in this book. 124 pages. £6.95

PRACTICAL ANTENNA HANDROOK Joseph J. Carr

As the name suggests, this book offers a practical guide at everything to do with antennas from b.f. to microwaves. It also has sections on propagation, transmission lines, antenna fundamentals and a helpful introduction to radio broadcasting and communication. The book neatly balances a practical approach with the minimum of mathematics, good diagrams and a lively text. 437 pages. £21.95



horizontal and ----sloper antennas are covered in this useful book. How to judge the best location, DX antenna height, ground loss and radials.

188 pages. £7.50

SIMPLE, LOW-COST WIRE ANTENNAS FOR RADIO AMATEURS W. I. Orr W6SAI & S. D. Cowan W2LX

Efficient antennas for Top Band to 2m, including 'invisible' antennas for difficult station locations. Clear explanations of resonance, radiation resistance. mpedance, s.w.r., balanced and unbalanced antennas are also included.

188 pages. £7.50 W1FB'S ANTENNA NOTEBOOK

Doug DeMaw W1FB This book provides lots of designs, in simple and easy to read terms, for simple wire and tubing antennas. All drawings are large and clear making construction much easier. There is no high-level mathematics in this book, just simple equations only when necessary to calculate the length of an antenna element or its matching section. 123 pages. £6.95

WIRES & WAVES

Collected Antenna Articles from PW 1980-1984

Antenna and propagation theory, including NBS Yagi design data. Practical designs for antennas from medium waves to microwaves, plus accessories such as a.t.u.s, s.w.r. and power meters and a noise bridge. Dealing with TVI is also covered. 160 pages. £3.00

YAGI ANTENNA DESIGN

Dr James. L. Lawson W2PV This book is a polished and expanded version of a series of articles first published in Ham Radio following on from a series of lectures by the author, who was wellknown as the expert on Yaqi design. Chapters include simple Yagi antennas, loop antennas, effect of ground, stacking and practical antenna design 210 pages. £10.95

25 SIMPLE AMATEUR BAND AERIALS BP125 E. M. Noll

How to build 25 simple and inexpensive amateur band aerials, from a simple dipole through beam and triangle designs to a mini-rhombic. Dimensions for specific spot frequencies including the WARC bands are also given. 63 pages. £1.95

25 SIMPLE INDOOR AND WINDOW AERIALS BP136 E. M. Noll

Designs for people who live in flats or have no gardens, etc., giving surprisingly good results considering their limited dimensions. Information is also given on short wave bands, aerial directivity, time zones and dimensions. 50 pages. £1.75

25 SIMPLE SHORT WAVE BROADCAST BAND AERIALS BP132 E. M. Noli

Designs for 25 different short wave broadcast band aerials, from a simple dipole through helical designs to a multi-band umbrella. Information is also given on short wave bands, aerial directivity, time zones and dimension tables that will help spot an aerial on a particular frequency. 63 pages. £1.95

25 SIMPLE TROPICAL AND MW BANO **AERIALS BP145** E. M. Noll

Simple and inexpensive aerials for the broadcast bands from medium wave to 49m. Information is also given on band details, directivity, time zones and dimensions. 54 pages. £1.75

BEGINNERS

ELECTRONICS SIMPLIFIED - CRYSTAL SET CONSTRUCTION BP92 F. A. Wilson

Especially written for those who wish to take part in basic radio building. All the sets in the book are old designs updated with modern components. It is designed for all ages upwards from the day when one can read intelligently and handle simple tools. 72 pages. £1.75

DATA REFERENCE

NEWNES AUDIO & HI-FI ENGINEER'S POCKET BOOK Vivian Canel

This is a concise collection of practical and relevant data for anyone working on sound systems. The topics covered include microphones, gramophones, CDs to name a

190 pages, Hardback £10.95

NEWNES COMPUTER ENGINEER'S POCKET BOOK

This is an invaluable compendium of facts. figures, circuits and data and is indispensable to the designer, student, service engineer and all those interested in computer and microprocessor systems. 255 pages. Hardback £12.95

POWER SELECTOR GUIDE BP235 J. C. J. Van de Ven

This guide has the information on all kinds of power devices in useful categories (other than the usual alpha numeric sort) such as voltage and power properties making selection of replacements easier. 160 pages. £4.95

NEWNES



ELECTRONICS. ENGINEER'S POCKET BOOK **1st Edition** Keith Brindley This fact-filled pocket book will prove useful for any electronics engineer. Its comprehensive coverage includes literally everything from electronic physics to abbreviations.

information on integrated circuits, applications, component data, circuits and systems. In effect this book provides a very useful portable electronics reference source. 305 pages £12.95

MAPS

RADIO AMATEUR'S MAP OF NORTH AMERICA (USA)

Shows radio amateur prefix boundaries, continental boundaries and zone boundaries. 760 x 636mm. £3.50

OTH LOCATOR MAP OF EUROPE Traxel OK5PZ Radio Map Service

This comprehensive map of the European callsign area has now been updated and enhanced. This well thought out, coloured map covers from N. Africa to Iceland and from Portugal in the west to Iran in the east. Folds to fit into the 145 x 240mm clear envelope.

1080 x 680mm. 0/S

RADIO AMATEUR'S PREFIX MAP OF THE WORLD (USA)

Showing prefixes and countries, plus listings by order of country and of prefix. 1014 x 711mm.£3,50

NORTH ATLANTIC ROUTE CHART

This is a five-colour chart designed for the use of ATC in monitoring transatlantic flights. Supplied folded. 740x520mm.£6.50

NEW SERVICE Next day delivery service for orders received a.m., providing the required books are in stock. To take advantage of this be sure to enclose £3.75 P&P per order (no limit to number of books ordered). Service applies to UK mainland

customers only.





For Sale

Admirality list of radio signals, Vol 3, 1991, list of ship stations, Vols 1 & 2, 1991. Racal RA1218 manual, v.g.c., sell or exchange for Morse keys and telegraphy apparatus. Wyn, Clwyd. Tel: (0978) 756330.

Alinco DR590 d/band mobile 45/35W 144/430MHz, boxed, £425. Atari stfm 4Mb Hires mono monitor, many extras, £225. Also colour monitor for Atari, £100, all excellent condition. Mike G7NCK, Liverpool. Tel: 051-523 4140 anytime.

Attention Irish readers, AOR3000 scanner, boxed and as new, £595, also PR02006 hyperscan with 100 memories, in mint condition, £290. Sony 2001D shortwave receiver, £225 in mint condition. EI3EVB, Ireland. Tel: 051 71278.

Datong v.l.f. converter with p.s.u., £40 o.n.o. ERA BP34 audio filter, £70 o.n.o. All with instructions, all excellent condition. Tel: West Midlands (0902) 843447.

Eddystone receivers, EC10 (3), 730/4, S670A, all in very nice order, Wanted for cash - 960, EB35 plus £10 each offered for scrap Eddystones for spares, collection possible. Peter Lepino, Surrey. Tel: (0374) 128170 or FAX: (0372) 454381 anytime!

FT-690R, £225. Nevada 50MHz 10W amp, £18. FRG7000 RX, £100. R&N 144/50MHz transceiver 25W, £190. R&N pre-amp, £20. IC-240 f.m., £80, most with manual, box, all o.v.n.o., post extra. Mark Jeffs, Devon. Tel: (0392) 219741 day or (0884) 242636 evenings.

Kenwood R820 receiver, amateur bands and five broadcast bands, excellent, £240 o.n.o. Racal RA117 receiver, v.g.c., £140. RA98 independent sideband adapter, £50. B40 receiver, £40 or all above items for £430 o.v.n.o. Tel; Derby (0332) 372696.

Kenwood TH-78E, handie dual-band, excellent condition, little used, £300. Peter G0DJX, Exeter, Tel: (0392) 469355.

Kenwood TM702E f.m. 25W dual-band 144/430MHz mobile, few weeks old, cost, £549, sell, £400. Yaesu FT-1012 analogue 1.8-28MHz, £285. Diamond V-2000 tri-band vertical 2/70/6 nearly new, cost, £129, sell, £55, buyer collects. Brian, Bucks. Tel: (0494) 890372 after 11am, allow 2-3 mins as disabled. Kenwood TS-711E, all-mode 144MHz transceiver with voice module and matching SP430 speaker, mint, boxed, £650. Craig G10LT, Derbyshire. Tel: (0246) 410409 between 9-5pm week days only.

Motorola HT800 transceiver, PMR, good working order, £100 o.n.o. Tel: Milton Keynes (0908) 566914 evenings.

Pacomm Tiny 2 MkII TNC, £89. p.s.k.-1 satellite (Oscar) modem, £105. Kenwood SW200A s.w.r/p.w.r. meter with heads for 144, 430 and 1296MHz, £100. Welz X5000 f/glass collinear 144/430/1296MHz (new), £70. Paul G4XHF, Sussex. Tel: (0293) 515201 (home) or (0622) 696437 (work).

Racal RA17L receiver with manual, 1-30MHz in 30 bands, plus spectrum 144MHz converter board, £150 o.n.o. Buyer colletcs. Tel: Peterborough (0733) 380589.

Radio Pye international RX 11 wave-band, 9 valves, good working order, very clean inside and outside, a good collectors item, dimensions 23in long, 17in high, 10in depth, weight approx 30lbs, 50 years old, polished cabinet. Mr L. R. Leeson, 37 Montague Crescent, Ryehill, Northampton NN5 7RH. Tel: (0604) 754174.

Till-over, winch up two section tower, 30ft high, poss. versatower, only, £180, will deliver. G4NXW, Ashbourne. Tel: (0335) 345865.

Trio TS-830S c.w. filter, v.g.c., £550. Kenwood TS-520SE c.w. filter, v.g.c., £275. 6-way antenna switch, £20. TTL logic probe RS (423-942), £15. Kanga frequency marker kit, £8. Prefer buyer to test and collect. Peter G4LWF, QTHR. Tel: 021-550 5759.

Two p.s.u.s, ITT Powerlas 5/12/15V, 2 chan isolated series/parallel, need mains leads. Ex-Govt (private purchase and sale), replacing to suit specific applications, £40 each (£70 pr). Nigel, Weymouth. Tel: (0305) 789770 evenings.

Yaesu FRG-100, mint condition, have new transceiver with full h.f. coverage, so must go!, £420 o.n.o. Malcom Porter, Hants. Tel: (0256) 766558.

Yaesu FRG-7700, 0.1-30MHz receiver, good condition, £230 o.n.o. Tel: Berks (0344) 886711.

Yaesu FRG8800 with converter, coverage 50kHz to 174MHz, also FRT a.t.u. 7700 with Morse decoder and Morse tutor and Lowe's amateur radio (as new £19.95 video Write your advertisement clearly in BLOCK CAPITALS - up to a maximum of 30 words plus 12 words for your address - and send it together with your payment of £3.00 (cheques payable to PW Publishing Ltd.), or subscriber despatch label and corner flash to: 206 Shortland, *PW* Bargain Basement. Arrowsmith Court, Station Approach, Brosdstone, Dorset BH18 8PW.

Subscribers must include the despatch label bearing their address and subscription number to qualify for their free advert.

Adverts published on a first-come, first-served basis, all queries to Zoë Shortland on (0202) 659910.

Advert/sements from traders, or for equipment that is illegal to possess, use or which cannot be licensed in the UK, will not be accepted. No responsibility will be taken for errors.

cassette), will accept £450. Collect from R. G. Cole, 5 Tynenydd Court, Pontnenydd, Cwmbran, Gwent NP44 1LJ. Tel: (0633) 485519.

Yaesu FRG8800, FRT7700, Morse decoder and trainer, converter, 30MHz - 118-174, also power pack with Morse decoder, £500. To. collect Mr R. Cole, 5 Tynenydd Court, Pontnenydd, Cwmbran, Gwent NP44 1LJ.

Yaesu FT-102 h.f. transceiver, all modes, perfect condition, spares and handbooks, £450. G3FAU, QTHR. Tel: (0438) 352932.

Yaesu FT-102, a.m./l.m. module c.w./s.s.b. filters, good condition, £375 o.n.o. Yaesu FT-290 MkII with FL2025 25W linear, £350 o.n.o. Steve, Derbyshire, Tel: (0298) 72502.

Yaesu FT-290R all-mode mobile c/w case strap, good condition, manual, £225 o.n.o. £LH-230 1-3W and manual, £45 o.n.o. Yaesu YM-38 dynamic microphone, £15.50 o.n.o. Joe, Berks. Tol: (0344) 890527.

Yaesu FT7-757GX h.f. transceiver, excellent condition, ideal first rig, 100W output and general coverage receiver, complete with leads and manual, £550. GW0PRM, Clwyd. Tel: (0492) 540251 evenings or (0492) 516812.

Yupiteru MVT-7100 hand-held scanner, 530kHz-1650MHz, complete with manual, charger, Nicads and accessories, little use, 550 + P&P. Tel: Hertford (0992) 581148.

Yupiteru MVT-7100 multi-band receiver 530kHz to 1650MHz, boxed, mains adapter, manual, car charger strap, earpiece, telescopic aerial, eight months warranty, genuine reason forces reluctant sale, £295. Tel: Blackpool (0253) 352060 after 6pm.

Zenith Trans-Oceanic world radio, £65 o.n.o. or swap, w.h.y.? Tel: Herts (0462) 441867.

Wanted

Eddystone items, anything considered, scrap sets, £10 each offered, plus post. In particular EC10, 960, EB35, 358X etc. Please contact me at any time. Peter Lepino, Surrey. Tel: (0374) 128170 or FAX: (0372) 454381.

Howes bandwidth a.f. filter, reasonable price. Tel: Merseyside 051-648 3031.

Information on Interpod interface for Commodore C64. Also information on

interface made by Touchmaster in 1984. Also source of C64 interface for RS232 and/or Centronics from computer user port. Jack G3DPS, 1 King's Pond Bungalows, Off Ashdell Road, Alton, Hants GU34 2TA.

Information on Nombrex 41 r.f. sig. gen., also info on LAS6350 T03 can I.C. All costs met. Dave Jones, 50 New Dock Street, Llanelli, Dvfed SA15 2MB.

L'inear amplifier type Fl2025 for Yaesu FT-290RII, fair price paid or will exchange new G4MH mini beam, new cost £160+. Brand new Skip-tech 15-20amp p.s.u., £70, carriage extra. Tel: Kettering (0536) 522007 any reasonable time.

Looking for T1154 19 set and r.f. amp p.s.u. for 19 sets, l.v. supply for R1155, T1154 p.s.u. type 360, number 18, 22, 62 sets. TR1196 and fishpond Ind unit. Ken G3PS2, 24 Station Road, Okehampton, Devon. Tel: (0837) 53021.

Pre war or early post-war HMV/Marconi combined radio and TV table model, any condition, by enthusiast, will collect. Usher, 85 Bromham Road, Bedford. Tel: (0234) 354767.

Sony s.w. portable radio, model no: CRF 320, analogue tuning, reasonable price. Tel: Merseyside 051-468 3031.

Strumech P60 wanted, or consider other 60/t wind up/tilt over. Graham GOSUB, QTHR. Tel: (0453) 757467 evenings or FAX; (0453) 757414.

Exchange

BBC-B with interword disc drive monitor, stand, Panasonic printer, RTTY terminal, manuals for HF150, 100 miles radlus. Tel: Herts (042) 833948.


Kenwood TS-520SE s.s.b. transceiver with manual, boxed, excellent condition, swap for Apple Mac Classic II computer. Tel: London 081-560- 8195.

BARGAIN BASEMENT ORDER FORM PLEASE WI Please insert this advertisement in the next available iss Practical Wireless.	sue of		
enclose Cheque/P.O. for £(£3.00) made payable to PW Publishing Ltd.	FORSALE/ WANTED/ EXCHANGE		
Name			
Address			
	,		
Access, Visa and Mastercard accepted			
Card number		(30)	
Card number Expiry date of card	CONTACT DETAILS FOR ADVERT	(30)	
Access, Visa and Mastercard accepted Card number Expiry date of card Signature Subscription Number (free ad for subscribers)		(30)	(12)



Be sure of your copy of *Practical Wireless* every month and qualify for the Subscribers' Club as well. Special offers and discounts are normally available to members, including those abroad.

Tidy Up That Pile Of *Practical Wireless* Magazines With The Help Of This Month's Subscriber's Club Offer.



Are you fed-up with not being able to lay your hands on that useful item you know was

published in one of those *Practical Wireless* Magazines laying in that pile on the floor? Well we've come up with yet another useful offer for Subscribers' Club Members this month, in the form of the *Practical Wireless* binders.

The *Practical Wireless* binders are covered in blue, plastics with the *PW* logo in silver. They provide the ideal way of keeping your favourite radio magazines in a well organised and tidy condition

The binders normally sell for £5.50 each plus £1 P&P for one, £2 for two or more, but *Practical Wireless* Subscribers' Club Members can get theirs for £4.50 plus £1 P&P for one, £2 for two or more (UK and overseas).

Offer open until 10 March 1994 (UK), 14 April 1994 (overseas).

ORDER FORM FOR ALL MAIL ORDER PURCHASES IN PRACTICAL WIRELESS

CREDIT CARD ORDERS TAKEN ON (0202) 659930 FAX ORDERS TAKEN ON (0202) 659950

Or please fill in the details ticking the relevent boxes, a photo copy will be acceptable to save you cutting your beloved copy!

To: PW Publishing Ltd., FREEPOST, Arrowsmith Court, Station Approach, Broadstone, Dorset BH18 8PW.

SUBSCRIPTIONS

PRACTICAL WIRELES 1 YEAR	LI £22.00 (UK)
	S45* (USA)
Please start my subscription with	25.00 (Europe)
theissue.	£27.00 (Rest of World)

SPECIAL JOINT SUBSCRIPTION WITH SHORT WAVE MAGAZINE 1 YEAR. □ £39.00 (UK) □ £42.00 (Europe) □ £45.00 (Rest of World) □ \$75* (USA) * \$ cheques only please.

SUBS CLUB OFFER

□ Please send me....... *PW* Binder(s) @ £5.50 inc. **P&P** for one, £6.50 inc. **P&P** for two or more (UK and overseas).

My Subscriber Number is.....

BINDERS

Please send mePW Binder(s) @ £5.50 each.	£
Postal charges.	
£1 for one, £2 for two or more (UK).	£

BOOKS

Please send me the following book/s,

	£
	£
	£
Postal charges. UK: £1 for one, £2 for two or more.	£
Overseas: £1.75 for one, £3.50 for two or more. NEW FASTER NEXT DAY SERVICE (UK)	£
For orders received a.m.) £3.75	£

GRAND TOTAL

£

PAYMENT DETAILS

Address	
Postcode	B
Telephone No	
Or Charge to my Access/Visa Card the amount of	£
	-
	\$
Card No.	-
	\$
Card No.	\$

Books are normally despatched by return of post but please allow 28 days for delivery. Prices correct at 'time of going to press, Please note: all payments must be made in Sterling.

CREDIT CARD ORDERS TAKEN ON (0202) 659930 FAX ORDERS TAKEN ON (0202) 659950



To advertise on this page see booking form below.

Educational

COURSE FOR CITY AND GUILDS Radio Amateurs Examination. Pass this important examination and obtain your licence, with an RRC Home Study Course. For details of this and other courses (GCSE, career and professional examinations, etc) write or phone – THE RAPID RESULTS COLLEGE, DEPT JX110, Tuition House, London SW19 4DS, Tel: 081-947 7272 (9am-5pm) or use our 24hr Recordacall service 081-946 1102 quoting JX110.

HEATHKIT EDUCATIONAL PRODUCTS/UK DIS-TRIBUTOR Spares and Service Centre. Cedar Electronics. 12 Isbourne Way, Broadway Road, Winchcombe, Cheltenham. Glos. GL54 5NS. Tel: (0242) 602402.

Wanted

WANTED FOR CASH Valve communication receivers and domestic valve radios (working or not). Items of Government surplus wireless equipment and obsolete test equipment. Pre-1955 wireless and audio components and accessories. Pre-1975 wireless and TV books and magazines. Also, most valves wanted for cash. Must be unused and boxed. CBS, 157 Dickson Road, Blackpool, FY1 2EU. Tel: (0253) 751858 or (0253) 302979.

C.R.T. 95474 Price etc. Hamblett. 1 Eastwood, Burtonwood, Cheshire. WA5 4MZ. Tel: (0925) 226605. After 6pm. ANY INFO Circuits on the Heathkit 20 metre SSB single bander. Will pay for any copying and postage.

Tel. 031 440 4306 after 6pm.
WANTED, VALVES GZ34, KT66, K688, PX4, PX25 and all West European/USA manufactured audio valves. Please post list of what you have available for prompt reply. We also wholesale audio tubes, valves and CRTs. Minimum order £100. Billington Export, 1E Gillmans Ind Est, Billingshurst RH14 9EZ. Phone: 0403 78519. Callers strictly by appointment only please.

WANTED Tube tester new plus manual, Please state price to: CT1ADK P.O. Box 76, 2711 Sintra, Portugal.

Transceivers

BUDGET 2M FM RIGS WITH CONVERSION DATA: PYE CAMBRIDGE FM10B boot unit only: £7. PYE WESTMINSTER LW15FM boot unit only: £15. UK mainland carriage £8 any quantity. VAT inclusive. Callers welcome (phone first). GAREX ELECTRONICS STATION YARD, SOUTH BRENT TQ10 9AL 0364 72770

Computer Software & Hardware

ULTIMATE MORSE TUTOR for PC's and ATARI £30.00. Interface cable supplied. Free demo, PLEASE state computer type and disk size.

BOSCAD Ltd, 16 Aytoun Grove, Baldridgeburn, Dunfermline, FIFE KY12 9TA. Tel: 0383 729584, evenings.

PC/IBM Radio Shareware, definitely the best value package available, 12 compressed discs crammed with quality programmes! Only £19.95. Telephone (0489) 782110 24 (hrs) for brochure. PC-RFI Shareware/P.D. – RTTY, Oscilo, Spec/Analyser,

PC-RFI Shareware/P.D. – RTTY, Oscilo, Spec/Analyser, C.W. – Tx/Rx, SSTV, Paket, Logs, RF – toolbox + more £2.50 per disk. Mail order only. Doug Hambly, 147 Petherton Rd, London N5 2RS. Send for free catalogue.

ULTIMATE MORSE TUTOR for PC's and ATARI £30 from BOSCAD Ltd, 16 Aytoun Grove, Baldridgeburn, Dunfermline, Fife KY12 9TA or Tel: 0383 729584, evenings for detailed information.

Service Sheets

TECHNICAL MANUALS, AR88, CR100, R210, HRO, £5 each. Cirkits only. 150 pence, plus S.A.E., lists thousands. Bentley, 27 De Vere Gardens, Ilford Essex IG1 3E8. Phone: 081 554 6631

For Sale

VALVES GALORE Most valves available from stock. Otherwise obtained quickly. Please send SAE stating requirements or telephone. VALVE & ELECTRONIC SUPPLIES Chevet Books, 157 Dickson Road, Blackpool FY1 2EU. Tel: (0253) 751858 or (0253) 302979.

VINTAGE SERVICE DATA For all you requirements on valve and early transistor – contact "Savoy Hill Publications", Warrens View, Wrington Hill, Wrington, Bristol BS18 7PR. Tel. 0934 863491.

TEKTRONIX 575 TRANSISTOR CURVE TRACER 549 storage scope with manual, neither working. Job lot £165. Dymar 1785 Modulation meter £185. Tel. 0983 754546.

ELECTRONIC COMPONENTS Ex-mil. Sell as one lot. Trade only. Crostrading 0487 740063.

NEWNES RADIO AND TELEVISION SERVICING 26 volumes. Pre 1955 to 1979. Offers 0252 878125.

Whilst prices of goods shown in advertisements are correct at the time of going to press, readers are advised to check both prices and availability of goods with the advertiser before ordering from non-current issues of the magazine.

DISCLAIMER

Some of the products offered for sale in advertisements in this magazine may have been obtained from abroad or from unauthorised sources. *Practical Wireless* advises readers contemplating mail order to enquire whether the products are suitable for use in the UK and have full after-sales back-up available.

The publishers of *Practical Wireless* wish to point out that it is the responsibility of readers to ascertain the legality or otherwise of items offered for sale by advertisers in this magazine.

Receivers

B.F.O. KITS Resolves single side-band on almost any radio, £16.49. H. CORRIGAN, 7 York Street, Ayr KA8 8AR. NPR934 CB TX/RX with Antennas around £100. Tel. 0283 512797 6pm-8pm Burton on Trent.

TRANSCEIVER PRC 316 HF, AM, CW 4 watts output with Speaker/Mic and Manual E110. Megger Crank Handle type 500V £45. AVO Minor £22. Laser Tubes 2mw output £25. All prices include P&P. Send large S.A.E. for list. C.P. Surplus 56A Worcester Street, Wolverhampton WV2 4LL

Miscellaneous

DIY Inexpensive radio projects. Easy to make, SAE, RYLANDS, 39 Parkside Avenue, Southampton SO1 9AF. SELF-SEAL POLYTHENE BAGS with write-on panel. $3\%'' \times 4\%''$ £1.60. $4''' \times 5\%''$ £1.90. $5''' \times 7\%'''$ £2.30, $6'' \times 9''$ £2.95. $8'' \times 11'''$ £4.15. Price per 100. Post paid. S.A.E. for list. C Hill 872 Oldham Road, Thornham, Rochdale OL11 2BN.

PC TECHNICAL SHAREWARE
Would you like to see the best range of low cost technical and scientific public domain and shareware for IBM PC in the UK?
HUGE RANGE includes: PACKET, FAX, RX/IX control, PCB design, Circuit and ANTENNA analysis, OSO logging, CAD ELICITRONIC AND MECH engineering. SCIENTIFIC, MATHS AND STATS. MEDICAL, PROGRAMMING, SOURCE CODE, DATA, EDUCATION, WINDOWS, BUSINESS and lots more. Write phone or fax today for your free 124 page printed catalogue.
The Public Domain Software Library Winscombe House, Beacon Road Crossborugh, Sussee TV6 10L Tel 0892 66.1298, Fax 0892 66.7473

ORDER FORM FOR CLASSIFIED ADS PLEASE WRITE IN BLOCK CAPITALS

The prepaid rate for classified advertisements is 42 pence per word (minimum 12 words), box number 70p extra. Semi-display setting £13.90 per single column centimetre (minimum 2.5cm). Please add 17.5% VAT to the total. All cheques, postal orders, etc., to be made payable to the PW Publishing. Treasury notes should always be sent by registered post. Advertisements, together with remittance should be sent to the Classified Advertisement Dept., Practical Wireless, Arrowsmith Court, Station Approach, Broadstone, Dorset BH18 8PW. Tel: (0202) 659920, Fax: (0202) 659950

Please insert this advertisement in the	issue of Pi	ractical Wireless (if you	do not specify an issue we
will insert it in the next available issue of PW) for	insertion/s. l enclo	se Cheque/P.O. for £	(42p per word,
12 minimum, please add 17.5% VAT to total).			
Name:			
Address:			
านรู้เพิ่มหายุการการการการการการการการการการการการการก			
Telephone No.:			
Box Number @ 70p; Tick if appropriate			
Category heading:			



Practical Wireless PCB Service

Enquiries, orders and remittances should be sent to:

Badger Boards, 87 Blackberry Lane, Four Oaks, Sutton Coldfield B74 4JF. Tel: 021-353 9326, marking your envelope PW PCB Service. Cheques should be crossed and made payable to Badger Boards. When ordering please state the article title as well as the board number. Please print your name and address clearly in block capitals and do not enclose any other correspondence with your order.

We have talked to Badger Boards about the club and group discount on orders, and they are happy to continue this service. Club secretaries and group leaders should contact Badger Boards direct for the new discount rates. Please allow 28 days for delivery.

Board	Article (Project) Title	Issue		WR286 WR287	Meon-4 (RF PA) Morse (Speedbrush)	Jun 91 May 91	02
WR315	PW Bourbon 3.5MHz TX	Aug 93		WR255	Meon-4	May 91	
WR314	UHF Pre-Amplifier	Dec 92		WR285	Scope Probe PSU	Apr 91	ώ
WR313	10MHz Transmitter	Nov 92	0	WR284	Scope Probe	Apr 91	(J)
WR312	Receive/Mixer (Getting Started)	Nov 92	P	WR283	Sudden Receiver	Mar 91	ω
WR311	Oscillator BFO (Getting Started)	Sept 92	Ē	WR282	Repeater Toneburst	Feb 91	9
WR310	1.2GHz Pre-scaler	Aug 92		WR281	High Voltage PSU	Jan 91	ω
WR309	Volt Reg/Divide by 100	Aug 92	Ξ	SET	WR263/264 +WR276-80	Jul 90	NO
WR308	TTL 1MHz Oscillator (Getting Started)	July 92	Þ		Marland Transmitter	Sep 90	
WR307	Crystal Checker (Getting Started)	June 92	D	WR272	NiCad Recycler	Jun 90	FOR
SET	WR303/304/305/306	Apr 92	G	WR275	Low Voltage Alarm	Jun 90	4
	Inductance Bridge		Π	WR273	Valve PSU	May 90	
WR302	GDO (Getting Started)	Apr 92	R	WR274	RX Attenuator	May 90	5
WR301	Challenger Receiver	Feb 92		WR271	Product Detector	Apr 90	14
WR300a	OSCAMP Oscillator	Mar 92	õ	WR270	Badger Cub	Apr 90	7
WR300	OSCAMP Amplifier	Feb 92	Ä	WR269	Glynme	Feb 90	UP-TO-DAT
WR299	Multivibrator (Getting Started)	Jan 92	Ā	WR268	Irwell (RF PA)	Feb 90	5
WR297/298	Additional Beaver boards		õ	WR264	Irwell (Relay)	Feb 90	4
SET	WR295/296 PW Beaver	Oct 91	ő	WR263	Inwell (VFO)	Jan 90	m
SET	WR292/293/294 Chatterbox	Aug 91		WR267	PW 49'er	Jan 90	T
SET	WR290/291 Robin Freq. Counter	Aug 91	ov	WR266	Tuned Active Antenna	Jan 90	R
SET	WR292/293/294 Chatterbox	Aug 91	Z	WR265	Tuned Active Antenna (PSU)	Jan 90	PRIC
WR289	Meon-4 (Control)	Jul 91	191.16	WR199	Meon 50MHz Transverter	Oct 85	— П
WR288	Morse Master	Jun 91		WR161	Marchwood 12V 30A PSU	Jul 83	S

Badger Boards, 87 Blackberry Lane, Four Oaks, Sutton Coldfield, B78 4JF Tel: 021 353 9326

YOUR LOCAL DEALERS



TO MAKE WAY FO	DR EXGNING NEW
MODELS HAMSTOR	RES ARE HAVING A
MAD MA	RGH SALE
IC-2iE2m FM Handheld	IC-P4ET70cm FM Handheld, Keypad
IC-2SRE2m FM Handheld, Wide-band Rx£369	IC-901EMultiband FM Mobile
IC-P2E2m FM Handheld	IC-592SSB Unit for IC-901E£219

IC I Lasses		
IC-P2ET	2m FM Keypad Handheld	£239
IC-2GA	2m FM Handheld	£249
IC-2GAT	2m FM Keypad Handheld	£269
IC-4IE	70cm FM Handheld	£239
IC-4SRE	70cm FM Handheld, Wide-band Rx	£389
IC-P4E	70cm FM Handheld	£249
IC-4IE IC-4SRE	70cm FM Handheld 70cm FM Handheld, Wide-band Rx	£239 £389

and the first of the form the

C-P4ET	70cm FM Handheld, Keypad	£269
C-901E	Multiband FM Mobile	£659
C-S92	SSB Unit for IC-901E	£219
C-R91	Wideband Rx Unit for IC-901E	£219
C-2410E	2m/70cm Dual-band FM Mobile	£549
C-970H	Multiband VHF/UHF Base-station	£2099
C-R96	Wideband Rx Unit for IC-970H	£259
C-UX97	23cm Band Unit for IC-970H	
C-X2E	70/23cm Dual-band Handheld	£459

ICOM is proud to provide the latest in advanced technology year after year. As new products are introduced older products are taken out of production and offered to you at great reductions, we suggest you take advantage of today's technology now!



PRODUCTS SHOWN IN THIS ADVERTISEMENT CARRY THE FULL ICOM 2-YEAR WARRANTY COVERING SPARES AND SERVICE TO GIVE YOU PEACE OF MIND.

Transceivers • Receivers and Scanners • Data Communications • ATU's and Accessories • Special Offers • Antennae • Books • Directories • Connectors Adaptors
 Cables
 Tested
 Second-hand
 Equipment
 Coffee
 Tea
 Chat

BIRMINGHAM: (JUST OFF M5 MOTORWAY JUNCTION 2) - GORDON & JOHN International House, 963 Wolverhampton Rd. Oldbury, West Midlands B69 4RJ. Tel: 021 552 0073 Fax: 021 552 0051. ICOM SWITCH RSGB VISA

LONDON: - PAUL - 11 Watford Way, Hendon, London NW4 3JL. Tel: 081 202 0073 Fax: 081 202 8873 HERNEBAY: CHRIS-Unit 8, Herne Bay West Industrial Estate, Sea Street, Herne Bay, Kent CT6 8LD. Tel: 0227 741555 Fax: 0227 741742.

OPENING TIMES: Tuesdays to Fridays: 09:00-17:00 & Saturdays: 09:00-16:00.

FULL COLOUR GUIDE TO ELECTRONIC PRODUCTS

A 400 C 400

Send to Adolin the chories

2 etc to the state state

BS 5750 Part 2 1987 Level B: Quality Assurance RS12750

Order Jour control of the New Hispith Colding use of Sole States and September 1991 of the New Hispith Colding use of Sole States and September 1991 of Sole States and Septembe S OF DOS HIR COLDON TOW O RECEVENCE Over 700 colour packed pages with hundreds of brand New Products at Super Low Prices, on sale from 3rd September, only £2.95.

Available from all branches of WHSMITH, selected branches of RSMCCOLL in Scotland ONLY, and Maplin stores nationwide. The Maplin Electronics 1994 Catalogue - UNIQUELY DIFFERENT! Southern Africa Customers please contact Maplin (South Africa) Tel: (024) 51-5124