FEBRUARY 1987 £1.35

AUSTRALIA
HOLLAND
NEW ZEALAND
NORTH AMERICA
D71699

\$2.95

The communications and electronics magazine


World

MINI-MOBILE: ICOM'S MINISCULE IC-48E TRANSCEIVER

THE MF10 CHIP: DETAILS OF A DIGITAL FILTER

DATACOMMS: SIMPLIFYING ERROR CORRECTION

LOGIC CIRCUITS: ENLIGHTENING THE ILLOGICAL





## . WITHERS COMMUNICATIONS LTD

Manufacturers, importers and suppliers of world famous communications products 584 HAGLEY ROAD WEST OLDBURY, WARLEY, BIRMINGHAM B68 0BS 021-421 8201/2/3. CELLNET 0860 323056. PRESTEL MBX 214218216 FAX 0215614074 Amateur Radio. Business Radio. Radio Telephones. Sales. Service Accessories and antenna systems.





YAESU





NOW RWC INTRODUCE CASH DISCOUNTS & EASY TO BUY CREDIT FACILITIES. HURRY BEFORE THE NEXT PRICE RISE.

## RWC CREDITCARD TOP TWENTY

THE TECHNICALLY ORIENTATED RADIO COMMUNICATIONS SPECIALISTS.

Please add £2.50 p&p for accessories, £5 for transceivers, Send £1.00 for Raycom catalogue (refundable) or send a large S.A.E. for latest used list and information.

RING US NOW FOR THE LATEST UPDATE 🖁 ON PRICES AND PACKAGE DEALS

The following RWC Best-Sellers are normally Ex-stock at our Hagley road Branch, and are offered to privileged customers (subject to status) at these special rates. The RWC Card is available for most adult current bank and creditcard holders. Your credit limit is 24 times your monthly payment. A 10% deposit is required on initial Instant Credit Purchases but existing RWC Creditcard holders need not pay a deposit. Once a RWC Cardholder you will be entitled to access the RWC CARDHOLDERS SPECIAL BARGAIN LIST. Please note that all Cash prices are less than current list and in many cases are the lowest prices in the UK - E&OA.

APPLY FOR YOUR CARD NOW. \*\* INSTANT CREDIT UP TO £1000.00. AVAILABLE TO LICENCED AMATEURS AND ENTHUSIASTS. APR 32.9%

## YAESU MULTIMODE + HANDHELDS [3] YAESU FT290R MULTIMODE [9] FT203R + FNB3 2MTR SUPER HANDHELD [4] FT209RH + FNB4 2MTR 5 Watts H/H. [16] ALINCO ALM203E H/H C/W 30W AMP [19] FT709R + FNB3 70CMS KEYBOARD H/H.

١	/AESU	AND	ICOM	MOBILES	+ DUA	L-BANDERS

[7] FT2700R 25W 2+70CMS MOBILE

[13] IC3200E 25W 2=70CMS MOBILE [20] IC290D 25W 2MTR MULTIMODE

[2] NEW IC28E 25W FM MOBILE (Rwc mod)

[12] FT726 ALL MODE MULTI BAND V-UHF

[17] IC271H 2MTR MULTIMODE 100 WATTS

## YAESU AND ICOM HF MOBILE/FIXED

[5] IC735 ALL BAND 100W SUPER-RIG

[6] FT757GX ALL BAND (C/W RWC MOD)

[15] IC745E ALL BAND HF TRANSCEIVER

### **RECEIVERS**

[11] FRG8800 ALL MODEL ALL BAND RX

[1] FRG9600 MK2-RWC SCANNING V-UHF

[14] ICOM ICR71 ALL MODE HF SUPER RX.

[10] ICOM ICR7000 25-1300MHZ SCANNING RX.

[18] BEARCAT NEW 100XL H/HELD SCANNER.

[8] BEARCAT DX1000 SW 10-30MHZ ALL MODE

	C	ASH PRICE
DEP THE CALL HETT	SET DOMON	£369.00
5.025	ES KOST	£255.00
AN APPL STATES		£315.00
	64.5	£239.00
	A CONTRACT	£319.00

- A	45.000 <b>(45.000</b>	
	Sexo.	



£399.00	£15.00
£499.00	£20.00
£539.00	£21.00
£349.00	£14.00
£999.00	£42.00
£989.00	£38.00
£925.00	£34.00
£949.00	£33.00
£915.00	£37.00

P/MONTH

£14 00

£10.00

£12 00

£9.00

£12.00

£625.00	£22.00
£499.00	£18.00
£799.00	£30.00
£925.00	£35.00
£219.00	£9.00
£329.00	£13.00

THIS IS JUST A SMALL SELECTION OF THE STOCK WE HAVE AVAILABLE AT RWC YOU WILL GET THAT BETTER DEAL, WE ALSO HAVE THE BEST UPDATED WEEKLY USED LIST FULL OF BARGAINS ALL OF WHICH CARRY OUR FAMOUS THREE MONTH WARRANTY. Plus our VERY SPECIAL package Deals!

Please call us by telephone for a free brochure, Creditcard application leaflet or any other information. You may also order any of the above goods by AMERICAN EXPRESS, VISA, ACCESS, Diners Club on our 24hr answerphone. RWC Ltd are licenced Credit Brokers. Full written details on request.

OR POP INTO OUR HAGLEY RD. SHOP FOR A NO-OBLIGATION DEMONSTRATION OF ANY OF THE ABOVE PRODUCTS. PLUS THE THOUSANDS OF OTHER LINES IN STOCK...(Junc. 3 M5.) DON'T FORGET!!! CHRISTMAS IS JUST AROUND THE CORNER.

Tel: 021 421 8201 (24hr answerphone)

Telex: 334303 G TXAGWM











## CONTENTS

### Editor

**Duncan Leslie** 

### **Assistant Editor**

Jane Berry

## **Advertisement Manager**

Marian Vidler

### **Advertisement Executive**

Karen Turner

### **Publisher**

Peter Williams

### **Published by**

Radio & Electronics World Magazines Sovereign House Brentwood Essex CM14 4SE England Tel: (0277) 219876

## ISSN

0262-2572

### **Printed**

In Great Britain

### Newstrade sales

Argus Press Sales & Distribution Ltd 12-18 Paul Street London EC2A 4JS Tel: 01-247 8233

## **Subscriptions**

Tel: 01-760 0409

© Copyright 1987 Radio & Electronics World Magazines

## Safety in the shack

Some of the constructional projects featured refer to additions or modifications to equipment; please note that such alterations may prevent the item from being used in its intended role, and also that its guarantee may be invalidated.

When building any constructional project, bear in mind that sometimes high voltages are involved. Avoid even the slightest risk – safety in the shack please, at all times.

Whilst every care is taken when accepting advertisements we cannot accept responsibility for unastisfactory transactions. We will, however, thoroughly investigate any compositions.

complaints.
The views expressed by contributors are not necessarily those of the publishers.
Every care is taken to ansure that the contents of this magazine are accurate we assume no responsibility for any effect from errors or ofmissions.

## **Cover Photographs**

**Top** – Fancy a scope, free? (p57)

## Bottom -

Microelectronics taken to extremes (p22)

## SPECIAL FEATURES

## 16 Spectrum Watch

Our man on the move, Nigel Cawthorne, globe-trots between Iceland (cellular) Spain (Olympian) and North Africa (spaced out)

## 22 The Icom IC-48E

A new 70cm transceiver small enough for a kiddy-car (no jokes about diminutive Japanese please). Big kid Ken Michaelson has just found out what he *really* wanted for Christmas

## 24 Error Correction for Data on Radio

Bob Redding gets straight to the point again with the aim of keeping things simple. Fixit-Widget merchants must hate him . . .

## **26 Mendacious Meters?**

Mr Editor being bloody silly, alliteratively speaking, while Ken Williams remains bloody sensible *vis à vis* meter inaccuracies

## **29 Logic Circuits**

Feeling a bit sluggish after Christmas? Wake up the brain cells with some mental calisthenics under the guidance of D Steward in this first part of a series (aargh! My brain's exploding! – Ed)

### 37 Data File

Don't worry, those spots in front of your eyes aren't from over-exertion on the logic circuits, they're only Ray Marston's opto-electronics

## 41 AOR's Big Brother

(There he goes again, being a smart Alec with the headings: Orwellian references this time, just because it's about computer control). Scannerman supreme Peter Rouse pretends he can actually use a computer

## 44 The MF10 Filter Chip

James Dick on the merits of switched capacitor filtering

## REGULARS

- **4 Product News**
- 12 News Desk
- 19 Amateur Radio World
- 46 ATV on the Air
- 47 Network 934
- **50 DX-TV Reception Reports**
- 53 MW DXing
- 56 QSQ
- **59 Short Wave News**
- **62 Free Classified Ads**
- 64 Small Ads

## **READER SERVICES**

- **61 Subscription Order Form**
- 61 Amateur Radio Sub Order Form
- 63 Free Classified Ad Form
- **66 Advertisers index**
- **66 Advertising Rates and Information**

## **NEXT MONTH**

## 58 What's in Store for You

### Next Issue

Cover date March 1987 on sale Thursday, 12 February

## ☐ Publication Date

Second Thursday of the month preceding cover date



Trunked radio - page 13



Arab mushroom growing - page 17



Is this funny ? - page 42



Micro magnification - page 9

## RODUCT NEWS

Featured on these pages are details of the latest products in communications, electronics and computers. Manufacturers, distributors and dealers are invited to supply information on new products for inclusion in Product News.

Readers, don't forget to mention **Radio & Electronics World** when making enquiries


## SCOPE/DVM/COUNTER

New from Thurlby Electronics is the Hitachi V1150 oscilloscope with 'smart' oscilloscope with measurement features.

The V1150 has a bandwidth of 150MHz, producing a rise time of better than 2.3 nanoseconds on all four of its input channels, and a guaranteed maximum time delay difference of 0.5ns.

In addition to its operation as a wide bandwidth real-time oscilloscope, the incorporates a sophisticated digital measurement system, which comprises an ac/dc digital voltmeter, a 150MHz timer counter, and full vertical and horizonal cursor measurement facilities.

The DVM can measure dc or ac voltage with the latter



being optionally displayed in dB relative to a user-set memorised value. The counter/timer can measure frequency from 0.01Hz to

150MHz and period from 99.990ns (10ns resolution) up to 99.999ns. A further mode allows trigger events to be counted up to a maximum of 500,000 events.

The cursor measurement system provides for onscreen measurements of voltage and time related quantites via two horizontal or two vertical movable cursors which can be positioned on the waveform with very high precision. An on-screen readout of a variety of parameters can then be obtained including absolute voltage, relative voltage, voltage difference ratio, decibels, time, equivalent frequency (1/T), time difference ratio, and phase.

Thurlby Electronics Ltd. New Road. St Ives. Huntingdon, Cambs PE17 4BG. Tel: (0480) 63570.

## CLAMP METER

Now available from Electronic & Computer Workshop is an economically priced and simple to use clamp meter, the Pantec CT3101, with nine voltage and current measurement ranges.

Using a taut-band meter movement, the analogue CT3101 is a heavy duty design able to accommodate cable diameters of up to 28mm. Current ranges are up to 6, 15, 60, 150 and 300 amps ac with voltage ranges of 15, 300 and 600 volts. Resistance from 0 to 1k can also be measured.

Electronic & Computer Workshop Ltd. 171 Broomfield Road. Chelmsford Essex CM1 1RY. Tel: (0245) 262149.

## COLOUR DECODER

Brabury Limited has launched a self-contained automatic multi-standard colour decoder unit, the T510, suitable for a range of applications where colour television signals are received in more than one coding standard.

The decoder accepts composite video inputs in 625-line PAL or SECAM format or 525-NTSC with line either 3.58MHz or 4.43MHz subcarrier. In normal operation it senses the subcarrier frequency and the coding characteristics of the incoming signal and automatically configures to the appropriate decoding circuit. No manual switching or adjustment is required.

In addition to the normal

RGB video and mixed sync pulse outputs, the Brabury decoder provides chroma component signals (R-Y and B-Y) together with the luminance component (Y), principally for use with Sony Betacam and Panasonic MII video cassette recorders.

Brabury Ltd, Units 10/11, Pipers Industrial Estate, Pipers Lane, Thatcham. Berks RG13 4NA. Tel: (0635) 68830.

## BENCH MULTIMETER

Black Star Limited has announced the latest addition to its range of instruments, the 3225 digital multimeter.

The 3225 meets users' needs for a mains-independent 31/2-digit bench multimeter which is fully portable, yet avoids the problems posed by pocketable instruments in many applications.

Operating economy has been a prime consideration in the design of the 3225, resulting in a DMM which gives typically 7,500 hours use from one set of alkaline batteries. A low-battery indicator gives warning of the end of battery

life before operation of the instrument suffers.

The 3225 offers 28 measuring ranges with 31/2-digit resolution and basic dc accuracy of 0.25%. There are also diode test and audible continuity functions. Measurement features include ac and dc voltage in 5 ranges from 200mV to 1000V

tion  $100\mu V$  (ac voltage maximum 750V rms); ac and dc current in 6 ranges from 200µA to 10A full scale, maximum resolution  $0.1\mu A$ ; and resistance in 6 ranges from  $200\Omega$  to  $20M\Omega$  full scale.

The 3225 is housed in a grey plastic case,

full scale, maximum resolumaximum resolution  $0.1\Omega$ .

shielded against electroand radio fremagnetic quency interference. Readings are presented on a high contrast 0.5 inch liquid crystal display, with polarity, overrange and low battery indication.

The 3225 digital multimeter is supplied complete and ready to use, with a set of safety test leads, alkaline batteries and a comprehensive user manual. The UK price is £89 plus VAT.

Black Star Ltd, Cambs PE17 4WJ. Tel: (0480) 62440.

### MULTIMETER

The UDL 44 digital multimeter from Rohde & Schwarz features waveform-independent rms measurement of ac voltages and ac currents up to a crest factor of 3 (TRMS), as well as measurement of frequency or period from 10Hz to 100kHz. The wide display range of 24,999 steps or 99,999 steps for frequency measurement has the advantage that commonly encountered values such as 220V ac or 24V dc voltages can be measured with highest resolution. The dc voltages, ac voltages, dc and ac currents as well as resistance values determined in a total of 17 measurement ranges are indicated on the 41/2-digit display. The basic

error limits are  $\pm 0.04\%$  for dc voltage measurements,  $\pm 0.5\%$  for ac voltage and  $\pm 0.06\%$  for resistance measurements up to  $250 k\Omega$  ( $\pm 0.25\%$  with  $2.5 M\Omega)$  with a maximum resolution of  $10 \mu V$  for voltage measurements,  $10 \mu A$  for current measurement and  $10 m\Omega$  for resistance.

In addition to these basic functions the UDL 44 also allows continuity checking of electrical connections (R  $<\!20\Omega),$  with acoustic signalling, and testing of diodes.

Rohde & Schwarz, Mühldorfstrasse 15, D-8000 München 80, W Germany. Tel: (0 89) 41 29 26 25.

### LOGIC PROGRAMMER

A new type of programming system which will transform any IBM PC or PC 'look-alike' into a full logic programming system, has been launched by GP Industrial Electronics. The system will be of particular interest to PC users who require a low cost method of programming bipolar PROMs, single-chip microprocessors and PALs.

The system hardware is called the XU-620 universal programming module. The software is called XUDRIVE.

The software will permit

the IBM user to enter the appropriate editing and programming commands for full remote control of the XU-620 programming module, which simply plugs into the parallel port of the host PC. The IBM screen displays the information and instructions entered.

The XU-620 costs £395, the XUDRIVE software, £245.

GP Industrial Electronics Ltd, Unit E, Huxley Close, Newnham Industrial Estate, Plymouth PL7 4JN. Tel: (0752) 342961.



### SPECTRUM ANALYSER

Hewlett Packard's new spectrum analyser is now available ex-stock from Livingston Technical Sales. This is the first HP spectrum analyser to be made available through a distributor.

The HP 8590A RF spectrum analyser offers advanced features in a lightweight, sturdy package weighing 13.5kg.

The instrument covers the 10kHz to 1.5GHz frequency range (1.8GHz optional), with -115 to +30dBm amplitude range. Designed for easy manual operation, the 8590A is the first HP spectrum analyser to have both dedicated push-buttons, for frequently-used functions, and menu-based softkeys, which access more than 80 additional functions. Most measurements require only frequency, span and amplitude selection, the analyser automatically adjusting remaining parameters for an optimised

CRT display. Optional HP-IB, HP-IL and RS232C interfaces enables full programmability, and direct output of results to printer or plotter.

Coupled with the HP 8444A tracking generator the HP8590A performs evaluations such as stimulus response measurements, eg frequency response and insertion loss. Further addition of the HP 10855A broadband amplifier and the new HP 11940A close-field probe gives a swept broadband system for EMI troubleshooting.

The unit is available for sale ex-stock from Livingston Technical Sales or on short term rental from Livingston Hire.

Livingston Technical Sales Ltd, Livingston House, 2-6 Queens Road, Teddington, Middx TW11 0LR. Tel: (01) 977 0055.

## DF PROCESSORS

Fieldtech Heathrow Ltd has announced availability of Techcomm's TC-586 portable direction finder system.

The TC-586 system includes a DF receiver processor unit installed in a standard briefcase. The system provides



reception demodulation and line of bearing information for AM and FM signals in the 25-550MHz and 800-1300MHz range.

The receiver includes a 20channel memory scan and F1 and F2 search capability. Power is supplied by an internal rechargeable battery pack or by external 110/240V ac or +12V dc power source.

A variety of small lowprofile antennas are available for ground, mobile or airborne applications. The associated antenna (also supplied) is designed to be stowed in a matching attaché case.

Fieldtech Heathrow Ltd, Huntavia House, 420 Bath Road, Longford, Middlesex UB7 0LL. Tel: (01) 897 6446.

## CHARGER/PSU

The ability to supply electronic equipment from the mains, and from a float charged battery if there is a mains failure, is provided by the Supercharge 3 from Avel-Lindberg. The unit can be used as a nominal 27V dc, 43A max power supply, or as a battery charger with 10 to 39A adjustable charging current; and also in a combination of these roles as long as the input current of the 240V ac supply does not exceed 7.5A, using the charge current limit to set the total load. The basic elements of a dc UPS system are available in the Supercharge 3, with the options of additional switching circuits for changeover and maintenance if required.

The efficiency is between 85% and 90%; the output

regulation is better than 0.5% from no load to full load, which provides fast battery recharge; and the 50kHz switching frequency enables magnetic components to be reduced considerably in weight and size. The total weight is only 7kg.

Avel-Lindberg Ltd, South Ockendon, Essex RM15 5TL. Tel: (0708) 853444.





## P.M. COMPONENTS LTD PHONE 0474 60521 (SELECTRON HOUSE, SPRINGHEAD ENTERPRISE PARK GRAVESEND, KENT DA11 8HD

TELEX 966371 TOS PM

INTEGRATED CIRCUITS	TBA720A 2.45 TBA750Q 2.65 TBA800 0.60	TDA2581 2.96 TDA2582 2.96 TDA2582 2.96	NEW BRAI	NDED CATHO	DE RAY	TUBES- PIO	noe allow	additional f	3 per tube for carriage
### M124	TBA800 0.50 TBA810P 1.65 TBA810P 1.65 TBA8200 1.45 TBA8200 1.45 TBA8200 1.45 TBA890 1.55 TBA920 1.65 TBA990 1.49 TBA990 1.49 TBA990 1.49 TCA270 1.50 TCA270S0 TCA680 2.50 TCA680 1.50 TCA680 2.50 TCA6	TDA2593 2.96 TDA2590 6.50 TDA2610 2.80 TDA2610 2.80 TDA2611 1.98 TDA2640 3.50 TDA2640 3.50 TDA2680 2.75 TDA310 2.96 TDA310 2.96 TDA310 2.96 TDA300 3.18 TDA310 3.18 TDA350 3.18 UPC59562 2.78 UPC1028H UPC1028H UPC1028H 1.95 UPC1156H 3.75 UPC1156H 3.75 UPC1156H 1.25 UPC1156H 1.25 UPC1181H UPC1167C2 UPC1181H UPC1182H 2.95 UPC11830C UPC1350C UPC1350C UPC1350C UPC1350C UPC1350C UPC1350C 1.95 UPC1350C UPC1350C 1.95 UPC1350C 1.95 UPC1350C 1.95 UPC1350C 0.24 UPC1350C 0.25 UPC1350C 0.26 UPC1350C 0.27 0.28 UPC350C 0.38 UPC350C 0.3	A1865/20 AW39 11 CME822H CME822H CME822H CME1829H CME1829H CME1428H CME1428H CME1428H CME1431W CME1234H CME1232H CME1232H CME2024W CME31328H CME2024W CME3128W CME3128W CME3128W CME3128W CME3128H CME3155W CME3128H CME3155W CME3129H CME315FW CME315FW CME315GH CME315	85.00 D14:173GR 25.00 D14:181GJ 25.00 D14:181GJ 25.00 D14:181GJ 25.00 D14:181GM 39.00 D14:181GM 39.00 D14:200GM 39.00 D14:200GM 45.00 D16:00GM 15.00 D16:00GM 15.0	998	55.00 M19-103W M28-110GH M28-120GH M28-13GH		55.00 SE42E 55.00 SE5FF 59.00 T937 T948N 55.00 T948N 55.00 V5004 48.00 V5004 48.00 V5004 48.00 V6007 55.00 V6007 55.00 V6008 55.00 V6048 55.00 V6068 55.00 V6068 55.00 V7016 55.00 SBHP	201C 48.00 45.00 45.00 45.00 45.00 45.00 45.00 45.00 85.00 85.00 85.00 85.00 66.00 67.00 68.00 68.00 69.00 6
SEMICONDUCTORS  AAY12 0.25 BC182 0.10 BD238 0.40	BFX88 0.25 BFY50 0.21	TIP32C 0.42 TIP33C 0.95	3488	VIDEO SPAI		VIDEO BELT KITS Akai VS 9300/9500/9 Ferguson 3V 16	1800	1844 55451 9442E 95447 95449	GM 75.00 1 80.00 GM 75.00
AC126 0.45 8C182LB 0.10 8D242 0.88 AC126 0.28 BC183 0.10 BD246 0.78 BC183 0.10 BC184	BFY51 0.21 BFY52 0.25 BFY90 0.77 BLY48 1.75 BR100 0.26 BR101 0.49 BR103 0.55 BRO4443 1.15 BRY39 0.45 BT106 1.49 BT116 1.20 BT119 3.15 BT120 1.65 BU105 1.95 BU105 1.95 BU124 1.25	TIP34B 0.45 TIP41C 0.45 TIP41C 0.45 TIP42C 0.47 TIP47 0.85 TIP120 0.80 TIP120 0.85 TIP142 1.75 TIP161 2.95 TIP161 2.95 TIP165 0.85 TIP245 0.80 TIP3055 0.55 TIS11 0.20 TV106/2 1.50 ZRF0112 18.50 ZN1100 8.50 ZN1308 1.35 ZN1711 0.30	E29.50 4HSS E32.95 PS38 E39.50 SORY E39.50 SARYO E41.50	Suitable for Ferguson 39706 39/16 39/23 39/23 39/23 39/23 39/23 39/30 39/31 8903 and mar Nordmende Telefunke Suitable for National Ny333349 2000 3000 700 8170 8400 8600 8 Blaupunkt RTV 100E 222 322 RTX100 200 22 Suitable for Sony C5 8080 Toshiba V5470 V86 Sony DSR-10R BETA Suitable for SLC5 Si Sanyo VIC 9300/9500 Sanyo VIC 9	3V24, 3V29 hy JVC Akai n Panasonic 00 7280 7500 610F 8620 200, 202 211 24 C6, C7 8000 500 V8700	JVC HR 3330/3600 JVC HR 3360/3660 Panasonic NV 3000 Panasonic NV 2000 Sanyo VTC 5300 Sanyo VTC 5300 Sharp VC 7300 Sharp VC 3300	В	23 75 Auto 23 75 Stere 23 75 C3 75 23 75 23 75 23 75 96771	E HEADS O Head 2.50 Reverse 3.95 FO Head 3.50  TRO-OFTICAL M 22.00 IBAM 18.00 02 28.00 17M 24.00 04 36.00 H 25.00
AF106 0.50 BC252A 0.15 BF160 0.27 AF114 1.95 BC258 0.25 BF167 0.27 AF121 0.00 BC258A 0.39 BF173 0.22 AF124 0.05 BC28A 0.30 BF173 0.22	BU126 1.60 BU204 1.55 BU205 1.30 BU208 1.39	2N2219 0.28 2N2905 0.40 2N3053 0.40 2N3054 0.59 2N3055 0.52	AA119 0.08 BA115 0.13 BA145 0.15 BA148 0.17	BY210-800 <b>0.33</b> 1N23 BY223 <b>0.90</b> 1N23 BY298-400 <b>0.22</b> 1N23 BY299-800 <b>0.22</b> 1N23	C 2.95 ER 2.95	B4 3.95 B5D 5.50 B7G 0.25 B7GSKTD 0.25	4 Watt 2R 7 Watt R4 11 Watt 1R 17 Watt 1R	17-22K 15-15K	0.20 0.20 0.25 0.30
AF125 0.35 BC300 0.30 BF178 0.26 AF127 0.30 BF178 0.32 BC301 0.30 BF179 0.34 AF127 0.40 BF180 0.20 BF180 0.11 BC1078 0.11 BC507 0.20 BF190 0.11 BC5077 0.20 BF190 0.11 BC5077 0.10 BF197 0.11 BC5077 0.10 BF197 0.11	BU208A 1.52 BU208D 1.85 BU326 1.20 BU326S 1.50 BU407 1.24 BU500 2.25 BU508A 1.95 BU508A 1.95 BU526 1.90 BU807 2.25 BUY20 2.15 BUY20 2.15 BUY20 1.70 MJ3000 1.98	2N3702 0.12 2N3703 0.12 2N3704 0.12 2N3705 0.20 2N3706 0.12 2N3708 0.12 2N3708 0.12 2N3733 9.50 2N3737 1.35 2N4280 3.50 2N4427 1.95 2N4444 1.15	BA154 0.06 BA155 0.30 BA157 0.30 BAX13 0.04 BAX16 0.12 BB105B 0.30 BT151 0.79 BY126 0.10 BY127 0.11 BY133 0.15 BY164 0.45 BY176 1.20	BYX10 0.20 IN400 BYX36-150R IN400 BYX38-600R IN400 BYX55-6000.30 IN410 BYX71-600.175 IN44 BXX61 0.15 IN54 BZY86 0.10 IN54 CS4B 4.50 IN54 CS10B 8.45 IN54	01	B8G 1.50 B8H 0.70 B9A 0.35 B9ASKTD 0.60 B9G 0.75 B10B 0.20 B13B 0.50 B14A 0.00 Cotal 0.35 SK406 35.00 SK610 25.00 UX5 1.75	6V2 7V5 11v 12V 18V 20V 30V 33V 51V 56V		THERMISTORS VA1040 0.23 VA1056S 0.23 VA106S 0.23 VA1104 0.70 VA186S0 0.46 VA1097 0.36
BC108 0.10 BC548 0.10 BF199 0.14 BC108A 0.11 BC549A 0.10 BF200 0.40 BF200 0.40 BC109 0.19 BC557 0.08 BF241 0.18 BF245 0.30	MJE340 <b>0.40</b> MJE350 MJE520 <b>0.48</b> MJE2955 MPSA13 <b>0.29</b>	2N5294 0.42 2N5296 0.48 2N5298 0.60 2N5485 0.45	BY179 0.53 BY182 0.55 BY184 0.35 BY199 0.40 BY206 0.14	OA90 0.05 ITT44 OA91 0.10 ITT92 OA95 0.06 ITT20 OA202 0.10	0.04 23 0.18	UX7 1.75 Valve Cans B7 & B9 0.35 Anode caps 0.50 QQV06-40 socket	2V73V3V 4V7 5V1 7V5 6V2 12V 13V	88 0.07 03306309403 506 602 608 901 100 110 150 180 200	7V Power Mike batteries TR175 £2.25 ea other prices on request
BC1096	MFSA19 0.30 MFF237 4.95 MFF450 17.50 MFF451 17.50 MFF451 17.50 MFF451 13.95 MFF451	2N5496 0.95 2SA329 0.95 2SA715 0.80 2SC496 0.80 2SC496 0.80 2SC496 0.80 2SC1996 0.80 2SC11096 2.50 2SC11096 2.50 2SC1172Y 2.20 2SC1172Y 2.20 2SC1173 1.15 2SC1307 1.75 2SC1364 0.50 2SC1449 0.50 2SC1449 0.50 2SC1678 1.25 2SC1957 0.80 2SC1957 0.80 2SC1957 0.80 2SC1966 1.95 2SC2028 1.15 2SC2028 1.95 2SC2066 1.95 2SC2014 0.80 2SC2717 0.86 2SC2017 0.85 2SC2017 0.85 2SC2018 1.95 2SC2018 1.95 2SC2019	BY208-000 0.23  TRAIN  DECCA 100  DECCA 1700 MC  DECCA 2230  GE 2240  GRUNDIG 5010  2222 501 1501  TITT CVC30  PHILIPS GB  PHILIPS GB  PHILIPS GB  PHILIPS GB  TANDBERGES  TANDBERGES  TANDBERGES  THORN MSON	OUTPUT BFORMERS 7.95 9.95 8.95 8.95 15.45 8.90 15.45 8.20 8.20 8.20 8.20 13.39 10.95 10.95 111A 11.15 11.15 11.15 23.50 9.95 22.40 R 3000/3500 9.70	ITT CVC2 PHILIPS PANKT2T THORN'S THORN'S THORN'S THORN'S THORN'S ODECCA'S DECCA'S DECCA'S GEC 211G ITT CVC2 PHILIPS PHILIPS PHILIPS STANDA MIN YEE	Socketfor 813 8.50  ENT MULTIPLIERS 20 00 068550 0A 10000/3500 1500	6.35 6.35 6.35 6.96 6.91 7.57 7.57 5.50 8.00 5.45 2.85 2.95 2.25 2.25 1.60 2.25 2.25 2.25 2.25 2.25 2.25 2.25 2.2	HEAT SINK CC FREEZE IT SOLDA MOP SWITCH CLEA WD40 PUSH PUSH I) (DECCA, GEC PYEIF GAIN M ANODE CAP (: ITT CVC5 7 W) PHILIPS G8 (5 W ELC 1043/05 M U321 U322 U322	PARES & AIDS  MPOUND  1.1  0.0  0.0  INER  AAINS SWITCH ,RANK, THORNETC) IODULE 50/27KV)  COLOR WAY  10  10  11  12  13  14  15  16  16  16  16  16  17  17  10  10  11  10  10  10  10  10
BC174 0.00 BD233 0.36 BFX92 0.36 BC174 0.00 BD233 0.35 BFX92 0.30 BC177 0.16 BD236 0.36 BFX84 0.36 BC177 0.18 BD237 0.40 BFX85 0.32 BFX85 0.32	*SKE5F 1.48 TIP29 0.40 TIP29C 0.42 TIP30C 0.43 TIP31C 0.86	3SK88 0.95		BCIAL * ER MULLER TUBE 30.50			0.12 0.30 0.48 0.48	1A-5AMP 20888 ( 100MA 200MA-5AM	12peach DUICK BLOW FUSES Speach P Speach

**PHONE** 0474 60521 3 LINES

## P.M. COMPONENTS LTD

SELECTRON HOUSE SPRINGHEAD ENTERPRISE PARK, SPRINGHEAD ROAD

VISA

**TELEX** 966371 TOS PM

GRAVESEND, KENT DA11 8HD							
A2087 11.80   EBF83	ALVES  ALVES  M8163	QQVO3-203-00 QQVO3-203-00 QQVO3-203-00 QQVO6-40A QQVO7-50 QQVO7-50 QQVO7-50 QS75/40 1.50 QS150/15 6.95 QS150/15 6.95 QS1200 3.95 QS12000 3.95 QS12000 3.95 QS1200	U191	2014 29.50 2024 29.50 2024 29.50 2024 29.50 2024 29.50 2024 1.50 2021 1.83 2021 20.75 2021 1.83 2021 20.75 2021 1.83 2021 2.50 2022 1.83 2021 2.50 2022 1.83 2022 25.00 2626 7.95 2626 7.9	6AKS 2.50 6AM4 3.25 6AM5 6.00 6AM6 1.95 6AM6 1.95 6AM6 1.95 6AM8 3.50 6AM8 3.50 6AM8 3.50 6AM8 3.50 6AM8 3.50 6AM8 3.95 6BM8 1.95 6BM8 1.95 6BM8 1.95 6BM8 0.58 6BM8 0.58 6BM8 1.85 6BM8 0.58 6BM8 1.85 6BM8 0.58 6BM8 1.85 6BM8 0.58 6BM8 0	6MBS         1.95         12E14           6HBS         0.95         12GMY           6HF8         5.50         12HG7A           6H68         4.95         12KS           6H88         4.95         12KS           6H26         2.65         12KS           6H36         4.95         12KS           6H26         2.65         12SSA7GT           6J8         2.95         12SKT           6J8         2.95         13DT           6KY         3.95         13DT           6KY         3.95         13DT           6KY         3.90         13DR           6KY         3.95         17DWA           6LEGC         2.95         14ST           6LEGC         4.95         18A9           6LEGC         1.95         18A9 <td>2.50 404A 10.98 1.75 425A5 8.00 1.85 572B 55.00 1.85 572B 55.00 1.85 572B 55.00 1.85 615B 1.50 1.7.85 615B 1.50 1.85 615B 1.50 1.85</td>	2.50 404A 10.98 1.75 425A5 8.00 1.85 572B 55.00 1.85 572B 55.00 1.85 572B 55.00 1.85 615B 1.50 1.7.85 615B 1.50 1.85
E5SL 42.00 E1.32 0.95 L102/2K 6 E810F 25.00 E1.33 5.00 L120/2K 12 E1.33 5.00 E1.48 1.00 E1.34 Mul- E4.50 1.00 lard/Phillips E4.50 E4.73 1.95 E4.36 1.95 E4	QE08-200 £145.00 QF40 65.00 OD QP25 1.00 QQE02/5 OO QEO2/5 OO QEO3-12 25 QQEO3-12 QQEO3-25	TT22 45.00 TT100 57.00 TTR-31MR 65.00 TY2-125A 85.00 TY4-400 85.00 TY8-600W 365.00 TYS2/250 376.00 U18-20 2.75	1822 10.00 1827 55.00 1835A 45.00 1C5GT 2.50 1FD1 2.50 1K3GT 2.50 1K1 4.50 1N1 4.50 1N2 4.50 1P28 25.00 1N5GT 2.50 1P28 25.00	* SPECIAL MONO AMPLIFIER Approx 2 watt output the popular TBA820 AM TUNER Complete compact A ferrite rod aerial re- connections to 9VD/ amplifier	£1 00 mono amplifier uses M IC power 9-12VDC £1 00 M tuner with built in guires only external	Open Mon-Thurs Fri, 9.00am • 24 HOUR ANSWERI ACCESS & BARCL ORDERS W UK ORDERS	1-5.00pm PHONE SERVICE • AYCARD PHONE ELCOME P&P £1.00
EAFR01 2.00 EL81 B.95 M8096 3 EB34 1.50 EL82 0.58 M8098 5 EB41 3.95 EL83 5.95 M8099 5 EBC33 2.50 EL85 4.80 M8100 5 EBC41 1.95 EL86 1.25 M8137 7 EBC81 1.50 EL90 2.15 M8131 M8161 6	00 QOEO6/40 45 00 QOVO2-6 50 QOVO3-10 Mul- 1ard 15.00 QOV03-10 5.50	U19 11.95 U24 2.00 U25 0.90 U26 0.90 U37 9.00 U41 6.95 U50 2.00 U82 3.00	1P28 25.00 1S2 0.55 1S5 0.70 1T4 1.00 1U5 1.00 1X2B 1.40 1Z2 8.95 2AS15A 11.50 2B22 69.50	9V POWER SUPPLY Plugs directly in ALL THREE ** SPECIAL PCB BOARD	£250 + VAT	PLEASE ADD Export order welcom Please send your en quotations for I	ne carriage at cost quiries for special arge quantity

### AMSTRAD MODEM

Miracle Technology have produced a new WS4000 dedicated modem and interface package for the Amstrad PCW8256 world processor.

Autodial, autoanswer, full Hayes intelligence and a special Amstrad serial interface with all cables are brought together in this package for £169.95 exclusive.

Developed from Miracle's WS4000 modem, this new package offers full upgradeability from the standard V21/V23 to V22 and even V22bis. This means speeds from 300bps to 1200/75bps as standard, with 1200 and 2400bps full duplex as optional additions.

Operation is simple and requires no specialist knowledge, and a comprehensive

list of UK and international databases is supplied free with every WS4000 dedicated modem.

There is no software to buy for those using Amstrad's built-in MAIL232 communications suite. For others wanting additional general purpose software the WS4000 package is available complete with ChitChat comms software for £259.90 exclusive. The modem works with both the PCW8256 and PCW8512 machines.

Miracle Technology (UK) Ltd, St Peters Street, Ipswich IP1 1XB. Tel: (0473) 216141.

### PHASE DETECTORS

Walmore Advanced Components have announced the availability of a new series of double balanced microwave phase detectors made by RHG Electronics Laboratory.

The PDM series of phase detectors provides a dc output voltage that is proportional to the phase and amplitude differences of the RF inputs. The dc offset voltage is minimised and is the lowest available in this type of device.

The Schottky diode quad design maximises the isolation between RF ports. Both ports utilise matching elements to ensure low VSWR, minimising errors from impedance mismatches.

The units are suitable for applications requiring relative phase between two microwave signals, such as in a phase interferometer, or to provide the phase information for a phase locked loop.

The device is provided with removable connectors and can be used for drop-in applications.

The double balanced phase detectors operate over the temperature range of  $-30^{\circ}$ C to  $+70^{\circ}$ C.

Walmore Advanced Components, Laser House, 132-140 Goswell Road, London EC1V 7LE. Tel: (01) 251 5115.

## RF MATRIX SWITCH

Wavecom's latest switch development is an RF coaxial matrix switch that offers up to 45 selectable I/O paths.

Available in the UK from Anglia Microwaves, the matrix switch is guaranteed for 1,000,000 switching cycles for each position, in versions with from four to ten I/O channels. This option allows from six to 45 RF paths, selected by a TTL-compatible control port. The switching capability is claimed to be unique, in that no other type can offer so many alternative switch paths together with the ability to connect any port to any port. Models can be specified with frequency ranges up to 18.5GHz.

Typical applications for this new product include the selection and interconnection of multiple receive and transmit antennas, filters, amplifiers, spectrum analysers and other instrumentation in development or test laboratories. Other features of the Wavecom matrix switch include latching/reset operation, a typical switching speed from 15 to 20ms and a choice of solenoid operating voltages of 6, 12, 24 or 28V dc.

Anglia Microwaves Ltd, Radford Business Centre, Radford Way, Billericay, Essex CM12 0BZ. Tel: (0277) 630000.

## 68008 STE BOARD

Arcom's new SC008 board interfaces the 68008 processor to the STE-bus. Costing £275, it offers a powerful, low cost systems building block.

The SC008 provides an 8MHz 68008, 16K RAM, four memory sockets for EPROM or RAM expansion, two serial channels, a counter-timer/real-time clock, full non-vectored interrupt handling from the STE-bus (plus one interrupt for on-board devices), and a reset utility. It can act as a single master on the STE-bus, or as a temporary bus controller requesting access

from the bus master. The board can access all of STE's 1Mbyte main memory and 4K I/O space in addition to the 192K of on-board memory.

Designed for use in both real-time and operating system environments, the SC008 can be supplied with a variety of software. Full support for OS-9/68000 is available, including development systems.

Acrom Control Systems Ltd, Unit 8, Clifton Road, Cambridge CB1 4WH. Tel: (0223) 242224.

### DIGITISED PICTURES

Commodore's new digital picture storage system, Digiview, allows any subject captured by a video camera to be stored permanently on computer disc.

The Digiview system, exclusive to the Commodore Amiga, uses any black and white video camera with 221 interlace. The computer/digitiser adds colour as part of the picture enhancement process. The software makes

one scan with each red, green and blue filter then combines all three scans for a full colour picture.

The digitising system together with a Panasonic WV 1410 camera sells for £368.

Commodore Business Machines (UK) Ltd, Commodore House, The Switchback, Gardner Road, Maidenhead, Berks SL6 7XA.

### LINE MATCHING


New from Kenton Research is the 01110, a miniature line isolation transformer designed to meet the interface requirements between British Telecom lines and subscriber apparatus. The device has been successfully used in equipment approved by BABT and Teleprove.

The transformer meets the requirements of British Telecom Technical Guide 26 as well as BS6305, BS6328, and BS6301 and optimises performance for  $600\Omega$  impedance circuits. It is also suitable for matching network impedance in accordance with BS6305 (Class A).

Vacuum-resin cast, the 01110 fits directly onto a printed circuit board and utilises a standard 0.1 inch pitch to give automatically a 12mm creepage between isolated windings.

The transformer offers isolation in excess of 4kV rms between winding/winding and an isolation resistance greater than  $100M\Omega$  in accordance with the requirements of BS6301.

Kenton Research Ltd, Unit 16, Europa Trading Estate, Erith, Kent DA8 1QL. Tel: (03224) 41933.



## MULTIPAGE TELETEXT

ITT Consumer Products (UK) is now supplying its 14-inch monitor-style colour portable unit, the CP3126, with the ITT-developed Multipage teletext system as standard. This system is also standard in the whole Digivision range, and is available as a retrofit upgrade for earlier models of the CP3126.

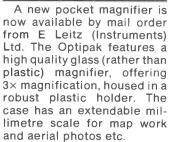
Each time a page of text is selected the Multipage system automatically collects the subsequent seven, giving users much-reduced access time to pages of related information. In addition, a rolling page facility is provided to collect up to eight

sub-pages for scanning at the viewer's own page.

The new set's features include frequency synthesis tuning with 40 programs, colour transient improvement for optimum colour contours and infra-red remote control. Full monitor/receiver facilites are provided via a Peritel (SCART) socket, giving RGB A/V input and audio input/output. The chassis in the CP3126 is one of ITT's Monoprint series, integrating all components and controls onto a single PCB.

ITT consumer Products (UK), Paycocke Road, Basildon, Essex. Tel: (0268) 27788.

## POCKET MAGNIFIER



The Optipak costs £12.95 including p&p.

E Leitz (Instruments) Ltd, PO Box 10, Buntingford, Herts SG9 9BT. Tel: (0582) 404040.



Now available from Online Distribution is a range of quartz crystals by the Korean manufacturer, Sunny.

The crystals (HC 18/u, HC 33/u and UM-1 type) cover all TV, microprocessor and frequency synthesizer requirements. They range from 1MHz to 48MHz, with a tolerance of  $\pm 0.0025$  per cent or  $\pm 0.005$  per

cent at 25°C. Temperature range is -20°C to +70°C. Shunt capacitance is no greater than 7pF; ageing rate  $\pm 5$ ppm; seal is by solder or resistance weld.

Online Distribution Ltd, Melbourne House, Kingsway, Bedford. Tel: (0234) 217915.

## 10mW LASER DIODE

New from Sharp, and now available from Hero Electronics, is a low cost addition to the extensive Sharp line-up of semiconductor laser diodes.

The LT027 is a 10mW maximum output laser operating at 780nm, and having a typical threshold current of 45mA. Normal operating current is typically 65mA. The device

package, which is available in two case styles, also incorporates a photodiode for use as a feedback element to control the laser output. The LT027 is suitable for use with both of the Sharp laser diode driver ICs, the IR3C01 and IR3C02.

Hero Electronics Ltd, Dunstable Street, Ampthill, Beds MK45 2JS. Tel: (0525) 405015.

## PICTURE-IN-PICTURE

The picture-in-picture processor used in ITT's Digivision Multicontrol which will overlay a second, one-third sized picture over the main TV picture, is now available from ITT Semiconductors.

The PIP 2250 processor converts the Y, R-Y and B-Y signals into a form which can be stored in DRAM and presented to the video controller at the appropriate time. The additional RGB inputs of the VCU are used to create a border around the small picture. To retain the possibility of teletext or external RGB as an input an internal RGB switch is incorporated in the picture output processor, as well as additional RGB inputs for external RGB signals.

Six major blocks make up the PIP 2250: an A/D converter, video processor, deflection processor, picture input processor, picture output processor and a DRAM inter-

face. The sampling rate of the small picture is every third pixel and every third line. The overlaid picture may be located in one of four predetermined positions.

The PIP 2250 forms part of the Digit 2000 system for digital signal processing in TV receivers.

ITT Semiconductors, 145-147 Ewell Road, Surbiton, Surrey KT6 6AW.

### POWER SUPPLY CASE


A new plastic enclosure incorporating a three-pin 13A plug and meeting the latest British Standard specification is available from enclosures company West Hyde.


The live and neutral pins are sleeved, in line with the latest requirements of BS1363, thus preventing accidental contact with live conductors if the housing is partially withdrawn from a socket.

A separate internal mouldding serves as a cradle to support a standard size E148 (No74) transformer, or as a mounting plate for other components. This moulding also secures the earth pin in position and keeps wiring at mains potential away from the low voltage circuitry.

The housing is suitable for small power supplies, spike suppressors or other devices where the equipment can conveniently plug directly into the mains supply. The case is available in either black or white and has a nonconductive earth pin as standard. Brass earth pins will be available shortly.

West Hyde Developments Ltd, 9-10 Park Street Industrial Estate, Aylesbury, Bucks HP20 1ET. Tel: (0296) 20441.





### WIRE-WOUND RESISTORS

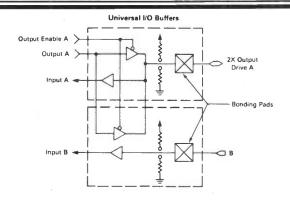
The HSV series metalhoused resistors from CGS save space by performing the added function of taking a connection through a bulkhead or casing, at the same time using the metalwork as a heatsink.

The HSV variant comes in two dissipation ranges, 15 and 25W at 25°C, and owes its dual function to a modified body style - part of the aluminium housing is threaded for fixing through the casing, and terminations are solder tags. The resistors are part of CGS' high stability HS range, components which are capable of dissipating high power in a limited space while maintaining a relatively low surface temperature. The power is dissipated rapidly as heat through the housing to the metalwork.

CGS Resistance Co Ltd, Marsh Lane, Lyminaton, Hants SO41 9YQ. Tel: (0590) 75255.

### **GATE ARRAYS**

Motorola has announced the HCA62A00 series of advanced 2-micron HCMOS gate arrays with 100% input/ouput flexibility and 100% programmable power and ground pins. These features provide the designed with simple-touse semi-custom solutions and the ability to use any pin




PARALLELED BIDIRECTIONAL BUFFER WITH 2X OUTPUT DRIVE AND FULL PIN UTILIZATION

as an input, output bidirectional, ground or power pin. Motorola offers seven configurations with densities of 600 to 8,500 gates.

The 62A00 series arrays simplify board layout and the conversion from circuit schematic to semi-custom providing by chip the customer with the flexibility to decide where to place all signal and power pins. For high output drive up to six

output cells can be paralleled on-chip for 24mA through a single pin. The cells paralleled to obtain this high output drive can still be used as inputs to the array, providing high drive without reducing the number of usable pins.

Motorola Inc. PO Box 52073, Phoenix, Arizona 85072. Tel: (602) 821 4426.



## A great, NEW ANTENNA for the **'UP-MARKET' AMATEUR** requiring. . . SIGNAL PENETRATION the Western DX-24Q

It pays to deal with people with 'user-experience". Designed by G3NMH, 2nd in world-wide SSB contest!

QUAD

Built by Western No problems associated with lack of spares as on imported antennas. (Send SAE for details)

### **NOW IN USE** FROM VK7 to VE7! PRICES (INC CARR & VAT) **ANTENNAS**

WESTERN ANTENNAS (Carriage paid) 1075 DX-7/2 7MHz 2 ele Yagi Gamma matched 20 boom

£402.50

1076 DX-7/3 7MHz 3 ele Yaqi Gamma matched 40 boom £546.25 £138.00 £126.50 £103.50 1077 DX-51 Rotary dipole for 28 24 21 18 & 14MHz. 1080 DX-6V 10 80m Multi and Vertical plus 30m .. 1081 DX-31 Dipole 10 15 20m 2KW p8p ..... 1082 DX-32 2 elements 10 15 20m 2kw pep 1083 DX-33 3 element 10 15 20m 2kw pep £184.00 £270.25 1084 DX-34 4 element 10 15 20m 2kw pep. £356.50 1085 DX-31/32 Conversion kit DX-31 to 32 1086 DX-32/33 Conversion kit DX-32 to 33 £80.50 £86.25 £86.25 1087 DX-33/44 Conversion kit DX-33 to 34 1089 DX-103 3 element 10m Yagi or 27MHz 1090 DX-105 5 element 10 Yagi 1093 DX-40K Converts DX 31/2/3/4 to 40m dipole £109.25 £115.00 £34.50 £92.00 £264.50 1094 DX27/1 Rotary dipole for 27MHz CB...... 1095 DX27/3 3 ele beam for 27MHz gamma matched 1096 DX24Q 2 ele quad for 2, 10, 15, 20m 1097 DX26Q 2 ele quad for 2, 10, 15, 16 & 20m £310.50

CALL THE REST, then. . CALL THE BEST. .. RECEIVERS: FACTORY FRESH STOCK JUST IN!



R-600, £385

Western your

"SINGLE SOURCE" for KENWOOD & YAESU



R-1000, £470

R-2000 £555

(Send 3 x 17p stamps for details)

• ACCESS • BARCLAYCARD • DINERS CLUB • HP ARRANGED • PART EXCHANGE

FAIRFIELD ESTATE, LOUTH, LINCS LN11 0JH Tel: Louth (0507) 604955 Telex: 56121 WEST G OPEN HOURS Mon-Fri 09.00-12.30. 13.30-17.00 Saturdays by appointment

### DSP CHIPS

Now available from RR Electronics are details of three new chips in Motorola's digital signal processing (DSP) family. All are fabricated in HCMOS.

The DSP56000 is a 56-bit general purpose, user-programmable DSP. It comprises three execution units in parallel: the data ALU, the address ALU and the program controller.


This DSP has MCU-style onchip peripherals, program and data memory, plus memory expansion port. Other features include: 10.25 million instructions per second (MIPS); single-cycle ALU; 24 × 24 56-bit parallel multiply/ accumulate; 2K × 24-bit program ROM.

The DSP56001 chip is identical except that it includes RAM instead of ROM for user flexibility.

The third chip, DSP56200, is a cascadable adaptive finite impulse response (CAFIR) digital filter. It is a DSP peripheral for computationally-intensive tasks associated with digital filtering. It fulfils two main functions, FIR filtering and adaptive FIR filtering using the least mean square (LMS) algorithm.

All three devices will be sampled by the first quarter of 1987. Design-in software packages are available now to run on VAX and IBM PC computers.

RR Electronics Ltd, St Martin's Way, Cambridge Road, Bedford MK42 0LF. Tel: (0234) 47211.



### D CONNECTOR COMBO

A new combination of D subminiature connectors and a flexible jumper is now being manufactured by St Cross Electronics. Known as the Flexi D, this product is designed to give total flexibility in the application of D connectors to PC boards and panels. It also allows greater freedom in the PC layout, as the pin-out may be taken to 2 (or 3 in the case of 50-way) completely different locations on the PC board or to separate boards.

Flexi D features polyester

constructed plug and socket insulators with connector shells of steel plated with zinc/yellow passivate. Conductor spacing is 0.1 inches with jumper conductors prebonded stranded 26awg, with length and various permutations to customer requirements.

St Cross Electronics Ltd, Unit 14, Mount Pleasant Industrial Park, Southampton SO2 0SP. Tel: (0703) 227636.

## SURGECTORS

Now available from VSI is RCA's new range of surge suppressors. RCA developed these devices to protect sophisticated electronic equipment from rapid high voltage power surges.

The monolithic device consists of an SCR-type thyristor whose gate region contains a special diffused section that acts as a Zener diode. Because it combines the con-


tinuous voltage protection of the Zener with the thyristor's ability to handle high current, the Surgector provides protection against pulses which may be too rapid or too powerful for conventional devices.

VSI Electronics Ltd, Roydonbury Industrial Park, Horsecroft Road, Harlow, Essex CM19 5BY. Tel: (0279) 35477.

## GE SIPS

Now available from RR Electronics is range of spacesaving SIP power transistor/ Darlington arrays made by GE Semiconductor. They are designed for high power switching, hammer drive, pulse motor drive and inductive load drive applications. Ten different configurations are available in 8 10 or 12-pin packages, with power dissipation from 3W to 5W.

RR Electronics Ltd, St Martins Way, Cambridge Road, Bedford MK42 0LF. Tel: (0234) 47211.

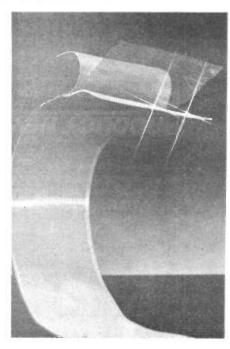


### RIBBON CABLE

Amphenol has developed a ground-plane ribbon cable that uses a quick stripping technique to save time on preparation for termination. Designed for computer and communications equipment using high speed switching and data transmission. Quikincorporates Strip an integrally laminated copper ground-plane with mesh optional drain wire, affording proven crosstalk and EMI/RFI control

The added refinement is a labour-saving method of peeling back the lamination for connector assembly. The edge of the cable is notched at the appropriate strip length and the laminate is simply peeled back with the fingers to the notch.

This cable is available with 20 to 60, 28awg 7/36 strand tinned copper conductors on a 0.05 inch pitch. Voltage rating is 300V, current rating 1A. Maximum operating temperature is 105°C.



Amphenol Ltd, Thanet Way, Whitstable, Kent CT5 3JF. Tel: (0227) 264411.

## NEWS DESK

Roll up, roll up!

If you hurry (and if you've got any money left after Christmas) you can still take advantage of Comex Systems' Christmas specials.

Until 31st January Comex are offering satellite TV receivers with tunable sound, S-meter and RF modulator for £220 including VAT. They are also offering full systems

comprising receiver, 1.6m GRP dish, polar mount and STS LNB (plus scalar horn) for £634 including VAT.

If you're in the market for a satellite system you'll find it hard to beat the quality and level of service from Comex (remember the satellite TV tuner project in last August's R&EW?), so give Paul Elliott a ring on Leicester (0533) 25084.

### Satellite conference

The fifth Financial Times Cable Television and Satellite Broadcasting Conference, arranged in association with New Media Markets, will be held in London at the Inter-Continental Hotel on 18th and 19th February, 1987.

This two-day conference will be chaired by Lord Thomson of Monifieth, Chairman of the Independent Broadcasting Authority, and John Jackson, Chairman of Direct Broadcasting Limited, and the opening address will be given by David Mellor MP, Home Office Minister responsible for broadcasting.

For more details contact the Financial Times Conference Organisation, Minster House, Arthur Street, London EC4R 9AX. Telephone (01) 621 1355.

## High capacity CD

Incomtel are to launch what is thought to be the first professional compact disc player in Europe. Incomtel see enormous potential for this machine, which has the capacity for up to 100 discs or 1000 tracks, from national and local radio stations as well as from users as diverse as clubs, leisure complexes, restaurants, hotels, etc.

The Audio-Metrics AMCDS programmable compact disc player, approximately 80%

smaller than the conventional music centres it supersedes, incorporates a Japanese-developed transport system with UŞ electronics. It measures just  $22 \times 17.5 \times 17.5$  inches and weighs 80 pounds.

The unit, once loaded with 100 compact discs to provide around 50 hours of music, gives instant automatic random access to disc and cut, either through its self-contained eight-step memory or by connecting to an external programmer or computer.



### **Machine vision**

Built as a research project at the British Aerospace Sowerby Research Centre, Bristol, Visive is a demonstrator that simulates aspects of biological vision. Visive is a hard-wired computing device for converting image information derived from a sensor observing a natural scene into a structured digital data format suitable for processing by computer.

The object of this research is to develop machine vision systems of general utility, capable of working in real-time, which are not subject to the restrictive operational conditions, and therefore limited applications, of current 'pattern recognition'

type systems. Biological

Biological vision is the model on which the design of Visive is based. Natural selection over several million years has ensured that biological vision - the combination of eye and brain - is a highly efficient means of extraacting and handling image data. As such, many of the principles involved in human vision are applicable to machine vision. The eye is not a particularly effective sensor, but human visual perception is good because of the brain's ability to interpret the data presented to it.

Scene analysis can be divided, broadly, into three phases: imaging and the formating of the raw data; manipulation of the data to provide information suitable for interpretation; interpretation of the information to initiate some useful action. Extracting and formating image detail from raw data is

the function of Visive. The success with which the succeeding procedures can be performed is dependent upon the quality of the image detail produced, and Visive is designed to produce information at a super resolution in the order of 10 times the sampling resolution.

Video input is used in experiments with Visive. The input is from a CCD (charged coupled device) camera that provides a digitised video output at the rate of 30 frames per second of an actual scene. Each frame comprises a 256×256 pixel matrix.

The selected image supplied to Visive enters its image input buffer store after first being converted into an 8-bit, 128×128 hexagonal pixel matrix. This is the spatial resolution Visive is designed to handle. Image data is stored in a fast RAM array. From here the image data is relayed to a group of microprocessor computing units at a rate of 10 frames per second.

Algorithms used in these units have been developed from the principles underlying biological vision to assess the tonal variations between pixels to identify edge points, to determine the relative strengths and orientations of these edge points, and then to associate contiguous edge points with one another to establish the boundaries of objects. Boundary data is then sent to Visive's image output buffer, where it is available for display on a video monitor screen, or on to other computing units for further analysis and classification.

## **United Institution**

Members of both the Institution of Electrical Engineers and the Institution of Electronic and Radio Engineers, having recognised for some time that their fields of interest were converging, voted overwhelmingly (97%) at the beginning of December to join forces and create a combined Institution to meet the future needs of the profession.

The proposals will take full effect on 1st October 1988. The new body will retain the long-established title 'The Institution of Electrical Engineers' and will be the largest of the UK Chartered Engineering Institutions, having more than 100,000 members, nearly a quarter of them being resident overseas.

The new Institution will cover the art, science and practice of electrical, electronic and software engineering activities in such fields as power, control, instrumentation, broadcasting, radio, telecommunications, computers and information systems.

### Mass market CAD

Robotechnic Limited have announced what is claimed to be the lowest cost, most complete computer aided design software system yet to be made available. Known as Generic CADD 2.0, the new system software will run on a standard IBM PC with graphics card and is priced at £99 nn

Generic CADD was first announced in the USA in June 1986, and by October had sold over 20,000 copies. Generic CADD 2.0 competes with products like AutoCAD, a widely accepted CAD entry level system.

Generic CADD 2.0 is the base module for a family of Generic CADD tools. Two of these have also been announced. The first, Auto-Convert, enables an Auto-CAD user to swap files back and forth between AutoCAD and Generic CADD 2.0. The second add-on software tool is DotPlot, a facility that gives a standard dot matrix printer the capabilities of a simple pen plotter.

The basic hardware required is an IBM XT/AT or compatible with 384K RAM using DOS2.0 or later; two floppy disk drives or one floppy and a hard disk; and a graphics card providing EGA or CGA facilities.

Generic CADD 2.0 enables the user to draw a wide variety of objects - circles, arcs, polygons, rectangles, ellipses and true B-spline curves. Rubber banding and point and grid snapping techniques are also provided. The use of colour is encouraged by the provision of 256 colours and layers. Drawn objects can be moved, copied, erased, broken and, if required again, stored in a user-created library for later use. Such stored objects can be retrieved from the menu then rotated, scaled or stretched as required.

For more info contact Robotechnic on (01) 499 9746.

## London trunked system

During November, British Telecom Baselink launched its first trunked two-way radio service to provide extensive coverage over the Greater London area.


The London Trunked System allows both 'base to vehicle' and 'vehicle to vehicle' conversations. A desktop unit installed at the user's base is linked by radio to the Telecom Tower and enables mobile units in the company's vehicles to be contacted by the base or by another vehicle from virtually anywhere within the M25 ring.

Because the new trunked system is multi-channelled. callers coming onto it are automatically allocated a free channel. If all channels are being used, a queue is set up and callers are automatically directed through a free channel when one becomes available

Depending on how busy the system is, the length of calls is limited in relation to total usage. This ensures that a user will rarely have to 'queue' for longer than 20

BASELINK Service Availability be set to last between one and two minutes and a tone will warn users before timeout.

In addition to the London Trunked System, British Baselink Telecom: can already provide dedicated or community repeater systems throughout mainland Britain. There are plans to introduce further trunked systems by September, with the launch of a national trunked service



### **RRD** report

On 18th December the Department of Trade and Industry published the first report of the Radio Regulatory Division (RRD), the DTI'S frequency allocation and enforcement section.

The division is effectively the only UK dispenser of radio spectrum, and the report is designed to familiarise current and potential spectrum users with the RRD's work. It covers the activities of the division during the financial year 1985/86 and includes details on the future plans for the spectrum and background material on

the international framework.

The report has been produced in response to a recommendation in Merriman Report (Independent Review of the Radio Spectrum 30-960MHz), presented to Parliament in July

Publication of the report coincides with a change of name for the RRD to Radiocommunications Division.

Copies are available from: The Library, Radiocommunications Division, Room 605, Waterloo Bridge House, Waterloo Road, London SE1 ALI8

## SUMMER JOBS IN THE USA FOR 1987

American children's summer camps are seeking bright, enthusiastic young people (aged 191/2-35) to live with and teach amateur radio skills to children from mid-June to mid/end August. Return flight, special work visa, food and accommodation arranged PLUS \$300-\$350 pocket money for the season. A challenging and rewarding programme for those who don't mind hard work and who have a genuine regard for children. If you have the relevant experience, and would like further details of this fantastic opportunity to work and travel in the USA (for up to 6 weeks after camp), please contact:

## Roy Eldridge

## BUNACAMP

232 VAUXHALL BRIDGE ROAD, LONDON SW1V 1AU Tel: 01-630 0344

## **ELECTRIC WINCHES AND TELESCOPIC MASTS**

### **ELECTRIC WINCH**

REPLACES MOST HAND WINCHES. 240 VOLT, WORKS UP TO 60 FOOT MASTS. QUALITY UNIT...... £325.00

## **TELESCOPIC MAST**

3 SECTION STEEL BOX, EXTENDS TO 33 FEET (36 FEET WITH HEAD UNIT) ......£225.00 HEAD UNIT £28.00

Hedley's, 66 Malvern Gardens, Lobley Hill Gateshead NE11 9LJ Tel: 091-460 9411

## RARGAINS

"ALLADINS' CAVE OF COMPUTER AND ELECTRONIC EQUIPMENT



The ORIGINAL FREE OF CHARGE dial up data base. Buy, browse or place YOUR OWN AD for goods or services to sell. 1000's of stock items,

spares and one off bargains. Updated daily.
ON LINE NOW. CCITT, 8 bit word, no parity.
For 300 baud modems call 01-679 1888 For 1200-75 baud modems call 01-679 6183

Your monitor from its computer!! For only £29.95 it becomes a SUPERB HIGH QUALITY \* COLOUR \* TV SET

The fabulous TELEBOX, an INVALUABLE MUST for the owner of ANY video monitor with a composite input, colour or monochrome Made by a major UK Co. as a TOP QUALITY, stand alone UHF tuner and costing OVER £75 to manufacture, this opportunity to give your monitor a DUAL FUNCTION must not be missed! The TELEBOX consists of a compact, stylish two tone charcoal moulded case, containing ALL electronics tuner, power supply etc to simply piug in and convert your previously dedicated computer monitor into a HIGH QUALITY COLOUR TO SET, giving a real benefit to ALL the family!! Don't worry if your monitor doesn't have sound-THETELBOX even has an integral 4 wait audio amplifier for driving an external speaker, PLUS an auxiliary output for superb quality television sound via your headphones or HIFI system etc. Other features include Compact dimensions of only 15.75" w x 7.5" d x 3.5" h, latest technology, BRITISH manufacture, fully funeable 7 channel push button tuner, Auto AGC circuit, SAW filter, LED status indicator, fully isolated 240v AC power supply for total safety, Mains ON-OFF switch etc. Many other uses.

LIMITED QUANTITY- DON'T MISS THIS OFFER!!! The fabulous TELEBOX an INVALUABLE MUST for the owner of

ONLY £29.95 OR £24.95 if purchased with ANY of our video monitors. Supplied BRAND NEW with full instructions and 2 YEAR warranty, Post and packing £3.50 \*When used with colour crt.

## COLOUR & MONOCHROME MONITOR SPECIALS

"SYSTEM ALPHA" 14" COLOUR MULTI INPUT MONITOR
Made by the famous REDIFFUSION Co. for their own professional computer
system this monitor has all the features to suit your immediate and future
requirements. Two video inputs. RGB and PAL Composite Video, allow direct
connection to BBC/IBM and most other makes of micro computers or VCR's,
including our very own TELEBOX. An internal speaker and audio amp may be
connected to computer or VCR for superior sound quality. Many other features.
PIL tube. Matching BBC case colour, Major controls on front panel, Separate
Contrast and Brightness – even in RGB mode. Separate Colour and audio
controls for Composite video input, BNC plug for composite input, 15 way 'D'
plug for RGB input, modular construction etc.etc.
This Must Be ONE OF THE YEAR'S BEST BUYS. PC USER
Supplied BRAND NEW and BOXED, complete with DATA and 90 day
guarantee ONLY £149.00 as above OR IBM PC Version £165.00
15 Day 'D' skt £1.00. BNC skt 75p BBC interface cable £5.50
DECCA 80 16" COLOUR monitor RGB Input.

15 Day 'D' skt £1.00. BNC skt 75p BBC interface cable £5.50

DECCA 80 16" COLOUR monitor. RGB Input.

Little or hardy used manufacturer's surplus enables us to offer this special converted DECCA RGB Colour Video TV Monitor at a super low price of only £99.00, a price for a colour monitor as yet unheard off 'Our own interface, safety modification and special 16" high definition PIL tube, coupled with the DECCA 80 series TV chassis give 80 column definition and quality found only on monitors costing 3 TIMES OUR PRICE. The quality for the price has to be seen to be believed! Supplied complete and ready to plug direct to a BBC MICRO computer or any other system with a TTL RGB output. Other features are: internal speaker, modular construction, auto degaussing circuit, attractive TEAK CASE, compact dimensions only 52cm W x 34 H x 24 D, 90 day guarantee Although used, units are supplied in EXCELLENT condition.

ONLY£99.00 + Carriage.

DECCA 80, 16" COLOUR monitor. Composite video input. Same as above model but fitted with Composite Video input and audio amp for COMPUTER, VCR or AUDIO VISUAL use ONLY \$59.00 + Carr.

VCR or AUDIO VISUAL use. ONLY £99.00 + Carr.

REDIFFUSION MARK 3, 20" COLOUR monitor. Fitted with standard 75 ohm composite video input and sound amp. This large screen colour display is idea for SCHOOLS, SHOPDS, DISCO'S, CLUBS and other AUDIO VISUAL applications. Supplied in AS NEW or little used condition ONLY £145.00 + Carr.

BUDGET RANGE EX EQUIPMENT MONOCHROME video monitors. All units are fully cased and set for 240 vstandard working with composite video inputs. Units are pre tested and set up for up to 80 column use. Even when MINOR screen burns exist -, normal data displays are unaffected. 30 day guarantee.

guarantee 12" KGM 320-1 B/W bandwidth input, will display up to 132 x 25 lines £32.95 12" GREEN SCREEN version of KGM 320-1. Only £39.95 9" KGM 324 GREEN SCREEN fully cased very compact unit, Only £49.00

## Carriage and insurance on all monitors £10 00 DC POWER SUPPLY SPECIALS

GOULD 0F443 enclosed, compact switch mode supply with DC regulated outputs of +5v @ 55a, +12v @ 0.5a, -12v @ 0.1a and -23v @ 0.02a. Dim 18 x 11 x 6 cm. 110 or 240v input BRAND NEW only £16.95 GOULD G6-40A 5v 40 amp switch mode supply NEW £130.00 AC-DC Linear PSU for DISK drive and SYSTEM applications Constructed on a rugged ALLOY chassis to continuously supply fully regulated DC outputs of +5v @ 3 amps, -5v @ 0.6 amps and +24v @ 5 amps Short circuit and overvoltage protected. 100 or 240v AC input Dim 28 x 12.5 x 7 cm NEW £49.94 Carriage on all PSU's £3.00

Manufacturer's BRAND NEW surplus DEC LA34 Uncoded keyboard with 67 quality gold plated switches on X-Y matrix – ideal micro conversions etc. £24.95

AMKEY MPNK-114 Superb word processor chassis keyboard on single PCB with 114 keys Many features such as On board Micro, Single 5v rail, full ASCII coded character set with 31 function keys numeric keypad, cursor pad and 9600 baud SERIAL TIL ASCII OUTPUT! Less than half price Only £69.00 with data Carriage on Keyboards £3.50



**DON'T MISS THE CPM** Deal OF the CENTURY
The FABULOUS CPM TATUNG PC2000

Professional Business System

A cancelled export order and months of negotiation enables us to offer this professional PC, CPM system, recently on sale at OVER £1400, at a SCOOP price just over the cost of the two internal disk drives!! Or less than the price of a dumb terminal!!

Not a toy, the BIG BROTHER of the EINSTIEN computer, the DUAL PROCESSOR PC2000 comprises a modern stylish three piece system with ALL the necessities for the SMALL BUSINESS, INDUSTRIAL, FOUCATHONAL or HOBBYIST USER. Used with the THOUSANDS of proven, tested and available CPM software packages such as WORDSTAR, FAST, DBASE2 etc, the PC2000 specification, at our prices, CANNOT BE BEATEN!!

The central processor plinth contains the 64K, Z80A processor. DUAL TEAC 55F 51/4"

Double sided 40/80 track disk drives (1 Mb per drive), PSU, 4K of memory mapped screen RAM, disk controller, R\$232, CENTRONICS and system expansion ports, and if that's not enough a ready to plug into STANDARD8" DRIVE port for up to FOUR 8" disk drives either in double density or IBM format. The utilitra slim 92 key, detachable keyboard features 32 user definable keys, numeric keypad and text editing keys, even its own integral microprocessor which allows the main Z80A to devote ALL its time to USER programs, eliminating "lost character" problems found on other machines. The attractive, detachable 12" monitor combines a green, anti-glare etched screen, with full swivel and tilt movement for maximum user comfort. Supplied BRAND NEW with CPM 2.2. user manuals and full 90 day guarantee. Full data sheet and into on request.

PC2000 Wordprocessor System

PC2000 System with CPM Etc. COST OVER £1400 NOW only £399

PC2000 Wordprocessor System with CPM and TEC FP25 daisywheel

PC2000 Business System with CPM and 'Ready to Run' FAST Sales and Purchase ledger, supports up to 9000 Accounts, VAT etc.

COST OVER £1700 NOW only £799

## NOW only £499 Carriage & Insurance £12.00

## SURPLUS SPECIALS ON PRESTEL - VIEWDATA - TELEX

PLESSEY VUTEL, ultra compact unit, slightly larger than a telephone features A STANDARD DTMF TELEPHONE (tone dail) with 5 CRT monitor and integral modem etc. for direct connection to PRESTEL VIEWDATA etc. Designed to sell to the EXECUTIVE at over £600° Our price BRAND NEW AND BOXED at only £99.

VIEWDATA etc Designed to sell to the EACODINE at over £600" Our price BRAND NEW AND BOXED at only £99.00
DECCAFAX VP1 complete Professional PRESTEL system in slimline desk top unit containing Modem, Numeric keypad, CPU, PSU etc Connects direct to standard RGB colour monitor Many other features include. Printer output, Full keyboard input, Cassette port etc BRAND NEW with DATA. A FRACTION OF COST only £55.00
ALPHATANTEL. Very compact unit with integral FULL ALPHA NUMERIC keyboard. Just add a domestic TV receiver and you have a superb PRESTEL system and via PRESTEL the cheapest TELEX service to be found! Many features: CENTRONICS Printer output, Memory dialling etc. Supplied complete with data and DIY mod for RGB or Composite video outputs. AS NEW only £125.00
Post and packing on all PRESTEL units £8.50

## EX-STOCK INTEGRATED CIRCUITS

4164 200 ns D RAMS 9 for £11 4116 ns £150 2112 £1000 2114 £250 2102 £200 6116 £250 EPROMS 2716 £450 2732 £300 2764 £495 27128 £550 6800 £250 6821 £1 68A09 £8 6BB09 £10 8085A £550 8066 £15 8088 £8 NEC765 £8 WD2793 £28 8202A £22 8251 £7 8748 £15 Z80A DART £650 Z80A CPU £200 Thousands of IC's EX STOCK send SAE for list

## DISK DRIVES

Japanese 51/4" half height, 80 track double sided disk drives by TEAC, CANON, TOSHIBA etc. Sold as NEW with 90 day guarantee ONLY £85.00 TEC FB-503 Double sided HH 40 TRK NEW £75.00 SUGART SA400 SS FH 35 TRK £55.00 SIEMENS FDD100 SS FH 40 TRK £55.00

SIGMENS FDD100 SS FH 40 TRK £55.00

carriage on 5%" drives £5.50

Brand NEW metal 5%" DISK CASES with internal PSU.

DSKC1 for 2 HH or 1 FH drive

£29,95 + pp £4.00

DSKC 2 for 1 HH drive

£22,95 + pp £2.50

DKSC 3 As DSK1 LESS PSU

£12,95 + pp £2.50

DSKC 4 As DSK2 LESS PSU

£10,95 + pp £2.00

8" IBM formal TESTED EX EQUIPMENT.

SHUGART 850/801 SS

£175.00 + pp £8.50

TWIN SHUGART851's 2 Mb total capacity in smart case.

complete with PSU etc.

£595.00

TWIN SHUGART851's 2 Mb total capacity in sintender complete with PSU etc MITSUBISH I M2894-63 8" DS 1 Mb equiv. to SHUGART SA850 R. BRAND NEW at 275.00 +pp £1.50 DYSAN 8" Alignment disk £29.00 +pp £1.00 Various disk drive PSU's Ex Stock SEE PSU section. HARD DISK DRIVES DRE/DIABLO Series 30 2.5 Mb front load £525.00 Exchangeable version £295.00. ME3029 PSU £95.00 DIABLO 44/DRE4000A, B 5+5 Mb from £750.00 CDC HAWK5+5 Mb£795.00. CDC 9762 80 Mb RMO3 etc. £495.00

etc £2500.00.
PERTEC D3422 5+5 Mb £495.00
RODIME 5%\* Winchesters ex-stock from £150 CALL
Clearance items - Sold as seen - No guarantee
ICL 2314 BRAND N EW 14" Mb Removable pack hard
disk drive. cost over £2000 with data
ONLY £99.00
BASF 6172 8" 230Mb Winchesters
£199.00

Unless stated all drives are refurbished with 90 day guarantee. Many other drives and spares in stock - call sales office for details.

Join the communications revolution with our super range of DATA MODEMS, prices and specifications

range of DATA MODEMS, process
to suit all applications and budgets.
BRAND NEW State of the art products.
DACOM DSL2123 Multi standard 300-300, 1200-75
£258.00 DACOM DSL2123 MURI Stendard
Auto answer etc
DACOM DSL2123AQ Auto dial. smart modem with
multi standard AUTO SPEED detect, and data buffer
with flow control etc.
DACOM DSL2123GT The CREAM of the intelligent
modems, auto dial, auto call, index, buffer
etc. etc.
Steebeck SB1212 V22 1200 baud FULL DVLEX
Steebeck SB1212 V22 1200 baud FULL DVLEX
Secondard STEEPE S

Steebeck SB1212 v2z 1200 badd FOLL DG1 EAS sync or saync optional auto dial £465.00 TRANSDATA 307A Acoustic coupler 300 badd full duplex, originate only, RS232 interface £49.00

duplex, originate only, involutions of CCITT, ruggedised bargain offers. Sold TESTED with data. Will work on any MICRO or system with RS232 interface. MODEM 13A 300 badu unit only 2" high fits under nhone CALL mode only.

any MICHU or system with NS232 internace.

MODEM 13A 300 baud unit only 2° high fits under phone CALL mode only MODEM 20-1. 75-1200 baud. Compact unit for use as subscriber end to PRESTEL TELECOM GOLD. MICRONET etc. 239.95 + pp 6.50

MODEM 20-2 1200-75 baud Same as 20-1 but for computer end SE Labs for BT this two part unit is for synchronous data links at 1200 or 2400 baud using 2780/3780 protocol etc. Many features include 2 or 4 wire working self test, auto answer etc. COST OVER £800. Our price ONLY £199 + pp £8.00

DATEL 4800, RACAL MPS4800 baud modem. £25 good working order. ONLY £295.00 + pp £8.00

EN GODEM TG2393. Ex BT. up to 1200 baud, full duplex 4 wire or half duplex over 2 wire line. ONLY £85.00 PER PAIR + pp £10.00

For more information contact our Sales Office.

SPECIAL BULK PURCHASE of these compact, high speed matrix printers. Built in Japan for the Hazeltine Corporation this unit features quality construction giving 100cps bidirectional, full pin addressable graphics. 6 type lonts, up to 9.5 single sheet or tractor paper handling, RS232 and CENTRONICS parallel interface. Many other features BRAND NEW and BOXED COST £420. Our price Only £199.00

## RECHARGEABLE BATTERIES

Dry Fit MAINTENANCE FREE by Sonnenschein & Yuasa.
A300 07191315 12v 3Ah NEW £13.95

A300 07191312 6v 3Ah NEW A300 07191202 6-0-6v 1.8Ah TESTED Ex

## Equip £5.99 VDU TERMINALS

Standard VDU data entry terminals at give away prices!!

QUME QVT108. Current product, state of the art terminal with detachable keyboard, 12. Green screen, 2 page RAM, TVI 925. Hazelline. ADMSA emulations, software setup. 25 x 80. Clock, Swivel and tilt base. Printer port, Function keys etc. BRAND NEW and BOXED AT ALMOST HALF PRICE Only \$425.00

AJ510 — EX RENTAL, Z80 controlled. 15. green screen 24 x 80 display, graphics, cursor addressing, printer port etc. Very good condition TESTED complete with manual only \$225.00

ADDS \$20 — Dumb terminal, used, 12. b/w screen RS332 interface and printer port. TESTED. ONLY £125.00. Carriage on terminals £10.00

100's of other terminals in stock, CALL for more details.



All prices quoted are for UK. Mainland, paid cash with order in Pounds Sterling PLUS VAT Minimum order value £2.00.

Minimum Credit Card order £10.00. Minimum BONA FIDE account orders from Government Depts, Schools, Universities and established companies £20.00. Where post and packing not indicated please ADD £1.00 + VAT. Warehouse open Mon-Fri 9:30-5:30. Sat 10:30-5:30. We reserve the right to change prices and specifications without notice. Trade, Bulk and Export 32 Biggin Way, Upper Norwood, London SE19 3XF Telephone 01-679 4414 Telex 894502 Data 01-679 1888



## ERS - PRINTERS - PRINTERS - PRINTERS

## SUPER DEAL? NO - SUPER STEAL THE FABULOUS 25 CPS "TEC STARWRITER"

Made to the very highest spec the TEC STARWRITER FP1500-25 features a



FP1500-25 features a very heavy duty die cast chassis and DIABLO type print mechanism giving superb registration and print quality Micro-processor electronics offer full DIABLO/QUME command compatability and tuit control via CPM WORDSTAR ETC. Many other features include bi-directional printing, switchable 10 or 12 pitch, full width 38 tmm paper handling with up to 163 characters per line, friction feed rollers for single sheet or continuous paper, internal buffer, standard RS232 serial interface with handshake. Supplied absolutely BRAND NEW with 90 day guarantee and FREE daisy wheel and dust cover. Order NOW or contact sales office for more information. Optional extras RS232 data cable £10.00. Tech manual £7.50. Tractor Feed £140.00. Spare daisy wheel £3.50. Carriage & Ins. (UK Mainland) £10.00.

## SUMMER OFFER ONLY £399.99!!

## DIY PRINTER MECH

Brand New surplus of this professional printer chassis gives an outstanding opportunity for the **Student**, **Hobby**ist or **Robotics** constructor to build a **printer** – **plotter** – **digitiser** etc, entirely to their own specification. The printer mechanism is supplied ready built, aligned and pre tested but **WITHOUT** electronics. Many features include all metal chassis, phosphor bronze bearings, **132** character optical shaft position encoder, **NINE** needle head, 2 x two phase 12V stepper motors for carriage and paper control, 9.5" Paper platten etc. Even a manufacturer's print sample to show the unit's capabilities!! Overall dimensions 40 cm x 12 cm x 21 cm.

Sold BRAND NEW at a FRACTION of cost ONLY £49.50 + pp £4.50.

## TELETYPE ASR33 DATA I/O TERMINALS

Industry standard, combined ASCII 110 baud printer, keyboard and 8 hole paper tape punch and reader. Standard RS232 serial interface. Ideal as cheap hard copy unit or tape prep. for CNC and NC machines. TESTED and in good condition. Only £235.00 floor stand £10.00. Carr & Ins. £15.00.

## EX NEWS SERVICE PRINTERS

Compact ultra reliable quality built unit made by the USA EXTEL Corporation. Often seen in major Hotels printing up to the minute News and Financial inform ation, the unit operates on 5 UNIT BAUDOT CODE from a Current loop, RS232 or TTL serial interface. May be connected to your micro as a low cost printer or via a simple interface and filter to any communications receiver to enable printing of worldwide NEWS, TELEX and RTTY services.

Supplied TESTED in second hand condition complete with DATA, 50 and 75 baud xtals and large paper roll.

TYPE AE11 ONLY £49.95
Spare paper roll for AE11 £4.50
TYPE AF11R 72 Col.
+ Ribbon

+ Ribbon
TYPE AH11R 80 Col.
ASCII/BAUDOT £185.00

Carriage and Insurance £7.50

## GE TERMIPRINTER



A massive purchase of these desk top printer terminals enables us to offer you these quality 30 or 120 cps printers at a SUPER LOW PRICE against their original cost of over £1000 Unit comprises of full QWERTY, electronic keyboard and printer mech with print face similar to correspondence quality typewriter. Variable forms tractor unit enables full width – up to 13.5° 120 column paper, upper – lower case, standard RS232 serial interface, internal vertical and horizontal tab settings, standard ribbon, adjustable baud rates, quiel operation plus many other features. Supplied complete with manual. reatures. Supplied complete with manual Guaranteed working GE30 £130.00. GE1200 120 cps £175.00 Untested GE30 £65.00 Optional floor stand £12.50. Carr & Ins. £10 00.

## SEMICONDUCTOR 'GRAB BAGS'

Mixed Semis amazing value contents include transistors digital, linear, IC's, triacs, diodes, bridge recs, etc. etc. All devices guaranteed brand new full spec with manufacturer's markings, fully

spec with manufacturer's markings, fully guaranteed.
50+£2.95.100+£5.15
TTL 74 Series. A gigantic purchase of an "across the board" range of 74 TTL series IC's enables us to offer 100+ mixed "mostly TTL" grab bags at a price which two or three chips in the bag would normally cost to buy. Fully guaranteed all IC's full spec. 100+£6.90, 200+£12.30, 300+£19.50

## CENTRONICS 710 PRINTERS

Ex RENTAL Heavy duty full width carriage printer up to 132 columns on 17 fan fold sprocket fed paper. 60 cps print speed with standard R\$232 or 20 mA loop interface. Supplied in TESTED used condition with data ONLY £85.00 carriage and insurance £10.00

## MAINS FILTERS

CURE those unnerving hang ups and data glitches caused by mains interference with professional quality filters SD5A matchbox size up to 1000 watt 240 V Load ONLY £5.95. L12127 compact completely cased unit with 3 pin fitted socket up to 750 watts ONLY £9.99.

## EPROM COPIERS

The amazing SOFTY 2 The "Complete nne amazing SUFTY 2 The "Complete Toolkii" for copying, writing, modifying and listing EPROMS of the 2516, 2716. 2532, 2732 range. Many other functions include integral keyboard, cassette interface, serial and parallel i/o UHF modulator 7LF socket atc. ZIF socket etc. ONLY £195.00 + pp £2.50.

"GANG OF EIGHT PLUS" Same species

pp £3.00.
"GANG OF EIGHT PLUS" Same spec as above but with additional R5232 serial interface for down line loading data from computer etc. ONLY £445.00 + pp £3.00

Data sheets on request

20,000 FEET OF ELECTRONIC AND COMPUTER GOODIES ENGLAND'S LARGEST SURPLUS STORE - SEEING IS BELIEVING!!

## DEC CORNER

PDP 1140 System comprising of CPU, 124k memory & MMU 15 line RS232 interface. RPO2 40 MB hard disk drive. TU10 9 track 800 BPI Mag lape drive, dual track system. VT52 VDU, etc. etc. Tested and E3,750.00 E395.00 running BA11-MB 3.5" Box, PSU, LTC DH11-AD 16" x RS232 DMA DH11-AD 16" x RS232 DMA interface £1,900.00 DLV11-J4 x EIA interface £350.00 DLV11-E Serial. Modem support DUP11 Synch. Serial data i/o DQ200 Dilog – multi RK controller DZ11-B 8 line RS232 mux board KDF11-B M8189 PDP 1123 PLUS PLUS LA30 Printer and Keyboard LA36 Decwriter EIA or LA36 Decwriter EIA or 20 mA loop MS11-JP Unibus 32kb Ram MS11-LB Unibus 128kb Ram MS11-LD Unibus 256kb Ram PDP11/05 Cpu Ram, i/o etc PDP11/40 Cpu, 124k MMU RT11 ver 3B documentation kit RK05-J 2.5 Mb disk drives KLB JA PDP 8 async i/o M18E PDP 8 Bootstrap option VT50 VDU and Keyboard -20 mA £270.00 £80.00 £450.00 £850.00 £450.00 £1,850.00 £70.00 £650.00 £75.00 T52 VDU and RS232 interface

Give your VT100 a Birthday!!! Brand New VT100 Keyboards only £85.00

1000's of EX STOCK spares for DEC PDP8, PDP8A, PDP11 systems & peripherals. Call for details. All types of Computer equipment and spares wanted for PROMPT CASH PAYMENT

## MAG TAPE DRIVES

Many EX STOCK computer tape drives and spares by PERTEC, CIPHER, WANGO, DIGIDATA, KENNEDY etc. Special offer this month on DEI Cartridge tape drives ONLY £450.00 each.

**CALL FOR DETAILS** 

## COMPUTER/SYSTEM CABINET & PSU

All in one quality computer cabinet with integral switched mode PSU, mains filtering, and twin fan cooling. Originally made for the famous DEC PDP8



computer system costing thousands of pounds.

Made to run 24 hours per day the psu is fully screened and will deliver a massive +5v DC at 17 amps, +15v DC at 1 amp and -15v DC at 5 amps. The complete unit is fully enclosed with removable top lid, filtering, trip switch, power and run leds with removable top lid, littering, trip switch, power and run leds mounted on all front panel, rear cable entries, etc. etc. Units are in good but used condition – supplied for 240v operation complete with full circuit and tech. man. Give your system that professional finish for only £49.95 + carr. 19" wide 16" deep 10.5" high. Useable area 16" w 10.5"h 11.5"d.

Also available less psu, with fans etc. Internal dim. 19"w, 16"d, 10.5"h.

## DISCOUNT ON

ELECTRONIC COMPONENTS EQUIPMENT

Due to our massive bulk purchasing programme, which enables us to bring you the best possible bargains, we have thousands of ICs, Transistors, Relays, Caps, PCBs, Sub-assemblies, Switches etc. etc. surplus to OUR requirements. Because we don't have sufficient stocks of any one item to include in our ads we are packing all these items into the BARGAIN OF A LIFETIME. Thousands of components at giveaway prices Guaranteed to be worth at least 3 times what you pay. Unbeatable value and perhaps one of the most consistently useful items you will every buy!!! Sold by weight.

5 kis £6.90 + £1.80 20kis £19.50 + pp £4.75

1000's of other EX STOCK items including POWER SUPPLIES, RACKS, RELAYS, TRANSFORMERS, TEST EQUIPMENT, CABLE, CONNECTORS, HARDWARE, MODEMS, TELEPHONES, VARIACS, VDU'S, PRINTERS. POWER SUPPLIES, OPTICS, KEYBOARDS etc. etc. Give us a call for your spare part requirements. Stock changes almost daily.

Don't forget, ALL TYPES and QUANTITIES of electronic surplus purchased for CASH

## SPECTRUM\_\_\_WATCH

## NIGEL CAWTHORNE G3TXF

ome time in late October the UK's cellular subscriber base eased past that of Sweden to become number one in Europe and second in the world after the USA. In mid-November Cellnet were claiming 54,000 subscribers and Vodafone 58,000, making the UK total 112,000 against Sweden's mid-November total of 107,000. It has taken the UK just 20 months to become Europe's number one cellular country.

However, before the UK's two cellular operators start the celebrations they should take a look at the cellular penetration figures measured in terms of numbers of cellular sets per 1,000 inhabitants. At 2.0 cellular sets per 1,000 inhabitants the UK is still only seventh in Europe behind the four mainland Scandinavian countries (Norway: 20.3, Sweden: 12.8, Denmark: 10.7, Finland: 9.8), Iceland (7.0) and Austria (2.2).

It is perhaps a sobering thought for cellular planners that if the UK subscriber base ever reached the penetration figure currently achieved in Norway there would then be over a million cellular subscribers in the UK!

### Icelandic cellular

The prize for rapid cellular growth has to go to Iceland, where in four months the NMT-450 network achieved a customer base of 1,825 subscribers. With a population of 240,000 inhabitants this corresponds to a penetration of more than 7 per 1,000.

There appear to be two major reasons for this rapid cellular radio growth in Europe's most northerly outpost. Firstly, as Olafur Indridason of the Icelandic PTT told Spectrum Watch, "Icelanders like

new things, and the Icelandic fishing fleet has taken to cellular in a big way."

Iceland is unique in cellular radio because three of the PTT's 29 base stations are on small islands in the sea, specifically to provide good coverage for fishing vessels. The three offshore base stations are connected into the main network by a microwave link.

October's USA-USSR summit in Iceland set a new record for the number of Intelsat satellites carrying coverage of a single event. Seven Intelsat satellites (five over the Atlantic and two over the Indian Ocean) were used in covering the two day Gorbachev-Reagan meeting. Some ten 'flyaway' C-band and Ku-band Earth terminals were in operation in Reykjavik, including Marconi-supplied Newshawks. Intelsat say that the previous record for the largest number of Intelsat satellites used in a single event was six, during the World Cup football finals held in Mexico earlier this year.

## Olympic broadcasts

Preparations for the 1992 Barcelona Olympics will be the occasion of a major spending spree on broadcast and communications equipment. As part of their promotional build-up to the October decision by the International Olympic Committee, the Barcelona lobbyists had prepared a detailed study, called BIT '92, of the technological requirements of the Games, which included an outline of the broadcasting needs.

The BIT '92 study aimed to identify ways of making the most for Spain's electronics industry as a whole out of the telecommunications and information technology investments that will have to

be made as part of the project. The £0.24 million study has identified 99 IT and telecommunications projects which could be included in the Olympics. Of these, forty-four have been identified as being indispensable to the holding of the Games, and among these are the radio and TV broadcast requirements.

£130 million projects

According to the BIT '92 study, if all the radio and TV projects were implemented the total spend in this area alone would be £130 million. The study concludes that in total some £300 million will have to be invested if all the proposed IT and telecommunications projects were to go ahead. Apart from broadcasting, the other key area for the Olympics is data processing.

For broadcasting, the Olympics will require 5 six-camera outside broadcast (OB) vans, 20 four-camera OBs and 18 two-camera OBs, one new large studio complex, a few new medium sized TV studios and eighteen small studios. The Olympic shopping list also includes 50 ENG units, eight radio OBs and facilities for nearly 900 commentators.

Apart from the facilities required for international radio and TV coverage of the 1992 Olympics, there are also plans for the construction of special Olympic radio and TV channels for athletes and visitors in the Barcelona area. The Olympics are also likely to give Barcelona the excuse to go ahead with a project that it has needed for some time: a new TV and communications tower. It was on the back of the 1982 football World Cup that the Spanish TV in Madrid got their new Torrespaña TV tower and studio complex.

Communications are a vital part of an operation such as the Olympics. However, one service that the Spanish will want to dramatically expand before 1992 will be the cellular car telephone service in the Barcelona area. Currently there are less than 150 cellular users in this area. In fact there are still less than 2,000 in the whole of Spain.

Telefónica, which operates Spain's cellular telephone network, is planning to add a further eight cities to the network during 1987. Currently the NMT-450 Spanish car telephone service is available only in Madrid, Barcelona, and in parts of southern Spain. Even by the end of 1987 the total capacity of Spain's Teléfono Móvil Automático will be only 5,000. The selection of Barcelona for the 1992 Olympics will give a major boost to both broadcasting and telecommunications projects in Catalunia, the Spanish region of which Barcelona is the capital.

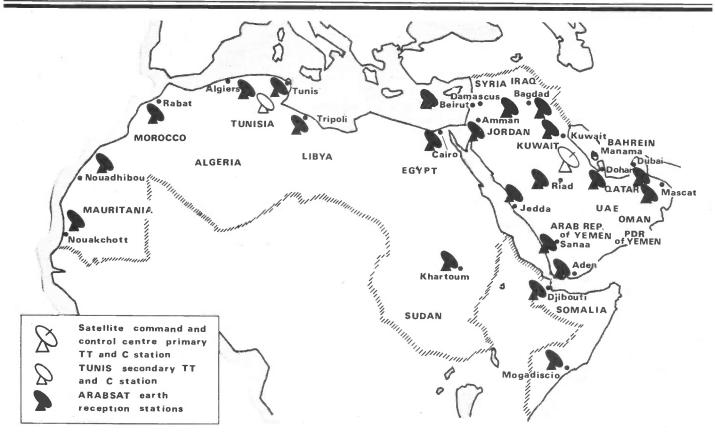
## Tunisia Telecomms

The world-wide calendar of telecommunications and broadcast exhibitions and conferences never ceases to get fuller and fuller. The latest

Country	System	Subscribers	Market penetration per 1,000 inhabitants
UK Sweden Norway Denmark Finland Austria Germany Netherlands France Iceland Spain Ireland Luxembourg	TACS-900 NMT-450 NMT-450 NMT-450 NMT-450 NMT-450 C-Netz NMT-450 RC 2000 NMT-450 NMT-450 NMT-450 NMT-450	112,000 107,200 85,100 55,700 47,000 16,300 16,000 11,800 7,500 1,825 1,450 900 85	1.98 12.76 20.26 10.71 9.79 2.14 0.26 0.81 0.14 7.60 0.04 0.26

European cellular subscriber'total (November 86): 462,860

Source: European Mobile Communications Report, EMC Publications



newcomer to the international telecommunications exhibition world is Tunis, which held the first Tunisia Telecomms exhibition and forum in early December.

Forty international companies exhibited telecommunications products at the show, which was attended by visitors from several North African countries. There was no presence at the Tunisia Telecomms forum from any UK company, even though many of their rivals from Scandinavia (Ericsson, Storno, Dancall), France (Alcatel), Germany (ANT) and Austria (ITT) were present and flying the flag for their products in the Tunisian telecommunications market-place.

The three-day conference which accompanied the exhibition brought together several key figures from the Arab broadcasting and telecommunications world, including Mr Chakroun, head of the Arab States Broadcasting Union (ASBU), the Arab equivalent of the EBU, and Mr Bairi, head of Arabsat.

Tunis is an important centre of broadcast and telecommunications activity in the Arab world. Not only does it house the ASBU headquarters but it is also the site of the second control station for the two Arabsat satellites. The primary control station is in Riyadh, Saudi Arabia.

### **Second generation Arabsat**

Arabsat's Director General Bairi told the Tunisian conference that the time was fast approaching when the 22-nation Arabsat organisation would have to start taking major decisions concerning the next generation of satellites. Arabsat currently has two satellites in orbit (Arabsats 1A and 1B). A third (Arabsat 1C) is built and waiting to be launched.

The two Arabsats currently in orbit are not expected to be operational beyond 1992. If a second generation of satellites is to be planned then decisions will have to be made in early 1987. According to Mr Bairi a full five years will have to be allowed between the initial 'go' decision and the putting into operation of the second generation of Arabsats. One year is needed for a detailed study of the requirements, a second year is needed for the issuing of tenders and contract negotiations with suppliers, and then three further years have to be allowed for the satellites to be built and launched.

The Arabsat network is currently used for TV broadcast programme exchanges between Arab countries as well as for telecommunications traffic. There is also now a project to use the S-band (2.5GHz) transponder on one of the Arabsat birds for a pan-Arab commercial broadcast TV channel. Five transponders on one Arabsat satellite have been leased for five years to the Arab Space Scene Corporation, who are paying \$40M for them. Only one (the S-band transponder) will be used for broadcasting.

According to Arabsat's own predicted coverage map this new programme, once operational, should be receivable by those in southern Britain equipped with a 2.5 GHz satellite receiver and a 3m dish. Transmissions for up to three hours a day are expected to start by next April.

The use of the S-band for satellite broadcasting is relatively rare. The only other satellite currently doing this is the Indian Insat. However, it is hoped that the single S-band transponder will give good coverage over all the 22 nations of the Arab league from Mauritania on the west coast of Africa through to the Gulf States, as well as much of Africa and southern Europe.

### Tunisian cellular

Tunisia can claim to be the first country in Africa to have a cellular car telephone network. The original small network was installed in the Tunis area by Ericsson in 1982. However, the network is now being expanded to cover both Sousse and Sfax and the capacity is being increased from the present 100 subscribers to about 1,000.

The only other North African country to have made a firm decision on a cellular car telephone network is Egypt, which has opted for a Japanese system. The contract for the Egyptian system with National (Matsushita) was signed in April 1984 and the installation work of the 14-base station is currently under way, with a target opening date of May 1987.

The Egyptian cellular network will cover Cairo, Alexandria and the desert road between these two main cities. The system will operate at 800MHz and will initially use 150 radio channels and have adequate capacity for 2,500 subscribers.

There are now operational cellular car telephone networks on all five continents.

ELMASET INSTRUMENT (	CACE
300x133x217mm deep£10.00 ea	- (60 00)
	a (12.20)
REGULATORS	
LM317T Plastic T0220 variable	
LM317 Metal	
7812 Metal 12v 1A	
7805/12/15/24 plastic <b>50p</b> 10	
7905/12/15/24 plastic <b>50p</b> 10	
CA3085 T099 Variable regulator	
LM338 SA variable	£5.00
COMPUTER ICS	
Used Eproms are erased and verified	
27128-300nS	0+ £2.60
2764 Intel/Fujitsu 300nS £2.50 Us	ed £1.50
2716 EX EQPT £2 10	0+£1.50
1702 EPROM ex equip	£5,00
2732 EX EQPT	£2.50
2114 EX EQPT 60p 4116 EX EQPT	
6264LP15 8K static ram	
6116 -2 (TC5517AP-2)	£1.50
POWER TRANSISTORS	
2SC1520 sim BF2593/£1	100/ <b>£22</b>
TIP141, 142, 147 £1 ea, TIP112, 125, 42B	2/£1.00
TIP35B £1.30 TIP35C	
SE9302 100V 10A DARL SIM TIP121	
2N3055 Ex egpt tested	
Plastic 3055 or 2955 equiv 50p	
2N3773 NPN 25A 160V £1.801	
DISPLAYS	
Futaba 4 digit clock, fluorescent display 5	
Futaba 8 digit calculator, fluorescent dis	
01~3L	£1.50
Large LCD Clock display 1" digits	£3.00
7 seg 0.3" display comm cathode	
QUARTZ HALOGEN LAMI	<b>PS</b>
A1/216 24v 150w	£2.25
H1 12v 55w (car spot)	£1,25
MISCELLANEOUS	
IMISLEILANELIIS	
MISCELLANEOUS	
12v relay 2 pole c/o 6A contacts	£1.25
12v relay 2 pole c/o 6A contacts ELECTRET MICROPHONE INSERT	£1.25
12v relay 2 pole c/o 6A contacts ELECTRET MICROPHONE INSERT MODEM LINE TRANSFORMER	£1.25
12v relay 2 pole c/o 6A contacts ELECTRET MICROPHONE INSERT	£1.25 90p 1 1k+50p
12v relay 2 pole c/o 6A contacts ELECTRET MICROPHONE INSERT MODEM LINE TRANSFORMER £1.50 100+£	£1.25 90p 1 1k+50p £1.50
12v relay 2 pole c/o 6A contacts	£1.25 90p 1 1k+50p £1.50 5/£1
12v relay 2 pole c/o 6A contacts	£1.25 £1.25 1 1k+50p £1.50 £1.50 54 51M R5
12v relay 2 pole c/o 6A contacts	£1.25 £1.25 1 1k+50p £1.50 £1.50 54 51M R5
12v relay 2 pole c/o 6A contacts	1 1k+50p 1 1k+50p £1.50 5/£1 54 51M R5 00+£1.50
12v relay 2 pole c/o 6A contacts	£1.25 90p 1 1k+50p £1.50 5/£1 54 51M R5 00+£1.50 £10.00
12v relay 2 pole c/o 6A contacts  ELECTRET MICROPHONE INSERT  MODEM LINE TRANSFORMER  £1.50 100+£  FX2243 POT CORE & BOBBIN  Linear hall effect IC Micro switch no 613 5 304-267	£1.25 90p 1 1k+50p £1.50 5/£1 54 51M R5 00+£1.50 £10.00
12v relay 2 pole c/o 6A contacts	£1.25 £1.50 £1.50 £1.50 5/£1 54 51M R5 00+£1.50 £10.00 £1000/£18 £10 ea
12v relay 2 pole c/o 6A contacts	£1.25 £1.25 £1.50 £1.50 £1.50 £10.00 £10.00 £1000/£18 
12v relay 2 pole c/o 6A contacts	£1.25 
12v relay 2 pole c/o 6A contacts ELECTRET MICROPHONE INSERT MODEM LINE TRANSFORMER	11k+50p £1.50 £1.50 £1.50 £1.50 £10.00 £10.00 £10.00 £10.00 £10.00 £10.00 £10.00 £1.50 £1.50 £1.50
12v relay 2 pole c/o 6A contacts	11k+50p 11k+50p £1.50 .5/£1 54 51M R5 00+£1.50 £1000/£18 .4/£1 .5/£1 .5/£1.50 .5/£1.00
12v relay 2 pole c/o 6A contacts	11k+50p
12v relay 2 pole c/o 6A contacts	£1.25 
12v relay 2 pole c/o 6A contacts  ELECTRET MICROPHONE INSERT  MODEM LINE TRANSFORMER	11k+50p £1.50 £1.50 £1.50 £1.50 £1.50 £10.00 £10.00 £10.00 £10.00 £10.00 £1.50 £1.50 £1.50 £1.50 £1.50 £1.50
12v relay 2 pole c/o 6A contacts	11k+50p 11k+50p £1.50 5/£1 5/£1 500+£1.50 £1000/£18 4/£1 £1 ea 5/£1,00 5/£1.00 5/£1.00 5/£1.00 5/£1.00 5/£1.00 5/£1.50 £1.50 £1.50 £1.50
12v relay 2 pole c/o 6A contacts  ELECTRET MICROPHONE INSERT  MODEM LINE TRANSFORMER  £1.50 100+£  FX2243 POT CORE & BOBBIN  Linear hall effect IC Micro switch no 613 5 304-267  OSCILLOSCOPE PROBE KIT X1X10  Micro-switch no 613 SS4 sim RS 304-267 Cheap phono plugs	11k+50p 11k+50p 11k+50p 11k+50p 15/£1 54 51M R5 00+£1.50 £10.00 £10.00/£18 £1.50 £1.50 5/£1.00 5/£1.00 5/£1.00 5/£1.00 5/£1.00 5/£1.00
12v relay 2 pole c/o 6A contacts	11k+50p 11k+50p 21.50 5/£1 54 51M R5 00+£1.50 £10.00 £1000/£18 4/£1 £1.50 5/£1.00 5/£1.00 5/£1.00 5/£1.00 5/£1.00 5/£1.00
12v relay 2 pole c/o 6A contacts ELECTRET MICROPHONE INSERT MODEM LINE TRANSFORMER	11k+50p £1.50 £1.50 £1.50 £1.50 £1.50 £10.00 £10.00 £10.00 £10.00 £1.50 £1.50 £1.50 £1.50 £1.50 £1.50 £1.50 £1.50 £1.50 £1.50
12v relay 2 pole c/o 6A contacts	11k+50p 11k+50p 11k+50p 11k+50p 15/£1 55/£1 55/£1 1000/£18 4/£1 1000/£18 4/£1 1000/£18 1000/£18 1000/£18 1000/£18 1000/£18 1000 1000/£18 1000 1000/£18 1000 1000/£18 1000 1000/£18 1000 1000/£1
12v relay 2 pole c/o 6A contacts	11k+50p 11k+50p 11k+50p 11k+50p 15/£1.50 15/£1.50 1000/£18 1000/£18 1000/£18 1000/£18 1000/£18 1000/£18 1000/£18 1000/£18 1000/£18 1000/£18 1000/£18 1000/£18 1000/£18 1000/£18 1000/£18 1000/£18 1000/£18 1000/£18 1000/£18
12v relay 2 pole c/o 6A contacts  ELECTRET MICROPHONE INSERT  MODEM LINE TRANSFORMER  £1.50 100+£  FX2243 POT CORE & BOBBIN  Linear hall effect IC Micro switch no 613 5 304-267  OSCILLOSCOPE PROBE KIT X1X10  Micro-switch no 613 SS4 sim RS 304-267 Cheap phono plugs. 100/£2 Ipole 12 way Rotary switch Audio Ics LM380 LM386  Coax plugs. 100/£2 Ipole 12 way Rotary switch AUDIO ICS LM380 LM386  COAX PLUGS. 10,000µF 75v sprague 36D  INDUCTOR 20µH 1.5A  COAX PLUGS. 15,000µF 40v  NEW BRITISH TELECOM PLUG+ LEAD  1.25" Panel Fuseholders  MAINS ROCKER SWITCHES 6A SPST  STAINLESS STEEL HINGES 14.5" BY 1" O each  MAINS TRANSIENT SUPPRESSORS 245v  TOK KEY SWITCH 2 POLE 3 KEYS — car/home alarms	11k+50p 11k+50p 11k+50p 15/£1.50 5/£1.50 5/£1.50 £1.00/£18 5/£1.50 5/£1.00 5/£1.00 5/£1.00 5/£1.00 5/£1.00 5/£1.00 5/£1.00 6/5/£1.00 6/5/£1.00 6/5/£1.00
12v relay 2 pole c/o 6A contacts  ELECTRET MICROPHONE INSERT  MODEM LINE TRANSFORMER  £1.50 100+£  FX2243 POT CORE & BOBBIN  Linear hall effect IC Micro switch no 613 5 304-267	11k+50p 11k+50p 11k+50p 11k+50p 11k+50p 11000/£18 1000/£18 1000/£18 11000/£18 11000/£18 11000/£18 11000/£18 11000/£18 11000/£18 11000/£18 11000/£18 11000/£18 11000/£18 11000/£18 11000/£18 11000/£18 11000/£18 11000/£18
12v relay 2 pole c/o 6A contacts	11k+50p 11k+50p 11k+50p 11k+50p 15.50 15.50 16.1000 16.1000 16.1000 17.5
12v relay 2 pole c/o 6A contacts  ELECTRET MICROPHONE INSERT  MODEM LINE TRANSFORMER  £1.50 100+£  FX2243 POT CORE & BOBBIN  Linear hall effect IC Micro switch no 613 5 304-267  OSCILLOSCOPE PROBE KIT X1X10  Micro-switch no 613 SS4 sim RS 304-267 Cheap phono plugs	11k+50p 11k+50p 11k+50p 11k+50p 15.50 15.50 15.451M R5 1000/£18 1000/£18 1000/£18 1000/£18 1000/£18 1000/£18 1000/£18 1000/£18 1000/£18 1000/£18 1000/£18 1000/£18 1000/£18 1000/£18 1000/£18 1000/£18 1000/£18 1000/£18 1000/£18
12v relay 2 pole c/o 6A contacts  ELECTRET MICROPHONE INSERT  MODEM LINE TRANSFORMER  £1.50 100+£  FX2243 POT CORE & BOBBIN  Linear hall effect IC Micro switch no 613 5 304-267  OSCILLOSCOPE PROBE KIT X1X10  Micro-switch no 613 SS4 sim RS 304-267 Cheap phono plugs	11k+50p 11k+50p 11k+50p 11k+50p 15/£1.50 15/£1.50 100/£1.50 1000/£18 1000/£18 1000/£18 1000/£18 1000/£18 1000/£18 1000/£18 1000/£18 1000/£18 1000/£18 1000/£18 1000/£18 1000/£18 1000/£18 1000/£18 1000/£18 1000/£18 1000/£18
12v relay 2 pole c/o 6A contacts  ELECTRET MICROPHONE INSERT  MODEM LINE TRANSFORMER  £1.50 100+£  FX2243 POT CORE & BOBBIN  Linear hall effect IC Micro switch no 613 5 304-267  OSCILLOSCOPE PROBE KIT X1X10  Micro-switch no 613 SS4 sim RS 304-267  Cheap phono plugs	11k+50p 11k+50p 11k+50p 11k+50p 15.50 15.50 15.50 1000/£18 1000/£18 1000/£18 1000/£18 1000/£18 1000/£18 1000/£18 1000/£18 1000 1000/£18 1000 1000 1000 1000 1000 1000 1000 1
12v relay 2 pole c/o 6A contacts  ELECTRET MICROPHONE INSERT  MODEM LINE TRANSFORMER  £1.50 100+£  FX2243 POT CORE & BOBBIN  Linear hall effect IC Micro switch no 613 5 304-267 £2.50 10  OSCILLOSCOPE PROBE KIT X1X10  Micro-switch no 613 SS4 sim RS 304-267  Cheap phono plugs 100/£2  Ipole 12 way Rotary switch  Audio Ics LM380 LM386  Coax plugs  4×4 MEMBRANE KEYBOARD  INDUCTOR 20µH 1.5A  COAX PLUGS  10,000µF 75v sprague 36D £3.  15,000µF 40v £3.  NEW BRITISH TELECOM PLUG+LEAD  1.25" Panel Fuseholders  MAINS ROCKER SWITCHES 6A SPST  STAINLESS STEEL HINGES 14.5" BY 1" O each  MAINS TRANSIENT SUPPRESSORS 245v  TOK KEY SWITCH 2 POLE 3 KEYS  car/home alarms  12v 1.2w small wire ended lamps fit AUC VOLVO SAAB  12v MES lamps  Large Heat shrunk sleeving pack  PTFE sleeving pack asstd colours  250 mixed res diodes, zeners	11k+50p
12v relay 2 pole c/o 6A contacts  ELECTRET MICROPHONE INSERT  MODEM LINE TRANSFORMER  £1.50 100+£  FX2243 POT CORE & BOBBIN  Linear hall effect IC Micro switch no 613 5 304-267  OSCILLOSCOPE PROBE KIT X1X10  Micro-switch no 613 SS4 sim RS 304-267 Cheap phono plugs	11k+50p
12v relay 2 pole c/o 6A contacts  ELECTRET MICROPHONE INSERT  MODEM LINE TRANSFORMER  £1.50 100+£  FX2243 POT CORE & BOBBIN  Linear hall effect IC Micro switch no 613 5 304-267 £2.50 10  OSCILLOSCOPE PROBE KIT X1X10  Micro-switch no 613 SS4 sim RS 304-267  Cheap phono plugs 100/£2  Ipole 12 way Rotary switch  Audio Ics LM380 LM386  Coax plugs  4×4 MEMBRANE KEYBOARD  INDUCTOR 20µH 1.5A  COAX PLUGS  10,000µF 75v sprague 36D £3.  15,000µF 40v £3.  NEW BRITISH TELECOM PLUG+LEAD  1.25" Panel Fuseholders  MAINS ROCKER SWITCHES 6A SPST  STAINLESS STEEL HINGES 14.5" BY 1" O each  MAINS TRANSIENT SUPPRESSORS 245v  TOK KEY SWITCH 2 POLE 3 KEYS  car/home alarms  12v 1.2w small wire ended lamps fit AUC VOLVO SAAB  12v MES lamps  Large Heat shrunk sleeving pack  PTFE sleeving pack asstd colours  250 mixed res diodes, zeners	11k+50p

PCB Mono head £1, Erase head
Thermal cut-outs 50', 77', 85', 120'C
Thermal fuse 121'C 240v 15A 5/€1.00
Vero pins fit 0.1" Vero
TO220 Micas + bushes 10/50p 100/£2.00
TO3 Micas + bushes 20/£1
RELAYS 240v AC coil PCB mounting 2 pole
changeover £1 3 pole c/o £1.00
Fig. 8 mains cassette leads
KYNAR wire wrapping wire 2oz reel £1.00
PTFE min. screened cable 10m/£1.00
TOKIN MAINS RFI FILTER 250v 15A £3.00
IEC Chassis plug/rfi filter 10A£3.00
Mercury tilt switch small £1.00
Min. rotary sw. 4p c/o 1/8" shaft 2/£1.00
Thorn 9000 TV audio o/p stage
10m7 CERAMIC FILTER 50p 100/€20.00
6m or 9m CERAMIC FITLER 50p 100/€25.00
240v AC FAN 4.6" SQUARE NEW £5.50 (£1.60)
240/115v AC FAN 4.6" SQ. NEW £7.00 (£1.60)
BELLING-LEE 12-way block L1469 4/£1.00
POTENTIOMETERS short spindle
2k5 10k 25K 1M Lin
500k lin 500k log long spindle
40KHZ ULTRASONIC TRANSDUCERS EX-EQPT.
NO DATAPAIR/£1.00
STICK-ON CABINET FEET
TRANSISTOR MOUNTING PADS T05/T018 £3/1K
DIL REED RELAY 2 POLE N/O CONTACTS £1.00 ZETTLER 24V 2 POLE c/o relay 30×20×12mm sim RS
348-649£1.50 100+£1
100 WATT STUD ZENNER DIODES
VOLTS AVAILABLE 10, 11, 12, 16, 24, 30, 33, 36, 43, 62,
68. 82.
RECTIFIERS
120v 35A stud
12ED4.00.12A.400v.emall.etud. 4/64.50

RECTIFIERS	
120v 35A stud	65p
12FR4 00 12A 400v small stud	4/£1.50
BY127 1200V 1.2A	10/£1.00
BY254 800v 3A	8/£1.00
BY255 1300v 3A	
1A 800v bridge rectifier	4/£1.00
4A 100V bridge	3/£1.00
6A 100v bridge	50p
10A 200v bridge	£1.50
15A 100v bridge	£1.50
25A 200v bridge £2.00 ea	10/£18.00
25A 400v bridge £2.50	10/ <b>£22.00</b>
SCRs	
AC0V8FGM 800mA 400v TO-92 Triac	3/£1
MCR72-6 400v	£1

TICV106D .8A 400V T092 3/£1	100/£15.00
MEU21 Prog. unijunction	3/£1.00
TRIACS	diacs 25p
TXAL225 8A 400V 5mA gate 2	2/£1.00 100/ <b>£35.00</b>
CONNECTORS (E	X EQPT. price per pair)
Centronics 36way IDC plug	£4 10+£3.50
Centronics 36way IDC skt	ε4,50
Centronics 36way plug (solo	der type) £4
'D' 9-way \$1: 15-way \$1 50: 25	way c2 nn

35A 600v stud...

2N5061 800mA 60V T092.....

£2.00

4/£1.00

## 37-way £2; 50-way £3.50; covers 50p ea WIRE WOUND RESISTORS W21 or sim 2.5W10 OF ONE VALUE FOR......

910R
1K 1K15 1K2 1K3 1K5 1K8 2K4 2K7 3K3 10K
R05 (50milli-ohm) 1% 3watt 4 for £1
W22 or sim 6 watt 7 OF ONE VALUE for £1.00
R47 1R5 9R1 10R 12R 20R 33R 51R 56R 62R 120R 180
270R 390R R47 560R 620R 1K 1K2 2K2 3K3 3K9 10K
W23 or sim 9 watt 6 OF ONE VALUE for £1.00

R47 1R0 2R0 2R7 3R9 5R0 12R 15R 18R 20R 27R 33R 36R 47R 120R 180R 200R 330R 390R 470R 560R 680R 820R

R22_R47 1R0 3R0 6R8 56R 62R 100R 220R 270R 390R
680R 1K 1K8 10K
W24/ sim. 12 watt 4 OF ONE VALUE for
R50 2R0 10R 18R 47R 68R 75R 82R 150R 180R 200R
270R 400R 620R 820R 1K

P	H	0	T	0	D	Ξ	V	C	E	S

Slotted opto-switch OPCOA OPB815	£1.30
2N5777	50p only
TIL81 T018 Photo transistor	£1.00
TIL38 Infra red LED	2/ <b>50p</b>
OPI2252 Opto isolator	50p
Photo diode 50p	
MEL12 (Photo darlington base n/c)	50p
RPY58A LDR 50p ORP12 LDR	85р
LEDs RED 3mm or 5mm 12/£1 1	100/ <b>£5.00</b>
GREEN or YELLOW 3 or 5mm 10/£1 1	100/ <b>£6.50</b>
FLASHING RED 5mm 50p 10	00.003\0

### **DIODES**

100/ <b>£1.50</b>
100/ <b>£2.00</b>
100/£3.00
. 10/ <b>£1.00</b>
100/ <b>£2.50</b>
100/ <b>£4.00</b>
100/ <b>£5.00</b>

## **MULTI TURN PRESETS**

10R 20R 100R 200R 500R	50p	
2K 5K 22K 50K 100K 200K		

## IC SOCKETS

6-pin 15/£1 8-pin 12/£1; 14-pin 10/£1.00; 18/20-pin 7/£1; 100/£12; 1k/£50; 22/28-pin 25p; 24-pin 25p; 100/£20; 1k/£100; 40-pin 30p; 16-pin 12/£1; 100/£6
Turned pin 40pin 60p, 14pin 25p

	•	•		•			
TRIN	AME	ER (	CAI	PAC	ITOR	S s	mall
GREY 1	.5-6.4	FGR	EEN	2-22pF		5	for <b>50p</b>
GREYI	arger	type 2	25pF			5	for <b>50p</b>
Solid st	ate re	lays r	ew 4	OA 250	v AC		£18.00

## SOLID STATE RELAYS NEW 10A 250v AC

Zero voltage switching	
Control voltage 8-28v DC	€2.50
VARIAC 0 to 130v 6A new uncased £8.	(63)

POLIEGIENPOLICAND	UALO
1n/3n3/5n6/8n2/10n 1% 63v 10mm	100/£6
10n/15n/22n/33/47n/68n 10mm rad	100/ <b>£3.50</b>
100N 250V radial 10mm 100/£3	
2u2 160v rad 22mm 100/£10	.00 (£1.50)
470n 250v AC X rated rad	4/£1.00
33n/47n 250v AC X rated rad 15mm	. 10/£1.00
10n 250v AC X rated rad 10mm	. 10/£1.00
100 x 600 V SDDA GUE avial 10/01 100/	CS 00 (C1)

## **BEAD THERMISTORS**

GLASS BEAD NTC Res @ 20'c	80p	
250R 1K2 50K 220K †M4		

## **BEAD TANTALUM CAPS**

2u2 20V 8/£1	100/ <b>£8.00</b>
<b>MONOLOTHIC CERAMIC</b>	<b>CAPS</b>
100n 50v 100/£5 1k/£40	10k/ <b>£300</b>
	100/00 00

8 25V 47u 3V 12/£1......100/**£6.00** 

100n 50v	100/£5	1k/£40 10k/£300
100N 50V axial Shortleads		100/£3.00
10N 50V		100/£3.00
1μF 50V		100/£14
10N 50v dil package 0.3" rad	. £4/100	£35/1k

## STEPPER MOTOR 4 PHASE 2 9v WINDINGS

	£3.50	10/£30.00
--	-------	-----------

## **KEYTRONICS**

332 LEY STREET, ILFORD, ESSEX IG1 4AF Shop open Mon-Sat 10am-2pm TELEPHONE: 01-553 1863 MIN CASH ORDER £3.00 OFFICIAL ORDERS WELCOME UNIVERSITIES COLLEGES SCHOOLS GOVT DEPARTMENTS MIN. ACCOUNT ORDER £10.00

P&P AS SHOWN IN BRACKETS (HEAVY ITEMS) 65p OTHERWISE (LIGHT ITEMS)

PHONE: 01-553 1863 ADD 15% VAT TO TOTAL ELECTRONIC COMPONENTS BOUGHT FOR CASH



## AMATEUR RADIO WORLD

## Compiled by Arthur C Gee G2UK

ne of the organisations which does much for amateur radio and yet gets very little publicity for its efforts is the International Amateur Radio Union (IARU), which was founded in 1925. It came about through a feeling in the ARRL - the American Radio Relay League, the organisation which represented American radio amateurs of that time (and still does, of course) - that there was need for a body in which the ARRL could join with the other national amateur radio societies "in a common effort to promote and co-ordinate communication between amateurs the world over; to represent their interests at international communication conferences and to encourage international fraternisation".

A meeting in April 1925 in Paris was called to which were invited prominent personalities in the amateur radio scene and representatives of radio societies of that time. Some twenty-three countries were represented.

**Growing pains** 

Since those days the IARU has grown in line with the great growth of amateur radio itself. Many famous pioneers of amateur radio were involved in this process. There are now three 'Regions' covering the whole of the world.

As a member of the IARU, the RSGB has the right to nominate observers to attend International Telecommunication Union conferences. These are of great importance to the radio amateur as it is here that the allocation of radio spectrum frequencies is negotiated. This was particularly so when amateur radio reassembled after World War 2, following its close-down during the 1939-45 period.

There were significant conferences of this nature staged by the ITU in the years 1947, 1959, 1963 and 1971, at all of which matters concerning the occupation of the radio spectrum by amateurs came up for discussion. Amateur radio representatives were present at all these conferences, and in spite of their inexperience in such deliberations they were able to make their needs felt. It was soon realised, however, that if amateur radio was going to hold its own in the ITU decision-making process a stronger representation had to be prepared for future activities of this sort. It was very much a world in which

'professionalism' was essential.

The IARU had meanwhile been building up its organisation. Its HQ was at the ARRL HQ in America. The President of the ARRL in 1964 was also President of the IARU, Herbert Hoover Jr W6ZH, and it was he who set the IARU on the right track in its preparation for the forthcoming ITU conference in 1979. To his name must be coupled that of our own Roy Stevens G2BVN, whose views on the matter closely followed those of Herbert Hoover, and who was Honorary Secretary of IARU Region 1 at the time.

An intensive program of travel to IARU societies around the world was drawn up, in which IARU officers and staff encouraged them to establish better relations with their radio administrations and to foster the concept that amateur radio was a valuable service to their communities and deserved the support of their administrations. This task met with more difficulties than had been expected. of these radio administrations proved particularly difficult to convince!

However, by the time the next ITU conference came along in 1979 an encouraging amount of support had been generated, so much so that the WARC-79 conference approved the granting of new facilities for amateur radio – the 'new' bands of 10, 18 and 24MHz.

There is much more to be done in the IARU sphere of activity for the future of amateur radio, and the more publicity that can be given to the IARU and its work the better. Readers are referred to an article in the November 1986 issue of Radio Communications by the current President of the IARU, Richard Baldwin W1RU, entitled The International Amateur Radio Union – Yesterday, Today and Tomorrow for a much more detailed exposition of this very important matter.

The International Short Wave League

The ISWL was one of the established organisations for the short wave listener which had for the past forty years or so provided the SWL with the services which make his hobby so much more enjoyable than it otherwise might be. It was renowned for its countries and callsign lists; it ran a good QSL service and the periodical, *Monitor*, was much respected and could be relied upon to

keep the SWL up to date.

Unfortunately, just recently it became caught up in the problems which have befallen many of the smaller organisations these days, and in June 1986 had to close down.

Your scribe was much involved in the ISWL in its early days and its demise was sad news indeed. At its peak it was the argest SWL organisation in the world, and it was very efficiently governed by an elected council. The logo included a banner with the caption 'We Span The Globe', which just about summed up the ISWL!

However, its resilience was admirable and it was good to hear from Frank Baldwin that it is to be revived as the ISWL 87. Frank will resume the office of President, to which he was appointed in September 1985. Jim May G1GWG will become its Honorary Secretary, Mrs Evelyn May G1OFC its Assistant Honorary Secretary, Mike Gater G4ICC Treasurer and Dick Rugg G2BRR, Bernard Hughs and Ivor Davies council members.

The total refloatation costs and immediate working capital have been generously donated by the new council. The QSL bureau has been reactivated and services resumed; the journal *Monitor* will reappear early in 1987.

It is hoped that old members will rejoin and that there will be a good influx of new members. Further information from ISWL 87 HQ, 10 Clyde Crescent, Wharton, Winsford, Cheshire CW7 3LA.

Hampshire packet digipeater

The packet radio digipeater GB3HP at Olivers Battery near Winchester, Hants is now operational. It was constructed by members of AMRAC (Amateur Radio and Computer Club) and operates on 144.650MHz using the AX25 packet protocol. The hardware consists of a standard PK-80 terminal node controller supplied at a discount by ICS and a 25 watt FM PMR rig generously donated by Pace Mobile Radio. The antenna is an Isopole supplied by ICS. It is hoped to add an IBM PC clone to the repeater at a later date to provide a mailbox/bulletin board service.

The digipeater is expected to provide good coverage of Hampshire, and AMRAC would welcome any reception reports from amateurs and SWLs. They

should be sent to the GB3HP project leader, Lloyd Arrow G1JAR, 74 Britannia Road North, Southsea, Portsmouth, Hants PO5 1SL.

### The satellites

Congratulations to Nico Janssen PADDLO, who has been awarded the 'Radio Amateur of the Year' award by the Dutch Scientific Radio Foundation, on the recommendation of VERON. This was for his outstanding contribution to the amateur satellite service over many years. He is well-known on the AMSAT-UK net on 3780kHz on Sunday mornings as well as on the international AMSAT net. He has been a vital intermediary in information flow between AMSAT societies in Eastern Europe and the West.

The 25th anniversary of the first amateur radio satellite was celebrated during December. The occasion was marked by a number of organisations. The USA Project Oscar held a celebra-

tion on December 13th in the Space Science Centre at Foothill College, Los Altos Hills, California, when an opportunity to meet some of the builders of Oscar-1 took place. *QST* ran a two-part article on 25 years of OSCAR, including some information on future projects such as Phase 4.

A new magazine, Air and Space, published by the Smithsonian Institute, Washington, is planning an article based on interviews with such experienced AMSAT contributors as Dick Daniel W4PUJ and Jim McKim W0CY. The Institute of Electrical and Electronic Engineers, Aerospace and Electronic Systems Society magazine plans to run a group of pictures of Oscar satellites on its cover. AMSAT-UK still has some souvenier mugs of the occasion left over from its colloquium held last July, which are available for sale.

UoSAT-1 is five years old and is now the longest-serving satellite in the amateur radio satellite service. It was launched

on 6th October 1981 by NASA, from the Vandenberg Air Force Base, California aboard a Delta launch vehicle. It has proved a remarkable success and continues to perform extremely well with no significant degradation.

The Harris Corporation of Melbourne, Florida has agreed to supply AMSAT with special memory modules for its Phase 3C spacecraft. These are of a special radiation-hardened type which it is hoped will prevent the radiation damage which OSCAR-10 has suffered. Their cost is said to be in the region of \$80 – a gift indeed! A new IHU memory board for the Phase 3C spacecraft is being built which will be operationally identical with the one already installed in the satellite, but will use the Harris ICs. The current launch date for Phase 3C is August 1987.

At the time of writing, OSCAR-10 is still functioning but in a very 'shut down' mode. Some QSOs are permissible through it, but on limited power. Only very limited transmission power must be used in attempting QSOs. The transponder and the beacons are not usually on together and even when on give very weak signals.

The Japanese FO-12 has been subjected to some schedule interruptions due to the testing of some of the other systems being brought into use.



RADIO AMATEUR SATELLITE CORPORATION

## COMEX SYSTEMS LTD

## COMET HOUSE, UNIT 4 BATH LANE, LEICESTER LE3 5BF TEL: (0533) 25084

## TVRO Receiver motherboard kit...... £35.00 New Wideband Module now available AT3010 | F Demodulator ...... £54.65 Power Supply kit......£32.50 'S' Meter kit ...... £17.00 Tuneable Sound I.F. kit ...... £30.00 R F Modulator kit.....£25.00 Digital Tuning & Display kit..... £56.75 6.5 Mhz sound kit .......£1.10 Video Clamp kit .....£2.75 Low Noise wideband preamp kit..... £35.00 Case for TVRO kits......£20.00 STS LNB .....£178.25 Scaler Horn .... £49.00 1.2m Fibrelgass Dish.....POA LNB Tripod assembly ......£16.68 Polar Mount.....£109.25

## ★ NEW ★

## **CR100 SATELLITE RECEIVER**

Full band receiver with dual dish inputs, switched bandwidth, auto set up, tuneable sound and built in polar rotator control

## **CC25 SMATV RECEIVER**

A rack mounted receiver with synthesized frequency tuning and multi-function control

## SF1000 SYNC PROCESSOR

The processor analyses the video signal and replaces poor or non-existant sync whilst preserving the colour and sound information

TRADE ENQUIRIES WELCOME

## PRODUCTS FOR SATELLITE TELEVISION, AMATEUR RADIO AND PROFESSIONAL USE



### £1 BAKERS DOZEN PACKS

Price per pack is £1.00.\* Order 12 you may choose another free. Items marked (sh) are not new but guaranteed ok

5 - 13 amp ring main junction boxes
5 - 13 amp ring main spur boxes
5 - 13 amp ring main spur boxes
5 - surface mounting
3 - electrical switches intermediate type, will also replace 1 or 2 way switches, white flush mounting
4 - in flex line switches with neons
2 - mains transformers with 6V 1A secondaries
2 - mains transformers with 12V 1A secondaries
1 - extension speaker cabinet for 6 \( \frac{1}{2} \) " speaker
12 - nlass reget switches

19

28. 30. 31. 33. 34. 39. 41. 45. 50. 51. 52. 53. 66. 67. 69. 70.

2 — mans transformers with 6V 1A secondaries
2 — mains transformers with 12V 1A secondaries
1 — extension speaker cabinet for 6½" speaker
12 — glass reed switches
2 — ultra transmitters and 2 receivers with circuit
2 — light dependent resistors
4 — wafer switches — 6p 2 way, 4p 3 way, 2p 5 way, 1p
12 way small one hold fixing and good length ½ spindle your choice
1 — 6 dight counter mains voltage
2 — Nicad battery chargers
1 — key switch with key
2 — aerosol cans of ICI Dry Lubricant
96 — 1 metre lengths colour-coded connecting wire
1 — long and medium wave tuner kit
8 — rocker switch 10 a mp mains SPST
1 — 24 hour time switch mains operated
10 — neon valves — make good night lights
2 — 12V 0 C or 24V AC, 3 CO relays
1 — 12V 2 CO miniature relay very sensitive
1 — 12V 2 CO miniature relay very sensitive
1 — locking mechanism with 2 keys
1 — miniature unsielector with circuit for electric jigsaw puzzle
5 — ferriter rods 4" × 5/16" diameter aerials
4 — ferrite slab aerials with 1 & M wave coils
1 — Mullard thyristor trigger module
1 — magnetic brake — stops rotation instantly
1 — low pressure 3 level switch can be mouth operated
2 — 25 watt pots 1000 ohm
4 — wire wound opts — 18, 33, 50 and 100 ohm your choice
1 — time reminder adjustable 1-80 mins clockwork
1 — mains shaded pole motor 2" stack — 2 shaft
1 — mains motor with gear box 1 re per 24 hours
2 — mains motor with gear box 1 fe per 24 hours
1 — mains power supply unit — 6V DC
1 — mains power supply unit — 6V DC
1 — mains power supply unit — 6V DC
1 — mains power supply unit — 6V DC
1 — mains power supply unit — 6V DC
1 — Time power supply unit — 6V DC
1 — mains power supply unit — 6V DC

71 77 85. 89. 91. 96. 98. 101 102 103

1 - 2; hours delay switch
1 - mains P.S.U. 9 V DC
1 - mains power supply unit - 6V DC
1 - mains power supply unit - 4 V DC
1 - 5° speaker size radio cabinet with handle
2 - musical boxes (less keys)
1 - heating pad 200 waits mains
1 - 1W amplifier Mullard 1172
1 - wall mounting thermostat 24V
1 - teak effect extension 5° speaker cabinet
2 - p.c. boards with 2 ampl full wave and 17 other recs
4 - push push switches for table lamps etc.
10 - mirs twin screened files white p.v. couter
25 - clear plastic lenses 1½ diameter
4 - pidot bulb lamp metal clip on type
10 - very fine drills for pcbs etc.
4 - extra thin screw drivers for instruments
2 - plastic boxes with windows, ideal for interrupted beam switch
10 - model aircraft motor - require no on/off switch, just spin to start

10 - model aircraft motor - require no on/off switch, just spin to start
2 - car radio speakers 5" round 4 ohm made for Radiomobile
1 - 6\frac{1}{2}" 4 ohm 10 watt speaker and 3" tweeter
10 - 4 8A spanners 1 end open, other end closed
2 - 4 reed relay kits 3V coil normally open or c/o if magnets added
20 - pito bubs 6.5 V.3 A Philips
1 - 12V drip proof relay - ideal for car jobs
3 - varicap push button tuners with knobs
4 - short wave air spaced trimmers 2-30f
1 - shocking coi kit with data - have fun with this
10 - 12V 6W bubls Philips m.e.s.
3 - oblong amber indicators with liliputs 12V
6 - round amber indicators with hiliputs 12V
6 - round amber indicators with neons 240V
100 - p.v.c. grommets \( \frac{1}{2} \) hole size
1 - short wave tuning condenser 50 pf with
1 \( \text{Triming} \) spindle
1 - three gang tuning condenser each section \( \frac{1}{2} \) of y with trimmers and good length \( \frac{1}{2} \) spindle
1 - plastic box sloping metal front, \( 16 \times 95mm \) average depth
45mm
6 - 5 amn 3 nin flush sockers brown

180 181

188

188. 1 – plastic box sloping metal front, 16 × 95mm average depth 45mm
193. 6 – 5 amp 3 pin flush sockets brown
195. 5 – B. C. Lampholders brown bakelite threaded entry
196. 1 – in flex simmerstat for electric blanket soldering iron etc.
197. 2 – thermostats, spindle setting – adjustable range for ovens etc.
199. 1 – mans operated solenoud with plunger 1" ravel 200. 1 – 10 digit switch pad for telephones etc.
200. 8 – computer keyboard switches with knobs, pcb or vero mounting 206. 20 – mtres 80 ohm, standard type co-ax off white 21. 1 – electric clock mains driven always right time – not cased 21. 1 – stereo pre-amp. Mullard EP9001
232. 2 – 12V solenoids, small with plunger 236. 1 – mains transformer 9V 1 amp secondary C core construction 241. 1 – car door speaker (very flat) 6½" 15 ohm made for Radiomobile 243. 2 – speakers 6" × 4" 4" ohm 5 watt made for Radiomobile 243. 2 – speakers 6" × 4" 16 ohm 5 watt made for Radiomobile 244. 1 – mains motor with gear-box very small, toothed output 1 rpm 245. 4 – standard size pots, ½ meg with dip switch 249. 1 – 13A switched socket on double plate with fused spur for water heater.

heater 2 – mains transformers 9V  $\frac{1}{2}$ A secondary split primary so ok also for 115V

266. 15V — mains transformers 15V 1A secondary p.c.b. mounting ten turns 3 watt pot 3 spindle 100 ohm car cigar lighter socket plugs 15 amp round pin plugs brown bakelite mains solenoid with plunger compact type 0 ceramic magnets Mullard 1" x 3/8 x 5/16 12 pole 3 way ceramic wave charge switch stereo amp 1 watt per channel tubular dynamic microphone with desk rest TV. turret tuner (black & white TV.) 10

308 1 IV. turret tuner (black & wnite i.v.)
310. 2 own thermostats in 12 V green thermostats in 12 V green thermostats witch 24 × 18 (Trieges Mat)
313. 5 sub miniature micro switches
314. 1 12"8 watt min fluorescent tube white
315. 1 6"4 watt min fluorescent tube white
316. 1 c value of 4 watt min fluorescent tube white
318. 1 c value of 4 watt min fluorescent tube white
318. 1 c value of 4 watt min fluorescent tube white
318. 1 c value of 4 watt min fluorescent tube white
318. 1 c value of 4 watt min fluorescent tube white
318. 1 c value of 4 watt min fluorescent tube white
318. 1 c value of 4 watt min fluorescent tube white
319. 1 c value of 4 watt min fluorescent tube white
319. 1 c value of 4 watt min fluorescent tube white
319. 1 c value of 4 watt min fluorescent tube white
319. 1 c value of 4 watt min fluorescent tube white
319. 1 c value of 4 watt min fluorescent tube white
319. 1 c value of 4 watt min fluorescent tube white
319. 1 c value of 4 watt min fluorescent tube white
319. 1 c value of 4 watt min fluorescent tube white
319. 1 c value of 4 watt min fluorescent tube white
319. 1 c value of 4 watt min fluorescent tube white
319. 1 c value of 4 watt min fluorescent tube white
319. 1 c value of 4 watt min fluorescent tube white
319. 1 c value of 4 watt min fluorescent tube white
319. 1 c value of 4 watt min fluorescent tube white

MULLARD UNILEX AMPLIFIERS

We are probably the only firm in the country with these now in stock. Although only four watts per channel, these give superb reproduction. We now ofter the 4 Mullard modules – i.e. Mans power unit (£P9002) Pre amp module (£P9001) and two amplifumodules (£P9000) all for £6.00 plus £2 postage. For prices of modules (£P9000) all for £6.00 plus £2 postage. For prices of modules bought separately see TWO POUNDERS

CAR STARTER/CHARGER KIT

Flat Battery! Don't worry you will start your carin a few minutes with this unit ~ 250 watt transformer 20 amp rectifiers, case and all parts with data £16.50 or without case £15.00 post paid



VENNER TIME SWITCH

VENNER TIME SWITCH Mains operated with 20 amp switch, one on and one off per 24 hrs repeats daily automatically correcting for the lengthening or shortening day. An expensive time switch but you can have it for only £2.95 without case, metal case -£2.95, adaptivit it to convert this into a normal 24hr, time switch but with the added advantage of up to 12 on /offs per 24hrs. This makes an ideal controller for the immersion heater. Price of adaptor kit is £2.30.

380000

SOUND TO LIGHT UNIT



Complete kit of parts of a three channel sound to light unit controlling over 2000 watts of lighting. Use this at home if you wish but it is plenty rugged enough for disco work. The unit is housed in an attractive two tone metal case and has controls for each channel, and a master on/off. The audio input and output are by § sockets and three panel mounting fuse holders provide thyristor protection. A four pin plug and socket facilitate ease of connecting lamps. Special price is £14.95 in kit form.

12 volt MOTOR BY SMITHS

Made for use in cars, etc these are very powerful and easily reversible. Size 3½ "long by 3" dia. They have a good length of ½" spindle – 1/10 hp £3.45.
1/8 hp £5.75. 1/6 hp £7.50

25A ELECTRICAL PROGRAMMER

Learn in your sleep. Have radio playing and kettle boiling as you wake – switch on lights to ward of intruders – have a warm house to come home to. You can do all these and more. By a famous maker with 25 amp on/off switch. A beautiful unit at £2.50

THIS MONTH'S SNIP

4 High quality 7-segment l.e.d. displays, high brightness, high contrast, yours for only £2—Ideal for LIGHT RIDER (Oct '86) projects. Our reference 2P121

MAKING SUNBEDS? CHOKE AND STARTER for 6' 100uva tube £2, post £1 for 1 or 50p TUBE HOLDERS. Canopy type spring loaded, 4 pairs for £1, 100 pairs £20, 1,000 pairs £150, post paid.

TANGENTIAL HEATERS?

We again have very good stocks of these quiet running instant hea units. They require only a simple case, or could easily be fitted into the bottom of a kitchen unit or book case etc. At present we have stocks of 1-2kw, 2kw, 2-5kw, and 3kw. Prices are £5 each for the first 3, and £6 \$5 for the 3k. Add post £1.50 per heater if nor

collecting
CONTROL SWITCH enabling full heat, half heat or cold blow, with
connection diagram, 50p for 2kw, 75p for 3kw.

**FANS & BLOWERS** 

Woods extractors

5 \* £5 + £1 .25 post 6 \* £6 + £1 .50 post

4 \* x 4 \* Muffin equipment cooling fan 115V £2.00

4 \* x 4 \* Muffin equipment cooling fan 230/240V £5.95

5 \* Plannar extractor £5.50

9 \* Extractor or blower 115 \* V supplied with 230 to 115V adaptor

\$9 : 50 + £2 post

All above are ex computers but guaranteed 12 months

All above are ex computers with 230 to 115V adaptor

10 \* x 3 \* Tangential Blower. New Very quiet – supplied with 230 to

115V adaptor on use two in sames to give long blow £2.00 +

£1:50 post or £4.00 + £2.00 post for two

**IONISER KIT** 

Refresh your home, office, shop, work room, etc. with a negative ION generator. Makes you feel better and work harder – a complete mains operated kit, case included. £11.95 plus £2 00 post.

**TELEPHONE BITS** 

has surge arrestor – ringing condenser etc) and Master socket (has surge arrestor – ringing condenser etc) and takes B T plug
Extension socket
£3.95
Extension socket
£2.95
Dual adaptors (2 from one socket)
£7.95
Cord terminating with B T plug 3 metres
£2.95
Kit for converting old entry terminal box to new B T master socket complete with 4 core cable, cable clips and 2 BT extension sockets
£11.50

MINI MONO AMP on p.c.b. size 4" x 2" (app Fitted volume control and a hole for a tone control should you require it. The amplifier has three transistors and we estimate the output to be 3W rms. More technical data will be included with the amp. Brand new, perfect condition, offered at the very low price of £1.15 each, or 13 for £12.00

### J & N BULL ELECTRICAL Dept RE, 250 PORTLAND ROAD, HOVE BRIGHTON, SUSSEX BN3 5QT

MAIL ORDER TERMS: Cash, P.O. or cheque with order. Orders under £20 add £1 service charge. Monthly account orders accepted from schools and public companies. Access & B/card orders accepted. Brighton 0273 734648. Bulk orders: write for quote.

£2 POUNDERS\*

### POUNDERS\*

2P2 — Wall mounting thermoster, high precision with mercury switch and thermometer

2P3 — Variable and reversible 8-12v psu for model control

2P4 — 24 vot psu with separate channels for sterao made for Mullard UNILEX

2P6 — 100W mains to 115v auto-transformer with voltage tappings

2P8 — Mains motor with gear box and variable speed selector Senes wound so suitable for further speed control

2P9 — Time and set swirth. Boxed, glass fronted and with knobs. Controls up to 15 amps. Ideal to program electric heaters

2P10 — 12 vol. 5 amp mains transformer— low volt winding on separate bobbin and easy to remove to convert to lower voltages for higher currents. P12 — Disk for Tape precision motor— has belanced rotor and is reversible 230v mains operated 1500 rpm

2P14 — Mug Stop kit — when thrown emits piercing squawk

2P15 — Interrupted Seam kit for burglar alarms, counters, atc.

2P17 — 2 rev pr minute mains driven motor with gear box, ideal to operate mirror ball.

ball

2P18 — Liquid/gas shut off valve mains solenoid operated

2P19 — Disco switch-motor drives 6 or more 10 emp change over micro switches supplied ready for mains operation

2P20 — 20 metres extension lead, 2 core — ideal most Black and Decker garden tools etc.

supplied ready for mains operation
2P20 – 20 metres extension lead, 2 core – ideal most 8lack and Decker garden tools etc.
2P21 – 10 watt amplifier, Mullard module reference 1173
2P22 – Motor driven switch 20 secs on or off after push
2P26 – Counter resettable mains operated 3 dight
2P27 – Good ord were switch 20 secs on or off after push
2P28 – Drill Pump – always useful couples to any make portable drill
2P38 – Drill Pump – always useful couples to any make portable drill
2P31 – 4 metras 98 wey interconnecting wive easy to strip
2P32 – Hot Wire amp meter – 4 y round surface mounting 0-10A – old but working and definitely a bit of history
2P34 – Solenod Air Valve mains operated
2P35 – Battery charger kit comprising mains transformer, full wave rectifier and meter, suitable for charging for or 12v
2P38 – 2008 P M. Gaerd Mans Motor 1 "stack quite powerful definitely large enough to drive a rotating serial or a tumbler for polishing stones etc.
2P33 – 2008 P M. Gaerd Mans Motor 1" stack quite powerful definitely large enough to drive a rotating serial or a tumbler for polishing stones etc.
2P33 – 2008 P M. Gaerd Mans Motor 1" stack quite powerful definitely large enough to drive a rotating serial or a tumbler for polishing stones etc.
2P34 – Fire Alarm brank glass switch in heavy cast case
2P35 – Stere Headphore amplifier, with pre-amp
2P55 – Mans motor, extra powerful has 1 ½ stack and good length of spindle
2P66 – 1 Zkv Unique tall has 1 by his peakers to Union
2P64 – 1 live bladed Ian 6 ½ with mains motor
2P66 – 1 Zkv Unique tall has 1 by his peakers to Union
2P68 – 1 12v-0-12v 2 amp mains transformer
2P69 – 1 25v-0-250v 60 m & 8 68 3v 5A mains transformer + 50p post
2P70 – 1 Ew 1, our timer, plugs mains transformer
2P68 – 1 9v-0-9v 2 amp mains transformer
2P68 – 19v-0-9v 2 mp mains transformer
2P68 – 19v-0-9v 3 mp mains transformer
2P69 – 10 mn, time switch with knob

## **OVER 400 GIFTS** YOU CAN CHOOSE FROM

There is a total of over 400 packs in our Baker's dozen range and you become entitled to a free gift with each dozen pounds you spend on these



A classified list of these packs and our latest "News Letter" will be enclosed with your goods, and you will automatically receive our next news letters.

£5 POUNDERS\*

12 volt submersible pump complete with a tap which when brought over the basin switches on the pump and when pushed back switches off, an ideal carvan unit Sound to light kit complete in case suitable for up to 750

watts Silent sentinel ultra sonic transmitter and receive kit,

593. Silent sentinel ultra sonic transmitter end complete complete
250 wett isolating transformer to make your service bench safe, has voltage adj. teps, also as it has a 115V tapping it can be used to safely operate American or other 115V equipment which is often only insulated to 115V. Please add 23 postage if you can't collect as this is a heavy item 12V alarm bell with heavy 6" gong, suitable for outside if protected from direct rainfall. Ex GPO but in perfect order and guaranteed.

5912. Equipment cooling fan — minin snail type mains operated.

5913. Ping pong ball blower — or for any job that requires a powerful stream of air—ex computer. Collect or add £2 post.

stream of air — ex computer. Collect or add £2 post.

5P15 – Uniselector 5 pole, 25 way 50 volt coil.

5P18 – motor driven water pump as firted to many washing machines.

5P20 – 2 kirs, matchbox size, surveilence transmitter and FM faceiver.

5P23 – miniature (appr. 2)\* wide) tangential blow heater, 1-2kw.

5P24 – 4 ho motor, ex computer, 230V, mains operation 1450rpm. If not collect add £3 post.

5P25 – special effects lighting switch. Up to £ channels of lamps can be on or off for varying time periods.

5P26 – Audiax wooter 8" 80hm 35 watt.

5P27 – cartridge player 12V, has high quality sterao amplifier.

5P28 – gear pump, mains mortor driven with inlet and outlet pipe connectors.

5P32 – 42V 5A toroidal mains transformer.

5P35 – modem board from telephone auto dieller, complete with keypad and all £5.

SP35 - modern board from telephone auto dialler, complete with explain and its lost of the server of

LIGHT CHASER KIT motor driven switch bank with connection diagram, used in connection with 4 sets of xmas lights makes a very eye catching display for home, shop or disco, only  $\mathfrak L \mathfrak L$  ref  $\mathfrak L \mathfrak L$  ref.  $\mathfrak L$  ref.  $\mathfrak L \mathfrak L$  ref.  $\mathfrak L \mathfrak L$  ref.  $\mathfrak L \mathfrak L$  ref.  $\mathfrak L$ 

## THE ICOM IC-48E



## Examined by Ken Michaelson G3RDG

The IC-48E is the second very compact mobile transceiver from the Icom stable that I have handled, the only difference being in the frequency range covered. The first one, the IC-28E, operated in the 144 to 146MHz band, while the IC-48E covers 430 to 440MHz.

There are, in fact, three versions of the transceiver, the IC-48A for the USA which covers 440 to 450MHz, the Australian unit, also designated the IC-48A, and the European one. Both the Australian and European versions cover the same frequency band, the difference between all three being the channel resolution. The IC-48A has programmable channel separations of 5, 10, 15, 20 or 25kHz whereas the 48E has only 12.5 or 25kHz. It is the smallest mobile unit that I have ever seen, and weighs only 1.2kg (approximately 2.5 pounds).

## **Anatomy**

The speaker is on the underside of the unit, with the finning for the final transistors, the power cable socket and the 'N'-type antenna socket at the rear. I must comment favourably on the method of connection for the power lead and antenna. Icom use a flexible lead coming from the unit in each case, terminating in a female connector for the power lead and the 'N'-type socket for the antenna. This method of connection is, in my opinion, the best and simplest way of doing the job that I have come across. I have tried with other manufacturers' mobile rigs to fiddle the power plug into the back of the set with it installed in its mount, and also tried to connect the PL259 plug from my antenna into the chassis-mounted SO239 socket. Both these operations are very difficult if there is no room behind the set, but in the case of the Icom rig there is no difficulty at all; one can get hold of both ends and insert the necessary plug into its socket. There is also a 3.5mm socket on the rear for an extension speaker.

The illustration does not really give readers an idea of the size of the unit, so here are the dimensions:  $140\times50\times171\text{mm}$  (5.5 × 2 × 6.75 inches). I think you will agree that it will fit in the smallest type of vehicle.

The front panel has all the controls mounted on it. An indicator at the top left shows green when receiving with the squelch circuit open and red when transmitting. The indicator is off when the squelch circuit is closed and the receiver is muted. To its left is the Duplex 'DUP'. As this is switch, marked repeatedly pressed it will show on the LCD 'DUP+' when the transmitting frequency is programmed higher than the receive frequency, 'DUP-' when the transmitting frequency is lower than the receive frequency, and nothing when the unit is in the simplex mode.

The switch to the right of the LED is different for the two models available. In the USA version it is labelled 'TONE' and switches the UT-29 subaudible tone encoder on or off. When the encoder is on the word 'tone' appears on the display. However, since the unit I am describing is the European version, the switch is labelled 'CALL' and its operation selects whatever frequency has been programmed into channel 21. The letter 'C' then appears in the display.

Next is the switch marked 'WRITE'. This operates in two different ways depending upon the setting of the switch below it, labelled 'VFO/MR'. When in the 'VFO' mode the WRITE switch stores the frequency displayed on the read-out in the memory channel number also displayed. In the 'MR' mode the WRITE switch transfers into the VFO whatever frequency is displayed in the memory channel. After the transfer, the rig reverts to the VFO mode.

### Ups and downs

Below the VFO/MR control is a similar type of switch marked 'DOWN/UP'. This also produces different results depending upon the setting of the VFO/MR switch. In the VFO mode the operating frequency is changed by 1MHz increments, while in the MR mode its operation changes the memory channels by one-channel increments.

To the left of these switches is the tuning control. This operates normally when in the 'VFO' mode, and there are other options which I shall explain later.

Approximately in the centre of the

panel is the LCD read-out. This will display a line of five words at top (four in the case of the European model) which in addition to those mentioned already include 'OW', standing for 'offset write', and 'AQS', which flashes when either version is ready to have a group code programmed when using the optional UT-28 digital code squelch unit. This unit was not supplied with the review transceiver so I cannot pass judgement on it. However, the option allows a 'personalised' squelch to be programmed, giving a range of 100,000 different code numbers. If the UT-28 is installed the UT-29 subaudible tone encoder cannot be used as there is insufficient room in the unit.

Under the word 'AQS' is the term 'D.SQL', which appears when either the optional digital code squelch or the optional tone squelch system is activated. It flashes in sympathy with the word 'TONE' when the unit is ready to have the subaudible tone number programmed for the tone squelch.

### Remember this

To the right of the main frequency read-out is the memory number display for '1' to '21'. When the memory is brought into action by pressing 'MR', the letter 'M' is shown below the number, but a number (the last memory used) is always shown. The tuning control in this mode acts as a memory control, each click being a different channel.

To the left of the 'M' there is the word 'SKIP'. This is very small, but serves as an indicator to show that a certain memory channel must be skipped when scanning the 21 memories. One does this by calling up that particular channel and pressing 'SET'. A beep is heard and that channel will be ignored when scanning takes place.

On the bottom line of the display is the S-meter/RF power indicator. This is a line of vertical segments growing higher towards the right as the relative signal/RF power increases. To the left of this are the final two indicators of operation, 'TS' (tuning step) and 'LOW'. 'LOW' shows that the unit is operating on low power (5 watts) which is achieved using the push-button switch marked 'HI/LOW' on the bottom of the front panel.

The last two controls on the IC-48E are two rotaries next to the HI/LOW switch. They both have double functions, the left-hand one being the gain control and on/off switch and the right-hand one the squelch/check control. The latter when turned clockwise brings in the squelch circuit and quietens the receiver, while pushing it in allows the operator to check the transmit frequency when the duplex mode is used. Useful facility this.

Reverting back to my mention of the tuning control and its extra functions, if when in the VFO mode the SET switch is pressed once, the OW (offset write)

indicator starts flashing and the amount of offset appears on the display together with the letter 'P' (programmable) or 'F' (fixed). At this stage pressing DOWN/UP one way or the other alternates between the two. The fixed offset is 7.6MHz, but on the 70cm band in England the offset is 1.6MHz. I had, therefore, to program it, setting the unit to 'P' and turning the tuning control in 25kHz steps until the read-out was 1.6MHz. The tuning step rate can also be altered between 25kHz and 12.5kHz by pressing SET a second time. If the tuning knob is turned when in this mode the tuning step rate alternates. between 25kHz and 12.5kHz. A third pressure on the SET switch returns the unit to the VFO mode.

A few words about the technical specifications: the frequency control is a CPU based 5kHz (or 6.25kHz according to the model) step PLL synthesizer. It has simplex and semi-duplex capability (programmable offset) and 21 memory channels. The power supply needs to provide 13.8 volts dc  $\pm 15\%$  with negative ground, and there is an ac mains supply available for base station operation.

The antenna impedance is the usual 50 ohms unbalanced, but in order to operate with minimum losses the socket on the transceiver is an N-type. This fact caused a little difficulty in the review unit as the SMC model SOMM magnetic base mount used had a PL259 plug on the end of its co-ax. The antenna itself was an Icom AH-32 dual-band whip, which functioned perfectly once the correct connector had been soldered on the co-ax.

The output of the transmitter in high power is 25 watts and in low power 5 The modulation system is a variable reactance frequency type with a maximum frequency deviation of ±5kHz. The microphone supplied with the unit is a 600 ohm electret condenser type. It has push-to-talk and scanning switches with an on/off switch on the back bringing them into circuit, and in the case of the 48E there is also a 1750Hz tone-burst switch. The receiver is a double-conversion superheterodyne with intermediate frequencies of 23.15MHz and 455kHz and a selectivity of more than 12.5kHz at-6dB and less than 25kHz at -60dB. The sensitivity is quoted as being less than  $0.18\mu V$  for 12dB sinad, and although I was unable to confirm this figure the operation of the unit gave no cause to doubt it. The audio output is more than 2.4 watts at 10% distortion with an 8 ohm load, more than enough to hear the incoming signal when in motion.

Plugging it in

The IC-48E was installed in my car quite easily. The power line, a thick red/black length with a 15 amp fuse in each lead, was attached directly to the battery ( do not use the cigar lighter outlet for the power connections; the current drawn by the unit is too high when operating on full power, some 7.5 amps on transmit).

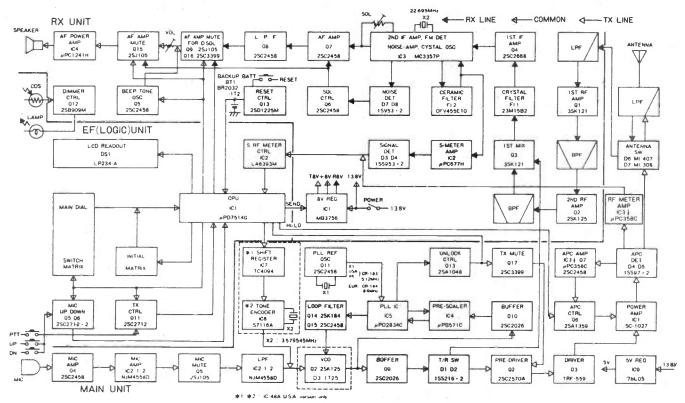
I must emphasise that the very well written owner's manual (complete with humourous pictures) should be read in detail before attempting to operate the unit

The unit worked perfectly while in the car, and while driving around north-west London, Laccessed BN RB0, BV RB1, NK RB3 and LW RB6 without the slightest difficulty. I also had several simplex contacts using the FM calling frequency of 433.500MHz. In each case the report on the speech quality was good. The operation of scanning was a great help, being controlled from the microphone, on the back of which was a switch marked 'UP/DN' and 'OFF'. This switch had to be in the UP/DN position and the squelch in circuit before scanning would commence. It worked in two ways, either VFO or memory scanning, and could be carried out either in single steps or, if the 'UP' or 'DN' button on the top of the microphone was held down for about half a second, continuously.

When a signal opened the squelch the scan would stop and the unit would monitor the signal. If the signal ceased the receiver would continue scanning after about three seconds. Otherwise, scanning would resume after about fifteen seconds. It required one push on whichever button was being used to stop the scan. Having got used to this method of tuning when mobile I would not like to be without this facility in any mobile rig in the future.

## The bottom line

The prices are as follows: IC-48E, £449; AH-32 dual-band whip, £34; and the SMC SOMM magnetic mount, £12.74. All the prices are inclusive of VAT and carriage. Thanks are due to Thanet Electronics Ltd for the loan of the equipment.



## ERROR CORRECTION

## IN DATA-ON-RADIO SYSTEMS

Bob Redding G3VMR proposes some simplifications for use with data broadcasting

ne advantage of the letter mail over any electronic system is that information doesn't get corrupted during transmission. At present error correction is probably the main topic in data communication circles. It is strongly allied to security, particularly where business and fiscal information is concerned. The other end of the scale is broadcasting-by-data, which has barely started and in which although errors can be tolerated, their avoidance is more a matter of prestige than a necessity.

Amateur communications would tend towards this end of the scale, but a main attraction of the radio packet system which has grown so fast recently is the error-free copy that it provides.

However, the premium for such clean copy is considerable:

☐ The hardware, although now down to £200, represents a considerable addition to the normal transceiver equipment and computer.

☐ It operates only one-to-one and anyone else 'listening' will probably get screenfulls of repeats, and only one side of the conversation. The latest equipment does enable one to link with a number of users, but any conversation requires a firm discipline if it is to remain coherent!

☐ A long file monopolises a channel, and is slower than plain text.

If we consider the origins, the reason will be clear. The essence of packet is the use of the X25 protocol, which was developed with the international telephone 'packet switched system' for multiplexing telephone calls on trunk circuits. It is basically a one-to-one system, and although we might adapt it for other radio purposes, alternative approaches are worth consideration.

Below is a brief outline of the subject of error correction, with a view to

evolving something appropriate for radio in the context of 'one-to-many', ie broadcasting, where there is no return channel on which to say 'I don't understand'.

### An overview

The earliest form of error detection was 'parity' – the addition of an extra digit according to whether the number of 1s or 0s is odd or even. One has to know what parity is being sent, and there are a surprising number of variations. However, it is now generally agreed that this is of little use for bulletin boards or radio operation and so 'no parity' is becoming standard.

The number of bits used for each character can be 5, 6, 7 or 8 and with ASCII one must be careful to distinguish between '7-bit even' and '8-bit none', for some computers will print out graphic symbols rather than text. For keyboard (asynchronous) working we also need one or more start bits and stop bits. The latter can be 1, 1½ or 2 and so the number of choices provided on equipment (and which one has to get right) in order to talk to another machine is considerable.

For packet the protocol for operating over the air is set (AX25), but one still has to get the correct setting for the protocol on the TNC to suit the local computer. So unless you are a dedicated amateur, there are many pitfalls and/or scope for the Fixit-Widget to provide a special item designed for each usage. I think we have new opportunities in 'data on radio', and so we should keep an open mind on whatever we are trying to do, and consider how we can best do it as simply as possible.

Detecting an error is only part of the process and the aim should be to correct it. There are a number of codes and techniques that do this, and find usage in

data transfer within computers, eg floppy disc control and so on. Basically the data is monitored and a 'checksum' is accumulated and sent with the data. The received data is similarly counted and unless it agrees with the checksum an error is indicated.

This is the basis of packet operation, and the size of the packet of course is pertinent to how many repeats one has to send in any given circumstance. Error correction is possible to a degree dependent upon the tolerable complex-One performs a number of mathematical functions on the raw data to provide further digits which are also transmitted. On receipt and reversal of the process, the faulty digits can be identified and often corrected. This poses a philosophical question, 'How do you check a checker?' and having no answer I propose a different approach on the basis of 'If it isn't there it can't be wrong'. That might apply to some other pitfalls, like protocols, as well.

## A fresh look at codes

Perhaps the original binary code is morse, but we went to a five-state code to suit the mechanical teleprinter before solid-state logic made it easy to use binary information, both in serial and parallel modes. Although data is used in parallel it is invariably transmitted, even over short distances, in serial form, so we discuss this first.

The universally used code for computers, ASCII (standing for American Standard Code for Information Interchange), uses seven bits which give upper and lower character sets and 32 control codes. A further eighth bit is usually employed in computers for graphics and extra character sets.

However, for text and general communication we need only 26 letters, 10 numbers and a few items of punctuation, say about 40 characters in all, so less digits are clearly practicable. Circuitry and components such as UARTs are capable of handling eight or more, and we could use any digits saved to encode further information for error correction purposes.

I think we ought to make data 'errorobvious', ie we should be able to see at once whether or not the received data is valid. For example, the table shows a list of the possible combinations of 1s and 0s where there are never more than two adjacent symbols alike. This scheme of picking a code for which logic can be easily applied has a precedent in AMTOR, which was evolved by J P Martinez G3PLX in the late '70s, based on the radio telex code and being an enhancement of RTTY. (See R&EW June 1984 for the background). In some ways I am merely suggesting that we update our ideas to use the power of logic and storage that is readily available in the home computer.

The basis of AMTOR is the Moore code which uses 35 characters, these being with all the possible combinations of four mark (or ones) and three spaces (or zero bits). Thus it is easy to recognise whether or not a code is valid, and if not to ask for a repeat. Each of the 35 characters has two possible values — either letters or figures — chosen by means of a shift key.

### No shift necessary

I propose a different but very simple rule, namely that the seven bits shall have no more than two ones or zeros adjacent. This makes it easy to test if the received signal is a valid one. There are 42 possibilities, as listed in the table together with the corresponding ASCII number. This is enough for letters and figures without the need for a shift. I suggest we reserve two symmetrical ones - numbers 85-1010101 and number 122-1100110 for control purposes. This leaves scope for a full character set of letters and numbers plus four for punctuation, eg space, full stop, comma and quotes.

Incidentally, we could reduce the number of punctuation symbols by simple logic, easily built into a computer, eg a symbol for space. One off means a space, two off means a comma, three off means full stop (period) and the next letter to be a capital so that we get upper and lower case without bothering about shifts! However, these are minor tricks of detail which are best settled by practical experience in each usage.

For fast data it is wasteful to operate a keyboard 'on-line'. Better practice would be to accumulate a message and then dump it at a fast rate. Of course this is done in packet, but I suggest that with an error-obvious code we could make the packets or messages any length we like, from a few characters to a few thousand, preferably with a checksum at the end so that we can know for certain if we have error-free transmission.

## Eliminating start/stop bits

If we use such an accumulation/forwarding technique, then the operation should be synchronous to obviate the need for start and stop bits for each character. We need only a distinctive message start and finish signal, hence the ASCII codes 85 and 102 reserved above. Perhaps instead we could use even more distinctive ones, being all the ones and all the zeros, ie ASCII 0 and ASCII 127.

The rules for validation which would need building into the computer are very simple. They are:

☐ Detect the start and stop signals, and for these, numbers 0 and 127 ASCII would be advantageous!

☐ Observe that the digit sequence changes at least once in each three received. If so, go to a look-up table and print a character.

 $\hfill \square$  If it does not, look at the check digit and refer to a look-up table for the correction procedure.

### Check digit

Conventional parity will tell little of value in this case, but we could send a useful kind of parity based on the number of double digits in the character. There can be 0, 1, or 2 double zeros (or ones) and we can send this as a 1 for odd (1 or 3) and a zero for 2. This number is shown in the third column together with a check digit based on whether or not that is odd or even. If we can extend the rule about doubles to this check digit, we find that it applies to all the eight-digit codes except 8, which are listed at the bottom of the table. Therefore we know what the last three digits are, so we have some check if there is any doubt about the check digit.

Although I haven't found a method of proving it, it appears that this one check digit can correct most of the single-digit errors in the seven-bit code, as well as showing that the check digit was received correctly. We could use a further check digit to provide more information to be more certain, eg whether the character is split 5/2 or 4/3 in its format

Perhaps the biggest bonus of all is that, because of the form of coding, the data is symmetrical and therefore it is very easy to extract a clock frequency from the data stream to assist synchronous operation, without necessarily knowing intended speed or keeping it constant. It also means that the data looks like a frequency (for bandwidth considerations) which is desirably high – approximately half the baud rate.

**Qualification:** Please regard the above as illustrative only and not necessarily absolute or final. Obviously tests on data will initially use ASCII and operate asynchronously, but the advantages inherent in a fresh code are a good reason for looking at it carefully before adopting a traditional one.

| <b>Code</b><br>0010010<br>0010011  | <b>ASCII</b> 18 19  | Number<br>of 00<br>doubles<br>2<br>2                                    | y                            | Check<br>digit<br>0  |
|--|---|---|------------------------------|--|
| 0010101<br>0010110<br>0011001<br>0011010   | 21<br>22<br>25<br>26  | 1<br>1<br>2<br>1  | у<br>у<br>у                  | 1<br>1<br>0<br>1   |
| 0100101<br>0100110<br>0101001<br>0101010<br>0101011<br>0101100<br>0101101                                | 37<br>38<br>41<br>42<br>43<br>44<br>45<br>50  | 1<br>1<br>1<br>0<br>0<br>1  | у<br>у<br>у<br>у<br>у        | 1<br>1<br>1<br>0<br>0<br>1<br>0  |
| 0110100<br>0110101<br>0110110<br>1001001<br>1001010<br>1001010<br>1010101<br>101010<br>1011001<br>101101 | 52<br>53<br>54<br>73<br>74<br>77<br>82<br>85<br>86<br>89<br>90<br>101<br>102<br>105<br>106<br>109 | 1<br>0<br>0<br>2<br>1<br>1<br>1<br>0<br>0<br>1<br>0<br>1<br>1<br>1<br>0 | УУУУУУУУУУ<br>УУУУУУУУУУУУУУ | 1<br>0<br>1<br>0<br>1<br>1<br>0<br>0<br>0<br>0<br>1<br>1<br>1<br>0<br>1<br>1<br>0<br>1 |
| 0010100<br>0011011<br>0100100<br>0110011<br>1001011<br>1001010<br>1010011<br>1010100<br>101101           | 20<br>27<br>36<br>51<br>75<br>76<br>83<br>84<br>91<br>100<br>107                                  | 1<br>2<br>1<br>1<br>2<br>1<br>1<br>0<br>2                               | nnnnnnyynyy                  | 0<br>1<br>0<br>1<br>1<br>1<br>0<br>0<br>1<br>1<br>0<br>0                               |

## SPECTRUM OWNER?

For aficionados of data transmission who use a Spectrum, we still have some PCBs for S Dean's RTTY project. These are available complete with full documentation for £9.20 including p&p from *R&EW*, Sovereign House, Brentwood, Essex CM14 4SE.

If you're reluctant to spend ages thumping away on the delightful Spectrum keyboard the software is available on tape from the author (please make cheques for this tape payable to S Dean and send to the address above)

## **MENDACIOUS METERS?**



Pic courtesy of Hewlett-Packard (purveyors of meters to the cognoscenti)

Ken Williams asks, 'Can you trust your meters?' (and come up with a qualified 'Yes')

rom the very earliest days meters for indication and measurement have been part of the stock-in-trade of both professional engineer and radio amateur.

Unfortunately few amateurs realise that the indications do not necessarily give a true picture of the conditions existing within the circuit.

This may be due to any of a number of reasons: misreading the meter; inaccuracy of the test meter; the impedance of the test meter loading or otherwise affecting the operation of the circuit; or even, although the indications at the point of measurement may be quite accurate, due to other influences. The ability to determine the relative importance of each of these factors is often a hallmark which distinguishes the amateur from the professional.

The professional engineer goes to great lengths to ensure that his instruments are accurate by periodically returning each piece to a calibration laboratory. There they are serviced and reset to the laboratory standards. The laboratory standards in turn are periodically checked against further instruments whose calibration accuracy can

be traced to the appropriate National Physical Laboratory standard.

The period between such calibration checks depends upon the type of instrument and its level of use but may typically vary from six months, for an analogue multimeter in field service, to several years for a solid-state signal generator which is rarely moved from its position on the bench.

Few private individuals could afford such luxury, for the services of a calibration laboratory are costly, but for amateur applications where very high accuracy is not a legal requirement it is normally adequate to realise that meter errors do exist and to make allowance for their presence.

Whilst most meters will give reasonably accurate indications in their early life, as they get older so they will slowly deteriorate and their readings become progressively less reliable. As may be expected, the better quality instruments suffer less than their cheaper brethren in this respect. Furthermore, their design is such that on subsequent recalibration the original accuracy can be restored.

How, then, do these instrument errors occur?

For an analogue meter it could be the inherent accuracy of the movement, the physical position of the meter, deterioration of the internal magnet, corrosion, variation of internal resistor values, dirty contacts in range switches or ageing of the hairspring.

At school and college many of us were taught that in reading a meter we should carefully interpolate between the dial calibrations in order to gain a further order of measurement accuracy. Whilst this may be acceptable when comparing a meter reading with a subsequent one, such accuracy is invalid when comparing with another meter, for manufacturing tolerances are such that even when new, few if any meters are accurate to that degree.

The normal standard in the UK for good quality analogue instruments calls for an accuracy of 2.5% of full-scale indication. This means, for example, that a voltmeter with a full-scale indication (fsd) of 100 volts will be accurate to 2.5 volts. This applies equally whether the input voltage is 90 volts, at which the indication could be between 87.5 and 92.5 volts, or if the applied voltage is 10 volts, in which case the indication could be between 7.5 and 12.5 volts – a possible error of 25%. Furthermore, due to manufacturing tolerances the accuracy will not necessarily be consistent across the scale.

### Lesson 1

Here, therefore, comes the first lesson in reading meters: for reasonably accurate indications, ensure that the needle is in the upper half of the scale.

Meters intended for ac measurements almost invariably make use of a rectifier circuit to permit a moving coil movement to be used. In modern meters this will invariably be a semiconductor bridge, which will deteriorate little with age, but unfortunately many instruments used by amateurs are of indeterminate age and may make use of the old-fashioned copper oxide rectifiers — which do. Furthermore, many also incorporate inductive components in their design, which makes them frequency sensitive.

The ac ranges of most meters are calibrated with a 50Hz sinusoidal waveform and may well give wildly inaccurate readings if any other waveform or frequency is applied.

The physical position of the meter is also of importance. For example, AVO meters are designed to be used face upwards, whilst panel meters are intended for use in the vertical plane. Some are calibrated for use on ferrous and others for non-ferrous panels.

Although the errors generated from this cause are likely to be unimportant where only comparative measurements are being taken, allowance must be made when accurate quantitative measurements are necessary.

As a meter ages so its accuracy

decreases, for the magnet and hairspring will weaken, the shunt and series resistors vary in value due to the occasional inadvertent overload, which is inevitable in normal use, and the switch contacts will corrode due to the action of pollutants in the atmosphere.

### Observe with care

In addition to the inherent inaccuracies of the meter, care must also be taken in the actual observation. The meter must be viewed from directly in front of the needle otherwise parallax error may occur, and this may amount to the equivalent of one or two dial divisions.

Better quality meters have a mirror mounted below the scale so that, by aligning the needle with its reflection, the correct viewing position can be verified.

Digital meters also suffer from inherent inaccuracy and, with age, corrosion and deterioration of internal components.

It is, perhaps, inevitable that as even a relatively inexpensive digital meter will indicate to 0.1% many users will believe that it is accurate to that degree, but in practice only the more expensive instruments are accurate to even one tenth of that and most are worse. Furthermore, almost invariably the accuracy is quoted as plus or minus one count, which means that if the last digit displayed is, for example, five, the true figure is just as likely to be four or six!

From the foregoing it may be thought that it is impossible to trust any meter but, in fact, once the limitations of metering are realised, far more consistent results are possible.

More accurate readings can also be ensured by checking the meter calibration whenever possible, such as when a colleague purchases a new high grade meter. Compare indications from a number of different voltage and current sources, note the differences on an adhesive label and attach to your own meter for future reference.

### Use and abuse

Apart from the inherent inaccuracies in meters, even greater errors can arise from their method of use. With the exception of electrostatic voltmeters, all draw some power, no matter how small, from the circuit to which they are connected. Analogue meters are worse than digital meters in this respect, for sufficient power must be drawn to energise the movement. Nevertheless even the low power consumed by digital meters may be sufficient to cause misleading indications in very low power circuits.

As an example of this, consider the case of a simple transistor voltage amplifier which is fed from a 13.5V supply via a 6k8 resistor in the collector circuit.

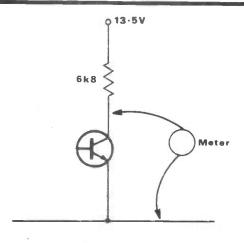


Fig 1 Measuring collector voltage. Straightforward enough? Don't you believe it!

In these circumstances the collector voltage would be about 6.8V.

In the extreme case, consider the effect if the collector voltage was measured by an old AVO Model 7, which has a resistance of 5000 ohms on its 10 volt range. During measurement this resistance would be in parallel with the transistor and the power necessary to energise the movement would pull the voltage on the collector down to about 4 volts.

If the same circuit was measured by an AVO 8, whose resistance on the 10 volt range is 200,000 ohms, the effect would

be less and the indicated voltage would be about 6.6 volts.

If, in turn, the AVO 8 was replaced by a digital instrument with an impedance of 10 megohms or more the error due to loading of the circuit would be far less, although it would still be present, and the indication, all other factors being equal, would be very close to the correct figure.

This must not be taken as an argument that digital meters are invariably superior to analogue instruments, for in other circumstances the latter can give far more useful indications than the former. The most important lesson to be learned from this example is that the application of test equipment always affects the circuit under examination and that allowance must be made for this whenever such tests are made.

## And finally . . .

The final major source of measurement error is when, although the meter readings may be accurate, external factors cause the indications to be misinterpreted.

The most common example of this in the amateur station is the measurement of voltage standing wave\_ratio (VSWR) and the effect of feeder loss.

Supposing, for the sake of example, that an amateur had been unwise enough to feed an aerial with a length of inferior feeder with a loss of 6dB and that the aerial was incorrectly dimensioned and

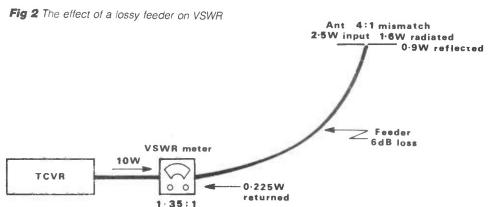


Fig 3 The effect of an ATU on VSWR. Although losses on HF due to VSWR are likely to be low the ATU still performs a useful function, for many solid-state tranceivers perform far more efficiently when accurately loaded

1.75:1
VSWR

Aerial
matching
unit

Feeder
to antenna

itself gave a mismatch of 4:1.

If his transmitter was giving an output of 10 watts, due to the feeder loss only 2.5 watts would reach the aerial. Due to the 4:1 aerial mismatch, 36% of the power reaching the aerial would be reflected, ie 0.9 watts. This in turn would be attenuated by 6dB on its return journey, and by the time it reached the transmitter its level would be 0.225 watts. If a VSWR meter was fitted adjacent to the transmitter, in this situation it would indicate a VSWR of about 1.35 to 1.

At this VSWR, and being unaware of the extent of the feeder loss, the unfortunate amateur would believe that he had a good aerial installation with an excellent radiation efficiency.

### **Experience tells**

The VSWR meter can also give misleading indications on HF for a different reason. I have often heard less experienced amateurs (and others who should know better) say that their aerial had a poor VSWR, but by using a Bloggs antenna tuner the VSWR is now tuned out.

Nothing could be further from the truth. In practice, the VSWR meter is normally fitted between transmitter and ATU, and what the antenna tuner has achieved is to match the impedance presented by the aerial and feeder system to the output of the transmitter so that the transmitter 'sees' the correct impedance. The standing waves which were present on the feeder line before will still be there and will remain until the antenna is correctly matched to the feeder

### Where lies the fault?

In each of these cases the VSWR meter was giving a perfectly correct indication, but because the user did not realise the implications of the measurement the conclusions drawn were totally misleading.

Although I have given two examples of misleading VSWR indications, this could apply equally to almost every other type of measurement.

So far I have mainly dealt with normal panel and test meters, but the same considerations also apply to all other equipment. Some, notably RF power meters, are notorious for their inaccuracy, with few bettering 10%. Others, such as RF signal generators, can give inaccurate output levels if terminated with the wrong impedance.

For most amateur purposes absolute accuracy is not essential, for provided that consistent results can be obtained much valuable work can be achieved. Whenever possible, comparison checks should be performed between similar types of equipment.

For example, I possess three signal generators which between them cover all frequencies between audio and 450MHz. Where the ranges overlap their output levels have been compared, and although there is no way of knowing the absolute accuracy, consistent measurements can nevertheless be obtained right across the spectrum.

Similarly, I have four test meters: an AVO 7; an AVO 8; a Heathkit VVM; and a home-built meter. Although each will show a slightly different reading on a given input, these differences are known and can be allowed for when accurate measurements are necessary.

### A pinch of salt

The moral of this article is not that meter readings cannot be believed, but that when a reading has been taken consideration must be given to the accuracy of the reading, the effect of the meter upon the circuit and the possible influence of outside factors on the conclusions drawn from the measure-REW ment.

## **GUIDE TO UTILITY STATIONS 1987** SEE WHAT YOU CAN HEAR . . . WITH RADIO DATABASE INTERNATIONAL **NEW 1987 EDITION NOW IN STOCK**



Turn on your radio, open your RADIO DATABASE INTERNATIONAL . . and your set to conquer the world of shortwave fistening

This new, expanded 1987 edition of **RADIO DATABASE INTERNATIONAL** features the world's most up-to-date Worldscan schedules presented in clear, easy-to-read graphics in handy frequency order. It's all world radio and it's all there at a glance without page-turning or thumbing through text.

convenient frequency order from 2 to 26 MHz, RADIO DATABASE INTERNATIONAL displays station names, locations, frequencies, operating times, languages, jamming, intended reception areas and transmitter powers. It's all in one place, all at a glance. What were formerly separate International and Tropical Editions are now combined into one great book.

And there's more RDI has added a number of new features and articles designed to help you make the most of your listening moments. Additionally – by popular request – major stations have been listed alphabetically, by country, with quick-access schedules

The **1987 RADIO DATABASE INTERNATIONAL** also features a hard-hitting Buyer's Guide with ratings of dozens of models sold throughout the world. **RDI** veteran team of award-winning reviewers provides you with the world's most trusted advice on radios from portables to high-performance receivers

With your radio and you RDI, you'll be ready to enjoy the wide world of shortwave listening as you never

Price £12.50 + £1 post & packing in UK & Eire. Overseas: £6 airmail or £2 sea mail worldwide.



- \* Lists 14.817 frequencies
- \* 1,759 Frequencies
- \* 4,593 RTTY Stations
- \* 2.931 Callsigns
- \* NEW 1987 EDITION NOW IN STOCK

Tune into the world's Utility Stations such as airlines, commercial, shipping, military. Met with the just published 1987 edition of Guide to Utility Stations A massive 14,817 frequencies from 0-30 MHz including RTTY, CW, SSB, AMTOR, FAX, STOR, VFT, etc., giving full details of each station. That's not all! There are chapters on O-codes, Z-codes, SIMPO reporting. Met stations, 3 maps and much more. All stations have been monitored making this book (485 pages) the most comprehensive and accurate.

Price £19.95 plus £1.65 p&p UK & Eire Overseas £2.45 by sea £7.25 airmail worldwide

OTHER RADIO BOOKS

COMMUNICATION SATELLITES New expanded 2nd edir Russian, US satellites plus much more. £13.25 + £1.55 p&p covers Ham, weather, navigation, DBS.

A TV-DEXers Hand book. New edition for on TV-DXing price £5.95 p&p FREE

AIR TRAFFIC RADIO New edition. Guide to UK air traffic VHF & UHF frequencies. £2.25 + 35p p&p RADIO HACKER'S CODEBOOK Decoding codes and cyphers with home computers. £9.95 + 65p p&p.

Two or more book Post & Packing FREE (UK and Eire only) ASK FOR OUR NEW FREE 1987 CATALOGUE OF all BOOKS Delivery normally from stock within 14 days



INTERBOOKS RED 20, Stanley, Perth PH1 4QQ, Scotland Tel: (0738) 828575 & (073883) 708

## **STAMFORD ELECTRONICS**

3½'' 8 OHM 2W Speaker - **65p**, 1¾'' 15 OHM 100mW Speaker -32p, 5mm Red Leds - 10 for 70p, 12 Way Barrier Strip - 30p, Vero 2 x 24 Way Edge Connector - £1.50, Burgess Microswitches - 30p, 2N1595 1A 50v Thyristor - 10 for 40p, 50-0-50μA Meter - £1.25, Printer Tape O.K. for Creed 75, 54, 444 etc. – 90p, Chassis with 100KHZ Crystal & 4 valves ex Ministry – £3.85 (p&p £1.25), BNC 75 OHM Plugs (Crimp) – **50p**, BNC 75 OHM Socket (Crimp) – **50p**, Plastic Box 3½" x 1¾" x 1" – **65p**, Plastic Box 6" x 3¼ x 1¾" – **90p** (p&p £1.00), IN4001 Diodes - 10 for 20p, 50v 1 Amp Diodes - 10 for 15p, Asstd. Polyester Caps - 10 for 20p, Miniature Motors 1.5 volts - 30p, 28 Way Tag Strips - 30p.

Resistor Kits: Carbon Film - 1/4w 5%. 10 ea. E12 values 10HM -10M (850 pieces) - £5.95. Metal Oxide - ¼w 1%. 10 ea. E12 values 10 OHM - 1M (510 pieces) £9.50. CMOS 4001B, 4002B, 4007UB, 4011B, 4012B, 4023B, 4069B, 4078B - 10 Asstd. for £1.50. Transistors: BFR90 - 80p, BFR91 - 95p.

Mosfets: 3SK88 - 68p, BF960 - 65p, BF961 - 65p, BF963 - 65p, BF966 - 72p.

Electrolytics: Radial 100MF 10v, 22MF 16, 100MF 16v - 10 Asstd. for 50p. Radial 220MF 16v, 470MF 40v, Axial 100MF 40v - 10 Asstd. for 65p.

Variable Power Supply with LM317T Reg. 2-20v 1.5A with info -£3.95 (p&p £1.00).

Metal P.C.B. Pillars with screws - 10 for 20p, Pack of Asstd. dia. Heat Shrink Sleeving - £1.45.

Stockists of: Resistors, Capacitors, Diodes, Intergrated Circuits, Transistors, Wire, Connetors, Switches, Keyboards, Relays, Indicators, Solder & Irons, Transformers, Hardware, boxes, Books.

Please add £1.00 p&p unless otherwise stated

## STAMFORD ELECTRONICS



219-221 Old Street, Ashton-U-Lyne, Lancs OL6 7SR Tel: 061-344 0517



## LOGIC

## CIRCUITS

## The first instalment of a series from D Stewart

Most digital systems are based on two-state devices, since it is easy to design a switch which is either open or closed, *Figure 1*, giving an output when it is closed and no output when it is open. These two states can be called, for want of anything better, '1' and '0' respectively.

In practice two kinds of semiconductor are used to implement such switches. One is the transistor-transistor logic (TTL) and the other the metal oxide semiconductor (MOS). The difference between these two devices is that TTL operates off a 5 volt supply and a logical '1' output is anything above 2 volts, with a logical '0' anything below 0.8V. MOS operates from supplies of 3V to 15V and a logical '1' is obtained when the output is lifted above 70% of the supply voltage, while logic '0' is below 30% of supply.

Systems based on two states are called binary systems and the digits '0' and '1' are known as binary digits, abbreviated to bits. As you've guessed, this system can count only up to 2 and would therefore seem to be rather limited. However, there is nothing to stop us from stacking switches to give the required output. Figure 2 shows three switches which can count up to seven as shown by Table 1; the number 7 is obtained when all three switches are closed.

To count to decimal 7 we need three switches. Four switches will enable us to count to  $2^4 = 16$ , five switches to  $2^5 = 32$  and so on.

Log1c circuits are used extensively in computers and particularly in control engineering to control factory processes. For instance, we may be manufacturing something which requires various ingredients, and referring to Figure 3 we could have an AND gate and an OR gate.

When either of the signals A or B is present at the OR gate, there is an output voltage X which opens the hopper to drop material into the melting pot. But the AND gate operates only if there are signals C and D, and the voltage Y opens another hopper. Since these gates control logical operations, they are called logic gates.

### **AND** gates

Let us not concern ourselves with circuits at the moment but only examine the symbols. The symbols for a two-input AND gate appear in *Figure 4*. The British Standards symbol is *4i*, but manufacturers still use the other two.

Table 2 is called a truth table since it verifies the truth of Figure 4, ie for all combinations of the input the output is proved, and we can see there is an output only when there is a voltage on both inputs (since this is an AND gate).

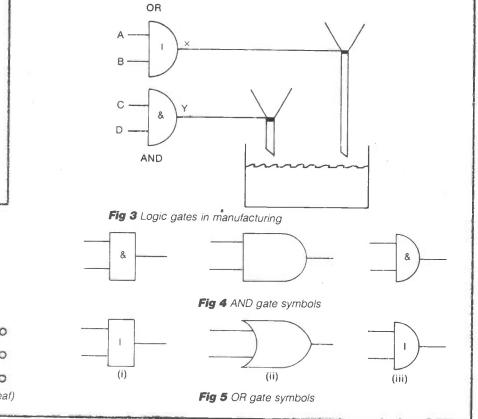
Using Boolean algebra, a two-input AND gate can be described as A.B = S, ie A and B equals S.

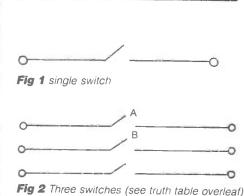
## **OR** gates

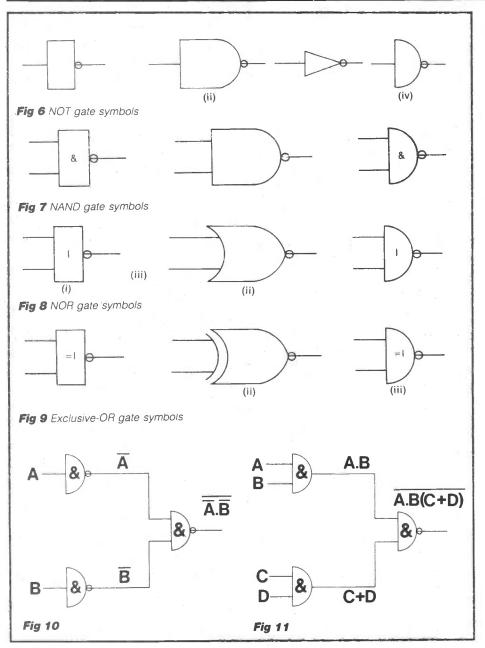
This is another important logical operation and the symbols are shown in *Figure 5*. Once again *5i* is the British Standards symbol. The truth table for two inputs is given in *Table 3*, and there is an output when there is a voltage on either of the inputs. This would also be true for any number of inputs – a voltage on any one of them would produce an output. In Boolean algebra this is expressed A+B = S. The use of the plus sign is unfortunate since it implies 'and', but here it stands for 'or', ie A or B equals S.

## **Inverter or NOT gates**

In many logical operations it is necessary to invert an output from one stage of circuitry before feeding it to the next stage, ie change a '1' to a '0' or a '0' to a '1'. The symbol for an inverter is shown in Figure 6, and 6i is the BS symbol. Note that it has only one input and the inverse is expressed with a bar above it, ie if we feed S in we get  $\overline{S}$  out, as seen in Table 4.







**NAND** gates

This is an abbrevation of NOT AND and therefore the output of such a gate will be the exact opposite of an AND gate, as can be seen in *Table 5*. The symbols are shown in *Figure 7* and the Boolean expression is A.B. = S, ie not (A and B) equals S. The expression below the bar is assumed to be in brackets and must be evaluated before being inverted.

**NOR** gates

The NOR operation is an abbreviation of NOT OR so once again the output will be the opposite of that for an OR gate, as in *Table 6*. The symbols are given in *Figure 8* and the Boolean expression is  $\overline{A+B}=S$ . Once again the expression under the bar is to be evaluated first and then inverted.  $\overline{A+B}$  is not the same as  $\overline{A+B}$ . Similarly for the NAND expres-

sion,  $\overline{A.B}$  is not the same as  $\overline{A.B}$ . These can easily be proved by means of truth tables:

| A | В  | A.B | A.B | A  | В | Ā | B | A.B |
|---|----|-----|-----|----|---|---|---|-----|
| 0 | 0  | 0   | . 1 | 0  | 0 | 1 | 1 | 1   |
| 0 | -1 | Ó   | 1   | 0  | 1 | 1 | 0 | 0   |
| 1 | 0  | 0   | 1   | 1  | 0 | 0 | 1 | 0   |
| 1 | 1  | . 1 | .0  | :1 | 1 | 0 | 0 | 0   |

Since A and B can have only one of two values (0 or 1), we can summarise the rules for Boolean arithmetic from the above tables: 0.0=0, 0.1 or 1.0=0, 1.1=1. These are the rules for an AND gate. The rules for an OR gate are 0+0=0, 0+1 or 1+0=1, 1+1=1 (not 2!).

By comparing *Tables 5* and 6 it can be seen that one is the inverse of the other. Therefore any logic requirement can be designed using either NAND gates only or NOR gates only, and if the final output

is of the wrong polarity then we just use one more gate as an inverter. This is the principle of duality, ie one form is the mirror image of the other.

## **Exclusive-OR**

This is an important logic function and is used in random generators and in error-checking data streams. The truth table is given in *Table 7* and the symbols in *Figure 9*. It gets its name from the fact that it excludes the case where both inputs are 1, and in Boolean algebra the expression is written  $A \oplus B = S$ . The two switches that operate the light on the stairs follow the exclusive-OR logic, ie either switch will operate the light but not both together.

Boolean algebra

Very often when designing a whole string of logic requirements for some complex function like opening and closing hoppers in a factory process, controlling traffic lights at crossroads, working out priority commands for a lift in an office block etc, one arrives at a complex expression, say:

$$\overline{A} \cdot \overline{B} \cdot \overline{C} \cdot \overline{D} + A \cdot \overline{B} \cdot \overline{C} \cdot D + A \cdot B \cdot \overline{C} \cdot D = S$$

Before implementing this in terms of hardware it may be possible to reduce the expression, hence saving hardware. Even if it is not reduced it will still work, but why implement a complex expression when a simpler one will do? In order to reduce the expression one must know the rules below:

| no raido bolow.                              |      |
|--|------|
| A.1 = A                                      | (1)  |
| A.0 = 0                                      | (2)  |
| A+1 = 1                                      | (3)  |
| A+O = A                                      | (4)  |
| $\mathbf{A} \cdot \overline{\mathbf{A}} = 0$ | (5)  |
| $A + \overline{A} = 1$                       | (6)  |
| A+A = A                                      | (7)  |
| $\mathbf{A} \cdot \mathbf{A} = \mathbf{A}$   | (8)  |
| $\overline{\overline{A}} = A$                | (9)  |
| $A \cdot B = B \cdot A$                      | (10) |
| A+B = B+A                                    | (11) |
| A+A. B = A                                   | (12) |
| $A_{\bullet}(A+B) = A$                       | (13) |
| $A + \overline{A} \cdot B = A + B$           | (14) |
| A. (B+C)= A. B+A. C                          | (15) |
| $A+B \cdot C = (A+B) \cdot (A+C)$            | (16) |
| A.B.C = (A.B).C = A.(B.C)                    | (17) |
| A+B+C+ = A.B.C                               | (18) |
| A.B.C = A+P+C+                               | (19) |

(18 and 19 are known as de Morgan's Theorem)

Some of the above need explaining. Remembering that the quantities A,B,C etc can have one of two values, 0 or 1, then looking at equations (1) and (4) they will equal 0 if A is 0 and 1 if A is 1.

Similarly the other equations up to (8) illustrate the logic operations AND and OR we discussed earlier. Equation (9) merely says that if we invert a quantity twice we get the original quantity, and equation (17) implies that we can operate on any of the two quantities first before association with the third.

Any of the above equations can be proved by means of a truth table, and by far the most useful is de Morgan's Theorem which is used to convert NOR into NAND and OR into AND and vice yersa. Let us prove that  $\overline{A.B} = \overline{A} + \overline{B}$ .

| Α | B.  | A.B | A.B | A | В | Ā      | B | $\overline{A} + \overline{B}$ |
|---|-----|-----|-----|---|---|--------|---|-------------------------------|
|   |     |     | 1   |   |   |        |   |                               |
| 0 | 1   | 0   | 1   | 0 | 1 | 1      | O | 1                             |
| 1 | 0   | 0   | 1   | 1 | 0 | 0      | 1 | 1                             |
| 1 | 1 . | . 1 | Ó   | 1 | 7 | $\cap$ | 0 |                               |

Comparing the final column of each table, we can see that one does indeed equal the other. So if we have only NAND gates and we need to implement the OR function A+B=S we simply invert it twice, which does not change the function. Then we apply de Morgan's Theorem to  $\overline{A}+\overline{B}$  to give

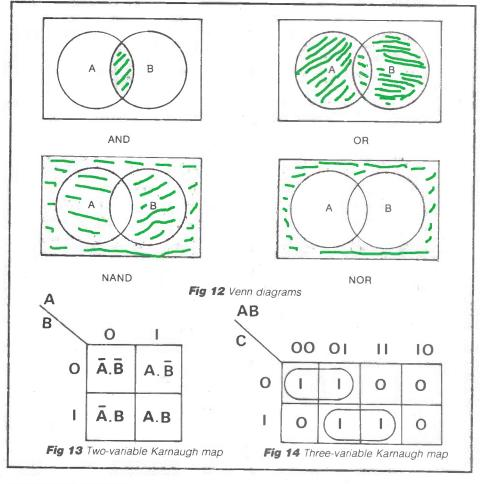
$$\overline{A}.\overline{B}=S$$

which is then implemented as in Figure 10.

Just as we have built a circuit to obtain a required output, we can do the reverse. Given a circuit we can derive the output just by starting at the left (the inputs) and writing the outputs at each successive gate until we reach the final output. Given a circuit as in *Figure 11* we pencil in the output of each gate, and this can extend to any size of circuit except that the expression will get more complex at each stage.

### Venn diagrams

To explain the concepts of the combinational logical OR, AND etc, Venn diagrams were invented, and some of the more common ones are given in *Figure 12*. These are fine for two variables, but what happens if there are three or four variables? The shading and colouring of overlapping circles could get quite



complicated. Karnaugh maps could simplify matters.

### Karnaugh maps

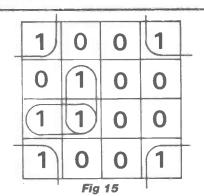
These are used to simplify Boolean expressions, and there is no need to understand how they work in order to use them. All we need is a few simple rules on how to group the variables. A map representing two variables is shown in *Figure 13* and it can be seen that each square represents a unique combination of the variables.

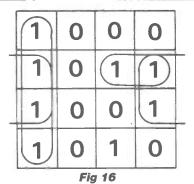
A three-variable Karnaugh map is shown in Figure 14, and those inputs

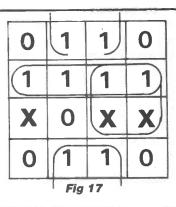
producing an output are marked with a '1', the others are all '0'. A layman will state his requirements to an engineer in the form of a truth table, ie for certain inputs an output is required. The engineer then uses Boolean algebra or a Karnaugh map to simplify the expression by grouping all the 1s with the following rules in mind:

- $\hfill\Box$  form the largest groups
- ☐ include all the 1s
- ☐ form the smallest number of groups☐ a 1 should not be included in more than one group unless it replaces a small group by a larger one.

| TRUTH TABLES   | A B S                            |   | A D C                             |  |
|--|----------------------------------|---|-----------------------------------|--|
| Switch states: 0=open, 1=closed  Count A B C O O O O 1 O O 1 | 0 0 0<br>0 1 0<br>1 0 0<br>1 1 1 | INPUT OUTPUT O 1 1 O Table 4                  | A B S O O 1 O 1 O O 1 O O         | A B C S 0 0 0 1 0 0 1 0                  |
| 2 0 1 0  | Table 2                          |   | Table 6                           | 0 1 1 1                                  |
| 3 0 1 1<br>4 1 0 0<br>5 1 0 1<br>6 1 1 0<br>7 1 1 1          | A B S O O O O O 1 1 1 1 1 1 1    | A B S O O 1 O D D D D D D D D D D D D D D D D | A B S O O O O 1 1 1 1 1 0 1 1 1 0 | 1 0 0 0<br>1 0 1 0<br>1 1 0 0<br>1 1 1 1 |
| Table 1  | Table 3                          | Table 5                                       | Table 7                           |  |







So, to return to Figure 14, a layman would state his requirements as in Table 8, ie an output is required when A,B and C are 0, when B only equals 1, when B and C equal 1 or when all A,B and C equal 1.

$$\overline{A}.\overline{B}.\overline{C} + \overline{A}.B.\overline{C} + \overline{A}.B.C + A.B.C = S$$

Using Boolean algebra and pairing and factorising the first two terms and last two terms, A.C (B + B) + B.C (A + A) = S

$$\overline{A}.\overline{C} + B.C = S$$

Using the Karnaugh map of Figure 14, the top grouping shows that B changes so we are not interested in B. But A

remains A and C remains C, so the group is A.C. Similarly with the bottom grouping A changes from 0 to 1 but B and C remain 1, so the bottom grouping is B.C. This gives the same simplification as using Boolean algebra.

Figure 15 shows a grouping on a fourvariable Karnaugh map. The corners are grouped together because the map is considered to fold over. Similarly with the grouping of the sides of Figure 16.

There is one other matter before we say goodbye to Karnaugh maps. These are unspecified states or 'don't care' conditions.

For instance, in a factory process one might be controlling the pressure while manufacturing a product. Suppose we want to control it between 30 pounds and 50 pounds or between A and B. The situation A and B = 1 can never arise, so it is a don't care condition which we mark with an X on a Karnaugh map. For grouping purposes an X can be treated as a 1 or a 0, so it can be treated as a 1 if it helps to increase the size of the group or reduce the number of groups. Figure 17 shows how X can be included or ignored, whichever is convenient.

Continued next month



This month we feature some fantastic bargains. Our standard range of professional quality kits and cassette decks is still expanding, along with new lines in Video heads and power supplies. Our FREE list gives details of these and many other lines.

ALL BARGAIN ITEMS INCLUDE VAT & POST.

LINSLEY-HOOD SYNCHRODYNE AM RECEIVER
World' Advanced construction system, approved by the Author, uses of souther sideos POBs in a stacked layout for total stability, ease of construction and minimal wiring. This module will form the Author, uses of an ultra high quality AMFM switched bandwidth Lune to match our 300 series amplifiers. Power supply and tuning gang will be method to the province of the province

CAR RADIO FM IF AND STEREO DECODER

Miniature PCB with 10.7MHz ceramic filters, 2-transformer ratio detector. AX010 noise suppression IC and TCA4500A advanced stereo decoder IC Only needs front end to make FM tuner or car radio Complete with circuit Incredible value at Only £1.99

STUART TAPE RECORDER CIRCUITS
Complete stereo record, replay and bias system for reel-to-reel
recorders. These circuits will give studio quality with a good reple
deck. Separate sections for record and replay give optimum
performance and allow a third head monitoring system to be used
where the deck has this fitted. Standard 250mV input and output

VFL600 VERTICAL FRONT LOADING CASSETTE MECHANISM



This latest addition to our range fulfils the need for a reasonably priced front loading cassette mechanism. This unit comes complete with stereo R/P and erase heads having standard mountings so that they may be exchanged for others in our range of heads if required. The mechanism also has a 3-digit counter, chrome operating keys, mechanical auto stop and a removeable decorative cassette door with central window and key functions marked below. Cassette door/carrier has a hydraulically damped soft eject feature. Motor is internally governed and only needs a 12v DC supply with an average current of 30mAS. Overall size 160mm wide including counter, 100mm high and 85mm deep including motor and keys. A robust and thoroughly useful deck for many purposes VFL600 Vertical Front Loading Cassette Deck.

LINSLEY-HOOD CASSETTE RECORDER CIRCUITS



Complete record and replay circuits for very high quality low noise stereo cassette recorder. Circuits are optimised for our HS16 Super Quality Sendoust Alloy Head. Switched bias and equitsation to cater for chrome and ferric tapes. Very easy to assemble on plug-in PCBs. Complete with full instructions

lete Stereo record/play kit

### HIGH QUALITY REPLACEMENT **CASSETTE HEADS**





Do your tapes lack treble? A worn head could be the problem. Fitting one of our replacement heads could restore performance to better than new! Standard mountings make fitting easy and our TCI Test Cassette helps you set the azimth sport-on. We are the importers which means you get the benefit or promine parts. Compare us with other suppliers and see! The following is a list of our most popular heads, all are suitable for use on Dolby machines and are ex-stock. The second seed that the second seed of t

Please consult our list for technical data on these and other Special Purpose Head.

MA641 Latest version Double Mono (2/2) Record/Play head replaces 25.00

SM 165 St and and Mounting 2/2 Ersee head. Compatible with above 5.00

SM 165 St and and Mounting 2/2 Ersee head. Compatible with above 5.00

C. 2.05

MA641 Tape Ersee Head. Semi double gap, high efficiency. 22.25

MA641 Metal Tape Ersee Head. Full double gap. 27.35

Please consult our list for technical data on these and other special pupose heads and MA481

HX100 Special offer stereo R/P heads
HRP373 Sendust alloy stereo combination head
HRP373 Technical specification
HXS951024 Stereo DC erase head
HQ751E 4/4 Erase compatible with HQ551

## HART TRIPLE-PURPOSE TEST CASSETTE TC1

One inexpensive test cassette enables you to set up VU level, head asimuth and tape speed. Invaluable when fitting new heads. Only £4,66 plus VAT and 50p postage.

Tape Head De-magnitiser. Handy size mains operated unit pre-build up of residual head magnetisation causing noise on playt Curved pole type for inaccessible heads.....

Send for your free copy of our LISTS. Overseas please send 2 IRCs to cover surface post of 5 IRCs for Airmail. Please add part cost of post, packing and insurance as follows:

OVERSEAS
Please send sufficient
to cover Surface or
Orders over £50 – £1.50
Air Post as required

Personal callers are always very welcome but please note that we are closed all day Saturday

24hr SALES LINE (0691) 652894

ALL PRICES EXCLUDE VAT **UNLESS STATED** 



## TX-3 RTTY / CW / ASCII TRANSCEIVE

All the features you've ever wanted in this really top class program. Previous adverts give more details but some of the facilities are:

Split-screen, type-ahead operation, receive screen unwrap, 24 large memories, real time clock, review store with output to screen or printer, callsign capture, save/load memories, review store and status, RTTY auto CR/LF, CW software filtering and much more. Uses interface or T.U. For BBC-B and CBM64 Tape £20.

### RX-4 RTTY / CW / SSTV / AMTOR RECEIVE

This is still a best-selling program and it's easy to see why. Superb performance on 4 modes, switch modes at a keypress to catch all the action. Text and picture store with output to screen, printer and tape/disc. An essential piece of software for the SWL (and a lot of licensed hams also!) **SPECTRUM** needs no hardware, **BBC-B, CBM64** and **VIC20** need interface or can use a T.U. on CW and RTTY. Tape £25.

TIFI INTERFACE operates both these programs and has 2-stage RTTY and CW filters for improved reception, and transmit outputs for MIC, PTT and KEY. Kit £15 (assembled PCB + cables and connectors) or ready-made £25 in a box with all connections, inc. MIC plug for transmit. Extra MIC leads for extra rigs £3 each.

Our **MORSE TUTOR**, already well known for its ease of use and very effective operation, has now been **much improved with extra features** you have asked for. Comprehensive facilities for teaching the characters by sound, possibility of having 'difficult' characters sent more often, the addition of common punctuation marks to the vocabulary and 40 pre-recorded plain language texts for the run up to the test. All the old features are still there, also, to make this the easiest, fastest way to learn morse.

For BBC-B, ELECTRON, CBM64, VIC20, SPECTRUM. Tape £6.

Also programs for LOCATOR £7, LOGBOOK £8 and RAE MATHS £9.

All BBC and CBM64 programs are available on disc at £2 extra.

Prices include VAT and p&p, 1st Class inland, airmail overseas, normally by return. Eire, C.I, BFPO deduct 13%.

## technical software

VISA

Fron, Upper Llandwrog, Caernarfon LL54 7RF. Tel 0286 881886



| Resistors 0.25watt, 5%, E12 values<br>Caps .01, .015, .022, .033, .047, .068, .1  | 60.03               |  |
|---|---------------------|--|
| Elec Caps 1/63, 4.7/16, 10/16, 100/16   | 00.03               |  |
| Eprom 27256 – 2, 12.5 Vprog   | 09.83               |  |
| Eprom 27128-25 £3.25  | Ram 6264L P-15£2.95 |  |
| 555 timer   | 741 op-amp          |  |
| 25 way D plug   | 25 way socket       |  |
| 25 way D plastic shell  | 98.03               |  |
| Centronics 36 pin plug  | £2.30               |  |
| DIN plugs or skt's 5, 6, 7 pin (5 off)  | £1.00               |  |
| LED's 5mm red, green, amber (10 off)  |                     |  |
| FOCE distance of the control of the |                     |  |
| Epson MX-RX-SX 80 Printer ribbon  | £0.43<br>£2.60      |  |
| All prices inc P & P, p   | ease add VAT @ 15%  |  |

**T-systems Ltd** 

Tel 0689 22196

The Signal Cabin, 61 High Street Orpington, Kent, BR6 OJF

## d. c. electronics 34 THE PLATTERS, RAINHAM, KENT MES ODJ

£ PACKS All components are professional grade, £ PACKS brand new with manufacturer's marking & guarantee.

ALL PACKS ONLY £1 EACH

200 1/4w resistors mixed values (max 5, your choice)

- 50 1/2w resistors mixed values (max 5, your choice)
- 40 IN4148 computer diodes
- 20 IN4001 IA power diodes
- 10 BC182 NPN transistor
- 10 BC212 PNP transistor
- 30 Ceramic plate capacitor 180-1200pF
- 10 Min electrolytic capacitor 47-470uF

SPECIFY VALUE

This is only a small selection - send SAE for full list. Mail order only, cash, PO or cheque with order. Add 60p p&p. Prices incl VAT

## The Archer Z80 SBC

The SDS ARCHER – The Z80 based single board computer chosen by professionals and OEM users.

★ Top quality board with 4 parallel and 2 serial ports, counter-timers, power-fail interrupt, watchdog timer, EPROM & battery backed RAM.

★ OPTIONS: on board power supply, smart case, ROMable BASIC, Debug Monitor, wide range of I/O & memory extension cards.

from £185 + VAT.


## The Bowman 68000 SBC

The SDS BOWMAN — The 68000 based single board computer for advanced high speed applications.

★ Extended double Eurocard with 2 parallel & 2 serial ports, battery backed CMOS RAM, EPROM, 2 counter-timers, watchdog timer, powerfail interrupt, & an optional zero wait state half megabyte D-RAM.

★ Extended width versions with on board power supply and case.

from £295 + VAT.





## Sherwood Data Systems Ltd

Sherwood House, The Avenue, Farnham Common, Slough SL2 3JX. Tel. 02814-5067

## The Amateurs Pro

## 1. IC-2E. 2 metre FM Handportable.

1.5 watts with standard nicad pack. Thumbwheel frequency entry.

## 2. IC-MICRO 2E. 2 metre FM Handportable.

1.5 watts with standard pack. 2.5 watts possible. Toggle switch frequency entry, LCD display, 10 memories.

## 3. IC-02E. 2 metre FM Handportable.

2.5 watts with standard nicad pack, 5 watts from 13.8 volts DC. LCD display, keypad frequency entry, 10 memories, scanning

## 4. IC-28E. 2 metre FM Mobile

25 watts, 21 memories, scanning.

## 5. IC-27E. 2 metre FM Mobile.

25 watts, 9 memories, scanning.

## 6. IC-290D. 2 metre Multimode mobile.

25 watts, 5 memories, scanning.

## 7. IC-275E. 2 metre Base station.

Multimode operation. 25 watts power output. New DDS system, 99 memories, high sensitivity and dynamic range. Ideal for PACKET and AMTOR

## 8. IC-271E. 2 metre Base station.

Multimode, 10 or 25 watt models IC-271H 100 watt model also available, 32 memories, scanning.

## 9. IC-3200E. Dual-band FM Mobile.

2 metre and 70 cm operation. 25 watt on both bands, 10 memories, scanning.

## 10. IC-SP3.

External base-station loudspeaker, 8 ohms.

## 11. IC-1271E. 23 cm Base station.

10 watt power output 1240MHz-1300MHz Multimode operation, 32 memories, scanning.

## 12. IC-PS55. External power supply.

Styled to match IC-735. 20 amprating


## 13. IC-735. HF Transceiver.

Amateur bands 160-10 metres, general coverage receiver from 100 kHz to 30 MHz CW/SSB/AM FM modes 100 watt power output, 12 memories.

## 14. IC-AT150. Automatic antenna tuner.

Styled to match IC-735 100 watt power rating

## 15. IC-GC5. Station world clock.




## 16. IC-AH2a. HF Mobile antenna tuner.

IC-AH2b mobile whip and mount also available. Fully automatic when used with IC-735 HF transceiver

## 17. IC-505. 6 metre Portable or Base station.


50-54 MHz, CW/SSB/FM (optional). 10 watt power output from 13.8 volts.



## ofessional Friend.

## COM

d System



19. IC-12E. 23 cm. FM Handportable.

1260-1300 MHz, 1 watt with standard nicad pack. Keypad frequency entry, LCD display, 10 memories, scanning.

## 20. IC-04E. 70 cm. FM Handportable.

2.5 watts with standard nicad pack, 5 watts possible.
Keypad frequency entry, LCD display, 10 memories, scanning.

## 21. IC-4E. 70 cm. FM Handportable.

2.5 watts with standard nicad pack. Thumbwheel frequency entry.

## 22. IC-48E. 70 cm. FM Mobile.

25 watt. 21 memories, scanning

## 23. IC-47E. 70 cm. FM Mobile.

25 watt. 9 memories. scanning.

## 24. IC-490E. 70 cm. Multimode Mobile.

10 watt power output 5 memories, scanning

## 25. IC-PS30. System power supply.

25 amp. rating fully protected. Up to 4 ICOM units may be connected.

## 26. IC-471E. 70 cm. Base station.

Multimode. 25 watts power output. IC-471H 75 watt model also available. 32 memories. scanning

## 27. IC-R71E. 70 cm. Base Receiver.

100 kHz-30 MHz CW/SSB/AM

RTTY/FM (optional). Direct frequency entry. 32 memories, scanning. Remote control option. 12 volt DC. option.

## 28. IC-AT100. Automatic antenna tuner.

100 watt power rating Also available is IC-AT500 with 500 watt rating Autoband switching with ICOM HF transceivers

## 29. IC-751A. HF Transceiver.

Amateur bands 160-10 metres. General coverage receiver from 100 kHz to 30 MHz. CW/ SSB/AM/RTTY/FM modes. 100 watt power output, 32 memories.

## 30. IC-2KL. HF 500 watt Linear amplifer.

Automatic band switching with ICOM HF transceivers. 2KLPS power supply is required. Solid state broadband tuning.


## 31. IC-2KLPS. AC. Power supply.

For use with IC-2KL. Regulated voltage of 40 volts DC. and metered current of 25 amps.

## 32. IC-R7000. VHF/UHF Continuous coverage receiver.

25 MHz-2000 MHz. FM/AM/ SSB modes. Direct frequency entry 99 memories, scanning, remote control option.





# Biofeedback/Lie detector Kit

Consists of:

PRINTED CIRCUIT BOARD COMPONENTS FULL INSTRUCTIONS

Send only £1 to cover packing and postage. Please make cheques or postal orders payable to PGC. If you send coins, please sellotape them to a piece of card to prevent them from bursting through the envelope.

Only one kit per application. Offer applies only while stocks last.

## DON'T MISS YOUR CHANCE!

Send NOW to: PGC, Craigo Farm Trellech Road Tintern Gwent

## Complete Parts Sets for Top Projects

## MAINS CONDITIONER

FEATURED IN ETI SEPTEMBER 1986

**MATCH BOX** 

**AMPLIFIERS** 

20W Single IC parts set £6.50 50W Bridge Amplifier parts set £8.90

It is asionishing how many people buy or build lop-flight hi-fi equipment, and then connect it to a noisy, spiky mains supply Rather connect it to a noisy, spiky mains supply Rather like buying a Ferrari and trying to run if on paraffin, you might think Expecting crystal clear sound, the poor music enthusiast ends up with a muddy, confused mush, and feels that he has somehow been cheated. Is this pit if 1. My music centre sounded just as good!

The domestic mains supply is indied with RF interference noise, transient spikes, and goodness knows what else Computers crash radios pop and crackle, tape recordings are spoiled and hi-fi sounds noise with the solution is so simple? The ETI mains conditioner is the lowest cost subgrade you will ever buy, and probably the most effective you will ever buy, and probably the most effective you will ever buy, and probably the most effective you will ever buy, and probably the most effective you will ever buy, and probably the most effective you will ever buy, and probably the most effective you.

ETI MAINS CONDITIONER PARTS SET ONLY £4.60! \*Note: the toroid and VOR supplied are superior to the types specified in the article

L165V Power Amplifier IC, with data, £3.90

### DWELL METER FEATURED IN ETI. JANUARY 1987

TACHOMETER AND

MOTORISTS QUIZ

gear'
Do you
All Fit a 2500 Pie-in-ear in car stereo with digital flexiwooders and 24-band ramification?
Boy a set of flutly doe and sticker saying. My other
car is a Macarom?
Gwe you'cur ar in part exchange for a milk float invalid
car is a Macarom?
The combined tachometer and dwell meter parts set
contains case with battery compartments printed circuit
board all components, switches plud, socket and test
leads: battery connector, full instructions. The answer to
the quiz by the way, is er Buy a bright red Lotus Espril

TACHOMETER AND DWELL METER PARTS SET £12.90 (with terminals for external meter)

## £16.40 (with self contained meter)

Consists of LM2917 IC, special printed circuit board and detailed instructions with data and circuits for eight

LM2917 Experimenter Set £5.80

## MAINS CONTROLLER

FEATURED IN ETI. JANUARY 1987

MAINS CONTROLLER PARTS

## **POWERFUL AIR IONISER**

FEATURED IN ETI. JULY 1986

avel been describe as intamins of the air by the health magazines, and have been credited with everything from curing hay fever and asthma to improved to inspect

curring hay rever and sashma to improving concentration and putting an end to insomnia. Although some of the claims may be exaggerated, there is no doubt that ionised air is much cleaner and purer, and seems much more invigorating.

league and pure: and seems much more invigorating that and pure: and seems much more invigorating that the DIRECT ION ioniser caused a great deat of excitement when it appeared as a constructional project in ETI. At last, an ioniser that was comparable with Obetter than? I commercial products, was reliable, good to build and fun! Apart from the senous applications some of the suggested experiments were outrageous?

We can supply a matched set of paris, fully approved by the designer, to outld this unque project. The set includes a roller inned printed circuit board. The set includes a roller inned printed circuit board for the lester According to one custod with the party of the tester According to one custod even the party about a third of the price of the individual components.

Instructions are included

DIRECT ION PARTS SET £9.50



Our best selling ioniser kit is now available with an elegant white case

WHITE IONISER PARTS SET ONLY £9.80!

## LM2917 **EXPERIMENTER SET**

## RUGGED **PLASTIC** CASE.

ONLY £1 35!

pecialist

Orders should be sent to Specialist Semiconductors Orders should be sent to Specialist Semiconductors at the address below including 60p towards postage and packing. Please allow up to 14 days for delivery. There is no telephone service at the moment, but all letters or requests for lists will be answered (at top speed if you send SAE!)



# DATA FILE . . .

opto-electronics can be regarded as including any devices that produce an electrically-induced optical (visible or invisible light) output or an optically-induced electrical output, and the electronic techniques and circuitry used for controlling such devices. Opto-electronics is obviously a fairly large subject; in this edition of 'The File' we present a brief survey of some of these devices and techniques.

The best known types of 'light-generating' opto-electric devices are the ordinary tungsten filament lamp, the LED (light-emitting diode), the multi-segment LED array and the 'neon' or gas-discharge lamp; other types of light generator include the cathode ray tube and the laser. An associated device is the liquid crystal display (LCD), which does not in fact generate light but produces variations in the intensity of reflected ambient light.

Light-sensitive devices include photodiodes and phototransistors (which have opto-sensitive conductivity), LDRs or 'light-sensitive resistors' (which have opto-sensitive resistivity), and so-called 'solar' or 'photo-voltaic' cells (which are opto-sensitive voltage generators). Some specialist devices such as opto-isolators and opto-reflectors combine both light-generating and light-sensitive units in a single package.

Opto-electronic devices have many practical applications. They can be used to generate a wide variety of stationary or moving visual displays. They can be used to give an automatic switching or alarm action in the presence or absence of a visible or invisible light source, or to give a similar action when a person or object moves within range of a generated light source. They can be used to give remote control action via an infrared light generator and a remotely placed detector. In some applications, fibre-optic cables can be used to form a low loss closed-circuit connecting link between a code-modulated light generator and a matching remotely placed light-sensitive device, thus forming an interference-free data link.

#### Filament lamps

The simple filament lamp or 'light bulb' is the best known type of light generator. It is widely used in the home, the car and in industry, can be powered from either ac or dc voltage sources, and uses the standard circuit symbol of Figure 1a. It usually consists of a coil of tungsten wire (the filament) suspended within an evacuated glass envelope and connected to the outside world via a pair of metal terminals; the filament runs white hot when connected to a suitable external voltage, thus generating a bright white light.

The filament lamp has two notable characteristics. One of these is that its resistance varies with filament tempera-

## Ray Marston presents a brief survey of modern opto-electronic devices and techniques

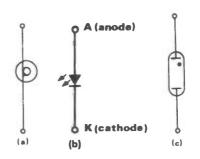


Fig 1 Symbols representing a filament lamp, LED and neon lamp

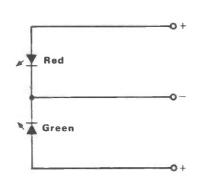


Fig 3 Tri-colour LED showing red, green or yellow (both LEDs on)

ture. Thus the resistance of a 12V 12W lamp is 12 ohms when the filament is operating at its normal 'white' heat, but is only 3 ohms when the filament is cold. This 4:1 resistance variation is typical of all filament lamps, and causes them to have switch-on 'inrush' current values about four times greater than the normal 'running' values.

The other notable feature of the filament lamp is that is has a fairly long thermal time constant, so that power has to be applied to (or removed from) the filament for a significant time (tens or hundreds of milliseconds) before it has any appreciable effect on light output. This characteristic enables the device to be powered from either ac or dc voltage sources, and enables the lamp brightness to be varied by using highly efficient switched-mode 'pulsing' techniques.

#### **Light-emitting diodes**

Another well-known type of light-generating device is the light-emitting diode, or LED. Figure 1b shows the standard circuit symbol of this solid-state device, which has electrical characteristics similar to those of a normal diode, ie it passes current in one direction and blocks it in the other, but emits light when biased in the forward direction. Standard types of LED emit a red coloured light, but other types are

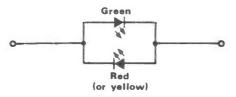


Fig 2 Bi-colour LED showing red or green

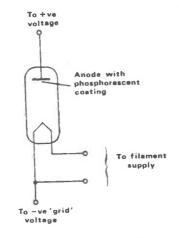


Fig 4 Basic construction of a fluorescent display device

available that emit orange, yellow, green, or infra-red types of light (and blue now, with an SiC diode from Siemens – Ed).

LEDs require typical forward operating voltages of about 2 volts and forward currents of 10 to 20mA. They are widely available in single-LED packages, but are also available in multi-LED styles. 2-LED packages housing a pair of red and green LEDs are, for example, available in either 'bi-colour' or 'tri-colour' forms, as shown in *Figures 2* and 3. In the bi-colour device only one LED can be illuminated at a time, so the device emits either red or green, but in the tri-colour device both LEDs can be illuminated at the same time, generating a yellow colour in addition to red and green.

Multi-LED packages are also available in 'bargraph' form, in  $5\times7$  dot matrix form, and in 7-segment 'display' form.

In use, the operating current of an LED must be limited to a safe value; this can be achieved via a series resistor connected to either the anode or the cathode. Note that LEDs have very short opto-electric response times, and can easily be used to transmit coded 'remote control' light signals etc.

#### **Neon lamps**

Neon 'gas discharge' lamps can also be used as light-generating devices. They comprise neon gas and a pair of electrodes housed in a glass envelope.

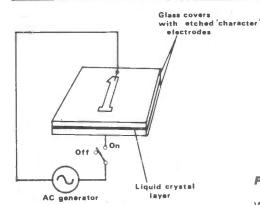


Fig 5 Basic structure of an LCD

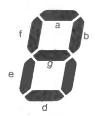


Fig 6 Form and notations of a 7-segment display

| DISPLAY |   | SEGMENTS ( V = ON) |   |   |   | DISPLAY | SEGMENTS ( V = ON) |         |    |   |   |   |   |   |   |
|---------|---|--------------------|---|---|---|---------|--------------------|---------|----|---|---|---|---|---|---|
| DISPLAT | 9 | 1                  | 8 | đ | С | b       | 8                  | DISPLAT | 9  | f |   | đ | С | b |   |
| 8       | V | V                  | V | V | V | V       | V                  | 0       |    | V | V | V | V | V | V |
| 9       | V | V                  |   |   | V | V       | V                  | 7       |    |   |   |   | V | V |   |
| R       | V | V                  | V |   | V | V       | V                  | 2       | V. |   | V | V |   | V | V |
| Ь       | V | V                  | V | V | V |         |                    | 3       | V  |   |   | V | V | V | V |
| [       |   | V                  | V | V |   |         | V                  | 4       | V  | V |   |   | V | V |   |
| d       | V |                    | V | V | V | V       |                    | 5       | V  | V |   | V | V |   | V |
| Ε       | V | V                  | V | V |   |         | V                  | 8       | V  | V | V | V | V |   | V |
| F       | V | V                  | V |   |   |         | V                  | 7       |    |   |   |   | V | V | V |

Fig 7 Truth table for 7-segment display

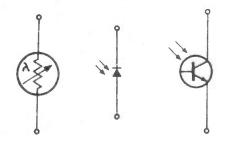


Fig 8 Symbols for LDR, photodiode and phototransistor

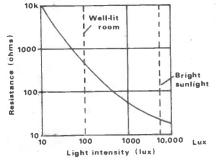


Fig 9 Typical photo-resistive graph of an LDR with a 10mm face

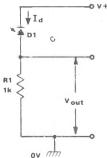


Fig 10 Basic photodiode circuit

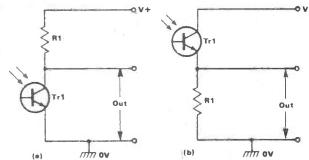


Fig 11 Alternative phototransistor configurations

When a suitably high 'striking' voltage is applied to the electrodes the gas becomes conductive, producing a red glow on the electrodes; if the voltage is further increased the glow spreads through the neon gas.

In use, a resistor is wired in series with the neon lamp so that the neon voltage self-limits to slightly above the 'striking' value. Figure 1c shows the symbol for the neon lamp, which can be powered from either an ac or dc voltage.

Fluorescent displays

Another type of light-generating device is the fluorescent or phosphorescent dlsplay, which is shown in basic form in Figure 4. Here, an incandescent filament (typically using a 2 volt supply) acts as a source of free electrons, which can be accelerated into a phosphorcoated anode via a suitable grid-to-anode voltage (typically about 24 volts), thus generating a visible green or blue flourescent glow. This type of device is available in 7-segment display form.

Liquid crystal displays

The four basic types of opto-electric display devices that we have just looked at inevitably consume substantial electrical power, since they actually generate light. Liquid crystal displays (LCDs), on the other hand, are used to reflect existing ambient light, and can thus operate with negligible power consumption. Figure 5 illustrates the basic structure of an LCD device designed to display either a blank or the digit '1'.

The display device consists of a very thin layer of liquid crystal sandwiched between two glass covers which have the transparent character '1' etched onto them in the form of an externally-available pair of electrodes. Normally the liquid crystal molecules are randomly aligned, and the complete unit appears as a simple ('blank') block of transparent glass.

When an ac voltage (usually 40-100Hz) is applied across the '1'-shaped electrodes the molecules within the intervening layer of liquid crystal become agitated, taking up a mirror-like optical density that vividly reflects the character '1' from any existing ambient light

source. The device reverts to its 'blank' state when the ac excitation voltage is removed.

In reality, the etched character shape (or shapes) of an LCD device can take any desired form, and in practice they are most widely used in the form of 7-segment displays. Note that LCDs are voltage-operated devices, and consume near-zero quiescent power.

7-segment displays

A very common requirement in modern electronics is that of displaying alphanumeric characters; digital watches, pocket calculators and digital instruments are all examples of devices that use such displays. The best known display of this type is the so-called '7-segment' display; it comprises seven independently-accessible photo-electric segments (eg LED, LCD, gasdischarge, flourescent, or filament-type segments) arranged in the form shown in Figure 6.

The segments are conventionally notated from 'a' to 'g' in the manner shown in the diagram, and it is possible to make them display any numeral from '0' to '9' or alphabetic character from 'A' to 'F' (in a mixture of upper and lower case letters) by activating these segments in various combinations, as shown in the truth table of *Figure 7*. A wide variety of digital IC types are available for providing suitably decoded driving signals for 7-segment displays.

#### **Photo-detectors**

Photo-detectors are devices that provide a change in electrical characteristics in the presence of a change in 'light' input. The best known of these devices are the LDR (light-dependent resistor), the photodiode and the phototransistor, and Figure 8 shows the symbols for these three devices.

The LDR is also known as a cadmium sulphide (CdS) photocell; it is a passive device that simply changes its electrical resistance in the presence of external light. Figure 9 shows the typical photoresistive graph that applies to an LDR with a face diameter of about 10mm.

A photodiode is a normal silicon diode that is either mounted in a transluscent case or has its semiconductor junction

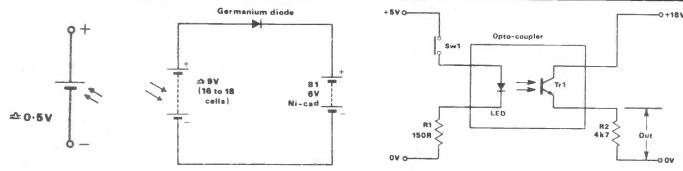


Fig 12 A single solar cell

Fig 13 Charging a nicad using a solar panel

Fig 14 Basic opto-coupler circuit

mounted beneath an optical lens. If any silicon diode junction is reverse biased in the circuit of *Figure 10*, its reverse current value will depend on the amount of illumination on the junction face, being near-zero under dark conditions and tens or hundreds of nA under bright conditions.

Similarly a phototransistor is a normal silicon transistor with a photo-visible junction. It has a far greater sensitivity than the photodiode, and can be made to act as a sensitive light-to-voltage converter by wiring it in either of the configurations shown in Figure 11.

#### Solar cells

So-called 'solar' cells are actually photo-voltaic units that convert light directly into electrical energy. Figure 12 shows the symbol used to represent a single solar cell.

An individual solar cell generates an open circuit voltage of about 500mV (depending on light intensity) when active. Individual cells can be connected in series to increase the available terminal voltage, or in parallel to increase available output current; banks of cells manufactured ready-wired in either of these ways are known as solar panels. Figure 13 shows how a bank of 16 to 18 cells can be used to auto-charge a 6 volt nicad battery via a germanium diode.

The available output current of a solar cell depends on the light intensity, on cell efficiency (typically only a few per cent), and on the size of the active area of the cell face. Note that available sea level light energy is typically in the range 0.5kW to 2kW per square metre on a bright sunny day, so there is plenty of free' energy waiting to be converted!

#### **Opto-couplers**

An opto-coupler is a device containing an infra-red LED and a matching phototransistor, mounted close together (optically coupled) within a light-excluding package, as shown in the basic circuit of Figure 14. Here S1 is normally open, so zero current flows through the LED; Tr1 is thus in darkness and also passes zero current, so zero output voltage appears across R2. When S1 is closed, however, current flows through the LED via R1, thus illuminating Tr1 and causing it to

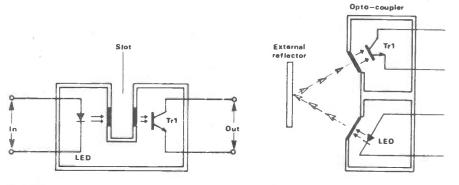


Fig 15 Slotted opto-coupler

Fig 16 Reflective opto-coupler

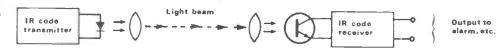


Fig 17 Simple light-beam alarm

generate an R2 output voltage. The R2 output voltage can thus be controlled via the R1 input current, even though R1 and R2 are fully isolated electrically.

In practice, the device can be used to opto-couple either digital or analogue signals, and can provide hundreds or thousands of volts of isolation between the input and output circuits.

Figures 15 and 16 show two useful variants of the basic opto-coupler. The first of these is the 'slotted' opto-coupler, which has a slot moulded into the package between the LED and Tr1. The slot houses transparent windows so that the LED light can normally freely reach the face of Tr1 but can be interrupted or blocked via an opaque object placed within the slot. The slotted opto-coupler can thus be used as an object detector.

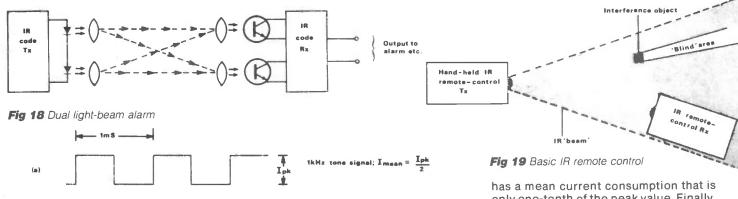
The second device is the 'reflective' opto-coupler. Here the photo-active faces of the LED and Tr1 both point outwards (via transparent windows) towards an imaginary point that is roughly 5mm beyond each window, so that the LED light can only reach Tr1 via a reflective surface that is placed at or near this point. This device can thus also be used as an external-object detector.

#### **Light-beam systems**

One of the most important applications of the infra-red LED/phototransistor combination is in the making of 'light beam' systems, which can include light-beam alarms, infra-red remote control systems, and (with the aid of fibre-optic cables) infra-red data links. The basic principles of these systems are illustrated in *Figures 17* to 21.

Figure 17 shows the basic operating principle of the simple light-beam alarm. Here the transmitter feeds a coded signal (usually a fixed-tone square wave) into an infra-red LED, which has its output focused into a 'beam' that is aimed at a matching infra-red phototransistor mounted on the remotely placed receiver. The circuit action is such that when the light-beam is operating the receiver output is normally off but automatically activates an external alarm, counter, or relay if the beam is interrupted by a person, animal or object. This type of system can have an effective 'detection'range of up to 30 metres.

The above system works on the pinpoint 'line-of-sight' principle, and can be activated by any 'bigger-than-a-pin' object that enters the line of sight between the transmitter and receiver



(b)

ImS burst of 10kHz

Ipk

Ipk

Tone-burst system; Imean = Ipk

10

Fig 20 Basic types of IR-beam code waveform

- 100 m S

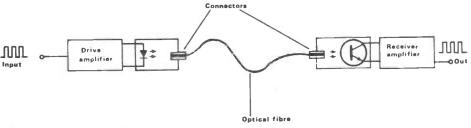


Fig 21 Basic fibre-optic link

lenses. Thus a weakness of this system is that it can be falsely triggered by a fly or moth (for example) entering the beam or landing on one of the lenses. The dual light-beam system of *Figure 18* does not suffer from this defect.

The Figure 18 system is basically similar to that already described, but transmits the infra-red beam via two series-connected LEDs that are normally spaced about 75mm apart, and receives the beam via two parallel-connected phototransistors that are also spaced 75mm apart. Thus each phototransistor can detect the beam from either LED.

The receiver will not activate if one or other of the beams is broken, but only if both beams are broken simultaneously, and this will normally only occur if a large (greater than 75mm) object is placed within the composite 'beam'.

Figure 19 illustrates the operating principle of an infra-red remote control system. Here the hand-held unit transmits a broad beam of coded infra-red light, and can remotely control a receiver that is placed anywhere within the active

area of this beam. Note that the transmitter and receiver do not need to be pointed directly at each other to effect operation, but *must* be in 'line-of-sight' contact; also note that an object placed within the beam can create a 'blind' area in which line-of-sight contact cannot exist.

#### Code waveforms

Infra-red LEDs and phototransistors are very fast-acting devices. Consequently the effective range of an infra-red 'beam' system is determined by the peak current fed into the transmitting LED, rather than by the mean transmitting current. These are important points to note when designing beam code waveforms, as illustrated in *Figure 20*.

The simplest type of 'code' waveform is the fixed-tone square wave signal, as shown in *Figure 20a*. Here the mean transmitting current is half the peak value, so this system is not very efficient. Better efficiency is shown by the 'pulse' system of *Figure 20b*, which transmits a 100µs pulse once every 1100µs and thus

has a mean current consumption that is only one-tenth of the peak value. Finally, the most efficient system of all is the tone-burst system (Figure 20c) which, in the example shown, consumes a mean current that is only one two-hundredth of the peak value. Note that this latter system transmits a 1ms 'sample' burst of 10kHz tone once every 100ms (eg ten times per second), and is used mainly in light-beam 'intruder detecting' systems.

Most multi-channel remote control systems use a fairly complex beam coding system in which a number of 'bits' of data are sequentially transmitted within a repeating 'frame', which also repeats many times per second. Thus in each frame the first bit may contain data for channel 1, the second for channel 2, the third for channel 3, and so on. 32-channel infra-red remote-control systems are readily available.

#### **Fibre-optics**

Fibre-optic cables can, in very simple terms, be regarded as flexible 'light pipes' that can efficiently carry modulated or unmodulated 'light' signals from one point to another (even if the journey involves bends and loops) with little signal loss and complete immunity from electromagnetic interference.

The simplest application of such cables is in distributing the visible light of a single source to many different 'pinpoint' locations, as in (for example) a vehicle's instrument panel. In this instance the cables need no special treatment, and can simply be cut to length with a sharp knife. In more complex applications, such as the coded data link of *Figure 21*, the cable needs to be united with the light source and the distribution point via special connectors in order to cut down signal losses.

Two distinct types of fibre-optic cable are in common use. One of these is an inexpensive type made from polymer cable; it is easily cut, ideally suited for use with visible red light, and is best suited to short distance applications (up to ten metres). It gives a maximum attenuation of 200dB per kilometre of cable. The other type of cable uses a glass fibre construction; it is expensive and difficult to cut, but can efficiently handle infra-red signals and exhibits a typical transmission loss of only 5dB/km.

FFBRUARY 1987

The AOR series of scanners, the AR2001 and 2002, have proved immensely popular, and in my own humble view the 2002 is probably the best all-round scanner you can buy at the price. The addition of what's called an RC-Pack brings either of these machines under computer control and adds a whole new dimension to scanning.

First, though, a look at the two scanners themselves. The 2001 was the first receiver to appear on the market that allowed 'no-gaps' coverage from 25 to 550MHz. It also scored over some of its earlier competitors in that far fewer spurii appeared across its tuning range.

The 2002 (which also appears as the Regency MX8000) is a revamped version with the addition of an 800 to 1300MHz tuning range, a bargraph S-meter, proper keypad buttons and a manual tuning knob. Interestingly the case is exactly the same shape and size as its predecessor. Either machine offers 20 memory channels and each channel can be individually programmed for mode and delay.

#### Tapping into the micro

The optional computer interface certainly is not much to look at; a plain grey box with an LED power light and a push-on/push-off switch. It comes with a short length of ribbon cable terminated in IDC plugs which connect directly to a socket on the back of the AR2002.

In the case of the AR2001 an additional adaptor is required and connecting up is slightly more complicated. The set has to be opened up and the plug carrying the keyboard connection has to be disconnected from the main PCB. This means that the AR2001 can then only be used under computer control. There is no such drawback with the 2002 as switching the RC-Pack on automatically puts the scanner under computer control.

On the rear apron of the RC-Pack is a 25-way D socket which provides a standard RS232 connection (8-bit, no parity, 1 stop bit) to the computer which can either control the scanner directly under constant control or can act as a dumb terminal just to get the RC-Pack programmed. Baud rates are set within the RC-Pack using DIP switches. The factory-set rate is 9600 baud but this can be changed to 4800 or 2400.

The pack contains its own 8-bit CPU and non-volatile memory (capacitor style power cell that will retain memory for around a month without power applied). Using the internal software a host of additional facilities are available. Now 50 memory channels can be used and notes can be written to identify the frequency user; these appear on screen when a signal is received. Additionally 10 banks of search ranges can be set up and recalled at any time.

#### **Additional features**

Preset step rates for searches on the set are limited to hops of 5, 12.5 and 25 kilohertz, but under computer control virtually any step rate from 100Hz upwards can be programmed. During

# **AOR'S BIG BROTHER**

## or SCANNERS UNDER COMPUTER CONTROL

A review by Peter Rouse GUIDKD



search sequences the plus and minus keys on the computer (assuming they generate standard ASCII codes) can be used for up/down tuning at a nominal 70 millisecond step rate (this can be altered).

It is interesting to note that under computer control it is also possible to search outside the specified limits of the receiver. The frequency can be set to anything below 25MHz, but performance tails off sharply around 10MHz. The highest limit is 1355MHz. It is not possible to program frequencies between 550 and 800MHz (TV frequencies). Naturally reception of stations between 10 and 25MHz is far from perfect because of the relatively wide bandwidth of the IF filters in the set.

When it comes to scanning proper, a range of features is available which includes as many priority channels as you want and the ability to set the rate at which they are checked. Delay on scan channels is adjustable from 1-127 seconds.


#### Software

So far my own experiments have been conducted solely with a BBC-B computer. On receiving the RC-Pack my first problem was to find a suitable 25-way plug to hook it to the RS432 terminal on the Beeb, as one is not supplied. Fortunately I had one, plus a suitable Domino DIN plug for the computer, and a few minutes with a soldering iron meant I was able to plug the pack to the Beeb.

With the RC-Pack switched on the AR2002 went dead and just the time showed. I booted up the only communication software I had, Mini Office II, selected 9600 baud from the available rates and then typed in 'EC', the command that 'kick-starts' the interface.

The system fired up perfectly. I will not go into detail on how things work from then on as it is simply a question of using a few new commands or following prompts. A 'Help' facility fires up a description of all the available commands.

Once frequencies have been program-



```
5 REM COPYRIGHT PETER ROUSE 1986
10 REM *** PROGRAMME 1 ***
20 REM AOR 2001/2002 RC-PACK DUMB TERMINAL
40 REM RUN THEN TYPE 'EC RETURN'
50 REM BBC CAN BREAK AND RETURN TO NORMAL
60 REM PROGRAMMING AFTER SETTING RC PACK
70 CLS
80 *FX7,7
90 *FX8,7
100 *FX3,7
110 PRINT"RS 14"
120 *FX2.2
130 X=INKEY(1): IF X=-1THEN 170
140 *FX3.7
150 VDU X
160 *FX3.0
170 *FX2,1
180 *FX3.0
190 X=INKEY(1):IFX=-1THEN120
200 VDU X
210 IFX=10 THEN VDU X
220 GOTO 120
```

```
5 REM *** PROGRAMME 2 ***
       COPYRIGHT PETER ROUSE 1986
10 REM
20 REM
         2002/2001 KEYBOARD/TAPE CONTROL
30 CLS
40 MODE1
50 COLOUR 1
60 *FX7,7
70 *FX8,7
80 T=0
90 *FX3,7
100 PRINT"RS 14"
110 *FX2.2
120 X=INKEY(1): IF X=-1THEN 160
130 *FX3,7
140 VDU X
150 *FX3,0
160 *FX2,1
170 #EX3.0
180 X=INKEY(1):IFX>0 THEN250
190 IFT<20 THEN 280
   *FX137,0
200
210 IFX=-1THEN110
220 VDU X
230 IFX=10 THEN VOU X
240 GOTO 110
250 *FX137.1
260 T=0
270 GOTO220
280 T=T+1
290 GOTO210
```

med into the memory channels, and such things as priorities and delays have been set, then the computer's break key can be hit. The scanner will carry on working and the computer can be returned to normal usage or even switched off.

Having used a commercial communications package to try out the equipment, I decided to develop a simple basic program to do the job (it was a bit tedious having to set up the various options and protocols on the Mini Office II package).

#### **Practical programs**

Program 1 is about the simplest possible software you can use to get the computer to act as a dumb terminal. It is fractionally slower than a proper communications program in machine code but in practice this does not cause any drawbacks.

The program automatically sets the response time between the RC-Pack and computer and once 'run' you just type in 'EC' followed by return. 'EC' will not appear on screen but that is perfectly normal. The RC-Pack is then in 'Echo' mode and will start to write to the screen. The only point to watch is that if the RC-Pack has already been used with faster software it may not respond properly at first. Try giving it a slower response speed such as 'RS 50' and then re-run the software.

That simple program will allow full programming of the RC-Pack, and again once the scanner is under way the Beeb can be returned to normal usage. The beauty of this program is that the thousands of duffers like myself who cannot program in machine code can now start adding a few extras.

Program 2 is a slightly modified version that simply uses the internal cassette switching relay of the Beeb to turn a tape recorder on when a signal is received. This idea could be taken a stage further by using a stereo cassette deck so that



The screen format when used with standard communications software

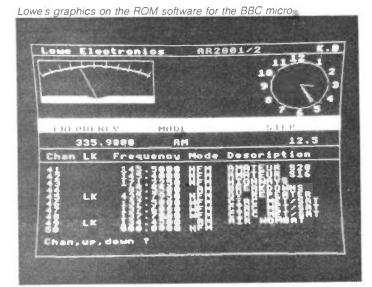
audio is recorded on one track and screen information is stored as a file on the other track. This obviously allows the scanner to be left unattended and later playback will show who was transmitting what and on which frequency. Used in search mode it also allows new stations to be found.

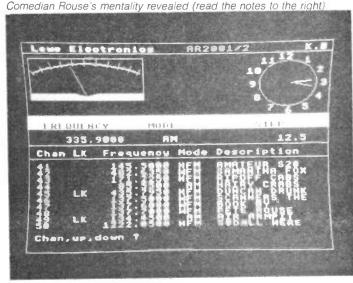
Having said all that, do note the laws concerning recording of transmissions.

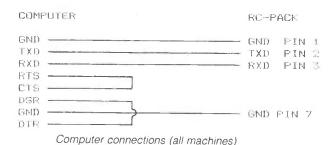
#### **Commercial programs**

There is only one program specifically designed for the AOR RC-Pack, and that is supplied as a plug-in ROM by Lowe Electronics, who are the importers of this equipment. It is much faster to use than a conventional communications package and bypasses much of the internal software of the RC-Pack, so giving more control to the Beeb. Once memory channels have been selected these are stored on disc (channels stored in the non-volatile memory of the RC-Pack remain unaffected by use of the Lowe program) and the various functions are assigned to the programmable keys on the computer (keystrip provided).

A pleasing colour graphic display provides a clock and a mock-up of a conventional moving-coil type S-meter. The ROM is accompanied by a tape which contains an instruction file and a sample program of what can be done to







provide extra features. These include tape recorder switching and hard copy log on a printer of the details and time of signals received.

The program is written in assembly language and a detailed description is included of what is doing what, so those with the necessary programming skills can start adding their own features.

#### Other computers

Any computer which either has or can have added to it an RS232 interface can be used with the RC-Pack, it is simply a matter of using communications software which has selectable baud rates. Many computers such as the Dragon 64, Sinclair QL etc have suitable ports, and their handbooks give details on how to receive and send via them. It should not be difficult to develop suitable basic programs along the lines of the one shown here for the BBC B.

#### **Conclusions**

First the moans. There is a bug in the internal software of the RC-Pack which manifests itself as one of the information lines being overwritten on the screen and then reappearing in the wrong place. It does not affect the performance, but it is annoying and on a piece of equipment as expensive as this it should not happen.

The command to kill delay is supposed to be 'DL X' which in fact has no effect whatsoever, and it is necessary to use 'DL 1' and put up with a 1 second delay as minimum.

AOR provide no information at all on what order the data is sent back and forth nor on how to use the RC-Pack in any way other than with the computer acting as a keyboard. The result is that it will be difficult for someone with only average programming abilities to write software that does away with such things as the unnecessary refreshing of the entire screen every time a signal is received. Without some better means of control, setting up the RC-Pack is rather tedious as instructions have to be entered one at a time with a complete screen refresh sequence between each one.

Many scanner users, I suspect, will find little benefit in paying a fairly hefty price for the additional features contained solely within the control box. It therefore seems likely that the set-up will appeal to two groups of scanner users, the first

being those scanner buffs who want to be able to do such things as auto-log, and the second being those people like myself who are compulsive fiddlers.

I must confess to having had hours of fun finding out what I could and could not do with the computer hooked to the scanner. I suspect I have only just scratched the surface and hours more fun are in store as I play around with different programs.

#### **Practical problems**

Nearly all home micros generate dreadful signals from their internal clocks, and the harmonics from these stretch well up into the VHF bands. The system I have been reviewing is unusable if the antenna system is anywhere near the computer, and in fact even with the aerial 10 metres away from the Beeb the squelch has to be set slightly harder than normal. The obvious answer to this is to fit the computer into an earthed metal case, and that might not be as silly as it sounds.

There is no reason why a cheap computer should not be permanently connected to the scanner. Older computers and ones that have failed commercially can often be obtained quite cheaply either second-hand or even new. I have seen MSX machines being sold new at bargain basement prices of less than thirty pounds, and according to the AOR manual these machines can be hooked directly to the RC-Pack and the computer's internal software for communications can be called up with just a few simple commands. The added advantage of all this is that you need not then tie up an expensive machine like a BBC B on a dedicated operation.

One final tip is to try earthing different items of equipment. For some strange reason I noticed that hash levels dropped when I tried jumper wires between the casings of things like the disc drives, monitor and RC-Pack; it was just a case of finding the right combination.

#### Spectrum dumb terminal software

The following program was written by Peter Stonebridge G8ZQA for the 48K Spectrum and operates via the optional ZX RS232 adaptor. Peter says it suffers a minor problem in that because the RS232 is operated directly under the control of the Spectrum's CPU it occasionally locks up. This is no major problem, as typing-in

'continue' will get the process going again.

```
3 REM AOR 2002 BY GBZQA
5 LET LINE=0
10 OPEN %4; "t"
20 OPEN 45; "t"
25 PRINT 45; "rs35"
30 GO SUB 100: REM send
40 GO SUB 200: REM receive
50 GO TO 30
100 LET K$=INKEY$
110 IF K$="" THEN RETURN
120 IF K$<>"" THEN GO SUB 500
200 LET K$=INKEY$14
210 IF K≉≔CHR$ 13 THEN LET LINE
=LINE+1: POKE 23692,255: REM to
keep scrolling
240 PRINT K$:
250 RETURN
500 IF K$="1" THEN LET K$="ML":
REM "MEMORY LIST"
510 IF K$="e" THEN LET K$="EC":
REM "ECHO ON/OFF"
520 IF K$="c" THEN LET K$="CL":
    "RESET RC TO START CONDITION"
REM
530 IF K#="s" THEN LET K#="SC":
    "SCAN"
540 IF K$="d" THEN LET K$="DL5":
REM "DELAY 5 SECONDS"
550 IF K$="p" THEN LET K$="PR":
REM PRIORITY OFF/ON"
560 IF K$="a" THEN LET K$="PA L
": REM "PASS FREQUENCY LIST"
570 IF K$="m" THEN LET K$="M":
REM "MEMORY MODE"
580 IF K$="h" THEN LET K$="SE"
1000 PRINT 65;K$;
1010 GO TO 200
```

#### **MSX** commands

According to the manual supplied with the RC-Pack, connection can be made direct to those MSX machines which have a communications port. The following commands and program lines are all that are necessary to get the set-up working.

SCREEN 0
WIDTH 39
10 CALL COMINI ("O.BN1NNNNN",9600,9600
20 CALL COMTERM ("O:")

Once you have run the above, type in 'EC' followed by return and then 'RS 5', again followed by return.

#### Much ta

I am indebted to Lowe Electronics of Matlock in Derbyshire not only for supplying equipment for review but also for much useful back-up information. Their software designer is working on new ideas for the AOR system and has already had some success with such things as a slow but effective spectrum analyser. They will make all software developments available in the future.

VAT-inclusive prices are currently £487.30 for the AOR2002, £255.63 for the RC-Pack and £10 for the BBC ROM and sample program tape. Note though that prices do not include carriage and are subject to the regular fluctuations of the pound on world currency markets.

# THE MF10 FILTER CHIP

James Dick describes an IC containing two switched capacitor filters which simplifies design and eliminates the problems of critical component values

Active filtering took a quantum leap forward with the introduction of a new chip a few years ago by National Semiconductor, the MF10. Given that amateur radio – and, indeed, many other areas of hobby interest – is very much concerned with filtering, this device should prove popular with the hobbyist as well as the professional engineer.

Nat Semi call it a 'versatile monolithic active filter building block', which may be a mouthful but sums up the MF10's abilities. It is clearly designed to replace most of the conventional op-amp based circuitry for the classical filtering functions of low-pass, high-pass, band-pass and notch. The MF10 brings with it the sort of plug-in, black box technology that

Fig 1 A typical op-amp filter design

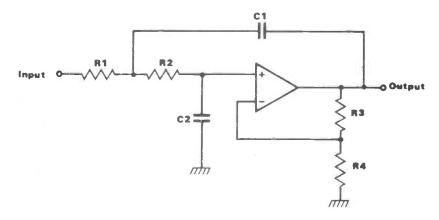
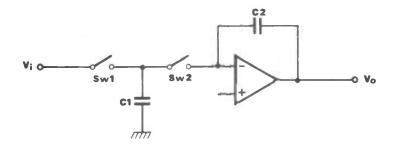


Fig 2 An outline of the swithched capacitor technique



has been available to the digital designer since TTL became widely used oh-solong-ago. The same functional building block approach has slowly spread throughout the analogue world (phase-locked loops, op-amps and voltage regulators) and is making its mark in filtering.

#### **Problem solver**

In a typical op-amp filter design (Figure 1), the accuracy of the filter's frequency characteristics depends on the accuracy and tolerance of the passive components used. The designer will frequently find him or herself using one per cent tolerance capacitors – or even tighter tolerances as the filter's frequency rises. To obtain exact filter characteristics, non-standard component values often have to be used.

The MF10 has been designed to completely eliminate critically-valued components and to reduce the component count to a minimum while still allowing the filter to be tuned, a feature which is difficult to achieve with conventional designs.

Apart from simple tuning, the MF10 may be configured to act as two second order filters or cascaded to form a single fourth order type with Butterworth, Bessel, Chebyshev or Cauer characteristics.

#### How it works

The MF10 is based around the idea that a capacitor and a couple of switches can be made to look like a resistor. Figure 2 is used to illustrate this principle. When S1 is closed, S2 is open and C1 charges up to the input voltage  $V_i$ . When the clock signal's polarity changes, S2 closes and S1 is opened and the charge on C1 is transferred by the op-amp to C2. Hence during one clock cycle a charge of C1× $V_i$  is moved from the circuit input to the opamp's inverting input.

Since current is measured as charge divided by transfer time, the equivalent current passed by the two switches is  $V_i \times C1 \times F_{c1k}$  where  $F_{c1k}$  is the clock frequency. Because we know the voltage across the two switches ( $V_i$  at one end, and the op-amp's virtual-ground level at the other) and the current passed, we can calculate that the switches and their capacitor look like a resistor with a value of  $V_i/I$  where I is the current passed. Hence the 'resistor' value is  $1/(C1 \times F_{c1k})$ .

So, by substituting 'switched capacitors' into the filter design instead of resistors, a general purpose filter may be made in which the awkward-value resistors are replaced by a digital clock signal and an on-chip capacitor.

Because a digital clock signal is easy to generate for a given frequency and stability, and the on-chip capacitor can be accurately fabricated, a solution to the filter component problem has been found.

#### **Applications**

Just to show how easy it is to design with the MF10, Figure 3 shows a simple telephony filter. The filter has a second order high-pass section set at 400Hz and a second order low-pass section set at 2kHz. Because the MF10 contains two independent sections, only one chip is required.

The discrete component values are calculated using the simple equations in the manufacturer's data sheet – a pocket calculator is optional!

The digital clock signal can be either 50 or 100 times the filter's design frequency. Since we have two filters here, two clock signals are required, one at 40kHz and the other at 200kHz. These have both to have a symmetrical duty cycle, which is why the crystal-generated signals are passed through divide-by-two flip-flops.

Another simple example is shown in Figure 4. This time it's a band-pass filter that might find a use as a morse-tone filter. By varying the input clock frequency from 50kHz to 300kHz, the filter may be tuned from 500Hz to 3kHz. Since the clock has to be varied in frequency, a simple oscillator based around a CMOS inverter chip might be used. Although fairly basic, with a stabilised supply such a simple oscillator will be quite suitable.

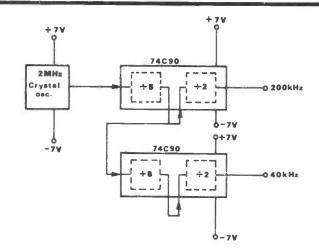
#### **Notes**

The MF10 does have its limits. The maximum clock frequency that may be used is 1.5MHz, thus limiting filtering to around 30kHz. This means that the MF10 is purely for audio applications. The Q obtainable (Q is a measure of the passband width in band-pass filters) must not exceed 300,000 divided by the passband centre frequency (in Hz). A band-pass filter centred on 5kHz should not have a Q greater than 60, for instance.

The device runs off ±7 volts and the outputs may swing to within 1 volt of either supply; output currents are limited to less than 1.5mA. A single supply of up to +14 volts may also be used, so any circuit built using an MF10 should be able to work off a mobile transceiver's PSU!

One of the more complicated limits is that aliasing must be avoided. Aliasing occurs because the switching nature of the filter effectively samples the incoming signal at the clock frequency. This produces a mixing effect which will transfer any signals near the clock frequency down into the audio band. Because the clock signal is typically many tens of kilohertz, this is unlikely to be a problem in operation but should be guarded against in circuit design.

None of the above features should detract from the ease with which the MF10 can be used. At a cost of less than £5, this excellent and exciting analogue building block is certain to be warmly welcomed by anyone designing audio filtering equipment.



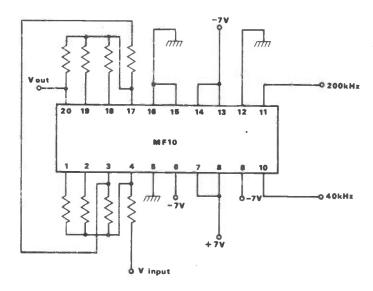
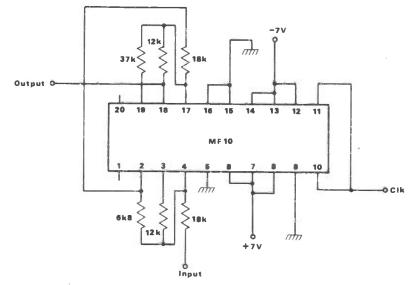


Fig 3 A simple telephony filter. Note that resistor values are dependent upon filter type (Bessel, Cauer etc) but may all be identical (say 22k) for a simple filter

Fig 4 The MF10 as a band-pass filter



Note: Clock signal derived from CMOS with a zero to +7V supply

Got a new diary? Well here's something to fill it up with, plenty of TV contests throughout the new year!

The Winter Cumulatives are for all modes (TV, that is) and all bands, from 1900 to 2359 local time each session. The dates are Thursday 8th January, Friday 16th, Saturday 24th and Sunday 1st February.

Next on the roster is the Easter Extravaganza on Tuesday 21st April. For 70cm only, it lasts from 0001 to 2359. The May Day Microwave is what's cooking on Monday 4th May (after the BATC rally at Crick—can you stand the pace?!?). Again running from 0001 to 2359, this contest is for 24cm and above.

Summer Fun comes from 1200 Saturday 21st June to 1600 the next day, and covers all bands. Next is the International ATV Contest, which we must win. For fast-scan TV on all permitted bands it runs from 1900 Saturday 12th September to 1300 on Sunday. The Autumn Vision contest is on Sunday 25th October, running from 0001 to 2359. All bands and all modes are encompassed. Finally, there is a slow-scan day on Sunday 29th November, from 0001 to 2359. Mark all these dates in your diary now: all times are local, ie BST if in force, otherwise GMT.

There are two sections in all of these contests. Section A is for all transmitting amateurs, whether transmitting vision on this occasion or not. Category B is for SWL stations who are not in direct contact with entrants to section A. The bands open to fast-scan ATVers are 70cm, 24cm, 13cm, 9cm (3.4GHz), 5cm (5.6, 5.7 and 5.8GHz), 3cm (10GHz), 1.25cm (24GHz), 0.5cm (47GHz), 0.3cm (75GHz), 0.2cm (142GHz) and 0.1cm (248GHz). Well, that's the complete list — I wonder whether we'll have any 0.1cm entries this year...

#### Contest fun?

Yes please. Contests are supposed to prove that the people who win are those with the best operating practice. Who said "Whoosh, over the top"?

Talkback is generally on two metres, with calling on 144.750 (FM) and 144.170 (SSB). These are recognised ATV calling frequencies, and 144.800 seems to be used outside Britain as well. Please try to QSY from these calling channels as soon as possible to give others a chance. The last thing we want is aggro on the air; this is supposed to be a hobby and contests ought to be stimulating and enjoyable, not a slanging match!

#### **Ignorant operators**

Talking of slanging matches (writes R&EW's own Mr Angry), there still seems to be some discontent about at least one pig-headed ATVer up north who insists on transmitting high power colour TV and 70cm. This operator lives on a hilltop, not too far from Manchester, and causes untold havoc both on the 70cm band and to neighbouring broadcast TV viewers. Apparently polite deputations have failed to make him change his ways, and he is now being reported to the Radio



## Andy Emmerson G8PTH puts you in the picture

Investigation Service. I could name his callsign here but what's the point? He has already proved what a wally he is.

Operating colour TV on 70cm is antisocial and plain illegal. I know of no amateur who has installed adequate filtering to prevent out-of-band radiation from double-sideband colour TV, and the harmonic products of the colour subcarrier extend many megahertz. Add to this recipe a non-linear power amplifier and what have you got? Wideband crud and ill-feeling for miles around from the rest of the amateur fraternity. I suppose this (so-called) amateur thinks this is clever, but it's certainly not in the 'ham spirit'. I hope he has his licence revoked!

Captain Midnight again

I feel a lot better having got that off my chest! Now let's stick with silly billies and clever dicks for a moment and wind up the story of Captain Midnight. Yes, OK, perhaps you heard he was caught but I bet you don't know how, so for the hitherto untold story read on.

Captain Midnight was the pseudonym of an American amateur who was fed up with Home Box Office's plans to scramble its satellite TV transmissions of films. Captain Midnight and several thousand other home satellite viewers had been watching these films for nothing, while HBO had not been receiving subscriptions from them. To cut out these freeloaders HBO decided to scramble its signals, and by renting out descramblers it could also collect subscriptions from the freeloaders.

This action was ruining Midnight's two and a half year old satellite business in Florida, so one night he went 'whoosh, over the top' and substituted a protest message for HBO's uplink signal. Midnight (real name John MacDougall) was caught and was fined \$5,000 by a Californian court. MacDougall said he was aware of the illegality of his action but hoped his actions would bring to public attention a problem which affected millions of Americans. In addition to the fine, Judge Howard Snyder placed MacDougall on probation for a year. The hearing lasted just 10 minutes, and the relatively lenient fine resulted from plea bargaining by MacDougall.

Fine, so far so good, but how do you trace the culprit after the event? In this case an amateur with TV knowledge was able to give the authorities some valuable assistance. For obvious reasons I cannot name the amateur in question.

Applying common sense, the uplink station had to be a teleport with the capability of beaming at the satellite and it had to be equipped with more power than HBO's own uplink. These details are known to the Federal Communications Commission, and narrowed the search down to a few sites. What clinched it was the fact that this amateur recognised the character generator used to make up Midnight's message as a Chyron 3, and this together with the other facts narrowed the hunt down to just three sites in the USA.

Identifying the culprit

But to find the culprit, how do you identify him? Well, the betting is that he's an amateur, isn't it? After all, he must have the technical knowledge and be sufficiently motivated and self-assured to try a stunt like this. Yes, and he probably has the same sort of mentality as a repeater jammer; from many years of hunting repeater jammers, our hero drew up a psychological profile of Captain Midnight. He's probably a bit of an introvert, on the short side and portly, short of funds and has a technician class licence – and a grudge. Most of all he is looking for attention.

Well, I can only take this on the word of my contact, but I'm told this profile fitted Captain Midnight to a tee, right down to the technician class licence!

Obviously there were other factors which contributed to his arrest – some reports say he was overheard by a scanner enthusiast while bragging about his achievement on a mobile phone – but every bit helped.

In case you wonder how MacDougall achieved his takeover, it was because he worked nights on a freelance job at a teleport, and this gave him the opportunity to wipe out HBO. Of course, you may well have a sneaking admiration for the guy: I think I do a bit, but rules are for the benefit of us all. Aren't they? Write in if you disagree ...

#### **More satellites**

Comex Systems are well-known for their kits enabling you to build up a complete home satellite-receive system (see the design in *R&EW* August 86), but they now also have a range of textbooks and instructional videotapes from the USA, which will help you get even more out of your set-up.

Some of the get-in-on-the-act-quick books on satellite TV are of dubious value, but the ones Paul Elliot offers are definitely not in this category. Unfortunately they are not cheap, but you get a

lot of pages for your money. You might club together with friends to get these. A brief rundown follows: the titles are selfexplanatory.

The Home Satellite TV Installation & Troubleshooting Manual (313 pages, £21); Home Satellite TV Installation videotape (PAL VHS, £26); Satellite & Cable TV Scrambling and Descrambling (257 pages, £18); Ku-Band Satellite TV (386 pages, £20); Hidden Signals on Satellite TV (234 pages, £18); World Satellite Almanac (544 pages, £20); and Descrambling Circuits (£30). These

books care virtually unobtainable elsewhere and contain invaluable information. Postage is extra and I suggest you send for an order form from Comex Systems Ltd, Unit 4, Bath Lane, Leicester LE3 5BF or ring (0533) 25084.

That's it for this month but don't miss the March copy. Lots of repeaters have been licensed and I'll set out the details

In the meantime keep an eye out for bright spells giving us a welcome lift (tropospheric!), and do send in some letters and photos for the column!

Well, we certainly had quite a good autumn as far as lifts were concerned, much better in fact than the previous year. I hope you managed to join in the activity, as I did (to some extent!). Being in the centre of the country I cannot hope to match the DX records some of the other operators were apparently breaking...

I heard that stations in the south-west were once again working Northern Ireland, and certainly Jersey was a popular destination for quite a few people. As ever, watch out for the signs: sustained high pressure, not much wind and a rapid temperature drop in the evening. Warnings on TV about foreign interference – which they gave this time – are a dead giveaway!

Phonepatching on 934

Phonepatches are a fascinating addition to a mobile radio system: a switch, which may be manually or automatically operated, can connect the base station through to a telephone line (which may be a normal public exchange line or a works internal extension). Mobile radio users who have this facility can then make and receive phone calls from their vehicle, using a normal two-way radio, just as if they had a proper car phone. Unlike cellular radio, though, it only works from your own base station, so you have to be in range for the phonepatch to work.

To make outgoing phone calls you need to fit your rig with a new microphone which incorporates a 'touchtone' keypad, similar to the ones on the new tone-dialling telephones. As well as the numbers 1 to 9 and 0, you also have buttons marked with a star and square (also known as hash or octothorp), and each of the buttons makes a particular combination of two tones when you push it.

When you need to make a phone call you hit a secret code combination. If you are in range of your base station you will now get the dial tone and you can dial (or rather tap out) your call as normal. As you are on a simplex circuit you will still have to key the mike with the PTT switch as normal and say 'over' each time you are handing the conversation to your

# NETWORK 934

Andy Emmerson G9BUP

telephone partner. It is as well to explain you are on a radiophone, too! When finished you touch the hash button and the whole thing clears down and resets.

Incoming calls are heard as a ringing tone from the base station and you hit the star (or something similar) to accept the call.


#### **Good news**

Sounds great? Yes, it is a useful facility and has been available to some business users for some years. In the States (but not here) phonepatches are legal on amateur radio, and since local calls are included in the phone rental over there lots of ham repeaters incorporate a phonepatch which all can use. Well, the good news is that phonepatches are now legal on 934MHz too, and I must admit I was quite surprised when I read that the Dept of Trade and Industry and British

Telecom had agreed to their use.

There are, of course, some conditions to be observed, and a number of disadvantages. Most obvious is the lack of privacy for your phone conversations, and the fact that lengthy phone conversations will tend to jam up the airwaves (and perhaps make you unpopular with other band users). Some devious people may even tape record your calls and analyse your secret access code — then they can make merry with calls charged to your phone bill.

The equipment described in the following, however, is effectively cheat-proof. More importantly, the equipment is not cheap: when you consider the complexity and limited demand for it, you will realise that this kind of apparatus cannot be knocked up in a back-street workshop for a couple of pounds. 934MHz rigs will also need additional circuitry to make them compatible.



If you want to switch between a beam and collinear antenna, a remote-controlled switch at the masthead will save the cost of two seperate downleads. A small switch beside the rig will then do the business for you, with LED lights to show which antenna is connected. Just one wire is needed between the switch and the masthead unit, and this is supplied with the control unit. Check-out prices at your local 934MHz dealer

ANTENNA SMITCH CONTROL

However, for business purposes the idea is a lot cheaper than cellular or other forms of radiophone, and if you need to make phone calls and don't intend to venture far from base, this would be the answer.

#### IQD is the answer

The manufacturer of this clever equipment is a company called IQD, wellknown in the telephone interconnect business. They hail from Crewkerne in the Wess Vinglun (that's what they call it in Bristol) and their address is given at the end of this article. The following is from their technical description.

The system is configured around the Cybernet Delta One transceiver. A collaborating company, CTVR Communications Ltd of Grantham, has developed scanning equipment which for transmission finds and locks onto a vacant channel. This sends a so-called sub-audible CTCSS tone which identifies the caller as legitimate (this would in fact be impossible to imitate without very special facilities). When not transmitting, the scanner tests the channels in turn until it identifies a transmission (from your base station) with the correct sub-audible signal, which it then locks onto.

The base station radio is connected to a PABX (private switchboard) or to a normal telephone line through IQD's 'Smartpatch'. This phonepatch device decodes DTMF (dual-tone multi-frequency, or touch-tone) signals, makes a connection to the exchange, and generates dialling pulses.

The Smartpatch controls the connection at all stages. Each mobile rig is fitted with an IQD Micropad microphone with touch-tone keypad, which encodes telephone number digits into DTMF tones.

#### Smartpatch in use

To initiate a call the mobile user first operates the PTT switch long enough for the transmitter to find a vacant channel and for the base station to lock onto it. He then enters an access code to obtain the dialling tone from the base station; after five seconds the dial tone is interrupted to enable the caller to dial the digits of the telephone number required.

Mobile and base station lock onto a channel so long as there is transmission in either direction; if the parties wish to change to another channel at any time they can do so by maintaining radio silence for five seconds.

#### Smart, huh?

If this appeals to you then you will need to know the price. The Smartpatch 5700 costs £989 and the Micropad 630R keypad mikes cost £48. For the price of the modified Delta One you'll have to ask CTVR. IQD Ltd is at North Street, Crewkerne, Somerset TA18 7AR. telephone (0460) 74433. CTVR Communications Ltd can be found at Unit A3, Dysart Road Industrial Estate, Grantham, Lincs, telephone (0476) 64455.

That's it for this time: try and find time to drop me a line care of the Editor with details of any DX you worked recently. I am ready to start a league table for the best DX contacts, but you'll have to stake vour claims!

Don't miss the only 934MHz column published monthly. Take out a post-free subscription using the form on page 61.




SEND FOR CATALOGUE. Trade Enquiries Welcome

STOCKPORT. CHESHIRE. 061 477 9272

45 LOWER HILLGATE, also at SHAWCLOUGH ROAD. WATERFOOT, **ROSSENDALE BB4 9JZ.** 0706 215556



#### the highest quality Hitachi Oscilloscopes the most competitive prices



Hitachi Oscilloscopes provide the quality and performance that you'd expect from such a famous name, with a newly-extended 14 model range that represents the best value for money available anywhere

V-212/222 20MHz Dual Trace V-650 60MHz Dual Timebase 20MHz Sweep Delay V-223 V-1050 100MHz Quad Trace V-1070 100MHz Four Channel (illustrated) 20MHz Mini-Portable V-1100 100MHz DMM/Counter 40MHz Dual Trace V-134 10MHz Tube Storage V-422 V-423 40MHz Sweep Delay VC-6015 10MHz Digital Storage V-509 50MHz Mini-Portable VC-6041 40MHz Digital Storage

Prices start at £299 plus vat (20MHz dual trace) including a 2yr. warranty. We hold the range in stock for immediate delivery.

For colour brochure giving specifications and prices ring (0480) 63570 Thurlby-Reltech, 46 High Street, Solihull, W. Midlands, B91 3TB.

The prices quoted in my Catalogue are below normal trade price — some at only one tenth of manufacturers quantity trade. Just send large 26p stamped addressed envelope for free copy. (OVERSEAS SEND 2 INTERNATIONAL REPLY COUPONS)

AA(HP7) 1.25 volt 500 mA ......Set of four £ ITT Mercury Wetted relay 20-60 VDC Coil. SPCo, 2A

Clear LED illuminates Red, Green or Yellow depending upon polarity/current. Oblong 5 x 2½mm Face

**SEND PAYMENT PLUS 18p SAE** 

Postal orders/cash – prompt dispatch. Cheques require 9 days from banking to clear.

10 sets of 4 + 5 sets of 2 - 15 different type/sizes).

**Crossed** postal orders and cheques – add 20p handling due to Bank's increasing 'commission' on business accounts.

Cheques drawn on Barclay's Bank not accepted. Prices you would not believe before inflation!

**BRIAN J REED** 

TRADE COMPONENTS, ESTABLISHED 30 YEARS
161 ST JOHNS HILL, CLAPHAM JUNCTION
LONDON SW11 1TQ.

Open 11am till 6.30pm Tues to Sat. Telephone 01-223 5016

| ú |  |
|---|--|
|   | Carbon Film resistors ¼W 5% E24 series 0.51R to 10MO       1p         100 off per value – 75p, even hundreds per value totalling 1000       £7.00         Metal Film resistors ¼W 10R to 1MO 5% E12 series – 2p, 1% E24 series       3p         Mixed metal/carbon film resistors ½W E24 series 1RO to 10MO       1½p         1 watt mixed metal/Carbon Film 5% E12 series 4R7 to 10 Megohms       .5p         Linear Carbon presets 100MW & ¼W 100R to 4M7       7p         Miniature polyester capacitors 250V working for vertical mounting       01, .015, .022, .033, .047, .068-4P01-5P0.15, 0.22, .0.33 & 0.47-6P       .6p   |
|   | <b>Mylar (polyester) capacitors 100V working E12 series vertical mounting</b> 1000p to 8200p – 3p. 01 to .068 – 4p. 0.1 5p. 0.12 & 0.15  |
|   | Subminiature ceramic plate capacitors 100V wkg vertical mountings. E12   |
|   | <b>series</b> 2% 1.8 pf to 47 pf – 3p. 2% 56 pf to 330 pf – 4p. 10% 390p – 4700p   |
|   | Polystyrene capacitors 63V working E12 series long axial wires           10 pf to 820 pf - 3p. 1000 pf to 10,000 pf - 4p. 12,000 pf         .5p           741 Op Amp - 20p. 555 Timer.         .22p           cmos 4001 - 20p. 4011 - 22p. 4017         .40p   |
|   | ALUMINIUM ELECTROLYTICS (Mfds/Volts)   |
|   | 1/50, 2.2/50, 4.7/50, 10/25, 10/50       5p         22/16, 22/25, 22/50, 47/16, 47/25, 47/50       6p         100/16, 100/25 7p; 100/50 12p; 100/100       14p         20/16 8p; 220/25, 220/50 10p; 470/16, 470/25       11p         1000/25 25p; 1000/35, 2200/25 35p; 4700/25       70p   |
|   | Submin, tantalum bead electrolytics (Mfds/Volts)   |
|   | 0.1/35, 0.22/35, 0.47/35, 1.0/35, 3.3/16, 4.7/16       14p         2.2/35, 4.7/25, 4.7/35, 6.8/16 15p; 10/16, 22/6       20p         33/10, 47/6, 22/16 30p; 47/10 35p; 47/16 60p; 47/35       80p   |
|   | DIODES (piv/amps)         6p           75/25mA 1N4148 2p. 800/1A 1N4006 6p. 400/3A 1N5404 14p. 115/15mA OA91         6p           100/1A 1N4002 4p. 1000/1A 1N4007 7p. 60/1.5A S1M1 5p. 100/1A bridge         25p           400/1A 1N4004 5p. 1250/1A BY127 10p. 30/45mA OA90 6p. 30/15A OA47         8p           2ener diodes E24 series 3V3 to 33V 400 mW − 8p. 1 watt         12p           Battery snaps for PP3 − 6p for PP9         12p           LE.D's 3mm. 8 5m.m. Red, Green, Yellow-10p. Grommets 3mm − 1½p, 5mm         2p           Red. flashing L.E.D.'s require 5V supply only         30p           Mains indicator neons with 220K resistor         10p           20mm fuses 100mA to 5A Q/blow 5p. A/surge 8p. Holders pc or chassis         5p           High speed pc drills 0.8, 1.0, 1.3, 1.5, 2.0m − 25p. Machines 12V dc         65.50           HELPING HANDS 6 ball joints and 2 croc clips to hold awkward jobs         £4.50           AA/HP7 Nicad rechargeable cells 80p each. Universal charger unit         £6.50           Glass reed switches wih single pole make contacts − 8p. Magnets         12p           All prices are inclusive of VAT. Postage 20p (free over £5). Lists Free. |

## THE CR SUPPLY CO

127 Chesterfield Rd, Sheffield S8 ORN

Return posting

# BI-PAK BARGAINS

| Pack<br>No  | <b>Gty</b> 300   | RESISTORS<br>Description  | Price   |
|---|--|---|---|
| VP1<br>VP2<br>VP3<br>VP4<br>VP16<br>VP112<br>VP140<br>VP181   | 300<br>300<br>200<br>200<br>50<br>1<br>50<br>100,                                  | Assorted Resistors mixed values & Types Carbon Resistors 14-12 watt pre-formed, mixed 18 watt Min Carbon Resistors mixed values 19 watt Min Carbon Resistors mixed values & types Wirewound Resistors mixed watt values Sub Resistance Box 36 values 5 ohms-1K ohms Precision Resistors 1% Tol 1 and 2 watt Resistors, assorted values  | £1.00<br>£1.00<br>£1.00<br>£1.00<br>£4.75<br>£1.00                            |
| VP5<br>VP6<br>VP8<br>VP9<br>VP10<br>VP11<br>VP12<br>VP13<br>VP15<br>VP146<br>VP180<br>VP182<br>VP192<br>VP193     | 200<br>200<br>100<br>100<br>60<br>50<br>40<br>30<br>25<br>25<br>25<br>4<br>30<br>6 | CAPACITORS Assorted Capacitors all types. Ceramic Capacitors Min, mixed values Mixed Ceramic Disc 86pl-015pl Assorted Polyester/Polystyrene Capacitors C280 Capacitors. Metal fool. mixed values Electrolytics all sorts. Electrolytics all sorts. Electrolytics all sorts. Electrolytics all sorts. Solid Tantalium Caps mixed values Solid Tantalium Caps mixed values Tantalum Bead Caps, assorted values Tantalum Bead Caps, assorted values Solid India Caps mixed values Tantalum Bead Caps, assorted values Solid India Caps mixed values Solid India Caps | £1.00<br>£1.00<br>£1.00<br>£1.00<br>£1.00<br>£1.00                            |
| VP24<br>VP25<br>VP26<br>VP27<br>VP28<br>VP57<br>VP130   | 10<br>15<br>15<br>15<br>10<br>25<br>6  | OPTOS  125 in Clear showing red LEDs Mixed shape and colours LEDs Small 125 in red LEDs Large 2 in red LEDs Rectangular 2 in red LEDs Opto Special Pack assorted, super value RED 7 Sep CC 14mm x 7 5mm RDP FND353 LED Di   | £1.00<br>£1.00<br>£1.00<br>£1.00<br>£1.00<br>£5.00<br>splay                   |
| VP131<br>VP132<br>VP133   | 4<br>5<br>6  | GREEN 7 Seg CA 6in LDP XAN6520 LED Display  | 60.00   |
| VP134<br>VP135<br>VP136<br>VP137<br>VP138<br>VP147<br>VP199<br>VP203<br>VP204<br>VP205<br>VP206<br>VP207<br>VP208 | 5<br>5<br>3<br>3<br>20<br>1<br>4<br>15<br>10<br>10<br>10                           | GREEN Overflow Sin CA, XANES30 LED Display RED7 Seq CA 3in XANOS01 LED Display DUAL RED7 Seq CA 5in CA DL 527 DPR LED Display DUAL RED7 Seq Sin CA DL 527 DPR LED Display ASSOrted LED Displays. Our mix, with date Pair Opto Coupled Modules DL 707R LED Displays CA Large Green LED L. 5mm Smäll Green LEDS. 3mm Large Green LEDS. 3mm Smäll Yellow LEDS. 3mm Smäll Yellow LEDS. 3mm Smäll Yellow LEDS. 3mm Large LEDS. 5mm Smäll Yellow LEDS. 5mm  | £2.00<br>£2.00<br>£2.00<br>£2.00<br>£5.00<br>£0.60<br>£1.00<br>£1.00<br>£1.00 |
| VP29<br>VP30<br>VP31<br>VP32<br>VP33<br>VP34  | 30<br>10<br>10<br>20<br>200<br>200<br>200  | DIDDES & SCRS Assorted volts Zeners S50mW-2W Assorted volts Zeners S0mW-2W Assorted volts Zeners 10W, coded 5A SCRS 1066 52-40W. coded 3A SCRS 1066 but to 400V. uncoded Sil Diodes like IN4148. Sil Diodes like OA200/BAX13-16   | C1 00   |

| Pek<br>No<br>VP35<br>VP49<br>VP141<br>VP142<br>VP187<br>VP194<br>VP195<br>VP196<br>VP197<br>VP198<br>VP222   | 50<br>30<br>40<br>4<br>5<br>3<br>10<br>50<br>50<br>50<br>50<br>40<br>20  | 1A IN4000 Diodes, all good, uncoded Assorted Sit Rects 1A-10A, mixed voits IN4002 Sit Rects 1A 100V, preformed pitch 40A Power Pectifiers, siticon, T048 300PV B-10 Pectifiers, 2 5MA Siticon, siticon | £1 00<br>£1 00<br>£1 00<br>£1 00<br>£1 00<br>£1 00<br>£1 00  |
|--|--|--|--|
| VP38<br>VP39<br>VP45<br>VP46<br>VP46<br>VP50<br>VP50<br>VP151<br>VP152<br>VP153<br>VP154<br>VP155<br>VP156<br>VP157<br>VP166<br>VP157<br>VP168<br>VP169<br>VP169<br>VP167<br>VP169<br>VP167<br>VP169<br>VP169<br>VP169<br>VP169<br>VP169<br>VP169<br>VP169<br>VP169<br>VP169<br>VP169<br>VP169<br>VP169<br>VP169<br>VP169<br>VP169<br>VP169<br>VP169<br>VP169<br>VP169<br>VP169<br>VP169<br>VP169<br>VP169<br>VP169<br>VP169<br>VP169<br>VP169<br>VP169<br>VP169<br>VP169<br>VP169<br>VP169<br>VP169<br>VP169<br>VP169<br>VP169<br>VP169<br>VP169<br>VP169<br>VP169<br>VP169<br>VP169<br>VP169<br>VP169<br>VP169<br>VP169<br>VP169<br>VP169<br>VP169<br>VP169<br>VP169<br>VP169<br>VP169<br>VP169<br>VP169<br>VP169<br>VP169<br>VP169<br>VP169<br>VP169<br>VP169<br>VP169<br>VP169<br>VP169<br>VP169<br>VP169<br>VP169<br>VP169<br>VP169<br>VP169<br>VP169<br>VP169<br>VP169<br>VP169<br>VP169<br>VP169<br>VP169<br>VP169<br>VP169<br>VP169<br>VP169<br>VP169<br>VP169<br>VP169<br>VP169<br>VP169<br>VP169<br>VP169<br>VP169<br>VP169<br>VP169<br>VP169<br>VP169<br>VP169<br>VP169<br>VP169<br>VP169<br>VP169<br>VP169<br>VP169<br>VP169<br>VP169<br>VP169<br>VP169<br>VP169<br>VP169<br>VP169<br>VP169<br>VP169<br>VP169<br>VP169<br>VP169<br>VP169<br>VP169<br>VP169<br>VP169<br>VP169<br>VP169<br>VP169<br>VP169<br>VP169<br>VP169<br>VP169<br>VP169<br>VP169<br>VP169<br>VP169<br>VP169<br>VP169<br>VP169<br>VP169<br>VP169<br>VP169<br>VP169<br>VP169<br>VP169<br>VP169<br>VP169<br>VP169<br>VP169<br>VP169<br>VP169<br>VP169<br>VP169<br>VP169<br>VP169<br>VP200<br>VP200<br>VP200<br>VP200<br>VP200<br>VP200<br>VP200<br>VP200<br>VP200<br>VP200<br>VP200<br>VP200<br>VP200<br>VP200<br>VP200<br>VP200<br>VP200<br>VP200<br>VP200<br>VP200<br>VP200<br>VP200<br>VP200<br>VP200<br>VP200<br>VP200<br>VP200<br>VP200<br>VP200<br>VP200<br>VP200<br>VP200<br>VP200<br>VP200<br>VP200<br>VP200<br>VP200<br>VP200<br>VP200<br>VP200<br>VP200<br>VP200<br>VP200<br>VP200<br>VP200<br>VP200<br>VP200<br>VP200<br>VP200<br>VP200<br>VP200<br>VP200<br>VP200<br>VP200<br>VP200<br>VP200<br>VP200<br>VP200<br>VP200<br>VP200<br>VP200<br>VP200<br>VP200<br>VP200<br>VP200<br>VP200<br>VP200<br>VP200<br>VP200<br>VP200<br>VP200<br>VP200<br>VP200<br>VP200<br>VP200<br>VP200<br>VP200<br>VP200<br>VP200<br>VP200<br>VP200<br>VP200<br>VP200<br>VP200<br>VP200<br>VP200<br>VP200<br>VP200<br>VP200<br>VP200<br>VP200<br>VP200<br>VP200<br>VP200<br>VP200<br>VP200<br>VP200<br>VP200<br>VP200<br>VP200<br>VP200<br>VP200<br>VP200<br>VP200<br>VP200<br>VP200<br>VP200<br>VP200<br>VP200<br>VP200<br>VP200<br>VP200<br>VP200<br>VP200<br>VP200<br>VP200<br>VP200<br>VP200<br>VP200<br>VP200<br>VP200<br>VP200<br>VP200<br>VP200<br>VP200<br>VP200<br>VP200<br>VP200<br>VP200<br>VP200<br>VP200<br>VP200<br>VP200<br>VP200<br>VP200<br>VP200<br>VP200<br>VP200<br>VP200<br>VP200<br>VP200<br>VP200<br>VP200<br>VP200<br>VP200<br>VP200<br>VP200<br>VP200<br>VP200<br>VP200<br>VP200<br>VP200<br>VP200<br>VP200<br>VP200<br>VP200<br>VP200<br>VP200<br>VP200<br>VP200<br>VP200<br>VP200<br>VP200<br>VP200<br>VP200<br>VP200<br>VP200<br>VP200<br>VP200<br>VP200<br>VP200<br>VP200<br>VP200<br>VP200<br>V | 100<br>100<br>50<br>10<br>50<br>60<br>60<br>20<br>20<br>25<br>15<br>15<br>15<br>25<br>20<br>25<br>4<br>6<br>6<br>6<br>10<br>10<br>10<br>10<br>10<br>10<br>10<br>10<br>10<br>10<br>10<br>10<br>10 | Sil Trans NPN plastic coded With data Sil Trans NPN plastic coded With data Sil Trans PNP plastic Good uncoded BC1778 PNP Transistors Good uncoded BC1778 PNP Transistors Good uncoded Plastic PNP sil Switching Trans To-18 and To-92 PNP Sil Switching Trans PNP PMP PNP PNP PNP PNP PNP PNP PNP PNP   | £3.00<br>£1.00<br>£1.00<br>£1.00<br>£1.00<br>£1.00<br>£1.00<br>£1.00<br>£1.00<br>£1.00<br>£1.00<br>£1.00<br>£1.00<br>£1.00<br>£1.00<br>£1.00<br>£1.00<br>£1.00<br>£1.00<br>£1.00<br>£1.00<br>£1.00<br>£1.00<br>£1.00<br>£1.00<br>£1.00<br>£1.00<br>£1.00<br>£1.00<br>£1.00<br>£1.00<br>£1.00 |
| VP40<br>VP41<br>VP55<br>VP59<br>VP209<br>VP210<br>VP211<br>VP212   | 40<br>40<br>10<br>20<br>12<br>10<br>10   | TTL ICs all new gates – Flip Flop – MSI Data CMOS ICs all new Data ICs 4116 memories . Assorted ICs linear, etc all coded . Assorted ICs linear, etc all coded . All CMOS CMOS CMOS CMOS CMOS CMOS CMOS CMOS   | £2.00<br>£2.00<br>£2.00  |

| Pak<br>No<br>VP213<br>VP214<br>VP215<br>VP216  | 10<br>10<br>10<br>10   | Description<br>CD40178<br>CD40588<br>741P8-pin<br>555 Timers 8-pin   | C1 50  |
|--|--|--|--|
| VP102<br>VP103   | 1  | TOOLS  13-piece Tool Set. Screwdrivers, pliers, etc  | £7.50  |
| VP104<br>VP139<br>VP217<br>VP218<br>VP219<br>VP220<br>VP221  | 1 1 1 1 1 1 1  | Ratchet Screwdriver Set. 4 blades, real value<br>Pick-Up Tool, spring loaded<br>Helping Hand. Watchmakers Screwdriver Set. 6-piece<br>Miniature Side cutters<br>Miniature Bent-nose Phers<br>Miniature Long-nose Phers   | £1.75<br>£1.75<br>£4.00<br>£1.75<br>£1.55<br>£1.55   |
| VP17<br>VP18<br>VP19<br>VP21<br>VP23<br>VP36<br>VP36<br>VP37<br>VP44<br>VP54<br>VP54<br>VP54<br>VP58<br>VP81<br>VP83<br>VP88<br>VP88<br>VP86 | 50<br>30<br>40<br>10<br>200<br>10<br>100<br>8<br>10<br>4<br>15<br>20<br>100<br>1<br>1<br>1<br>1  | Metres PVC Single Strand wire, mixed colours Metres PVC Mulfit-Strand Wire, mixed colours Metres PVC Single/Mulfi-Strand Wire Mixed colours Metres PVC Single/Mulfi-Strand Wire Assorted Switches, Silder, push, etc. Sq. inches total Copper Clad Board 40mm track Silder Pots, 100k Lin. Sq. inches total Copper Fibre Lin. Sq. inches Clade Sacried Heatsinks, 101/3/5/18/220, Assorted Heatsinks, 101/3/5/18/220, Assorted Heatsinks, 101/3/5/18/220, Assorted Fibre Lin. Sq. inches Sevent Lin. Sq. inc | £1 00<br>£1 00<br>£2 50<br>£4 00<br>£1 05<br>£4 00<br>£1 05<br>£4 00<br>£1 05<br>£4 00<br>£1 05<br>£5 0 095<br>£6 095 |
| VP87<br>VP88<br>VP89<br>VP95<br>VP96<br>VP97   | 1 1 1 1 1  | Telephone Pick-up Coil with 3 5mm Jack Plug<br>Pillow Speaker with 3 5mm Jack Plug<br>Speaker with 3 5mm Jack Plug<br>Small Plastic Vice Web is suction base<br>Signal Injector, push button operation<br>Logic Probe/Tester Supply 459-18, DTL, TTL, CM   | £1 25<br>£1 45<br>£1 00<br>£1 75<br>£2 50  |
| VP99<br>VP100<br>VP107<br>VP108<br>VP113<br>VP115<br>VP116<br>VP128<br>VP144<br>VP144<br>VP145<br>VP177<br>VP176<br>VP177                    | 1<br>1<br>1<br>1<br>1<br>1<br>1<br>1<br>1<br>1<br>1<br>1<br>1<br>1<br>3<br>0<br>3<br>5<br>3<br>0<br>1<br>5<br>3<br>3<br>3<br>3<br>3<br>3<br>3<br>3<br>3<br>3<br>3<br>3<br>3<br>3<br>3<br>3<br>3<br>3 | TECASBOTY 86 Component and Semiconductor Telephone Pick-up Co.i. with 3.5mm Jack Plug Pillow Speaker with 3.5mm Jack Plug Pillow Speaker with 3.5mm Jack Plug Metricinches Tape Small Plastic Vice with suction base Signal Injector, push button operation. Logic Prober ester Supply 4.5V-18. DTL, TTL, CM Universal Tester, with ceramic buzzer Electrical Circuit Tester for cars, electrical TV. Plezo Buzzer, miniature 12V, Co-ax Antenna Switch, 2-way Co-ax Antenna Switch, 2-way Co-ax Antenna Switch, 3-way High Pass Filter/Suppressor, CB/TV Low Pass Fil | £10.50<br>£1.00<br>£1.25<br>£1.25<br>£1.25<br>£1.25<br>£4.75<br>£0.50<br>£3.00<br>£1.00<br>£1.00<br>£1.00<br>£1.00<br>£1.00  |

BI-PAK

Send your orders to Dept RE, BI-PAK, PO BOX 6, WARE, HERTS

TERMS CASH WITH ORDER. SAME DAY DESPATCH. ACCESS. BARCLAYCARD ALSO ACCEPTED. TEL 0763-448851. GIRO 388 7006 ADD 15% VAT AND £1.00 PER ORDER POSTAGE AND PACKING

Use your credit card. Ring us on 0763-48851 NOW and get your order even faster. Goods normally sent 2nd Class Mail Remember you must add VAT at 15% to your order Total Postage add £1.00 per Total Order

# DX-TV

## RECEPTION REPORTS

## Compiled by Keith Hamer and Garry Smith

As soon as the autumn leaves fall from the trees, most long distance television enthusiasts wave goodbye to any hope of further exotics on the DX bands. However, this autumn has been different, and although the main sporadic-E season has strictly ended exotics have continued to pop up out of the blue on occasion. October was no exception, and the best day for sporadic-E was the 9th when at least five unusual signals, all of them low power, came through during an intense opening from the south-east.

Tropospheric DX continued from the previous month and was present for most of the first half of October. Switzerland, Denmark, France, Belgium, the Netherlands, West Germany and East Germany were all represented during the period in Band III and at UHF.

#### Sporadic-E reception

Activity was noted on seven days during the month with many of the openings favouring central European countries. Iceland was an exception with two appearances – on programmes and a week later on the Philips PM5544 test pattern. Without a doubt the most productive day for signals was the 9th, when five exotics were resolved in Band I within the space of twenty-five minutes.

Kevin Jackson of Leeds was monitoring Italian programmes on channel IA shortly before 1250 GMT (there were, in fact, two stations on the same channel), and on checking E2 a similar programme appeared at 1252. This is actually a relay of RAI (Italy) situated atop Mt San Salvatore in the Ticino region of southern Switzerland. Its ERP is a mere 42W and it beams RAI 1st network programmes over Lake Lugano to the Italian town of Campione d'Italia. It's been a few years since it was last received in the UK.

The RAI reception on channel IA was replaced by transmissions from Radio-Tele-Uno which were, fortunately, showing their distinctive electronic test pattern. We have at present no exact idea of its power but it's assumed to be 1kW or less. A check on E4 revealed the Yugoslavian PM5544 sporting the identification 'JRT BGRD' at 1308 GMT. We mentioned the sighting of this card on E4 in a previous column and suggested it may have been a switching error, since there isn't a high power outlet listed for the Beograd (Belgrade) network on this channel. As this is the second sighting it

can only be assumed that a new transmitter has been introduced or the output of a low power relay has been increased.

Tuning to E3, Kevin discovered another unusual Yugoslavian signal, that of Pisvir at 25W ERP showing the '-JRT SA-1' FuBK card at 1315 GMT. The final surprise came when a PM5534 card was resolved as a co-channel signal to Yugoslavia bearing the identification 'EPT' in the upper black rectangle. This originated from the low power Greek outlet at Akarnaika. Needless to say, the rest of the opening seemed rather mundane with only Spanish DX present.

#### Tropospheric activity

October 1st was a day to celebrate here in Derby. For the first time in almost two decades of TV DXing the Sender Freies Berlin channel E39 outlet was noted transmitting the 3rd network FuBK test pattern. Reception was in good colour and an unusual feature of the pattern was the inclusion of the time and date. A snapshot of the test pattern is shown in this month's Photofile.

On the same morning the East German 'DDR F1' colour test card was seen on E11 from the Schwerin transmitter, which is a little over 100km north-west of Berlin. Danish transmitters in Band III on E5, E6 and E7 were also present carrying the 'DR DANMARK' PM5534.

The 4th was another impressive day for tropospheric reception, especially for Kevin Jackson and Mark Dent of Leeds. The 500W Belgian relay of RTBF2, located at Brussels, was noted on channel E45, while lower down the band at channel E34 a 525-line system M transmission from the American Forces Network at SHAPE was resolved. The French 'La Cinq' transmissions, which may be doomed for closure in the near future, appeared on channels E32 and E49 during the same day.

Conditions on the 8th were again good with strong Swiss Band III and UHF signals until closedown. DX from Switzerland at UHF was also present on the 9th but at a lower level.

#### **DX-TV** log for October

This month we are featuring the log report sent in by Simon Hamer of New Radnor in Powys.

1/10/86: NOS 1 (Netherlands) E4 (Lopik); TDF (France) Canal Plus L5, 7 and 9; TDF Antenne 2 E22, 23, 39, 48, 55, 56, 62 and 65 – all tropo DX.

**2/10/86:** NOS 1 E4; RTBF1 (Belgium, French language network) E3 (Liege); TDF Canal Plus L5, 7 and 9 – all tropo DX. RAI (Italy) IA via sporadic-E.

4/10/86: NOS 1 E4, 5 (Roermond), 6 (Smilde) and 7 (Markelo); DR (Denmark) E10 (Vestjylland); West Germany WDR1 (Westdeutsches Fernsehen) E9 (Langenberg), E11 (Teutoburger Wald) and 30 (Nordhelle); HR1 (Hessischer Rundfunk) E7 (Hoher Meissner) and 8 (Grosser Feldberg); NDR1 (Norddeutscher Rundfunk) E5 (Kiel) and 10 (Harz West); BR1 (Bayerischer Rundfunk) E6 (Dillberg); ZDF (Zweites Deutsches Fernsehen) E34, 35 and 37; NDR3 E57 (Flensburg); HR3 E52 (Angelberg); DFF1 (East Germany) E5 (Inselsberg); TDF Canal Plus L5 (Lille). All signals via tropo DX.

7/10/86: SRĞ1 (Switzerland) E2 (Bantiger) with '+PTT SRG1' FuBK test pattern; RUV (Iceland) E4 (Skalafell) on Frettir news programme – sporadic-E.

8/10/86: SRG1 E2 on test pattern; RAI IA programmes – both signals via SpE.

9/10/86: West Germany E2 (transmitter unknown) with 'Videotext' pages; RAI IA programmes; JRT (Yugoslavia) E3 and 4 on programme schedules for the Zagreb network – all sporadic-E.

17/10/86: TVP (Poland) R2 (Warszawa); SVT1 (Sweden) E4 on 'TV1 SVERIGE' PM5534 test pattern; RUV E4 on 'RUV ISLAND' PM5544. All via SpE.

19/10/86: CST (Czechoslovakia) R1 and 2 with cartoons – SpE.


21/10/86: TVE2 (Spain) E2 (Santiago); ORF1 (Austria) E2a (Jauerling); TVP R1 and 2 – all signals via sporadic-E.

#### **New DX-TV book**

The long-awaited Babani publication entitled A TV-DXers Handbook is now available. Written by Roger Bunney, it is an extensively revised and enlarged edition of his previous pocket-book called Long Distance Television Reception (TV-DX) for the Enthusiast.

Virtually every aspect of the hobby is covered, including an expanded section on satellite TV. This book really is a 'must' for all DX-TV enthusiasts or, indeed, anyone with an interest in propagation. It's available, price £5.95, from bookshops or direct from Babani Publications, The Grampians, Shepherd's Bush Road, London W6 7NF. Sufficient postage should be added if ordered direct

#### **UHF Signal Strength Meter** Model SSMU1



The **SSMU1** is a portable, battery-powered, signal strength meter for use in the setting up of aerials and distribution amplifier systems within the specified frequency range of coverage. The unit may be operated either with standard HP7 batteries or with rechargeable Ni-Cads, with the adaptor. Signal strength is measured in millivolts or decibels and indicated on a meter with 3 gain settings. The meter can be illuminated when required. To aid video and sound identification a low level sound source is built into the case. A carrying case is also supplied equipped with shoulder strap.

Specification

Frequency Range . . . Channels 21-69 (470-860MHz) . . . Varicap Tuned, measures 20μV to 40mV in three ranges, with an accuracy of ±4dB. Power source is 12 volts derived from 8 × HP7 batteries or 10 size AA rechargeable Ni-Cads.

PLANET SSMU1 UHF Signal Strength Meter (Carriage & Insurance on above item £3.00)

Other examples from our range: WOLSEY HG36 'Quick Silver' Multi-element High Gain (18dB) Aerial, available in Groups A, B, and C/D £35.95

TRIAX 40055 'Professional' type UHF wideband amplifier, 25dB High Gain, minimum low noise figure 1.5dB; High signal handing Gain, n 102dBµ

TRIAX 601/60 matching 24v Power supply for use with amp

NEW-ANTIFERENCE 'SILVER SENSOR' Wideband UHF Set-top Aerial, super sensitive with extra large elements for increased pickup £13.45

We are the specialist aerial company for all installations – domestic, fringe distribution and DX. Try our comprehensive Catalogue at 65p packed with all the latest equipment, please include SAE with any other enquiries.

All prices inclusive of VAT.

ACCESS & VISA Mail and Telephone orders welcome. Delivery 7-10 days



AERIAL TECHNIQUES

11, Kent Road, Parkstone, Poole, Dorset, BH12 2EH. Tel: 0202 738232 BARCLAYCARD VISA

£149.95

## **Special Autumn Offer! NICADS & CHARGERS**

Buy one of our super quality FW606 chargers by Friemann & Wolf of W Germany and you can buy up to £20 worth of brand-new current-production professional quality nicads at low, low prices which include VAT and packing.

Charger takes 1 to 6 AA (HP7), RR or C (HP11) size cells. User selected charge currents of 50mA or 120mA. Price only £4.95.

AA (HP7) ...... £0.75 each C (1.2Ah) ...... £1.75 each RR .....£1.65 each C (1.8Ah) ...... £1.99 each

Don't delay - we have limited stocks only of these real quality chargers. Also a number of larger universal chargers at knock-out prices. Phone or SAE for full details of these offers.

> Plus ex-demo HITACHI 'SCOPES **AND OTHER INSTRUMENTS**

### **Danesbury Instruments**

22 Parkway **Welwyn Garden City** Herts AL8 6HG Phone: 0707 338623



## PHOTO FILE




Fig 1 West German FuBK pattern from Sender Freies Berlin on F39



Fig 2 American Forces Radio and TV Service ident caption received on A25 in Berlin

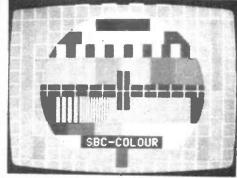


Fig 3 Exotic PM5544 from Singapore Broadcasting Corporation on Band III




Fig 4 Hong Kong test card as used by ATV-E, the English channel



Fig 5 Hong Kong test card, as used by HK-TVB, the Chinese channel



Fig 6 American test pattern spotted by Tony Harris in Florida

from the publishers. It is also available, price £5.95 including postage (UK only), from HS Publications, 17 Collingham Gardens, Derby DE3 4FS.



**Reception reports** 

During the early October trops Harold Brodribb of St Leonards on Sea was delighted to see West Germany on channel E9 from the Südwestfunk outlet at Hornisgrinde. The FuBK test pattern was seen with 'SWF BADN' identification. The sporadic-E opening on the 9th produced signals from central Europe which included Swiss transmissions on channel E4 from La Dôle radiating the +PTT SSR1' FuBK test pattern.

Harold relies on the use of indoor aerials for DX reception in Bands I and III, which does tend to hamper his chances of distant exotics a little. A dipole cut to 70MHz is used for monitoring the OIRT (Eastern European) FM radio band, which lies between 63 and 73MHz. This is coupled to an RL85 communications receiver, dated 1944, which has proved a valuable aid to signal identification throughout Band I during sporadic-E openings.

Simon Hamer of New Radnor, Powys, found October 4th full of goodies during the trop opening. One of the more distant transmissions came from Danmarks Radio on channel E10 located at Vestjylland in Denmark. A foreign film was in progress during the evening with Danish subtitles superimposed. Since Simon understands the language the film was easy to follow. Many West German 1st network regions were identified during the opening, although it is interesting to note the absence of Südwestfunk, Sporadic-E was plentiful during the month with Iceland seen twice. This establishes a new record for Icelandic DX at New Radnor this year. It's been in four times!

Kevin Jackson of Leeds has received confirmation that he did indeed see the Norwegian PM5534 test pattern carrying the transmitter location 'NORDHUE' on channel E4 during the summer. We speculated (wrongly, of course!) that it might have been the 9W relay at Tretten relaying the Nordhue transmissions which originate on channel E5. NRK suggest that the most likely outlet would be Brumunddal at 8W or Vering at 3W.

They also point out that the recently introduced UHF transmitter at Gulen, radiating 1000kW, is in fact undergoing field tests by the Norwegian PTT. This is why programmes aren't aired over this channel. Testing is on an intermittent basis for the time being and the PM5534 test pattern is usually transmitted with the identification 'GULEN' in the lower

black rectangle.

Mark Dent of Leeds is puzzled by a mystery ZDF station seen on channel E42 on October 5th. The only official listing of ZDF on this channel is Hogl in south-east Germany radiating at 40kW. Mark feels that this is too distant, taking into account the power of the transmitter and the strength the signal appeared on the screen. One suggestion is that it was a relay of Wesel on channel E35. This would explain why when all the other ZDF transmitters had closed down the ones on channels E42 and E35 were still active. Mark thinks they may be relayted. Two out of ten for that joke, Mark!

#### Canal Plus in Band I

With the rapid expansion of French Canal Plus transmissions into Band I now under way the possibility of DX reception should be even greater during the coming sporadic-E season. The Carcassonne transmitter, situated close to the Spanish frontier, and the one at Ajaccio, on the island of Corsica, have already been widely received during the 1986 season.

To recap, the French Band I channel allocations are as follows: chL255.25MHz vision, 49.25MHz sound; L3 60.50MHz vision, 54.00MHz sound; L4 63.75MHz vision, 57.25MHz sound.

The following Band I transmitters are known to be operating (see also Service information). Transmitter ERP and polarisation are included where known: chL2 Bastia (Corsica); L3 Besançon (Franche-Comte); L3 Carcassonne (Languedoc-Rouss); L3 Le Plessis Robinson 16W ERP horizontal (Paris-Nord) polarisation; L4 Etampes (Paris-Nord) 15W ERP horiz; L4 Ajaccio (Corsica); L4 Monte Brian (Rhône-Alps) 70W ERP horiz; L4 Clermont Ferrand-Ville (Rhône-Alps) 75W ERP horiz.

Our thanks to Kevin Jackson of Leeds for supplying the above information.

#### Service information

Jordan: All Jordanian transmissions may UHF eventually be moved to

according to recent EBU information. Latest listings show 45 channels allocated throughout UHF bands IV and V with provision for a third network to supplement the existing two. It is expected that the new transmitters will replace the greater part of the present VHF allocations in the very near future. This is bad news for DXers because the 100kW E3 outlet at Suwaileh will be taken out of service.

USSR: The trend for regional or transmitter identification being included on the UEIT test pattern continues. The transmitter location 'KLAIPEDA' is now used on channels R8 and R29 which can be received in the UK during intense

tropospheric openings.

Hungary: Some of the old monoscopic test cards are surviving thanks to the spread of cable television in Hungary. There are approximately 22 regional cable systems in operation. One of them at Pecs uses the good old-fashioned Marconi Resolution Chart No 1 with the service name 'VAROSI TELEVISION' in lieu of the upper grey scale and 'PECS' in lieu of the lower one. It is interesting to note that there are no transmissions from the state-owned MTV1 and MTV2 services on Mondays.

Luxembourg: Two services exist in Luxembourg. RTL transmits in SECAM colour using the French System L standard on channel E21 and in PAL colour using CCIR system B/G on E27. Both transmitters are located at Dudelange with ERPs of 1000kW. RTL Plus transmits in PAL colour on channel E7 from Dudelange with an ERP of 140kW and at UHF on channel E24 from Marnarch/Clerveaux with 20kW ERP. France: Privatisation seems to be the 'in' thing at the moment, especially in France where the present state-owned TDF1

service will go private as from January 1st 1987. The TV5 (La Cinq) and TV6 services will finish, although these will probably be replaced by a new commercial network. Antenne 2, FR3 and Canal Plus are expected to remain unchanged. Several new Canal Plus transmitters

have recently been brought into service. These are La Roche-sur-Yon 12W ERP L4, Quimperle 1W ERP L4, Mulhouse 300kW ERP L5, Metz-Luttange 33kW ERP L5 (vertically polarised), Niort 400kW ERP (vertically polarised), Bayonne 1.5W ERP L7, Strasbourg 20kW ERP L10 (vertically polarised) and Forbach 2kW ERP on channel E28.

Our thanks to Gösta van der Linden (Rotterdam) and the Benelux DX Club (Netherlands) for supplying this month's service information.

The best DX-TV reports can be found in Radio & Electronics World every month. Don't miss them!

Circumstance would have it that since last month's column some of the information provided has already become out of date. The medium wave band can hardly be described as standing still!

This month I have news from the Voice of America in Europe, the return of the offshore station Laser, plus some more details on special event radio in the UK. But firstly, following on from comments made by a couple of readers, I intend to take a look at what you'll hear when you tune to those North American DX stations.


#### **Formats**

If there is one thing that characterises North American radio it is the dominance of very strict station formats. A format describes the station's programming style and, using the United Kingdom as an example, BBC Radio 3 operates a classical format whereas Radio 4 is a news and talk format station.


On the other side of the Atlantic there are over a dozen widely used formats, and it is extremely rare to hear a station that tries to mix more than one. Stations such as the ILR stations in the UK, which mix news, talk, and every musical style under the sun, are virtually unheard of.

It is not very difficult to see the reason for this segmentation; it all comes down to the sheer number of stations competing for radio audiences, each station trying to construct an individual identity for itself so that it will be recognised by the listener tuning down the radio dial. In contrast, in the UK, where very few listeners can hear more than two ILR stations or two BBC local stations, it doesn't really matter if they all sound the same, lacking imagination or individual identity.

For example, compare New York with its 17 MW stations and 20 FM stations



The mv Communicator, home of the pirate Laser Hot Hits, formerly Laser 558



against London with a total of just 7 stations (pirates excluded). The difference is further enhanced by the fact that, unlike in Britain, FM radio in N America does not merely carry relays of MW stations.

A brief look at popular formats follows, together with some examples of stations on which the DXer is likely to hear them. Album Oriented Rock: a music format that stresses the most popular cuts from current and past hit rock albums. Little news and talk. Very few on MW these days.

Progressive Rock: a variant of AOR playing 'music for music's sake' rather than for large audiences and commercial gain. Most stations are small low power college stations.

Contemporary Hit Radio: formerly Top 40, eg CJYQ St John's on 930kHz.

Rock Oldies: music, generally former hits in the era from the '60s, '70s and '80s, eg WWKB Buffalo on 1520kHz.

Adult Contemporary: the catch-all for adult audiences. Adult contemporary stations vary more widely in their music selection than any other format and often play mixes of country, pop and rock. Music is usually selected to avoid any 'rough edges', eg WNBC New York on 660kHz. Adult Standards: tries to appeal to all adults but succeeds best with older

adults but succeeds best with older audiences. Emphasis is on non rock music such as swing, big band and ballads, eg WMRE Boston on 1510kHz or WNEW New York 1130kHz.

Jazz: the only link between Jazz stations is their music, otherwise formats and styles vary radically. Most stations on FM.

**Easy Listening:** relaxing, unobtrusive music also known as 'beautiful music' or 'good music', but not to be confused with 'muzak' or other mood-control background music.

Classical: basically a fine arts format similar to our BBC R3, eg WQXR New York 1560kHz.

**Urban Contemporary:** includes sub-formats such as soul, disco, R&B and black music.

**Country:** format based on other adult formats but playing country artists. Sometimes split into 'traditional country' and 'modern country', eg WHN

New York on 1050kHz.

Religious/Gospel: an adult format based on traditional gospel, contemporary Christian programming or pre-recorded preaching programmes, eg Caribbean Beacon from Anguilla on 1610kHz.

News/Talk: an information-based format including specialised programmes and phone-ins, no music, eg WINS on 1010 and WCBS on 880kHz, both in New York, and WCAU Philadelphia on 1210kHz.

Ethnic: a 'non-format' based on multilingual brokered programmes for small, non-English audiences, eg WNYM/W-POW on 1330 in New York, which carries Hebrew and Eastern European lanquages.

Spanish/French: an important subset of Ethnic. Spanish stations are a major force in US radio, eg WKDM 1380 in New York or WIND on 560kHz from Chicago. French radio plays an important part in Canadian broadcasting, eg CKLM Quebec on 1570kHz, which is really an Adult Contemporary station in French.

In addition there are some rather rare formats (which may turn out to be passing fads); for example there is All Weather Radio, Comedy Radio, All Horse Radio (no kidding!) and Children's Radio. Finally, as regards sport programmes this tends not to be a format in itself since many stations, of all formats, break to carry sports events.

#### **News headlines**

VOA Europe: Last month we reported the forthcoming closure of this station due to cutbacks in the budget allocated by the US Information Agency. Now, after some debate in Washington, funding for 1987 has been agreed and VOA Europe is to continue its programmes targetted specifically at a European audience. Although the existing English programmes are largely unchanged, budgetry restrictions have forced plans for a French and German service to be shelved for the time being.

VOA Europe can be heard on 1197kHz at 0000-0200, 0700-1100 and 1300-1700GMT (one hour earlier in the summer). Programmes are also carried for up to twenty-four hours per day by many FM stations (Paris, Geneva, Brussels) and cable networks.

Laser is back on the air calling itself Laser Hot Hits (formerly Laser 558), with a programme format similar to before. At 0300 on 16th November the *mv Communicator* set sail from Harwich, where she has been moored for the past year, leaving with full supplies on board for a 'destination of Gibraltar'. However, the *Communicator* soon took up a position close to her former moorings off the Essex coast.



Laser's North Sea neighbour, Radio Caroline on the Ross Revenge (see last month)

The ship is now equipped with three new studios, a news room and two working 20kW transmitters, although when Laser started test transmissions on 1st December they seemed to be distinctly low powered, judging by reception here in Ipswich. Look for Laser (if you haven't heard them yet) on 576kHz. Special event radio: Further to the item in last month's column I have received information from the Home Office indicating that the closing date for applications for special event licences will be 31st January 1987. The same licensing rules as applied last year will govern the 1987 applications. The licences, which cost £450, will permit very local stations to operate for up to a fortnight at outdoor events such as festivals, county shows and sporting events.

**BBC:** Although BBC World Service programmes are aimed firmly at an overseas

audience, they have a dedicated audience of around 250,000 people mainly in southern England where reception of the Orfordness 648kHz transmitter is possible. BBC Radio 3 has now announced that it will be relaying World Service news twice a day in addition to normal R3 news items.

This year the BBC will spend £100M on its external services, which includes a sum of £11M for the BBC monitoring services – namely those professional DXers located at Caversham near Reading.

Finally, it is interesting to compare the amount of money being spent on new transmitters by the BBC with, for example, VOA. £100M of external service money has been earmarked for new relay stations in Hong Kong and the Seychelles, whilst VOA is spending \$1.2 billion on over 100 new transmitters world-wide – a big difference.

#### - DX FILE -

Since I last reported, radio conditions for the MW DXer have been rather variable and at times downright bad. Despite solar and ionospheric conditions which should have permitted long distance reception, DXing has in practice been rather restricted.

At this time of year this effect is often ascribed to an ill-defined phenomenon known as the mid-winter anomaly. Therefore not much to report, but there's no need to give up hope. Keep listening and let me know what you hear. Good DXing.

## **BEST EVER VALUE END-OF-LINE BARGAINS!**

#### COMPUTER SYSTEMS

SAMURAI S-16 MSDOS COMPUTER SYSTEM. 8086 based true 16 bit machine with high-res green screen. 128K memory (do-it-yourself expandable to 512K), twin DSDD '8' floppy disc drives (total 2.3 MB); CENTRONICS parallel interfaces 2 x RS232 interfaces, MSDOS with full manuals INCLUDED in the price are PEACHTEXT word processing software. PEACHALC spreadsheet, and PEACHTREE TELECOMMUNICATIONS. ALL BRAND NEW with original manuals. £299.00

BLEASDALE UNIX COMPUTER SYSTEMS. 68000 Based System with 3/4 M byte RAM, TEAC, FD55 DSDD floppy disc, ATASI model 3000. 45 M byte hard disc drive, MICROLINE 83A printer with stand and accoustic hood, KIMITRON ABM85H VDU,8 line serial interface with UNIX operating system and PASCAL 2. £3,950.00

PYAMID Model 501 CP M MICROCOMPUTER SYSTEM (Manufactured by HTE Ltd) With 4mHz Z80A processor. 64K processor. 64K memory & twin TEACH Model FD-55F DSDD 80 track half height 51/4" floppy disc drives (total 15 MB) With serial RS232 & CENTRONICS parallel interfaces & provision for a second serial interface. These very compact 29/4' high) machines are \$-100 based (with one spare slot), and are software compatible with NORTH STAR HORIZON. CP/M Ver 2.2 & some TELEX software] included in the price. BRAD NEW or EX DEMO condition (requires terminal) £195.00

MATMOS PC. Available without disc drives only 64KB Z80A based machine with RGB, composite video outputs & UHF modulator. Serial paralled cassette & peripheral bus interfaces are provided MICROSOFT BASIC is in ROM. A terminal emulation ROM is available at £20.00. £49.00

#### • PERIPHERALS

HITACHI Model 305S 3" diac drives. With SHUGART compatible interface (34) way edge connector) & sutiable for BBC with DFS. AMSTRAD 664 6128.

TATUNG EINSTEIN & many others 250K (double density unformatted) per side reversible. 40 track, standard power connector for 12V & 5V, overall power consumption typically 3.7W. Supplied BRAND NEW with connector pin-out details etc. but uncased Data cables only are avilable for AMSTRAD & BBC (£7.50) and TATUNG (£10.00) £29.95.

HITACHI Model 305D double sided 3" disc drives. As above, but double sided (500KB unformatted accessible without turning disc over) Not suitable for AMSTRAD 664 6128 £39.95.

HITACHI colour monitor model CI4C-2420 and CD1471. HIGH RESOLUTION 14 inch colour monitors with RGB input at possitive TTL levels. Horizontal frequency is 24.2KHz suitable for Olivetti M24. Brad new uncased. £95.00

HITACHI COLOUR MONITOR Model CD2053 high resolution (720 x 416) 20" colour monitor with RGB & sync input at positive TTL levels Horizontal frequency is 24 2kHz. Suitable for Olivetti M24 BRAND NEW UNCASED.

HITACHI MONO MONITOR All BRAND NEW but uncased and for 12VDC 15 625kHz horizontal frequency. 50 60Hz vertical Positive TTL video & sync 9", 12" & 14" available £18.50.

#### WORD PROCESSOR

ITT SCRIBE III WORD PROCESSING SYSTEM. Dual processor (Z80H & TI 9995) machine with 128K memory. QUME printer interface & RS232 comms interface. With dual 51/4" floppy disc drives (double density, double sided) high resolution green screen monitor & low profile keyboard. Excellent professional word processing software with many advanced features including extensive help files, slow scrolling, mail-merge, information retrieval, integrated data base etc is included in the price together with BASIC. Originally selling at over \$5000.00 BRAND NEW \$295.00.

ITT SCRIBE III as above with 10MB Winchester & single floppy, 256K & NEC Model 7700 SPINWRITER 55cps daisy wheel printer. ALL BRAND NEW £995.00.

Please note VAT & CARRIAGE must be added to all items. Carrieage is £3.00 VAT for 3 disc drives, and £10.00. VAT for all other items.

A complete stock list (which includes test equipment & other items) is available on request.

AVAILABLE ONLY FROM
MATMOS LTD, 1 Church Street, Cuckfield, W Sussex RH17 5JZ
Tel: (0444) 414484 454377

COMPUTER APPRECIATION, 111 Northgate, Canterbury, Kent CT1 1BH. Tel: (0227) 470512. Telex 966134 COMPAP Visa & Accest accepted



motmos and Computer Appreciation

# Bored with a humdrum existence? Tired with a tedious life?


Fancy straying from the straight and narrow or even crossing to the wrong side of the tracks? Yes, we thought

So what's the solution? Where's the sparkling new as much ... package to break the dreary mould? Why it's here! . . .

4x4 Magazine!

4x4 has all that's best in off-road and four-wheeldrive action. Lacking only a mushroom cloud in terms of spectacle, it's guaranteed to excite and entertain, but beware!... This magazine contains explicit material which some readers, especially those of a frail disposition, may find disturbing. You have been warned!





| Place a regular order with your newsagent or take out a subscription | ON SALE AT YOUR NEWSAGENTS 2nd THURSDAY EVERY MONTH  4x4 SUBSCRIPTION ORDER FORM  To: Subscription Department • 4x4 • 1 Clarendon Road • Croydon • Surrey • CR0 3SJ  PLEASE SUPPLY: (tick box) for 12 issues, all rates include P & P  Inland World-Surface Europe-Air |
|--|--|
|  | Postcode   |

On these pages we present details of interesting contacts from clubs and individuals. We would be happy to receive any similar items from readers

Magazine exchange

There is lots of activity at the South Bristol Amateur Radio Club in the coming weeks, beginning with a photography activity evening on 28th January.

Jim G4VBU presents a lecture called 'Can I repair it?' on 4th February, followed on the 11th by a 70cm activity evening. February 18th is the time to drag out those dusty old boxes of radio magazines (you just can't throw them out, even though you'll never read them again) and take them to the club for a 'swap shop'.

An HF activity evening on the 25th winds up the club's event schedule for February.

The South Bristol ARC meets every Wednesday at the Whitchurch Folk House, East Dundry Road, Whitchurch, Bristol BS14 0LN. For more information contact Len Baker G4RZY on Whitchurch 834282.

#### A classic

The Rolls Royce Amateur Radio Club (G3RR) is holding a social evening with Harry Garbick on 4th February at 8.00pm.

Amonth later, on 4th March, a construction contest is scheduled, so get cracking on your next piece of wonder gear.

Additionally, morse classes

run every Monday at 7.30pm. The venue is the same for all events: The Rolls Royce Social Club, Barnoldswick, Colne, Lancs. Further details are available from L Logan G4ILG on (0282) 812288.

#### **New repeater**

The Stoke-on-Trent microwave repeater/beacon, GB3SE (RM3), became operational on 21st November 1986. It can be found on 1297.075MHz, and its receive input frequency is on 1291.075MHz.

When not in use as a repeater the transmitter stays on air as a beacon. Identification is by frequency shift keying at a rate of one callsign every 35 seconds, each eighth callsign being transmitted using MCW.

Repeater use is obtained by the usual method of transmitting a 1750Hz toneburst. To acknowledge the fact that GB3SE has switched from beacon to repeater, a letter 'T' in morse code is transmitted. Alternatively a letter 'H' or 'L' is transmitted if the carrier frequency on the input is more than ±5kHz from the nominal input frequency. This is followed by the repeater callsign, GB3SE in MCW. For an indication of when the repeater mode has finished (ie the through audio is inhibited), a tone of 1 second duration and 400Hz audio frequency is transmitted. The carrier will, of course, continue to radiate and the next identification callsign will be sent using FSK.

Apart from the beacon facility a number of other unusual features are incorporated. Frequency stability at 1.3GHz can be a problem, so with this in mind it was necessary to develop and build an electronic oven to house the crystal, making it possible to maintain the crystal temperature to better than  $\pm 0.2^{\circ}$ C regardless of the exterior air temperature.

The transmit and receive frequencies are separated by 6MHz, but are frequency locked together. Thus only one crystal is used, this being shared between both Tx and Rx. Therefore, the 6MHz difference is always exact. Should the transmitter move in frequency, the receiver would move by the same amount and in the same direction, making split freoperating much auency easier.

The repeater uses a phase locked loop type of audio discriminator, which has the useful feature of following off-channel signals and reproducing the recovered audio with minimum distortion (restricted only by the sides of the receiver bandpass IF filter).

At the moment GB3SE is running 6 watts ERP. The aerials in use are two Alford slots (horizontal polarisation omnidirectional). During the first 24 hours of use a total of 12 different callsigns were monitored using the repeater facility.

More information can be obtained from G8DZJ QTHR.

#### Packet relay stations

The DTI has given the goahead for the establishment of ten experimental packet relay stations.

One of the characteristics of packet transmission is that any radio station can be used as a repeater, the packets being 'labelled' with the address of the message's ultimate destination. This allows communication beyond the immediate range of a particular radio set-up,

and is used in other countries. However, this particular aspect of packet communication is not allowed under the terms of the UK amateur transmitting licence, hence the need for permission from the DTI to establish experimental stations.

The project is to be administered by the RSGB, whom interested parties should contact for more details.

#### Mid Devon Rally

The Tiverton Short Wave Radio Club plans to hold its 1987 Mid Devon Rally on 22nd March, at the Pannier Market in Tiverton.

The doors open at 10.00am and talk-in will be on S22. Parking facilities are described as 'excellent'.

All enquiries concerning this event should go to G4TSW, PO Box 3, Tiverton, Devon EX16 6RS.

#### A bonny idea


The Aberdeen Amateur Radio Society kicks off its February schedule with a junk sale on the 6th, followed on the 13th by a debate: 'Amateur radio would improve if all amateur repeaters were closed down tomorrow'. Speakers for and against the motion are invited.

A useful lecture, 'DXing on UHF/VHF with a less than average station', will be presented on February 20th by Graham Sangster GM4OBD. Last but not least, Alan Duncan takes the club's regular Beginners' Night with a talk, 'A newcomer's guide to 4m'.

The society is responsible for the WASR (Worked All Scottish Regions) award, which has been running since 1975. It is available to all amateurs showing proof of 2-way contact with one station in each Scottish region (Borders, Central, Dumfries and Galloway, Fife, Grampian, Highlands or Islands, Lothian, Strathclyde, Tayside). Conthe Aberdeen tact with Radio Society, Amateur GM3BSQ, may be used as a substitute for any one region. There is also an award for SWLs.

The award costs £1 or the equivalent in IRCs.

For more details of the award contact Don GM4GXD on (04676) 251.



#### YOUR LAST CHANCE TO WIN A CROTECH OSCILLOSCOPE!

Don't despair if you missed Brian Kendal G3GDU's history quiz last month here's another opportunity.

The marks for each question are given in brackets, the highest possible score being 220. Entries are invited for estimated scores of 100 or more.

In the event of more than one winner. we shall arrange a special, even more difficult tie-break.

The closing date is 31st January

- 1. What had Heinrich Hertz to do with pitch? (5)
- 2. What was the significance of Lavernock Point and Steepholme Island? (3)
- 3. Why tap the coherer? (2)
- 4. Who was G Kemp's employer? (3)
  5. What was and who invented the 'Telemobiloscope'? (5,5)
- 6. Which famous doctor had cause to regret the invention of wireless? (3)
- 7. What ever happened to the Wireless Society of London? (2)
- 8. What was the 'Grid Audion' and who invented it? (3,3)
- 9. Who was the first man to transmit a wireless signal from an aeroplane in flight to ground and where? (5,5)
- 10. What wavelength did Marconi use for his Salisbury Plain demonstration? (4)
- 11. What is a Nipkow disc? (2)
- 12. What was a 'Round' valve? (3)
- 13. For what was Paul Godley famous?
- 14. What was and who now holds the callsign of Hiram P Maxim? (3,3)

  15. Who lived at 'Coombe Dingle' and
- how did he affect British broadcasting history.? (2,2)
- 16. A man whose name is well known in modern semiconductor terminology developed a four-electrode valve during
- World War 1; who was he? (5)

  17. Who or what was 'Armstrong's nightmare child'? (3)
- 18. Alan Blumlein, one of the greatest geniuses in radio history, patented a device in about 1930 which did not become generally available until nearly ten years after his death, but is now used in almost every home. What was it? (5)
- 19. Under what circumstances did Blumlein die? (5)
- 20. Who is normally credited with the invention of the superheterodyne receiver? (3)
- 21. What was a 'Catkin' valve? (5)
- 22. The Marconi-Osram KT series of valves were well known - what did 'KT' stand for? (3)
- 23. Who manufactured the 'Melody Maker' receiver? (2)

- 24. Which is the odd one out: ML4, PM2, UX4, PX4? (3)
- 25. In what context was Mazda not International? (3)
- 26. Why would the Baird high definition TV system, which competed with that of EMI, have had problems giving timechecks? (5)
- 27. Where did the experiment take place which demonstrated to the British Government that radar was feasible? (3)
- 28. Before World War 2, what condition was specifically associated with amateur transmitting licences in the G2 + 3 letters series? (3)
- 29. Who developed what radio device at Birmingham University in 1940? (3,3)
- 30. When and why did World War 2 British bomber crews play with cat and mouse? (4,4)
- 31. Who or what were VIs? (3)
- 32. Who or what was Colossus? (3)
- 33. Why did British World War 2 bomber crews find that if Monica failed they might have to get assistance from Walter, and if so then Rebecca was no help? (10)
- 34. We've all heard of a Drake TR4 but what was a TR9? (4)
- 35. Why should Crowborough have been proud of its Aspidistra? (5)
- 36. Which amateur band was the first to be withdrawn after World War 2? (3)
- 37. Which is the odd man out and why: Dynatron; N Sanatron? (3) Magnetron; Phantastron;
- 38. What was Taylor Supermodulation?
- 39. In the late 1940s, many amateurs built the 'Inexpensive Televisor' from wartime equipment. Which equipment was used and what was its original purpose? (4.4)
- 40. The Clapp oscillator was developed independently by a British engineer. What was his name and company? (4.4)
- 41. What were the operational limitations placed on a newly licenced radio amateur in the United Kingdom in 1950? (2,2)
- 42. What was the 80 metre 'Pond'? (3)
- 43. What is, or was, a Wobbulator? (3)
- 44. What are 1/7th second echoes? (2)
- 45. Using 'Q' code, encode: 'The time is'; 'What is the tone of my transmissions?' and decode: QBA?; QTE. (2,2,2,2)
- 46. Name two heads of state who hold radio amateur transmitting licences. (2,2)
- 47. What is a 'red spot'? (3)
- 48. The term picofarad has been in use for many years, but what was it called before? (2)
- 49. Loran disappeared from Top Band several years ago. What frequency does the latest version use? (5)
- 50. Experiments by Canadian scientists using an amateur satellite led to a major United States/USSR co-operative space venture. For what purpose is this and what is the name of the system? (4,4)



# **NEXT ISSUE**

# Radio & Electronics Magazine World

## CONTINUITY TESTER

Jeff Howell and Brian Kendal take a break from their usual computer articles with this versatile piece of equipment

## THE TRIO TS440

Ken Michaelson plays with another high tech transceiver

# PLUS ALL THE USUAL FEATURES! On sale 12 February

To be sure of your copy, why not take out a subscription?

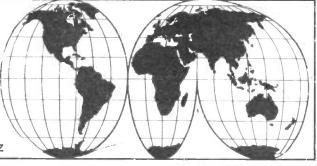
| BACK ISSUES   |
|---|
| <b>TO:</b> Back Issues Department • Radio & Electronics World • Sovereign House • Brentwood • Essex • CM14 4SE                                    |
| NAME  |
| POSTCODE  |
| PLEASE SUPPLY: (state month and year of issue/s required) NOTE: Jan & Feb '82 and Dec '83 issues not available at £1.30 each                      |
| PAYMENT ENCLOSED: £ -  Cheques should be made payable to Radio & Electronics World. Overseas payment by International Money Order or credit card. |
| CREDIT CARD PAYMENT:   EXPIRY DATE  |
| SIGNATURE   |
| CPIIII  |

#### **COMMUNICATION RECEIVERS** OSCILLOSCOPES RACAL RA17L 500kHz-30MHz, only £140 each TELEQUIPMENT D75 Dueal Trace 50MHz Delay with manual EDDYSTONE 730/4. 480kHz-30MHz. only £110 COSSOR CDU150, Dual Trace 35MHz Solid State Portable 8x10cm display with manual TELEQUIPMENT D61 Dual Trace 10MHz £200 each with manual DISK DRIVE PSU. 240V in 5V 1.5A & 12V 1.5A Out. Size W125mm. H75mm. D180mm. Cased. Unused Only £10 ea (p&p £2) OWERTY KEYBOARD (as in LYNX MICRO). Push to make Cased. Only £5 ea (p&p £2) LYNX MICRO – 128K. No power Supply available Therefore. Only £50 ea (p&p £5) Manual SE LABS SM111. Dual Trace 18MHz Solid State Portable AC or External DC operation 8x10cm display with manual £150 TELEQUIPMENT D43 Dual Trace 15MHz. With manual. £100 PHILIPS PM3230. Dual Beam 10MHz. Ş/state£100 TELEQUIPMENT S54A. Single Trace 10MHz Solid State With manual. £110 Only £50 ea (p&p £5) ADVANCE/GOULD DVM5. Auto ranging Max reading 20,000. AC-DC Volts-Resistance 20,000. AC-DC Volts-Resistance 20,000. AC-DC Volts-Resistance 20,000. AC-DC Volts-Resistance 20,000. ACV AW Signal Generator type 133 135kHz-230MHz. 276 ADVANCE AM Signal Generator type 62B 150kHz-220MHz. 276 ADVANCE AM Signal Generator type 62B 150kHz-220MHz. £45 **AVO TRANSISTOR TESTER TT169** Handheld GO NOGO for in situ testing. Complete with batteries, leads & instructions. p&p. £3. Now only £12 AVO Model 7x Complete with batteries, leads & £40 ISOLATING TRANSFORMERS 240V IN - 240V OUT 500VA £15 ea P&P £5 240V IN - 240V OUT 100VA £6 ea P&P £2 **NEW EQUIPMENT** RACAL 32MHz Universal counter timer. Type 836 with manual Only £50 ea STEPPING MOTORS Torque 25oz inch (will run on 5V with reduced torque) Type 2.6/12 Steps per rev 3 Phase 12/24 (will work on 5V). 12 ee. 5 off 17.50 Type 3. NORTH AMERICAN PHILLIPS 24 Steps per rev 4 wire 5V 3.3 Amps 0-250mm 0-200P9 .... £6 ea Type 4:200 Steps per rev 120V (3 wire) Torque 25oz inch Type 7. WARNER 24 Steps per rev, 3 Phase (6 wire). 28V. Holding Torque 45oz inch .... £5 ea HUNG CHANG DMM 6010. 31/2 digit. Hand held 28 ranges including 10 Amp AC/DC. Complete with batteries & leads. P&P £4 £33.50 PROFESSIONAL 9" GREEN OSCILLOSCOPES PROBES. Switched x1; x10. P&P£2. £11 USED EQUIPMENT - WITH 30 DAYS GUARANTEE MANUALS SUPPLIED IF POSSIBLE. This is a VERY SMALL SAMPLE OF SOCK, SAE or Telephone for Lists. Please check availability before ordering. CARRIAGE all units £12. VAT to be added to Total Goods & Carriage. Telephone: 0734 68041 **STEWART OF READING** 110 WYKEHAM ROAD, READING, BERKS RG6 1PL Mon-Fri (until 8pm Thurs) Callers welcome 9 a.m. to 5.30 p.m.

## SHORT WAVE NEWS FOR DX LISTENERS

By Frank A Baldwin

All times in UTC, bold figures indicate the frequency in kHz



aving completed our survey of some of the Indonesian stations currently on the air within the limits 4719 to 5500.5 in the two previous issues, we will now move on to those operating between 3204 and 4002.7 inclusive.

The Indonesian radio scene is divided into five nusantaras (networks), each comprising a main and several local transmitters covering various areas of the country. All stations are required to relay news bulletins in the Programa Nacional from RRI Jakarta.

Nusantara 1: Medan, Banda Aceh, Bengkulu, Bukittinggi, Jambi, Padang, Pangkalpinang, Palambang, Pekanbaru, Sibolga, Tanjung Karang and Tanjung Pinang.

Nusantara 2: Yogyakarta, Bandung, Bogor, Denpassar, Jember, Kupang, Madium, Semerang, Singaraja, Surabaya, Surakarta and Sumenep.

Nusantara 3: Banjarmasin, Palankaraya, Polianak and Samarinda.

Nusantara 4: Ujung Pandang, Dili, Gorontalo, Kendari, Mendado and Palu.

Nusantara 5: Jayapura, Ambon, Biak, Fak-Fak, Manokwari, Merauke, Nabire, Serui, Sorong and Ternate.

The first named in each nusantara is the main RRI transmitter.

#### 90 metre band

DXing Indonesia on the 90 metre Tropical Band ( 3200 to 3400) is a much more difficult proposition than operating on the 60 metre band. Commercial utility interference abounds, the DXer having to constantly pit his or her operating skill against the machinations of gremlins who seemingly delight in ensuring that unintelligible noises mar many of the wanted signals. A highly selective communications receiver together with an exterior aerial array are a

must if any degree of success is to be achieved on this band.

#### Making a start

Set the receiver on or around 3204 at 1600 when it may be possible to hear the signals from RRI (Radio Republik Indonesia) Bandung in Jawa (Java). With a power of 10kW, it is scheduled from 2230 to 0300 and from 0900 through to 1705. RRI Bandung is not often heard by listeners here in the UK, but that is all the more reason to regularly visit this channel during the season for Indonesian reception here in Western Europe, which is from September through to March.

RRI Menado in Sulawesi (Celebes) is on **3215** and is regularly logged world-wide. It is on the air with a power of 10kW from 2100 to 0150 and from 1330 to 1520 but has been reported operating irregularly around the clock.

On 3222.7, on which frequency RRI Mataram operates from Lombok-Sumbawa in the Lesser Sundas, the schedule is from 2000 to 0400 and from 0930 to 1520 with a power of 5kW. RRI Mataram appears to alternate this channel with that of 2901. Oh well, there is nothing quite like a conundrum enclosed within a riddle!

Frequently heard here are the transmissions emanating from RRI Bukittinggi in Sumatera (Sumatra). Nominally on 3232, on which channel it is timed from 2330 to 0300 and from 0930 to 1655, it has a power of 10kW, but it has been reported on 3231.8 on several occasions.

In Java, RRI Banjarmasin radiates on **3249.8** (nominal **3250**). It is listed on the air from 2030 to 0215 and from 0800 to 1520 (Sunday from 2300 to 0715 and from 0900 to 1520), but has been heard programming from 1900 to 2040. With a power of 10kW, this one is only infrequently heard here in the UK.

Featured rather more often

in DXers' reports is RRI Bengkulu in Sumatra. Listed on a nominal **3265**, it is actually to be heard on **3264.8**, being on the air from 2230 to 0200 (local holidays until 0300), from 0500 to 0800 and from 1000 to 1600 or on occasions to 1700. The power is 10kW, but when are the holidays?

#### Seldom logged

RRI Gorontalo, Celebes on 3265 radiates from 2100 to 0030 (Sunday from 2300 to 0500) and from 0830 to 1330 with a power of 10kW. The best chance of hearing this one, if such a chance exists, would be around 2200. Needless to say it is seldom heard here in the UK or Western Europe. RRI Jakarta, Java on 3276.7 carries Programa Khusus (municipal, ie locally originated programmes) from 2158 to 0100 (Sunday until 0200) and from 0758 to 1500. Programa Nacional broadcasts are timed from 1500 to 1705. The power is 1kW, hence a rating of rarely heard in the logging stakes.

In Timur (Timor), RRI Dili works to the schedule 2055 to 0030, from 0455 to 0730 and from 0855 to a variable sign-off around 1545. The power is 10kW and the frequency **3306.** A chance of logging this one will put you at the receiver controls some time from 2200 onward or from 1530 to sign-off

RRI Jember has a power of 1kW on **3320** and works to the schedule 1900 to 0100, 0500 to 0700 and from 1000 to 1600. It has been heard transmitting on **3320.8**.

In Kalimantan (Borneo), RRI Palangkaraya at 10kW works to the schedule 2100 to 0100 and from 0900 to 1600 on 3325. It is only seldom reported by UK DXers.

In Malaku (Moluccas), RRI Ternate on **3345** nominal, **3344.8** actual, is scheduled from 2000 to 0030, 0300 to 0600 and 0800 to 1500 with a power of 10kW. Again, a 2200 onward vigil may be necessary for this one, but beware! Co-channel with RRI Ternate – well, almost – is RRI Pontianak on 3345. With a power of 10kW, it is on the air from 2200 to 0100 (Sunday from 0100 to 0400), from 0700 to 0730 (Sunday from 0730 to 0900) and from 0900 to 1520.

RRI Jambi, Sumatra, listed on 3355, is on an actual 3355.3 with a power of 7.5kW from 0500 to 0900 and from 1700 to 2000.

RRI Padang on 3368 (ex 3365) is on the air from 1730 to 2230 and from 0300 to 0600 with a power of 10kW.

#### **Better chances**

RRI Kupang, Timor with a power of 10kW is listed on 3385 from 2130 to 0015 (Sunday until 0600) and from 0900 to 1520 but is in fact on 3384.9. Kupang on this latter frequency provides one of the best chances (but see below) of logging Indonesia on the 90 metre band, and is regularly reported by DXers worldwide.

More frequently logged than Kupang by Western European DXers are the transmissions of RRI Tanjungkarang in Sumatra. Nominally on 3395, actual frequency 3394.9, from 2200 to 0200 (Sunday until 0400) and from 0800 to 1700 (Sunday until 2200), the power is 10kW.

#### AROUND THE DIAL

Sitting comfortably? Then note the times mentioned below and tune around to the frequencies listed, whereupon some of the stations mentioned may be logged.

#### AFRICA

#### Algeria

RTA (Radiodiffusion-Television Algerienne), Algiers on 15215 at 2014, OM with a newscast of both home and world events during the English programme for North Africa and the Middle East scheduled from 2000 to 2030. On this channel Algiers radi-

ates in French from 0600 to 1030, from 1100 to 2000, from 2100 to 2200 and from 2300 to 2400, in Spanish from 1030 to 1100 and from 2030 to 2100. The power is 100kW.

#### Cameroon

Radio Bertoua on 4750 at 0448, OMs with a discussion in Zulu. This one is not that easily logged. The channel is beset with commercial interference, especially during the popular listening times for African stations which is during our evenings here in the UK. The schedule is from 0430 to 0800 and from 1645 to 2300 in French, Zulu and English. The power is 20kW.

Egypt

Cairo on 11665 at 1337, songs and music in the local style during the Arabic transmission for the Middle East timed from 0400 to 1800. From 1900 to 0030 there are programmes in Arabic for South Africa. The power is 100kW.

Cairo on 11905 at 0530, YL (young lady=female) with the station identification and the news in the Arabic programme for the Middle East, scheduled from 0300 to 0600. The power is 100kW.

#### Libya

LJB (Libyan Jamahiriya Broadcasting), Tripoli on 15415 at 1324, OM (old man = male) with a talk in Arabic in a relay of the Home Service timed from 1100 to 1500 and directed to Europe. The power is 500kW.

## CENTRAL AMERICA Hondurgs

La Voz Evangelica, Tegucigalpa on **4820** at 0311, OM with a religious talk in Spanish. This 5kW transmitter is on the air in Spanish from 1100 to 0500 but the closing time can vary up to 0700. The programmes are mostly religious in content.

#### NORTH AMERICA

USA

AFRTS (Armed Forces Radio and Television Service), Greenville, North Carolina on **15430** at 1321, YL with the station identification then OM with a news review in a transmission beamed to the North Atlantic area and scheduled from 1100 to 2200. All

broadcasts by AFRTS are in English and are intended for US military personnel and their families, keeping them informed on both US and world news.

#### SOUTH AMERICA

Brazil

Radio Relogio Federal, Rio de Janeiro on 4905 at 0457, OM with some announcements in Portuguese, two pip time signals, sambas. Better known as Radio Relogio, this 5kW transmitter is scheduled on the air from 0800 to 0400. the minute time signals being superimposed throughout this period. Presumably the extended transmission period reported here was occasioned by a public holiday or some other special event. See also below, logged the same morning.

Radio Marjoara, Belem on 4955 at 0509, OM with a talk in Portuguese then a programme of songs and local-style music. This one radiates from 0800 to a 0300 variable sign-off with a power of 10kW.

#### Peru

Radio Atlantida, Iquitos on 4790 at 0216, OM with a political talk in Spanish with mentions of Cuba and campesinos (rural dwellers, ie peasants) and still talking at a 0252 retune. Logged on another occasion at 0425, OM with some promos (promotions) then the announcement "Musica Romantica" followed by music in keeping with the programme title. Radio Atlantida is often heard here in the UK and is by far the easiest of the Peruvian stations to log on the 60 metre band. The schedule is from 0900 to 0400 (Sunday from 1100 to 0430) and the power is 5kW.

#### ASIA

China

Xinjiang PBS (People's Broadcasting Station), Urumqi on 4330 at 1504, OM with announcements then some music and songs in the local style during a Home Service programme in Kazakh. The schedule is from 0000 to 0230, from 0530 to 0700 and from 1200 to 1700.

Yunnan PBS, Kunming on 4760 at 1540, a programme of orchestral music in the European style, heard more fre-

quently from Chinese stations in the last few years. The Home Service 1 in Chinese is carried by Yunnan PBS on this frequency from 2150 to 0100 (Sunday until 0800), from 0250 to 0600 and from 0920 to 1600 with a power of 50kW.

#### SOUTH-EAST ASIA

Indonesia

RRI Padang on **4003** at 1530, OM with announcements in Indonesian, chimes then OM with a newscast relayed from Jakarta. At 10kW, RRI Padang is on the air from 1000 to 1700 and from 2300 to 0130.

RRI Banda Aceh on a measured 4954.7, OM with what I can only describe as chants accompanied by pipe music then YL with a song in Indonesian, complete with local-style music and its occasional sound of gongs. The schedule is from 2200 to 0200 (Sunday 0200 to 0500), from 0500 to 0800 and from 1000 to close at 1600 but sometimes up to 1805. The power is 10kW.

#### **North Korea**

Radio Pyongyang on **9960** at 1430, OM with a talk in the Korean programme for Africa timed from 1400 to 1450. The English transmission for Africa is on this channel from 1500 to 1550.

#### Singapore

Radio Singapore on **5010** at 1530, OM with a pop song in the English language Home Service, radiated on this channel from 2200 to 0100 and from 1000 to 1630 with a power of 10kW. Also logged in parallel on **5052** (50kW).

#### PACIFIC

Australia

Radio Australia, Melbourne on 11945 at 0450, OM announcer with a programme of pop records in the English programme directed to South Africa from 0300 to 0500.

## NEAR AND MIDDLE EAST Bangladesh

Dhaka on 6240 at 1858, localstyle music with songs in Bengali, OM with announcements and the station identification in English at 1900 followed by a newscast of local affairs and events, all in the English/Bengali programme from 1815 to 2000.

#### Iraq

Baghdad on **15120** at 2132, YL talk about Iraqi musical instruments and music in the English transmission for Europe, timed from 2100 to 2150.

#### Oman

BBC Relay, Masirah Island on 11955 at 0516, OM with a news commentary in the English language World Service, radiated on this channel from 0330 to 0530.

#### CLANDESTINE

An unidentified clandestine transmitter on 3920 heard at 2045, OM with a harangue in Farsi (Persian), short excerpts of military music, shouted slogans then a marching chorus. Also logged at 0307 with a similar type of programme.

Radio Iran Toilers on **9250** at 1537, OM with a talk in Farsi, heard through the accompanying jamming signal. The transmissions are in Farsi and timed from 0230 to 0300 and from 1530 to 1630.

#### NOW HEAR THESE

Voice of the Strait, Fuzhou, China on **2430** at 1456, Chinese music in the classical style.

Haixia 2 programmes in Chinese and Amoy are radiated from 1200 to 1800, the Amoy slots being timed from 1400 to 1415, 1445 to 1500, 1600 to 1615 and from 1645 to 1700. The power is 50kW.

Xinjiang PBS, Urumqi, China on **4220** at 1445, YL and OM with a discussion in the Mongolian Home Service. The schedule is from 1130 to 1645 and from 2300 to 0300. A relay of the Radio Beijing minority language service is timed from 1430 to 1456. The power is 50kW.

#### NOW LOG THESE

Kuching, Sarawak, Malaysia on 4835 at 1550, YL with a song presumably, Bahasia Malaysia (Malay) together with music in the local style. The Home Service in Malay and Melanau is carried on this frequency from 2200 to 0130 and from 0800 to 1600. The power is 10kW. The sign-off ceremony was wiped out by the sudden appearance of utility interco-channel ference. REW



# THE COMMUNICATIONS AND ELECTRONICS MAGAZINE

- Regular well-informed columns on various aspects of amateur communication
- Up-to-date news on the latest technology
- Simple and useful constructional projects, plus clear explanations of the theory behind them
- Delivery to your door by publication date each month
- Inflation proof price guaranteed for 12 months

## On sale NOW at your newsagent and at equipment dealers

| RADIO & ELECTRONICS WORLD  | SUBSCRIPTION ORDER FORM  |
|--|--|
| To: Subscription Department • Radio & Electronics                      | PLEASE SUPPLY: (tick box) for 12 issues, all rates include P & P   |
| World • 1 Clarendon Road • Croydon • Surrey • CR0 3SJ Tel: 01-760 0409 | Inland         World-Surface         Europe-Air         World-Air           £15.60         £17.40         £21.50         £28.45                |
| NAME   | PAYMENT ENCLOSED:  Cheques should be made payable to Radio & Electronics World. Overseas payment by International Money Order, or credit card. |
| , 10011200   | CREDIT CARD PAYMENT   EXPIRY   |
| Postcode   | Signature  |

# THE PERFECT COMPLEMENT TO RADIO & ELECTRONICS WORLD



## With regular features like:

- ☆ DX DIARY: Don Field G3XTT with all the news of rare DX, contests and DXpeditions
- ☆ G3OSS TESTS: Angus McKenzie the fairest, most comprehensive reviews available anywhere

MORE NEWS, MORE FEATURES, MORE FUN, MORE STYLE

Make sure of your copy by placing a regular order at your newsagents or by taking out a post free, inflation proof subscription, with early delivery to your door each month

| İ | <b>AMATEUR RADIO SUBS</b>  | CRIPTION ORDER FORM   |
|---|--|---|
|   | To: Subscription Department • Amateur Radio • 1 Clarendon Road • Croydon • Surrey • CR0 3SJ Tel: 01-760 0409 | PLEASE SUPPLY: (tick box) for 12 Issues, all rates include P & P  |
| į | Surrey • CR0 3SJ Tel: 01-760 0409  | Inland         World Surface         Europe-Air         World-Air           £16.20         £18.00         £22.10         £27.10       |
| i | NAMEADDRESS.   | PAYMENT  ENCLOSED:  Cheques should be made payable to Amateur Radio. Overseas payment by International Money Order, or by credit card |
| į | ADDITEGO   | CREDIT CARD PAYMENT Card expiry date  |
| L | Postcode   | Signature   |

## FREE CLASSIFIED ADS

FREE CLASSIFIED ADS CAN WORK FOR YOU

We are pleased to be able to offer readers the opportunity to sell your unwanted equipment or advertise your 'wants'.

Simply complete the order form at the end of these ads, feel free to use an extra sheet of paper if there is not enough space on the order form. We will accept ads not on our order form.

Send to: Radio & Electronics World, Sovereign House, Brentwood, Essex CM14 4SE.

#### **DEADLINE AND CONDITIONS**

Advertisements will be inserted in the first available issue on a first come first served basis. We reserve the right to edit and exclude any ad. Trade advertisements are not accepted.

#### FOR SALE

Wayne Kerr CT53, 8.9 to 300MHz, sine/square wave o/p. Also Advance J1 audio generator, 0 to 50kHz o/p ex-Ministry types, £50 the pair or swap for any 2m gear or VHF/UHF PMR equip (140 to 180MHz, 420 to 480MHz) or WHY. Buyer must collect! Also have Datong PC1 SW conv, £70, gwo, suits FT290R. Chris G1EZJ, 52 Spode Street, Stoke on Trent, Staffs ST4 4DY. Tel: (0782) 46570 10am to 9pm any day

SEM Tranzmatch with Easitune, £45 or part exchange with FRG7 or Eddystone EC10 Mk2 receiver, difference paid in cash. Tel: (01) 794 9790

- Rogers 'LPA' coffee table style super-woofer complete with drive amplifier: rare personal use only, as new condition, £87. Works with any main amplifier. Will demonstrate for genuine enquirers. Also Dual 728Q t/table, quartz direct drive, new c/w Shure TKS380 special low mass cartridge (Ellipt), £135 (orig cost £216). Sid. Tel: (051) 355 2833 Multirecorder, Cutec MR402 4-track home
- Multirecorder, Cutec MR402 4-track home studio, tapes, speed 9.5cm/s, £210. Microphone, A&F MF by Foster, XLR, £20 (600Ω). Cardioid microphone, high/low imp XLR, £20. Alphanumeric keyboard, £5. Icom IC-2E, £105. Tel: (0484) 548392 or 25589
- AOR2002 scanning receiver + GPU5 2m collinear and GPU7 70cm collinear, £375. Icom IC-2E h/h with case and sp/mike, £125. Signal R532 air band scanning receiver complete with PSU, case, nicad pack, charger and helical, £175. All equipment in mint condition with original boxes, instructions etc. Ian G6NKB. Tel: (0509) (Leics) 502989 after 6pm
- Maplin electronic piano, working, £100 ono. Transformers, 0-55V @5A, £10. 0-10-12-15-17V×2 @1A each, 2 off, £3 each. 0-15-20V×2 @1A each, £1.50. Toroidal 0-35V×2 @2.28A each, £6. 1000µF @150V dc reservoir capacitors, 2 off, £1 each. Panel meters, 0-50 µA 4 inch, 2 off, £5 each. 0-100 µA 2 inch, £3.50 watt 8 ohm 12 inch speakers, Baker, 2 off, £10 each. 30 watt 8 ohm horns, 2 off, £3 each. Case 200 × 100 × 150mm, aluminium, new, £5. Vero G-range case, 224 × 64 × 176mm, new, £12. Gould Advance OS240 dual-trace 10MHz oscilloscope, needs good service and calibration, with manual, any reasonable offer. Magazines: Hobby Electronics November 1980 to December 1983 no gaps, offers. Practical Electronics January 1978 to November 1984 no gaps, offers. Practical Wireless May 1977 to December 1982 no gaps, offers. Also two HE and one PE binders, £2 each, new. All mags are bound. Prices open to offers. I Spearman, 18 Queensway, Shelley, Ongar, Essex CM5 0BN. Tel: (0277) 362197 or (0268) 22932
- Pye Ćambridge, £14. lambic keyer, £12. 450V dc PSU, £1.50. BSR record deck, £4. Garrard AT6 record deck, £6. TF801A sig gen, £20. AVO 47A, £30. 2m Tx, 6/40 PA, £25. Low-band Tx, 6/40 PA, £18. Low-band Rx, £18. 8MHz VFO, £5. Stereo receiver, LW/MW/FM, Realistic STA77L, £30. 18AVT HF antenna, 10m/15m/20m sections only, £10. 30 amp PSU, 13.8 volt, £50. Ask for Gino on Melton Mowbray (0664) 500228
- Scanners: I have thousands of interesting frequency allocations, also many scanner and radio mods plus all sorts of bug circuits. For a list of what I've got send sae to Box 71, Bournemouth BH9 1DT
- Trio TS780 dual-band 2m/70cm multimode trncvr,£680, buyer to arrange carriage. Elvin Bailey GM8BBA QTHR. Weekday telephone number: (0698) 284861
- Yaesu FRG7 receiver, as new, forced sale hence only £99 with instructions. Computer-compatible desk top cassette recorder, mains or battery, builtin condenser microphone or extension microphone (supplied), still boxed, £10. Tel: Dun-

stable (0582) 62030 after 6.00pm

■ 934MHz Commtel transceiver with many extras for mobile and home base use, including power supply. All in new condition and boxed, £360 postage and packing paid. Cheaper if buyer collects. SPC-300D ATU, handling capability 1kW, £160 buyer collects. Mr M Marsden, 205 Moss Lane, Burscough, Ormskirk, Lancs L40 4AS. Tel: (0704) 892088 afternoons or evenings

■ SEM Tranzmatch with Ezitune, £50. Datong RF speech clipper, £40. Astatic 1104 desk mike, crystal audio, £30. Beeb 6502 2nd processor inc ROMs, manual etc, £90. Most of above used once only, all as new. Unused new 30ft telescopic mast complete with guying kit, £60. Tel: (0241) 72273 after 2pm any

day

Wayne Kerr instruction manual for component bridge B521, 37 page reprint, £4. New boxed AMF 3-pole c/o relays, 240V ac coils with plug-in bases, 10 amp, £2 ea. Ditto ITT and Engle & Gibbs. Marconi signal generator, 10-485MHz, handbook, vgc, £65. Airmec electronic voltmeter 314A, 300mV-300V ac/dc & ohms, £25. Sentinel HF preamp, £6. 18 inch b/w TV, £8. TT145 transistor checker, £5. Mr May. Tel: (0730) 892143 (Hants)

■ Tektronic plug-ins type D – high gain; M – four trace; K – fast rise; H – wideband; G – OK but needs new plug. All in exc working cond. Also Heathkit lab scope, 5 inch model 10-12 with leads and manual, Will sell or swop for computer hardware or WHY. S Deacon G6HVS, 25 Moseley Road, Poulton Road Estate, Berington, Wirral, Merseyside. Tel: (051) 334 6859

#### FREE CLASSIFIED ADS FREE CLASSIFIED ADS CAN WORK FOR YOU

We are pleased to be able to offer readers the opportunity to sell your unwanted equipment or advertise your 'wants'.

Simply complete the order form at the end of these ads, feel free to use an extra sheet of paper if there is not enough space. We will accept ads not on our order form. Send to **Radio & Electronics World,** Classified Ads, Sovereign House, Brentwood, Essex CM14 4SF

- JVC radio/TV/cassette recorder, FM, SW, MW, TV-VHF, TV-UHF. Variable sound monitor mixing play system, in good condition, suitable DX-TV. Exchange for CR100 communications receiver, must be unmodified and in good condition. Tel: (08357) 314
- DX-TV: Labgear up-converter CM 6018/RC; South-West Aerials WB1 Band I aerial; 20 yards low-loss co-ax cable, plugs and connecting lead, used indoors only. Purchased in May 1986, lost interest since! £39 the lot. A Rose. Tel: (021) 458 5374 evenings (south Birmingham)
- Copper tube with end cap, suit cavity filter 70cm or higher, £5. Wharfdale Linton speakers, light grain cabinets, pair, £40. RA17 Rx with cct, £100. 10m SSB plus amp, 70W, £50. Rotator, £30. ZX81 with sound and speech boards, £20. 2m Pye base stn, 12W RF, 6ch fitted, £25. Yashica 44 (baby Rolli) TLR camera in leather case, £35. ¼ plate bellows camera, £30. Swop WHY. Ben. Tel: Kidderminster 743253
- 36 min relays 5-12V, 2-4 pole. 10 various relays, all new, enclosed. Over 40 terminal blocks and edge connectors, new, for PCBs. 1 xtal cal. 6 xtals. 6 various PSUs. All mint and unused, £50 the lot

ono. J S Edwards, 58 Furnham Road, Chard, Somerset TA20 1AP. Tel: Chard 2848

■ Revco R\$2000 scanning receiver, FM/AM, mains or 12 volt, 6 months old, ygc, £165. Buyer collects. Tel: Nuneaton (0203) 384859

■ Trio R-600 HF gen coverage synthesised Rx, £210. Price includes personal delivery up to 100 miles. Tel: (0284) 704152 evenings, weekends

- Fuba XC391 wideband UHF aerial complete with rotator & stabiliser bearing, mast and heavy duty wall brackets, as new, £75. Roger. Tel: Nottm (0602) 200481
- Collins R390A URR receiver, 0-32 megs. Good condition, inc manual, £260 plus carriage. Yaesu FP707 20 amp power supply, vgc, £95. Microwave Modules 144/28 t/verter, vgc, £75. All items ono. GW0FGM, QTHR. Tel: (0970) 828062
- Icom ICR7000, very little use, 5 months old, £650 ono. Ian Burns. Tel: Swanley (0322) 68011 extn 266, daytime only
- Microwave Modules MMC 28/144 converter, in good condition and perfect working order, highest offer secures. Wanted: Yaesu FRV7700 converters in perfect working order and good condition. Also wanted program for computing Maidenhead locators on Atari computers. Can anyone help me? Phone Ian on Lincoln (0522) 46145
- Bearcat 220FB scanner, nice condition, hardly used. Will swap for 2 metre mobile or sell, no reasonable offer refused. Tel: (0268) 750978 (Benfleet, Essex)
- Electronics Today, 141 copies April 1972 to December 1983 in vgc, £10. Tel: Slough 45939 Teletype, Westrex ASR33 type with reader,
- Teletype, Westrex ASR33 type with reader, punch and on pedestal. Ericsson pulse generator. Solartron data logger containing DVM. Space wanted so £10 to clear the lot, buyer collects. Tel: Slough 45939
- 934MHz antennas: JVL 38-element loop yagi, £50. Les Wallen home collinear, £15. Both little used. Too large to post! Ring Andy on (0604) 844130
   Tektronix oscilloscope, 20MHz bandwidth, dual timebase with delay facility, built-in calibrator, valve circuitry, suitable for home or lab use, perfect working order, size approx 25 × 12 × 15 inches, £100. Tel: Basildon (0268) 415850/412167
- Coaxial relay. Never used, boxed, complete with original instructions etc. Toyo Tsusho model CX-520-D, N-type connections, magnet voltage range 9-15 volts dc. Cost over £35, will sell for £10. Sanyo amplifier and tuner, both in excellent condition (less than 9 months old), £55 the pair. Sanyo hi-fi speakers, 30 watts rms per channel, black ash finish. Excellent condition and sound, £20. Tel: Brentwood (0277) 219788
- Datong PC1 short wave to two metre receive converter (to suit FT290 etc), £65 ono. Also have Advance J1 audio signal gen, £30 ono. Wayne Kerr CT53 8.9 to 300MHz signal gen, £30 ono or £50 the pair, or swap for black and white video camera in good cond. Also swap gens for Pye UHF gear. WHY. FNB-3 10.8 volt battery (FT209), £20 (I use FNB-4A). Chris Barker, 52 Spode Street, Stoke on Trent, Staffs ST4 4DY. Tel: (0782) 46570 any time (buyer must collect)
- Final clearance: your very last chance to get the bargain of a lifetime. A car boot full of electronic components and equipment, value £250 plus. First £50 accepted. Can deliver for small extra charge. Also brand new components, 300 assorted, includes transistors, diodes, ICs, capacitors, resistors, pots, transformers, etc, really useful stuff. Sent by mail for £5.00 post free. Also many new valves from 5p. 40 Seymour Close, Selly Park, B'ham B29 7JD. Tel: (021) 472 3688
- Variable voltage regulator, 0-240V, 0-2A, £40. AVOmeter 8, £60. Capacitance meter, 0pF to 10μF, £15. Agar isolation transfmr, 500VA, £40. AVO 30kV

probe, £10. AVO transistor tester type TT169 plus case, £10. Edgecumbe Peebles loop impedance meter plus case, £60. Evershed Vignoles safety ohm meter, 12mA max 0-40 ohms, £20. Lawrence, 9 Mill Road, Dymchurch, Kent TN29 0NY. Tel: (0303) 873434

■ Shack clear-out: 2 pairs Pye Pocketfone 70cm with night call charger, vehicle adapter and manual. ZX81 16K with Scarab RTTY board and prog, £20. Two BCC 45G xtal 2 metre sets with manual, £15 each. Spectrum + with printer, joystick, progs, £80. ZX81 16K with Maplin keyboard, £15. Tinlex printer for ZX81 or Spectrum, £15. 10FM converted CB, £20. ZX81 16K RAM pack, £5. Sell or exchange WHY. Tel: (0932) 247486 (Surrey, near Sandown Park)

#### WANTED

- ZX80, ZX81 or Spectrum computers in any condition, also good condition Eddystone 750, p&p paid. Please send price and photo to Andrew Byrne, 8 Bentley Park, Bray, Co Wicklow, Ireland
- Ayr teletext adaptor Mod T1, service manual, circuit and/or details of any mods for above. Harry, 49 Oak Crescent, Garforth, Leeds LS25 1PW. Tel: (0532) 866897
- Eddystone loudspeaker, good price offered. Frank Ashcroft G4CJL, Rose Cottage, Southmead Lane, Henstridge, Templecombe, Somerset BA8 0RJ. Tel: (0963) 63357
- Realistic crystal scanners, VHF/UHF, eg PRO 53 for about £25. Marine VHF Tx/Rx, possibly converted PMR. Also cheap transistor radio covering 1.6-4MHz marine AM. E Carvill, 8 St Martin's Crescent, South Heighton, Newhaven. East Sussex BN9 0PH. Tel: (0273) 516801
- Disabled and housebound enthusiast requires the assistance of an experienced constructor in aligning and checking the Cirkit 2m mini-synth board project. If you can help, ring Norman in Surbiton, Surrey: (01) 390 2650

- Information and circuit diagram etc for Lafayette LR-1500TA solid-state receiver/amp. Tel: Bournemouth 533278 or write to Mr P Portmans, 127 Hankinson Road, Charminster, Bournemouth, Dorset
- ATU for SWL in exchange for Creed 444. I also have US Army Klienschmidt TM11-2232 page printer with matching TT179B-FG rep-reader-PSU Exchange for ATU or audio filter or WHY? Tel: (0535) 600667 evenings or weekends (Keighley)
- Any literature on MW broadcast bands UK, whip aerials for home base listening, also advice on aerial tuning unit, general coverage. Write with full details, cost etc (dealers please send). J Cureton, 91 Paston Ridings, Peterborough PE4 6UX. Tel: (0733) 75443

#### FREE CLASSIFIED ADS FREE CLASSIFIED ADS CAN WORK FOR YOU

We are pleased to be able to offer readers the opportunity to sell your unwanted equipment or advertise your 'wants'.

Simply complete the order form at the end of these ads, feel free to use an extra sheet of paper if there is not enough space. We will accept ads not on our order form. Send to *Radio & Electronics World*, Classified Ads, Sovereign House, Brentwood, Essex CM14 4SE.

- Racal RA117, working order not important. Tel: Taunton (0823) 75776 evenings
- PCB servicing extender boards for Pye Olympic M201 (AM) radio-telephone. Elements for Bird thruline type 43 Nos 50H, 25A, 25B, 25E and 250C.

Bird thruline wattmeter type 43. Black Star freq counter Meteor 1500. Service manuals for all variations of Pye Cambridge radio-telephone. Tel: (0407) 741879, GW6KZU

- Service manual for Fisher tuner/amp type 400-TTM. S H Bennett, 'Ashley', Lambs Lane, Lawshall, W Suffolk IP29 4PE. Tel: Bury St Edmunds (0284) 830411
- Australia calling: vîntage wireless set collector, interested in collectable items from UK, would like to correspond with person of similar interest with view to one or two-way trade, exchange. 16 Lesley Avenue, Carlingford 2118, Sydney, Australia (Airmail please)
- Used radio-telephone equipment, portables and mobiles, working and preferably with xtals, any band, AM or FM. Please write Mr D Jevens, 3 Oaktree Rise, Newlands, Newtown Road, Wexford, S Ireland
- On/off volume squelch switch for Cobra 1486TL DX. H Hume, 17 Langton Road, Edinburgh EH93DA
- Scope manual urgently required to cover Tektronix 585A Serial No 13150. I will buy or pay to borrow for copying. Please write to Peter Hatfield, 55 Elm Court, Sunbury Cross, Middlesex TW16 7DJ
- Early wireless sets, anything pre-war considered. Also early wireless components. Tel: Reading (0734) 883799
- Valves wanted: two volt triodes, dull or bright emitters up to 1930s, anything considered in any condition. Also copy of Harmsworth Radio Encyclopaedia. Private collector, please write with details. Mr T Buckmaster, 51 North Road, Broadwell, Nr Coleford, Glos
- For FT7S Yaesu VFO or Yaesu Rx, not too expensive, OAP. All letters answered. David, c/o Davis, 1 Milovaig Avenue, Glasgow G23 5HY
- Has anyone a 2 metre converter that they have no use for? Please sell it to me for a reasonable price, OAP. Robert Boughton, 6 Southmead Close, Folkestone, Kent. Tel: (0303) 76230


### FREE CLASSIFIED AD ORDER FORM

| Send to: Radio & Elec                                | tronics World Clas                   | sified Ads Sover          | eign House Brent | twood · Essex · ( | CM14 4SE |
|--|--------------------------------------|---------------------------|------------------|-------------------|----------|
| Classification: (tick a sheets for second and subset | appropriate box) If y                |                           |                  |                   |          |
| For Sale   |                                      | Wanted                    | •••••            |                   |          |
| USE BLOCK CAPIT To avoid mistakes please wr          | ALS (One word pite clearly and punct | per box)<br>tuate your ad |                  |                   |          |
|  |                                      |                           |                  |                   |          |
|  |                                      |                           |                  |                   |          |
|  |                                      |                           |                  |                   |          |
|  |                                      |                           |                  |                   |          |
|  |                                      |                           |                  |                   |          |
|  |                                      |                           |                  |                   |          |
|  |                                      |                           |                  |                   |          |
|  |                                      |                           |                  |                   |          |
| Name/Address<br>Postcode/Telephone                   |                                      | A4 5-7                    |                  |                   |          |
|  |                                      |                           |                  |                   |          |

#### **USE SEPARATE SHEET FOR MORE WORDS**

Ensure that you have included your name and address, and/or telephone number

**CONDITIONS:** Your ad will be published in the first available issue. We will not accept trade advertisements. We reserve the right to exclude any advertisement.



#### ETESON ELECTRONICS



15B Lower Green, Poulton-le-Fylde, Blackpool Tel: (0253) 885107

Open: 9.30am - 12.30, 1.30 - 5.30. Closed Wed & Sun. Electronic Component Specialists.

wide range of electronic components, IC's, capacitors, transistors, resistors, plugs and sockets etc.

- **MICROCOMPUTERS** \* PERIPHERALS
- \* INSTRUMENTATION For fastest, best CASH offer, phone

**COMPUTER APPRECIATION** Canterbury (0227) 470512 Telex: 966134

#### SPECIAL OFFER

Universal Nicad Charger with 4 AA/ HP7 rechargeable batteries £6.95 Charges any conbination PP3, AA, C and D cells

**NEW** Nicads available send for price list

Above items add 80p p&p goods sent by return.

#### **CROYDON DISCOUNT ELECTRONICS (RE)**

**40 Lower Addiscombe Road Croydon CRO 6AA** 

#### **BEAM VIDEO**

Throughout the house on Channel 36. Price £10.50 + P&P 50p. Phone for leaflet:

Electronic Mailorder A 62 Bridge Street, Ramsbottom Lancs BLO 9AG Tel: 070682-3036 (24hrs)

#### **PROFESSIONAL ELECTRONICS TECHNICIANS**

Short re-training courses (3 week)

VCR SERVICING
MICROCOMPUTER SERVICING

MSC GRANT AID PAYABLE TO EMPLOYERS (ATS GRANT 50% OF FEES). UNEMPLOYED MAY BE ELIGIBLE FOR FULL JTS GRANT AID

HIGH PRACTICAL CONTENT ON ALL COURSES

Also part-time & evening courses for BTEC ONC and HNC awards or professional institutions examinations.
BRITISH COMPUTER SOCIETY Part 1 (AMBCS)
ENGINEERING COUNCIL Part 1 (C.Eng.)

The LONDON ELECTRONICS COLLEGE Dept, **8rompton Institute** 

Penywern Road, London SW5 9SU Tel: 01-373 8721 PRESTEL\*2115495

#### PNP COMMUNICATIONS **Test Equipment**

Check your SSB power output and linearity with our two-tone test oscillator type T30.

Kit £28.50 Built £39.50

Built in watch-dog timer (Requires dummy load and Oscilloscope)

Send a large (A4) SAE for full Cat. Please add VAT at the current rate Access Barclaycard (VISA) welcome.

62 Lawes Avenue, Newhaven East Sussex BN9 9SB. Tel: (0273) 514465.

#### **AGRIMOTORS**

MERTON CB AND RADIO CENTRE MERTON GARAGE AND POST OFFICE, MERTON. Nr OAKHAMPTON, DEVON EX20 3DZ

OPEN 6 DAYS 9-6 LUNCH 1-2pm (SUNDAYS BY APPOINTMENT) SPECIALIST IN 934 MHz SUPPLIERS OF ALL 27MHz AND 934 MHz EQUIPMENT AMATEUR ACCESSORIES CATERED FOR 08053 200

#### G.W.M. RADIO LTD

40/42 PORTLAND ROAD, WORTHING, SUSSEX. Tel: 0903 34897

GEC multimeters £30 inc p&p Singal generator advance type **B4B** directly calibrated from 30KHz to 30MHz £35 Inc. Fantavox public address Amps, 20 watts, 4-8 or 16 ohm DT70 Voltline output 230V, AC, or 12V DC £29 inc p&p. 'Trend' Telegraph plus data generator message generator No 1A 'Trend' Telegraph plus data generator message generator No iA 'Trend' Data Transmission test set No 1-18. Open to inspection and reasonable offer

Many one off bargains in test equipment, discontinued lines and factory surplus available for callers

#### SERVICE MANUALS

Any Music System, Mono TV ..... £5.00 Any Amateur Radio, Colour TV £10.00 Any Video Recorder, Colour TV......£15.00

> State Make/Model/Type with order. Plus £1.00 post. SAE enquiries

**MAURITRON (REW)** 

8 Cherry Tree Road, Chinnor, Oxon OX9 4QY

### THE SCIENTIFIC WIRE COMPANY

|             | ENAME    | LLED COPP | ER WIRE  |      |
|-------------|----------|-----------|----------|------|
| SWG         | 1lb      | 8oz       | 4oz      | 2oz  |
| 8 to 34     | 3.63     | 2.09      | 1.10     | 0.88 |
| 35 to 39    | 3.82     | 2.31      | 1.27     | 0.93 |
| 40 to 43    | 6 00     | 3.20      | 2.25     | 1.61 |
| 44 to 47    | 8.67     | 5.80      | 3.49     | 2.75 |
| 48          | 15.96    | 9.58      | 6.38     | 3.69 |
|             | SILVER P | LATED COP | PER WIRE |      |
| 14 to 30    | 9.09     | 5.20      | 2.93     | 1.97 |
|             | TINN     | ED COPPER | WIRE     |      |
| 14 to 30    | 3.97     | 2.41      | 1.39     | 0.94 |
| Fluxcore    |          |           |          |      |
| 0 - 1 - 1 - |          |           |          |      |

r 5.90 3.25 1.82 0.
Please add 15% VAT. Orders under £2 add 20p.
SAE for list of copper and resistance wire.
Dealer enquiries welcome.

This method of advertising is available in multiples of a single column centimetres -(minimum 2cms). Copy can be changed every month.

#### RATES

per single column centimetre: 1 insertion £9.65, 3 — £9.15, 6 — £8.65, 12 — £7.75.

\_\_\_\_\_



#### RADIO & ELECTRONICS WORLD SMALL AD ORDER FORM

| TO: | Radio & Electronics World Sovereign House       |
|-----|---|
|     | Prontugod Ferry CM14 4SE Fingland (0277) 219876 |

|      | Brentwood · | Essex C | M14 45E | England · | (02//) 2198/6 | ) |
|------|-------------|---------|---------|-----------|---------------|---|
| PLEA | SE RESER    | VE      | centime | etres by  | columns       |   |

COPY enclosed....... to follow......

Cheques should be made payable to Radio & Electronics World, Overseas PAYMENT ENCLOSED:.....

payments by International Money Order +
Credit Card
CREDIT CARD CHARGE TO MY ACCOUNT..... EXPIRY DATE

ADDRESS ..... SIGNATURE ......TELEPHONE.

P C



#### **GROSVENOR** SOFTWARE (G4BMK) **AX2S Packet Radio**

Dragon 32/64 and Tandy Color

A breakthrough in Packet Badio - AX25 stand-alone software in ROM cartridge, plus a built VHF 1200 Baud modem for just £99!

Full AX25 implementation with up to 6 simultaneous connections, optional beacon, and digipeater operation. HF kit available soon, Send an SAE for full details of this and RTTY CW SSTV and AMTOR.

2 Beacon Close, Seaford. East Sussex BN25 2JZ Tel: (0323) 893378

#### COMPONENTS TESTER

TURNS ANY OSCILLOSCOPE WITH X-Y INPUT Facility into a valuable component Tester. TESTS all types of semi-conductors, capacitors, resistors etc. in or out of circuit and displays result on CRT. Ideal fault finding tool complete with test leads and instructions. Only £19.95 + £2.00 p&p Send cheque/PO to:

**DMR Electronics (RE)** 23 Regent Street, Queenabury, Bradford, W Yorkshire BD13 1AU TELEPHONE (0274) 882892

Computer Aided Design PCB Layout from your schematic drawings Single and double sided. Output as either pen-piot, photo-piot or prototype PCB's Includes component overlay, solder mask and computer drawn schematic. Further details from

TrucounT Ltd, PO Box 11, Burntwood, Walsall, WS7 OLS, or Phone (05436) 75588

#### JAPANESE Ic's (PART OF OUR RANGE)

AN301 E3.50. AN7140 E2.20. AN7145 E1.95. AN7146 E2.20. BA532 E1.60. BA532 E1.60. BA532 E1.60. BA536 E2.40. HA1377 E2.20. HA1398 E2.75. HA13001 E2.95. LA4460 E1.80. A4461 E1.80. LA4507 E4.25. LC7137 E2.75. M61515 E2.50. M51517 E2.80. M83736 E1.80. M83712 E1.50. M83722 E3.50. M83730 E2.50. M51517 E2.80. M83730 E2.50. M83731 E3.50. M83736 E2.50. M83731 E3.50. M83736 E2.50. W83736 E2.50. 
T POWELL 16 PADDINGTON GREEN LONDON W2 1LG OPEN MON-FRI 10AM-SPM, SAT 9AM-12 NOON. TELEPHONE: 01 723 9248 ACCESS/VISA. TELEPHONE ORDERS ACCEPTED OVER £5.00

## **NEXT ISSUE** ON SALE 12th FEBRUARY 1987

#### RF DEVICES AT ROCK **BOTTOM PRICES!**

Nobody beats us!

Over 30,000 RF devices at low prices REPLACEMENT RF TRANSISTORS MRF454 HF/SSB 80W £18.20 MFR450 HF/SSB 50W £11.60 MRF238 VHF/FM 25W £12.80 MRF475 HF/SSB 20W £2.99 2SC1969 HF/SSB 18W £2.50 2SC2043/1307 HF 16W £2.00 2SC1947 VHF 3.5W £7.60 2SC1946A VHF 32W £14.30

#### REPLACEMENT RF POWER MODULES

M57704/SAU3 UHF 15W £36.00 M57712/SAV7 VHF/FM 25W £39.00 M57713/SAV8 VHF/SSB 15W £39.00 M57716/SAU4 UHF/SSB 15W £49.00 M57719 VHF/PMR 15W £29.00 M57727 VHF/SSB 38W £45.00 M57749/SAU11 934/FM 7W £29.00

Send £1.00 p&p and SAE for full list All prices inc. VAT Many Ic's and other types in stock

RAYCOM LTD **DEPT RE 584 HAGLEY RD WEST QUINTON BIRMINGHAM B68 OBS** 

021 421 8201-3

(24hr answer phone)

#### G4 DXX Video Electronics

For Icom, Dray, Wells, DAIWA, Datong. N934 MHz equipment, logbooks, rotators, cable, etc.

OPEN 9-5pm, Closed Wednesdays

141 Lancaster Road, Morecombe, Lancashire LA4 SQJ 2

Phone: (0524) 418873

COILS AND CHOKES PREVIOUSLY MADE BY DENCO SAE PRICE LIST

**8 BRUNEL UNITS, BRUNEL** ROAD, GORSE LANE IND **ESTATE, CLACTON, ESSEX** CO15 4LU. TEL: (0255) 424152

## 2 METRE COLLINEAR UVRAL X2 5/8 over 5/8 An omni directional antenna

giving low angle radiation. The ideal base station vertical. Ruggedly constructed for long life.

**Technical Specification** 6 dB Impedance 50 Ohms Max Power 100 Watts Length SWR 144 to 146Mhz 3.14 metres Less than 1.5 Wind Loading 4.6 Kgf at 100mph 1.2 Kgs Weight Mounting Diameter 25mm Free 'N' Socket

Send cheque or postal order for £29.95 plus £2.50 postage to:

**BUCKLEYS (UVRAL) LTD.,** BETA WORKS. RANGE ROAD. HYTHE, KENT CT21 6HG Tel. No. (0303) 60127/60128



ı

ı 1

RATES 20mm x 59mm single 40mm x 59mm double

---

3 issues Ad space 12 issues 6 issues £47.00 prepayment €88.00 £158.00 €94.00 £176.00 £316.00

#### RADIO & ELECTRONICS WORLD COUNTY GUIDE ORDER FORM

| 10 |      |     | ectronics |         |         |     | House | Brent | wood | <ul> <li>Essex</li> </ul> |
|----|------|-----|-----------|---------|---------|-----|-------|-------|------|---------------------------|
|    | CM14 | 4SE | · England | ּ (02 ל | 7) 2198 | 376 |       |       |      |                           |

print your copy here ...

#### NUMBER OF INSERTIONS REQUIRED

3 .....£47.00.... 3 .....£94.00.... 6.....£176.00.... 12.....£158.00..... 12....£316.00.... Single County Guide Double County Guide

**PAYMENT ENCLOSED** 

2 \_

please mention RADIO & ELECTRONICS WORLD when replying to any advertisement

Cheques should be made payable to Radio and Electronics World. Overseas payments by International Money Order

Conditions — Payment must be sent with order form. No copy changes allowed. Ads accepted subject to our standard conditions, available on request.

Registered No 2307667 (England) T

| С | Р | 1 |  | T | 1 |  |  |  |  |  |  |
|---|---|---|--|---|---|--|--|--|--|--|--|
|   |   |   |  |   |   |  |  |  |  |  |  |

1

# **ADVERTISERS INDEX**

| Aerial Techniques51        | Keytronics18                                 |
|----------------------------|--|
| Bi-Pak 49<br>J Bull 21     | Matmos 54                                    |
| Bunacamp 13                | Brian Reed49                                 |
| Comex Systems              | Reltech48                                    |
| PM Components6, 7          | Sendz68                                      |
| Danesbury51                | Sherwood Data33 Specialist Semi-Conductors36 |
| Display Elect14, 15        | Stamford Elec28                              |
| Edwardschild48             | Stewart of Reading58                         |
| D C Electronic 33          | C R Supply49                                 |
| Electro Supplies 48        | T Systems 33                                 |
| Hart Elect32               | Technical Software 33                        |
| Hedley's                   | Telecomms67                                  |
| 1000                       | Washawa Flan                                 |
| lcom34, 35<br>Interbooks28 | Western Elec10                               |
| 1111G1D00K520              | R Withers2                                   |



## **ADVERTISING RATES & INFORMATION**

| <b>DISPLAY AD RATES</b> |             | series rates for consecutive insertions |          |          |           |
|-------------------------|-------------|---|----------|----------|-----------|
| depth mm x width mm     | ad space    | 1 issue                                 | 3 issues | 6 issues | 12 issues |
| 61 x 90                 | ½spage      | £91.00                                  | 00,682   | £82.00   | £73.00    |
| 128 x 90 or 61 x 186    | 1/4 page    | £160.00                                 | £150.00  | £145.00  | £125.00   |
| 128 x 186 or 263 x 90   | ½ page      | £305.00                                 | £290.00  | \$275.00 | £245.00   |
| 263 x 186               | 1 page      | £590.00                                 | £560.00  | £530.00  | £475.00   |
| 263 x 394               | double page | £1140.00                                | £1070.00 | £1020.00 | £910.00   |

| <b>COLOUR AD RATES</b>             |                  | colour rates<br>exclude cost<br>of separations | series rates for consecutive insertions |                    |                    |  |  |
|------------------------------------|------------------|--|---|--------------------|--------------------|--|--|
| depth mm x width mm                | ad space         | 1 issue  | 3 issues                                | 6 issues           | 12 issues          |  |  |
| 128 x 186 or 263 x 90<br>297 x 210 | ½ page<br>1 page | £420.00<br>£810.00                             | £395.00<br>£760.00                      | £375.00<br>£730.00 | £335.00<br>£650.00 |  |  |

#### Outside back cover 20% extra, inside covers 10% extra 10% extra [Bleed area = 307 x 220] 15% extra **SPECIAL POSITIONS**

| DEADLINES |                        | *D                         | *Dates affected by public holidays |               |  |  |  |  |
|-----------|------------------------|----------------------------|------------------------------------|---------------|--|--|--|--|
| issue     | colour & mono proof ad | mono no proof and small ad | mono artwork                       | on sale thurs |  |  |  |  |
| Mar 87    | 15 Jan 87              | 21 Jan 87                  | 23 Jan 87                          | 12 Feb 87     |  |  |  |  |
| Apr 87    | 12 Feb 87              |                            |                                    | 12 Mar 87     |  |  |  |  |
| May 87    | 12 Mar 87              | 18 Mar 87                  | 20 Mar 87                          | 9 Apr 87      |  |  |  |  |
| Jun 87    |                        | 22 Apr 87                  | 24 Apr 87                          | 14 May 87     |  |  |  |  |

SERIES RATES
Series rates also apply when larger or additional space to that initially booked is taken. An ad of at least the minimum space must appear in consecutive issues to qualify for series rates Previous copy will automatically be repeated if no further copy is received. A hold ad is acceptable for maintaining your series rate contract. This will automatically be inserted if no further copy is received bipsipaly. Ad and Small Ad series rate contracts are not interchangeable.

**COPY**Except for County Guides copy may be changed monthly.

No additional charges for typesetting or illustra-tions (except for colour separations).

For illustrations just send photograph or artwork. Colour Ad rates do not include the cost of separations.

PAYMENT
Above rates exclude VAT
All single insertion ads are accepted on a pre-payment basis only, unless an account is held
Accounts will be opened for series rate advertisers
subject to satisfactory credit references
Accounts are strictly net and must be settled by
publication date

CONDITIONS

10% discount if advertising in both Radio & Electronics World and Amateur Radio A voucher copy will be sent to Display and Colour advertisers Ads accepted subject to our standard conditions,

FOR FURTHER INFORMATION CONTACT
Add a Scepted subject
Radio & Electronics World, Sovereign House, Brentwood, Essex CM14 4SE
(0277) 21987.

# TELECOMMS BUMPER CATALOGUES

HIGH QUALITY BRITISH MADE HIGH POWER VARIABLE CAPACITORS



IDEAL FOR ATU'S OR AMPLIFIERS UP TO 3kW

TC500 Variable capacitor CAPACITY: - 26-500 pF

VOLTAGE: - 7.8kV Max SIZE:- 101 x 105 x 165mm AIR GAP:- 2mm

TC250 Variable capacitor CAPACITY:- 13-250 pF VOLTAGE:- 7.8kV Max

SIZE:- 101 x 105 x 88mm AIR GAP:- 2mm



#19.95 2 plus £1 p&p.

£263

€24.95

## WIDEBAND ANTENNA

TRANSMIT MAX POWER GAIN

70-700 MHz 70-500MHz 500W 3.5dB

WIDEBAND DISCONE RECEIVING ANTENNA Element) 70-500MHz

**NEW BEARCAT H/HELD** SCANNING RX.
MODEL 100XL
Receives 8 bands plus aircraft
band. 16 Channels, priority
keyboard look and lighted display
66-88 MHz 118-174 MHz 406-512 MHz

66-88 MHz 118-174 MHz 406-512 MHz



Base receiver 66-88MHz 118-174MHz 406-512MHz with 16 channe memory/scan

#### BEARCAT DX1000 COMMUNICATIONS RECEIVER



10 channel micro-processor controlled memory

## CB .....£1 AMATEUR .... £1 934 MHz ..... £1

Each catalogue is packed full of info. and includes a£2 voucher.

## NEVADA TC52 1/2 WAVE

This top class half wave uses high This top class half wave uses high grade aluminium and a low loss coil handling up to 1 KW WIND RESISTANCE: 75 MPH GAIN: -25 dB FREQ: -28-30MHz plus £4 p&p

## NEVADA TC58 5/8 WAVE

Using hip grade aluminium and a low loss coil complete with small radials this antenna is our most popular amongst the 29MHz fraternity PoWER: 1kW GAIN: 35 dB FREO: 28-30MHz LENGTH: 66 MTRS plus £4 p8p

#### SALIUT 3/4 WAVE

Using a unique base hoop this anten offers exceptional ground wave coverage on 10 FM POWER: 2kW POWER: - 2kW GAIN: - 45 dB FREQ: - 28-30MHz LENGTH: - 91 MTRS

£85.19

THIMAN

#### ZETAGI DL150

RF DUMMY LOAD AND POWER METER

A very accurate unit for the service dept. or discerning enthusiast. FREQ: 0.5MHz-500MHz POWER: 150 Watt Max in 3 ranges 0-3, 0-15, 0-150W.

## ZETAGI 500

SWR AND POWER METER

For the enthusiast who wants the very best. A twin meter unit with push button control for either 75 OHM or 50 OHM cable. FREQ:- 3-200MHz
POWER:- Up to 2kW
£41 · 46

## THIMAN FD 1350 1.3GHz FREQUENCY COUNTER

FREO: 10Hz.135GHz
SENSITIVITY: 43mV at 1GHz
DISPLAY: 8 Digit
SUPPLY: 9:12 Volt DC FINNAN

#### 2 MTR HANDHELD

CT1600 A superbly sensitive new handheld covering 142-149MHz

• Repeater shift
• High/liow power 15/0.5 Watt

Thumbwheel selector Each set supplied C/W re-chargeable battery pack and free mains charger unit.

## VHF MOBILE AMP

B110 144MHz 110 Watt W/Pre Amp. B42 144MHz 40 Watt LA05435 144MHz 45 Watt €69.75

Full range of 144 MHz mobile amplifiers in stock see our Ham Catalogue.

All amplifiers except broadband models are tuned for 29.6MHz centre freq. Should you require a lower freq. i.e. 28.5MHz please state when ordering. Export models available for 26.30MHz £49.90

## MOBILE AMPLIFIERS

C.T.E. MOD 767

76 Watts FM
INPUT: - 0.5-10 Watts
SWITCHABLE: - Class AB, Class C
SUPPLY: - 13.8 Volt
REMOTE CONTROL FACILITY

C.T.E. MOD 737 50W FM AM/SSB/CW C.T.E. MOD 767 80W FM AM/SSB/CW C.T.E. MOD 757 150W FM Broadband ZETAGI 835 25W FM 26-30MHz ZETAGI B150 70W FM 26-30MHz ZETAGI B300 150W FM (2-30MHz) NEVADA TC35 30W FM 26-30MHz

€44.76 £44.76 £49.90 £116.87 £22.23 £49.96 £136.00 £23.75

## MAINS OPERATED AMPLIFIERS

CT.E. DC9 Solid State 150W FM (Broadband) ZETAGI B132 150W FM Solid State (Broadband)

¢119.00

## HIGH QUALITY BRITISH MADE HIGH QUALITY BRITISH 29MHz FM PRODUCTS NEVADA TC35 DX RE POWER AMP

R.F. POWER AMP. WITH HARMONIC FILTER

A Watts INPUT:- 1-4 Watts OUTPUT:- 25-30 Watts SUPPLY:- 13.8V DC FREQ.- 26-30 MHz

RF POWER AMPLIFIER TC 35 DV O \_\_\_\_OEVRDA\_\_\_\_\_

Can be centred on 29.6 MHz or 28.5 MHz (state which). A new lop quality amp, which now features harmonic filter to reduce harmonic O/P

#### **NEVADA TC27 RX** RECEIVER PRE-AMP FOR 26-30MHz

A superior low noise pre-amplifier for 29MHz FM operation

Variable gain -6dB's to +18dB's suitable for use ith transceivers up to 25 THAMAN Watts output.



**HOTLINE (24 HOURS)** 

189 LONDON ROAD, PORTSMOUTH, HANTS, PO2 9AE, TELEX 869107 TELCOM G

USE YOUR CREDIT CARD (AMERICAN EXPRESS
ACCESS OR VISALFOR IMMEDIATE DESPATON

TRADE ENQUIRIES WELCOME.

WORLDWIDE DISTRIBUTORS OF AMATEUR & PERSONAL RADIO EQPT.

| SAA5000A£1.50  | I R2443=BD124 40p                                   | MR 502 10  | OP Lyourn 500                            | 10 Mixed   |   |  |
|--|---|--|--|--|---|--|
| SAA5012A £5.00<br>SAA5020 £3.50                                    | R2737 40p<br>R2738-TIP41 30p                        | BCW 71R. 36<br>BYF 1202 10                               | Op 15C458 10p                            | TV & radio speakers                                  | Philips stereo headpho  | PHILIP<br>nes min £3.50  |
| SAA5030 £5.50<br>SAA5040 £3.50                                     | R2775 TIP41c 40p<br>R3129 TIP47 40p                 | BYF 3126   | P SC732 10p<br>SC733 10p<br>SC1030 £1.00 | 2x Hi-Fi Philips car tune up<br>tweeter EN8320£10.00 | Philips solder irons 25w  | mains £4.00  |
| SAA5040A £5.50<br>SAA5050 £5.50                                    | S 2008b 80p<br>2S C 940 £1.00                       | BYX 10   | SP 2SC1172A 10p                          | ITT CVC45 8 way resistor u                           | 8000/30v . <b>50p</b>   | Automatic Telephone GEC answer-  |
| SAF1032p <b>£2.50</b><br>SAF1039 <b>£2.00</b>                      | BU 105/04. 80p<br>BU 108 £1.00                      | BYX 36/600 31<br>BYX 38/300 21                           | SC1419 20p                               | 4700/10v x 10 50p                                    | 470/40v x 10 £1.00<br>22/100v x 10 £1.00  | ing machine with new plan plug   |
| SAS560 £2.00<br>SA5660 £1.00                                       | BU 124 50p<br>BU 126 80p                            | BYX 49/600R 78<br>BYX 55/350 10<br>BYX 55/6000 (Bead) 10 | 1001705 204                              | 68/16 x 10 50p<br>150/16 x 10 50p                    | 100/350v <b>70p</b><br>400/350v <b>70p</b>  |  |
| SAS670 £1.00<br>SL901B £4.50                                       | BU 180a <b>65p</b><br>BU 204 <b>70p</b>             | BYX 71/350 20  | P 2SC2073 85<br>2SC2122A £1.00           | 47/25 x 10 <b>50p</b> 220/25 x 10 <b>50p</b>         | 47/500v <b>25p</b>  | MODEM<br>Line Terminal Unit  |
| SL918 £4.50<br>SAA 5052 £5.50<br>SAA 5043 £5.50                    | BU 205 £1.00<br>BU 206 £1.00                        | BYX 72/300 20  | SC2229 15p                               | 1/250 x 10 <b>50p</b><br>8Speaker <b>£1.00</b>       | 1/600v <b>25p</b><br>.022/lkv <b>10p</b>  | VM6501 E4.00<br>Designed to work at 1200/75 or                               |
| SAA 5043 £5.50<br>SAA 5051 £5.50<br>TA7122 £1.15                   | BU 207 £1.00<br>BU 208 80p                          | BYV 95B 10   | iA                                       | (48r £1.00<br>TDA2590 £1.00                          | VM6101  | 1200/1200 Diagram and Connec-<br>tion Data Supplies                          |
| TAA320A 50p<br>TAA470 £1.50  | BU 208 on heat sink 70p<br>BU 208A                  | BYZ 106 10   | 2SK30A 10p                               | TDA2593 £1.00  | MULLARD TELETEX<br>DECODER  | Indicator Tube   |
| TAA570 75p<br>TAA611B 50p  | BU 222 £1.00<br>BU 326 £1.00                        | BZU 15/24  | 3p 3C107 10p                             | TDA2560 50p<br>TDA2600 £5.00                         | With interface panel and data command panel   | ITT 58705 £1.00<br>8 Seg Display FND500 20p<br>ITT Micro Phone M5 50p        |
| TAA621 <b>£2.00</b> TAA661 <b>50p</b>                              | BU 407 <b>60p</b><br>BU 409 <b>60p</b>              | BZY 93c75 50<br>BZV 15/18 30                             | 3C113 10p                                | TDA2611A £1.00<br>TDA2611AQ £1.00                    | New £6 Post £2  | with switch Sub-min Relay  |
| TAA641 £1.50<br>TA7117 50p   | BU 426V 60p<br>BU 500 £1.10                         | BZW 70c6v2 10  | 3C114 10p<br>3C115 10p<br>3C116 10p      | TDA2653 £1.00<br>TDA2002 £1.00                       | 12 Volt Aerial Changer<br>over Relays 144 Mc/s  | low voltage 50p  |
| TA7120P  | BU 508A £1.20<br>BU 526 75p                         | BC414 10   | p 3C117 20p                              | TDA2640 <b>£2.00</b> TDA2680 <b>£1.00</b>            | 45 watts 50p  | Mains relay coil 230v 30p<br>Philip PP3 batteries<br>10 for £3               |
| TA7607AP 40p<br>TA7609P 50p  | BU 705. £1.00<br>BU 807 £1.00                       | BC440 30   | BC125 10p                                | TDA2690 £1.00<br>TDA2593 £1.00                       | Panel Meters<br>2 <sup>1</sup> /2x2 <sup>3</sup> /4 gray front 300v   | 12v battery holders A.A.<br>50p 1 5 battery                                  |
| TBA120A. 40p<br>TBA120AS 50p                                       | BU824 £1.00<br>BU826 £1.00                          | BC455  | BC139 10p                                | TDA3190 <b>£1.00</b> TDA3560 <b>£4.00</b>            | meter and IM/A £2.50  | TA/12v 2 pin battery<br>lead 30p   |
| TBA120SA 40p<br>TBA120B 40p  | BUW 84  | BC456 10<br>BC460 21                                     | BC141 25p                                | TDA3571Q £1.50                                       | Philips headphones,<br>stereo electrodynamic  |  |
| TBA120SB 40p<br>TBA120SO £1.00                                     | TIC 106A 30p<br>TIC116m 40p                         | BC463  | BC147 10p<br>BC148 10p                   | TDA9403 <b>E3.00</b> TDA3651AQ <b>E3.00</b>          | £10<br>8 SEG LED Display  | Phillips CD Headphones SBC482  |
| TBAS120U 75p<br>TBA120O 30p  | TIC 116n/Y 1003 35p<br>TIC 126N 40p                 | BC527  | BC153 10p                                | TEA1000 50n  | with driver I C   | £10  |
| TBA120C 40p<br>TBA1441 £1.30<br>TBA231 75p                         | TIC 206m 30p<br>TIC 225S 40p                        |  | BC157a 10p                               | SN74LS 125AN 30p                                     | Various To  | ols and Accessories  |
| TBA3950 50p<br>TBA3960 £1.00                                       | TIC 226E 40p<br>TIC 226m 30p<br>TIC 236m 30p        | BC548 10   | BC158 10p                                | SIL4516 50p  | Philips microphone SBC 466<br>Philips The Credit Cardicalcula   | tors.solar powered £6.00<br>C 1833 £10.00                                    |
| TBA396 75p<br>TBA440P £1.00  | TIC 236m  | BC557 10<br>BC558 10                                     | Dp BC160/16 25p                          |  | Philips dual power calculator SB<br>Hills MR TRRs HT520, HT420<br>Microphone Philips stereo SBC                                       | £14.00   |
| TBA1440C £1.00<br>TBA480O £1.00                                    | TIP 29 20p<br>TIP 30 35p                            | BC559 10<br>BC635 10                                     | DP BC172 10p                             | SN29764AN £1.00                                      | 1000 flat LED green<br>VM6103 Mullard Teletex Decode  | £20.00 or 3p each  |
| TBA520 <b>£2.00</b><br>TBA530 <b>£2.00</b>                         | TIP 30A 35p   | BCX31 25<br>BCX32/36 pair 75                             | BC183 10p                                | UA7300. 40p  | T/VV/Aerial 300Ω<br>L C D clock display with a larm   | £1.50<br>75p   |
| TBA540 £1.00<br>TBA550O £1.75                                      | TIP30C 45p<br>TIP31 30p                             | BD116 25   | BC204 10p                                | MJE3055 E1.00<br>MJE2801 30p                         | ±4 D/P push mains switch<br>Mains lead & two pin socket for r   | 20p each   |
| TBA560CO <b>£2.00</b><br>TBA570 <b>£1.50</b>                       | TIP32 25p<br>TIP33B 50p                             | BD124 (metal) 64   | BC212 10p                                | MJE2955 <b>50p</b>                                   |   | 75p  |
| TBA625 50p<br>TBA641 £2.00   | TIP33C 70p<br>TIP34A 50p                            | BD131 30   | BC214 10p<br>BC237 10p                   | Philips Cartridges                                   | Philips Neon Lamps for TV sets  | 5p<br>£1.20  |
| TBA651 £2.00<br>TBA673 £1.00                                       | TIP34B <b>60p</b><br>TIP34C <b>70p</b>              | BD135 25   | BC238 8p<br>BC239 10p                    | GP412/11 <b>£6.00</b>                                | Foam Cleaner  | £1.20<br>£1.20   |
| TBA720A £1.50<br>TBA750Q £1.50                                     | TIP 35B. 5Gp<br>TIP 35C 70p                         |  | BC250 8p                                 | Transistors  | Cans of Anti Static. Degrease CI<br>Push Button Mains   | 75p  |
| TBA780 £1.50<br>TBA800 50p<br>TBA810AP 60p                         | TIP36D <b>80p</b><br>TIP36 <b>50p</b>               | BD182£1.0  | BC262 10                                 | A1223 15p  | ·   | fitmost T/V sets. mains 4 tag. 2 tag 12 volt £1.00                           |
| TBA810AP 60p<br>TBA810S 60p<br>TBA820 60p                          | TIP36C 70p<br>TIP41B 40p<br>TIP41D 70p              | BD202  | BC2630 201                               | AC121  | Mainstimer. 13 amp - up to 2 hou<br>Sellotape PVC Electric Insultati  | rs: easy to use plugs into socket £3.00 nn 50mm x 20M £1.50                  |
| TBA890 £1.00<br>TBA900 £1.50                                       | TIP 41D   | BD221 20<br>BD222 30                                     | BC300 30                                 | AC128 15p  | Sellotape PVC Electric Insultati<br>Screen locking agent, large can<br>20 GEC Service Manuals & Rank<br>Pod E.H.T. LAED and Apode Car | £1.00<br>£1.00   |
| TBA920 £1.50<br>TBA9200 £1.50                                      | TIP 49 30p<br>TIP 57 30p                            | BD228 30<br>BD226 20                                     | BC303 30                                 | AC151 15p  | 10 x G11 Cap 470/250  | £15.00   |
| TBA950 £1.50<br>TBA990Q £1.00                                      | TIP100 30p<br>TIP102 30p                            | BD235 30   | BC307 71<br>BC308 71                     | AC138 15p  | Weller solder iron 15 watt/25 wat<br>2 way baby alarm/intercom with   | ong leads £5.00  |
| TMS1000NL £2.00<br>TMS1943 clock chip £1.00                        | TIP112 30p<br>TIP115 50p                            | BD243c30   | BC309 10p<br>BC327 10p<br>BC328 10p      | AC152 15p  | Hitcachi Silver Oxide Battery G<br>70ML Silicone Sealer (clear)   | charger, fuse/bulb tester to clear £4.00<br>3 UCC357 IEC SR441.5V            |
| TMS9980 £4.00<br>TMS9901 £1.00                                     | TIP 117 50p<br>TIP 120 35p                          | BD250a 30  | BC328/338 pair                           | AC142K15p  | 100 Coax Plugs  | £10.00<br>(55.00   |
| TMS2716JL £1.00<br>TMS3529 £1.00                                   | TIP 125   | BD253B 50  | BC338 10                                 | AC176 15p  | Plastic box for i.c.s 6"x3"x 1/2"<br>Flat Red I ED  | £1.00<br>£10.00<br>ps £5.00<br>50p<br>£7.00<br>30p<br>£1.00<br>75p<br>£3.00  |
| TMS3720ANS £3.00<br>TMS4014  | TIP 131   | BD332 20   | Dp BC349b 101<br>BC349b 201              | AC178K 15p   | 500gm 60/40 solder reel<br>Clearweld glue pack  |  |
| TX-012 £1.00<br>TMS9902 £1.20                                      | TIP 140 <b>50p</b><br>TIP 640 <b>50p</b>            | BD41625  | BC365 101<br>BC384 101                   | AC186  | Dual v/u meter - 20 10db<br>K30 thermistor 232266298009   | £1.00<br>75p   |
| ULN2216 <b>75p</b><br>SN29848 <b>50p</b><br>SN29770BN <b>£1.00</b> | TIP 2955 35p<br>T 6032 30p                          | BD437 25   | BC413 10                                 | AC188K   | GEC Mains Power Supply R.E.G.<br>Frapil moving iron meter, 0-5 am   | p 0-60v, 0-40 amps 0-250v  |
| SN29770BN £1.00<br>SN29771BN £1.00<br>SN29772BN £1.00              | T 6036 40p<br>T 6040 40p<br>T 6047 40p              | BD501  | SN76115AN 50                             | AD143 50p  | 100 W/W Res   | £2.50 each (cost £16.00)<br>£1.50  |
| SN7402N £1.00<br>SN7472N £1.00                                     | T6049 40p   | BF871 36   | SN76131                                  | AD161/162pair 40p                                    | BF 199<br>10x20 Turn 100k pots. Rank  | 20 for £1.00<br>£2.00  |
| SN74107 £1.00<br>SN74167 70p                                       | T 6052 40p  | BFR52  | SN76227N 60                              | AF181 £1.00  | Thorn 9 volt power supply<br>regulated  | £3.00  |
| SN7472N 20p<br>SN75108AN £1.00                                     | T 9005 40p<br>ZTX 102c 10p                          | BFR81 15   | SN76270 £1.00                            | AF367 25p  | BF 470<br>20 Slider Knobs   | 20 for £2.00<br>70p  |
| SN76001 £1.00<br>SN76003 £1.00                                     | ZTX 107 10p<br>ZTX 108c 10p                         | BFS60 10   | SN76544N £2.00                           | BC161  | Philips, Pye  | ckets, some with long leads. Fit ITT, GEC.<br>£1.00                          |
| SN76013ND £1.50<br>SN76018 £1.00                                   | ZTX 109k  | BF694 10<br>BF758 30                                     | SN76546 £1.00<br>SN76550 30              | BD507 50p  | TO66, 12 Power Trans RCA 16182  | itxed Packs NPN £1.00  |
| SN76008 £1.00<br>SN76023N £1.50                                    | ZTX 341 10p<br>ZTX 342 10p                          | BF760 30   | SN76570 £1.0                             | BD517 30p  | Replacement for BD124 and Mc<br>Kits  | £1.00  |
| SN76033 £1.50<br>Diodes  | ZTX 384 10p<br>ZTX 451 10p<br>ZTX 550 10p           | BFT43  | SN76650                                  | BD534 30p  | 50 Mixed AC series Transistor<br>15 Panel mount rocket switch 25<br>25 Panel Mount Bulbs & Neons                                      | 0V/10A £1.50<br>£1.50  |
| BY127 10p<br>BY133 10p   | ZTX 550 10p<br>MJ 2253 60p<br>MJ 3040 60p           | BFW11 20<br>BFX29 30                                     | SN76620AN 50                             | BD535 30p<br>BD544D 30p                              | 10A<br>Mixed ribbon cables  | £1.50<br>£1.50<br>£1.00  |
| BY134 10p<br>BY164 50p<br>BY176 25p                                | MJ 2209 10p<br>SP 8385 50p                          | BFX84 25<br>BFY50 15                                     | SN 76705N £1.0                           | BD562 30p  | 25 LEB red/yellow/green<br>201/C Holders  | £1.50<br>£1.20   |
| BY176 25p<br>BY179 40p<br>BY184 25p                                | SAB 3205 £1.00<br>SAB 4209 £1.00                    | BFY52 20<br>BFY90 25                                     | SN76708AN 75                             | BD646 50p  | 20 Large LED Red<br>20 Small LED Red  | £1.00<br>£1.00   |
| BY187 10p<br>BY190 40p   | Computer Transformer<br>20v/2.25A, 20v/I.5A; 17/5A; | BPW41  | D UA783P3C 40                            | p   BD678 50p  | 10x20 Turn 100K Pots<br>100 Transistor  | £1.00<br>£2.50   |
| BY196 30p<br>BY198 10p   | 19/5A; 28/05A                                       | BRX4315  | BT138/10A                                | P BD807 20p  | 20 Convergence Pots<br>100 Sticks   | 80p<br>£1.00   |
| BY204/4  | Torroidals £3.75<br>240V/240/6V/4 amp/6v            | BRY56  | TBA540O £1.5                             | BD948 30p  | 10 Thermistors<br>20 Slider Pots  | 50p<br>£1.00   |
| BY208/800 <b>8p</b><br>BY210/400 <b>5p</b>                         | 500m/a in / out                                     | BSY79  | TCA2700 £1.0                             | BDX32 £1.25  | 30 Presets<br>40 glass reed switch  | 50p<br>£1.00   |
| BY210/800  | BD517   | BTY80 20   | TCA660 £1.0<br>TCA270S £1.0              | 0 8F121 20p  | 10 press to make switch<br>40 Pots  | 70p<br>£1.50   |
| BY224/600:4.8A/<br>600v bridge£1.00                                | BD 534 30p<br>BD 544 30p                            | BSX20  | TCA740 £1.0                              | 0 BF137 20p  | 10 Gun Switches<br>5 Tube Bases   | 50p<br>£1.00   |
| BY226  | BD 595 30p<br>BD 610 30p                            | TCE82  | TCA830 £1.0                              | BF160 20p  | 1,000 Diodes, Condensers, Res<br>on Bandolier   | £2.00  |
| BY228 20p<br>BY229/400 30p   | BD 646  | 2N2221   | TCE120CO £1.0                            | BF161 20p  | Lucky Dip 600 gram<br>Jungle Bag 5kg  | £1.00<br>£5.00<br>£1.00  |
| BY237 5p<br>BY254 10p<br>BY265 20a                                 | BD 678 30p<br>BD 681 30p                            | 2N2906 10<br>2N3055 44                                   | TDA1003A £1.0                            | BF179 30p<br>BF180 20p                               | 20 Knobs<br>40 Pots 1/4"+6mm spindles for a<br>20mm Fuse Holders  | udio/TV £3.00  |
| BY255 30p<br>BY298 10p<br>BY299 10p                                | Voltage Regulators<br>-5V/UA78PQ5SC 30p             | 2N3566 10<br>2N3702 10                                   | TDA1060A £1.5                            | O BF181 20p<br>BF182 20p                             | Chassis Mount<br>IN4001/6 100 mixed   | 20 for £1.00<br>£2.50  |
| BY299 10p<br>BY406 8p<br>BY527 20p                                 | -5V/LM79MQ5CP 25p<br>-8V/79M08c 30p                 | 2N3711 10<br>2N3583 50                                   | Op TDA1151 30                            | p BF18420p   | EHT Diodes. small<br>20 Mixed Switches  | 20 for £1.00<br>£1.00  |
| BY407a 10m<br>G11470M/250V SP                                      | +6V/78M06c 30p<br>+10v/78LA10 20p                   | 2N4355   | TDA1190 £1.0                             | 0 BF195 10p  | HTT M5<br>Microphone - HTT - Rank   | . 50p<br>30p   |
| £1.00ea<br>Min 12 volt relays75p                                   | LM 337 30p<br>LM 342/18 30p                         | 2N4442 £1.0<br>2N4444 £1.0                               | TDA1327A £1.0                            | 8F197 12p  | 400V/4ATriac<br>Pocket Personal Model 3000, A   | 10 for £1.00<br>AC-DC & resistance range 2000mv-400v -                       |
| R 1038 40p<br>R 1039 40p   | LM 340T 5.0   | 2N5983   | TDA1412 50<br>TDA2003 80                 | BF199 10p  | 200Ω-2000   | £24.00   |
| R2009 80p<br>R2010b £1.00  | - 18V/MC78M18                                       | 2N6109   | TDA2004 £2.0<br>TDA2010 £1.0             | BF200 20p<br>BF222 10p                               |   | COMPONENTS Shoeburyness, Essex SS3 8AF                                       |
| R2029 <b>50p</b><br>R2210 <b>60p</b>                               | MC 7724cp. 40p<br>MC 7824 40p                       | 2N6133   | TDA2140 £3.5<br>TDA2030 £2.0             | 0 BF224 15p<br>0 BF238 20p                           | SAMI  | DAY SERVICE  |
| R 2257 60p<br>R 2265 50p   | TIS 90 10p<br>TIS 91 20p                            |  | TDA2525 £1.0<br>TDA2640 £2.0             | 0 BF240 16p<br>0 BF244 40p                           | No Credit Cards, Po   | o availability. No Accounts:<br>stal Order/Cheque with order                 |
| R 2305 50p<br>R 2306 50p   | TIS 92 20p<br>TIS 93 20p                            | on heat sink   | TDA2522 £1.5                             | 0 BF256 10p  | Add, 15% V  | AT, then £1 Postage.<br>tage for overseas                                    |
| R 2322/2323pair 80p<br>R 232315p                                   | U 19885 40p<br>U 3832 15p                           | 2SB407 Sanyo<br>TO3                                      | TDA2532 E1.0                             | BF257 20p<br>BF258 25p                               | Callers: To shop at 212 Lo  | ndon Rd, Southend.<br>0702-332992  |
| R 2396 50p<br>R 2461 60p   | U 3845 15p<br>MR 508 10p                            | 2SB474 30<br>2SB566 10                                   | TDA2575A £1.0                            | BF262 15p<br>BF263p 25p                              | Open 9-1/2,30-6 GVMT sch  | 0/02-332992<br>ool orders accepted on official headings<br>% handling charge |
| R2030 <b>50p</b>   | MR 501 10p  | 2SC381 10  | Dp   TDA2581£2.5                         | BF264 15p  | add 10  | /e nanunny charge  |