OCTOBER 1987 £1.40

AUSTRALIA HOLLAND NEW ZEALAND NORTH AMERICA D71699

\$2.95

The communications and electronics magazine

World


STRAIGHT RXS: THE GOLDEN AGE OF RADIO?

AERIAL EXTRA: MULTI-ARRAYS FOR TV & RADIO



LINEAR ICS: THE LOW-DOWN ON AMPLIFIERS

UNILAB REVIEW: NOAA WEATHER SAT RECEPTION



TTHERS COMMUNICATIONS LTD

Manufacturers, Importers and suppliers of world famous communications products 584 HAGLEY ROAD WEST, OLDBURY, WARLEY, WEST MIDLANDS B68 OBS 021-421 8201/2/3, VODAFONE 0836 514009, PRESTEL MBX 214218216 FAX 021-421 2468 Amateur Radio. Business Radio. Radio Telephones. Sales. Service Accessories and antenna systems.





YAESU





THE TECHNICALLY ORIENTATED RADIO COMMUNICATIONS SPECIALISTS.

100kHz TO 950MHz IN ONE BOX! (ALL MODES)

YAESU FRG9600/RWC MK3 HF-UHF SERIES

After many months of research and development RWC LTD are pleased to announce their latest HF modification for the Yaesu FRG9600 which now includes LF/HF/VHF/UHF coverage from 100kHz to 950MHz and improved 'S' Meter and a typical receiver *sensitivity now >2μV pD HF, >1.5μV 60-950MHz all @ 12dB SINAD. (Please contact us for detailed specifications).

We have fitted a High performance HF Front-End made for us by AKD. The new HF section is fitted internally with switching circuits and a small toggle Switch on the rear apron to enable band change whereby the display changes to read actual frequency (100kHz-60MHz). The standard SO239 antenna connector has now been changed for an 'N' connector for coverage from 60-950MHz and an SO239 connector fitted for HF coverage 100kHz-60MHz. (UHF extended coverage is now standard as per our original MK2 modification up to 950MHz).

As an 'N' connector is now fitted to all RWC FRG9600s for VHF-UHF coverage it is possible to use a wide-band discone antenna such as the ICOM AH7000 which is supplied with low-loss coaxial cable and 'N' connectors. A dipole or long-wire antenna can be used for HF coverage with very good results. This facilitates use of two antennas for all bands.

All modifications are Fully Guaranteed for twelve months from date of purchase/ modification providing our modifications seals are unbroken. See the reviews or s.a.e. for @ RWC LTD 1987 a copy!

We reserve the right to change specifications due to continuous development and modification of this product.

YAESU FRG9600/RWC MK3

AM-FM (WIDE & NARROW) LSB, USB. 100kHz-950MHz **BROADCAST MONITOR AND SCANNING RECEIVER**



No other radio is available with these features and facilities at this price! Check it out! Send large SAE for copy of reviews & further information

FRG9600 MK2 Model 60-950MHz 'N' connector @ £499.00 + 5.00 carriage. (Modified

FRG9600 MK3 Model 100kHz-950MHz 'N' connector and SO239 for HF @ £599.00 + £5.00 carriage. (Modified unit only).

RWC Exclusive Base Station Complete HF-UHF Package FRG9600 MK3 Model, Icom AH7000 ant, G5RV HF multiband, PA4C ac-13V dc adaptor, inclusive carriage UK £699.00

Overseas dealers please note we will soon be offering conversion modules. Apply now for a franchise in your country.

> Tel: 021 421 8201 (24hr answerphone) Telex: 337676, TELEX-G

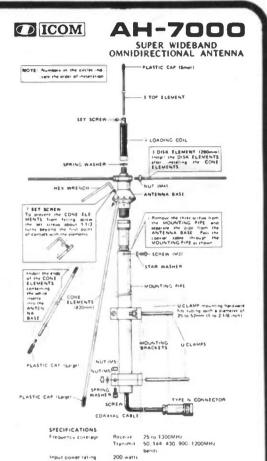












Icom AH7000 @ £82.50 (inc free carriage UK

50 ohms Type N 50 - 2V (50 ohm) 1.7 meters

YAESU/RWC FRG9600 Options

PA4C ac adaptor £16.50 inc post. FIF232C RS232 computer interface @ £75.00 inc post.

Raycom GP900 900-950MHz 3dB, base station ant @ £22.00 inc post.

AM-FM wide & narrow IF filters POA

RWC 9600 MK2 owners HF mod @ £99.00 inc carriage (send unit).

FRG9600 existing owners HF & UHF mod – 100kHz-950MHz. Send unit carriage paid @ 100kHz-950MHz. £129.00. (UK owners only.)

YAESU FRG9600 Service Manual (inc Cat Prog) @ £12.50 inc post.

Raycom VHF-UHF Discone 60-600MHz SO239 connector @ £27.50 inc carriage.

RWC Modified Video Unit. 6.00MHz IF video (modified from NTSC) @ £27.50 inc post. Please call or telephone for other

available options. ASK FOR COLOUR BROCHURE & SPECIFICATIONS









CONTENTS

Editor

Jane Berry

Assistant Editor

Anita Lev

Editorial Assistant

Lisbeth Stedman

Advertisement Manager

Marian Vidler

Advertisement Executive

Karen Turner

Publisher

Peter Williams

Published by

Radio & Electronics World Magazines Sovereign House **Brentwood** Essex CM14 4SE England Tel: (0277) 219876

ISSN

0262-2572

Printed

In Great Britain

Newstrade sales

Argus Press Sales & Distribution Ltd 12-18 Paul Street London EC2A 4JS Tel: 01-247 8233

Subscriptions

Tel: 01-760 0409

© Copyright 1987 Radio & Electronics World Magazines

Safety in the shack

Some of the constructional projects featured refer to additions or modifications to equipment; please note that such alterations may prevent

the item from being used in its intended role, and also that its guarantee may be invalidated.

When building any constructional project, bear in mind that sometimes high voltages are involved. Avoid even the slightest risk - safety in the shack please, at all times.

Whilst every care is taken when accepting advertisements we cannot accept responsibility for unsatisfactory transactions. We will, however, thoroughly investigate any

Cover Photographs

Top - Power sensor heads from Cirkit (p4)

Bottom - the A/D Lab software system from Rapid Silicon (p5)

SPECIAL FEATURES

22 Linear Integrated Circuits

In the final instalment of his occasional series on this subject, David Corder gives an insight into the many types of IC amplifiers

28 Unilab Schools Satellite Project

Part One of Alan Pickard's review examines the weather satellite ground NOAA station package

32 Data File

This month Ray Marston presents a concise survey of popular sensor devices

36 Straight Receivers

The golden age of radio? Ken Williams looks at sets produced before the superhet

40 Multi-Array Aerials

Ivor Nathan presents some compact, high gain aerials for UHF television and VHF/FM radio

44 Automatic Send/Receive for RTTY

A useful project from W G Borland

46 Electronic Switching for the IC240

A modification from PJ Cooper

REGULARS

- **4 Product News**
- 12 News Desk
- 15 Amateur Radio World
- 17 ATV on the Air
- 18 Network 934
- 50 DX-TV Reception Reports
- 53 Medium Wave DXing
- 55 Latest Literature
- **58 QSO**
- **60 Short Wave News**
- 62 Free Classified Ads

READER SERVICES

- 16 Back Issues Order Form
- 19 Subscription Order Form
- 63 Free Classified Ad Form

NEXT MONTH


45 What's in Store for You

□ Next Issue


Cover Date November 1987, on sale Thursday 8 October

□ Publication Date

Second Thursday of the month preceding cover



Switch on - page 8



A screw loose? -- page 10



The good old days - page 39




Girls on film - page 5()

PRODUCT NEWS

Featured on these pages are details of the latest products in communications, electronics and computers. Manufactur ers, distributors and dealers are invited to supply information on new products for inclusion in Product News.

Readers, don't forget to mention Radio & Electronics World when making enquiries

HIGH POWER LOAD



has recently Telonic announced the introduction of a new electronic load for static and dynamic testing of dc power sources. The new model PLZ 1002W has a maximum input power rating of 1000 watts at voltages from 3 to 110V and currents from 0 to 200 amps. Two or more loads can be operated in parallel in mode master/slave increase current capability.

The load, which is fully protected against overvoltage, overcurrent, overpower and reverse polarity is equipped with two 3½-digit meters monitoring input voltage and current. The PLZ 1002W can be selected as either a constant resistor or a constant current load.

In dynan lic mode the constant currient value can be continuous ily switched between two selected current levels by an internal oscillator 100Hz-1kHz. This allows the operator to view the tran sient voltage response of the power source under test or i an oscilloscope. The constarit current level can also be controlled by an externally a pplied voltage, permitting control by an external oscillator or the IEEE 488 bus via the Kikusui DPO interfaces.

Telonic Instru ments Ltd, Boyn Valley Road, Maidenhead, Berks SL6 4EG. Tel: (0628) 7393 3.

ALL BAND ATU

Telecomms recently launched a 1kW all band ATU, the Nevada model TM1000. The unit is a natural extension of the Nevada series of discrete ATU components, ie the roller coaster, turns counter and variable capacitors that they have released over the last nine months.

The ATU is continuously variable from 1.8-30MHz and uses a transmatch circuit that allows for maximum flexibility. The unit can handle a wide range of antenna impedances.

Priced at just £125 (inc VAT), the TM1000 is within the reach of most radio amateurs. For those who wish to construct the ATU Telecomms are offering the unit in kit form, which includes the empty case, pre-drilled, 2 capacitors, 1 roller coaster and 1 turns counter at a cost of £100 (inc VAT).

Telecomms, 189 London Road, North End, Portsmouth, Hants PO2 9AE. Tel: (0705) 662145.



POWER SENSOR HEADS

New power sensor heads introduced by Cirkit provide a cost effective and rugged way of measuring RF powers in the range 0.5 watt to 75 watts and dc to 2GHz. The only additional equipment required is a standard 200mV digital voltmeter (DVM) and leads.

The new products have been designed for the service engineer or radio amateur who needs to make quantitative measurements of multifrequency and power transmitter installations where the use of expensive laboratory equipment would not be feasible. The new power heads simply convert a conventional DVM into a broadband a bsorption wattmeter.

In essence the device is a rugged bolometer. Power is fed to the unit using a coaxial connector, where it is dissi-

pated in a pre-cison 50 ohm termination.

The resistor used for this termination is comprised of a pyrolytic carbon film on a beryllium oxide substrate, ensuring that the value of the resistor does not change with heat and that any heat generated is conducted swiftly away from the film. The majority of the heat is then sunk in the outer case or h eatsink of the unit, which is matt black aluminium to ensure good emissivity. A small percentage of the heat (de termined by the relative therrnal paths in the unit), is allowed to flow through a thermoelectric generator, and the resultant voltage is then scaled to enable a reading of mV to correspond with the input power in watts.

The output voltage can be read directly on a DVM using the 200mV range and is acces-

sed by 4mm sockets fitted on the end of the device.

Cirkit Holdings PLC, Park Lane, Broxbourne, Hertfordshire EN10 7NQ.

20MHz OSCILLOSCOPE

The 20MHz dual channel oscilloscope, type HM203-6, available from Levell Electronics, offers value for money at £314 + VAT. This instrument is the latest version of the HM203 series.

Both vertical amplifiers incorporate variable gain controls and maximum input sensitivity of 2mV/div over the full 20MHz bandwidth. A further feature permits display of the sum or difference of two signals. The HM203-6

will trigger reliably with a 0.5 div display height up to at least 40MHz. Using the manual level control combined with the variable hold-off control, even relatively complex signals can be stably triggered.

An active TV-sync-separator for line and frame gives improved TV triggering. The 8 × 10cm internal graticule permits parallax-free viewing over a wide angle and a trace rotation control is included on the front panel. A component tester is incorporated enabling rapid testing of semiconductors and other components.

Levell Electronics Ltd, Moxon Street, Barnet, Herts EN5 5SD. Tel: 01-449 5028.

CAE ENVIRONMENT

Rapid Silicon have just introduced a new set of software tools said to be the first in the industry that allow engineers to design and analyse mixed analogue and digital board level designs on an interactive workstation.

Known as A/D Lab, this software system allows designers to draw schematics combining analogue and digital parts, and verify a complete design through virtual oscilloscopes and logic analysers that display analogue and digital waveforms side by side. It offers an integrated analogue-digital database which contains extensive libraries of both analogue and digital components, and incorporates all of the necessary functions to automate the simulation process.

A/D Lab is specifically designed to be user friendly. A simple compilation prepares the database for simulation and enables the user to successively analyse the various stages of the target design using Daisy's proven analogue and digital simulators.

Rapid Silicon, Rapid House, Denmark Street, High Wycombe, Bucks HP11 2ER. Tel: (0494) 26271.

EDU-LINK

Metascybe Systems Ltd is launching its low cost micro to ICL mainframe link for educational establishments, called EDU-LINK CO3.

EDU-LINK CO3 enables schools, polytechnics, etc, who have taken up the government offer of subsidised modems to use them in order to connect up to their local authority ICL mainframe. The modem in question is the Dacom DSL2123AD. At the ICL mainframe end a protocol converter called Connect CO3, which many local authorities already have, is also required.

The price for the software at only £95 plus VAT is possibly the cheapest way to achieve total ICL terminal emulation with both bulk file transfer and interactive working.


PC-SPORT PLUS

An innovative new portable is the latest addition to the growing range of IBM compatibles from AMT.

Powerful memory features are built into the PC Sport Plus. Conventional memory of 256K can be increased to 640K, and an additional 512K of expanded memory can be added on a separate memory bank, giving extra room for packages such as Lotus 1-2-3 and Framework that support the EMS standard. PC Sport Plus runs at a turbo speed of 8MHz.

Users will find a standard layout with the addition of separate cursor keys, assisting numeric input to spreadsheets. LEDs, ten function keys and a reset button are present too.

An integral 360K disc drive is built into the right-hand side of the computer and an external drive can be connected at the rear. Communications are available with two serial RS232 ports, 25 pin and 9 pin, a useful facility on a portable, allowing use of various modems without a converter lead. The display card is CGA (640 × 200) and allows use of both composite



video monitors and colour displays. An EGA card is optional.

An eight-bit expansion slot on the left-hand side adds growth potential. An optional 4-slot expansion box is on the way. An unusual feature in PC Sport Plus is specialised circuitry which allows most copy protected software to be backed up.

Other features include a battery backed real time

clock, parallel port for printer and games port for joystick. The PC Sport Plus is priced at £499 + VAT.

With Dos 3.2, 640K RAM and a monochrome monitor, the system costs £703 + VAT.

Applied Microsystems Technology Ltd, 249-251 Cricklewood Broadway, London NW2 6NX. Tel: 01-452 0738.

EDU-LINK CO3 is available on all the more popular micros (Amstrad, Apricot, IBM and compatibles, RML, etc).

Metascybe Systems Ltd, Grant House, 47-53 St John Street, London EC1M 4AN. Tel: 01-253 1001.

SPEEDY PRINTER

Rapid Terminals have announced that a new high speed, low cost replacement for the DEC LQP02/03 letter quality printer is available.

Known as the LQP45, the printer employs an expanded daisy-wheel which supports the full complement of DEC character sets, and prints high quality text and business graphics at up to 45 characters per second.

The LQP45 is plug-compatible with all DEC computers, word processors and video terminals and supports most industry standard software packages. A wide range of

options are available for the LQP45. These include a stand, three paper handling options and a variety of different daisy wheels. Also available is an acoustic cover which accommodates an LQP45 printer fitted with a single-bin cutsheet feeder or forms tractor.

Rapid Terminals, Denmark Street, High Wycombe, Bucks HP11 2ER.

PROTOTYPING CARD

The PC-35 prototyping card from Amplicon Liveline Limited provides an interface to the PC bus, together with space to accommodate up to sixty wire-wrap, dual in-line sockets on a 3,000 hole prototyping area. Power supplies and control signals are provided along the edge of the card. The component side is bordered by a ground connection, the other by +5V.

Eight address decoding

lines are provided for direct interface to peripheral chips, and bus lines A0, A1, reset, IOW, IOR, MEMW, MEMR and D0-D7 are buffered and may be loaded up to ten LSTTL loads. The data buffer is bidirectional, and other bus lines may be accessed with up to two LSTTL loads.

A 58-page manual, included in the price of the PC-35. introduces some of the basic concepts of IBM PC bus interfacing. Examples are simple but useful and include the software programs required to control them. included also are parallel I/O ports, A to D and D to A converters and a number of test examples designed to enhance knowledge of interfacing to the PC bus.

Priced at £69, the PC-35 will also work in most clones.

Amplicon Liveline Ltd, Centenary Industrial Estate, Brighton, East Sussex BN2 4AW. Tel: (0273) 570220.



PHONE 0474 60521



P.M. COMPONENTS LTD

SELECTRON HOUSE, SPRINGHEAD ENTERPRISE PARK, SPRINGHEAD ROAD, GRAVESEND, KENT DA11 8HD

TELEX 966371 TOS PM

INTEGRA	TED CIRCU	JITS				DIODES	BYX36-150R 0.20	PUS	SH BUTT	TON UNITS	
AN103 2.50 AN124 2.50 AN214 2.50 AN2140 2.50 AN236 1.50 AN239 2.50 AN240P 2.60 AN247 2.50	1 A4430 2.80 LA4461 3.95 LC /120 3.25 LC /130 3.50 LC /131 5.50 LC /137 5.50 LM 323K 4.95 LM 324N 0.45	AL1327Q 1 10 8N7474 1.50 SN7421 0.85 SN76023N 3.95 SN76110N 0.89 SN76115N 1.25 SN76131N 1.30 SN76226DN	TA7609P 3.95 TA7611AP 2.95 TA7629 2.50 TAA310A 3.50 TAA320A 3.50 TAA350B 1.95 TAA550B 1.95 TAA570 1.95	TCA800 2.50 TCA800 5.95 TCA830S 1.95 TCA900 2.50 TCA940 1.65 TDA440 2.20 TDA1001 2.95	TDA4050 2.96 TDA4600 2.50 TDA9503 3.15 TEA1009 1.35 UPC41C 3.50 UPC566H 2.95 UPC575C2	AA119 0.08 BA115 0.13 BA145 0.16 BA148 0.17 BA154 0.06 BA156 0.15 BA157 0.30 BA244 0.75 BA301 0.75	BYX38-600R 0.60 BYX55-600 0.30 BYX71-800 1.75 BZX71 0.15 BZX61 0.18 BZX88 0.10	Decca/ITT 6 way Decca 4 way Hitach: 4 way Pye 6 way GEC213 6 way GEC2110 6 way GEC 6 way	7.95 7.95 11.95 10.35 9.50 10.50 10.50	CS(late) 6 wa ITT 7 wa Neons 7 wa Rank 4 wa Rank 6 wa Luxor 6 wa	y 10.50 y 12.50 y 10.50 y 10.50 y 11.00
AN760 2,95 AN262 1,95 AN264 2,50 AN271 3,50 AN301 2,95 AN303 3,30 AN313 2,95 AN316 3,95 AN316 3,95 AN316 3,95 AN316 2,28 AN316 3,95 AN316 3,95	LM380N 1.50 LM380NS 1.75 LM390N 3.50 LM1011 3.15 M51513L 2.95 M51513L 2.90 M83705 1.50 M83705 1.50 M83707 1.00 M83707 1.00 M61300P 1.00 M61300P 1.00 M61300P 1.00 M61330P 1.00 M61330P 1.00 M61330P 1.00 M61330P 1.00 M61330P 1.00	2.05 SN76227N 1.05 SN76228N 2.05 SN75533N 1.65 SN75533N 1.65 SN75650N 1.18 SN76650N 0.00 STK011 7.05 STK015 5.05 STK018 7.05 STK018 7.05 STK025 11.05 STK025 7.05 STK025 7.05 STK035 7.05 STK035 7.05 STK035 7.05 STK035 7.05	TAA621 3.95 TAA661B 1.95 TAA700 1.70 TAA930 3.95 TBA120AS/B/C SA/SB/T/U TBA231 1.30 TBA396 0.76 TBA396 0.76 TBA440N 2.55 TBA440N 2.55 TBA440N 2.55 TBA510Q 2.50 TBA510Q 2.50 TBA520Q 1.10 TBA520Q 1.10 TBA520Q 1.10 TBA520Q 1.10	TDA10006A 2.50 TDA1010 2.15 TDA10005 2.25 TDA1035 2.50 TDA1037 1.95 TDA1044 2.15 TDA1180 2.15 TDA12700 3.95	UPC1020H UPC1020H UPC1024H 1.50 UPC1025H UPC1025H UPC1028H 1.50 UPC1032H 1.50 UPC1156H2.75 UPC1158CH2.75 UPC1167C2 1.95	BA302 0.85 BA313 0.75 BA318 2.95 BA328 2.95 BA521 1.75 BAV21 0.30 BAW62 0.19 BAX13 0.04 BAX13 0.04 BAX16 0.79 BY126 0.10 BY127 0.11 BY133 0.15 BY164 0.46 BT176 1.20	BZY95C30 0.35 CS48 8.00 CS108B 18.50 MR510 0.85 MR512 0.86 OA47 0.15 OA90 0.10 OA91 0.15 OA95 0.10 DA202 0.20 1N21DR 5.00 1N23B 2.95 1N23ER 4.95 1N23WE 4.95 1N4003 0.04	type	16 AMP P. 4 AMP pe 4.50 A 250 MA AMP 16 D 5 AMP pe 11.50 ach 1 AMP, 10 AMP, 10 100 per 4.00	TV MAIN SV Mains Switch CV Mains Switch De G8 Switch De G8 Switch G11/12 with Re G11/12 with Re off VARICAF EL C1043/05 Mult U321 U322	7C5 1.00 1.00 1.00 1.00 0.95 1.15 Mains 1.50 TUNERS
AN7151 2.50 BAS21 3.35 CA1352E 1.75 CA3086 0.46 CA3123E 1.95 CA31140s 2.50 CA31405 1.15	MC1357 2.35 MC1358 1.36 MC1495 3.00 MC1496 1.75 MC1723 0.50 MC3357 2.75 MC3401L 2.50 MC14106P 2.95	STK461 11.50 STK461 11.50 STK015 7.95 STK0029 7.95 STK0029 7.95 STK0039 7.96 TA7061AP 1.50 TA7072 3.50	TBA5300 1.10 TBA540 1.25 TBA5400 1.95 TBA5500 1.95 TBA5500 1.45 TBA570 1.00 TBA651R 2.50 TBA673 1.95	TDA2030 2.80 TDA2140 3.95 TDA2150 2.50 TDA2151 1.95 TDA2160 2.50 TDA2521 3.25 TDA2522 1.95 TDA2523 1.95 TDA2524 1.95	UPC1181H 1.25 UPC1182H 2.93 UPC1185H 3.95 UPC1191V 1.50 UPC1350C 2.95	BY182 0.55 BY184 0.35 BY187 0.45 BY199 0.40 BY206 0.14 BY208-800 0.33 BY210-800 0.33 BY223 0.90 BY298-400 0.22	1N4007 0.06 1N4148 0.02 1N4448 0.10 1N5401 0.12 1N5402 0.14 1N5403 0.12 1N5406 0.13 1N5407 0.16	1.28 inch A.3 (r 0.18 e 50 MA 60 MA, 100 MA, 15 MA 500 MA 750 MA, 1 AMP 4 AMP 5 AMP offer: 100 per type SUNDRIES Mono Tape Head Auto Reverse Tape Head	50 MA, 250 5 AMP 3 Special 10.00	THERMIS VA1040 VA1056S VA8650 VA1097	0.23 0.23 0.48 0.25
ETT6016 2.50 HA1137W 1.95 HA1156W 1.50 HA1306 1.50 HA1322 1.95 HA1339A 2.95 HA1366W 2.75 HA1377 3.50	MC14518CP 7.50 ML231B 1.75 ML232B 2.50 ML239 2.95 MSM5807 8.76 SAA500A 3.50 SAA1025 7.25 SAA1251 4.95	TA7108P 1.50 TA7120P 1.65 TA7120P 2.50 TA7130P 1.50 TA7137P 1.50 TA7146P 1.50 TA7176AP 2.95 TA7193P 3.95	TBA720A 2.45 TBA750 1.95 TBA750C 2.65 TBA800 0.89 TBA810AS 1.65 TBA810P 1.65 TBA820M 0.75	TDA2530 1.95 TDA2532 1.95 TDA2540 1.95 TDA2541 2.15 TDA2560 2.15 TDA2571 2.95 TDA2581 2.95 TDA2582 2.95	UPC1353C 2.45 UPC1360 2.95 UPC1365C 3.95 UPC20002H 1.95 UPD2114LC	BY299-800 0.22 BYX10 0.20 BYX25-600 1.25	17744 0.04 177923 0.15 1772002 0.10	Stereo Head Pye IF Gain Module 4 433 MHZ Crystal (PAL) 5 MHZ Crystal (Sound) Delay Line SL50/TAU82 Focus Control GEC210 Focus Control PYE731 Focus Stick SAW Filter	3.80 6.99 0.45	WIREWOUND R 4 watt 7 watt R47-2 11 watt 1R-1	2R-10K 0.20 2K 0.20 5K 0.25
HA1406 1,95 HA1551 2,95 LA1201 0,95 LA1230 1,95	SAA5010 5.35 SAA5020 5.75 SAB3210 3.50 SABB5608 1.75	TA7203 2.95 TA7204P 2.15 TA7205AP 1.15 TA7208 1.95	TBA820Q 1.45 TBA890 2.50 TBA920 1.65 TBA950/2X	TDA2593 2.95 TDA2600 6.50 TDA2610 2.50 TDA2611A 1.95	2.50 555 0.35 556 0.60 723 0.50	BZX61 Series BZY88 Series	0.15 0.20	Anode Cap 27KV Solder Mop	0.69	17 watt 1R-1	
LA3201 0.95 LA4101 0.95 LA4102 2.95 LA4140 2.95 LA4031P 1.95 LA4400 3.50	SAS5708 1.75 SA580 2.85 SA6590 2.75 SL901B 7.95 SL917B 6.65	TA7222AP 1.80 TA7227P 4.25 TA7228P 1.95 TA7310P 1.80 TA7313AP 2.95 TA7314P 2.95	2.35 TBA990 1.49 TBA9900 1.49 TCA270 1.50 TCA270SO	TDA2540 3,50 TDA2655 4.50 TDA2680A 2,75 TDA2690 2,45 TDA3310 2,95	741 0.35 747 0.50 748 0.35 7808 0.60 7805 0.55 7812 0.55	EHT MU	LTIPLIERS	UNE OUTPUT TRANSFO Decca 80 Decca 100 Decca 1700 Mono Decca 1730	7.95 7.95 9.95 8.25	A small se our stock	lection from of 10,000 £3 additions
LA4420 3.50 LA4422 2.50	SL1310 1.80 SL1327 1.10	TA7321P 2.25	TCA650 2.50	TDA3510 3.50 TDA3560 3.95	7815 0.65	Decca 80 Decca 100 Decca 120 Decca 1730	6.95 6.95 6.95 6.35	Decca 2230 GEC2040 GEC2110 Grundig 1500	8.25 7,50 14.50 15.45	D10-210GH D10-230GH D13-610GH	45.0 35.0 59.0
AAY12 0.25 AC126 0.45 AC127 0.20 AC128 0.28 AC128 0.32 AC128 0.32 AC121 0.32 AC132 0.32	BC182/B 0.10 BC183L 0.00 BC183L 0.00 BC184LB 0.00 BC204 0.25 BC207B 0.25 BC207B 0.25 BC212 0.00 BC212 0.00 BC212 0.00 BC213 0.00 BC214L 0.00 BC214L 0.00 BC214L 0.00 BC214L 0.00 BC215D 0.15 BC25D 0.1	B0237 0.40 B0242 0.89 B0246 0.75 B0376 0.32 B0376 0.32 B0379 0.45 B0410 0.85 B0434 0.85 B0436 0.45 B0436 0.75 B0518 0.75 B0518 0.75 B0519 0.95 B0534 0.45 B0536 0.85 B0537 0.85 B0537 0.85 B0538 0.85	BF493 0.39 BF597 0.25 BFR39 0.23 BFR89 0.23 BFR81 0.25 BFR80 1.50 BFR90 1.50 BFR90 1.50 BFR90 1.50 BFR90 1.50 BFR90 0.30 BFR90 1.50 BFR90 0.30 BFR80 0.30	OC42 1.50 0C44 1.25 OC45 1.00 OC70 1.00 OC71 0.75 OC72 2.50 OC75 1.50 OC81 1.00	TY106 1.90 TY106/12 1.90 ZRF0112 18.90 ZRF0112 18.90 ZRF0112 18.90 ZRF01130 5.90 ZR1308 1.35 ZN1711 0.30 ZN1711 0.30 ZN1711 0.30 ZN1711 0.30 ZN1711 0.30 ZN1711 0.30 ZN1713 0.32 ZN1703 0.40 ZN1703 0.40 ZN1703 0.40 ZN1703 0.40 ZN1703 0.41 ZN1703 0.	GEC 27040 GEC 2110 ITT CVC1-9 ITT CVC20/25: ITT CVC20/25: ITT CVC45 Philips G6 (550 Philips G6 (550 Philips G7 Pye 713 4 lead Pye 713 3 lead Pye 731,25 Rank A772 Rank A827 Rank A827 And TVAY Stemens Eurol Thorn 1500 Thorn 8000 Thorn 8000 Thorn 8000 Thorn 9000 Thor	8,95 6,95 8,00 8,50 8,50 8,50 8,50 6,95 6,95	Grundig 5010-6010 225011-6011 ITT CVC20 ITT CVC25/30/32 Philips G8 Philips G9 Philips G9 Philips G11 Pye 691/697 Pye 713/715 Pye 725 Pye 725 Pye 725 Pye 731 RMB T20A Rank Murphy T18A Rank Murphy T20A Rank Murph	13.45 8.20 6.20 8.50 8.95 13.95 11.50 10.95 9.95 12.40 10.00 12.50 8.30 11.15 11.15 11.15 11.15 11.15 9.50 23.50 9.50 23.60 9.50 24.40 9.50 9.50 24.40 9.50 9.50 9.50 9.50 9.50 9.50 9.50 9.5	D13-630GM D13-630GM D14-159GM D14-159GM D14-181GM D14-20GM O14-20GM O14-20GM O14-20GM O14-20GM O14-20GM O14-20GM F21-130GR F21	\$9.0 \$9.0 75.0 \$3.0 78.0 85.0 78.0 78.0 78.0 78.0 95.0 95.0 95.0 95.0 95.0 95.0 95.0 95.0 95.0
AF127 0.65 AF139 0.40 AF150 0.60	BC307B 0.09 BC327 0.10 BC328 0.10	BDX32 1.50 BDX53B 1.65 BF115 0.35	BLY48 1.75 BR100 0.26 BR101 0.49	CC205 10.00 R20008B 1.45 R2009 2.50	2N5294 0.42 2N5296 0.48 2N5298 0.60 2N5485 0.45		VIDEO	HEADS		OUR ST	OCK OF D VALVES
AF178 4,95 AF239 0.42 AU106 6,95 AF239 0.10 BC1078 0.11 BC1080 0.10 BC1088 0.10 BC1088 0.10 BC1098 0.20 BC1098 0.30 BC1098 0.3	BD203 0.78 BD204 0.70	6F119 0.65 6F1197 0.39 6F154 0.20 6F157 0.38 6F160 0.27 6F158 0.22 6F158 0.22 6F179 0.34 6F180 0.29 6F181 0.29 6F181 0.29 6F183 0.29 6F183 0.29 6F185 0.28 6F185 0.28 6F185 0.28 6F185 0.28 6F185 0.28 6F185 0.28 6F185 0.38 6F185 0.38 6F185 0.38 6F185 0.38 6F185 0.38 6F185 0.38 6F257 0.38	BRC4443 1.15 BRY39 0.45 BSW64 0.95 BSW64 0.95 BSX60 1.25 BT100A/02 BT106 1.49 BT116 1.20 BT119 2.15 BU105 1.95 BU105 1.95 BU105 1.95 BU105 1.95 BU105 1.95 BU106 1.89 BU124 1.25 BU126 1.80 BU204 1.55 BU126 1.80 BU208 1.30	R2222 0.58 R2240 2.68 R2240 2.68 R2240 2.69 R2460 2.98 R2460 2.98 R2460 2.98 R24610 2.98 R24610 2.98 R24610 2.98 R24610 2.98 R24616 2.98	285.496 0.92 28.4715 0.92 28.4715 0.92 28.4715 0.93 28.496 0.94 28.6716 0.72 28.6716 0.72 28.6716 0.72 28.6716 0.92 28.6716 0.92 28.6716 0.92 28.6716 0.92 28.67177 2.26 28.67177 2.26 28.671777 2.26 28.671777 2.26 28.671777 2.26 28.671777 2.26 28.671777 2.26 28.671777 2.26 28.671777 2.26 28.671777 2.26 28.671777 2.26 28.671777 2.26 28.671777 2.26 28.671777 2.26 28.671777 2.26 28.671777 2.26 28.671777 2.26 28.671777 2.26 28.67177 2.26	H in dout number at a many and a	bt please photo dwe will confi For Ferguson/JVC For National Pana For Sharp For National Pana For Sharp For Sharp For Sharp Society Saish Per Society Saish	sonic/Philips sonic sonic sonic sonic sonic sonic sonic orrivation etc 0 etc etc	quire 27:30 39:50 29:30 38:50 38:00 38:00 38:00 38:00 38:00 39:50 39:50 39:50 39:50 39:50 39:50 39:50 39:50	A1714 24.50 A1814 7.50 A1814 7.50 A1998 11.50 A2084 11.50 A2085 27.50 A2082 27.50 A2081 25.50 A2082 27.50 A2082 27.50 A2082 27.50 A2082 27.50 A2082 27.50 A2082 28.50 B2082 28	C1149/1 C1150/1 195.00 C1150/1 135.00 C1534 32.00 C1534 32.00 CCA 3.5.60 CCA 3.5.60 CK1005 3.5.60 CK1007 3.5.60 CK5576 75.60 CK576 75.60 C

PHONE 0474 60521 3 LINES

P.M. COMPONENTS LTD SELECTRON HOUSE SPRINGHEAD ENTERPRISE PARK, SPRINGHEAD ROAD GRAVESEND, KENT DA11 8HD

TELEX 966371 TOS PM

A SELECTION FROM OUR	DM5B 3.00	R19 2.50	VR105/30 2.50	4-250A 79.5 0	6CA7 3.5		
STOCK OF BRANDED VALVES (Contd) DL63 1.00 ECL85 0.95 HBC90 1.95	OM6 1.75 ORP43 2.50 ORP50 3.95	R20 1.20 R1169 55.00 R5559 9.50	VR150/30 2.50 VU29 4.50 VU39 1.50	4-400A 87.50 1000A 425.00 4832 35.00	6CB5 3.95 6CB6 1.95 6CD6GA 4.56	707 4.50	31JS6C 5.50 5702 3.50
DL70 2.50 ECL86 0.95 HBC91 1.95 DL73 2.50 ECL805 0.95 HF93 1.50	P61 2.50 P41 2.50 PABC80 0.75	RG1-125 4.95 RG1-240A 14.50	W21 4.50 W61 4.50 W77 5.00	4B/551B 125.00	6CF6 1.9: 6CG7 2.9:	8B8 2.50 8B10 2.50	19.50 5718 6.15 35A3 3.95 5725 2.50
DL91 3.95 EF22 3.50 HF94 1.95 DL92 1.25 EF37A 2.50 HK90 1.95 DL93 1.10 EF39 1.50 HL41 3.50	PC86 0.75 PC88 0.75	RG3-250A 6.50 RG3-1250A	W81M 4.50 W729 1.00	48Q7A 1.75 48Z6 1.95 4C28 25.00	6CH6 8.93 6CL6 3.23 6CL8A 1.54	8CW5 1.50	35C5 4.50 5727 2.50
DL94 2.50 EF40 4.50 ML90 3.50 DL96 2.50 EF42 3.50 HL92 1.50	PC92 3.50 PC97 1.10	35.00 RK2K25 62.50	W739 1.50 X24 4.50	4C35 145.00 4CX125C	6CM7 2.93 6CS6 0.7	8FQ7 1.97	7 35Z3 1.95 5750 1.85 35Z5GT 3.50 3751 2.95
DLS10 13.50 EF50 2.50 HL13DD 3.50 DLS16 10.00 EF54 4.50 KT8C 7.00 DM70 2.50 FF55 4.94 KT33C 3.50	PC900 1.25 PCC84 0.40 PCC85 0.55	RPY18 2.50 RPY43 2.50 RPY82 2.50	X41 4.50 X66/X65 4.95 X76M 1.95	Eimac 150.00 4CX250B 49.00	6CS7 0.9 6CW4 6.04	10DE7 2.50	40KD6 8.50 5763 8.75
DM70 2.50 EF55 4.95 K133G 3.50 DM160 4.50 EF70 1.20 KT36 2.00 DOD-00679.50 EF73 3.50 KT44 4.00	PCC88 0.70 PCC89 0.70	RR3-250 15.00 RR3-1250	XC24 1.50 XC25 0.50	4CX250B Eimac 59.50 4CX250BM	6DC6 2.3 6DJ8 0.9 6DK6 1.54	10EB8 1.95	47 6.00 5823 9.50
DY51 1.80 EF80 0.55 KT45 4.00 DY86/87 0.75 EF83 3.95 KT61 5.00	PCC189 0.70 PCC805 0.70	35.00 S6F17 5.95	XFW47 1.50 XFW50 1.50	65.00 4CX250K	6DQ5 7.54 6DQ6B 2.54	10F1 0.75	50B5 1.95 5840 3.50 50C5 0.95 5842 11.00
DY802 0.85 EF85 0.90 KT63 2.00 E55L 49.50 EF86 2.25 KT66 USA E80CC 19.50 EF86 Mullard 9.95	PCC806 0.80 PCE82 0.80 PCF80 0.65	S6F33 28.95 S11E12 38.00 S30/2K 8.50	XG1-2500 75.00 XG5 500 22.50	115.00 4C250R 125.00 4CX350A	6DT6A 1.8 6DW4B 2.1 6E5 3.9	11E3 55.00	50EH5 1.50 5886 13.95
EBOCF 12.50 4.50 KT66 GEC EBOF 18.50 EF89 1.50 17.50	PCF82 0.60 PCF84 0.65	S104/1K 10.00 S109/1K 15.00	XL628FT 7.50 XNP12 2.50	100.00 4CX350F 95.00	6EA7 2.5 6EA8 2.5	12A6 3.95	53KU 4.50 5899 4.50
E80L 29.50 EF91 1.95 KT66 Sp Y sp- E81C 5.50 EF92 2.15 ot E81L 12.00 FF93 0.95 19.50	PCF86 1.20 PCF87 1.25 PCF200 1.80	S130P 5.95 SC1/800 5.00 SC1/1100 6.00	XR1-1600 A 49.50 XR1-3200 A	4CX1000A 428.00	6EB8 1.7 6EJ7 0.6	12AE6 5.50 12AH7GT 4.95	75C1 4,50 5965 2.15 80 4.50 6005 1.85
E81C 4.50 EF94 0.95 KT67 9.00 E83CC 4.50 EF95 1.95 KT77 Gold ion	PCF201 1.80 PCF801 1.35	SC1/1200 5.00 SC1/1300 5.00	79.50 XR1-6400A	4CX1500B 398.50 4CX5000A	6EM5 2.5 6EM7 2.5 6EV8 1.7	12AT6 1.25	83A1 7.50 6057 3.75
E83F 8.50 EF97 0.90 10.95 E86C 9.50 EF98 0.90 KT81 7.00	PCF802 0.85 PCF805 1.25	SC1/1400 6.00 SP41 5.00	149,50 Y65 6.95	1000.00 4D21/4-125A	6EV7 2.9 6EW6 1.54	12AT7WA 2.50	85A2 2.95 6059 3.75 90AV 15.00 6060 2.25
E88C 7.95 EF183 0.65 KT88 USA 10.95 E88CC 3.50 EF184 0.65 KT88 USA 10.95	PCF806 1.00 PCF808 1.25 PCH200 1.50	SP61 3.50 ST11 5.00 STV280/40	YD1100 75.00 YJ1020 42.50 YJ1060 265.00	4D32 125.00 4GS7 2.25	6EW7 4.54	12AV6 1.95	90CG 13.50 6063 2.00
Mullard 6.95 EF800 11.00 Selectron E90CC 7.95 EF804S 19.50 17.50	PCL82 0.85 PCL83 2.50	11.95 SU42 4.95	YL1060 195.00 YL1070 195.00	4GV7 2.25 4JC6A 2.95	6F5 5.54 6F6G 2.54 6F7 5.54	12AX4GTB	91AG 9,00 6067 7.00
E90F 7.95 EF805S 25.00 KT88 Gold Ion E91H 4.50 EF806S 25.00 KT88 Gold Ion E92CC 3.95 EF812 0.65 KTW61 2.50	PCL84 0.75 PCL85 0.80 PCL86 0.85	TB2-5/300 85.00 TB2-300	YL1071 195.00 YL1290 65.00 YL1440 450.00	4KT6 1.50 4X150A 35.00	6F13 3.04 6F14 1.04	12AX7 0.85 12AX7WA 2.50	92AV 15.00 5080 8.50 95A1 6.50 5080WA 9,50
E99F 8.99 EFL200 1.50 KTW62 2.50 E130L 18.50 EFP50 3.50 KTW63 2.00	PCL805 0.90 PD500 5.95	195.00 TB3-750 95.00	Z77 1.20 Z300T 6.00	4X500A 350.00 5A/102D 9.50 5A152M 9.00	6F17 2.7: 6F23 0.64 6F24 1.2:	12AY7 3.95	108C1 2.50 6136 2.50
E180CC 9.50 EM90 0.72 KTZ63 2.50 E180F 6.50 EK90 0.95 LB7-20 95.00	PE1-100 69.00 PEN25 2.00 PEN40DD 3.00	TB3-2000 450.00	Z302C 12.00 Z359 9.00	5A163K 10.00 5A170K 8.25	6F25 1.25 6F28 1.25	128A6 1.50 128E6 1.95	150C1K 9.00 6155 72.00 150C2 2.50 6156 72.00
E182CC 9.00 EL32 0.95 LS98 6.95 E186F 8.50 EL33 B.00 M508 195.00 E188CC 7.50 EL34 2.50 M5143 155.00	PEN45 3.00 PEN45DD 3,00	TBL2-300 395.00 TBL2-500	Z520M 4.00 Z700U 9.50 Z759 19.85	5A-180M 9.00 5A-206K 10.00 5AM8 2.15	6F32 1.25 6F33 17.00 6FH5 6.50	12BL6 1.75	185BT 1.50 5158 3.20
E235L 12:50 EL34 Mullard/ M5199 295.00 E280F 19:50 Philips 4:50 M8079 6:00	PEN46 2.00 PE06-40N	495.00 TC04/10-02	Z803U 18.95 ZA1000 12.50	5AN8 1.20 5B-110M 10.00	6FH8 5.95	12BY7A 2.76	230D 15.00 5205 6.95
E283CC 12.00 E136 1.95 M8082 7.50 E136 Mullard MA083 3.25 E136 Mullard MA083 3.25 M8091 7.50	PFL200 0.95 PL21 2.50	45.00 TD03-10E 35.00	ZA1001 1.50 ZM1001 12.00 ZM1005 8.00	5B-254M 14.50 5B-255M 19.50 5B-256M 15.00	6FQ7 2.95 6GE5 3.95	12CX6 1.20	307 5.00 5299 250.00
E810F 25.00 EL37 9.00 M8096 3.00 E1148 1.00 EL38 6.50 M8098 5.50	PL36 1.75 PL38 1.50	TD03-10F 35.00	ZM1020 8.00 ZM1021 8.00	5B-256M 15.00 5B-258M 14.50	6GH8A 2.54 6GJ7 0.8: 6GK6 1.9:	12DW4A 3.50	404A-10 0.95 5360 4.50
EA50 1.00 EL41 3.50 M8099 5.00 EL42 2.00 M8100 5.50	PL81 1.25 PL82 0.60 PL83 0.52	TDD2A 4.95 TH326 850.00 TH2321 4.95	ZM1023 7.98 ZM1041 14.00 ZM1082 9.00	5C22 125.00 5CL8A 2.50	6GM6 2.6 6GS7 2.1	12E1 19.50 12E14 38.00	35.00 5443 7.00 572B 59.50 6463 7.50
EA76 1.95 EL71 4.50 M8136 7.00 EA79 1.95 EL81 8.95 M8137 7.95 EABC80 0.70 EL83 7.50 M8161 8.50	PL84 0.78 PL500 1.10	TP2620 5.50 TT11 1.50	ZM1084 10.00 ZM1175 8.50	5J180E 2950.00 5LJ8 2.95	6GV8 0.9: 6GW8 2.56 6GY5 3.9:	12GN7 3.95	708A 8.00 15.00
EAC91 2.50 EL84 Brimar M8162 5.50 EAF42 1.20 0.96 M8163 5.50	PL504 1.15 PL508 1.75 PL509 4.85	TT15 45.00 TT21 45.00 TT22 45.00	ZM1177 9,00 ZM1202 55.00 ZM1263 4.00	5R4GB 5.50 5R4GY 4.95	6GY6 2.54 6H1 9.54	12J5GT 3.95 12J7GT 3.80	724A 275.00 6688 8.50 725A 275.00 6761 12.50
EAF801 2.00 EL84 Mullard M8190 4.50 EB34 1.50 EL85 4.50 M8195 6.50 EB41 3.95 EL85 4.50 M8196 5.50	PL519 4.95 PL802 6.00	TT100 89.00 TTR-31MR	1A3 4.50 1AE4 3.50	5TA 5.95 5T8A 1.95 5U4G 2.95	6H6 2.54 6H6GT 1.95 6HB7 1.95	12K7GT 1.50	801A 15.00 6883B 9.95
EB91 0.85 EL86 1.75 M8204 5.50 EB C33 2.50 EL90 1.75 M8223 4.50	PL802T 3.50 PL820 2.95	65.00 TY2-125A 85.00	1AX2 3.50 1B22 10.00	5U4GB 4.50 5V4G 1.50	6HF5 5.54 6HF8 2.54	12KU7 1.95	8 803 14.95 7025 2.50 805 59.00 7025S 6.95
EBC41 1.95 EL91 8.00 M8224 2.00 EBC81 1.50 EL95 1.75 ML92 1.50 EBC90 0.90 EL152 18.00 ML13DD 3.50	PY32 0.60 PY33 0.50 PY81 0.70	TY4 400 85.00 TY7-6000A	1B35A 45.00 1B63A 75.00	5X4 4.95 5Y3GT 1.95 5Z3 4.50	6HM5 2.54 6HO5 3.54 6HS6 4.95	12SA7GT 1.95	808 5.95 7032 2.00
EBC91 0.90 EL360 6.75 KT8C 7.00 EBF80 0.95 EL500 1.95 KT33C 3.50	PT82 0.70 PY83 0.70	600.00 TY8-600W	1K3 2.50 1N5GT 2.50	5Z4GT 2.50 6/30L2 0.70	6HS8 2.95 6HZ6 3.56	12SK7 1.95	811 15.00 7044 6.95 812A 35.00 7054 3.95
EBF83	PY88 0.65 PY500A 1.95 PY800 0.79	365.00 TYS2/250 375.00	1P28 25.00 1R5 0.90 1S5 1.50	6A203K 9.00 6A7 4.95 6A8 1.50	6J4 2.15 6JAWA 3.15 6J5GT 2.54	12SW7 3.50	813 Philips 7119 9.00
EC95 7.00 EL519 6.95 KT61 5.00 FBL1 2.50 EL802 3.65 KT63 2.00	PY801 0,79 QB3-300 72.00	U18-20 2.75 U19 11.95	1T4 1.00 1U4 1.75	6AB4 3.50 6AC7WA 2.00	6J6 2.0 6 6J7 4.1 5	12X4 1.95 13D3 3.20	829B 14.50 7189 5.50 833A 95.00 7193 7.50
EBL21 2.00 EL821 6.95 KT66 USA EC52 0.75 EL822 12.95 EC70 1.75 ELL80 22.50 KT66 GEC	QB3-1750 139.50 QB3 5-700	U24 2.00 U25 0.90 U26 0.90	1U5 1.00 1X2B 2.50 2A3 18.50	6AG5 2.50 6AG7 1.95 6AH6 3.50	6J7G 4.15 6JB6A 4.56 6JE6C 6.56	13D9 3.20	866A 8.50 7247 4.95
EC81 7.95 EM34 12.50 17.50 EC86 1.95 EM83 1.65 KT66 Sp	72.00 QB5-1750	U35 3.50 U37 9.00	2AS15A 11.50 2B7 2,50	6AJ4 3,50 6AJ7 2.00	6JM6 3.95 6JU8A 2.50	13DR7 2.95 13E1 145.00	873 60.00 7475 5.00 954 1.00 7486 155.00
EC88 1.95 EM84 1.65 yellow spot EC90 1.50 EM85 3.95 FC91 5.50 EM87 2.50 KT67 9.00	195.00 QB5-3500 595.00	U41 6.95 U50 2.00 U82 3.00	2822 69.50 2C36 70.00 2C39A 32.50	6AK5 1.95 6AK6 2.50 6AL5 0.60	6JS6C 8.50 6K7G 2.00	1486 4.50	958A 1.00 7551 8.50
EC92 1.95 EN32 15.00 KT81 7.00 EC93 1.50 EN91 1.95 KT88 USA	QE03-10 4.95 QE08-200	U191 0.70 U192 1.00	2C39BA 39.50 2C40 37.00	6AM4 3.25 6AM5 6.00	6K8G 3.00 6KD6, 6.50 6KG6A 6.96	15E 5.5 0 16AQ3 1.95	1626 3.00 7581A 9.95 1768 95.00 7586 15.00
EC95 7.00 EN92 4.90 10.95 EC97 1.10 EY51 0.80 KT88 Selectron EC9010 12.00 EY70 7.50	145.00 QQE02-5 19.50 QQE03-12 7.95	U193 1.00 U251 2,50 U801 3.50	2C42 29.50 2C43 60.00 2C51 2.50	6AM6 1.95 6AN5 4.50 6AN8A 3.50	6KM8 2.50 6L1 2.50	16H 0.40	1927 25.00 7591A 5.95
ECC32 3.50 EY81 2.35 KT88 Gold lion ECC33 3.50 EY82 1.15 18.95	QQE03-20 35.00	UABC80 0.65 UAF42 1.00	2CY5 1.50 2D21 1.95	6AQ5 1.75 6AQ8 0.85	6L6GC (GE) 5.75	17A8 3.50 17AX4GTA	
ECC35 3.50 EY83 1.50 KTW61 2.50 ECC81 1.50 EY84 5.95 KTW62 2.50	QQE06-40 45.00 QQV02-6 19.50	UBF80 0.60 UBC41 2.25 UBC81 1.50	2D21W 3.15 2E22 49.00 2E26 7.95	6AR5 5.95 6AS5 1.50 6AS6 2.50	6L6GC Philips 6.50	17BE3 2.50 17DW4A 2.95	4004A 11.50 7788 25.00 4212E 250.00 7815 59.50 4212H 250.00 7868 5.95
ECC81 Special EY88/87 0.50 KTW63 2.00 quality 2.25 EY88 0.55 KTZ63 2.50 ECC82 0.85 EY91 5.50 LB7-20 95.00	QQV03-10 5.50 QQV03-10	UBF89 1.00 UBL21 1.75	2J55 295.00 2K25 35.00	6AS7G 4.50 6AT6 0.90	6L6GAY 5,50 6L6GT 2.50 6L6WGC 5.50	17DW4A 2.95 17EW8 0.95 17JZ8 4.50	4212H 250.00 7868 5.95 4313C 4.00 7963 7.95 4328D 9.00 8005 95.00
ECC82 Philips 1.95 EY802 0.70 M508 195.00	Mullard 15.00 QQV03-20 25.00	UC92 1.20 UCC84 0.70 UCC85 0.60	2K25 Raytheon 75.00 2K26 95.00	6AT8 1.75 6AU4GT 2.00	6L7 3.50 6L15 3.16	18D3 6.00 18GB5 3.50	4471 35.00 9020 45.00 4687A 9,50 9136 2.15
ECC83	QQV06-40A 27.50	UCF80 1.00 UCH21 1.20	2K29 250.00 2K48 140.00	6AU5GT 4.50 6AU6 0.95 6AV6 0.90	6L19 3.95 6LJ8 2.50 6LD20 1.15	19AQ5 3,50 19AU4GT 2,50 19BG6 3,50	5636 5.50 5417 6.95
ECC83	QQV06-40A Mullard 39.50	UCH41 2.50 UCH42 2.50	2K56 250.00 2X2A 5.00	6AW8A 3.50 6AX4GT 1.95	6LF6 7.50 6LQ6 6.50	19G3 19,50 19G6 9,00	5651 2.50 8874 215.00 5654 1.95 8950 10.50
ECC83 EZ90 1.50 M8091 7.50 ECC83S 3.50 G55/1K 9.00 M8098 5.50	9QV07-50 55.00 QQZ03-20	UCH81 1.00 UCL82 1.75 UCL83 2.50	3A/1078 12.00 3A/108A 9.00 3A/109B 11.00	6AY3B 1.95 6AZ8 4.50 6B4G 5.50	6P28 2.00 6Q7GT 1.20 6R7 3.15	19H4 35.00 19H5 33.50 20CV 9.50	
ECC85 0.75 G180/2M 6.95 M8099 5.00 ECC86 2.75 G240/2D 9.00 M8100 5.50	42.50 QS75/20 1.50	UF41 1.15 UF42 1.16	3A/110K 12.00 3A/141K 11.50	6B8G 1.50 6B10 1.95	6RHH8 10.00 6S4A 1.50	20D1 0.70 20LF6 7.95	
FCC88 0,95 GC10B 17.50 M8136 7.00 ECC89 1.50 GC10D 17.50 M8137 7.95 ECC91 2.00 GC10/4B 17.50 M8161 6.50	QS75/40 3.00 QS92/10 5.00 QS95/10 4.85	UF85 1.20 UF89 2.00	3A/146J 7:50 3A/147J 7:50 3A167M 10:00	6BA6 0.95 6BA7 4.50 6BA8A 3.50	6SA7 1.35 6SC7 1.50 6SG7 2.50	20L1 0.95 20P1 0.55 20P4 1.95	4,000 - Different Types Please enquire for types not listed
ECC189 1.95 GC10/4E 17.50 M8162 5.50 ECC801S 8.95 GC12/4B 17.50 M8183 5.50	QS108 45 4.00 QS150/15 8.95	UL41 5.50 UL44 3.50	3A3A 3.95 3A4 1.10	6BC8 0.85 6BE6 0.95	6SH7 1.35 6SJ7GT 1.20	20P5 1.18 21JZ6 4.95	Specially selected and matched valves available on request
ECC803S 6.95 GD86W 6.00 M8190 4.50 ECC804 0.60 GDT120M 5.00 M8195 6.50	QS150/30 1.15 QS150/40 7.00 QS1200 3.95	UL84 1.50 UL85 0.85 UU5 3.50	3A5 4.50 3AT2 3.35 3822 25.00	6BG6G 3.00 6BH6 1.95 6BH8 1.50	6SK7 1.35 6SL7GT 1.50	21KQ6 4.95 21LU8 3.75	OPEN MON-THUR 9AM-5.30PM
ECC2000 7.95 GN10 15.00 M8204 5.50 ECF80 1.15 GR10G 4.00 M8223 4.50	QS1202 3.95 QS1203 4.15	UU6 6.00 UU7 6.00	3B24 12.00 3B26 24.00	6BJ6 1.50 6BK4 4.00	6SN7GT 1.50 6SQ7GT 1.35 6SS7 1.95	24B9 39.50 25BQ6 1.75	FRI 9AM-5.00PM
ECF82 1.15 GS10C 18.50 M8224 2.00 ECF86 1.70 GS10H 12.00 M8225 3.95 ECF200 1.85 GS12D 12.00 ME1400 3.50	QS1205 3.95 QS1209 3.15 QS1212 3.20	UU8 9.00 UY41 3.50 UY85 0.70	3826 15.00 38Z6 1.50 3C45 24.00	6BL6 85.00 6BL8 1.15 6BM6 115.00	6T8 2.00 6U6GT 3.50	25DQ6B 2.95 25L6GT 1.78 29C1 19.50	'24-HOUR ANSWERPHONE SERVICE'
ECF202 1.85 GT1C 14.00 ME1401 29.50 ECF801 0.85 GU20 38.00 ME1402 29.50	QS1213 5.00 QS1218 5.00	V235A/1K 250.00	3CX3000A7 650.00	6BN6 1.85 6BN8 3.95	6U8A 1.50 6V6G 1.25	29KQ6 6.50 30C15 0.50	ACCESS & BARCLAYCARD PHONE ORDERS WELCOME
ECF805 2.50 GU50 17.50 MMLD6 4.00 ECF806 10.25 GXU1 13.50 MP25 195.00 ECH3 2.50 GXU3 24.00 MS4B 5.50	QU37 9.50 QV03-12 5.75 QV05-25 2.50	V238A 1K 295.00 V246A/2K	3CY5 1.50 3D21A 29.50 3E22 49.50	6BQ5 0.95 6BQ7A 1.50 6BR7 4.95	6V6GT 1.95 6W4GT 1.95	30C17 0.40 30C18 1.48 30FL2 1.35	UK ORDERS P&P £1
ECH4 3.00 GXU50SS MU14 3.50 ECH35 3.50 14.50 N37 12.50	QV06-20 29.50 QV08-100B	315.00 V2406/1K	3E29 39.50 3EJ7 1.95	6BS7 5.50 6BW6 5.35	6Y6G 3.95 6X2N 1.00 6X4 1.50	30FL12 0.95 30FL13 1.10	PLEASE ADD 15% VAT EXPORT ORDERS WELCOME
ECH42 1.50 GY501 1.50 N78 9.85 ECH81 1.00 GY802 1.50 QA2 1.50	145.00 QY3-125 72.00 QY4-250 72.00	225.00 V241C/1K 195.00	3H 0,40 3J 170E 1450.00	6BW7 1.50 6BZ6 2.50	6X5GT 1.00 6X5GTY 1.00	30FL14 1.25 30L1 0.45	CARRIAGE AT COST
ECH84 1.00 GZ31 2.50 OA3 2.50 ECH200 1.50 GZ32 2.50 QB2 1.50	QY4-400 85.00 R10 4.00	V453 12.00 VLS631 10.95	3J 187E 1450.00	6BZ7 2.95 6C4 1.50 6C5 1.95	6X8A 2.25 7A6 4.50 7AU7 1.50	30L15 0.60 30L17 0.60 30P4MR 1,00	PLEASE SEND YOUR ENQUIRIES FOR SPECIAL
ECL80 0.60 GZ233 4.50 QB2WA 2.50 ECL82 0.79 GZ234 2.50 QC3 2.50	R11 4.50 R16 12.00	VP4B 4.50 VP41 4.95 VR7-30 3.00	3L 0.40 3Q4 2.50 3V4 1.75	6C6 3.50 6C8G 1.50	786 3.50 787 2.50	30P12 1.00 30P18 0.60	QUOTATIONS FOR LARGE
ECL83 2.50 GZ237 4.50 OD3 2.50 ECL84 0.74 HABC80 1.50 QM4 2.50	R17 1.50 R18 2.50	VR101 2.50	4-65A 65.00	6C9 4.95 6CA4 4.95	7D8 4.50 7J7 5.50	30P19 1.00 30Pt1 2.50	REQUIREMENTS.



DESK-TOP CHARGERS

Ray Withers Communications Ltd have introduced a new range of cost effective replacement NiCad battery packs, empty cell cases and desk-top chargers for the Icom, Kenpro and CTE ranges of hand-held transceivers.

Two fast charge fully com-

patible models are available for business and professional uses, designated 10AF (10V at 800mAh) and 12AF (12V at 550mAh). These are directly equivalent to the Icom range of NiCads and can be fast charged in the Icom BC35 and BC60 chargers.

The new Raycom NC580 desk-top charger has been designed to charge all Icom type NiCad packs over 400mAh capacity, and has two switchable charging rates.

The empty cell cases have a capacity of up to ten AA/HP7 size cells, enabling users to build a NiCad pack with a number of cells ranging from six cells (7.2V) upwards. This also offers a very cost effective solution for amateur radio enthusiasts.

R Withers Communications, 584 Hagley Road, West Oldbury, West Midlands B68 0BS. Tel: (021) 421 8201.

SOLID-STATE AMPS

MED's 6000 series GaAs power amplifiers offer frequency coverage from 2.7 to 6.4GHz in 0.5GHz bands, with saturated CW output power of 1.5 or 10 watts. Available from Anglia Microwaves Limited, they feature an excellent linearity at low power levels and, for pulsed operation, innovative bias circuit designs reduce quiescent power consumption to virtually zero.

For higher power operation, the MED 7000 series amplifiers use silicon transistors for peak outputs of 25, 50 and 100 watts up to 10% duty and 3.5 GHz.

Both series of amplifiers are specified with standard input power of 10mW. Input and output are both isolated with VSWRs typically of 1.5:1. Performance can be guaranteed over a temperature range from -40 to +55°C. Applications for these British designed and manufactured amplifiers include radar, remote sensing, TWT drivers and communications.

Anglia Microwaves Ltd, Radford Business Centre, Billericay, Essex CM12 0BZ. Tel: (0277) 630000.

IMPROVED FT767

Ray Withers Communications Ltd have recently introduced a series of modifications for the Yaesu FT767.

The FT767 is a very attractive set, giving many features at an economical price. RWC feel that it is, however, let down by its lack of dynamic range due to synthesizer phase noise.

Extensive laboratory development work has resulted in an add-on PCB modification, improving the dynamic range by up to 20dB. This results in better DX receiving capability in the presence of heavy QRM; very important on today's crowded bands. The modification at present is not available in kit form. Normal warranty is not affected on sets purchased from RWC Ltd.

Latest SMD type 'chip component' technology has been employed in the modification board to provide the required performance and reliability. This mod is now fitted as standard to all FT767s supplied by RWC, and may be fitted at a cost of £49.50 (including return carriage) to models also purchased previously from RWC.

R Withers Communications, 584 Hagley Road, West Oldbury, West Midlands B68 0BS. Tel: (021) 421 8201.

UNINTERRUPTABLE PSU

Coutant Electronics Ltd recently announced a new OEM switch mode power supply called the RLU.

The new power supply has both ac and dc inputs and will run continuously at full output from either. When the do input is supplied from a battery, the output of the power supply will be maintained uninterrupted if the ac mains input fails. Hold up time conditions under these depends entirely on the capacity of the battery employed.

The RLU is compact, measuring just 98 × 85 × 394mm. The standard unit provides outputs of 5, 12 and -12 volts at a total power of 70W and runs from the standard ac mains and/or 24, 36 or 48V dc. However, due to the


ANTENNA SWITCH

The CAS-A2 remote coaxial antenna switch has been designed to enable the remote switching at the masthead of two antennas from one feeder. The unit is fully weatherproofed and of the highest quality, using Greenpar silver plated 'N' type connectors.

It has a low insertion loss and may be used up to 1000MHz with a maximum power of 150 watts PEP. The unit requires dc at 11-14 volts fed by a supply wire through a fully RF decoupled dc input to the relay.

This unit is initially intended for the 934MHz personal radio band, at a retail price of

Telecomms, 189 London Road, North End, Portsmouth, Hants PO2 9AE. Tel: (0705) 662145.



programmable nature of Coutant's robotic production line, a wide number of variants can be produced for OEM use.

If operating in its dual-input uninterruptable mode, the RLU takes its power from the ac input and automatically changes over to the dc input if the ac supply fails. On restoration of the ac supply, the RLU reverts to normal operation and the battery connected to the dc input is recharged.

The RLU includes a unique converter design which combines the high power handling capability and good regulation characteristics of a standard converter with the low component count and small size of the flyback

converter.

Coutant Electronics Ltd, Kingsley Avenue, Ilfracombe. Devon EX34 8ES. Tel: (0271) 63781.

BATTERY BARGAINS

The Raycom compatible battery pack from R Withers Communications is designed to complement the Icom. Kenpro and CTE line of handheld transceivers. Higher power output and/or higher ampere-hour configurations are possible using cell combinations not available elsewhere. The plastic and metal components supplied with this kit are designed to match the Icom, Kenpro and CTE transceivers with no modifications.

Also available from R Withers is the Raycom NC580 battery charger, designed to safely recharge the Raycom Model 10AF and Model 12AA NiCad battery packs. This unit provides the correct constant current trickle charge rate to ensure maximum life and performance from these battery packs.

The charge rate has been adjusted so that the battery can be charged continuously with no degradation in cell performance.

R Withers Communications. 584 Hagley Road West, Oldbury, West Midlands B68 0BS. Tel: (021) 421 8201.

MARINE DF

The new Regency Polaris 7200 marine direction finder. from Tony Chapman Electronics Limited, covers all international marine frequency channels, plus weather station broadcast frequencies.

The scanning receiver automatically monitors all frequencies for activity or can be set on one frequency. The bearing of the transmission is displayed on a 'compass rose' ring of lights display. These features provide the ability to navigate to another ship easily by tuning to the transmitter of the other ship and steering towards the direction indicated on the ring of lights displayed; plot a position by tuning to two separate known locations such as coastal VHF and a weather station, noting the direction to the shore station's transmitter, using a chart to pinpoint the position; find your



way home without difficulty by tuning to a local marine VHF station or weather station, and aligning the bow to the bearing indicated.

The 7200 marine direction finder is easy to install and is designed for fitting to small ships and boats. The clear and easy to use control unit with speaker and mounting hood and antenna is built to withstand 100 knot winds.

Tony Chapman Electronics. Electron House. Hemnall Street, Epping. Essex CM16 4LS. Tel: (0378) 78231.

MODULAR RECEIVERS

Racal Communications Limited has launched the first of a new series of high performance. modular receivers which will cover the frequency range from VLF to UHĖ.

The RA3700 Series receivers are meant for inclusion in a European communication system. Operating in the HF band, 15kHz to 30MHz in selectable 10Hz or 1Hz synthesized steps, the receivers have been designed and developed for point-to-point communications, radio surveillance, direction finding and for use in computercontrolled systems. The new receivers may be used in fixed or transportable roles on land, at sea or in the air, and operate in LSB, USB, AM, FM and CW modes.

The highly modular design allows the same frame and plug-in modules to be configured to assemble receivers to meet a variety of different applications. The family, which includes single and dual receivers, also has a range of optional modules to enhance the receiver facilities.

The new receivers available today include the RA3701 single receiver, the RA3702 dual receiver, both with front

panel controls, and the RA3703 single receiver and RA3704 dual receiver, both remotely controlled.

Each of the receivers includes a serial ASCII remote control interface with a built-in capability of addressing up to 100 receivers. Slave receivers may be controlled by computer, by the MA3700 control unit, or by the RA3701 and the RA3702 which have built-in controller facilities. All front panel operating except power functions. on/off switching, can be controlled remotely.


Test and repair facilities also feature strongly. The

comprehensive built-in test equipment (BITE) may be operated locally or remotely and locates faults to module level. Module test and repair can be carried out to component level with the modules plugged into the receiver. eliminating the need for special-to-type test equipment. Modules can be changed on site by the operator; no realignment is needed, and repair time is consequently low.

Racal Communications Ltd, Western Road. Bracknell Berkshire RG12 1RG.



XCELITE SCREWDRIVERS



Cooper Tools have introduced a new range of 5 round blade, fixed handle Xcelite screwdrivers, which can be supplied as individual tools or as a complete set with pouch.

The recommended price for the set is £16.31 (excluding VAT) while the prices of individual screwdrivers range from £1.75 for the smallest (%in blade) to £4.83 for the largest (%iein blade).

Cooper Tools Ltd, Sedling Road, Wear, Washington, Tyne and Wear NE38 9BZ. Tel: (091) 416 6062.

ANTI-STATIC DESOLDERING

Cooper Tools recently introduced two anti-static models to add to their Weller manual desoldering pump range.

Featuring fine 0.07in (1.9mm) diameter and general use 0.12in (3.2mm) diameter anti-static desoldering nozzles, the DS-AS-100 and DS-AS-110 allow one-handed operation, in conjunction with a soldering iron, to remove by suction all the solder from around components requiring replacement on circuit boards.

Cooper Tools Ltd, Sedling Road, Wear, Washington, Tyne and Wear NE38 9BZ. Tel: (091) 416 6062.


RECHARGEABLE


Cirkit recently introduced a new rechargeable soldering iron, which is ideal for soldering CMOS and other static sensitive devices and for site work where no mains supply is available.

Rated at 12W with fast warm-up time and small 2mm diameter tip, the unit comes complete with mains charger, wall-mounted socket and a 12V car charging lead which is connected via the vehicle's

cigarette lighter. Up to 200 standard joints can be made from one charge of 12 hours. Featuring an illuminated tip, for which spares are readily available, the soldering iron also has a safety hood for protection during operation.

Cirkit Holdings PLC. Park Lane, Broxbourne, Hertfordshire EN10 7NQ. Tel: (0992) 444111.





SERVICE KIT

A new electronic servicing kit including a range of integrated circuit handling tools, as well as screwdrivers and nutdrivers, has been introduced by Global Specialties.

The CSK-8 kit contains an IC insertion tool with pin straighteners for 14-16 pin devices, an extraction tool with pin straightener for 14-40 pin devices, a three-claw parts holder, assembly tweezers, a selection of slotted and Philips screwdrivers, two nutdrivers and a torque screwdriver.

The kit is supplied in a zipped vinyl case measuring $9 \times 6 \times 1\frac{1}{2}$ inches, and it costs £22.50.

Global Specialties, Shire Hill Industrial Estate, Saffron Walden, Essex CB11 3AQ. Tel: (0799) 21682.

ELECTRONIC SOLDERING

New from Oryx is the DPU30, a 30 watt electronic soldering station. The unit is housed in an attractive steel box designed for the tough environment of industrial

production. The Oryx DPU30 joins a family of electronic stations, with its main design feature being the lightweight, slim, well-balanced iron that is connected to a digital readout, solid-state power supply unit.

Operating temperatures adjustable between are 240°C-400°C and controllable to ±2%. The station features zero point switching to ensure spike free operation, and temperature overshoot is avoided by a proportional control circuit. The iron has a long life ceramic element with a choice of tip sizes. The unit is fitted with spare tip and cleaning sponge trays.

Greenwood Electronics, 28 Portman Road, Reading RG3 1NE. Tel: (0734) 595843.

CRYSTAL CLEAR

ETI recently announced the introduction of the Thermo-Scan liquid crystal thermometer. It utilises the latest advances in liquid crystal technology to bring accurate and easy to read temperature indication to both your office and factory.

The Thermo-Scan is available in two ranges. Firstly the refrigerator—thermometer, offering a range of 0°C to 12°C, and secondly the room thermometer, with a range of 12°C to 30°C. Both incorporate °F equivalents.

The Thermo-Scan thermometers offer reliable and economical alternatives to the standard glass thermometers. Each thermometers Each thermometer has been designed for quick and easy wall mounting and the defined simple to read scale ensures precise reading.

The liquid crystals are programmed to change through a spectrum of colours, from black as! the temperature changes to green indicating the exact temperature. The cost of each thermometer is £1.25 each exclusive of VAT and postage.

Electronic Temperature Instruments, PO Box 61, Worthing, Sussex BN13 3PW. Tel: (0903) 202151.

A/D CONVERTERS

Now available from RR Electronics is a new family of 10-bit microprocessor-compatible A/D converters with parallel/serial output: the ZN503AJ and ZN504E. These combine several innovations on a monolithic silicon IC. This 28-pin device comprises a current switching array (needing no trim), successive approximation logic, 2.5V precision reference, reference amplifier, comparator and 3state parallel and serial output buffers.

The ZN503/4 has three pinprogrammable input ranges. Only two external components are needed for a full 10-bit A/D conversion. No user trims are needed, and its serial output makes the device ideal for high-resolution remote sensing.

R R Flectronics Ltd. St Martins Way. Cambridge Road. Bedford MK42 0LF. Tel: (0234) 47211.

MICROPOWER OF AMP

Now available from RR Electronics is the OP-90. a micropower op amp by Precision Monolithics Inc (PMI). Its performance is similar to PMI's industry standard OP-07, but it takes less power and generates less heat by drawing only half of one per cent of the current - less than 20µA.

Input offset voltage is 150µV maximum with a maximum input offset voltage drift of only 2.5μV/C, thus eliminating the need for external nulling. Gain of the OP-90 exceeds 700,000 at 100kohm load, which reduces gain error in high gain applications. Output drive capability of the micropower OP-90 is over 5mA, very high for an amplifier drawing less than 20µA of quiescent supply current.

In addition to its low supply current drain, the OP-90 can operate from a single supply of +1.6V to +36V or from dual supplies of $\pm 0.8V$ to $\pm 18V$. The OP-90 is a true single supply device with both input and output voltage ranges including ground. In single supply applications, the OP-90 enables zero-in, zero-out capability.

The low current and voltage

requirements of the OP-90 make it an ideal choice in battery or solar powered applications. The OP-90 conforms to the standard 741 pinout with nulling to V- and can be used to upgrade existing designs using the HA5141. OP-20. ICL8021. LF441 and OPA21.

RR Electronics Ltd. St Martins Way, Bedford MK42 0LF. Tel: (0234) 47211.

Rx/Tx CHIP

A new data communications product from Mullard. the SCC2698 OCTART, is now available from Online Distribution. It is a CMOS LSI device offering eight universal asynchronous Rx/Tx channels on a single chip. There are four dual-channel blocks. each with 10 I/O port lines and a 16-bit counter timer. Interface and configuration logic are common to all blocks.

Data rate is 1Mbit/s. The OCTART has an on-chip baud rate generator which can produce 18 different baud rates, from 38.4K baud to 50K baud. The SCC2698 also has a power-down mode which helps keep power consumption to a minimum.

Online Distribution Ltd. Melbourne House, Kingsway. Bedford MK42 9AZ. Tel: (0234) 217915.

ATTENUATOR SWITCHES


A series of matched, SPST voltage controlled attenuator switches, with 10% bandwidth guaranteed specifications, was announced recently by Anglia Microwaves Limited.

Contained in a 14-pin flat package, the AFT-10X series devices are available with centre frequencies of 30, 60, 63, 70, 115, 140, 160 and 1060MHz. Insertion loss is 1.2dB maximum and the attenuation range of 60dB is controlled from a voltage from 0 to +15V. Control bandwidth is from dc to 100kHz.

Radford Business Centre. Radford Way, Billericay, Essex CM12 0BZ. Tel: (0277) 630000.

lestern

ALUMAST



The ALUMAST is a 15in (3.75mm) wide triangular cross section lattice sectional aluminium mast based on a 10ft (3.05m) section length, it is supplied 'knocked-down' in a tubular carton for ease of transport, but can easily be assembled needing no special tools or skills. The system includes top plate with bearing sleeve, rotor plate and a choice of a fixed base frame (FB-1) or one with hinge joints (HB-1) to enable the mast to be pivoted at ground level. Guy brackets are available for use at heights above 30ft.

- Made from high strength corrosion resistant alloy using WESTERN's EXCLUSIVE 'W' section leg extrusions.
- Easy assembly using bolts and 'Nyloc: locking nuts for security. Free-standing to 30t (9.15m) with a typical tri-bander plus VHF/UHF antennas.
- Heights to 200ft (61m) with appropriate guy configurations (ask us
- Lightweight only 25lb (11kg) per 10ft (3.05m) section.
- 30ft (9.15m) mast is delivered in a tube only 10ft 6in (3.2m) long. 6in (0.126m) dia.

A COMPLETE 30FT (9.15M) MAST FOR 375/P\$\$/3;HB-1 RMP-1; TP-1

£500.25 **INC.CARR.& VAT**

FULL PRICE LIST

30ft mast (3 sections) £379.50 375/PSS/3 Additional 10ft section £126.50 375/PSS/1 Hinged base unit 267.86 Fixed base unit 250.60 Rotor mounting plate £25.30 Top plate with sleeve £27.60 £25.30 Guy brackets (set of 3)

SEND 2x18p stamps for leaflet or £1 per details of all antennas, masts, towers.

Western Electronics (UK) ltd

FAIRFILED ESTATE, LOUTH, LINCS LN11 0JH

HB-1

FB-1

TP-1

GB-1

RMP-1

NEWS DESK

BTI in the sky

The final countdown has started for British Telecom's Skyphone, with the award of a £2.6 million contract for the equipment which will automatically connect airline passengers' telephone calls to customers on the ground.

The contract, with E B Communications (GB) Ltd, means that British Telecom International (BTI) has now completed the purchasing of all the major equipment and software required for Skyphone.

Trials of the new service, with calls connected by the operator, will begin next April on three British Airways 747 airliners, allowing passengers to make international telephone calls during flight.

The equipment will be the first designed to meet the full INMARSAT aeronautical

standards for ground earth stations. It will be installed at BTI's satellite earth station at Goonhilly Downs in Cornwall.

Microwave research

A new antenna and microwave research centre near Rochester in Kent was officially opened in late July.

The ten acre site was chosen because it offers some of the best facilities in the country for testing radio antennas

BT prices held

Following the announcement that profits for 1986-87 have topped £2 billion for the first time, British Telecom has now declared that it plans to hold charges for its main services for another year.

This decision was apparently prompted by the company's sound trading and

financial position, low levels of inflation and growth in demand for services.

BT have also announced the introduction nationally of a protected service scheme, designed to help the elderly, disabled or any customer who BT considers would be at risk without the use of a telephone. Under the scheme, disconnection for non-payment of the phone bill will be delayed in such circumstances, providing that a relative or friend agrees to help.

Another development, and one which BT feels will make the payment of bills easier, comes in the form of two direct debit schemes. The first is a budget account funded by a monthly direct debit. The payments are monitored and may be adjusted if they are insufficient or excessive.

The second is a quarterly direct debit scheme, where the entire bill is paid in a single bank transaction.

It is not all good news, however. Some charges are to be increased, such as exchange line connection costs, international direct dialled calls, telephone rental charges and international operator services.

Chinese advances

Over the past 30 years the People's Republic of China has made enormous strides in developing its electronics industry. In 1986 production in this important sector of industry was valued at 30 billion yuan (\$8.1 billion), which represents a 7 per cent increase over the previous year. In the current year a further increase in excess of 10 per cent to 35 billion yuan (\$9.45 billion) is predicted.

In 1986 production of computers of all sizes rose by 16 per cent, while microcomputers achieved an 18 per cent growth. The Chinese are expecting overall productivity to double by 1990. During the seventh Five Year Plan, priority is being given to the development of software, computers, integrated circuits and integrated communications.

AMK Berlin Company for Exhibitions, Fairs and Congresses has now organised Chaitech '88, an event designed to meet the specific needs of exhibitors and interested people in China, offering them a forum for communication. In addition to the trade fair and symposium, other accompanying events are planned such as an Exhibitors' Dialog Forum. Technology Transfer Exchange and a Personnel Transfer Exchange.

It is hoped that Chaitech '88 will offer the right economic conditions and ideal communication facilities for the establishment of long-lasting commercial links.

AVO and Megger revived

Two of Britain's most successful product brand names in test and measurement technology, AVO and Megger, are being revived as company names, following the management buy-out of Thorn EMI's £35m turnover test and measurement instrumentation business, Thorn EMI Measurement Division.

AVO International has become the new holding company for this international group of seven companies

Fibre optic interfaces

It is now possible to have personal computers located totally independent of their printers (or other peripherals).

By using fibre optics instead of the usual cabling, the risks from electrical disturbances and static electricity are eliminated. The present limit of about seven metres for parallel interfacing is also overcome.

The increase in distance can contribute to avoiding noise and dust problems associated with printers.

The Swedish company Fiberdata, based in Stockholm, has developed fibre optic parallel interfaces to the Centronics and Data Products standards. The new technique enables data transfer over comparatively long distances, up to four kilometres. The transfer rate

can be as much as 15,000 lines of text per minute, equivalent to approximately 180 A4 size pages.

This also means that it is possible to allow several computers to share one printer, since the seven metre limit imposed by conventional cabling is no longer a limiting factor.

The interfaces for the computer and the printer can both, independent of each other, be set by jumpers to either the Centronics or Data Products standards. This eases interface conversion where necessary.

Fibre optic interconnections are almost totally immune to disturbance, which means that the cable routing can follow any path regardless of sources which are normally considered excessively electrically noisy. This technique also makes it impossible for outsiders to eavesdrop or tap into the connection, since the cable does not generate any electromagnetic field.





with considerable manufacturing and marketing operations spread between the UK, the United States, France and Germany. The British-based group has its headquarters at Dover, Kent.

Megger Instruments Ltd now embraces the Doverbased activities, which have led the world for some 90 years in portable instruments for electrical test and measurement applications. Such has been the international reputation of AVO and Megger products, for example, that they have become industry bywords.

BT retaliates

British Telecom have hit back at a recent National Consumer Council survey criticising BT service and prices.

A spokesman commented: 'This was an opinion poll, not a measurement of service. Moreover, it was taken within a few weeks of the end of the national strike in February. It's hardly surprising that the man in the street had some bad experiences of our services at that time.'

He concluded: 'We know, and acknowledge, that we have a lot to do and a long way to go — but don't forget just how far we've come and just how much we've done. We are determined that the customer should and will come first'.

Pariez-vous computer?

People who cannot speak a word of each other's language will soon be able to talk over the phone using a system developed by British Telecom.

The world's first instantaneous translation of speech by computer was unveiled publicly by British Telecom's Research Laboratories in August. Simple sentences in English were translated into French and vice versa.

The prototype equipment can translate English into German, Spanish, Swedish and Italian and the reverse capability is being developed. This will then also make possible translation between any pair of these languages, such as French-German, Swedish-Italian.

Each speaker has a microphone linked to a Merlin 5200 personal microcomputer. These are connected by a telephone circuit capable of handling computer data. The first participant speaks a sentence in English into his microphone, saying each word clearly and deliberately. The computer repeats the sentence in its own synthetic voice to check that it has understood correctly.

When this is confirmed – by saying the single word 'yes' – the originating computer sends the message to the distant computer which translates and speaks it in, say, French in its own synthetic voice. When the French speaker replies, the process is repeated in the reverse direction.

The system is based on a set of more than 400 phrases in common business use stored in each computer's memory. Although this involves a vocabulary of more than 1,000 words, the computers are programmed to recognise only 100 key words. These are used to identify the appropriate phrases, reducing the word-recognition procedure required.

The system also recognises

spoken proper names – such as John Smith, for example – and makes no attempt to translate them, eg rendering 'Mr White' into 'Monsieur Blanc'. Instead the names are repeated in the original speaker's voice in the translation.

BTEC certificate

The London Electronics College will be launching a new series of updated one year, full-time BTEC National Certificate courses from 21st September 1987.

The subjects available will be:

Electronic Equipment Servicing (TV, VCR and CCTV); Computing Technology (microprocessors, interfacing and datacomms); Information Technology (telecomms, networks, satellite TV and CD); Software Engineering (assemblers, Basic, Pascal, programming and CADCAM).

These courses are particularly important for those wishing to update or retrain, either with employer sponsorship (up to £1,000 ATS grant aid) or for those recently taking redundancy.

The college is also a manag-

ing agency for the MSC Job Training Scheme (JTS) and will recruit suitable applicants direct onto the new JTS. This programme involves periods of job training and work experience in industry; employers interested in taking trainees for 3 to 6 months should also contact the college (trainees will receive a full training allowance from the MSC).

Other courses available include a two year full-time BTEC National Diploma and a one year full-time BTEC Higher National (Computing Technology, Control and Robotics).

Short courses from one to three weeks (VCR Servicing and Microcomputer Servicing) are also running. The EITB Certificate of Basic Technician training (Electronic Engineering Applications and Engineering Software Applications) may also be awarded.

For details and prospectus please contact M D Spalding BSc, MSc, PG Cert Ed, C Eng, MIEE, (Principal), The London Electronics College, Penywern Road, London SW5 9SU. Tel: 01-373 8721.


Silence is golden

A silent radio communications system aimed primarily at the growing number of messenger companies in London was launched today.

The new service, called 'data Link', uses the latest digital signalling technology and has been developed as a joint venture by Storno Limited and Relcom Communications Limited.

The benefits of the data Link service are that collection and despatch information is transmitted over the radio to the driver with complete accuracy and faster ever before. than Most Londoners will also appreciate the fact that the radio system is silent. When there is a radio message for him, the motorcycle driver is warned of an incoming call by means of a small flashing light on the handle bar. To obtain the details, the driver must dismount from his motorbike, open the top box cover and read the message details from a scrolling visual display

on the Storno radiotelephone. Similarly, routine messages from the driver are transmitted silently by using a numeric keypad.



BIO-FEEDBACK ACCESSORIES

A METER
MOVEMENT
which can be built
into your bio-feedback monitor
to make it a completely
self-contained instrument
Don't worry if you've already drilled
the terminal holes – the meter will or will cover them up! SENSITIVE METER MOVEMENT ONLY C1.90 + VAT

SPARE ELECTRODES AND GEL

5 sets of electrodes (10 electrode pads) and a sachet of conductive get all for £2 \$\infty\$. all for £ 2.90 . VAT

LEDs

RECTANGULAR I EDs

Green rectangular LEDs for bar-graph displays 50 for £3 50 - vat 500 for £25 - vat

100 for £6 ----

DIGITAL AND AUDIO **EQUIPMENT LEDs**

Assorted 3mm LEDs red green velk orange 25 of each (100 LEDs) for £6.80 + VAT **BIO-FEEDBACK**

FEATURED IN ETI DECEMBER 1986

A complete parts set for the A complete parts set for the ETI bod-feedback monitor including meter. Originally offered from immted stocks at £14.55 (without meter), this sensitive GSR monitor has proved so popular that we have decided to make it a permanent feature of our catalogue

The complete parts set includes case, PGB, all components, leads, electrodes, gel, meter and full instructions.

BIO-FEEDBACK PARTS SET ONLY £11.50 + VAT

HI-FI POWER METER

FEATURED IN ETI MAY 1987

Measure the output power of your hi-h with the ETI power meter. The meters can be back-list for effect the scale and power legend will glow green to contrast with the ted pointer. Two switched ranges give readings of 0-10W and 0-100W.

- 27

The parts set consists of meter movement, PCB, all components, range switch and full

MONO POWER METER PARTS SET £3.90 + VAT STEREO POWER METER
PARTS SET £7.20 + VAT

SUITABLE CASE £7.50 + VAT

TACHOMETER AND DWELL METER

FEATURED IN ETI JANUARY 1987



100

Last few to clear at only £9.50 + VAT1 (Previously offered at £16.40.) The complete parts set includes case, printed circuit board, all components, plug socket switches test leads and clips meter and full instructions.

TACHOMETER AND DWELL METER PARTS SET ONLY £9.50 . VAT

Offer applies only until stocks are exhausted

MATCHBOX **AMPLIFIER**

FEATURED IN ETI. **APRIL 1986**

APRIL 1986

No ordinary amplifiers inspective mount in the second of the

SINGLE C MATCHEL & BRIDGE AMP, FER SET with data

26.50 · VAT £8.90 - VAT £3.90 - VAT

KNIGHT RAIDER FEATURED IN ETI, JULY 1987

The utimate in agring effects for your Lamborghini. Maserali cor any other up. To that matter. Picture this legit powerful is one along the frost and eight along the real. You flick is seek to appropriate the propriate of the propriate of the propriate of the propriate open and point of light the section again and point of light the section again and point of light the section again and point of light the section and the propriate of the propri

are coming. The Knopil Radies of the foliated to any, call if makes an excellent Digital to the Knopil Radies of the filted to any, call if makes an excellent Digital to entitle a specific call for beyone into a specific call of Vivige toy!

The control bor parts set consists of case is writines. LEDs PCB components in administration from the sequence board individes PCB is power FET is component from the water and or instructions. The sequence board individes PCB is power FET is components in Administration.

KNIGHT RAIDER CONTROL BOX ONLY

KNIGHT RAIDER SEQUENCE BOARD ONLY

BRAIN WAVE MONITOR

FEATURED IN ETI. AUGUST 1987

ALPHA HOW TO SUCCEED WITHOUT REALLY TRYING

REALLY THYTING

This was the filte of a recent OED television program which showed how life can be dramatically improved with aid of above to training. Alsocar MicBeth overame his styries with gdrs, others became more confident improved their sporting above secure more confident improved their sporting above secured to cope with stress—and all without really throng!

wimout really trying:

Alpha monitors are not new, but good ones are hard to hind. To detect a lew, uty of brain waives in the midst of riose that is tens of thousands of himes as great is not easy. The ETI Alpha Monitor is probably the most powerful and effective obegin to be found outside an EEE in monitorial to alpha yellow on the sensitive circuit locks on to the all important alpha yellow and helists you to strengther and control it.

Ouckly Then you but it to work for you, strengtherang, your confidence and abilities daily by day.

Our approved parts set consists of EEG efectiodes and neadband, case, two PCBs screening box, top quality. PMI amplifiers, all components and full instructions (including training exercises). Assembly time is about five to sur hours.

ALPHA MONITOR PARTS SET ONLY

Complete Parts Sets for ETI Projec

MAINS CONDITIONER W.

FEATURED IN ETI SEPTEMBER 1986

SEPTEMBER 1986

It is astonishing now many people buy or build top-flight hi-h equipment, and then connect it to a nossy, shiky mains supply. Rather like buying a Ferrari and trying to run it on paraffin you might think. Expecting crystal clear sound the poor music enthusiast ends up with a muddy confused mush, and feels that he has somehow been cheated is this hi-f?

My music centre sounded just as good?

The domestic mains supply is riddled with RF interference noise transient spikes, and goodness knows what eight complete crash radios pop and crackle tape recordings are spoiled and hi-h sounds not guite right. Why but up with it when the solution is so simple? The ETI mains conditioner is the lowest cost judgrade you will ever buy, and probably the most effective!

Our approved parks set consists of PCB, all components toroid enamelled wire, fixing ties, fast response VDR? and full instructions.

ETI MAINS CONDITIONER PARTS SET ONLY £4.60! . VAT

*Note: the toroid and VDR supplied are superior to the types specified in the article

CREDIT CARD CASINO (X 3

FEATURED IN ETI. MARCH 1987

This wicked little pocket measures only
3 x2 x1 twill play all
kinds of casino games,
including

- Roulette
- Craps

Pontoon

or THOUTI
Our approved parts set comes complete
with case, self-adhesive fascia, finned
and drilled printed cricinit board,
all components hardware full
instructions and three different
games to play!

CASINO PARTS SET ONLY £5.90! + VAT

Five extra games FREE with every Order!

Basine

MAINS CONTROLLER

FEATURED IN ETI. JANUARY 1987

people do with all those comput-interfaces? Put your computer in control, say the ads. The Spectrabeed has eight TYL, outputs. What on earth can you control with a TYL, output? A troop in?

outputs of the process of the proces

upplied:
Your mains controller parts set contains, high quality rolle ned PCB, MOC3021 opto coupler, power that with latisms, missing hardware and healisms compound, all moponents, noulding shubber components for switching buctive leads, fransistor and resistors for CMOS, interface.

MAINS CONTROLLER PARTS SET £6.20 . VAT

POWERFUL AIR IONISER

FEATURED IN ETI. **JULY 1986**

ions have been described as vitamins of the air by the health magazines and have been credited with everything from curing hay fever and asthma to improving concentration and putting an end os insomina. Although some of the claims may be exagger ated, there is no doubt that ionised air is much bleaner and puter and seems much more invigorating than feed air the second and the second and the second are second as a constructional project in ETI. At last, an ioniser hait was comparable with cetter than 2) commercial products was reliable good to build. In and furil Apart from the senous apprications some of the suggested experiments were outrageous? We can supply a matched set of parts, fully approved by the designer to build this unque project. The set includes a roller thinked printed circuit board 66 components, case mains lead, and even the parts for the tester According to one customer the set costs about a find of the price of the individual components. What more can we say?

Instructions are PARTS SET £9.50 + VAT

PROJECT BOX

PROJECT CASE WITH PP3 BATTERY COMPARTMENT

ONLY £2.60! . VAT



LM2917 Experimenter Set £5.80 + VAT

RUGGED **PLASTIC CASE**

suitable for mains conditioner and mains controller ONLY £1.65 + VAT



SPECIAL OFFER

WHITE IONISER PARTS SET ONLY £9.80! + VAT

Prices shown are exclusive of VAT, so please add 15% to the order total. UK postage is 60p on any order. Carriage and insurance for overseas orders £1.50. Please allow up to 14 days for delivery



FOUNDERS HOUSE REDBROOK MONMOUTH **GWENT**

AMATEUR RADIO WORLD

Compiled by Arthur C Gee G2UK

The AMSAT-UK/University of Surrey Colloquium, held at the university over the weekend from 17th-19th July, was a truly international event, over 180 delegates from 14 countries attending. These included representatives from places as far apart as North America, Brazil, Australia and New Zealand, South Africa and most of Europe.

The proceedings were opened by the president of the Radio Society of Great Britain, Joan Heathershaw G4CHH, when she announced that AMSAT-UK's Hon Secretary, Ron Broadbent G3AAJ, was to be awarded the RSGB's 'Calcutta Key' award – presented for furthering international goodwill through amateur radio – for his work through his activities for the Amateur Radio Satellite Service – an award justly deserved.

Some of the world's leading figures in the amateur radio satellite field were present to give talks on a wide range of subjects, varying from plans being prepared by the amateur radio satellite team in Germany for the Phase 3-D project and in North America for the Phase 4 project by AMSAT-NA, to a most entertaining and informative lecture by the well-known satellite authority, Geoff Perry, of Kettering School fame, on how his team there went about identifying many of the Russian satellites using very basic techniques.

The lectures on the Phase 3-D and the Phase 4 projects, given respectively by Dr Karl Meinzer and by Vern Riportella, generated a lively debate and wide ranging philosophical discussion on whether elliptical-orbiting satellites such as Phase 3 or geostationary systems such as the Phase 4 one should be adopted as the design for the future. Many people saw this as an either/or selection, but those intimately involved in these projects saw them as more or less complementary, not mutually exclusive.

The discussions highlighted the desire, expressed before at the IARU Region 1 Conference in Holland in April last, that special attention should be given to attracting new, young operators into amateur radio and specifically into the Amateur Radio Satellite Service, by the provision of inexpensive but technically interesting projects. The relative importance of amateur radio com-

munications, education, technical advancement and public service to the future of amateur radio also came in for lively discussion.

Last month, we gave preliminary details of the new amateur radio satellites launched on June 23rd last by the Russians. Since then more definite information regarding these satellites has come to hand, and most satellite enthusiasts have by now heard or worked them.

Additional information to that we gave last month is as follows. They both use the electrical power system of the COSMOS 1861 navigational satellite, to which they are attached. So they have no solar panels or batteries of their own. They do, however, have separate antenna systems. There are four of these: 1) A two metre dipole for RS10, which is switchable between transmission and reception; 2) A two metre dipole for RS11, which is also switchable; 3) A 29MHz quarter wave ground-plane type antenna for use with RS10 or 11, which is also switchable for transmission or reception: 4) A similar antenna for RS10 and 11, but for reception only. All the antennas are linearly polarised. The transponders of RS10 can be operated simultaneously with those of RS11, but this mode is not normally used.

Five different modes are designated for each of the two satellites, depending on which combination of frequencies is in use. There is also a series of beacon frequencies and Robot operation is provided for.

The modes are as follows:

RS10

Mode A: 145.860 to 145.900 uplink; 29.360 to 29.400MHz downlink.

Mode K: 21.160 to 21.200 uplink; 29.360 to 29.400 downlink.

Mode T: 21.160 to 21.200 uplink; 145.860 to 145.900 downlink.

Mode KT: 21.160 to 21.200 uplink; 29.360 to 29.400 and 145.860 to 145.900 downlink, on simultaneously.

Mode KA: 21.160 to 21.200 and 145.860 to 145.900 uplink on together; 29.360 to 29.400 downlink.

Beacons on 29.357, 29.403, 145.857 and 145.903MHz.

Robot on: 21.120 and 145.857 up. Down on 29.403MHz.

RS11

Mode A: 145.910 to 145.950 uplink; 29.410 to 29.450 downlink.

Mode K: 21.210 to 21.250 uplink; 29.410 to 29.450 downlink.

Mode T: 21.210 to 21.250 uplink; 145.910 to 145.950 downlink.

Mode KT: 21.210 to 21.250 uplink; 29.410 to 29.450 and 145.910 to 145.950 downlink, on simultaneously.

Mode KA: 21.210 to 21.250 and 145.910 to 145.950 uplink on together; and 29.410 to 29.450 downlink.

Beacons on: 29.407, 29.453, 145.907 and 145.953MHz.

Robot on: 21.130 and 145.830 up. Down on 29.403MHz.

The 2 metre Mode A uplink receivers on both RS10 and 11_are experiencing interference from the 150MHz navigational transmitter. It is possible, therefore, that the future operation of Mode A transponder may be curtailed.

Sporadic-E

One of the excitements looked forward to by the VHF fraternity each summer is the arrival of ionospheric conditions giving rise to the phenomena known as sporadic-E. This occurs when patchy regions in the E layer of the ionosphere become sufficiently ionised to refract radio waves in the VHF band of frequencies. Until recently this form of propagation was thought to be a single-hop path, with a range of from 500 to 1,000 miles or so, and was usually limited to the 28 and 50MHz amateur bands, sometimes extending to the 2 metre band.

However, evidence has been growing that multi-hop sporadic-E propagation is much more common than has been thought. Since the general release of 50MHz, this evidence has been accumulating fast and the past few months have been remarkable for the sporadic-E openings which have occurred and the DX which has been worked.

The 'open season' seems to have begun in May when it first appeared on 2 metres, with G stations working the USSR and Poland. On 50MHz, almost daily QSOs were made with Norway, Sweden, Finland and with Portugal and Cyprus. In June, contacts with the USA were made on 50MHz and widespread activity with Andorra, Poland, Geneva,

Italy, Malta and Yugoslavia on 50 or 144MHz was reported. July was another good month with openings to the USA, Yugoslavia and Hungary, Austria and Rulgaria

Sporadic-E openings are thought to be more frequent at sunspot minimum. The Radio Observatory at Boulder, USA, maintains that sunspot minimum occurred in September 1986. It is probable that sporadic-E openings are more related to the geomagnetic minimum, which lags behind the sunspot minimum by about twelve months. This thus coincides with the activity recorded above.

The Rockall saga

During 1985, Mr Tom McLean, sailor/adventurer, spent some time on the island of Rockall. While there he did quite a bit of transmitting on the 14MHz amateur band, in spite of having no transmitting licence. This might have been acceptable in the case of an emergency but he consistently worked other amateurs both in the UK and other countries, using the callsign GR1TM.

He is now active again as a radio pirate using the call 'Skol ten-eighty'. This time he is attempting to row the Atlantic. He is active on the 14MHz amateur band, and the RSGB draws attention to the fact that

any radio amateur making contact with him would be in contravention of their licence.

CW testing

The Morse code test for full amateur radio licence transmitting authorisation has always been a bone of contention with many would-be aspirants to this facility. It is interesting to read what the Radio Regulatory Division of the Department of Trade and Industry says about the continuation of Morse code in the amateur radio service, in its leaflet Radio Amateur Licensing Information Sheet.

'Morse will continue to be needed in the amateur service for the foreseeable future. But its use in maritime distress. safety work and commercial traffic is likely to decline towards the end of the century. Many amateurs wish to keep using Morse, believing it the best method of making contact in bad operating conditions. Most countries' radio societies also believe Morse is useful in the self-training of amateurs and in operating an amateur station. Knowledge of Morse can be important to an amateur using a secondary band if a primary user makes contact by Morse to complain of interference'.

The RSGB now provides Morse test

facilities in 65 different areas. These include the Orkneys, Shetlands, Isle of Man and Guernsey. Some of these islands never had their own test facilities in the past, which meant that candidates had to wait for a visit from an examiner or travel to the mainland for a test. Most of the remaining areas so far not covered should be in the near future.

The society has conducted over 2,500 tests to date and visited 71 disabled candidates at their homes.

New calisign prefixes

New callsign prefixes were introduced in France last year and may now be heard on the air. Class A licences, issued to amateurs from 13 years upwards, are designated FA and allow 20 watts of phone on 144MHz. Class Bs are designated FB and allowed 20 watts as above, but CW is permitted from 144.05 to 144,09MHz as well. Class C, available to amateurs from 16 years, is allowed 100 watts phone on 144MHz, and is designated FC. Class D (also from 16 years) permits 100 watts phone and CW on all bands, and is designated FD. Class E is issued after 3 years of holding a Class Dlicence, and allows 250 watts phone and CW on all bands. It is designated FE or F. The prefix FF is issued to clubs.

ARE YOU A BUDDING WRITER?


We are particularly keen to receive construction articles, so if you have designed and built a project which you think could be of interest to other readers we would be pleased to receive your contribution. Construction tips and techniques would also be of great interest.

You do not need to be an expert writer to see your name in print. Accuracy in the design of your project is far more important. If you can put your ideas down on paper, typewritten if possible, and illustrate them with clear drawings and photographs where appropriate, the *Radio and Electronics World* editorial team will sort out the style, grammar, spelling, etc.

We will, of course, pay for all articles which are accepted for publication.

RADIO & ELECTRONICS WORLD BACK ISSUES

TO: Back Issues Department • Radio & Electronics World • Sovereign House • Brentwood • Essex • CM14 4SE
NAMEADDRESS
POSTCODE PLEASE SUPPLY: (state month and year of issue/s required) NOTE: Jan & Feb '82 and Dec '83 issues not available
PAYMENT ENCLOSED: £ - Cheques should be made payable to Radio & Electronics World Overseas payment by
CREDIT CARD PAYMENT: CREDIT CA
SIGNATURE



Andy Emmerson G8PTH puts you in the picture

t's a bit of hardware and a lot of software this month, as we discuss some new goodies. Not necessarily to spend your money on, I should add, because ATV is not really a spend, spend, spend sort of hobby. However, if you want to plan this autumn and winter's construction and activity schedules ahead, then some of these items may be of use to you.

FM receive systems

Whether you are working on 24cm or 10GHz, a wideband FM receiver is essential. The only problem is that there is no off-the-shelf product which does the job for us, which is a shame because recent tests by John G3YQC, in conjunction with the GB3RT repeater which he is helping to construct, indicate that significantly better results could be achieved.

There is no problem with creating a good, full bandwidth transmitted signal, but recovering all the quality of that signal at the other end is another matter. Conventional receivers using PLL chips just cannot achieve this, and instead we should look at the use of the wideband units intended for satellite TV. All this will be written up in much greater detail in a future *CQ-TV* (the journal of the British Amateur Television Club).

In the mean time, the availability of these satellite TV units has changed with the demise of Comex of Leicester. I believe the Astec products are now available from Bonex of Acton, while an alternative range of units is being supplied by a well-known ATVer, Phil Seaward.

These three modules, made by Mitsumi, make an excellent and very cost effective basis for an FM TV receiver suitable for both ATV and satellite TV use. The Mitsumi modules have an advantage in that they cover a wider band than the Astec ones and also possess a better threshold performance (according to G3WDG in CQ-TV136, page 52).

The modules comprise a tunable downconverter which shifts 950-1750MHz to 479.5MHz, a fixed frequency changer (from 479.5 to 70MHz) and a video demodulator producing composite video sitting on a 10 volt dc level. The international standard 70MHz IF will also help people using these units with other commercial units.

For amateur applications a 23cm preamp will be necessary to provide a high level drive comparable to that supplied by the low noise block converter commonly used in satellite reception. The units can be supplied from a normal 12 volt source, so there are no problems here.

The Mitsumi units are available as a three-module package – not separately – for £65 (all inclusive) by post from P Seaford, 14 Nevis Close, Leighton Buzzard, Beds; LU7 7XD. A stamped addressed envelope to the above address will get you a data sheet, and also details of a new high performance FM TV receiver under development, which uses the Mitsumi front end and the latest Plessey FM demodulator chip.

Among its features are bandspread coverage for ATV, an S-meter which works (!) and a fully tunable sound IF with loudspeaker output. It will feature a completely built and aligned PCB, so there will be no tweaking problems. I shall be pleased to hear from anyone who has used any of these Astec or Mitsumi modules—tell us how you got on.

Software news

Many of us now have computers in the home, even if they are not in the shack or studio, or whatever you call your ATV den. It seems an obvious step to use the power of the computer to improve our ATV transmissions or video recordings, but tracking down the appropriate program is not always so easy (while writing one from scratch is no easy matter either for most of us). So what follows is a rundown of all the video isoftware I am aware of at the moment.

Inclusion in this list does not mean that I recommend the sofitware – most of it I haven't even seen – but please write in if you would like to recommend (or complain about) a particular program. Please let us know also if any of these firms has changed address or if you can add to the list.

BBC mlcro

Video-Titler II, from Visioncraft Software, PO Box 135, Lond on N20 0HF, costs £15.75 on 40 or 80 track (disc (state which) and includes a proportional-spacing video typewriter, 8 large fonts, dropshadow and underlining, subtitles in a blue box and a broadcast-style VTR clock which can be customised with your own logo.

A program for ATVers is supplied by the Worthing Repeater Group: it has eight test cards, mess age pads and a Maidenhead locator calculator. Send £8.50 plus your name, loc ator and callsign (if you want these built into the program) and whether you want 40 or 80 tracks. The address is Roy Stephiens, Treasurer GB3VR, Toftwood, Mill Lane, High Salvington, Worthing, Sussiex BN13 3DF.

An alternative is the ATV Software Suite, from Elansoft, 3 Abbotsgrange Road, Grangemouth, Scotland FK3 9JD, for £8.95 on 40 or 80 track disc (state

which). It features two test cards, analogue and digital clocks, Hamfax, colour bars with callsign ident, giant callsign in 3-D and TV typewriter.

The ibest (and most expensive) software is supplied by G2 Systems. This is of profess ional quality and the list is too detailed to describe here. Send for their catalogue.

All the following firms supply genlock boards for the BBC micro (G2 and Abbey Audio al so supply software):

- G2 Sy: stems, 5 Mead Lane, Farnham, Surrey G U9 7DY, Tel: (0252) 712525.
- Abbey Audio, Graham Randall, Unit 8, Littleton House, Ashford Road, Ashford, Middx, TVI/15 1UU, Tel (0784) 246818.
- Video Effectronics Ltd, Wigan Road, Atherton, Manchester M29 0RH. Tel (0942) 8823.32.
- Electro-Craft Consultants, Liss Mill, Mill Road, Liss, Hants GU3 7BD. Tel: (0730) 89344 4.

The VP-170 video presenter is a random access interactive video display device which acts as an add-on for a standard BBC micro. Existing tapes can be used and riothing needs modification, though genlocking can be provided as an extra. It works with your BBC B, BBC B+ or Master, with use of tracker balls and mice optional. Details from Interactive Media Resour ces Ltd, 170 Penn Road, Wolverhampto n. Tel: (0902) 341854.

MSX

The video co mputer par excellence is the Pioneer P.X7, which has a superb built-in video and audio mixing system. It is still available at a price which would make it worthwhile having one just for its video capabilities.

In Japan you can buy an add-on from JVC which will give any other MSX computer the sarne facilities, but as they use NTSC in Japan this gadget will probably not work over here. Anyway, the Pioneer computer should satisfy you at its £199.90 price (available from Videoequip on Leicest er 558818 and other Pioneer dealers.) The PX7 gives you the ability to superimplose colour graphics and titles on movin g video pictures and also has a built-in stereo sound synthesizer, so you can add explosion, 'whoosh' and 'deedle-deedle' noises to your holiday movies! Pioneer also supply a video art stylus/tablet for £89.

Matching the cap abilities of the computer, there is some very good software available. If you buy the computer from Videoequip you get a titler program on plug-in cartridge free cif charge. This has 8 fonts (character styles), 2 text sizes and subtitling, up to 200 lines and 100 pages.

An alternative titling program with

wiping and scrolling of multi-size characters, costs £8.99 from D Hansson Video, 29 King Street, Heywood, Lanc.s. A more powerful version, with a font designer, costs £20. Send an SAE foir full details

The ultimate MSX video software, at a price to match, comes from Anglos oft of PO Box 60, Coventry CV1 5SX. Their video titler and display program is reviewed in the current edition of CQ-TV and gets a 'really exceptional' rating. Up to 14 lines of broadcast-standard letters and figures can be displayed on up to 200 pages in sequence. Eleven different fonts are supplied and you cain also display 'icons' or shapes as well. Eight types of screen wipe are available and a font designer and VTR clock should be in the catalogue soon. The program comes on disc (3.5 or Quick-Disc) for £:80 plus VAT, but BATC members get a 25 per cent discount. Considering the capabilities of the program, the price is not unreasonable

Some Philips and JVC computers have a video interface which enables you to superimpose computer titles graphics on your video re-cordings; I don't have all the details but you can get them from suppliers.

New JVC computers in Japan have a frame-grabber facility, whic'h snatches a video image at the touch of a buttorn and digitises it. The process takes 25 seconds and 12 images can be stored on one 360K 3.5in disc. This has been covered widely in the Japanese MSX Magazine and the facility may well make its way to Europe

Commodore 64/128/Plus 4

Video Titles 64 is a highly-praised program by Tony Horwood, which turns a Commodore computer into a highspecification video typewriter. The £39.99 program offers large and small lettering, auto centring if required. smooth scrolling at variable speeds and instant cutting between 'titles. The supplier is MRVP Ltd, Walton House, Sandwich Road, Eastry, Sandwich, Kent CT13 0DP, Tel: (0304) 614554.

For the lesser sum of £15 you can forego scrolling titles and have Title Master, which offers a wide variety of static titles. Order this cassette (stating which micro you have,) from D W Simpson, 5 Berners Road, Sheffield, Yorks S2 2GB.

Sinclair Spectrum 48K

Super Intro, from Hall Video Productions, 147 Gladstone Street, Winsford, Cheshire CW7 4AU, costs £15. It offers large text in various sizes, printing, fading and scrolling at various speeds as well as test card and copyright page, which can both be personalised. Some hardware options are also available, so send them an SAE or ring them on (0606)

The ultimate Spectrum video program is from the GB3VR people and has 7 test cards, memo pad, clock with alarm, maps, test tones, union flag, TV typewriter, crosshatch and locator calculator. All this, plus a simpler 16K version on the other side of the cassette, is available for £6 from Roy Stephens, Treasurer GB3VR, Toftwood, Mill Lane, High Salvington, Worthing, Sussex BN13 3DF.

Amstrad CP-464, 664, 6128

Video Titles features multi-colour screen and text, variable speed display, self-centring text and scrolling. You also get a free program to catalogue your tapes.

Price is £10.99 for the 464 tape and £14.99 for 664/6128 disc version, from A C Talbot, 18 Trelawney Parc, St Columb Major, Cornwall TR9 6RR.

Sign-off

That's it for now. I am sure there are also some amateur 'shareware' programs which do some of the things described above, so if you can spread the good news please do so. Any other feedback on ATV matters - and photographs - should be sent to me care of the Editor: I'd love to hear from you! PEW

n the past month the trade and technical press has covered the subject of PARS in some detail, enabling me to fill in some gaps in last m onth's report.

Some disquiet has been voiced over a fear that PARS (the digital Personal Advanced Radio System) will supersede our existing 934MHz syste m. It would do, if some greedy manufacturers had their way, but I don't think that this will happen, not because of government assurances but because I don't believe PARS will ever happen! But though I'm a wicked cynic, there are no grounds for complacency because big business is after our band.

Politics may not normially interest you, but if you don't want; to see 934MHz disappear you should read on. Most of what follows is thin on facts and thick on opinion, so make up your own mind and see what you think . . .

Dutch drop out?

Bad news from the rumour machine, which says that the Druitch, who were due to adopt the Swiss type of personal radio this autumn and give us a chance of some DX, have now decicled to hold off until a European-wide PARS specification is ready. If true, I don't think that this makes sense. It is accepted that a truly universal PARS-style radio system is desirable - if it comes off - but this should not stop enthusiasts enjoying a simpler system

NETWORK

Andy Emmerson G9BUP

of radio if they waint to.

Clearly they must accept that their radios will not be compatible with the eventual standard, but I suspect that the real enthusiasts are quite willing to put up with this. Anyw ay, we must wait for the official announce ment.

PARS – the EEA's aspirations

At the centre of PARS is an agreement between the Department of Trade and Industry (DTI) and the Electronic Engineering Association (EEA), an industry body, to co-operate on a work programme aiming to introduce the new service by the early 1990s. Eleven members of the EEA - British Telecom. GEC Telecommunications, Marconi, Motorola, Mull ard, Multitone. Radiotelephone s, Philips, Racal, Plessey and Storno - we re to participate, though BT has since dropped out. The proposed system, handling voice and data in the 933-935MHz sub-band, would be a UK first, and the first time such a large group of companies has participated in such an expensive project.

It would also be the first time that alldigital techniques have been used in the UK for trunked voice and data. (Trunking, one of the buzzwords of mobile radio nowadays, is the automatic selection by the radio set of a free channel.) The system does, of course, have considerable export potential and the DTI has undertaken to steer the specification through the Conference of the European Posts and Telecommunications authorities (CEPT).

PARS will offer 77 channels on a trunked basis, avoiding the need to queue on a single channel, and is aimed at providing a high quality voice and data service between mobiles over a 10-12km distance. The government expects that there will be around 250,000 units in use after five to ten years, compared with the 4,000 number of 934MHz users at present.

The EEA's scheming revealed

According to a report in Communications International, the system was dreamed up by the EEA some 18 months ago in response to Japanese attempts to break into the European private mobile radio market with PRS.

If this report represents the true thinking of the EEA, it demonstrates a fundamental misunderstanding, since the Japanese PRS sets were aimed first and foremost at the hobbyist, truck driver and one-man business markets – and most definitely not as an alternative to business radio.

The unsophisticated users are the market which PRS has served - very successfully - in Japan and Switzerland. and is a market which the UK business radio suppliers have never considered their own. They do not have the marketing expertise, nor are they prepared to sell sets cheaply enough. Nonetheless, the EEA, representing its members, wanted to keep the Japanese out of Britain and spoil the hobbyist market. It looks as if they have successfully fooled the Department of Trade and Industry - and the Dutch authorities - while there is no guarantee that their PARS offering will ever become a reality.

According to the Communications International report, the CEPT has now decided against the Japanese concept (which was cheap and readily available) in favour of the EEA-backed system (which is not available yet and is likely to cost more).

News from Switzerland

Interest in 934MHz is on the increase. While the number of business radio sets rose by 7 per cent last year, Citizen's Band users increased by 9.4 per cent. The number of sets licensed rose from 68,865 to 75,353: of these, 70,508 operate on 27MHz and 4,845 (slightly more than the UK total) in the 933-935MHz sub-band. This latter is still regarded as an operational test in Switzerland, and users have no guarantee that the service will last in the long term (although that doesn't seem to worry them). Over the same period the number of radio amateur licences rose by 3.8 per cent from 4.093 to 4.249, fewer than in the UK.

Activity report

At last, a contributed report! Let's have a few more please... don't be shy! Anyway, this one is from Brian Hollins BH172 in Weybridge, who is one of the early users of the band. Since he came on the air in December 1983 he has made 670 contacts, though if he had stuck with the original Reftec transceiver and dubious aerials and UR67 co-ax, the situation might have been different. Nonetheless, the old equipment got him going and he now uses a Delta-1 together with a PA11 collinear antenna for all-round radiation,

and separate horizontally and vertically polarised 12-element Tonnas for DX work. He sings the praises of the white low-loss co-ax feeder, which he finds as good as H100 but far more flexible and durable.

His situation near the top of a hill gives a little trouble from cellular interference, though this is less of a problem during lifts. Most operators in the south London/Surrey area are very good, though there is one 'wally' at Crystal Palace who would please everyone else by changing back to 27MHz or getting off the air altogether.

Since last December Brian has put out a regular news broadcast, which can be heard on Monday evenings on channel 8 at 2030. This contains news of 934 get-

togethers, amateur rallies and reviews of the various radio magazines. The current barometer readings from Volmet are also broadcast. This sounds like fun; I wonder if similar things happen elsewhere in the

country?

Le fin

That's all for this month: I look forward to receiving *your* activity reports to include in next month's column. How about including your QSL card for a 'gallery' section?



THE COMMUNICATIONS AND ELECTRONICS MAGAZINE

- Regular well-informed columns on various aspects of amateur communication
- Up-to-date news on the latest technology
- Simple and useful constructional projects, plus clear explanations of the theory behind them
- Delivery to your door by publication date each month
- Inflation proof price guaranteed for 12 months

On sale NOW at your newsagent and at equipment dealers

RADIO & ELECTRONICS WORLD	SUBSCRIPTION ORDER FORM
To: Subscription Department • Radio & Electronics	PLEASE SUPPLY: (tick box) for 12 issues, all rates include P & P
World ● 1 Clarendon Road ● Croydon ● Surrey ● CR0 3SJ Tel: 01-760 0409	Inland World-Surface Europe-Air World-Air £16.80 £18.70 £22.45 £29.40
NAME	PAYMENT ENCLOSED: Cheques should be made payable to Radio & Electronics World Overseas payment by International Money Order, or credit card
ADDRESS	CREDIT CARD PAYMENT I DE EXPIRY
Postcode	Signature

Reduced size yet high performance HF antennas are becoming increasingly popular among today's radio amateurs, and ICOM is proudly responding to those needs with a deluxe antenna system. The AH-2. This all band and fully automatic antenna package is especially designed for luxury style mobiling, portable activities such as vacationing, or operating from environmentally sensitive areas such as apartments.

Mobiling in top fashion hasn't been more attractive and ICOMs'all in one' design boasts numerous advantages over conventional mixed components'-type setups. Whether pursuing fixed station or mobile activities the flexibility and convenience of this fully remote controlled and automatically tuned antenna opens new horizons in limited antenna HF operations. Since the AH-2 system is packed with unique features and is a relatively new idea we would like to discuss its innovative designs in a step-by-set manner.

unique features and is a relatively new idea we would like to discuss its innovative designs in a step-by-set manner.

There are five components in the ICOM AH-2 system. The package can be purchased complete or minus the mobile mount and whip for auto of fixed station use as desired. The full system consists of a small rig-attached control unit a remote actuated and microprocessor controlled antenna funing unit an approximate nine-foot stainless steel whip a universal and heavy duty auto frame mount.

and an interconnecting cable set

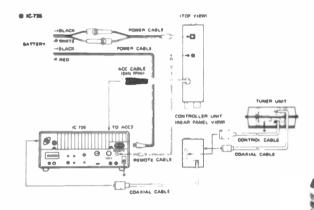
An optional OPC-137 cable interface is available for the IC-751 or IC-745 HF transceivers. When using the system's stainless whip operation on all amateur bands between 3.5 and 3.0 MHz is possible. When the radiating whip is replaced with a random wire 40 feet or longer 1.8 MHz operation is also possible. During operation you merely select a band and frequency push the remote unit's "tune button and one of over 260.000 LC combinations is digitally selected for optimum transmit antenna performance. Tuning actions require only ten watts of RF power, and the resulting SWR is 1.5.1. Usual tuning time is less than six seconds. The antenna tuning unit's microprocessor stores that LC data in one of eight internal memories. So that information is

in one of eight internal memories so that information is recalled in less than two seconds when the HF transceiver retunes a preselected range. An additional microprocessor in the rig attached remote control unit handles automatic transceiver tune mode switching and RF power output control.

Notice the tuner's capabilities are used during both transmit and receive its four sensors (impedance phase forward and reflected power) are designed to optimize both single longwires and whips or random wires shorter than 1/4 wavelength a difficult task for many automatic tuners. Notice also the precise use of microprocessor selected fixed capacitors rather than motor driven variables. This overall concept provides superb antenna tuning and the highest possible performance.

The system's whip and mount truly gives new clarity to the terms universal and 'heavy duty. They can be quickly installed on a TV mast, boat or car. The mount's bracket bolts to an existing hole in an auto's rear frame a very strong pipe bolts into the bracket and the antenna's base section bolts to the pipe's remaining end. The pipe's length is fully adjustable to fit various cars. The antenna base section incidentally stands 15 inches tall and weighs approximately nine pounds. 'Rugged is truly an understatement.'

understatement
Whether assembled as an all-band
mobile system or employed in fixed
station use when large arrays are
unfeasible ICOM's dual microprocessor controlled AH-2 will
keep you communicating in
high style ICOM is
bridging new areas
in communications
and wants you to
enjoy this
leading edge
in modern
technology







Telephone us free-of-charge on:

HELPLINE 0800-521145.

Mor Fri 09 00 13 00 and 1400 17

This is strictly a helpline for obtaining information about or ordering ICOM equipment. We requi

MONICON ON ON ON ON ON ON ON

Where to find [ONE of the content o

in the U.K.

You can find ICOM Amateur radio in use throughout the world. Here in the U.K. ICOM is available from an extensive dealer network across the country. Just visit your local emporium and you will probably find that they are ICOM dealers. Authorised ICOM dealers will provide information on the entire ICOM range of Amateur equipment backed-up with good after-sales service.

If you are a licensed Amateur or short wave listener ICOM have a complete product range from HF to Microwaves to suit your needs. Should you have difficulty in locating your nearest ICOM stockist contact us at the address shown at the bottom of this page.

Avon Booth Holding (Bath) Ltd., Bristol.	02217-2402	Glamorgan Transworld Comms (Neath) Ltd	0639-52374	Nottingham R A.S. Nottingham	0602 280267
Berks. Anthony Richards Electronics Ltd., Ascot.	0990-20234	Gloucestershire L A.M. Electronics, Cheltenham	0452-855339	Perthshire Axdon T V Services, Perth	0738 237453
Bucks. Photo Accoustics Ltd. Newport Pagnell	0908-610625	Hampshire Farnborough Comms, Farnborough	0252-518009	Staffordshire MRZ Comms, Newcastle-under-Lyme	0782-619658
Caithness Highland High Technology, Wick	0955-4695	S.M.C Ltd., Southampton.	04215-5511	Sussex Bredhurst Electronics, Handcross Southdown Radio Supplies, Eastbourne	0444-400786 0323-639351
	0333-4033	Fanthorpe Ltd , Hull	0482-223096	Surrev	0323-639351
Cambs. Link Electronics, Peterborough.	0733-45731	Isle of Man Itel (Island Telecomms) Ltd. Douglas	06242-21562	Guildford Communications, Guildford Marlborough Comms, Horley	0483-574434 0293-775071
Channel Islands Radio & Electronics Services, Guernsey Wrentham & Company, Jersey	0481-28837 0534-34499	Kent Scarab Systems, Gillingham.	0634-570441	Tyne and Wear Alyntronics, Newcastle	0632-761002
Cheshire		ICOM (UK) Limited/Retail, Herne Bay.	0227-369464	Warwickshire A J H. Electronics, Rugby	0788-76473
Hobbytronics, Knutsford.	0565-4040	Lancashire D.W Electronics, Widnes	051-420-2559	West Midlands	0100-10413
Clwyd SMC(TMP), Buckley.	0244-549563	Video Electronics, Morecambe.	0524-418873	Ray Withers, Warley	021-421-8201
Derbyshire SMC (Jack Tweedy) Ltd., Chesterfield.	0246-453340	London Amcomm Services Ltd., Acton Dressler (UK) Ltd., Leyton. Radio Shack Ltd., W. Hampstead	01-992-5765 01-558-0854 01-624-7174	Yorkshire A J Hooker, Doncaster Derwent Radio, Scarborough, Dewsbury Electronics, Stourbridge	0302-25690 0723 365996 0384-390063
Devon Reg Ward & Co Ltd., Axminster.	0297-34918	Mersevside	01-024-1114	Hames Electronics, Bradford S M C Leeds, Leeds	0274-832206 0532-782324
Plymouth Telecoms Services.	0752-556559	ARE Communications, Earlstown	09252 29881	Northern Izeland	US32-182324
Dorset		MGR Services, Birkenhead	051-653-3427	George Moore Electronics, Belfast	0232-638295
Poole Logic, Poole.	0202-683093	Mid Lothian Scotcomms, Edinburgh	031 657-2430	S.M C (N Ireland), Bangor Tyrone Amateur Electronics, Omagh	0247-464875 0662-42043
Essex Arrow Electronics, Nr. Chelmsford Waters & Stanton, Hockley.	0245-381673 0702-206835	Norfolk D P. Hobbs, Norwich Eastern Comms, Norwich	0603-615786 0603-667189	Eire Radcom Electronics, Midleton, Co. Cork Western Comms, Kilgolgan, Co. Galway	01035321 632725 010353 96206



You can get what you want just by picking up the telephone. Our mail order department offers you free same day despatch whenever possible, instant credit, interest free H.P. Barclaycard and Access facility. 24 hour





Linear Integrated Circuits: Amplifiers

by David Corder

n the final part of this occasional series I hope to give an insight into the many types of integrated circuit amplifiers. together with some examples of uses. I shall concentrate on audio amplifiers rather than op amps since these have had plenty written about them.

1) Audio amplifiers

a) TBA820M

This audio amplifier chip is encapsulated in an 8 pin DIL package. It has a wide supply voltage range, no crossover distortion and requires few external components. The circuit is ideal for use as a low power output stage for any circuit. In addition, the bandwidth of the amplifier may also be controlled by one resistor (Rf), which sets the gain, and one capacitor (Cf), which sets the bandwidth. The important parameters are summa-

Bandwidth	Rf	Cf
5kHz	120R	1500pF
5kHz	33R	390pF
10kHz	120R	470pF
10kHz	33R	100pF
20kHz	120R	220pF
20kHz	33R	47pF

Parameter	TBA820M	LM380	LM377	LM831	TDA2002	TDA1520A
Supply voltage	3.16V	10-22V	10-20V	1.8-0V	5-28V	15-50V
Peak output current	1.5A	-	-	-	3.5A	4A
Short circuit current	-	1.3A	1.5A	-	-	-
Output power	2W (12V/8Ω) 1.6W (9V/4Ω) 0.2W (3V/4Ω)	2.5W (18V/8Ω)	2.5W(20V/8Ω) per channel	0.22W (3V/4Ω)	6.5W(16V/4Ω) 5.2W(14V/4Ω)	20W (33V/4Ω) 20W (42V/8Ω)
Sensitivity	60mV (R _L =120Ω P ₀ =1.2W 16mV(R _L =120Ω P ₀ =1.2W)	100mV	100mV (gain =51)	20mV	55mV (gain =100)	260mV (P ₀ 16W components as in diagram
input impedance	5MΩ	150κΩ	3МΩ	25kΩ	150κΩ	1ΜΩ
Distortion	0.8% (P ₀ 0.5W R _L 120Ω) 0.4% (P ₀ 0.5W R _L 120Ω)	0.2% (8Ω/2W)	0.1% (2W/8Ω)	0.25% (3V/50mW)	0.2% (gain =100, P ₀ 3.5W)	0.01% (P ₀ 16W)
Supply rejection (100Hz ripple)	42dB (8Ω,C, 47μF,R _L 120Ω)	38dB (C=4.7µF)	70dB	46dB	35dB (gain =100)	60dB
Channel separation	-	-	70dB max	52dB	-	-

rised in Table 1. Some examples of controlling the bandwidth are given in Table 2.

Figure 1 shows the pin-out of the IC and Figure 2 shows the circuit operating as a power amplifier with the load connected to the supply. It is also possible to connect the supply to ground, although additional components are required to provide bootstrapping. C1 increases the supply ripple rejection of the amplifier, and may be omitted for battery operation. The resistor R1 and capacitor C2 form a Zobel network, which helps to ensure stability. Figure 3 shows a novel but useful application for the TBA820M. It operates as a dc to dc converter. The IC operates as an oscillator at around 40kHz, which feeds a voltage doubler and smoother. The maximum output power is 1.5W.

b) LM380

This IC has overall features similar to the TBA820M. The notable differences are that it has a typical output power of at least 2.5W, and its voltage gain is internally set at 50. Thus, parameters such as frequency response are less easy to control; however, fewer components are needed to make a complete amplifier. An identical circuit, the LM384. will operate to higher supply voltages

and produce a greater power output.

The LM380 is short circuit proof and has internal thermal limiting. It is most commonly available in a 14 pin DIL package (pin-out shown in Figure 4). although it is also available in an 8 pin DIL package as the LM380N-8. In the 14 pin package, the centre three pins on each side are for heatsinking, and where large output powers are used the IC should be directly soldered to a PCB in the manner shown in Figure 5. If possible, a clip on the IC heatsink should also be used. No damage will occur as a result of overheating due to insufficient heatsinking, just a reduction in output power as the protection circuitry starts to operate. The most important parameters are summarised in Table 1.

Figure 6 shows a typical application of the IC as an audio amplifier. As in the TDA820M circuit, there is a Zobel network on the output (R1, C2) to help ensure stability. C1 increases the ripple rejection of the IC, as with the TBA820M. The addition of a 4.7 µF capacitor increases the supply ripple rejection by around 30dB. Again, it is not required for battery operation. However, for battery operation the TBA820M is more suitable due to its lower quiescent current consumption.

Figure 7 shows two LM380 ICs operating as a bridge amplifier, an application to which they readily adapt due to the existence of both non-inverting and inverting inputs. The signals presented to the speaker are in antiphase, and a far greater power output is produced (theoretically, 4 times the normal).

The next two circuits reflect the versatility of the LM380 and are the result of some experimentation. The first shows the LM380 operating as a voltage regulator. It is used as an error amplifier in a basic regulator circuit, having the advantage that no external power transistor is required. In addition, the current

Table 3

Supply voltage	9 to 40V
Supply rejection	120dB
Channel separation	60dB
Supply current	10mA
THD (gain =60dB)	0.1%
Open loop gain	100dB

and overheat protection of the IC are passed on to the power supply. A heatsink will have to be used in nearly all applications. The drop-out voltage appears to be about 4 volts.

The second circuit (Figure 9) shows the LM380 acting as a supply splitter, a circuit where an op amplifier and two power transistors would be used. Here it is operating as a unity gain voltage buffer. The output is short circuit protected, and is therefore ideal for experimenting with op amplifiers. c) LM377

All the ICs described so far have been single channel only (mono) devices. However, the LM377 is a dual power amplifier. It has an improved pin for pin replacement, the LM1877. The IC will provide 2W per channel into an 80hm load. It has both short circuit and overload protection built in. The circuits require very few external components. The IC comes in a 14 pin DIL package and, as in the LM380, the middle three pins on each side are intended for heatsinking on a PCB (see Figure 10).

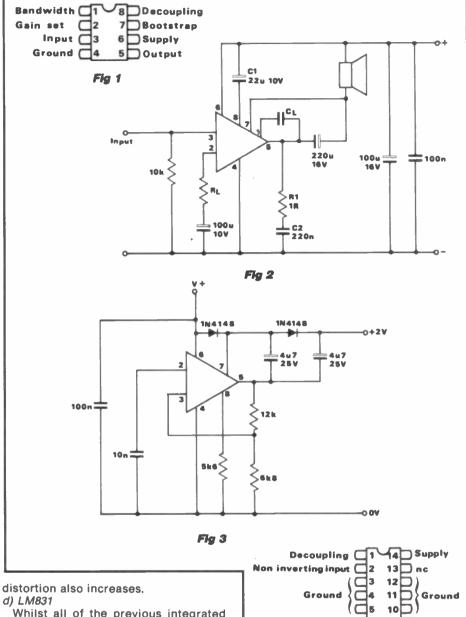
The fact that it is a dual amplifier means that it is ideal for both stereo amplifiers and one chip bridge amplifiers. Again, the important parameters are summarised in Table 1. Figure 11 shows a basic stereo amplifier based on the LM377. C1 should be kept large to preserve channel separation. The gain is set by the ratio of Ra to Rb. Here it is 50; however, as the gain is increased the

Table 4

Supply voltage	18V max
Input voltage	15V or supply vol- tage, whichever is least
Operating temperature	0 to 70°C
Supply current	1.7mA
Input resistance	1M

Table 5

Device	Features
NE5534A	Low noise, wider bandwidth
CA3140	
CA3140	High input impedance (MOSFET)
LF13741	741 with JFET inputs (high impedance)
LF351	Low noise, low distortion, high input impedance
LF441	Low supply current (1/10 of 741) high input impedance
L1458C	Dual 741
LF442	JFET 1458C, low supply current
TBA221G	741 in surface mount package
TBA222	741 with 22V power supply



Whilst all of the previous integrated circuits have been capable of producing considerable power output, the LM831 has an input of only around 220mW. However, it can produce this at a supply voltage ranging from 1.8V to 6V. It also has very low AM radiation, low noise and low THD (total harmonic distortion). The LM831 is a dual amplifier, thus stereo or bridge operation is possible. It is available as a 16 pin DIL package (see Figure 12 for pin-out), or a 20 pin small outline surface mounting device. The parameters are summarised in Table 1.

Table 6

36V max
1mA max
2mA max
26K
500µA

Figure 13 shows a typical application circuit for the LM831 as a high quality stereo amplifier. The bandwidth is 50Hz to 20kHz, power output is 220mW per channel and it has a dynamic range of more than 80dB. It is designed for 4 ohm loads. The circuit is ideal for providing loudspeaker reproduction for personal stereos, since its power supply requirements match those of nearly all personal stereos.

Flg 4

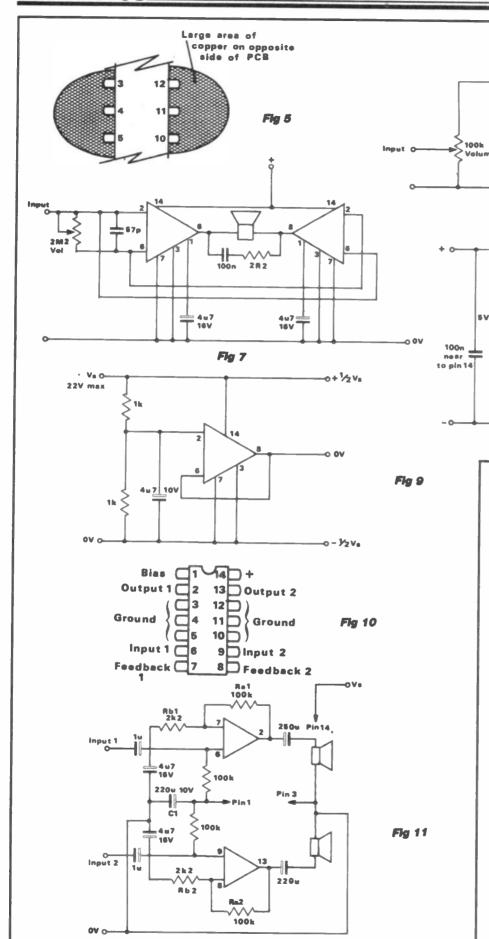
¬ nc 9

8 Output

Inverting input (

Ground [

Alternatively, a small mains power supply and regulator could be used to supply both the amplifier and the personal stereo. C1 may be increased up to 10,000μF, larger values improving low battery performance. C2 filters the supply, and larger values (up to 470μF)



improve performance. The LM831 may be used as a bridge amplifier to produce higher power for mono operation. However, this is probably less useful than the previous circuit. The TBA820M could be used in these applications when the supply voltage is greater than 3V, although the LM831 has the advantage of a lower minimum supply voltage and fewer external components. e) TDA2002/LM383

100n

Output

-0 0V

22k

Fla 6

<2k7

These two ICs are similar products, the LM383 being an improved version of the TDA2002, with lower noise and a wider frequency response. They provide a much greater power output than the previous devices. For example, with a 16V supply and a 4 ohm load the output is 6.5W. The device will also drive a 2 ohm load to a greater power output. It is encapsulated in a 5 pin power package; the pin-out is shown in Figure 14. Both gain and bandwidth may easily be set. Again, Table 1 has the important parameters in it. The IC contains overvoltage,

Figure 15 shows a typical amplifier circuit. R1 and R2 set the gain. However, R2 should be kept at 2.2 ohms to retain good supply voltage rejection. Thus, R1 should be chosen according to the formula:

short circuit and thermal protection.

 $R1 = (GAIN - 1) \times R2$

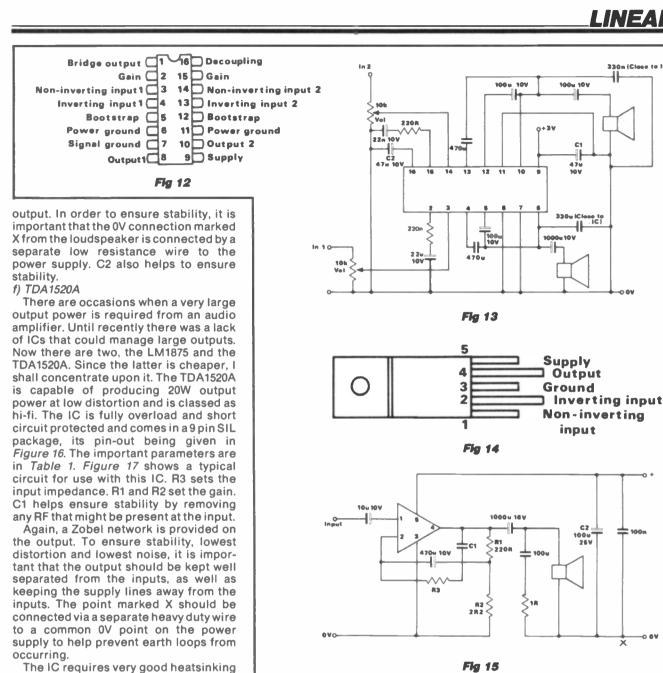
R and C set the bandwidth and their values should be determined by:

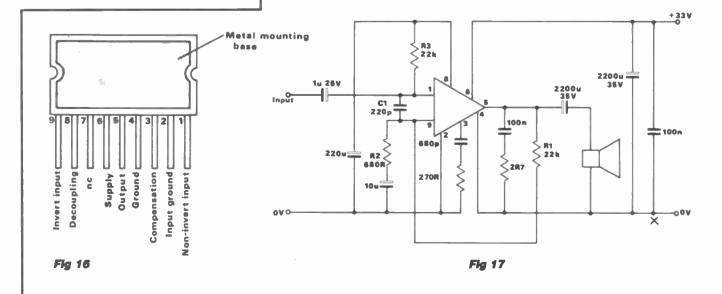
 $C1 = 1/(BANDWIDTH \times 2 \times R1) = 3.142$

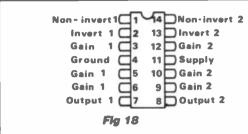
 $R3 = 20 \times R2$

A Zobel network is included on the

330n (Close to IC)







if it is to develop anything near full power. The heatsink should preferably have a temperature rise of less than 2 C/W. In the circuit shown, the metal part of the package is at 0V. Thus no insulating washer is required and the IC may be bolted directly to the heatsink, with only some heat transfer compound between.

g) LM382 dual preamplifier

This IC contains two low noise preamplifiers, each section being fully independent. One of its most useful features is an internal resistor network, which allows different gains and frequency responses to be easily selected. It is encapsulated in a 14 pin DIL package, the pin-out being shown in Figure 18. Table 3 summarises its most important parameters. The output of the IC is fully protected against short circuits.

Figure 19 shows the LM382 operating as a preamplifier with selectable gain. Pins 2, 3, 5 and 6 are the gain controlling pins connected to the internal negative feedback loop of resistors. By connecting these pins to ground via capacitors of a suitable value, the gain and frequency response may be set. In this circuit no alteration to the frequency response is required, just selectable gain. With C1 only connected, the gain is 40dB; with C2 only connected, the gain is 55dB; with both capacitors connected the gain is 80dB.

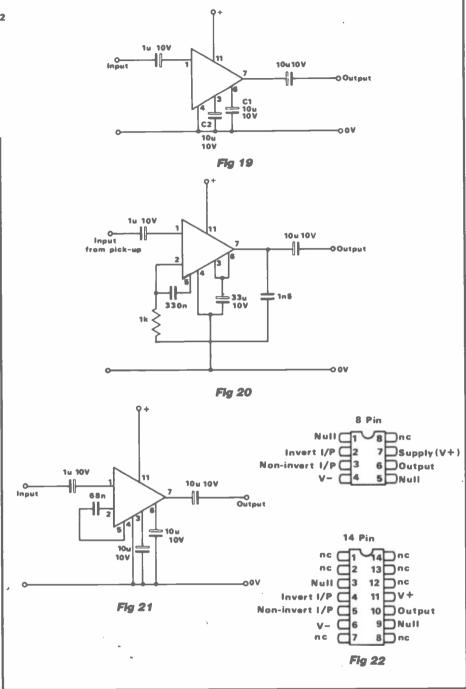
Figure 20 shows the LM382 acting as a RIAA equalised preamplifier. In this circuit, some alteration of the frequency response is required, thus further components are needed. In Figure 21, the LM382 is acting as a tape head preamplifier with NAB equalisation. In each of the above circuits the pin numbers are given for one channel only.

2) 741 op amplifier and similar devices

This standard operation amplifier is made by several manufacturers and several improved versions are also available.

The basic 741 is overload protected on both the input and output, and is available in 7 pin and 14 pin packages. The pin-out for these two versions is shown in *Figure 22. Table 4* summarises its most important parameters.

There are many different uses for op amps and it would be pointless to describe them all. Instead, just one demonstration circuit for the 741 acting as a comparator, which is also useful in



its own right, is shown. The circuit is designed to protect moving coil meters from overload, and the diagram is shown in Figure 23. If the voltage across the meter exceeds the reference voltage the output goes high, switching on the relay and removing current to the meter. D1 protects the 741 against excess input voltages. In the circuit shown, the maximum overload voltage that the circuit can be set for is 1.6V. By lowering the value of R1, this may be increased and vice versa.

As previously mentioned, there are many op amps with pin-outs or functions similar to the 741, intended as improved replacements. *Table 5* lists these, with their most important differences.

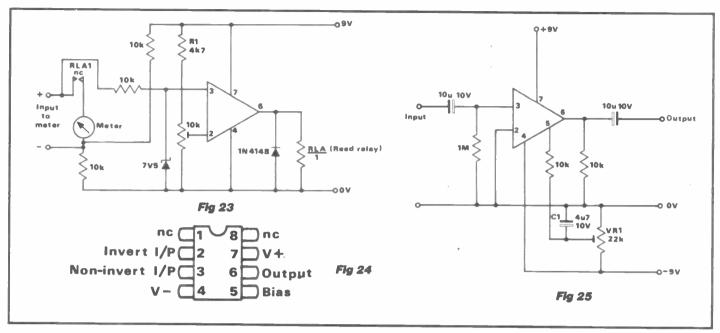
3) TCA3080

This is a novel form of op amplifier that has an output current proportional to the voltage difference between its input pins.

There is also a bias input, which controls the gain of the IC. It is encapsulated in an 8 pin DIL package, the pin-out being shown in Figure 24. The IC is protected against short circuits on the output. Table 6 summarises the important parameters.

The presence of the bias control makes the IC very versatile. A typical application is shown in *Figure 25*. Here the IC is acting as an amplifier whose gain is controlled by a dc voltage. C1 smoothes the control voltage to remove

26



crackle from the control and ripple from the supply. Thus, the circuit may be used as an audio volume control that can be operated by a separate dc voltage. Alternatively, a second signal may be applied instead of the dc by removing VR1 and C1. An interesting sound effect is then produced!

The IC is also suitable for sample and hold applications. A storage capacitor is connected to the output. Whilst the voltage applied to pin 5 via a resistor is


low (-Vs), the output voltage follows the input. However, if the pin is connected to 0V, the input is isolated and the capacitor voltage held. A high impedance buffer must be used between the capacitor and the output.

The Archer Z80 SBC

The SDS ARCHER – The Z80 based single board computer chosen by professionals and OEM users.

★ Top quality board with 4 parallel and 2 serial ports, counter-timers, power-fail interrupt, watchdog timer, EPROM & battery backed RAM.

★ OPTIONS: on board power supply, smart case, ROMable BASIC, Debug Monitor, wide range of I/O & memory extension cards.




The Bowman 68000 &BC

The SDS BOWMAN – The 68000 based single board computer for advanced high speed applications.

★ Extended double Eurocard with 2 parallel & 2 serial ports, battery backed CMOS RAM, EPROM, 2 counter-timers, watchdog timer, powerfail interrupt, & an optional zero wait state half megabyte D-RAM.

 Extended width versions with on board power supply and case.



Sherwood Data Systems Ltd

Sherwood House, The Avenue, Farnham Common, Slough SL2 3JX. Tel. 02814-5067

UNILAB SCHOOLS

SATELLITE PROJECT

Part One: NOAA Weather Satellite Ground Station Package By Alan Pickard

his review concerns the weather satellite receiving system from Unilab. Part 2 (which will appear in the December issue) will cover their UoSAT receiving system. Both systems are intended for use with the BBC B, B+ or Master 128 micros. In addition, a monitor (colour if possible), printer (Epson preferably), disc drive and cassette recorder are required.

The NOAA satellite series

This series of weather satellites, which is also known as TIROS (Television Infra-Red Orbital Satellites) transmits weather pictures at 120 lines per minute. The two satellites accessible by the Unilab system are the NOAA-9 and NOAA-10. These transmit signals at 137.62MHz and 137.5MHz respectively. NOAA stands for

National Oceanic and Atmospheric Administration.

Both a visible and an infra-red image is provided of the Earth's surface which is being overflown by the satellite. The NOAA satellite carries out polar orbits giving two sets (every twelve hours) of 3-4 usable passes per day. The area covered (and receivable in Britain) Greenland to the extends from Mediterranean and from the mid-Atlantic to the Urals.

The NOAA satellites carry out polar orbits, which means that they travel from the South Pole to the North Pole over Britain (when overhead) and, as each complete orbit takes about 100 minutes, about 15 orbits occur every 24 hours. As the Earth rotates (anti-clockwise), each orbital path must shift by 360°/15 = 24°. In

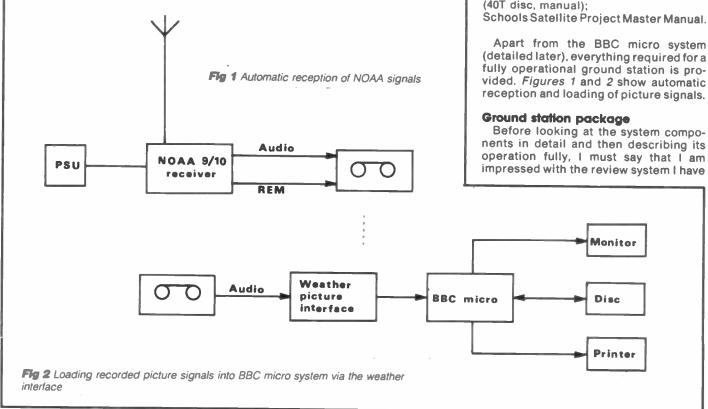
other words, each pass is effectively 24° west of the previous one. At certain times during the twenty-four hour period, the NOAA satellite may not be in a convenient reception position, regardless of what picture it is taking! Generally speaking, NOAA-9 provides about five usable passes during each 24 hours, and NOAA-10 5 or 6.

Unitab system outline

The NOAA Weather Satellite Ground Station package is detailed as follows:

Weather satellite receiver, with leads: Weather picture interface, with leads; Satellite antenna, with phasing harness; Coaxial cable, 10 metres with connec-

Weather-Pack-1 picture software (40T disc, sample cassette tape, manual): Sat-Pack-1 orbital prediction software (40T disc, manual);



used. All parts were carefully and thoroughly packed and I had no difficulty in assembling the aerial or in getting the various items to function correctly. The documentation (mainly from three sources: the master manual and two separate software manuals) was also more than adequate to get things working and tried out.

HARDWARE

Aerial

The aerial is described as a right-hand circularly polarised 'turnstile' antenna, which consists of a pair of crossed loop dipoles and a pair of crossed reflectors. This aerial is omnidirectional and therefore does not need to be aimed at the satellite or to track it during its pass. Although optimum positioning may be achieved from a permanent siting of the aerial, it is one less variable to worry about and also makes it convenient for recording passes automatically (ie unattended). I obtained satisfactory results with the aerial positioned vertically.

Full instructions on assembling the aerial onto its boom and correct (phased) connection details are given, plus useful diagrams. All that is required is a small screwdriver, plus an adjustable spanner if mounting the aerial onto a mast.

My 'installation' consisted of the aerial clamped to a broom handle, which was then gripped in a Black & Decker Workmate in the centre of the lawn! Despite its weird appearance, this arrangement worked very well at an altitude of only 5-6 feet, but well clear of house and trees. Ten metres of co-ax cable terminated by a BNC plug at the receiver end and an N-type plug at the aerial end are provided, which is very useful for temporary trials of the equipment.

Receiver

The receiver, with provision for selecting up to six frequencies (two equipped, NOAA-9 and 10), is in the form of a flat, orange topped steel case measuring

about 24cm × 13cm × 4cm. It is clearly labelled for connection of the aerial (BNC socket), power supply (banana sockets) and a 75 ohm type TV aerial socket for connection to a tape recorder (MIC) input. A 4mm lack socket enables connection to the REMote socket of a portable cassette recorder. Aerial and cassette leads are included. As the unit is intended for school lab use, a bench power supply is assumed to be easily available. Another reason for this is that the 16-18V ac or dc supply input could be achieved using lamp batteries, enabling the receiver to be operated outside without the constraints of mains supplies. Presumably, an optional mains unit would increase the cost of the unit and also make it slightly heavier. Current requirements are typically 150mA.

The receiver unit includes an audio amplifier and speaker, which enables monitoring of the satellite signal during (attended) recordings or when just listening to a pass. This audio output is also 'tapped off' and outputted to the tape recorder.

In addition to the volume control, a squelch control can be used to adjust the signal level, which will activate the receiver and also turn on the recorder. A Doppler monitor output is provided for those interested in observing carrier frequency changes as the satellite progresses towards and past the ground station.

After connecting up the receiver to the aerial and tape recorder, the squelch is set so that it just turns off the recorder remotely. The unit is then left to record the next pass or passes. Remember to depress the record keys and also to switch on the external power supply!

Unless you are in attendance or have information about pass times (more on this later), the unit can be left on overnight or during the day. Also, unless you are experienced in interpreting infra-red pictures, it is more useful to record signals during the daytime, as pictures taken at night will probably not be very useful!

Before embarking on the recording and then processing of received signals, it is a good strategy to familiarise yourself with the system using the program disc (Weather-Pack-1) and sample tape. This is clearly explained in the Master Manual and also the booklet accompanying the disc.

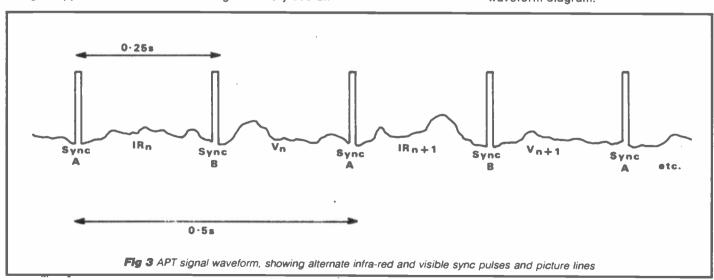
Note: Receiving satellite signals does not require the operation of the computer system, unless you want to receive and monitor live pictures. However, this is not very practical due to RF interference generated by the computer itself. I will return to the use of software and the processing of received data after looking at the next part of the hardware, namely the interface unit.

Weather picture interface

The interface unit is another flat box which matches the receiver in size and appearance. It has a mains PSU, co-ax input from cassette (EAR) output and a switch to select SYNC A (infra-red picture) or SYNC B (visible picture).

Adjustable controls are provided for offset and amplifier gain which enable the unit to be adjusted to suit the level originating from the cassette tape. Instructions and diagrams are provided in the software manual and also on screen. The Weather-Pack software, which is menu-driven, allows adjustment to be made via visual graphical information on screen. Once set, this should need no further adjustment. In my case, the offset control was set to about 12 o'clock and the gain at about 9 o'clock. Output from the interface is via ribbon cable to the BBC user port.

The audio input to the interface unit is in analogue form. This can be listened to and produces a tick-tock sound, with tones between each tick and tock. The ticks and tocks are actually the sync pulses for each picture line, ie tick is sync pulse A (for infra-red) and tock is sync pulse B (for visible). The tone signals in between are the picture line signals. Figure 3 is a sync pulse and line waveform diagram.



Satellite	GMT	L EQX	Actual time	Pass no	Screen no	Cassette
NOAA-10	9.42am	212°W (148°E)	9.30am	1	1 2 3	000 093 172
NOAA-9	12.29pm	319°W (41°E)	12.05pm	2	1	272
NOAA-9	2.11pm	345°W (15°E)	2.00pm	3	1 2	304 425
NOAA-9	3.53pm	010°W	3.15pm	4	1 2	459 513
NOAA-10	6.09pm	339°W (21°E)	6.00pm	5	1 2	000 100
NOAA-10	7.50pm	004°W	7.15pm	6	1 2 3 4	216 284 347 403

Table 1 Received signals relating to NOAA-9/10 predictions for 30th May

The purpose of the interface is to convert this analogue information into digital form which the micro can then display on screen by writing the appropriate grey scale values as individual pixels on the screen. Thus, the interface is basically an A/D converter. Weather-Pack software then produces a digital picture representation on the screen as it is read from cassette, via the A/D unit.

The picture is produced from the bottom of the screen one line at a time, and takes about five minutes to complete. Completed pictures can be transferred to disc and afterwards rewritten to the screen, but this time much more quickly.

As before, no problems were encountered when using the interface unit. Connection is straightforward, all leads are supplied and the manuals give full instructions.

I would recommend trying out the interface unit and familiarising yourself with its operation using the sample tape to display a picture on screen and also to copy a picture from screen to disc. This makes it easier to deal with your own recorded pictures.

The Unilab system is very easy to use, being well organised and documented. It represents quite a sophisticated system in terms of hardware and software and provides a great deal of scope for a relatively small outlay.

I found that the equipment/system worked first time, with no problems, apart from a need for familiarisation with the different aspects of receiving, decoding and displaying.

The most difficult part of operating the system is understanding what is happening in terms of satellite position, interpretation of received pictures and knowing when to expect a useful pass. Although some information is given in the documentation, it must be realised that the Unilab system is a tool and the user must expect to learn and find out about the NOAA satellites from other sources.

Software

As the Unilab system is computer based, software is essential for the decoding of received picture signals. Weather-Pack-1 provides a suite of programs on one disc with the facilities outlined below.

Sat-Pack-1, the orbital prediction program, is very useful but not as essential as the Weather-Pack-1 disc.

Weather-Pack-1 comprises the 5¼in 40T single-sided disc with these facilities: set resolution – 8 shades, high resolution, 8 minutes of pass, with a half screen width (BBC mode 1), or 8 shades, medium resolution, 4 minutes of pass, and full screen width (BBC mode 2).

The change default drive enables the single drive system to be used as a program and data disc.

A set sync trigger allows the sync level to be set for best results from a tape output.

Asample cassette tape with a received picture signal can be loaded into the BBC micro via the interface unit and then displayed on the screen. The manual provides full instructions on how to operate the menu-driven software, and a keystrip is also provided.

The adjust interface produces graphs of amplitude variations. Prompts show how to adjust 'offset' and 'gain' controls for best results.

A new picture facility enables picture signals stored on cassette to be loaded to screen.

'Load picture' enables pictures stored on disc to be loaded to screen.

Two half-width pictures can be placed side by side on the screen for comparison. In addition, different sets of 4 colours can be toggled for colour or monochrome VDUs.

Other facilities include screen to printer dump (a printer screen dump program is required). Also inversion of picture (ie N>S to S>N) is possible. Display modes are: mode 1 (BBC 320×256) in 4 colours, or mode 2 (BBC 160×256), in 16 colours (8 are actually used). The printer dump routine is

provided as WXDUMP on the disc, if you are using an Epson compatible printer of the FX-80 type.

Some sample results

The table lists some typical results, achieved on 30th May 1987. These results are based on a table which conveniently appeared in Oscar News, produced by AMSAT-UK.

Although this publication deals mainly with UoSAT satellites, GM3CEA from Stranraer had produced these predication figures. Discrepancies in the times are presumed to be due to the southnorth travelling satellite passing over the vicinity of Hinckley in Leicestershire before reaching Stranraer!

L EQX is the latitude position at which the NOAA satellite crosses the 0° longitude equator in an approximately S>N direction. Satellite crossings are usually stated as being between 0-360°W although maps use 0-180°W (clockwise) and 0-180°E (anti-clockwise). I have included both forms.

The table shows a total of six satellite passes, but most passes last for 10 minutes or more and, as it takes about five minutes to fill a screen, up to three 'screenfuls' may be achieved. It is even possible to dump these successively to a printer and then join them up. Recording cassette counter numbers is useful for backtracking and tying in results with predictions.

These results may require time and effort in interpretation, as you need to know the actual orbital path (not actually due north from its equator passing point), whether it is in good radio range and, depending on its elevation, how in the pass is. It also helps to know in which direction it is travelling (it is possible to receive picture signals when it is heading over the North Pole in a southerly direction)!

This is when the picture inversion facility is useful. Thus, in theory you might get pictures from as far away as Japan, Turkey, etc. Poor visibility can also be a problem, and pictures over the Atlantic may not be easy to interpret!

Technical details

NOAA altitude: 800km NOAA orbit time: 101 mins RF carrier frequency: NOAA-9 137.62MHz; NOAA-10 137.5MHz

Tone is a sub-carrier signal of frequency 2400Hz. The amplitude represents the bright and dark areas. After sync pulse, a picture line is transmitted as a one quarter second burst of modulated sub-carrier (tone). Each line is 600 cycles of sub-carrier.

The A/D converter is an 8-bit device, which provides for 256 different shades. The BBC micro modes provide only four ranges (mode 1) or 8 (mode 2).

Minute markers are displayed on screen which not only relate to the pass time and therefore the displayed picture, but are useful when comparing (or

30

'synchronising') visible and infra-red screen or printer pictures.

Software provision is made for labelling picture files before saving to disc, eg latitude, satellite type, etc. IR black indicates a warm area, white indicates a cold area.

Channel 1 (visible) has 7 sync pulses at 1040 pulses per sec. Channel 2 (infra-red) has 7 sync pulses at 832 pulses per sec. Modulation is 5% black and 80% white, resolution in mode 1 is 320 × 256, that is 81,920 pixels. In mode 2 it is 160×256 , or 40,960 pixels.

These figures compare favourably with more costly systems having typical resolutions of $256 \times 256 \times 16 = 10.485.576$ pixels. Obviously, the more pixels (picture elements), the more detail there is in the picture.

Conclusions

Most people find the idea of receiving satellite weather pictures quite interesting, as they can relate it to something which affects them (the weather) and are also familiar with weather forecasting by this means on national television. Schools and hobbyists tend to find the subject fascinating and are keen to find out more once they have witnessed a demonstration. The Unilab NOAA receiving system provides a sound basis in terms of hardware and software for investigating this area in some considerable detail.

My initial reaction to this system was very favourable, and having spent about three weeks using it for this review I am still impressed by its facilities and ease of use. At £210 for a complete system (aerial, receiver, interface, software and documentation), it provides a fairly sophisticated system which is relatively easy to install and commission. Although the system represents a great deal of time and effort and the utilisation of experience from many sources, it still provides an incentive to learn more about the subject and is also a source of continued stimulation and intellectual challenge.

Good value

In a nutshell, the Unilab system represents good value for money and is a good starting point for school or college project work. The equipment is reliable and produces good results. It also compares favourably with more expensive systems, including Meteosat.

In Part 2, I will review the Unilab UoSAT system. This will appear in the December issue.

Acknowledgements

My thanks go to Unilab Ltd for the loan of this system for review, in particular to Mr David Duff and Mr Alan Hammond. I would also like to acknowledge GM3CEA (Stranraer) in Oscar News (AMSAT-UK).

References

Unilab Ltd Clarendon Road. Blackburn. Lancs BB1 9TA. Tel: (0254) 57643.

AMSAT-UK, 94 Herongate Road. Wanstead Park. London E12 5EQ.

Prices

Combined NOAA and UoSAT systems: £423. NOAA system: £210. NOAA-9/10 receiver: £77.67. NOAA-9/10 interface: £62.73.

Further details can be obtained from Unilab.

Don't miss the December issue, when Alan Pickard presents a review of the Unilab UoSat satellite receiving system

Xen-Electronics

										··· PROJECTS ···	
Tel: (0983) 292847 Xen-Electronics									Distance Measuring accurate temperatu	re compensated	
Tel:	/ []		7886	L	Ultrasonic measurin designed for measu paraflel objects up t	ring between two					
1 24 house										Optional Parabolic I Applications Room	Reflector)
Specialised Electronic Component Supplies Just a small selection from 1000's of stock items											. Robotics Intrusion
1		Just a	small selec	tion fro	m 10	00's	of stoc	ck	items	Four digit BCD (Mul	tiplexed) interfaces ligit LCD display board
										(optional) Kit comp Components, Trans	rising PCB
4000 SERVES 4001UB 0 16	74LS 96F0ES 74LS00 0.20	MICRO & LBI MC3448AP	IR REMOTE IC'S SL486DP 2 20	ZENER DIODES	TIP115	0 39	DISC CERAMIC		COMMECTORS	Push switch, Thermiconnector KIT PR	stor PP3 Battery
4011B 0.18	74LS04 . 0.20	MC68488P 8 04	SL486DP . 2 20 SL490DP 1 92	BZY88C2V7 0 05 BZY88C4V3 0 06	TIP121 TIP126	0 39		0 03	Plying lead to PCS Via the	BUILT AND TESTED	34.95
4011UB 0.16	74LS13 0 28	Z80A-CPU 1 80	ML926DP 2 73	BZY88C5V1 0.08	TIP141	1 59		0 03	MOLEX	Optional Extras LCD Display board o	comprising 4-digit
4012B 0.21 4013B 0.30	74LS14 0 42 74LS20 0 20	Z80A-DART 4.28 Z80A-PIO	ML928DP . 2.73	BZY88C7V5 0 06	TIP148	1 63		0 03	KK SYSTEM	Liquid crystal displa	v with drivers and
4017B 0.26	74LS32 0 20	Z80A-SIO/0 496	REQUIATORS 1A	BZY88C9V1 0 06	2N2646	0 55	4700pF83V	0.04	0.1" PITCH PLUGS	KITPRICE	13 95
4019B 0.50	74LS37 0.20	UPD41256-15 2 65	FIXED VOLTAGE	BZY88C10 006	2N3055	0 50		0 04	3WAY	BUILT AND TESTED	17.95 reflector distances
40208 0.86	74LS42 0 42	TC5616APL-2 3 00	PLASTIC TO220 PACK	BZY88C11 0.06	2N3704	0.20		0 05	POLARISED 0 28	up to 65ft have been	achieved
4023B 0 25 4024B 0.40	74LS85 . 0.62 74LS123 0.67	AD ADA CONVERTERS	7800/7900 SEMES	BZY88C15 0 06	2N3819 2N5307	0 40	0 1µF50V (0 14	5WAY	PRICE PR222 → Parallel C	2 95 entrenios Cenverter
40258 0.20	74LS132 0.54	AD7525LN 19.25	-24V to +24V 0 45 0.1A FIXED VOLTAGE	BRIDGE REC'S	2N5307	0.20		0.09	POLARISED 037	Ideally suited for co.	mouters that cannot
40268 0 26	74LS139 0 46	DAC80N-CBI-V 19.50	78L00/79L00 98R65	KBPC808 . 1 42	1.13300	0 20		0 12	HOUSINGS 3 WAY	Support Parallel Prin	iters. Kit comprising 6 way Centronics IDC
4030B 0 29	74LS193. 0 98	@ ADC1210HCD 45.55	PLASTIC TODS PACK	SK8202L5A 0 43 KBU4D 0 95	IC SOCKE	ITS		0 10	POLARISED 0 12	plug & patch lead KIT PRICE	-
4040B 0.50 4042B 0.41	74L \$240 0 67	= ADC1211HCD	-15V to + 15V 0 27	W005 0.26	TURNED F	PIRE		0 13	10 WAY	BUILT AND TESTED	17 95 25 95
4042B 0 41 4050B 0 29	74LS244 0 58 74LS245 0 75	DAC0800LCN 2 45 = DAC1200HCD 18 84	1N4001-7 0 05		6 way	0 12	22μF16V (0.21	POLARISED 020	Sinclair QL "SER1 of	2 Plug . 142
4053B 0.50	74LS365 0 42	= DAC1201HCD 15.15	1N4001-7 0.05 1N4148 0.02	TRANSISTORS BC107 0.12	8 way	0 16		32	17 WAY	Car ICE Warning Ind	lcater 5 95
4063B 0.70	74LS373 0.58	ICL7109CPL 8.40	1N4933 0.25		14 way	0.28		3 57	POLARISED 0 30	BUILT AND TESTED	8 95
4086B 0 20	74HC SERVES	AD7542KN	1N3891 189	BC106 . 0.12 BC182 0.12	16 way0 32			94	CRIMPS 0.04	ZBO Based Centroli	or Board stand Z80 CPU based
406880 21 406980.20	74HC00 0.33 74HC02 0.33	LINEAR TDA3810 sound circuit 3.97	1N5339B 0 38	BC212 . 0 12	20 way	0 36 0 40	REDISTORS CARBON FILM		0.156" PITCH PLUGS	board has all the ned	essary hardware to
4070B 0 20	74HC04 0 33	UGN3020 Hall Effect IC 2 56	1N5401-6 . 0.12 31DQ03 0.64	BC327B 0 12	22 way	0 44	0.259/ 8%		2 WAY LOCKING	Control menial to mo Hardware includes 1	61 complex tasks
4071B020	74HC11033	074 Quad Op/Amp 0 88	BAT85010	BC5468 0 12	24 way	0.48		002	0.23	Input lines 2K static	RAM and 2K EPROM
40788 0.21	74HC850 63	1436 High Volt Op/Amp 5.70	BYV32-100 1 24	BC556A 0 12	28 way	0.56		8%	5 WAY NON	Kit comprising PCB EPROM LOGIC 4M	, ZBDA CPU RAM, HZ YTAL B's & C's
408180.16 461080.46	74HC139 0.58 74HC193 1 01	1458 Dual Op/Amp 0 41 311 Comparator 0 44	BYV95B 0 18	BD131 0 40	40 way	0.80	10R-10M (0 03	LOCKING 0 33	CONN'S KIT PRIC	E 19 95
45118 0.46	74HC240 0.58	324 Quad Op/Amp . 0.41	BYV95C 0 20 BYX71-800 1 10	BD233 0 33 BF259 0 26			METAL PILM		8WAY LOCKING	BUILT AND TESTED	29 95
46148 0.91	74HC244 0 95	3340 Elec Attenuator 1 30	BY206 0.20	BF259 0 26 BSR50 0.44	PLAIN LON	0.05	0.4W 1%		0.91	5 WAY NON	WIRE SOLD BY THE
4518B 0.40	74HC245 0.95	396 Sample & Hold 3.95	40HF20 1 16	BUS48P 265	Sway	0.05	10R-1M (04	10 WAY NON	LOCKING 021	METER
45438 0.50	74HC251 0.43	714 Precision Op/Amp 4,48	40HFR20 1 16	BUS98 570	14 way	0 10	DEAD(NTC)		LOCKING 086	8WAY LOCKING	0.71mm 0.02
4547B 1.23 40174B 0.48	74HC273 0.83 74HC354 0.51	741 Op/Amp 0.18 565 qTimer 0.46	M16-100 . 0.93 M16-100R 0.93	IRF520 . 1 75	16 way	011	47K GM472W 1	105	HOUSINGS	0 25	0 10mm 0 03
4019280.56	74HC373 0.79	759 Power Op/Amp 2.72	M16-100R 0 93 M25-100 1 27	J112 . 030	18 way	0 13	POTENTIQUET		2 WAY LOCKING	LOCKING 030	0 15mm 0 04
401938 0 58	74HC374 . 0 79	SWITCHING REQULATORS	M25-100F 1.27	IRF840 7.59	20 way	0 14	CERMET 3e" s		0 16	LOCKING 030	0 21mm 0 06 0 212mm 0 06
401948 0.58	74HC4002 0 71	3524 PSU Controller 2 85	IR OPTO	MTP8N10 1 85	22 way	0 16	PCB TOP ADJU	eT	4 WAY LOCKING	LOCKING 030	0.212mm 0.06
40195B 0.83 40373B 1 10	74HC4024 0.54 74HC4040 0.54	3626 PSU Controller 3.69	TPS703A 1 25	MJ3001 1 46	24 way	0.17		50	0.21	CRIMPS 0.04	0.40mm 0.11
40374B 1.10	74HC4080 0 58	3526J Ceramic Package. 4.92 7680 Neg Volt Gen 1,76	TLN105A 0 44 TLN105 0.40	MJ2501 1 52 TIP110 0 36	26 way 40 way	0.20	PCB SIDE ADJU		5 WAY NON	ENAMELLED	0 45mm 0 12
						0 28		50	LOCKING 0.21	COPPER	0.75mm 0.20
47µF100V	RADIAL 0.22	LIEDs 4.9mm DIA	LIED DISPLAYS 0.30in	O TYPE CONNE					P&P + 15% \		
RADIAL 0.23	220µF10V	RED TLR113A 0 13	CA TLR332 0.89		· 1	norma	ally by retur	n o	f post. Please	ask us to quote	for items not
100µF100V	RADIAL 0.09	GRN TLG113A 0.13	AN TLR333 0 89	9 Way Skt	. 0.43						
RADIAL 0.08 100uF25V	330µF16V RADIAL0.20	YELTLY 113A 0 17 ORG TLO113A 0 22	0.43tn	9 Way Skt 043 9 Way Ptg 038 9 Way Shell 038 at time of going to press.							
AXIAL 0.27	470uF16V	ORG TLO113A 0.22	CA TLR342 0.80	9 Way Shell	. 0 60						
100µF25V	RADIAL 0 20	LEDo 3.1 mm DIA	AN TLR343 0.89	15 Way Pig	0.53	Available until stocks are exhausted.					
RADIAL 0.09	470µF50V	RED TLR1230.13		15 Way Shell	. 107	* CATALOGUE NOW AVAILABLE SEND S.A.E *					
100µF50V RADIAL 0.22	RADIAL 0.64	GRN TLG123A 013	0.83in	25 Way Skt	. 0.60						
100µF63V	1000µF10V AXIAL 0 47	YEL TLY123 0.13 ORG TLO123 0.17	CATLR358 089 ANTLR359 0.89	25 Way Pig 25 Way Shall	. 0 53	110	MIT A (DE) G	RAM	IEI WHITE EC	T COWER ION	D024 7LD
1200.000	100µF639V AXIAL 0 47 ORG TLO123 0.17 ANTLR359 0.89 25 Way Shell 116 UNIT 4 (RE), SAMUEL WHITES EST, COWES, IOW PO31 7LP										

TAFILE.

Ray Marston presents a concise survey of popular 'sensor' type devices.

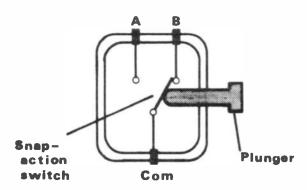


Fig 1 Basic structure of a microswitch

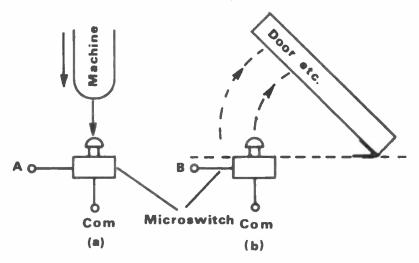


Fig 2 The microswitch can be 'closed' by either (a) pressing or (b) releasing the plunger

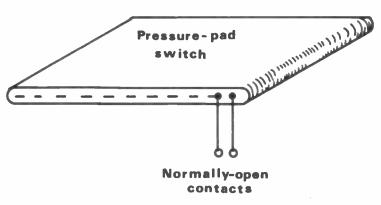


Fig 3 Typical form of a pressure pad switch

wide range of 'sensor' devices are Available to detect or respond to phenomena such as physical contact, light or heat levels, or mechanical movement, etc. Often, these sensors are used in 'security' applications in the home or factory. In the present edition of 'The File' we present a brief survey of the

best known and most readily available of these sensors.

'Contact' sensors

Microswitches: The microswitch is a very simple type of contact sensor. Figure 1 shows its basic structure. It comprises a snap action, single pole

changeover switch that can be changed from one state to the other via the mechanical movement of a plunger.

Note that the device's changeover action enables it to be used in such a way that it acts as a switch that closes when the plunger is either pressed or released, as shown in Figure 2. Thus, in Figure 2a the switch outputs are taken from contacts COM and A, which close when the 'machine' pushes the plunger down, as in 'end of movement' detection applications.

In Figure 2b, on the other hand, the switch outputs are taken from contacts COM and B, which close when the door (or window, etc) opens and releases the normally compressed plunger, as in

intrusion alarm applications.

Pressure-pad switches: These are flat pad-like switches that can easily be hidden under a mat or carpet. The switches are normally open, but close under the weight of an intruder and can thence be used to activate an alarm, etc. The switches are normally hidden below a carpet in places where they are likely to be trodden on, such as under windows or at the bottom of stairs, etc.

Window foil: This is fragile selfadhesive aluminium tape that is meant to be stuck to the surface of a glass window. etc, to form a closed circuit. The tape fractures readily when the glass is broken and can thence be used to activate an alarm, etc.

Reed relays: These devices typically comprise a pair of magnetic tongues or reeds that normally repel each other and are housed in a gas-filled glass envelope. The two reeds can be forced into mutual contact by placing the device within a suitable external magnetic field, which can be generated via either a solenoid or a permanent magnet, as shown in Figure 4. Special reed-operating magnets are readily available, and give effective operating ranges of several millimetres.

The reed relay/magnet combination is probably the most popular of all door/ window intrusion detecting units in home security installations. In use, the magnet is simply installed in the edge of the door or opening window, opposite the reed relay that is installed in the frame, as shown in Figure 5. When the door/window is closed, the adjacent magnet holds the reed relay closed: when the door/window is opened the magnet moves away from the reed relay, causing its contacts to open.

In practice, most commercial units of this type have two sets of output wires from the reed relay unit, one set giving normally open operation and the other giving normally closed operation, for maximum versatility.

Tilt switch: This device comprises a pair of wetted metal contacts and a globule of mercury, sealed within a suitable housing, as shown in Figure 6. When the switch is held level the mercury rests on both contacts, which are thus shorted together. If the switch is tilted a significant amount the mercury globule will roll to one side and free itself from one of the contacts, thus forming an open switch.

Light sensitive devices

Light dependent resistors (LDRs): Each of these devices consists of a pair of metal film contacts separated by a snake-like track of cadmium sulphide (CdS) film, designed to provide the maximum possible contact area with the two metal films. The structure is housed in a clear plastic or resin case to provide free access to external light, and device operation relies on the fact that the conductive resistance of the cadmium sulphide film varies with the intensity of light falling on its face. This resistance is high (perhaps as high as a megohm) under dark conditions and is low (perhaps only a few tens of ohms) under bright conditions. Figure 7 shows the basic construction of the LDR, and Figure 8 shows the LDR symbol.

Practical LDRs come in a variety of sizes. They are fairly slow acting devices and are best used in applications where a response to ambient light level is needed. Figures 9 and 10 show how they can be used in conjunction with an op amp and a relay to make precision light or dark operated switches that activate the relay when the light level goes above (Figure 9) or below (Figure 10) a level preset via RV1. Note in each case that RV1 should have a mid value that roughly equals the LDR resistance value at the required triggering level.

Phototransistors: All semiconductor junctions are sensitive to the presence of light; when they are reverse biased their leakage currents are proportional to the light intensity on the junction. Normal diodes and transistors are specially protected from light with an opaque covering. Photodiodes and phototransistors, on the other hand, have no such protective covering and are used to exploit this light-sensitive characteristic. They are represented by the symbols of Figures 11 and 12.

Normally, these devices are less photo-sensitive than the LDR, but have far quicker response time. They are thus particularly well suited to use in fast acting opto-communication systems, etc. Some photodiodes and phototransistors are specifically designed to respond to the infra-red (IR) spectral response range.

Solar cells: So-called 'solar' cells are actually photo-voltaic units that convert light directly into electrical energy. Figure 13 shows the symbol used to represent a single solar cell, which generates a typical open circuit voltage of about 500mV (depending on light intensity) when active. Individual cells

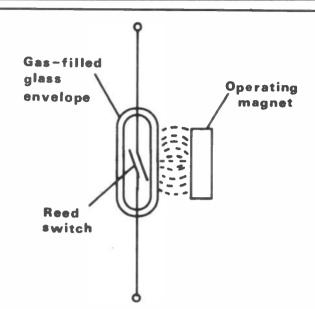


Fig 4 Reed relay and operating magnet

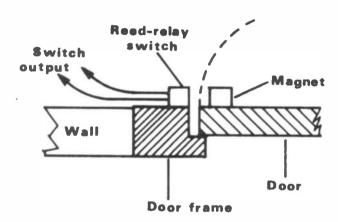
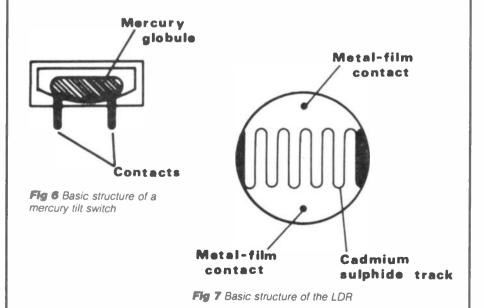
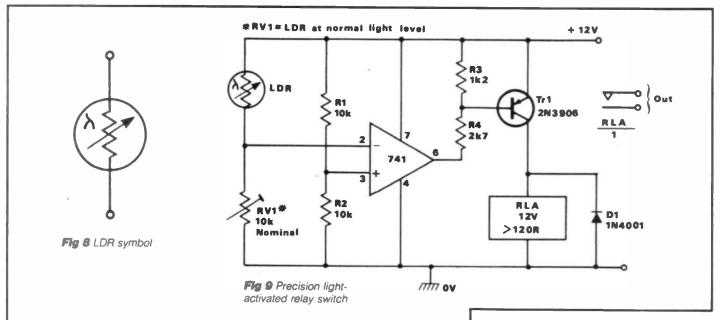


Fig 5 Method of fixing a reed relay/magnet combination to a door





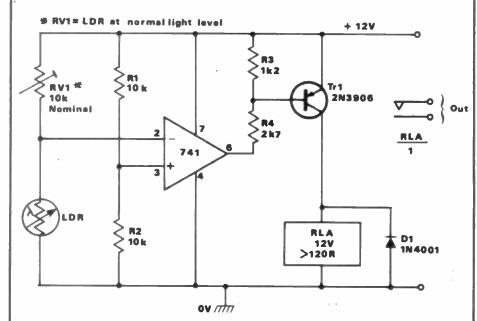


Fig 10 Precision dark-activated relay switch

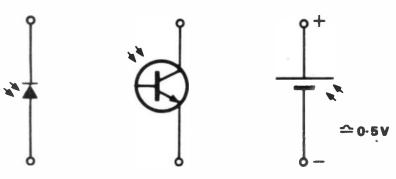


Fig 11 Photo-diode symbol

Fig 12 Photo-transistor symbol

Fig 13 Symbol of a single solar cell

can be connected in series to increase the available terminal voltage.

The available output current of a solar cell depends on the light intensity, on cell efficiency (typically only a few per cent), and on the size of the active area of the cell face. Note that available sea level light energy is typically in the range 0.5kW to 2kW per square metre on a bright sunny day, so there is plenty of 'free' energy waiting to be converted!

Heat sensitive devices

Thermostats: The thermostat is a simple heat sensitive mechanical device that is represented by the symbol of Figure 14. Its heart is a conductive bimetal strip, made of two different metals that are bonded together along their length. When the strip is heated, its metals expand at different rates, thus causing the strip to bend. At a certain temperature the bent strip comes into contact with a fixed terminal, thus completing a conductive path and making the device act like a closed switch. At lower temperatures the device acts like an open switch.

Thermostats are slow-acting devices with relatively poor thermal sensitivity. Usually, their trip temperatures are adjustable over a limited range.

Thermistors: These devices (Figure 15) produce a resistance that is very sensitive to temperature. Some thermistors are designed to give a positive temperature coefficient (ptc), in which the resistance increases with rising temperatures, and others are designed to give a negative temperature coefficient (ntc), in which the resistance falls with rising temperature.

A wide selection of thermistor types are available, covering the temperature span -55 to +240 degrees centigrade, over a very wide span of resistance values. The two best known types of

thermistor construction are the 'rod' types and the 'bead' types. Rod types are fairly inexpensive but offer poor selection tolerance between different devices of the same type; bead types are more expensive but offer good selection tolerance.

Thermistors can be used (in conjunction with suitable electronic circuitry) in all applications where precision temperature control or measurement is required.

Silicon sensors: All silicon junctions, including those built into ordinary silicon diodes and transistors, have an inherent temperature coefficient of about -2mV per degree centigrade. Thus, if a silicon diode is forward biased with a fixed current and generates a forward voltage of 600mV at 20°C, its forward voltage will drop by 20mV (to 580mV) if the temperature is raised to 30°C. Any silicon diode or transistor can thus be used as a temperature sensor. A number of dedicated ICs are available that exploit this principle, and act as precision temperature to voltage converters.

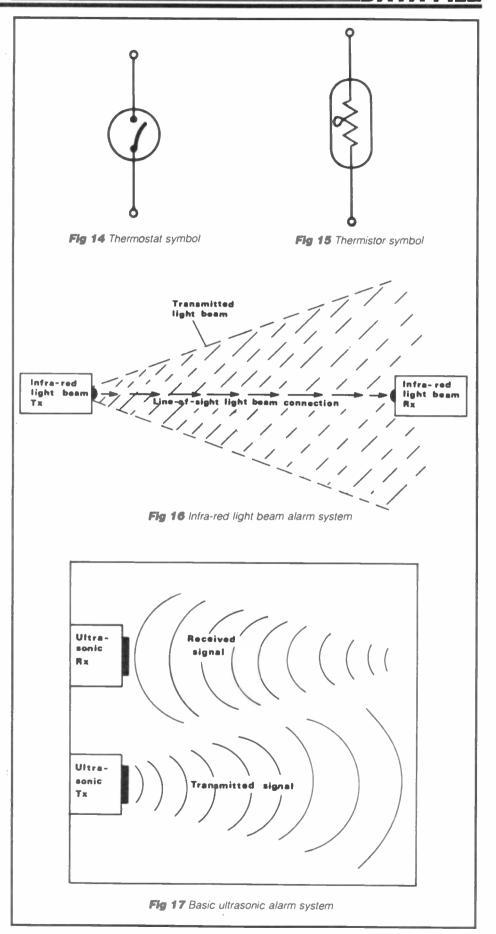
Movement detectors

Infra-red beams: One of the most effective ways of detecting unauthorised movement within a protected area is to project an infra-red light beam across the protected area and onto the face of a matching infra-red detector, so that any intruder will inevitably have to break (pass through) the beam and thence activate a suitable alarm action. Figure 16 illustrates the basic principle.

Note from Figure 16 that, for the system to be effective, the infra-red transmitter and receiver units do not need to be precisely aimed at each other, but merely have to form a line-of-sight contact.

Ultrasonic systems: Another way of detecting movement within a protected area is to place an ultrasonic transmitter and receiver (typically operating at about 40kHz) side by side as shown in Figure 17, so that the transmitter floods the room with ultrasound and the receiver checks the received frequency. If there is no movement within the room, the transmitted and received frequencies will be the same and no alarm action will be called for, but if there is movement within the room it will inevitably cause a doppler shift on the received signal, thus causing a difference between the transmitted and received frequencies; under this condition a suitable alarm action can be initiated.

Why not take out an annual subscription to Radio & Electronics World? The form is on page 19



Ken Williams Remembers:

STRAIGHT RECEIVERS

t is over eighty years since the first radio signals transmitted by amateurs were heard on the air in this country.

Of course, the technology of that time using spark transmitters, coherers and crystal receivers would be totally unacceptable today; in fact, for many years the former have been specifically banned by international law. This technology, although it proved the viability of wireless communication, did not last for very long and by the early 1920s was replaced by thermionic techniques.

Even so, crystal detectors were still used well into the 1920s and the Author remembers being shown an article by an amateur in a tattered magazine of that period, in which the writer claimed that by adding an additional 'cats whisker' to a crystal and applying suitable low voltages he could obtain amplification.

A footnote by the learned Editor stated that such a claim was, of course, impossible, but it was included as it was an interesting circuit! Right or wrong, the circuit given looked very like that of a transistor amplifier.

The work of Fleming and De Forest had brought first the diode and then the

triode valve and, by the beginning of the First World War, the basic theory of thermionic valve technology was well known.

When peace returned, as happened again some twenty-five years later, quantities of government surplus equipment were available for experimenters. In the succeeding decade, the manufacturers were vving to develop ever more complex and efficient valves, and every bookstall carried magazines giving full constructional details of new circuit designs and techniques by such giants as Scott Taggart in England, and Armstrong (who developed both FM and the superhet receiver) in the United States. Furthermore, the commercial manufacture of radio receivers was only in its infancy so, in general, if you wanted to listen to the radio, you had to build your own equipment. It was the golden age of the home constructor.

By the late 1920s, amateur radio signals from the United Kingdom had been heard almost all over the world and Gerry Marcuse, G2NM, had even received permission to radiate broadcast programmes. These were radiated to the Empire from his home, Coombe Dingle, near Caterham in Surrey, and although only operational for a few months, their success was directly responsible for the

inauguration of the BBC's Empire Broadcasting and later the Overseas Service on the short wave bands.

By the 1930s, DX was commonplace with leading operators using multivalve transmitters and receivers.

Surprisingly, in the United Kingdom, the majority of leading operators preferred simple straight two and three valve receivers and the superhet, although it had been invented as early as 1920 and had been successfully used in the 1923 transatlantic tests, never found favour among British amateur operators until the first commercial receivers, such as the RME69 and the HRO, found their way into the country immediately prior to the war.

Even immediately after the war, many short wave listeners used straight (ie not superhet) receivers and such designs for both amateur and broadcast equipment were appearing in some magazines well into the 1950s.

Surprisingly, many of the early postwar television receivers also employed a straight receiver circuit for both sound and vision, and it was not until the introduction of a second TV channel in the early 1950s that the superhet TV receiver became universal.

I think that it would be true to say that all of our remaining two letter call stations and many of our longer serving G3 plus threes cut their radio constructional teeth on straight one, two or three valve receivers.

In this modern age of transistors and microchips, it may be thought that there is no place for such circuits, but modern solid-state equipment can prove expen-

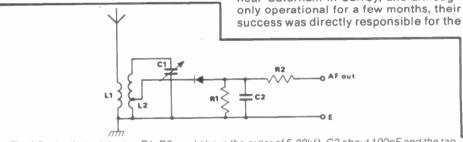


Fig 1 Basic diode detector R1, R2 would be in the order of 5-20k Ω , C2 about 100pF and the tap about ½ up from earth end of L2

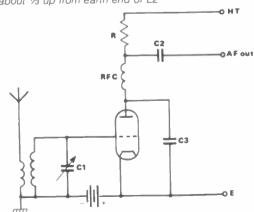


Fig 2 Basic anode-bend detector The AF output is developed across R C3 is an RF bypass capacitor of low (47-100pF) value

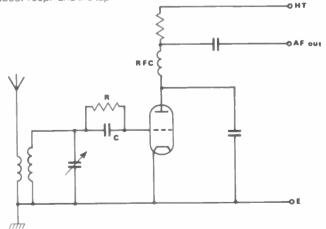


Fig 3 The basic leaky-grid detector. In this R and C provide self biasing

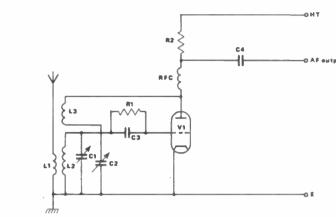


Fig 4 Practical circuit for a regenerative leaky-grid detector. Practical values are: C1–100pF; C2–2-300pF; C3–100pF; C4–.1mfd; R1–1megohm; R2–47K. L1, L2, L3 to suit frequency band in turns ratio 2:7:5 (a good start is L1=4T; L2=14T; L3=10T on 1 in former). V1 is any medium impedance triode such as: 6J5, 6C5,

sive. Even with the cheapest components, the modern technique is to construct on printed circuit boards which must be purchased or, if made at home, be accurate in design and manufacture. If a circuit modification is desired, a new board must be made and construction started afresh.

Perhaps this is one reason for an increasing interest in the older technologies for, by using hardwiring techniques, it is possible to vary the design almost infinitely, provided that the number of large holes required in the chassis remains constant. Furthermore, valves are very forgiving of misuse and rarely fail due to circuit errors. Despite the belief that valves deteriorate from the moment that they are first switched on. I would nevertheless estimate that over 90% of those which I have either purchased or received as 'free gifts' in club junk sales in recent years have been perfectly serviceable.

The simplest receiver circuits are capable of quite remarkable sensitivity, even when the valves are half a century old.

The first receiver which I constructed in 1944 used two valves provided by my grandfather which he had purchased in 1928. The other components were of similar antiquity. In 1946/7, this receiver logged over two hundred countries. How, then, were these receivers constructed?

THE TRF RECEIVER

The detector

One of the earliest valve circuits used was the simple diode detector which, when coupled to a good aerial and earth was (and still is) quite capable of receiving strong broadcast signals. However, for the purpose of receiving amateur signals, which are normally much weaker, it left much to be desired. When the triode valve was introduced, gain was at last possible in the detector stage.

One of the first circuits used was called

id detector. Practical values are:
d; R1 – 1megohm; R2 – 47K. L1,
a good start is L1=4T; L2=14T;
clance triode such as: 6J5, 6C5,
6C4, etc. All coils wound on
the same former in the same
direction

Fig 5 The Colpitts variant of the leaky-grid regenerative
detector. C1 is a split-stator capacitor. C2 controls
regeneration

OAF out

Fig 6 The Hartley variant of the leaky-grid
regenerative detector. C controls the regeneration

REC

81

the anode bend detector which operated by externally biasing the valve almost to the point where the anode current ceased. The grid/cathode circuit then acted as a diode detector, the output of which was amplified by the grid/anode circuit. Also used was the leaky grid detector, which operated in a very similar fashion except that self biasing was provided by a capacitor in series with the grid, which therefore built up a charge which was then allowed to leak away to earth (hence leaky grid) by a high value resistor.

These circuits were a big improvement on the diode, but really were still inadequate for weak signal detection. The great breakthrough came with the addition of regeneration to the detector. This could most easily be applied to the leaky grid detector by arranging that a little output from the anode was fed back in the correct phase to the grid circuit. Provided that the feedback was insufficient to cause violent oscillation, the sensitivity of the circuit was improved beyond belief and weak signal reception was a reality.

Many different means were devised to

provide this feedback, with every experimenter extolling the virtues of his own design. In almost every case, the level of regeneration was controlled by a variable capacitor which was known in the United Kingdom as the 'reaction control'

OHI

The object of all these circuits was to provide controllable positive feedback and so be able to hold the detector stage on the verge of oscillation, at which point it was at its most sensitive.

When the RF pentode was introduced, smoother control became possible by variation of the screen potential. This method of control also made it possible to use a development from the electron coupled oscillator circuit, which became very popular in the United States and with which the Author had considerable success in the mid-1940s.

It is interesting to note that regeneration has also been applied to other stages of the receiver. In the late 1920s, the famous designer Scott Taggart published a circuit in which an additional valve was placed across the grid circuit of the RF stage in order to provide regeneration without the associated

noise. The same circuit appeared in the massive DST100 wartime communications receiver, which the Author can vouch was extremely effective.

More recently, regeneration was applied to the IF stages of some superhets to improve selectivity – only here it was called a Q-multiplier. Today this principle is termed 'positive feedback'!

Sensitive though the regenerative detector may be, the output from the

weaker signals was still not sufficient to be audible in the headphones. It was therefore desirable to amplify the output to a more realistic level by the addition of an audio amplifier stage. This could take the form of a simple triode stage or, in later years, one of the newly introduced power output valves, such as the 6V6 or 6F6, which could even drive a loudspeaker on the stronger signals.

This circuit line-up was also used in the late 1920s by some commercial receiver

manufacturers. The Author well remembers his amazement when, in 1954, he was faced with repairing a 1929 HMV Super Lowboy-2. This was a radiogram which used a two-valve receiver. The customer's complaint was that 'it didn't pick up the foreign programmes very well'. The workshop manager just produced a very dusty service sheet and told me to get on with it!

Flushed with the success of adding one audio frequency amplifier, many experimenters sought further improvement by adding yet another. This certainly made the output much louder and made reception of almost all signals possible on a loudspeaker.

For headphone reception, however, many considered that the extra stage provided too much audio gain and arranged the circuit so that the headphone jack took its output from the first amplifier stage, simultaneously disconnecting the output stage.

When listening to the loudspeaker, all stages were used.

R1 OAF out

Fig 7 Another Hartley variant of the regenerative leaky grid generator. The regeneration is obtained by the cathode tap on L1 and controlled via R1, R2, R3, VR1. This circuit was popular in the USA. Potentiometers are, of course, cheaper than the variable capacitors used in the other circuits

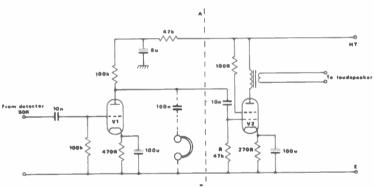


Fig 8 Practical circuit of an audio and output stage, which may be used individually or together. If only headphone output required, everything to the right of AB may be omitted with headphones connected as shown by dotted connections. For volume control, R may be replaced by a 4K or 100K log potentiometer, with grid of V2 connected to moving arm. Values shown will prove suitable for almost all types of low power values.

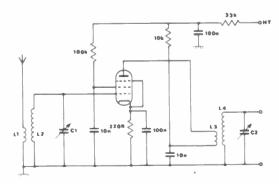


Fig 9 Practical circuit diagram for an HF RF amp. Values shown will be suitable for many different types of valves, eg 6K7, EF92, but if a high gain valve, like EF91, is used the output will have to be well screened from the input circuit. C2 L4 is the input circuit for the following stage. C1 and C2 may be ganged for ease of operation

Radio frequency stages

When listening to weak signals on a simple receiver such as we have been discussing, the noise level of the detector circuit could easily be heard to be masking the weakest signals. The next task was therefore to add an amplifier before the detector stage. This was not, in the beginning, as easy as it may seem, for until the late 1920s only triode valves were available and their performance was so poor it made the advantage of RF amplifiers questionable.

With the introduction of RF tetrodes and pentodes, this situation changed. Unfortunately, the pre-war valves had very little gain and, although one stage would give some advantage, two stages were needed for optimum performance.

For many years, two RF stages were felt to be necessary. Most of the classic receivers up to, during, and immediately after the war, such as the HRO, the AR88, the CR100 and even some post-war Eddystone receivers, used this number. Since that time, however, the gain of RF valves has increased to such a degree that one stage can provide all the gain which can possibly be used.

Low noise

More recently, the development of low noise mixer stages has entirely eliminated RF amplification from most modern HF communications receivers.

With the addition of RF stages, other advantages were evident – with the aerial feeding directly to the detector, the loading of the aerial upon the grid circuit could seriously affect its operation, even to the point where it was impossible to bring the stage to the point of oscillation. Furthermore, on a windy day, the variation of aerial characteristics due to movement could make it almost impossible to control the reaction

STRAIGHT RECEIVERS

for optimum performance. The RF stages provided sufficient isolation to eliminate these problems. They also prevented the radiation of a signal if the detector burst into oscillation!

Terminology

Nowadays, when describing our equipment over the air, we just say that we have an FT225 or an IC271 and these are sufficiently well-known to require no further comment. When most equipment was home built, a full description could be quite long-winded, so a shorthand form became common.

In this, the letter V was used to represent the detector stage and a prefix and a suffix represented the number of stages prior to, or succeeding, the detector. Thus, a receiver with one RF stage, a detector and two audio stages would be described as a 1-V-2 whilst a detector/LF arrangement would be an 0-V-1.

You'll be surprised!

It is a long time since I heard of anyone building a simple straight one, two or three valve receiver, but I am sure that if anyone did they would be pleasantly surprised with the results which they could obtain.

Two pages from 'Radio for the Million', September 1927. This receiver cost about £10:16/6d (we don't understand old money!) to build. A good wage at the time was £2



TX — 3 RTTY/CW/ASCII TRANSCEIVE The high performance, low cost system

Split-screen, type-ahead operation, receive screen unwrap, 24 large memories, clock, review store, callsign capture, RTTY auto CR/LF, CW software filtering and much more. Uses interface or TU. **BBC-B/Master** and **CBM654** tape £20, disc £22. **SPECTRUM** tape £35 inc adapter board.

For VIC20 we have our RTTY/CW transceive program. Tape £20

RX - 4 RTTY/CW/SSTW/AMTOR RECEIVE

This is still a best-selling program and it's easy to see why. Superb performance on 4 modes, switch modes at a keypress to catch all the action. Text and picture store with dump to screen, printer or tape/disc. An essential piece of software for trawling the bands. Uses interface. BBC-BMaster, CBM64 tape £25, disc £27. VIC20 tape £25. SPECTRUM tape £40 inc adapter board. The SPECTRUM software-only version (input to EAR socket) is still available £25.

TIFI INTERFACE Perfect for TX3 and RX4, it has 2-stage RTTY and CW filters and computer noise reduction for excellent reception. Transmit outputs for MIC, PTT and KEY. Kit £15 (assembled PCB + cables, connectors) or ready-made £25, boxed with all connections. Extra MIC leads for extra rigs £3 each. State rig(s).

WORLD AND UK/EUROPE MAP LOCATOR Maps, great circles, distances, bearings, contest scores. Lat/long, locators, NGR, hundreds of placenames. **BBC-B/Master**, **ELECTRON** ONLY. Tape £10.

MORSE TUTOR £6, LOGBOOK £8, RAE MATHS £9 for BBC, SPECTRUM, ELECTRON, CBM64, VIC20.

All BBC and CBM64 programs are available on DISC at £2 extra.

Prices include VAT and p&p. 1st Class inland, airmail overseas, normally by return. Eire. Cl. BFPO deduct 13%.

technical software (REW)



Fron, Upper Llandwrog, Caernarfon LL54 7RF. Tel: 0286 881886



THE CR SUPPLY CO 127 Chesterfield Rd, Sheffield S8 ORN

Return posting



his article describes the design of compact, high gain, multi-array aerials for UHF television and VHF/FM radio, and was originally prompted by the need to adapt and improve an existing home-built indoor television aerial. This was being used to receive the four local television transmissions within channels 22 and 33

Having already found that reasonable quality TVS (Television South) signals were receivable in the Southgate area of North London on channel 42 using a separate indoor aerial, it was decided to find a way to convert the folded dipole 'local' aerial to receive all five channels. Physically and electronically this was no easy task, because although the five channels are all horizontally polarised. the fifth channel requires an aerial beamed in a different direction to the one for the four local channels. Also, resonant element lengths and spacings are different for channel 42.

Figure 1 shows the construction and dimensions of the folded dipole aerial that was already used for reception of the local television channels (11in is halfwave for 533.65MHz, approximately channel 28). It was made of heavy-gauge wire and connected to the coaxial feeder cable by a plastic terminal block, which also secured the dipole in a convenient indoor position at the top of a window frame

It is assumed that readers will not already have an aerial of this type in position, so it is, in effect, the first part of the project to construct and, with the tapping points shown in Figure 1 well defined and tinned in advance for subsequent connection of further elements, this sub-assembly forms the heart of the multi-array aerial. The tapping points were found by experiment and are quite precisely defined nodes at a distance of 3/4 in from each end of the folded dipole; the distant signal being sought was found to peak strongly when the first two of three

Ivor Nathan presents some compact, highgain aerials for **UHF** television and VHF/FM radio

subsequent Yagi arrays (to be described) were connected while the signal was being observed. The effect was similar to the fine tuning that can be obtained by adjusting Lecher lines and resonant cavities, especially as used in radar applications.

The given dimensions of the dipole are for optimum reception of the four London channels but, when augmented by the extra sections to be described later, the finalised multi-array aerial forms a wide bandwidth, high-gain device that gives an outstanding performance over the entire UHF television band.

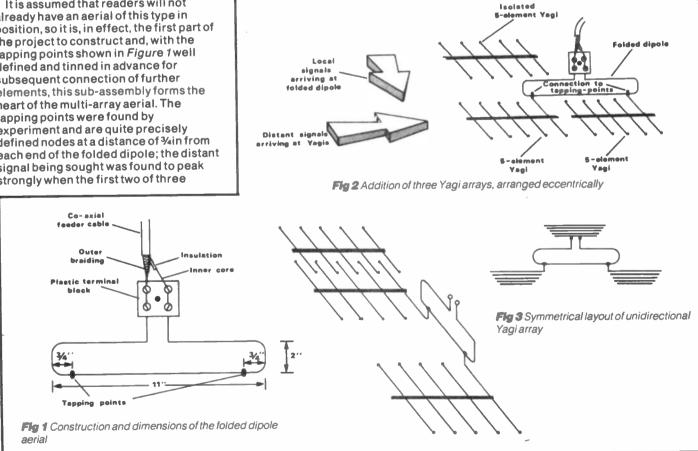
Figure 2 shows how 15 directors were added to the dipole as three separate Yagi arrays of five elements each; the

eccentric layout was unavoidable because the indoor aerial was fitted into the curved bay of a set of window frames, where space was restricted, and because received signals were from two different directions at this location. Figure 3 shows an improved, but unidirectional, symmetrical layout for the finished aerial, but it is dependent on the individual constructor's receivable channels and on the space available.

If preferred, a rugged version of the aerial could be built using the symmetrical layout, and it could be installed in the loft space, where it would occupy an area 11/2ft long and 21/2ft wide; considerably less than a conventional 3-bay Yagi aerial. All diagrams in this article show configurations for horizontally-polarised signals, except

Figure 6.

Figure 4 shows the dimensions and spacing of the five director elements which are required for each of the three arrays; for a light, neat, indoor version of the aerial, 1⁄8 in aluminium rod or tube can be used for the elements, and each one can be forced through holes drilled in a light, plastic support boom (a suitable length of plastic, as used for report binding, can be very effective; no adhesive is required if the aluminium elements are forced into slightly undersized holes drilled in the plastic).



For channel 42 (vision signal on 639.25MHz) each half-wave element should be 9in long, and the spacing between successive elements is 3in. For optimum results, elements should be cut to half a wavelength long at the frequency of the channel to be received. In practice, the first element in each of two arrays must be cut about ½in oversize to allow one end of each to be attached (using a tightly coiled wrap of heavy gauge wire) to each end of the folded dipole, at the tapping points shown in Figure 1.

It is essential to ensure efficient electrical contact at these two points, and it is advisable that these connections be soldered to avoid any doubt. Note that only two of the three Yagi arrays are electrically connected to the folded dipole; the third Yagi should be placed centrally to, and slightly above, the other two, but care should be taken to ensure that there is no electrical contact between any of the individual elements nor between the three separate Yagi arrays.

If the aerial is to be installed in a loft space, it can be made more durable and given greater bandwidth and capture effect by increasing the aluminium rod diameter from 1/6 in to 3/6 in. Any convenient method of attaching each element to its supporting, insulated boom may be used. If the folded dipole is also to be strengthened, it could be constructed from 3/6 in diameter aluminium as well, but tube is preferable, for easier folding.

A modified method of connecting it to a plastic terminal block and the coaxial feeder cable must then be employed, if the tube will not fit into the terminal block connection holes. The simplest way to do this is to first terminate each end of the folded dipole with a tightly coiled wrap of heavy gauge wire and then feed each wire into the terminal connections before securing the four terminal screws which join the dipole to its coaxial feeder cable. When installed in a loft space, it is a simple matter to add a thirty-inch reflector, made of 3/16in diameter aluminium rod or tube and spaced six inches behind the folded dipole, to provide even greater gain and directivity (Figure 5). The reflector was dispensed with for the room aerial version due to lack of space.

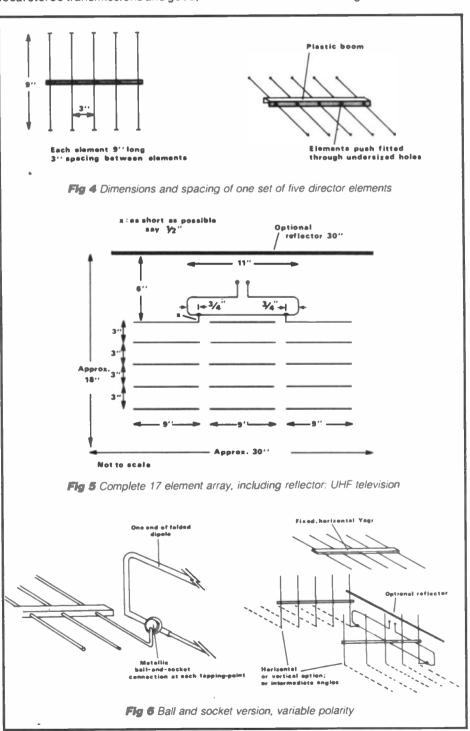
Constructors who have access to metal workshop facilities may wish to construct an even more ambitious version of this television aerial array, using a metallic ball-and-socket connection at each tapping point for the two Yagis, so that these may both be orientated to receive signals whose polarities are different to those of the signals arriving at the reflector and folded dipole (Figure 6). This would also allow optimum adjustments to be made so that 'twisting effects' experienced by long distance signals arriving at the aerial could be accommodated - an added bonus for DX enthusiasts! The folded dipole would, in this case, need to be made of tubing other than aluminium so that the ball-and-socket ends could be soldered to it; tinned copper would be ideal.

The basic room aerial, as shown in Figure 2, is being used with a mainspowered aerial amplifier and, in North London, near the Hertfordshire border, gives good reception of the four London channels, entertainment quality signals from the distant TVS station at Hannington, and several other weaker signals between channels 21 and 68.

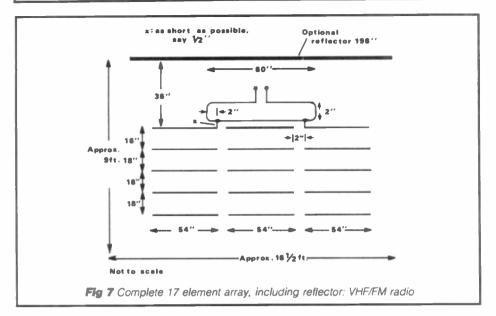
The same concept can be adapted for use as a high gain, directional aerial array for VHF/FM stereo radio reception, providing distortion-free reception of local stereo transmissions and good,

interference-free mono reception of distant transmissions. For these Band II frequencies (as opposed to Bands IV and V already discussed), dimensions and spacings must be multiplied approximately by a factor of six for resonance at VHF instead of at UHF. This results in a necessarily large aerial system, which can be accommodated in a roof loft space rather than outdoors, where high winds could cause problems.

Nevertheless, because of the compact arrangement of the three Yagi arrays, it only occupies an area approximately 9ft long and 16½ft wide, which is considerably less than a conventional, equivalent, VHF array. Thus, it is easily fitted within an average loft and there



MULTI-ARRAY AERIALS



should be sufficient room to include a reflector made of %in aluminium tubing, cut to a length of 198 in and mounted 36 in behind the folded dipole.

Because of the need for rigidity in this instance, the folded dipole must be made of%in aluminium tubing and folded, as shown in Figure 7, to measure 60in from end to end after folding. This requires approximately 124in of tubing, to allow

for folding and terminating via a plastic terminal block, leaving a distance of approximately 2in between the back and front of the folded dipole. The tapping points for connection of the two Yagi arrays are at a distance of 2in from each end of the folded dipole, which is cut to resonate at 97.50MHz, approximately at the centre of the 88 to 108MHz VHF radio band.

Again, 15 directors are used as three separate Yagi arrays of five elements each. Each half-wave element should be 54in long, and spacing between successive elements is 18in. As before, the first element in each of the two arrays should be about 1/2 in oversize to allow one end of each to be attached (using a tightly coiled wrap of heavy gauge wire) to each end of the folded dipole, at the 2in tapping points shown in Figure 7. As with the UHF television version of the array, the third Yagi is placed centrally to, and slightly above, the other two; again, ensure that there is no electrical contact between any of the individual elements nor between the three separate Yagis.

The aerial should be built upon strong, insulating booms, preferably made of plastic. However, in the accompanying diagrams details of this structure are not given because they are completely standard. Similarly, although not shown, it may prove helpful to support the ends of the Yagi booms with polypropylene cords attached to timbering in the loft

All aerials described in this article have a nominal impedance of 75 ohms; the safety precaution of fitting isolated coaxial plugs to feeder cables must be observed when connecting these aerials to live chassis receivers.

Prices below normal trade. Some 1/10 quantity rate. Send 18p SAE or label for free catalogue. (overseas 2 mayor courons)

Millions of components: thousands of different lines Rechargeable Nickel Cadmium batteries (ex unused equipment) AA(HP7) 1.25 volt 500 mA...... Set of four £2 ITT Mercury Wetted relay 20-60 VDC Coil. SPCo, 2A.....79p. 10-£5 LED illuminates Red, Green or Yellow depending upon polarity/current. 5 x 21/2mm Face

.....25p or 100 for £23 or 1000 for £200 10,000 Resistors. 1/3 to 2 watt. 1Ω to 22meg. 1/2% to 10% NOT a

jumbled mass, but ready sorted into values£25 collected £29 Mail Order 5mm Red Flashing LED25p or 10 for £2.25

Watch/Calculator/Lighter etc Mercury Batteries Made by Ray-O-VAC 10 mixed popular sizes£1.50, 50 for £5.00 300 for £6.50

35p/36p/40p. 10 off £3.20/£3.40/£3.70. 100 off £30/£31/£34 Plessey SL403 3 Watt amp, From Bankrupt source, hence sold

......4 for 60p or 10 for £1.20p as untested...... 5mm LED, clear, lighting hyperbright (600mcd), red up to 200 times brighter (gives beam of light) 25p, 100/£20, 1000/£150 Mullard 5mm LED, 40 red, 30 green, 30 yellow = 100 mixed£7 'HARVI' Hardware packs (nuts-bolts-screws-self tappers, etc) marked 35p retail, 100 mixed packs for £11.

Modern silver/black/aluminium, etc knobs 50 mixed, £6 (sent as 10 sets of 4 + 5 sets of 2 - 15 different type/sizes).

SEND PAYMENT PLUS 18p SAE

Postal orders/cash - prompt dispatch. Cheques require 9 days from banking to clear.

Crossed postal orders and cheques - add 20p handling due to Bank's increasing 'commission' on business accounts.

Cheques drawn on Barclay's Bank not accepted. Prices you would not believe before inflation!

BRIAN J REED

TRADE COMPONENTS, ESTABLISHED 30 YEARS 161 ST JOHNS HILL, CLAPHAM JUNCTION LONDON SW11 1TQ.

Open 11am till 6.30pm Tues to Sat. Telephone 01-223 5016



JUST ARRIVED!!

A major electronic distributor's discontinued lines all being sold off at LESS THAN HALF PRICE!! - Boxes, cases, connectors, LED's, switches, DIP boards, cable ties etc. All goods detailed in a 16 page supplement, available now. FREE!

Briefcase type combination locks £4.71 per Dair

Sloping front cases 161x96x57/39m 215x130x73/47mm £1.40

Plastic box with PCB slots 190x110x60mm

Large steel case 336x269x148mm £15,45

Kits Contain a wide variety of support pillars, stand offs, cable straps and clamps etc (46 diff) all in attractive plastic

Small: (201 total) £7,80: Large (708 total) £13.00

Full details in Supplement. (Post £2 on all above)

CREAM DISPENSER

2801 Coin operated machine for dispensing hand cream. Cabinet 620 x 365 x 200mm, wt 10kg, contains coin mech, PCB, counter, pump mech consisting of high torque geared 6V motor driving cam that pumps cream, & sensing components, all powered by internal 6V 26A rechargeable battery £18 + £5 carr. Parts available separately See list 30.

CDEECH CHID

Z733 SPO256A + index chip + ULA chip as used in Currah microspeech, Cct and info for using SP0256 with Spectrum, ZX81, BBC, VIC & C64. No info on other 2 chips. All 3 for

AUTO DIALLER

Sloping front case 240 x 145 x 90/50 contains 2 PCB's. One has 4 keypads (total 54 switches) + 14 digit LED display. 2 x ULN2004, ULN2033 & 4067; the other has 12 chips - 4 power devices etc. Case contains speaker, 8 core cable 2m long with plug. For se with PABX

SWITCHED MODE PSU

Astec type AA7271 PCB 50x50mm has 6 transistor cct providing current overload protection, thermal cut-out and excellent filtering. Input 8-24V DC Output 5V 2A Regulation 0.2%. £5.00

PROCESSOR PANELS

Z620 68000 Panel, PCB 190 x 45 believed to be from ICL's 'One per Desk' computer containing MC68008P8 (8MHz 16/8 bit containing Microscore tomics in skts; microprocessor - 4 ROM's, all in skts; TMP5220CNL. 74HCT245, 138, LS08, 38 etc £5.00

Z625 32k Memory Board, PCB 170 x 170 with 16 2kx8 6116 static RAM's Also 3.6V 100mA memopack nicad, 13 other HC/LS devices, 96W edge plug, 8 way DIL switch, Rs, C's etc E4.80



MICROVISION

CASESIII

We now have a supply of cases, complete with aerial at the special low price of £5.00. We have a quantity of these units in varying we nave a quantity or these units in varying states. From labels attached to some of the PCB's it seems after assembly on the production line they did not function correctly. No attempt has been made to repair them, though – instead the following parts were removed.

- a) RF Tuner
- Vol control & switch c) ZN401E chip

2666 2 x PCB in good condition with 2 x CRT that have been removed, but maybe repairable. Conductive paint (15ml bottle C3.45) will probably be needed to remake consts. With diagram 8 notes. **C8.96 RF Tuner C8.96; ZN401 chip £9.96; Vol control + switch with knob

SOLDER SPECIAL!!!



- ★ 15W 240Vac soldering iron
- * High power desolder pump
- * Large tube solder

AUDIO/RADIO PANELS

2914 Audio amp panel 95x65mm with TBA820 chip Gives 1W output with 9V supply. Switch and vol control Just connect batt and speaker. Full details supplied

Only £1.80 10 for £12; 25 for £28 100 for £78

AM RADIO PANEL

2016 For use with mono amp above. Neat panel. 60x45mm Only £1.80; 10 for £12.00

Z974 Mixer Amp Panel

115x115mm and gives 1W O/P from a TBA820M chip There are two inputs, one via IBAZZW chip There are two inputs, one via a pre-amp, from phono sockets and separate volume controls A third pot is used to fade from one input to the other. There are also 2 4p 3w rotary switches. Attached to the PCB by flying leads is a panel on which are mounted the 2 input skts, 2x5 pin DIN skts and a 2 pin DIN skts. Attached to the PCB by flying leads is a panel on which are mounted the 2 input skts, 2x5 pin DIN skts and a 2 pin DIN skts. speaker skt. A data sheet is supplied. All this for just £2.60

DIODE BARGAINS

Minimum 10 of any one type, 20 for £1; 50 for £2, 250 for £8, 1000 for £25. Types available: BAX12 BAX12 BAX16 BY206 BYX55-300 BY207 CV8308 LR75C MR817 MV1404 VSK140

Z912 RF panel 103x39mm with a TDA1200 EM/IF chip & UPC1176C noise canceller + R's & C's inc tants. Chips worth around £8

Z910 139x39mm, this panel has soldered in components – TCA4500A and TBA651R, AM redio with IF amp. Probably complete RF section of radio, as IF's and trimmers are on board. + R's, C's etc.

LOGIC PROBE

For TTL, CMOS etc. LED and sound indication, Pulse enlargement capability allows pulse direction down to 25nsec.

Max f = 20MHz 4-16V, I/P Z: 1M 69.99

1988 CATALOGUE

The new 88 page GREENWELD catalogue will be available in mid-October, featuring lots of new goodies. Virtually

NO PRICE INCREASES!!

Incorporates Bargain List 32, Order Form and Discount Vouchers.

Reserve your copy now - still only £1.00!!

2996 QAS Tape Selector. Satin finish aluminium case 130x70x45mm with three push buttons on front wired to three 5 pin DIN sockets on back, enabling either of two tape recorders to be connected to an amplifier, or to each other. Comes complete with leaflet in presentation box.

2997 QAS Tape Selector. Three version, enables one amplifier and three tape recorders to be connected in many combinations. Satin finish aluminium case 180x70x45mm contains 6 push buttons and four 5 pin DIN skts, all mounted on a PCB Very neat, leaflet explains all possible switching premitations. Supplied in switching premitations. Supplied in presentation box. Special low price . **£4.96**

RELAY 'STRIAC PANELS

Z925 DPCO 12V 185R relay, 12V DPCO relay with heavy duty contacts, SC146D 400V 12A triac, 555 timer, 11x1N4001, 2N5081 SCR.
3x2N3704, R s. C's etc. 21.80
2226 Similar to above, but instead of heavy duty relay, a T2800D 400V 12A triac and C122D 400V 12A SCR. Both boards 100x75mm Z927 2x6V reed relays by Alma, 6x2S3230. R's and diodes Only 60s

MOTOR/SOLENOID

2659 Motor, high torque 6V operation with integral brass gearbox giving 60RPM. Shaft 16mm long x 6mm dia with flat. Overall length exc spindle 80mm. Dia 33mm Ideal for robotics applications, being extremely high torque.

Z738 6V solenoid single hole fixing. $46 \times 16 \times 16 mm$. Slug is 45 mm long $\times 6.5 mm$ dia with tapped cross hole and slot. 25 mm pull

2652

Coin acceptor mechanism, Made by Coin Controls, this will accept various size coins by simple adjustment of 4 screws incorporates various security features magnet, bent coin rejector etc. Microswitch rated 5A 240V. Front panel 115x64. Depth 130mm. Cost £10.85. Our price £4.00

COUNTER

£1.80

DIRROW CARLE

100ft reel 20 way rainbow ribbon cable.. £25

50 way rainbow cable 2m long, terminated one end with IDC 2 row skt & other end with transition connector

As above but cable is 'twisted and flat'

C3.00

VIDEO FANSI!

Here's your chance to never be without power again!!

We're offering a set of 10 6V 3A sealed lead acid rechargeable batteries, together with a mains powered charger that takes all 10 batts at an unbeatable price! They can be wired up in parallel/series combination to provide 6V 30A or 12V 15A, thus giving over 20hrs recording time on most camcorders. Limited stocks, so order now! Z802 C90 + CS carr

Price includes 10 charging leads and mains

2806 Phillips 'Copy 80' printer. Sold for spare parts only, although they may well be functional. Unit is 380x270x120mm houses a processor/memory PCB 235x235mm with 3x2716 & 8085A processor in skts. 8251. 8253. 8255. 6x2114 + 23 other chips, also 3x8W DIP switches, 25W D plug etc. There is a switched mode power supply (mains input), large smoothing cap and high

SPEAKERS

Z678 Sub-min speaker 30 x 30 x 3mm thick by Fuji. 16R 0.4W. 60p ea; 10 C3.70; 25 E7; 100 C22; 1000 C186.

Z675 70 x 45mm 45R 0.5W 66m ea: 10 £3.30: 25 CB: 100 C20

500g reels resin cored 18g 500g reels resin cored 22g

£5.96 £7.96



Z484 Motherboard microprocessor panel 265 x 155mm. Complete PCB for computer. Z80, char EPROM, etc. 68 chips altogether + other associated components, plugs, 28.80

Z406 RAM panel, PCB 230 x 78mm with 14 x MM5290-2 (4116) (2 missing) giving 28k of memory. Also 6 LS chips. These panels have not been soldered, so chips can easily be removed if required ...

'NEWBRAIN' PSU

BRAND NEW Stabilized Supply in heavy duty ABS case with rubber feet. Input 220/240V ac to heavy duty transformer via suppressor filter. Regulated DC outputs: 6.5V @ 1.2A, 13.5V @ 0.3A 12V @ 0.05A. All components readily accessible for mods etc. Chunky heatsink has 2 x TIP31A. Mains lead (fitted with 2 pin continental plug) is 2m long 4 core output lead 15m long fitted with 6 pole 2879 Keyboard. 62 keys on ally chassis

C6.00 2674 Data Pack. Interfaces & connector pin-out. pin-out. i/p, o/p, port map, cct diagram data on COP420C..... C2.00



443K Millbrook Road, Southampton SO1 0HX. Tel. (0703) 772501/783740

All prices include VAT. just add 60p P&P Min Access order £5 Official orders from schools atc welcome min invoice charge £10.



Our shop has anormous stock of components and is open 9-5.30 Mon-Sat. Come and see us!!!

-AUTOMATIC-SEND/RECEIVE FOR RTTY

A project from W G Borland G3NXM

n the HF bands, I use a Spectrum Plus computer and a TS130S transceiver for RTTY. This transceiver has a VOX facility which can be actuated by the tone from the computer, and therefore one can have automatic send/receive. There is some local RTTY activity on 2 metres and, while the FT290R has PTT, it does not have VOX. Some circuit was required that would operate the PTT line from the output tone of the computer.

A good circuit

There are some units available which incorporate a small relay, the contacts of which are connected to the PTT line and so operate the relay in the transceiver. However, the operation of two relays takes a certain amount of time and if the 'type ahead' of the computer program is used, this slight delay before both relays 'make' means that the first few letters are not transmitted. If the circuit was in the form of an electronic switch, the changeover to transmit would be faster as there would only be the relay in the transceiver to operate.

The problem was to find such a circuit. Fortunately, G8UIX came to the rescue and designed the circuit shown in *Figure 1*. The 741 operational amplifier is biased to 5.1 volts by means of the Zener diode ZD1. Therefore, without an incoming

signal, the output from the op amp will be 5.1 volts. This output will be blocked off from the transistors by another Zener diode, ZD2, which is also rated at 5.1 volts.

The tone from the computer is about 1.3 volts and when applied to the input of the circuit results in the output of the op amp being raised to 6.4 volts, a mixture of dc and audio. This is then rectified by D2. The Zener diode ZD2 only passes the voltage in excess of 5.1, in this case 1.3 volts. This is applied to the base of the transistor T1, turning on transistor T2, allowing it to conduct and opening the path between the PTT line and earth. This, in turn, activates the relay in the transceiver, switching it on to transmit.

VR1 adjusts the sensitivity. In the prototype it was set to half value and did not require further adjustment. D1 prevents any back EMF from the transceiver relay from affecting the circuit.

A difficulty may arise with the Zener diodes. Their tolerance is often only 10%, which means that one rated at a nominal 5.1 volts could be anything between 4.5 and 5.5. If ZD1 was 4.5 and ZD2 5.5 volts, the output from D2 with the computer tone applied would be only 5.8 volts (bias 4.5 plus audio 1.3 volts) and the output from ZD2 to the transistor base only 0.3 volts. It is doubtful if this would be

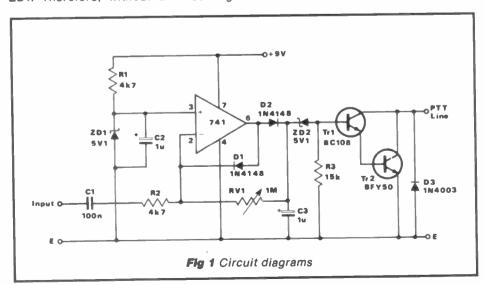
sufficient to turn on the transistors. If these Zener diodes were changed over, then the output from ZD2 would be 1 volt, even without an input from the computer, and the transistors would be turned on permanently. If either of these conditions occur, try different Zener diodes until you get a reasonably matched pair. Their actual value is not critical as long as they are about 5 volts.

Figure 2 shows the etched side of the printed circuit board. All holes are 1mm except the three marked 'x', which are for VR1 and are 1.5mm or 1/16in. Figure 3 shows the component layout.

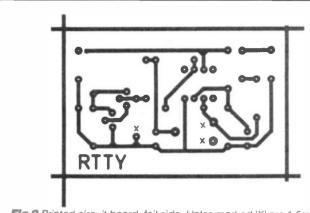
This unit, together with the RTTY filter. was built into a control box which had a three-position switch allowing the choice of (a) a microphone using either its own PTT switch or a send/receive switch on the control box, (b) RTTY using the control box send/receive switch, or (c) RTTY with automatic send/receive. In position (b) voltage is applied to the filter only, and in position (c) to both the filter and the PCB, no voltage being applied when in position (a). Unfortunately, the operation of this switch sometimes caused the computer to 'crash' even though the voltage was obtained from a separate supply.

Obtaining the voltage

However, it is quite practicable to obtain the necessary voltage from the Spectrum power unit. This is rated at a nominal 9 volts but actually measured 10.2. The control box was connected to



Parts List 4.7 kilohms R1.2 15 kilohms R3 39 ohms VR1 1 megohm C1 0.1µF 1μF electrolytic 25V wkg C2,3 1N4148 D_{1.2} D3 1N4003 ZD1,2 5.1 volt Zener diode ZD3 9.1 volt Zener diode LM741 IC BC108 or similar T1 T2 BFY50, 51 or smaller Single-sided copper clad board, metal box, wire, connectors, etc



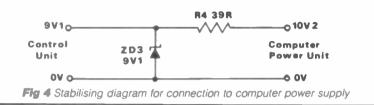
TO OUT TO

Fig 2 Printed circuit board, foil side. Holes marked 'X' are 1.5mm (1/16in). Remainder are 1mm

Fig 3 Printed circuit board, component side

this power unit via the stabilising circuit shown in *Figure 4*. The Zener diode prevents any surges or spikes caused by the switching from affecting the computer and causing it to crash. As a bonus, when the supply to the computer is switched off, so is the supply to the control box.

Of course, there is no reason why a separate power supply should not be used, as long as the output is stabilised using a Zener diode with, of course,



any necessary change to R4 in Figure 4.
Although built primarily for the FT290R, this circuit has been used with the

TS130S and should work with any transceiver which earths the PTT line to transmit.

NEXT ISSUE



WHY WORRY ABOUT POWER SUPPLIES?

Dr C J D Catto discusses the basic principles of linear and switched mode supplies

LONG LIVE THE '60s!

Sir Douglas Hall presents two updated receiver circuits

PLUS ALL THE USUAL FEATURES!

On sale 8 October

To be sure of your copy, why not take out a subscription?

FLECTRONIC SWITCHING . for the IC240_____

aving successfully modified the IC240 for mobile use on 48 channels some while ago, I felt restricted when using it in the shack with only 23 channels. My contacts were always requesting a move to some channel I had not programmed. I overcame this by using an eight-switch matrix, diode protected, so that I could go anywhere in the band—or out! While this was useful, I still had to check a chart before setting the switches, which didn't help the rapid frequency change.

However, a little thought was given to a

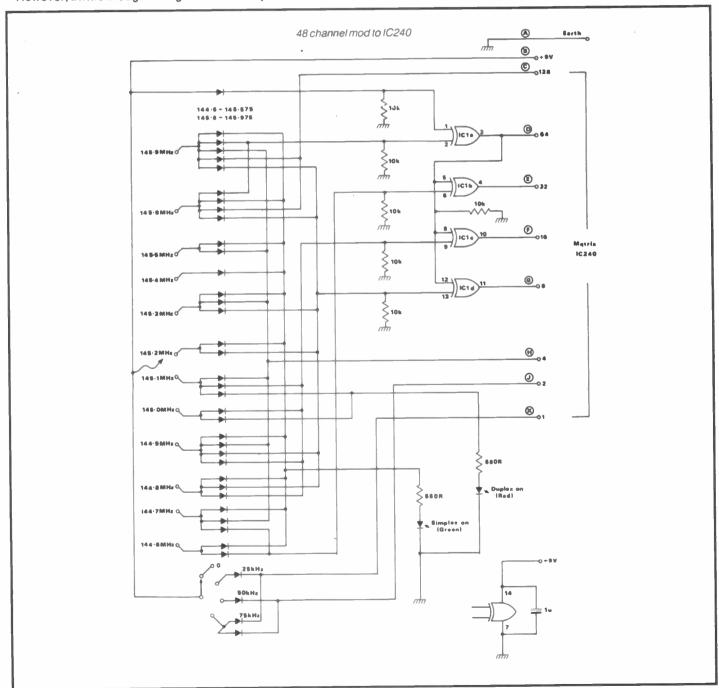
means of doing it both mechanically and electronically, and hey presto! The following two circuits came about.

The mechanical circuit merely requires centre-off switches and the LED indicators labelled with the frequency called up. Yes, it is possible to select an 'odd' frequency, but in practice a glance at the panel shows if more than two LEDs are lit, and it can be corrected before you hit the transmit button. This hasn't happened yet, anyway.

The electronic switch does not allow any chance of out of band transmission.

By operating PB2 you step through the frequency in 25kHz steps, and it will also step the 100kHz switch around via the reset pulse. If you wish to move hundreds of kHz then PB1 can be operated.

Every time an input is made to the 4518 it changes the BCD output, which switches via the 16 to 4 line encoder, thereby making an electronic rotary switch. A similar operation is performed on the second half of the 4518 to step the 25kHz through four positions. On reaching the reset pulse position it clocks back to zero. A few minutes



by PJ Cooper G3CXI

examination of the circuit will show its simple operation. To prevent the input floating high and switching, it is tied low through the 10K resistor.

By taking pin 1 low on the 4515, it is possible to freeze the setting at the last point selected. However, this would have complicated the stepping action via the reset pulse, so the inputs were tied low to prevent them floating high and switching, which this IC is prone to do. Operation is again quite simple, but you cannot go outside the band with the electronic selector.

You will no doubt see that you have a 256-way rotary switch here, should you need one, and if you cascade them where would you end up? A further improvement would be to change the 4518 for an up-down counter, but the complication was not considered worthwhile; you can slip round the channels quite quickly enough.

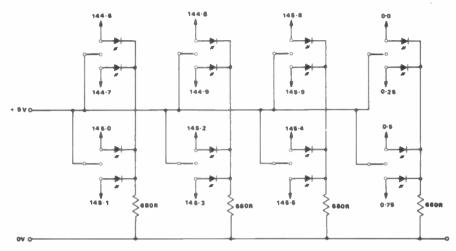
The circuit which drives the IC240 is similar to a previous design, but does not include auto-repeater shift – this is not necessary when the IC240 is in the shack. If you mix the LED readout colours you will know when you are on repeater channels, then you can put the appropriate shift in to the main unit.

Construction is on Veroboard and providing the layout takes into account tidy wiring—as short as possible—there should be no problems. We are, after all, only switching dc circuits. The unit plugs into the IC240 at the rear where a 25-way connector has been fitted, the matrix wires connect to the appropriate points on the 'spare' row on the matrix board, and the rotary switch is placed out of circuit, ie to a start position on the main dial.

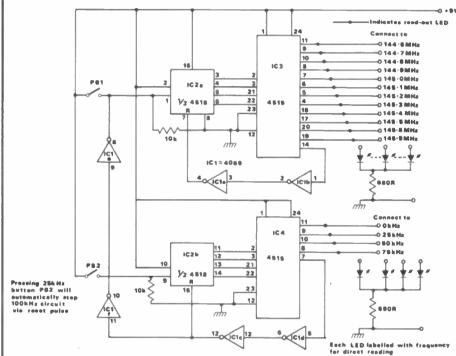
Radiation therapy

The frequency range covered by this modification is 144.6MHz to 145.575MHz and 145.8MHz to 145.975MHz. This jumps the repeater outputs which can't be used anyway, so I have not included them.

Have fun with the system, and long may your IC240 radiate.



Direct frequency readout switching IC240 transceiver: mechanical frequency switching



Solid-state frequency selector for IC240. Each LED is labelled with frequency for direct reading

SURPLUS/REDUNDANT STOCKS ELECTRONIC COMPONENTS

We offer cash for your surplus components including integrated circuits, transistors, memories, microprocessers, I/C sockets, connectors, caps etc, etc. Top prices paid, collection no problem. Please contact us today with your lists by , fax, telex, telephone or letter to:

MARLOW MARKETING

ELECTRONIC COMPONENT SURPLUS DEALERS
151A Milton Road, Gravesend, Kent, DA12 2RG, England
Fax: 0474-327-960 Telex: 940-16512 (NWWO G),
Tele: 0474-320062

ALSO: COMPLETE FACTORY CLEARANCES UNDERTAKEN

MAINS	IBOLATO	16		2011 (5)	OR 15.	0.469	9411	ew or	12.0-12		80 VA	p-up or 0	
	120Vx2				IV 7ap 8				p Pri 24		150	8.40	1.7
	10V to 240		30V	15V	2	PAP		24V	2	PAP	250	10.34	1.9
(60-1000	VA Tap Se	ics)	05	1	3.66	1.41	03 A		2.92	1.10	500	16.12	2.6
VA	2	PAP	1	2	8.24	1.70	05	0.25	3.06	2.22	1000	28.79	3.2
20	7.06	2.18	2	4	8.47	1.92	1	0.5	3.70	1.60	1500	34,17	3.6
60	11.61	2.31	3	6	9.82	2.10	2	1	8.16	1.70	2000	51.00	4.6
100	13.43	2.59	4 A	8	11.72	2.20	4	2	8.94	1.90	3000	00.80	5.7
200	19.03	3.10	5 M	10	14.49	231	6 A	3	9.31	2.05	4000	112.78	0
250	23.01	3 24	6 P	12	16.40	2.55	8 M	4	10.80	2.10	5000	131.33	0
350	28.46	3.40	BS	16	21.95	2.60	12 P	6	13.20	2.25	7500	202.71	0/
500	35.45	3.66	10	20	25.32	2.84	16 S	8	15.73	2.60	10KV	4230.06	0/
1000	64.28	4.62	12	24	28.07	2.95	20	10	21.17	3.04			
1500	82.92	5.85	15	20	31.66	3.51	30	15	26.31	3.10	CAB	ED AUTY	36
2000	99.76	6.36	20	40	43,22	5.95	40	20	37.86	2 22	240V	Cable In	mud
3000	139.89	OA	BOV	JOV	2	PAP	60	30	63.92	4.90		USA so	
6000	298.80	OA:	05	1	5.00	1.85	83	41	82.00	5.65		outlet	
50V 25V	2	PAP	1	2	6.67	1.91		BIVE	PATERS.		20 VA	CB.34	1.7
05 1	6.01	1.76	2	4	11.18	2.20					80	11.33	1.8
1 2	6.09	1.90	3 A	6	16.12	2.34	12.2	14V DO	to 240	V AC	150	14.67	2.2
2 A 4	10.84	2.20	4 M	8	18.38	2.55			SERVIC		250	17.87	3.00
3 M 6	12.54	2.25	5 P	10	23.23	2.78	37	A to 1	BLVA PI	us	500	29.32	3.1
4 P 8	17.16	2.58	6 S	12	26.50	3.02		Tor	oidals		1000	40.29	4.3
6 S 12	21.84	2.79	8	16	37.25	3.65					2000	73.33	5.2
8 16	30.88	3.15	10	20	43.37	3.99			IT VOLT		3000	106.26	0/
10 20	43.87	3.60	12	24 EASE A	40.00	4.65	TRA		RMERS stable s		Full	range /	VO

Unit 211, Stratford Workshops, BARRIE ELECTRONICS LTD Burford Road, London E15 2SP Tel: 01-555 0228 (3 lines)

1000's OF FOR CALLERS

ALLADINS' CAVE OF COMPUTER AND ELECTRONIC EQUIPMENT



The ORIGINAL FREE OF CHARGE dial up data base. Buy, browse or place YOUR OWN AD for goods or services to sell. 1000's of stock items, spares and one off bargains. Updated daily, ON LINE NOW, CCITT, 8 bit word, no parity. For 300 baud modems call 01-879 1888 For 1200-75 baud modems call 01-679 6183

! Your monitor from its computer!! For £29.95 it becomes a SUF HIGH QUALITY . COLOUR . TV SET

The fabulous TELEBOX, an INVALUABLE MUST for the owner of ANY video monitor with a composite input, colour or monochroma Made by a major UK Co. as a TOP QUALITY, stand alone UMF tuner and costing OVER 1275 to manufacture, this opportunity to give your monitor a DUAL FUNCTION must not be missed! The TELEBOX consists of a compact, stylish two tone charcoal moulded case, containing ALL electronics tuner, power supply etc to simply plug in and convert your previously dedicated computer monitor into a HIGH QUALITY COLOUR. TV SET, giving a real benefit to ALL the family Don1 worry if your monitor doesn't have sound-TTHE TELEBOX even has an integral 4 wait audio amplifier for driving an external speaker, PLUS an auxiliary output for superbould of the control of the co The fabulous TELEBOX an INVALUABLE MUST for the owner of

LIMITED QUANTITY - DON'T MISS THIS OFFER! ONLY £29.95 OR £24.95 if purchased with ANY of our VIDEO MONITORS Supplied BRAND NEW with full instructions and 2 YEAR

warranty. Post and packing £3.50 "When used with colour crt

COLOUR & MONOCHROME MONITOR SPECIALS

"SYSTEM ALPHA: 14" COLOUR MULTI INPUT MONITOR
Made by the famous REDIFFUSION Co. for their own professional computer
system this monitor has all the features to suit your immediate and future
requirements. Two video inputs RGB and PAL Composite Video allow direct
connection to BBC/IBM and most other makes of micro computers or VCR*a
including our very own TELEBOX. An internal speaker and audio amp may be
connected to computer or VCR for superior sound quality. Many other features:
PIL tuba. Matching BBC case colour, Major controls on front panel. Separate
Contrast and Brightness — even in RGB mode. Separate Colour and audio
controls for Composite Video input, BNC plug for composite input, 15 way "D'
plug for RGB input, modular construction effect.

This Must Be ONE OF THE YEAR'S BEST BUYS. PC USER
Supplied BRAND. NEW and BOXED, complete with OATA and 90 day
gustantee ONLY £149.00 as above OR IBM PC Version £185.00

DECCA 80 18" COLOUR monitor. RGB Input.

Little or hardly used manufacturer's surplus enables us to offer this special
converted DECCA RGB. Colour Video TV Monitor at a super low price of only
£99.00, a price for a colour monitor as yet unheard offi. Our own interface
safety modification and special 16 high definition Pit, tube coupled with the
DECCA 80 3 TIMES OUR PRICE. The quality for the price has to be
seen to be believed! Supplied complete and ready to plug direct to a BBC
MICRO computer or any other system with a TTL RGB output. Other features
are internal speaker, modular construction, auto degaussing circuit, attractive
TEAK CASE, compact dimensions only 52cm W x 34 M x 24 D, 90 day
quarantee. Although used units are supplied in EXCELLENT condition.

ONLY £99.00 + Carrage

DECCA 80, 16: COLOUR monitor, Composite video Input, Same as above
model but fitted with Composite Video purple and page to COMPUTER.

DECCA 80, 16" COLOUR monitor. Composite video Input. Same as above model but fitted with Composite Video input and audio amp for COMPUTER, VCR or AUDIO VISUAL use. ONLY £99,00 + Carr.

REDIFFUSION MARK 3, 20 COLOUR monitor, fitted with standard 75 ohm composite video input and sound amp. This large screen colour display is idea for SCHOOLS, SHOPPS, DISCO'S, CLUBS, and other AUDIO VISUAL applications. Supplied in AS NEW or little used condition ONLY £145.00 + Carr

BUDGET RANGE EX EQUIPMENT MONOCHROME video monitors. All units are fully cased and set for 240v standard working with composite video inputs. Units are pre tested and set up for up to 80 column use. Even when MINOR screen burns exist – normal data displays are unaffected. 30 day quarantees.

arantee
"KGM 320-1 B/W bandwidth input, will display up to 132 x 25 lines £32.95
"GREEN SCREEN version of KGM 320-1. Only £39.95
KGM 324 GREEN SCREEN fully cased very compact unit. Only £49.00

Carriage and insurance on all monitors £10,00

DC POWER SUPPLY SPECIALS

GOULD OF443 enclosed compact switch mode supply with DC regulated outputs of +5v @ 55a, +12v @ 05a, -12v @ 0 ta and -23v @ 002a Dim 18 x 11 x 6cm 110 or 240v input BRAND NEW only £16.95 GOULD G6-40A 5v 40 amp switch mode supply NEW £130.00 AC-DC Linear PSU for DISK drive and SYSTEM applications. Constructed on a regged ALLOY chassis to continuously supply fully regulated DC outputs of +5v @ 3 amps, -5v @ 06 amps and +24v @ 5 amps. Short circuit and overvoltage protected 100 or 240v AC input Dim 28 x 125 x 7 cm NEW £49.94 Carriage on all PSU's £3.00

KEYBOARDS Manufacturer's BRAND NEW surpl

Manufacturer's BRAND NEW surplus
LA34 Uncoded keyboard with 67 quality gold plated switches on X-Y
x- ideal micro conversions etc £24.95
EY MPNN-114 Superb word processor chassis keyboard on single PCB
116 keys Many features such as On board Micro Single 5v rait full ASCII
led character set with 31 function keys, numeric keypad, cursor pad
d 9600 baud SERIAL TIL ASCII OUTPUTIL Less than half price
Only £69.00 with data Carriage on Keyboards £3.50

All prices quoted are for U.K. Mainland, paid cash with order in Pounds Sterling PLUS VAT. Minimum order value £2.00 Minimum Credit Card order£10.00 Minimum BONAFIDE account orders from Government Depts. Schools, Universities and established companies£20.00 Where post and packing not indicated please ADD £1.00 + VAT. Warehouse open Mon-Fri 9.30-5.30. Sat 10.30-5.30. We reserve the right to change prices and specifications without notice, Trade, Bulk and Export

32 Biggin Way, Upper Norwood, London SE19 3XF Telephone 01-679 4414 Telex 894502 Data 01-679 1888



DON'T MISS THE CPM Deal OF the CENTURY The FABULOUS CPM TATUNG PC2000 Professional Business System

A cancelled export order and months of negotiation enables us to offer this professional PC, CPM system, recently on sale at OVER £1400, at a SCOOP price just over the cost of the two internal disk drives!! Or less than the price of a dumb terminal!!

Not a toy, the BIG BROTHER of the EINSTIEN computer, the DUAL PROCESSOR PC2000 comprises a modern stylish three piece system with ALL the necessities for the SMALL BUSINESS, INDUSTRIAL, EDUCATIONAL or HOBBYIST USER Used with the THOUSANDS of proven, tested and available CPM software packages such as WORDSTAR, FAST, DBASE2 etc. the PC2000 specification, at our prices, CANNOT REFREATEN! BE BEATEN

The central processor plinth contains the 64K, ZBOA processor, DUAL TEAC 55F5½.

Double sided 40/80 track disk drives (1Mb per drive), PSU, 4K of memory mapped screen HAM, disk controller, R\$232, CENTRONICS and system expansion ports, and if that's not enough a ready to plug into \$TANDARD8" DRIVE port for up to FOUR 8" disk drives, either in double density or IBM format. The ultra sim 92 key, detachable keyboard features 32 user definable keys numeric keypad and teat editing keys, even its own integral microprocessor which allows the main ZBOA to devote ALL its time to USER programs, eliminating "lost character" problems found on other machines. The attractive detachable 12" monitor combines a green, anti-glare etched screen, with full swivel and tilt movement for maximum user comfort. Supplied BRAND NEW with CPM 2.2, user manuals and full 90 day guarantee. Full data sheet and info on request.

PC2000 Wordprocessor System.

PC2000 System with CPM Etc. COST OVER £1400

NOW only

PC2000 Business System with CPM and 'Ready to Run' FAST Sales and Purchase ledger, supports up to 9000 Accounts VAT etc. COST OVER £1700

NOW only £499

PC2000 Wordprocessor System with CPM and TEC FP25 daisywheel

printer NOW only £799

SURPLUS SPECIALS ON PRESTEL - VIEWDATA - TELEX

PLESSEY VUTEL, ultra compact unit, slightly larger than a telephone features A STANDARD DTMF TELEPHONE (tone dail) with 5 CRT monitor and integral modem etc for direct connection to PRESTEL VIEWDATA etc. Designed to sell to the EXECUTIVE at over (5600) Our price BRAND NEW AND BOXED at

only \$99.00
DECCAFAX VP1 complete Professional PRESTEL system in slimline desk lop unit containing Modem, dumenc keypad CPU. PSU etc. Connects direct to standard RGB colour monitor Many other features notude Printer output, Full keypoard input, Cassette ovil etc. BRAND NEW with DATA a FRACTION OF

port etc. BRAND NEW with DATA A FRACTION OF COST only £55.00
ALPHATANTEL. Very compact unit with integral FULL ALPHA NUMERIC keyboard. Just add a domestic TV receiver and you have a superb PRESTEL system and wa PRESTEL, the cheapest TELEX service to be found! Many features CENTRONICS Printer output, Memory dialling etc. Supplied complete with data and DIY mod for RGB or Composite video outputs. AS NEW only £125.00
Post and parking on all PRESENT. icking on all PRESTEL units CR 50

EX-STOCK INTEGRATED CIRCUITS

4164 200 ns D RAMS 9 for £11 4116 ns £150 2112 £1000 2114 £250 2102 £200 6116 £250 £PROMS 2716 £450 2732 £300 2764 £495 27128 £550 6800 £250 6821 £1 280A CPU 52 00 Thousands of IC's EX STOCK

Japanese 5% half height, 80 track double sided disk drives by TEAC CANON TO SHIBA etc. Solid as NEW with 90 dey guarantee ONLY £85.00 TEC FB 503 Double sided HH 40 TRK NEW £75.00 SUGART \$A400 SS FH 35 TRK £55.00 SIEMENS FDDI 00 SS FH 40 TRK £85.00

SUGART SA400 SS FM 35 TRK \$55.00
SIEMENS FDD100 SS FM 40 TRK \$65.00
Carriage on 5% dives \$25.50
Brand NEW metal 5%: DISK CASES with internal PSU.
DSKC1 for 2 MH or 1 FH drive £29.95 + pp \$4.00
DSKC 2 for 1 MH drive £22.95 + pp \$23.50
DSKC 2 for 1 MH drive £22.95 + pp \$23.50
DSKC 4 As DSK2 LESS PSU £10.95 + pp \$20.08
B IBM IORMATE SETS EX EQUIPMENT.
SMUGART 800/801 SS £175.00 + pp \$8.50
SMUGART 800/801 SS £250.00 + pp \$8.50
TWIN SMUGART 851 b2 Mbotal capacity in smart case.
complete with PSU etc.
MITSUBISHI M2894-63 8° DS1 Mb equiv to SMUGART
SAB50R BRAND NEW at \$275.00
DVSAN 8° Alignment disk £29.00 + pp \$1.00
Various disk drive PSU's £x Stock SEE PSU section.
MARD DISK DRIVES
DRE/DIABLO Series 30 2.5 Mb front load
Exchangeable version £295.00. ME3029 PSU £95.00
DIABLO 44/DRE4000A, B 5+8 Mb from £750.00
CDC HAWK 5+8 Mb £795.00. CDC 9762 80 Mb RM03
etc.
DERITEC D3422 5+5 Mb

etc. £2500.00. £495.00
PERTEC D3422 5+5 Mb £495.00
RODIME 51/« Winchesters ex-stock from £150 CALL
Clearance items – Sold as seen – No guarantee
ICL 2314 BRAND NEW 14" Mb Removable pack hard
disk drive, cost over £2000 with data ONLY£99.00
BASF 6172 8° 23Mb Winchesters £199.00

Unless stated all drives are refurbished with 90 day guarantee. Many other drives and spares in stock - call sales office for details.

Join the communications revolution with our super range of DATA MODEMS, prices and specifications to suit all applications and budgets.

BRAND NEW State of the art products.

DACOM DSL2123 Multi standard 300-300, 1200-75 Auto answer etc. 2288.00

BRAND DSL2123 Multi stanuario DACOM DSL2123 Multi stanuario DACOM DSL2123AQ Auto dial smart modem with multi standard AUTO SPEED detect, and data buffer with flow control etc. £365,00 DACOM DSL2123GT The CREAM of the intelligent modems, auto dial, auto call, index, buffer modems, auto dial, auto call, index, buffer 6488,00 haud FULL DUPLEX. modems, auto ones, est. etc. etc. etc. etc. Steebeck SB1212 V22 1200 baud FULL DUPLEX E465.00

Sync or saync optional auto dial F465.00 TRANSDATA 307A Acoustic coupler 300 baud full duplex, originate only, RS232 interface £49.00

duplex, originate only. massa mississes. CCTT, ruggedised bargain offers Sold TESTED with data. Will work on any MICRO or system with RS232 interface.

MODEM 13A 300 baud unit, only 2" high fits under £45.00.

MODEM 13A 300 baud unit only 2" high fits under phone. CALL mode only CA5.00. MODEM 20-1. 75-1200 baud Compact unit for use as subscriber end to PRESTEL. TELECOM GOLD, MICRONET etc. Sup. 95 +pp E6.50. MODEM 20-2 1200-75 baud. Same as 20-1 but for computer end Sets.00 +pp E6.50. DATEL 2412. Made by SE Labs for BT this two part unit is for synchronous data links at 1200 or 2400 baud using 2780/3780 protocol etc. Many features include 2 or 4 wire working self test, auto answer etc. COST OVER 6800. Our price ONLY £199 +pp £8.00. DATEL 4800, RACAL MPS4800 baud modem £58 T good working order, ONLY £295.00 +pp £8.00. SPECIAL OFFER
MODEM TG2393. Ex BT, up to 1200 baud full duplex 4 wire or half duplex over 2 wire line. ONLY £85.00 PER PAIR +pp £10.00.

For more information contact our Sales Office.

SPECIAL BULK PURCHASE of these compact, mun speed matrix printers. Built in Japan for the Hazeltine Corporation, this unit features quality construction giving 100cps budirectional, full pin addressable graphics 6 type fonts, up to 95 single sheet or tractor paper handling, RS232 and CENTRONICS parallel interface. Many other features. BRAND NEW and BOXED COST £420. Our price Only £199.00

RECHARGEABLE BATTERIES

Ory Fit MAINTENANCE PHEE & Yuasa 4300 07191315 12v 3Ah NEW MAINTENANCE FREE by Sonnenschein 13.95 £9.95 A300 07191313 12V 3AH NEW A300 07191312 6V 3AH NEW A300 07191202 6-0-6V 1.8AH TESTED EX

VDU TERMINALS

Standard VDU data entry terminals at give away prices!!

QUME QVT108. Current product, state of the art terminal with detachable keyboard 12. Green screen. 2 page RAM. TVI 925. Hazeltine. ADMSA emulations. software setup. 25 x 80. Clock. Servicel and till base. Printer pbrt. Function keys etc. BRAND. NEW and BOXED AT ALMOST HALF PRICE Only \$425.00 AJ510 - EX RENTAL. Z80 controlled, 15. green screen 24 x 80 display, graphics, cursor addressing, printer port etc Very good condition TESTED complete with manual only £225.00 complete with manual only £225.00 to printer port. TESTED, ONLY 1125.00. Carnage on terminals \$10.00 100 s of other terminals in stock, CALL for more defails.



ERS — PRINTERS — PRINTERS — PRINTERS

SUPER DEAL? NO - SUPER STEAL THE FABULOUS 25 CPS "TEC STARWRITER"

Made to the very highest spec the TEC STARWRITER FP1500-25 features a FP1500-25 features a very heavy duty die cast chassis and DIABLO type print mechanism giving superb registration and print quality. Micro-processor delectories of the return of the control of the contr



quality Micro-processor electronics offer full DIABLO/QUME command compatability and full control via CPM WORDSTAR ETC. Many other features include bi-directional printing, switchable 10 or 12 pitch, full width 381 mm paper handling with up to 163 characters per line, friction feed rollers for single sheet or continuous paper, internal buffer, standard RS232 serial interface with handshake. Supplied absolutely BRAND NEW with 90 day guarantee and FREE daisy wheel and dust cover. Order NOW or contact sales office for more information. Optional extras RS232 data cable £10.00. Tech manual £7.50. Tractor Feed £140.00. Spare daisy wheel £3.50. Carriage & Ins. (UK Mainland) £10.00.

SUMMER OFFER ONLY £399.99!!

DIY PRINTER MECH

Brand New surplus of this professional printer chassis gives an outstanding opportunity for the Student, Hobbyist or Robotics constructor to build a printer – plotter – digitiser etc. entirely to their own specification. The printer mechanism is supplied ready built, aligned and pre tested but WITHOUT electronics. Many features include all metal chassis, phosphor bronze bearings, 132 character optical shaft position encoder, NINE needle head, 2 x two phase 12V stepper motors for carriage and paper control, 9.5" Paper platten etc. etc. Even a manufacturer's print sample to show the unit's capabilities!! Overall dimensions 40 cm x 12 cm x 21 cm.

Sold BRAND NEW at a FRACTION of cost ONLY £49.50 + pp £4.50.

TELETYPE ASR33 DATA I/O TERMINALS

Industry standard, combined ASCII 110 baud printer, keyboard and 8 hole paper tape punch and reader. Standard RS232 serial interface. ideal as cheap hard copy unit or tape prep. for CNC and NC machines. TESTED and in good condition. Only £235.00 floor stand £10.00. Carr & Ins. £15.00.

EX NEWS SERVICE PRINTERS

Compact ultra reliable quality built unit made by the USA EXTEL Corporation. Often seen in major Hotels printing up to Oftenseen in major Hotels printing up to the minute News and Financial information, the unit operates on 5 UNIT BAUDOT CODE from a Current loop, R\$232 or TTL serial interface. May be connected to your micro as a low cost printer or via a simple interface and filter to any communications receiver to enable printing of worldwide NEWS. TELEX and RTTY services.

Supplied TESTED in second hand condition complete with DATA, 50 and 75 baud xtals and large paper roll.

TYPE AE11 ONLY £49.95 Spare paper roll for AE11
TYPE AF11R 72 Col. 665.00

+ Ribbon TYPE AH11R 80 Col. ASCII/BAUDOT

£185.00 Carriage and Insurance £7.50

GE TERMIPRINTER



A massive purchase of these desk top printer terminals enables us to offer you these quality 30 or 120 cps printers at a SUPER LOW PRICE against their original cost of over £1000. Unit comprises of full QWERTY, electronic keyboard and printer mech with print face similar to correspondence quality typewriter. Vanable forms tractor unit enables full width – up to 13.5" 120 column paper, upper – lower case, standard RS232 serial interface, internal vertical and horizontal tab settings. standard RS232 serial interface, internal vertical and horizontal tab settings, standard ribbon, adjustable baud rates, quiet operation plus many other features Supplied complete with manual Guaranteed working GE30 £130.00. GE1200 120 cps £175.00 Untested GE30 £65.00 Optional floor stand £12.50. Carr & Ins. £10.00.

SEMICONDUCTOR 'GRAB BAGS'

Mixed Semis amazing value contents include transistors digital, linear, IC's, triacs, diodes, bridge recs, etc. etc. All devices guaranteed brand new full spec with manufacturer's markings, fully guaranteed branched So+£2.95 100+£5.15
TTL 74 Series, A gigantic purchase of an "across the board" range of 74 TTL series IC's enables us to offer 100+ mixed "mostly TTL" grab bags at a price which two or three chips in the bag would normally cost to buy Fully guaranteed all IC's full spec. 100+£6.90, 200+£12.30, 300+£19.50

CENTRONICS 710 PRINTERS

Ex RENTAL Heavy duty full width carriage printer up to 132 columns on 17 fan fold sprocket fed paper. 60 cps print speed with standard R\$232 or 20 mA loop interface Supplied in TESTED used condition with data ONLY £85.00 carriage and insurance £10.00.

MAINS FILTERS

CURE those unnerving hang ups and data glitches caused by mains interference with professional quality filters SD5A matchbox size up to 1000 watt 240 V Load ONLY £5.95. L12127 compact completely cased unit with 3 pin fitted socket up to 750 watts ONLY £9.99.

EPROM COPIERS

The amazing SOFTY 2 The "Complete Toolkit for copying writing, modifying and listing EPROMS of the 2516, 2716. 2532, 2732 range Many other functions include integral keyboard, cassette interface, serial and parallel i/o UHF modulator 715 coches for ZIF socket etc. ONLY £195.00 + pp £2 50.

ONLY £195.00 + pp £250.

"GANG OF EIGHT" intelligent Z80 controlled 8 gang programmer for ALL single 5v rail EPROMS up to 27128 will copy 8 27128 in ONLY 3 MINUTES. Internal LCD display and checking routines for IDIOT PROOF operation. Only £395.00 + pp £300.

pp £300.
"GANG OF EIGHT PLUS" Same spec. as above but with additional R5232 serial interface for down line loading data from computer etc. ONLY £445,00 + pp £3.00

Data sheets on request

20.000 FEET OF ELECTRONIC AND COMPUTER GOODIES

ENGLAND'S LARGEST SURPLUS STORE - SEEING IS BELIEVING!!

DEC CORNER

PDP 1140 System comprising of CPU, 124k memory & MMU 15 line R\$232 interface. RP02 40 MB hard disk drive. TU10 9 track 800 BPI Mag tape drive, dual track system. VT52 VDU, etc. etc. Tested and running £3,750.00 Tunning
BA11-MB 3.5" Box, PSU, LTC
DM11-AD 16" x RS232 DMA
Interface
DLV11-4 x EIA Interface
DLV11-14 x EIA Interface
DLV11-5 Serial. Modem support
DUP11 Synch Serial data i/o
DQ200 Dilog – multi RK controller
DZ11-B 8 line RS232 mux board
KDF11-B M8189 PDP 1123
PLUS

E3,750.00
E395.00
E395.00
E495.00
E650.00
KDF11-B M8189 PDP 1123
PLUS
E1100.00 £1,100.00 £80.00 LA30 Printer and Keyboard LA36 Decwriter EIA or LA36 Decwriter ElA or 20 mA loop MS11-JP Unibus 32kb Ram MS11-LB Unibus 128kb Ram MS11-LD Unibus 256kb Ram PDP11/05 Cpu Ram, i/o etc PDP11/40 Cpu, 124k MMU RT11 ver 38 documentation kit RK05-J 2.5 Mb disk drives KLB JA PDP 8 async i/o M18E PDP 8 Bootstrap option VT50 VDU and Keyboard -20 mA £270.00 £270.00 £80.00 £450.00 £850.00 £450.00 £1,850.00 £70.00 £75.00 £75.00

...... Give your VT100 a Birthday!!! Brand New VT100 Keyboards only €85.00

- 20 mA VT52 VDU and RS232 interface

1000's of EX STOCK spares for DEC PDP8, PDP8A, PDP11 systems & peripherals Call for defails. All types of Computer equipment and spares wanted for PROMPT CASH PAYMENT.

MAG TAPE DRIVES

Many EX STOCK computer tape drives and spares by PERTEC, CIPHER, WANGO, DIGIDATA, KENNEDY etc. Special offer this month on DEI Cartridge tape drives ONLY £450.00 each.

CALL FOR DETAILS

COMPUTER/SYSTEM CABINET & PSU

All in one quality computer cabinet with integral switched mode PSU, mains filtering, and twin fan

switched mode PSU, mains filtering, and twin fan cooling. Originally made for the famous DEC PDP8 computer system costing thousands of pounds Made to run 24 hours per day the psu is fully screened and will deliver a massive +5v DC at 17 amps, +15v DC at 1 amp and -15v DC at 5 amps. The complete unit is fully enclosed with removable top lid, filtering, trip switch, power and run leds mounted on ali front panel, rear cable entries, etc. etc. Units are in good but used condition - supplied for 240v operation complete with full circuit and tech. man. Give your system that professional finish for only £49.95 + carr. 19" wide 16" deep 10.5" high. Useable area 16" w 10.5"h 11.5"d.

Also available less psu, with fans etc. Internal dim. 19"w, 16"d, 10.5"h. £19.95. Carriage £8.75

66% DISCOUNT

ELECTRONIC COMPONENTS EQUIPMENT ON

Due to our massive bulk purchasing programme, which enables us to bring you the best possible bargains, we have thousands of ICs. Transistors. Relays. Caps. PCBs. Sub-assemblies. Switches etc. etc. surplus to OUR requirements. Because we don't have sufficient stocks of any one item to include in our ads we are packing all these items into the BARGAIN OF A LIFETIME. Thousands of components at giveaway prices. Guaranteed to be worth at least 3 times what you pay. Unbeatable value and perhaps one of the most consistently useful items you will every buy!!! Sold by weight.

2.5kls £5.25 + pp £1.25 10kls £11.25 + pp £2.25

1000's of other EX STOCK items including POWER SUPPLIES, RACKS, RELAYS, TRANSFORMERS, TEST EQUIPMENT, CABLE, CONNECTORS, HARDWARE, MODEMS, TELEPHONES, VARIACS, VDU'S, PRINTERS. POWER SUPPLIES, OPTICS, KEYBOARDS etc. etc. Give us a call for your spare part requirements. Stock changes almost daily.

Don't forget, ALL TYPES and QUANTITIES of electronic surplus purchased for CASH

DX-TV RECEDITION REDORTS

Compiled by Keith Hamer and Garry Smith

on reflection, June 1987 must rate as one of the better months for sporadic-E reception for many seasons. The many hectic openings experienced during the month soon brought in virtually every European country. Signals also arrived from two other continents. In general, exotics were plentiful in Band I; a few mystery signals remain unidentified. On the other hand, tropospheric DX at Band III and UHF seemed insignificant with only a few French Band III transmitters showing at times.

Exotic events

Arabic DX-TV signals from the Middle East and North Africa were common-place throughout June. Andy Webster of Billinge, near Wigan, telephoned to say he'd seen a PM5534 test pattern on channel E4 shortly after 1100 on the 5th. The identification read 'ORTAS DAMAS', confirming that reception originated from Syria.

Meanwhile, at Chris Howles's home in Lichfield, Staffordshire, an Arabic programme was noted on channel E2. The Tunisian FuBK test pattern was logged by many enthusiasts on the 11th from the Remada transmitter on channel E4. The signal made a brief appearance in colour (SECAM) here at Derby, although for most of the time the transmission was obscured by heavy co-channelling from TVE-1 in Spain, which was most unfortunate.

Jordan was identified by Leeds duo Kevin Jackson and Mark Dent on the 12th and 23rd when the 'JTV SUWEILIH' PM5534 appeared. On the 12th Ray Davies went one better. The Iranian FuBK test pattern featuring a large digital clock was monitored for a while on channel E2. The 'EPT' PM5534 from Greece on channel E3 was seen during the same opening.

On the 14th, Chris Howles and Mike Wilkinson in Workington (Cumbria) noticed a film with Arabic subtitles on channel E4 between 1330 and 1340. The following evening, Kevin Jackson saw a programme on channel E2 with two lines of Arabic subtitling during an opening from the south-east.

Canadian DX

Perhaps the most important and exciting event took place between 2000 and 2200 BST on June 19th, when signals arrived from across the Atlantic. Reception was monitored by Paul Davies of Leeds. Using a scanner, Paul noticed a build-up of Canadian and American radio hams at 50MHz, with VE1YX Nova Scotia present at considerable strength. This was also heard by Mike Allmark G1EZF of Leeds. The vision buzz and sound carrier from four TV services was audible on channel A2, while on channel A3 one station was present. Using a television receiver, one of the A2 stations, from Canada, was resolved for approximately one minute before being lost under Spanish transmissions on the same frequency (55.25MHz). The vision buzz was monitored via the scanner for two hours. The most likely origin of the Canadian transmission on channel A2 is CKCW-TV located at Moncton, New Brunswick.

Several enthusiasts have commented on the reception of unusual test patterns

PHOTO FILE • PHOTO FILE • PHOTO




Fig 1 PM5534 test card used by the private TV3 network in Spain



Fig 2 TV3 identification caption from the Catalunya region



Fig 3 Announcer following the TV3 opening sequence



Fig 4 'Telediario' news programme from the state-owned TVE in Spain




Fig 5 Clock caption from Radio Televizija Beograd, Yugoslavia




Fig 6 FuBK test card radiated by RTP in Portugal

50

and identifications this month.

Ray Davies of Happisburgh, Norfolk, reports the sighting of a new Polish test card resembling the IBA's Channel 4 ETP-1 pattern. The identification 'TVP' was clearly visible.

John Bray, of St Neots, spotted an FuBK one morning towards the end of June at 1130 carrying a line of Arabic writing across its centre black bar. The aerials were pointing south at the time, but the short duration of the signal didn't allow for re-positioning. It is interesting to note that Simon Hamer of New Radnor in Powys saw a similar pattern during the 1986 season which was never identified.

As far as we know, only three countries use the FuBK bearing some form of Arabic identification. These are Iran, Tunisia and Libya. The first two services also include identification in the Roman alphabet on the left-hand side of the black bar, whereas Libya carries Arabic script at each end. Although there are no Libyan Band I transmitters listed, there is a possibility that an E3 outlet is now in existence. Only recently, Morocco and Tunisia have started using this band for TV purposes.

The Swiss'+PTT SRG 1'FuBK test card has recently carried a moving line of text at the bottom of the pattern advising viewers that a teletext service has now commenced. We shudder to think what garbled messages will appear on screens due to poor reception, especially in the mountainous regions!

The Italian PM5544 looked a little unusual on June 7th during an early morning opening at around 0730. An identification was shown at the bottom of the test card which read 'RAI-ROMA'. A Sunday morning check while on holiday a fortnight later revealed only the usual 'RAI 1' at the top.

DX-TV log for June

This month we are featuring a mammoth log report sent in by Chris Howles of Lichfield. Chris uses various fixed-position Band I aerials mounted in the attic.

4/6/87: JRT (Yugoslavia) on channel E3 with Beograd programmes from 1630 onwards.

6/6/87: The following were noted on programmes after 1820: RAI IA and IB; JRT E3 and E4; TELE-MARKET (Italy) E2; MTV-1 R1 and R2 with clock; RTS (Albania) IC; ORF E2a.

7/6/87: 0725-0930: RAI IA blank raster switching to the PM5544 test pattern with 'RAI-ROMA' identification in the bottom block; TVA (Italy) IA with cartoons and pop music programme; TSS R1 and R2 on programmes. 1800-2000: JRT E3 and E4; TVE-1 E3; RTU (Radio-Tele-Uno, Italy) IA; TSS R1 with 'HOBOCTN' news; MTV-1 R2; TVR (Rumania) R3; Italian and Yugoslavian FM signals present between 87-90MHz.

8/6/87: An all-day opening with the

following stations: TVE-1 E2, E3 and E4; RTP (Portugal) E2 and E3 on FuBK test pattern; YLE (Finland) E4 at 1100 on 'YLE TV1' FuBK; unidentified FuBK from the south at 1347 on E4; TVP R1 and R2 on PM5544; RAI IA programmes at 1615; TSS R1 'BPEMR' at 1810.

11/6/87: RTP E2, E3 and E4 (35W relay at Valenca do Duro); SVT (Sweden) E2 and E3 on 'TV1 SVERIGE' PM5534 at 1215; NRK (Norway) E2 showing the 'NORGE MELHUS' PM5534; RAI IA; Canal Plus L3; RTT (Tunisia) E4 with FuBK test pattern between 1615 and 1655.

On the 12th, 13th and 14th Chris visited the home of Mike Wilkinson and his wife in Workington, Cumbria, and noted the following DX:

12/6/87: TSS R2 in sound and SECAM colour at 1500; TVE-1 E2 and E4 during the early evening.

13/6/87: 1600-2140: DFF-1 (East Germany) E4: ARD-1 (West Germany) E2, E3 and E4; RAI IA and IB; TSS R1 and R2; TVP R1, R2 and R3 with sound and colour on all channels; TDF Canal Plus L4; MTV-1 R1 clock; RTS (Albania) IC; ORF E2a athletics; FM radio band active at 1720. 14/6/87: 0830-1100: ARD-1 E2, E3 and E4 programme schedules; DFF-1 E4; DR (Denmark) E3 with 'DR DANMARK' PM5534; RAI IA; TDF Canal Plus L3 with encoded vision; TSS R2 Intervision caption in SECAM colour with sound: TVP R1, R2 and R3 with the Pope's visit in SECAM colour with sound: ORF E2a; SVT-1 E4. 1100-1235: RAI IA and IB; NRK E2 'NORGE STEIGEN' PM5534; NRK E4 'NORGE HADSEL' PM5534; CST R1 'Zpravy TV' caption; unidentified film with Arabic subtitles between 1330 and 1340.

On returning to Lichfield, Chris continued his activities and received the following:

15/6/87: 1050 until 1400: RTP E3; RAI IA; CST (Czechoslovakia) R1 on 'RS-KH' EZO test card; TVP R1 and R2 with PM5544 – good sound and colour; ORF E2a 'ORF FS1' PM5544; TSS R1 UEIT test card. 1800-2000: RAI IA; TSS R1 and R2; Unid R3; TVE-1 E2, E3 and E4; SVT E2. 2310-2350: TVE-1 E2, E3 and E4 (channel E2 noise-free); TVE-2 E2 close down followed by unmarked colour bars; RTP E3 very strong with colour and sound.

18/6/87: 0745-0900: TVE-1 E2, E3 and E4 showing the GTE colour test card prior to the opening sequence preceding 'Por Ia Mañanã'. 1730-2000: TSS R1, R2, R3 and R4; NRK E2, E3 and E4; SVT-1 E2; RUV (Iceland) E3 and E4 (on PM5544 test pattern); lots of unidentified signals; 2230 onwards: RTP E2 and E3.

19/6/87: 1030-1330: TSS R1 and R2 on UEIT test card; TVP R1 and R2 on PM5544; NRK E2 'NORGE MELHUS' PM5534; NRK E3 'NORGE BAGN', 'NORGE HEMNES' and 'NORGE GAMLEM' PM5534 test cards; NRK E4 'NORGE HADSEL' PM5534; RUV E4 'RUV ISLAND' PM5544; TSS R1 'letterbox' test pattern at 1407.

1830-1900: RUV E4 with conference about RUV; JRT E3; ARD-1 (West Germany) E2; TVE-1 E2; RAI IA; CST R1; ORF E2a.

20/6/87: RAI IA and IB on 'RAI-1' PM5544 at 0740; CST R1 children's programme; ORF E2a English language programme at 0830. 1730-2000: TDF Canal Plus L3 and L4. 24/6/87: RAI IA noted several times between 0740 and 1430. 1815-1900: TVR (Rumania) R2 news with sound and PAL colour; RAI IA; RTS IC documentary. 1900-2100: TVE-1 E2, E3 and E4; RTP E2, E3 and E4; TDF Canal Plus L4.

28/6/87: 0930-1430: ORF E2a; JRT E3 and E4 with the 'RTV LJNA' PM5544 at 1330; MTV-1 (Hungary) R1 multiburst test pattern; DFF-1 E4 with children's programmes; TVR R2; RAI IA and IB; SRG-1 (Switzerland) E2 and E3; TDF Canal Plus IA

Reception reports

With the help of a D-100 DX converter this summer, Ari Inkinen of Virmutjoki in Finland has successfully identified several stations operating in the Middle East. These include Dubai E2, Jordan E3, Saudi Arabia E3 (ARAMCO CHANNEL 3 TV) and Syria E3. Middle East FM radio signals have been present, too. The ones positively identified include Iraq, Israel, Turkey and Cyprus (CBC, Bayrak and BFBS). There were many more which will remain unidentified.

Channel IA is providing a source of interest this season with several Italian private stations coming in. Chris Howles (Lichfield) queries one station with antipirate identification in the bottom left-hand corner of the picture. It was seen at 1730 on the 30th and it resembled a letter 'A' within a box. While on the subject of on-screen identifications, East German TV was noted displaying the letters 'DDR' during programmes on June 28th.

Simon Hamer of New Radnor (Powys) has done it again! TSS was seen on channels R1, R2, R3, R4 and R5 on the 15th when the muf approached 100MHz. A new country for Simon was Tunisia, which unveiled itself with the FuBK test card on the 16th.

A couple of the older Italian private stations were resolved by Simon, thus confirming that they still exist! Radio-Tele-Uno swamped RAI transmissions with its distinctive test pattern on the 12th, while NCT (Nord Centre Television) was logged showing a film with the letters 'NCT' in the corner on the 20th.

Bob Brooks of South Wirral also saw Tunisia on the 11th, but unfortunately he couldn't make a video recording of it. It's usually the case with exotics! Other interesting signals were Radio-Tele-Uno on caption at 1903 on the same day and the Eesti TV 'AK' news on channel R2 on the 15th.

Bob often listens on the ATV sound channel and apparently there is quite a lot of interest shown in DX-TV. Perhaps any ATVer or amateur radio enthusiast

DX-TV DECEDIION DEDO

who happens to be reading this column who is interested in becoming involved with TV DX could drop us a line via the Editor

Two-set power unit

A two-set power unit has recently been introduced by Fringe Electronics Limited to complement their existing range of masthead amplifiers. Traditionally, power units have offered only a single output, which means an additional splitter has to be connected if two receivers are to share the signal. A diplexer could be used at masthead to combine a second aerial, such as an FM array, to provide TV and FM signals at each output. Note that the diplexer would have to be suitable for throughpowerina.

The new power unit has possibilities in DX applications where normally more than one receiver is used for monitoring. However, in some DX set-ups, a multipoint distribution amplifier would be more appropriate!

Two versions of the power unit are produced. One is a low current device designed to supply the Standard, VHF Range, Super, WB22/2 and VB22/V masthead amplifiers. The other provides more current for applications where amplifiers are connected in cascade. Both units are short-circuit proof.

The specifications for the P1215/2 power unit are: output voltage - 12V dc at 15mA; power requirements - 200-250V ac 50Hz, 1.2W; through loss - VHF 3.5dB 40-230MHz, UHF 3.5dB at 470MHz to 5dB at 860MHz; isolation - average 40-860MHz 17dB.

The specifications for the P1290/2 power unit are similar to those of the P1215/2 unit except for the power requirements: output voltage - 12V dc at 90mA; power requirements - 200-250V ac 50Hz, 2.4W.

Book review

Although intended for the long, medium and short wave DXer, Guide to Broadcasting Stations should be of interest to anyone engaged in DXing of any description, including the TV bands.

There is an extremely informative chapter by Pat Hawker dealing with propagation and interference. Various types of aerials are described, including an anti-jamming indoor loop aerial for the short wave bands.

There is some very useful advice about preparing reception reports for QSL purposes. Another section, concerning Latin American DXing, provides various translations in Portuguese and Spanish which may prove handy when corresponding with the services involved.

A comprehensive list of LW, MW and SW stations in operation throughout much of the world occupies well over 150 pages. There are details of broadcasts in English and programmes specially aimed at DXers, plus a complete list of world time zones.

Guide to Broadcasting Stations -Nineteenth Edition (ISBN 0434903035) is edited by Philip Darrington and published by William Heinemann Ltd.

Service Information

Haly: At least two more Italian private services are now in operation using Band I channels. Also, there is a growing trend to occupy channels E2 and E3, especially in the north of the country. An E2 station in the Milan area called Tele-Market displays adverts in the form of text and occasionally shows satellite material from Music Box. An E3 station called Telesettelaghi, which means Tele Seven Lakes (T7L), is now in operation and is presumably located close to the Swiss border.

This month's service information was kindly supplied by Francesco Giovanni of Trecate in Italy.

WE WOULD LIKE YOU TO VIEW ALL OUR PRODUCTS!!!



Send for a copy of our brand new glossy covered illustrated CATALOGUE for Summer '87. We've got some surprises for you. with the introduction of new Multi standard Televisions/Monitors, a new range of Aerial Rotators and many, many more items. We've retained all of the well established and popular products, but have taken this opportunity to introduce lots of exciting new items for you the enthusiast. Our extensive listings cover domestic, fringe and DXing installations within Bands 1 to 5 inclusive AERIAL TECHNIQUES provide a complete and comprehensive consultancy service for ALL reception queries and problems. WOULD YOU LIKE TO RECEIVE AN EXTRA ITV CHANNEL AT LITTLE EXTRA COST? IF SO, SEND FOR OUR CATALOGUE AND INCLUDE AN SAE TOGETHER WITH DETAILS OF PRESENT ITV REGION RECEIVED.

For a speedy dispatch, ACCESS and VISA Mail and Telephone orders may be placed for any of the products listed in our NEW illustrated Catalogue. We are active TV/FM DXing specialists — your guarantee of honest and knowledgable advice.

AERIAL TECHNIQUES IS UNIQUE **OUR NEW HIGH QUALITY CATALOGUE COSTS ONLY 75p**



AERIAL TECHNIQUES (RE) PARKLYYCARD 11, Kent Road, Parkstone,

Poole, Dorset, BH12 2EH. Tel: 0202 738232.



COMPONENTS Side Tone Oscillator lichen LCR Bridge June 87 April 87 March 87 26.50 Woodstock Short Wave Converter Feb 87 Jan 87 Dec 86 Nov 86 Masthead Preamp For 144MHz Westbury Basic Wobbulator 38.30 SS (100 S) (10 16.50 24.50 14.20 High Z Mostet Voltmeter Taw VLF Converter Active Antenna Automatic Nicad Charger Nov 86 Oct 86 17.80 Simple 50MHz Converter 21.50 TRANSISTORS Azun Parametric Filter Meon 2: 50MHz Transverter (144MHz IF) May 86 April 86 49 30 43.30 31.85 Rttv:Morse Modem (No Case) Jan 86 Two Tone Oscillator Meon: 50MHz Transverter (28MHz IF) Dec 85 21.30 43.30 Capacitance Meter Oct 85 21.30 19.90 Fet Din Oscillator Oct 85 (Inc C804 + Optional Comps I Aug 85 Triambic Keyer Feb 85 18.45 Morse Sending Trainer Auto Notch Fitter Morse Practice Oscillator July 84 June 84 12.00 25.90 9.20 180 199 200 Jan 82 RECHARGEABLE NI-CAD BATTERIES 3 45 24 33 70 35 50 1 70 82 16 16 5 55 AA (HP7) C (HP11) D (HP2) PP3 Type CMOS 1200mAH 1200mAH 16 39 35 38 16 49 45 20 16 29 22 42 145 26 88 Relay 2PCO BNC Socket 50R Square 5 pin din sockets UNIVERSAL

PRACTICAL WIRELESS

PRICES DO NOT INCLUDE VAT, WHICH SHOULD BE ADDED TO THE TOTAL ORDER YALVE AND PAP CHARGES. PAP = 700 UNLESS SPECIFIED. ARTICLE REPRINTS 500 (IF REQUIRED) ALL KITS ARE COMPLETE ILESS BATTERIES). UNLESS SPECIFIED INCLUDING PCB CASE ALL COMPONENTS. CONNECTORS AND HARDWARE ALL COMPONENTS ARE NEW AND TO FULL SPECIFICATION. CHEQUE, P.D., OR ACCESS TO

Heatsink ast Box (Eddystone)

BEGINNERS MORSE KEY

ADVANCED MORSE KEY

All Metal Professional High Key Fine Adjustment

Designed Key

CPL ELECTRONICS, a Southdean Close, Hemlington, Middlesbrough, TSA 9HE TEL: 0642-591157.

Other lots are available plus a wide range of components etc.

ACCESS, MAIL OR TELEPHONE ORDERS WELCOMED. FREE PRICE LIST ON REQUEST.

NI-CAD CHARGER

Will Charge All the Above Types £7.50

25w High Quality with Long Life

£4.45

1.7 metre



ast month I took an introductory look at the reception of North American Medium Wave radio stations on this side of the Atlantic, so this time I have included a couple of more detailed feature items describing the sort of stations you could hear. But first this month, I'd like to take a closer look at aerials.

Is bigger better?

It is often said that the larger your aerial the better the DX you will hear, but this rather sweeping statement needs to be examined a bit more closely in the context of medium wave listening.

One of the basic laws of physics says that all electrical components will generate a small (usually unwanted) noise signal due to the flow of electrons. Your receiver is no exception in this matter and it is possible to detect this noise since it usually becomes audible as the hiss in the headphones when the aerial is disconnected.

For you to be able to hear a station on your radio, the received signal has to be substantially stronger than the receiver's internally generated noise, otherwise all that is heard is the background 'hiss'

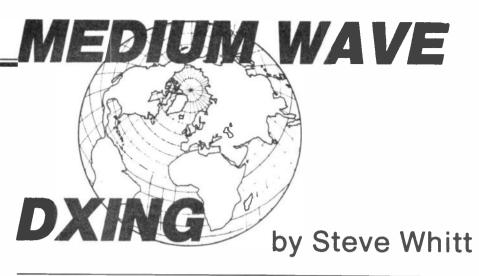
When you put up an aerial it doesn't only pick up the signal you want to listen to, since numerous unwanted signals, as well as unwelcome electrical interference and noise, are also fed to the aerial socket on the back of your receiver. On medium wave (and indeed for most short wave frequencies up to 20MHz or so) the limiting factor to reception is not the noise generated inside the radio but that generated outside, ie man-made electrical noise and thunderstorm static. Even with a small aerial, the received level of external noise far exceeds and dominates any other internal noise sources.

It therefore follows that if you double the size of your aerial, not only will you increase the strength of the desired signal, but simultaneously the level of the naturally occurring atmospheric noise will also rise by the same factor (as indeed will the strength of any interfering stations). The overall result is no change in the ratio of the received signal strength to the received noise and interference level.

Taking the hiss

Since improved reception is only possible by improving the received signal-to-noise or signal-to-interference ratios, simply making your medium wave aerial bigger is unlikely to yield better DX.

Thus, if you are keen to DX the medium waves and thought that you didn't have enough space for a sophisticated aerial, worry no more. A small 'active aerial', of which several examples are commercially available, will prove to be just as good as a random length of wire strung



along the garden – and it is far less likely to irritate the neighbours!

If a bigger aerial won't give us any better DX, what can we do to improve the received signal? The only practical option is to reduce the level of received noise and interference without disturbing the desired signal – hence the directional aerial is born! More about this topic next month.

KDKA: memory corner

The callsign KDKA will be familiar to many readers, since this station in Pittsburgh, Pennsylvania can be heard fairly often by the MW-DXer on this side of the Atlantic Ocean. However, these four letters are bound to stir some memories in the minds of our older readers, since KDKA goes right back to the earliest days of radio broadcasting.

Broadcasting at KDKA began on 2nd November 1920 with a report on the Harding Cox election returns, and thus was born the world's very first commercial radio station. This was just five years after spoken messages had been transmitted across the Atlantic for the first time. The novelty of radio soon turned into a huge public success, leading to

over 500 stations being established in the USA by 1922.

One Harold Arland is credited as being the world's first full time radio announcer, since he started the first programme from KDKA using for a studio a tiny shack on top of an East Pittsburgh building. However, a station decision to broadcast live music forced a move from this hut to a larger tent, also on the roof top! Harold Arland, who died last year, was also the first broadcaster to present sports commentary live from a stadium. Radio had turned into a popular international medium and KDKA had become so successful that by 1924 Arland was voted the world's most popular broadcaster by several radio magazines.

At this time, uncluttered radio bands meant that KDKA was regularly listened to throughout the world, and in 1925, when Arland finally quit broadcasting, it was noted in an English paper that he was 'the best known voice in Europe'. It's not that surprising therefore to note that, according to the station, their signal has been heard in every US state and in every country in the world at some time or another.

In contrast with the early days, recep-



tion of KDKA today is hardly an everyday affair, but the DXer interested in logging this historic station should look to 1020kHz, where a 50000W signal is radiated 24 hours a day.

Sport for all

These days MW radio in the USA has become predominantly a medium for the spoken voice, since the majority of music stations have shifted to FM in the search for hi-fi and more listeners. Thus, the MW-DXer is likely to find heavy emphasis on phone-in shows, news and information and, of course, play-by-play sports commentary.

Within the States many radio listeners (not DXers!) tune into distant stations specifically to hear live match reports of major non-local games. This is made possible because a number of stations throughout the States operate on what used to be known as Class 1 clear channels, providing interference-free reception over a dozen or more states. Thus, the keen baseball fan is indeed in the fortunate position that 18 of the 26 major league teams have their games regularly carried by Class 1 50000W AM stations.

The chances are that the keen DXer will also find many of these stations

among his list of those most often heard. Try looking for the stations in the table.

Newsdesk

United Kingdom: The latest plans for BBC Radio reveal the following tentative onair dates for a new phase of BBC local radio stations:

Gloucestershire – mid 1988; Hereford and Worcester – mid 1988; Swindon – mid 1988; Suffolk – end of 1988; Warwickshire – end of 1988; Berkshire – late 1989; Surrey – at the end of 1989.

Despite being such a long way into the future, some transmitter and studio sites have already been chosen. BBC Suffolk, for example, will have VHF transmitters co-sited with BBC Essex facilities at Manningtree and with Saxon Radio at Great Barton whilst the MW transmitter will be sited with that of Radio Orwell at Foxhall Heath, just east of Ipswich. BBC Surrey, meanwhile, has chosen studios within the campus of the University of Surrey at Guildford and will be sharing transmitter sites with ILR County Sound. Apparently, as yet, no firm choices of frequencies have been made.

DX file

Unfortunately there is only room for one quick item this month, which comes from Mark Hattam. In the past, I have mentioned that station WHN in New York was a regular signal with UK-based DXers, but the station changed to become WFAN in July this year. Mark heard the new-look station within days of the change and wrote to them with a reception report. Just a fortnight later he was rewarded with one of the first QSLs from this station. Why not have a go yourself? Look for WFAN on 1050kHz after midnight, with regular identifying slogans such as: 'Sports Radio 10-50 WFAN', 'The world's first 24-hour all sports radio station' or 'WFAN New York City - all sports, all the time'. Reception is best after BBC Radio 1 leaves 1053kHz for the night.

That wraps it up for another month, but in the mean time your listening tips, queries or ideas will be most welcome if you care to drop me a line c/o the Radio and Electronics World offices.

For the best and most interesting medium wave column, buy Radio and Electronics World!

DIGITAL ULTRA-INFRA RED BEAM **ADVANCED** PASSIVE INFRA SEND OR TELL COMPLETE SONIC DETECTOR **CONTROL UNIT** SYSTEM IR1470 FOR FULL DETAILS RED DETECTOR **US506**3 WITH AUTO OR CALL AT OUR **RP33 SECURITY** 8 LOOP SHOWROOM & - 1 **SYSTEMS** 3 **TEST** SEE THE UNITS ON ... distant. Hi-tech CA1382 DEMONSTRATION. START AT Sensor MON-FRI. 9-5. For Available which For use in a wide Security in kit form SAT 9-1 operates range of movement ONLY (fully built electronics) £39.95 + VAT Photography or £39.95 by detecting detection FULL TECH. ADVISORY Lighting applications applicabody Fully built and tested £44.95 + VAT £13.95 + VAT £25.61 + VAT £23.95 + VAT tions heat PLUS MAGNETIC CONTACTS, BELL BOXES, P.A. SWITCHES, etc. etc. 51 Poppy Road, Princes Risborough, BUCKS HP17 9DB. Tel: (084 44) 6326

NEW TECH

Correspondence Training

- 1. Radio Amateur Examination (including referrals)
- 2. Post Office Morse test
- Practical PCB design. We train you to produce 2:1
 PCB artwork of commercial quality, for digital, AF
 and RF circuits. We photo-reduce your artwork
 and manufacture your PCBs for you to assemble.
 All materials supplied.

For full details of courses and fees write to, NEW TECH, Walker Acre House, School Lane, Addingham, LS26 OJL.

ELECTRONICS & COMPUTING

INDIVIDUALS You don't have to continue working on things you don't believe in, with people who'd want you locked up if they knew what you really thought . . .

Promoting Equality of Opportunity. For businesses and people who want a say in how their technology is used. EfP Ltd., 28 Milsom St., BATH BA1 1DP (0225) 69671

EXCHANGE RESOURCES

RECRUITMENT AGENCY & BUSINESS CONSULTANCY

that rewards you for ethical decisions? And deal with businesses which respect your views?

BATH 0225 69671

Latest Literature

ANTENNAS VOLUME 1

by E Roubine and JC Bolomey
The first part of a
complementary two-volume
treatise on antennas, this
book was inspired by a series
of lectures given at the École
Supérieure d'Électricité.

The task the authors faced was to pare down the enormous body of work on this subject and yet present a comprehensive overview of modern technical knowledge in the field.

Volume 1 deals with the general principles which underly the physical bases of antenna function. Although this is a classic subject, it is dealt with in a strikingly innovative and economical manner.

This volume itself divides into two parts, a theoretical introduction and an explanation of the general properties of antennas.

The various subjects involved include the basic elements of optics. Each is examined in conjunction with the complex mathematical formulae involved, which suggests that this is a book for serious students of electronic engineering or practising engineers.

Kogan Page Ltd, £27.50. ISBN 0-946536-22-8

AN INTRODUCTION TO DISTRIBUTED AND PARALLEL PROCESSING

by JA Sharp

This book is based on notes prepared for a final year undergraduate course in computer programming.

The concept of parallelism is introduced, and the ways in which computers have developed to exploit parallel processing are discussed.

In the second part, distributed processing is examined, and part three examines the programming of such systems. The final part looks at possible architectures for the next generation of computers.

This book will be of interest not only to undergraduates, but also to students of electrical engineering and electronics, and those working in related areas.

Blackwell Scientific Publications Ltd, £14.95. ISBN 0-632-01462-8

AN INTRODUCTION TO ANTENNA THEORY

by HC Wright

This inexpensive book starts with first principles, explaining the mathematics involved in this subject in a straightforward manner, illustrating each topic with clear diagrams.

The basic concepts of receiving and transmitting antennas are dealt with in a way which emphasises the mechanisms and minimises the complicated, technical aspects involved.

This is a handy guide for the radio enthusiast, at a very affordable price.

Bernard Babani (publishing) Ltd, £2.95. ISBN 0-85934-173-9

POWER SELECTOR GUIDE

by JCJ Van de Ven

This guide is the second of a new generation of pocket guides, specially compiled for the electronics designer, engineer or hobbyist.

The specifications of many thousands of electronic devices are presented in tabular form with the aid of a new computer system.


Devices can be selected by reference to their electrical properties, thus enabling the reader to choose equivalent devices to replace unavailable items, without being tied to a particular manufacturer's products.

Bernard Babani (publishing) Ltd, £4.95. ISBN 0-85934-180-1

AMATEUR RADIO SATELLITES — THE FIRST TWENTY-FIVE YEARS

by Arthur C Gee

Twenty-five years have passed since amateur radio satellites first appeared on the radio amateur scene. The last few months have seen numerous tributes to the



passing of this memorable quarter-century.

In response to the interest shown, Arthur C Gee G2UK, the chairman of AMSAT-UK, has assembled some of the records of these years, to provide a fascinating glimpse of AMSAT's own view of its initiation and growth.

The 34-page brochure contains many black and white photographs of history—making moments in the past, from the early days of Project Oscar to AMSAT as it is today.

A very interesting read.

AMSAT-UK HQ, 94 Herongate Road, Wanstead Park, London E125EQ, £2.75 inc P & P and VAT.

CMOS CIRCUITS MANUAL

by RM Marston

CMOS digital ICs are currently the most popular of the digital IC types, and this book is intended to introduce the reader to progressively more complex types of CMOS ICs.

Consequently, the book can be used equally by the complete beginner or electronics expert. The author has designed, built and evaluated all of the included circuits, and ensured that all use inexpensive and internationally available devices.

Unfortunately, the book itself could not be described as inexpensive, as the 190-page paperback costs £9.95. If this is a book you need, you'll have to grit your teeth and think of the quality rather than the quantity.

Heinemann Newnes, £9.95. ISBN 0-434-91212-3

PRACTICAL MICROPROCESSOR INTERFACING

by SA Money

This comprehensive guide to microprocessor interfacing examines in detail the various techniques used to transfer data to and from the central processing unit.

Invaluable to anyone wellgrounded in electronics wishing to connect a microprocessor based system to an external device, the author includes plentiful explanations of the machinelevel control functions necessary.

Interface software is also examined, and in addition test routines and start/initialisation

Latest Literature

procedures are approached in this thoughtfully presented book, along with appropriate diagrammatic explanation.

This book is certain to become a much referred to guide for those involved in this field.

Blackwell Scientific publications Ltd, £20.00. ISBN 0-00-383329-1

HUGHES ELECTRICAL TECHNOLOGY

revised by I Mckenzie Smith

The first revision for ten years of this standard reference text includes a great deal of new material, reflecting the tremendous changes that have taken place in electronics fundamentals within the last decade.

The current emphasis on semiconductor technology has been acknowledged, with the inclusion of FETs and op amps as well as the junction transistors included in the fifth edition. Digital systems are covered, and an introduction to microprocessors and programming has been added.

Intended for student use, this text uses worked examples throughout, with examination standard questions concluding each chapter, to test the reader's grasp of the subject. This is a welcome revision of a most useful book.

Longmans Group UK Ltd, £12.95, ISBN 0-582-41372-9

Siemens

Siemens Ltd have produced a catalogue containing various articles which describe applications of various Siemens components. Each is examined in detail, and diagrams illustrating the circuits and their characteristics are included.

A components service lists new publications of data books, short form catalogues and other technical components literature that may be of interest.

Siemens Ltd, Siemens House, Windmill Rd, Sunbury-on-Thames Middlesex TW16 7HS. Tel: (09327) 85691.

Feedback Instruments

Feedback Instruments Ltd has produced a new 12-page colour catalogue highlighting the products supplied by the company's recently formed Test and Measurement Division

Instruments covered in the catalogue include oscilloscopes, logic analysers, analogue and digital multimeters, counters and timers, signal sources, phase meters, component analysers, recorders, power supplies, fibre-optic testers, temperature monitors, impedance testers and static meters.

Manufacturers represented in the catalogue cover many leading names in electronic test and measurement, including ITT Metrix, Thorn-EMI, Thandar, Hameg, Lloyd Instruments and Technotrend, as well as Feedback Instruments' own manufactured products.

In addition, a special 'stop press' supplement covers the

CATALOGUE CORNER

company's two latest product lines: counter/timers and communication test equipment from Racal Instruments and LCR meters from Wayne Kerr.

Feedback Instruments, Park Road, Crowborough, East Sussex TN62QR. Tel: (08926) 3322.

RR Electronics

RR Electronics have produced a quick reference selector guide for PMI brand op amps, based on an exclusive joint RR/PMI design.

Printed on both sides of a heavy-duty A4 plastic sheet, the guide is easy to use: it takes less than a minute to pick out the right model for an application. You just decide the key parameter for your application: slew rate, supply current, etc, plus the value you need.

On the chart, the part numbers are listed next to the value you decided on. You then check that the other parameters for your selected op amp are acceptable.

RR Electronics is a subsidiary of Electrocomponents Group plc.

RR Electronics Ltd, St Martins Way, Cambridge Road, Bedford MK420LF. Tel: (0234) 47211.

Solartron

A new booklet has been released outlining in detail how engineers may use an IBM PC via the RS232 interface to communicate

with and control Solartron Instruments' 3530 Series Orion data logging system.

The 11-page booklet highlights a software program that enables an Orion data logger to be controlled when connected to an IBM PC via the RS232 interface.

The program features the automatic transmission of a standard channel and task set-up to the Orion and its immediate execution. The data received from the logger is displayed on the PC's VDU screen. The method by which user commands may be sent at any time to the Orion is also described.

The example program described in the booklet is written using IBM PC Basic.

The booklet is available on request from Solartron with a copy of the demonstration program from the company's local data acquisition sales engineer.

Solartron Instruments, Victoria Road, Farnborough, Hants GU14 7PW. Tel: (0252) 544433.

Argo

Argo Electronic
Components Ltd have
published their latest
catalogue covering their
extended range of aluminium
instrument control knobs,
dials and shaft locking
devices.

Included in the catalogue for the first time are several slow motion and dual speed dials, some of which have setting accuracies of 0.1° (ie 6 minutes of arc).

Argo's Designers' Guide

also includes the range of wire wound general purpose and precision rotary potentiometers, previously manufactured by May Precision Components Ltd.

Other interesting items in the guide include a solution to disintegrate epoxy and polyester resin; a shaft shear to cut (without shock) 7 different diameters of component shafts and a range of instrument trolleys.

The guide concludes with details of custom made aluminium control knobs, manufactured without any tooling charges.

Argo Electronic Components, Stiron House, Electric Avenue, Westcliff on Sea, Essex SS0 9NW.

ITT Instruments

New from ITT Instruments is a 6-page, 4-colour guide to the company's diverse range of multimeters.

ITT multimeters are offered in a wide variety of types; with a choice of taut band or pivoted analogue movement, digital display, or a combination of both.

There are clamp on types, ones designed for panel mounting, plus a large number of hand-held models. Over two dozen instruments are listed, as well as many optional accessories.

This guide should be indispensable to anyone using multimeters, and is available from ITT Instruments free on request.

ITT Instruments, 346 Edinburgh Avenue, Slough, Berkshire SL1 4TU. Tel: (0753) 824160.

		A Black Bulk Space of a state of
ELMASET INSTRUMENT CASE	1.25" PANEL FUSEHOLDERS5/£1	
300x133x217mm deep£10.00 es (£2.2	O) MAINS ROCKER SWITCHES SPST 6A	16K 20K
REGULATORS	CHROMED HINGES 14.5 x 1" OPEN£1 ea	W23 or Sim 9W Sof one value sa
LM317T Plastic T0220 variable	TOK KEY SWITCH 2 POLE 3 KEYS ideal for car/home	R22 R47 1R0 1R1 3R0 15R 56R 62R 68R 120R 180R 220R 300R
LM317 Metal	RO alarms	
7812 Metal 12v 1A	12v 1.2W small wire ended 1 amps fit AUDI VW TR7 SAAE VOLVO	W24 or Sim 12W
7805/12/15/24 plastic		100R 150R 180R 200R 220R 270R 400R 620R 1KO 10K 15K
7905/12/15/24 plastic 50p 100 + 2	STEREO CASSETTE HEAD.	
CA3085 T099 Variable regulator	MONO CASS, HEAD. £1 FRASE HEAD 50	PHOTO DEVICES
LM338 5A variable	THERMAL CUT OUTS 50 77 85 120C	Slotted opto-switch OPCOA OPR815
COMPUTER ICS	THERMAL FUSE 121C 240V 15A	2N5777
Used Eproms are erased and verified	TRANSISTOR MOUNTING PADS TO-5/TO-18 £3/1000	TIL81 T018 Photo transistor
68008 Processor Ex-Equip	5 TO-3 TRANSISTOR COVERS	
27/256-30 ex-eqpt	0 STICK ON CABINET FEET 30/£1 2 PCB PINS FIT 0.1" VERO 200/£1	OPI2252 Opto isolator
2716-45 LISED	2 TO-220 micas + bushes 10/50p 100/£2	Photo diode 50p. 6/£2
1702 EPROM ex equip	TO-3 micas + bushes 20/£1	MEL12 (Photo darlington base n/c) 50p RPY58A LDR 50p ORP12 LDR 70p
2732-45 USED £2 100+61	N Kynar wire wranning wire	150-0503
2114 EX EQPT 60p 4116 EX EQPT	PTFE min screen cable 10m/£1	GREEN or VELLOW 3 or 5mm 10/01 100/08 50
6264LP158K static ram	Large heat shrink sleeving pack	ELASHING PED OR GREEN LEDS - 50-
6116-3 (TC5517AP) £1.	O CERAMIC FILTERS 6M/9M/10.7M 50p 100/£20	
4416 RAM £3.5		
	O IEC chassis plug rfi filter 10A	
SURFACE MOUNTED	Potentrometers short spindles values 2k5 10k 25k 1M 2M5 new value	
TRANSISTORS	new value	
BCW30 BCW31 BCW72 NTAV70 1s2836 min 50/type	40Khz ULTRASONIC TRANSDUCERS EX-EQPT NO	
100/€2.	O DATA £1/pr	IUNN PRESEIS
POWER TRANSISTORS	PLESSEY INVENTED TRANSFORMED 115 A 11 5V to	10R 20R 100R 200R 250R 500R 500R
2N3055H RCA House numbered	_ 240v 200VA FRICAL	2K 5K 10K 22K 50K 100K 200K 2K2 2K5 47K 500K 2M2
2SC1520 sim BF259 3/£1 100/£2	 Large Qty Available 240 to 115v step down transformers 	IC SOCKETS
TIP141, 142,£1 ea, TIP112, 125, 42B 2/1	1 1kVA£13 carr £3	6-pin 15/£1 8-pin 12/£1; 14-pin 10/£1.00; 18/20-pin 7/£1;
TIP35B £1.30 TIP35C £1.5	O DIODES & RECTIFIERS	22/24/28 pin 4/£1 40 pin 30p
SE9302 100V 10A DARL SIM TIP121	1 10/1/8	
2N3055 Ex eqpt tested 4/8	4814004/60444 2001/	INIMIMEN CAPACITURS 3/500
Plastic 3055 or 2955 equiv 50p. 100/£3 2N3773 NPN 25A 160V £1.80 10/£1	1N5401 3A 100V 10VE 1	Grey 1.5 to 6.5pF Grey larger type 2 to 25pF purple 3pF to
	DA 137 1A 400V tast recovery 100VE3	50pF Transistors 2N4427
QUARTZ HALOGEN LAMPS	BA159 1A 1000V fast recovery	Transistors 2N4427
A1/216 24v 150w	5 120v 35A stud 65p	Feed Thru Ceramic Caps 1000pF 10/£1
	0 12FLO 12A 200V small stud	SOLID STATE RELAYS NEW 10A
MISCELLANEOUS	BY127 1200 V 1.2A	050 40
D.I.L. Switches 10 Way £1 8 Way 80p. 4/5/6 Way 50	BY254 800v 3A	Zero voltage switching
180 Volt 1 watt ZENERS ALSO 12V 2016	0/21	Control voltage 8-28v DC
Minature co-axail cable RG316U	4 4 000 b - 1 d 4 d	40A 250V AC Solid State relays
Olivetti logos calculator keyboard (27) key plus 12 Dig	4.4.4001/ hand	
flourescent display on driver boad (se calculator less cas	FA 100 baid -	POLYESTER/POLYCARB
transformer and printer) £1.3 Plastic Equipment case 9x6x1.25" with front and re	0	
panels containing PCB with eprom 2764 -30 and ICS 74	_ 25A 200v bridge \$2 ea 10/648	10/303/506/803/100 19/ 63/ 10000
LS30 LS32 LS74 LS367 LM311 7805 Reg. 9 way D plug, pus	25A 400v bridge £2.50	10n/15n/22n/33/47n/68n 10mm rad
hutton switch din socket	SCDe	100/£3.50
VNIOLM 60V 1/2 50hm TO-92 mosfet	2P4M equiv C106D	1uF 250V Mullard/Siemens AX
4/£1.100/£2	0 MCR71-6 10A 600v SCR	TOUR 250V radial 10mm 100/£3
THE GEASS RECKS	1 35A 600V Stud	2μ2 160v rad 22mm
RELAY 5v 2 pole changeover looks like RS 355-741 marke STC 47WBO5T	d TICV106D.8A 400v SCR 3/£1100/£15	470n 250v AC X rated rad
OMPON DELAY 3 Swell and 25 a/a anatom Table	MEU21 Prog. unijunction 3/£1 TRIACS diacs 25p NEC Triac ACO8F 600V TO 220 NEC Triac 150L Tab TO 220 6A 400V 265	33n/47n 250v AC X rated rad 15mm
G4D-287P-RT2	TRIACS diacs 25p	Paper cap, 1uF 700V ideal for electronic ignition
MINIATURE CO-AX FREE PLUG RS 456-071 2/6	NEC Triac ACO8F 600V TO 220 5/E2 100/£30	£1.00
MINIATURE CO-AX FREE SKT RS 456-273		
2/£1.5	ACOV8FGM 800mA 400V T092 TRAC 3/£1	BEAD
STRAIN GAUGES 40 ohm Foil type polyester backed hald	Diacs4/£1	THERMISTORS
grid alloy £1.50 ea 10+ £	1 AAL225 8A 400V 5mA gate 2/£1	GLASS BEAD NTC Res @ 20°c80p
DIL REED RELAY 2 POLE n/o CONTACTS	THAL 2230D 30A 400V Isolated stud	250R 1K2 50K 220K 1M4
	CONNECTORS	
Zettler 24v 2p c/o relay 30x20x12mm sim. RS 348-649	Centronics 36way IDC plug	BEAD TANTALUM CAPS
ELECTRET MICROPHONE INSERT 50.9	Centrolles Soway IDC Skt	8 25V 47u 3V 12/£1 100/£6
MODEM LINE TRANSFORMER £1.50 1K 50	Centronics 36way plug (solder type)	2u2 20V 8/£1
Linear Hall effect IC Micro Switch no 613 SS4 sim R		MONOLOTHIC CERAMIC
304-267	D' 9-way £1; 15-way £1.50; 25-way	CAPS
£2.50 100+ £1.5		
OSCILLOSCOPE PROBE SWITCHED X1X10 £10	WIRE WOUND RESISTORS	10n 50V 2.5mm 100/£4.50
CHEAP PHONO PLUGS 100/£2 1000/£1		100n 50v
1 pole 12 way rotary switch 4/g	R10 0R15 0R22 2R0 4R7 5R0 5R6 8R2 10R 12R 15R 18R 20R	10N 50V axial Shortleads 100/£3 10N 50V 100/£3
AUDIO ICS LM380 LM386	22R 27R 33R 36R 47R 56R 62R 91R 100R 120R 180R 390R 430R 560R 680R 820R 910R 1K2 1K5 1K8 2K7 3K3 3K0 5K0	100N 50V dil package 0.3" rad 100/£10
COAX PLUGS nice ones 4/£	10K	10N 50V dil package 0.3" and CAUSO
4 x 4 MEMBRANE KEYBOARD £1.5	R05 (50 milii-ohm) 1% 3W 4 for £1	£35/1k
15.000uF 40V SPRAGUE 36D	W22 or Sim 6W	
INDUCTOR 20uH 1.5A 5/E	R47 R62 1R0 1R5 1R8 3R3 6R8 9R1 10R 12R 20R 24R 27R 33R	STEPPER MOTOR 4 PHASE 2 9v
NEW BT PLUG - LEAD £1.5	51R 56R 62R 68R 100R 120R 180R 220R 270R 390R 560R	WINDINGS
	620R 910R 1K0 1K2 1K5 1K8 2K7 3K3 3K9 4K7 8K2 10K 15K	£3.50

ı	1.25" PANEL FUSEHOLDERS
	MAINS ROCKER SWITCHES SPST 6A 5/£1
,	MAINS HUCKER SWITCHES SPST 6A
	CHROMED HINGES 14.5 x 1" OPEN£1 ea
	CHROMED HINGES 14.5 x 1" OPEN
	alarms£3
•	12v 1.2W small wire ended 1 amps fit AUDI VW TR7 SAAB
)	124 1.54 Small wire ended I amps lit AUDI VW 1H/ SAAB
	VOLVO10/£1
	12V MES LAMPS
•	STEREO CASSETTE HEAD. £2
	MONO CASS. HEAD. £1 ERASE HEAD 500
,	THE COURSE HEAD SUP
	THERMAL CUT OUTS 50 77 85 120C £1 ea
	THERMAL FUSE 121C 240V 15A
	TRANSISTOR MOUNTING PADS TO-5/TO-18 £3/1000
	TO-3 TRANSISTOR COVERS
'	CTICK ON CABINET SECT
	STICK ON CABINET FEET 30/£1
	PCB PINS FIT 0.1" VERO
	TO-220 micas + bushes
	TO-3 micas + bushes
	Kynar wire wrapping wire 202 £1
•	Care and the wrapping wire
•	PTFE min screen cable10m/£1
	Large heat shrink sleeving pack
	CERAMIC FILTERS 6M/9M/10 7M 50n 100/520
	TOKIN MAINS RFI FILTER 250v 15A
	IEC chassis plug rfi filter 10A \$3
	EC chassis plug in litter IOA
	Potentiometers short spindles values 2k5 10k 25k 1M 2M5
	new value
	500k lin 500k log 4/£1
	40Kbs III TOACONIC TOATION COME
	40Khz ULTRASONIC TRANSDUCERS EX-EQPT NO
	DATA £1/pr
	PLESSEY INVERTER TRANSFORMER 11.5-0-11.5V to
	240v 200V A
	Large Qty Available 240 to 115v step down transformers
	Large City Available 240 to 115v step down transformers
	1kVA£13 carr £3
	DIODES & RECTIFIERS
	DIODES & RECTIFIERS
	1N4148 100/£1.50
	1N4004/SD4 1A 300V
	1N5401 3A 100V 10VE1
	10/E1
	BA157 1A 400V fast recovery
	BA159 1A 1000V fast recovery
	120v 35A stud
	12FLO 12A 200V small stud
	12FLO 12A 200V Small Stud
	BY127 1200V 1.2A 10/£1
	BY127 1200V 1.2A 10/£1 BY254 800v 3A 8/£1
	BY254 800v 3A
	BY254 800v 3A
	BY254 800v 3A 8/£1 BY255 1300v 3A 6/£1 VM88 800mA 100DIL b/REC 8/£1
	BY254 800v 3A
	BY254 800v 3A. 8/£1 BY255 1300v 3A. 6/£1 VM88 800mA 100DIL b/REC By61 4A 800v bridge rectifier 4/£1 4A 100v bridge 3/£1
	BY254 800v 3A. 8/£1 BY255 1300v 3A. 6/£1 VM88 800mA 100DIL b/REC By61 4A 800v bridge rectifier 4/£1 4A 100v bridge 3/£1
	BY254 800v 3A. 8/£1 BY255 1300v 3A. 6/£1 VM88 800mA 100DIL b/REC B/£1 1A 800v bridge rectifier 4/£1 4A 100v bridge 3/£1 6A 100v bridge 50p
	BY254 800V 3A. 8/£1 BY255 1300V 3A. 6/£1 VM88 800mA 100DIL b/REC 59£1 1A 800V bridge rectifier. 4/£1 4A 100V bridge 3/£1 6A 100V bridge 50p 10A 200V bridge \$1.50
	BY254 800v 3A. 8/£1 BY255 1300v 3A. 6/£1 VM88 800mA 100DIL b/REC 5/£1 1A 800v bridge rectifier 4/£1 4A 100V bridge 50p 10A 200v bridge 50p 10A 200v bridge 21.50
	BY254 800v 3A. 8/£1 BY255 1300v 3A. 6/£1 VM88 800mA 100DIL b/REC 5/£1 1A 800v bridge rectifier 4/£1 4A 100V bridge 50p 10A 200v bridge 50p 10A 200v bridge 21.50
	BY254 800v 3A. 8/£1 BY255 1300v 3A. 6/£1 VM88 800mA 100DIL b/REC 5/£1 1A 800v bridge rectifier 4/£1 4A 100V bridge 50p 10A 200v bridge 50p 10A 200v bridge 2 10. 5/£1 25A 400v bridge £2.50. 10/£18
	BY254 800v 3A. 8/£1 BY255 1300v 3A. 6/£1 BY255 1300v 3A. 6/£1 VM88 800mA 100DIL b/REC 5/£1 1A 800v bridge rectifier 4/£1 4A 100V bridge 50p 10A 200v bridge 50p 10A 200v bridge 21 50 25A 200v bridge £2.50 10/£18 25CRS
	BY254 800V 3A
	BY254 800v 3A. 8/£1 BY255 1300v 3A. 6/£1 VM88 800mA 100DIL b/REC 5/£1 1A 800v bridge rectifier 4/£1 4A 100V bridge 50p 10A 200v bridge 51.50 25A 200v bridge £2 ea. 10/£18 25A 400v bridge £2.50 10/£22 SCRS 2P4M equiv C106D 3/£1 100/£20 MCR71-6 10A 600v SCR £1
	BY254 800V 3A
	BY254 800V 3A
	BY254 800V 3A. 8/£1 BY255 1300V 3A. 6/£1 VM88 800mA 100DIL b/REC 5/£1 1A 800V bridge rectifier 4/£1 A 100V bridge 500 D10A 200V bridge 500 D10A 200V bridge 2£ ea 10/£18 25A 200V bridge £2 ea 10/£18 Z5A 400V bridge £2.50 10/£22 SCRS 2P4M equiv C106D 3/£1 100V£20 MCR71-6 10A 600V SCR 5/£1 TICV106D 8A 400V SCR 3/£1 100V£21
	BY254 800V 3A. 8/£1 BY255 1300V 3A. 6/£1 VM88 800mA 100DIL b/REC 5/£1 1A 800V bridge rectifier 4/£1 A 100V bridge 500 D10A 200V bridge 500 D10A 200V bridge 61.50 SCRS SCRS 2P4M equiv C106D 3/£1 100V£20 MCR71-6 10A 600V SCR 3/£1 MEU21 Prog. unijunction 3/£1 MEU21 Prog. unijunction 3/£1
	BY254 800V 3A. 8/£1 BY255 1300V 3A. 6/£1 1A 800V bridge rectifier. 4/£1 1A 800V bridge rectifier. 4/£1 4A 100V bridge. 30£1 6A 100V bridge. 50£0 10A 200V bridge £2 ea. 10/£18 25A 400V bridge £2 ea. 10/£18 25A 400V bridge £2.50. 10/£22 SCRS 2P4M equiv C106D 3/£1 100V£20 MCR71-6 10A 600V SCR £1 TICV106D .8A 400V SCR 3/£1 100V£15 MEU21 Prog. unijunction 3/£1
	BY254 800V 3A. 8/£1 BY255 1300V 3A. 6/£1 1A 800V bridge rectifier. 4/£1 1A 800V bridge rectifier. 4/£1 4A 100V bridge. 30£1 6A 100V bridge. 50£0 10A 200V bridge £2 ea. 10/£18 25A 400V bridge £2 ea. 10/£18 25A 400V bridge £2.50. 10/£22 SCRS 2P4M equiv C106D 3/£1 100V£20 MCR71-6 10A 600V SCR £1 TICV106D .8A 400V SCR 3/£1 100V£15 MEU21 Prog. unijunction 3/£1
	BY254 800V 3A
	BY254 800V 3A. 8/£1 BY255 1300V 3A. 6/£1 VM88 800MA 100DIL b/REC 5/£1 1A 800V bridge rectifier 4/£1 1A 800V bridge 9 3/£1 1A 800V bridge 9 50p 10A 200V bridge 12 ea 10/£18 25A 200V bridge £2 ea 10/£18 25A 400V bridge £2 ea 10/£18 25A 400V bridge £2 ea 10/£18 25A 400V bridge £2 ea 10/£22 THIST SCR SUMMERT STANDER SCR 3/£1 10 10 10 10 10 10 10 10 10 10 10 10 10 1
	BY254 800V 3A. 8/£1 BY255 1300V 3A. 6/£1 VM88 800mA 100DIL b/REC 5/£1 1A 800V bridge rectifier 4/£1 A 100V bridge 500V bridge
	BY254 800V 3A. 8/£1 BY255 1300V 3A. 6/£1 VM88 800mA 100DIL b/REC 5/£1 1A 800V bridge rectifier 4/£1 A 100V bridge 500V bridge
	BY254 800V 3A. 8/£1 BY255 1300V 3A. 6/£1 VM88 800mA 100DIL b/REC 5/£1 1A 800V bridge rectifier 4/£1 4A 100V bridge 50p 10A 200V bridge £1.50 25A 200V bridge £2 ea. 10/£18 25A 400V bridge £2.50 10/£22 SCRS 2PAM equiv C106D 3/£1 100V£20 MCR71-6 10A 600V SCR £1 35A 600V stud £2 TICV106D .8A 400V SCR 3/£1 100V£15 MEU21 Prog. unijunction 3/£1 TRIACS diaCS 25p NEC Triac ACOBF 600V TO 220 5/£2 100/£30 NEC Triac 150L Tab TO220 6A 400V 2/£1 ACOV8FGM 800MA 400V TO92 TRAC 3/£1 Diacs 4/£1
	BY254 800V 3A. 8/£1 BY255 1300V 3A. 6/£1 BY255 1300V 3A. 6/£1 1A 800V bridge rectifier 4/£1 1A 800V bridge rectifier 3/£1 4A 100V bridge 50p 10A 200V bridge £1.50 25A 200V bridge £2 ea 10/£18 25A 200V bridge £2 ea 10/£18 25A 400V bridge £2.50. 10/£22 SCRS 2PAM equiv C106D 3/£1 100V£20 MCR71-6 10A 600V SCR £1 TICV106D 8A 400V SCR 3/£1 100V£15 MEU21 Prog. unijunction 3/£1 TRIACS diaCS 25p NEC Triac ACO8F 600V TO 220 5/£2 100/£30 NEC Triac 150L Tab TO 220 6A 400V 2/£1 ACOV8FGM 800MA 400V TO92 TRAC 3/£1 Diacs 4/£1 TICV158
	BY254 800V 3A. 8/£1 BY255 1300V 3A. 6/£1 VM88 800mA 100DIL b/REC 5/£1 1A 800V bridge rectifier 4/£1 4A 100V bridge 50p 10A 200V bridge £1.50 25A 200V bridge £2 ea. 10/£18 25A 400V bridge £2.50 10/£22 SCRS 2PAM equiv C106D 3/£1 100V£20 MCR71-6 10A 600V SCR £1 35A 600V stud £2 TICV106D .8A 400V SCR 3/£1 100V£15 MEU21 Prog. unijunction 3/£1 TRIACS diaCS 25p NEC Triac ACOBF 600V TO 220 5/£2 100/£30 NEC Triac 150L Tab TO220 6A 400V 2/£1 ACOV8FGM 800MA 400V TO92 TRAC 3/£1 Diacs 4/£1
	BY254 800V 3A. 8/£1 BY255 1300V 3A. 6/£1 BY255 1300V 3A. 6/£1 1A 800V bridge rectifier 4/£1 1A 800V bridge rectifier 50 1A 100V bridge 50 1DA 200V bridge £1.50 25A 200V bridge £2 ea 10/£18 25A 200V bridge £2 ea 10/£18 25A 400V bridge £2.50. 10/£22 SCRS 2PAM equiv C106D 3/£1 100V£20 MCR71-6 10A 600V SCR £1 TICV106D .8A 400V SCR 3/£1 MEU21 Prog. unijunction 3/£1 TRIACS 61 NEC Triac ACOBF 600V TO 220 5/£2 100/£35 NEC Triac 150L Tab TO 220 6A 400V 2/£1 ACOV8FGM 800mA 400V TO92 TRAC 3/£1 Diacs 4/£1 TXAL225 8A 400V 5mA gate 2/£1 100/£35 TRAL 2230D 30A 400V isolated stud £4 each
	BY254 800V 3A. 8/£1 BY255 1300V 3A. 6/£1 VM88 800mA 100DIL b/REC 5/£1 1A 800V bridge rectifier 4/£1 1A 100V bridge 5/£1 1A 100V bridge 5/£1 1A 100V bridge 6/£1 1A 100V bridge 7/£1 1A 200V bridge 6/£1 1A 200V bridge 7/£1 1A 200V bridge 7/£1 1A 200V bridge 6/£1 1A 200V bridge 6/£1 1A 200V bridge 7/£1 1A 200
	BY254 800V 3A
	BY254 800V 3A
	BY254 800V 3A. 8/£1 BY255 1300V 3A. 6/£1 VM88 800mA 100DIL b/REC 5/£1 1A 800V bridge rectifier 4/£1 1A 800V bridge rectifier 5/£1 1A 100V bridge 5/£1 1A 100V bridge 5/£1 1A 200V bridge 6/£1 1A 200V bridge 6/£1 1A 200V bridge 1A 10V£18 25A 200V bridge 1A 10V£20 MCR71-6 10A 600V SCR 3/£1 1CV106D 8A 400V SCR 3/£1 1CV106D 8A 400V SCR 3/£1 1EV11 Prog. unijunction 3/£1 TRIACS 6/EN 10V£18 MEC 1A 10V
	BY254 800V 3A
	BY254 800V 3A
	BY254 800V 3A. 8/£1 BY255 1300V 3A. 6/£1 BY255 1300V 3A. 6/£1 1A 800V bridge rectifier. 4/£1 4A 100V bridge . 3/£1 4A 100V bridge . 50p 10A 200V bridge . £1.50 25A 200V bridge £2 ea. 10/£18 25A 400V bridge £2 ea. 10/£18 25A 400V bridge £2.50. 10/£22 SCRS 2P4M equiv C106D 3/£1 100V£20 MCR71-6 10A 600V SCR £1 TCV106D .8A 400V SCR 3/£1 100V£15 MEU21 Prog. unijunction 3/£1 TRIACS diaCs 25p NEC Triac ACOBF 600V TO 220 NEC Triac 150L Tab TO 220 6A 400V 2/£1 ACOVBFGM 800MA 400V TO92 TRAC 3/£1 TXAL 225 8A 400V 5mA gate 2/£1 100/£35 TRAL 2230D 30A 400V isolated stud £4 each CONNECT TOS Centronics 36way IDC plug £4 10 £3.50 Centronics 36way IDC skt £4 CUSED Centronics 36way IDC skt £4 USED Centronics 36way IDC skt £5 D'9-way £1; 15-way £1:50; 25-way £2
	BY254 800V 3A. 8/£1 BY255 1300V 3A. 6/£1 BY255 1300V 3A. 6/£1 1A 800V bridge rectifier 4/£1 1A 800V bridge rectifier 50 1A 100V bridge 50 1D 10V bridge 50 1D 10V bridge 61.50 2SA 200V bridge £2 ea 10/£18 2SA 200V bridge £2 ea 10/£18 2SA 400V bridge £2.50. 10/£22 SCRS 2PAM equiv C106D 3/£1 100V£20 MCR71-6 10A 600V SCR 61 1CV 106D 8A 400V SCR 3/£1 100V£15 MEU21 Prog. unijunction 3/£1 TRIACS 61 NEC Triac ACOBF 600V TO 220 5/£2 100/£30 NEC Triac 150L Tab TO 220 6A 400V 2/£1 ACOV8FGM 800mA 400V TO92 TRAC 3/£1 Diacs 4/£1 TXAL 225 8A 400V 5mA gate 2/£1 100/£35 TRAL 2230D 30A 400V isolated stud £4 each CONNECTORS Centronics 36way IDC plug £4 10+£3.50 Centronics 36way IDC plug £4 0+£3.50 Centronics 36way IDC plug £4 0+£3.50 Centronics 36way Dlug (solder type) £40 USED Centronics 36wy plug (solder type) £40 USED Centronics 36way plug (solder type) £40
	BY254 800V 3A. 8/£1 BY255 1300V 3A. 6/£1 BY255 1300V 3A. 6/£1 1A 800V bridge rectifier 4/£1 1A 800V bridge rectifier 50 1A 100V bridge 50 1D 10V bridge 50 1D 10V bridge 61.50 2SA 200V bridge £2 ea 10/£18 2SA 200V bridge £2 ea 10/£18 2SA 400V bridge £2.50. 10/£22 SCRS 2PAM equiv C106D 3/£1 100V£20 MCR71-6 10A 600V SCR 61 1CV 106D 8A 400V SCR 3/£1 100V£15 MEU21 Prog. unijunction 3/£1 TRIACS 61 NEC Triac ACOBF 600V TO 220 5/£2 100/£30 NEC Triac 150L Tab TO 220 6A 400V 2/£1 ACOV8FGM 800mA 400V TO92 TRAC 3/£1 Diacs 4/£1 TXAL 225 8A 400V 5mA gate 2/£1 100/£35 TRAL 2230D 30A 400V isolated stud £4 each CONNECTORS Centronics 36way IDC plug £4 10+£3.50 Centronics 36way IDC plug £4 0+£3.50 Centronics 36way IDC plug £4 0+£3.50 Centronics 36way Dlug (solder type) £40 USED Centronics 36wy plug (solder type) £40 USED Centronics 36way plug (solder type) £40
	BY254 800V 3A. 8/£1 BY255 1300V 3A. 6/£1 VM88 800mA 100DIL b/REC 5/£1 1A 800V bridge rectifier 4/£1 1A 800V bridge rectifier 5/£1 1A 100V bridge 5/£1 1A 100V bridge 5/£1 1A 200V bridge 6/£1 1A 200V bridge 6/£1 1A 200V bridge 12 ea 10/£18 25A 25D MCR71-6 10A 600V SCR 3/£1 25A 25D MCR71-6 10A 600V SCR 3/£1 25A 25D MCR71-6 150L Tab TO 220 6A 400V 27£1 28C 25D MCR71-6 150L Tab TO 220 6A 400V 27£1 28C 25D MCR71-6 150L Tab TO 220 6A 400V 27£1 28C 25D MCR71-6 150L Tab TO 220 6A 400V 27£1 28C 25D MCR71-6 100/£35 28C 25D MCR71-6 100/£
	BY254 800V 3A. 8/£1 BY255 1300V 3A. 6/£1 VM88 800mA 100DIL b/REC 5/£1 1A 800V bridge rectifier 4/£1 1A 100V bridge 5/£1 1A 100V bridge 5/£1 1A 100V bridge 5/£1 1A 100V bridge 6/£1 1A 100V bridge 6/£1 1A 100V bridge 7/£1 1A 10V bridge 7/£1 1A 10V bridge 7/£1 1A 10V bridge 7/£1 1A 10V bridge 1A 10
	BY254 800V 3A.
	BY254 800V 3A.
	BY254 800V 3A. 8/£1 BY255 1300V 3A. 6/£1 VM88 800mA 100DIL b/REC 5/£1 1A 800V bridge rectifier 4/£1 1A 100V bridge 5/£1 1A 100V bridge 5/£1 1A 100V bridge 5/£1 1A 100V bridge 6/£1 1A 100V bridge 6/£1 1A 100V bridge 7/£1 1A 10V bridge 7/£1 1A 10V bridge 7/£1 1A 10V bridge 7/£1 1A 10V bridge 1A 10

E1	16K 20K	
		13
ne 23	390R 680R 1K0 1K5 5K1 10K	
AB E1	W24 or Sim 12W	12
1	100R 150R 180R 200R 220R 270R 400R 620R 1KO 10K 15K	82H
2 0p	PHOTO DEVICES	
a	Slotted opto-switch OPCOA OPB815	.30
100	2N5777 50pc	enly £1
21	TIL38 Infra red LED	/£1
1	Photo diode 50p6	/£2
1	MEL12 (Photo darlington base n/c)RPY58A LDR 50p ORP12 LDR	50p
1	LEDs RED 3mm or 5mm 12/61	/cal
1 2	GREEN or YELLOW 3 or 5mm 10/£1 100/£6 FLASHING RED OR GREEN LED 5mm 50p 100/4	.50
3	SUB MIN PRESETS	
3	HORIZONTAL	
15	1K 4K7 10K 22K 47K 1M 10M15/£1 100	/£5
1	MULTI	
O pr	TURN PRESETS	
to 3)	10R 20R 100R 200R 250R 500R	Юр
rs	IC SOCKETS	
3	6-pin 15/£1 8-pin 12/£1; 14-pin 10/£1.00; 18/20-pin 7/£1; 22/24/28 pin 4/£1 40 pin 30p	
0		.
3	Grey 1.5 to 6.5pF Grey larger type 2 to 25pF purple 3pf	P
3	50pF Transistors 2N4427	- 1
4 P	Feed Thru Ceramic Caps 1000pF 10	C1
5	SOLID STATE RELAYS NEW 10	_
5 1	250v AC	_
1 1 1	250v AC Zero voltage switching	A
5 1 1 1 1 1 1	250v AC Zero voltage switching Control voltage 8-28v DC	A
5 1 1 1 1 1 1 1	250v AC Zero voltage switching Control voltage 8-28v DC	A
5 1 1 1 1 1 P 0	250v AC Zero voltage switching Control voltage 8-28v DC	50 18
5 1 1 1 1 1 1 P 0 8	250v AC Zero voltage switching Control voltage 8-28v DC	50 18
5 1 1 1 1 1 1 1 1 0 8 2	250v AC Zero voltage switching Control voltage 8-28v DC. 40A 250V AC Solid State relays. POLYESTER/POLYCARB CAPS 1n/3n3/5n6/8n2/10n 1% 63v 10mm. 10n/15n/22n/33/47n/68n 10mm rad	50 18 56
5 1 1 1 1 1 1 1 1 0 8 2	250 v AC Zero voltage switching Control voltage 8-28 v DC	50 18 56 50 28
5 1 1 1 1 1 1 1 1 1 P 0 8 2 0 1 2	250 v AC Zero voltage switching Control voltage 8-28 v DC. 40A 250 v AC Solid State relays. POLYESTER/POLYCARB CAPS 1n/3n3/5n6/8n2/10n 1% 63v 10mm	50 18 56 50 £8
5 1 1 1 1 1 1 1 P 0 8 2 0 1 2 5	250 v AC Zero voltage switching Control voltage 8-28v DC	50 18 50 26 50 28
5 1 1 1 1 1 1 1 P 0 8 2 0 1 2 5 1 P	250 v AC Zero voltage switching Control voltage 8-28 v DC. 40A 250 v AC Solid State relays. POLYESTER/POLYCARB CAPS 1n/3n3/5n6/8n2/10n 1% 63v 10mm	50 18 50 26 50 28
5 1 1 1 1 1 1 1 P 0 8 2 0 1 2 5 1 P 0	250 v AC Zero voltage switching Control voltage 8-28 v DC	50 18 50 18 50 58 50 58 10 61
5 1 1 1 1 1 1 P 0 8 2 0 1 2 5 1 P 0 1 1	250 v AC Zero voltage switching Control voltage 8-28 v DC. £2 40A 250V AC Solid State relays. £ POLYESTER/POLYCARB CAPS 10/313/5n6/8n2/10n 1% 63v 10mm 100/ε3 10F 250V Mullard/Siemens AX 10/ε1 100/ 100N 250V radial 10mm 100/ε3 2μ2 166V rad 22mm 100/ε 470n 250V AC X rated rad 15mm 10/ε1 1μ600V Mixed dielectric 50p Paper cap, 1μF 700V ideal for electronic ignition £1. BEAD	50 18 50 18 50 58 50 58 10 61
5 1 1 1 1 1 1 1 P 0 8 2 0 1 2 5 1 P 10 1 1 1 5	250 v AC Zero voltage switching Control voltage 8-28v DC	50 18 50 18 50 £8 10 £1 00 en
5 1 1 1 1 1 1 1 P 0 8 2 0 1 2 5 1 P 10 1 1 1 5	250 v AC Zero voltage switching Control voltage 8-28 v DC. £2 40A 250V AC Solid State relays. £ POLYESTER/POLYCARB CAPS 10/313/5n6/8n2/10n 1% 63v 10mm 100/ε3 10F 250V Mullard/Siemens AX 10/ε1 100/ 100N 250V radial 10mm 100/ε3 2μ2 166V rad 22mm 100/ε 470n 250V AC X rated rad 15mm 10/ε1 1μ600V Mixed dielectric 50p Paper cap, 1μF 700V ideal for electronic ignition £1. BEAD	50 18 50 18 50 £8 10 £1 00 en
5111111P082 01251 P011115h	250v AC Zero voltage switching Control voltage 8-28v DC	50 18 50 18 50 £8 10 61 00 00 00
5111111P082 01251 P01115h 04	250 v AC Zero voltage switching Control voltage 8-28v DC	50 18 50 18 50 28 10 21 000 98
5111111P082 01251 P011115h 0403	Z50 v AC Zero voltage switching Control voltage 8-28 v DC. £2, 40A 250V AC Solid State relays. £3, 40A 250V AC Solid State relays. £3, 40A 250V AC Solid State relays. £4, 40A 250V AC Solid State relays. 100M 100/150/22n/33/47n/68n 10mm rad 100/£3. 100	50 18 50 18 50 28 10 21 000 98
5111111P082 01251 P011115h 0403	250 v AC Zero voltage switching Control voltage 8-28v DC	50 18 50 18 50 28 10 00 68 00 00 00 00
5 1 1 1 1 1 1 1 P 0 8 2 0 1 2 5 1 P 0 1 1 1 5 h 0 4 0 3 2	250 v AC Zero voltage switching Control voltage 8-28v DC	50 18 50 18 50 28 10 00 00 00 00 00 00
5 1 1 1 1 1 1 P 0 8 2 0 1 2 5 1 P 0 1 1 1 5 h 0 4 0 3 2 1	Z50 v AC Zero voltage switching Control voltage 8-28 v DC. £2, 40A 250 v AC Solid State relays. £3, 40A 250 v AC Solid State relays. £3, 40A 250 v AC Solid State relays. £4, 40A 250 v AC Solid State relays. £4, 40A 250 v AC Solid State relays. 100/£3. 100/£4	50 18 50 18 50 26 50 28 10 00 98 00 00 00 00 00 00 00 00 00 00 00 00 00
5 1 1 1 1 1 1	250 v AC Zero voltage switching Control voltage 8-28v DC	50 18 50 18 50 50 50 61 61 60 60 60 60 60 60 60 60 60 60 60 60 60

520R 910R 1K0 1K2 1K5 1K8 2K7 3K3 3K9 4K7 8K2 10K 15K £3.50.

MAIL ORDER ONLY P.o. Box 634

Bishops Stortford, Herts, CM23 2RX

TELEPHONE: 0279 505543

MIN CASH ORDER £3.00 OFFICIAL ORDERS WELCOME UNIVERSITIES COLLEGES SCHOOLS GOVT DEPARTMENTS MIN. ACCOUNT ORDER £10.00

> P&P AS SHOWN IN BRACKETS (HEAVY ITEMS) 65p OTHERWISE (LIGHT ITEMS)

ADD 15% VAT TO TOTAL ECTRONIC COMPONENTS BOUGHT FOR CASH



On these pages we present details of interesting contacts from clubs and individuals. We would be happy to receive any similar items from readers

Errata

In the article 'A Combined Morse and RTTY Decoder for the ZX Spectrum', in our June '87 issue, Figure 1 is incorrect. Pin 8, not Pin 9 should be connected to V+. This error also occurs in the original article of June '86. The IC operates satisfactorily when attached to certain boards, which suggests that the internal architecture of the XR2211 is not the same for all manu-Consequently, facturers. depending on the source of supply, the decoder as drawn may or may not work.

BARTG discussions

The annual general meeting of the British Amateur Radio Teleprinter Group (BARTG) is to be held on Saturday, November 7th at 2pm in the Churchill Room. London House, Mecklenburgh Square, London WC1. All members are invited.

One issue to be discussed is an increase in membership fees for next year: 1987 subs remain at £7 for UK members, £10 for Europe and £16 for overseas airmail until the end of the year, and BARTG say that it's still not too late to join! For further details, con-Pat Beedie tact Mrs GW6MOJ. 'Ffvnnonlas'. Salem, Llandeilo, Dyfed SA19

DX techniques

Wimbledon and District Amateur Radio Society is holding a talk on DX techniques, given by Nigel Cawthorne G3TXF, to take place on October 30th. All W&DARS meetings are held on the second and last Fridays of each month at 7.30pm in St Andrew's Church Hall, Herbert Road, Wimbledon, London SW19.

The Sheffield Award

The Sheffield Amateur Radio Club is reinstating the Sheffield Award, piloted in the mid '70s. The award is available to both licensed transmitting amateurs and SW listeners.

The award is given for one of the following:

In the UK, establishing twoway contact with thirty Sheffield stations. SWLs should log the same number, but must include in their log extract the calls of the stations being worked by the Sheffield operator.

Stations in Europe but outside the UK must make twoway contact with ten Sheffield stations. SWLs should follow the above procedure.

Stations outside Europe should establish two-way contact with ten Sheffield stations. SWLs should follow the rules outlined in the UK section. A Sheffield station is defined as being one within the Metropolitan District boundary.

Bonus points are given for working club members - they count as two contacts - and a contact with an SARC organised special event station scores as five contacts.

A microwave section is also included, and an award given for any station who has worked five Sheffield stations on the bands from 1.3GHz up.

A copy of the relevant log entries, examined and certified accurate by a local amateur, and dated and signed by both operator and witnessing amateur, the should be sent to SARC Awards, c/o G3PHO, 146 Springvale Road, Sheffield S6 3NU, enclosing £1 or the equivalent of £1.50 in IRCs if overseas.

Club meetings are held every Monday at 8pm in the Firth Park Pavilion, Sheffield. Tuition for Morse and the RAE

October 12th.

70cm contest

A 70cm contest is being held by the Dunstable Downs Radio Club on October 3rd and 4th. Later in the month, the meeting on October 16th will be concerned with satellite TV equipment, and at the end of the month, on October 30th, a junk sale is being held. Perhaps the ideal place to find the spare parts for your satellite TV equipment?

Meetings are held every Friday at 8pm, at Chews House, 77 High Street South, Dunstable, Beds. For more information, contact Tony G0COQ on (0582) 508259.

Worthing workshops

The Worthing and District Amateur Radio Club holds its AGM on October 7th. The club's recently introduced workshop evenings have proved to be a great success, covering subjects such as capacitors, resistors, inductors and even valves.

All details of forthcoming events can be obtained from G4GPX QTHR, on Lancing 753893.

Chelmsford nets

The Chelmsford Amateur Radio Society is also holding its AGM in October - it must be a good month for such meetings. It will take place on October 6th, and the club members will presumably have recovered by then from their DF hunt, which was held in July, for two ingeniously hidden stations (one of which was only found with help after dark).

The club holds a 2 metre FM net beginning at 7.45pm on Tuesdays, on 145.255MHz, and a 10 metre SSB net on 28,325MHz, starting at 8.30pm. Meetings are held at the Marconi College in Arbour Lane.

For more information about club events please contact Roy G3PMX or Ela G6HKM on (0245) 360545.

Wartime radio

Fareham and District ARC is going back in time for its meeting on October 21st. G3AUV is giving a talk on his wartime experiences in the Radio Security Service, for those with a touch of nostalgia for the past.

G4JEV will be talking about

Dun Laoire Festival

A special event station was set up during the recent Dun Laoire Summer Festival by members of Wicklow Amateur Radio Club and South Dublin Radio Club. The station was located at Leopardstown Racecourse for the festival opening ceremonies by EEC commissioner Mr Sutherland.

A link was set up with Holyhead Festival Station, from which the Lord Mayor sent best wishes to his counterparts at Dun Laoire on the twinning of the two festivals.

The Dun Laoire station used the callsign El2HAD. while the Holyhead and District Amateur Radio Society operated GB2HAD.



the TM1000 ATU on October 7th. Both of these talks will be given at the club's regular meeting place, Portchester Community Centre, Westlands Grove, Portchester, Hants at 7.30pm. A Morse class is also held from 6.30pm.

For details contact the club secretary, G3CCB, on Fareham 288139.

Surplus sale

For those in search of a bargain, the Farnborough and District Radio Society is holding a surplus equipment sale on October 28th. Club meetings are at 7.30pm for 8pm at the Railway Enthusiast Club, Howley Lane, Farnborough. To find out more contact the club secretary, Tim, on Camberley 29231.

Eisteddfod events

Instead of bursting into song, Newport Amateur Radio Society is preparing for the Royal Welsh National Eisteddfod by giving awards for contacting the club callsign, GB2EC.

Club members will hold GB2EC on a monthly rota from October until the Eisteddfod begins in July '88, a total of ten stations. GB2EC will be active on HF and VHF. All contacts will receive a QSL card. The GW4EZW club callsign will qualify for one contact only.

For further information contact NARS via Box 33, Newport.

Construction competition

Bury Radio Society is holding a construction competition on October 13th, judged by George Dobbs G3RJV. Those who would like to enter should contact M Jamil G1VQE, the club publicity officer.

The club meets every Tuesday at the Mosses Youth and Community Centre, Cecil Street, Bury.

PASCAL at Bumham

Burnham Beeches Radio Club has two main events this month: a surplus equipment sale on October 5th and a talk on PASCAL by Tony Watson on October 19th.

The BBRC meets at the Haymill Youth and Community Centre, Burnham Lane, Slough at 8pm on the first and third Mondays of the month.

Club contact is Eileen Chislett G6EIL, on Maidenhead 25720.

Video night

Bath and District ARC is holding a video night on October 14th and a constructor's competition on October 28th.

Club meetings are held at the Englishcombe Inn, Englishcombe Lane, Bath on Wednesdays at 8pm. Club contact is H Welchman G6EIY, on Bath 28010 daytimes and Bath 318128 evenings.

Knotty, knotty...

Felixstowe and District ARC is a bit tied up on October 5th, with a lecture on knot tying for the radio amateur. If you are at a loose end, this could be just the thing for you...

Later in the month, on the 19th, the club is holding a social

All club meetings take place at 8pm in the Scout Hut, Bath Road, Felixstowe, unless otherwise specified. Further details are available from Paul Whiting G4YQC on (0473) 642595, daytime only.

No ASTRID at AMSAT

In Alan Pickard's article in the August issue, An Introduction to Communications Satellites, AMSAT-UK was listed as a supplier of the ASTRID system. This information is incorrect, however, and we apologise to AMSAT-UK for any inconvenience caused by this error.

Further information on the ASTRID system can, in fact, be obtained from Steve Webb of SRW Communications, on (0653) 697513.

CW CARS

The Coventry Amateur Radio Society is holding two Morse tuition evenings, including time on the air, on October 9th and 23rd. The 16th is a quiz night, so now is the time to start polishing up your radio knowledge.

On the 30th the club is planning a direction finding game indoors, presumably with the unreliable British climate in mind

The club usually meets every Friday at 8pm, the venue being Baden Powell

Notes from the Past

Comments made in 1953 on the future of transistors

When that mighty midget, the transistor, was first announced in 1948, many constructors began to look forward to a real breakaway in contemporary radio design. With the big American corporations eagerly competing to put it into harness few guessed that today, five years later, transistors would still be beyond our practical experience. For us they are 'just around the corner' and it seems it will be a year or two yet before we can use them in our circuitry.

It is doubtful that, even in its perfected form, the transistor will supersede the thermionic valve. There are a lot of jobs the germanium wonder cannot do, for the uses of the valve have now become legion. Even in its present state of development there are many production snags to be ironed out before the manufacture of transistors on a large scale can be achieved, and defence and national services rightly have priority. Germanium itself is plentiful enough but its refinement to a meticulous degree of purity has to be made before it is fit for use. Then impurities have to be introduced, with equally meticulous care!

Possibilities

The lack of access by British constructors has given rise to some doubt whether the transistor is all that it is cracked up to be. Early reports are invariably over-enthusiastic. Most of the apparatus described which incorporates them has come from American sources. and over there they are still in short supply and very expensive. The general Impression in Europe is that, as a substitute for the valve, they are not yet the valve's equal, and this seems (at present) to fairly summarise the position. Thus interest in them is not so great as it might be if the transistor was as revolutionary as the early enthusiasts claimed. It is natural that constructors should ask themselves: 'Why pay a high price for a substitute of doubtful efficency?'

House, 121 St Nicholas Street, Radford, Coventry. The club secretary is Bill Hahn G3UOL, who can be contacted on (0203) 414684.

Irish races

The fund raising committee of the Irish Radio Transmitters Society is looking for members to get sponsorship for the society's Race Night, in the form of advertisements

in the book which will form the race card.

Admission to the evening is £1.00, which includes the race card and light refreshments. Bar facilities will also be available.

Subscriptions and details of advertisements should be sent to Tony EI6EW, PO Box 462, Dublin 9. All cheques should be made payable to the IRTS.

SHORT WAVE NEWS FOR DX LISTENERS

By Frank A Baldwin

All times in UTC, bold figures indicate the frequency in kHz



Quecha is one of a linguistic family of West South America whose member languages are spoken in Bolivia, Ecuador, Peru and North West Argentina. The official language of the Inca empire was one of this family.

Listen for these

Radio Monteagudo, Sucre, on 4935, is scheduled from 1400 to 0200 with a power of 1kW. Coping with the Brazilian signals on this channel will effectively prevent any chance of hearing this one.

On 4945 Radio Illimani, La Paz, is in operation only on Sundays from 0900 to 0400 but sometimes signing off at 0500 with a power of 10kW in Spanish and local Quechua. However, the co-channel 20kW Caracol in Neiva, Colombia with its 24-hour schedule unfortunately dominates the channel.

Radio Juan XXIII, located in San Ignacia de Velasco, is scheduled on 4965 from 2000 to 0025 (Sunday from 1100 to 2300) in Spanish with a power of 3kW.

Radio Maria Auxiliadora, Santa Cruz, is on the air from 1000 to 0100 (Sunday from 1200 to 0400) at 1kW with programmes in Spanish. The frequency is 4975.

Radio Animas, Chocaya, on 4991 presents Spanish programmes on weekdays from 2100 to 0300 and has a power of 1kW. It is only rarely heard far from Bolivia.

The 1kW Radiodifusora Cristal, La Paz, on 5005 in

Spanish, opens at 2200 and closes at 0300 (0100 on Sunday). Seldom heard worldwide, it is more often reported by USA DXers.

On **5030** is Radio Cuarto Centenario in Tupiza, operating in Spanish from 2200 to 0200 at 0.3kW. It has also been reported closing at 0100.

AROUND THE DIAL

Look out for these loggings made in East Anglia recently.

AFRICA

Lesotho

Maseru on **4800** at 2147, an interview with religious recordings during a requests programme in English, OM with an announcement in Sesotho at 2155 then a choral rendition of the National Anthem and sign-off at 2200. Maseru is on the air from 0300 to 2200 in vernaculars and English, the power being 100kW.

Liberia

ELWA Monrovia on **3230** at 2135, OM with a talk in vernacular. The Home Service schedule is from 1810 to 2200 (Sunday also from 0615 to 0800), all in vernaculars. The power is 10kW.

Mozamblque

Radio Mozambique, Maputo on 3348 at 0315, OM and YL interview in Portuguese. At 10kW, this one is on the air in Portuguese and vernaculars from 0300 to 0545 and from 1630 to 2215. Owing to utility interference it is rarely heard here in the UK, the best chance of reception being around the time quoted.

Djibouti Republic

Djibouti on 4780 at 2105, OM with announcements in Somali then a chanting type of song complete with drum backing. The schedule is Friday from 0500 to 1300 in vernaculars and Somali, Saturday to Thursday inclusive from 0300 to 0800 in vernaculars, Somali and Ara-

bic, from 0900 to 1300 in vernaculars and Somali and from 1300 to 1900 in Arabic, vernaculars and Somali. The power is 20kW.

South Africa

Radio Oranje, Johannesburg on 3215 at 0320, a song in English with piano accompaniment. At 100kW, R Oranje transmits from 0300 to 0540 and from 1550 to 1930 in Afrikaans and English.

RSA Johannesburg on **3230** at 0324, OM and YL with a talk in English about astronomy. The schedule is from 0300 to 0426 in English and from 1900 to 1956 in Portuguese. The power is 250kW.

Togo

Radio Tome, Lome on 3222 at 0533, OM with a sermon in French followed by a choir with hymns. Radio Tome is on the air from 0528 to 0815 and from 1645 to 2305 in French and vernaculars. The power is 10kW.

CENTRAL AMERICA

Cuba

Radio Rebelde, Havana on 5025 at 0358, OM with a talk in Spanish about Brazilian affairs. Radio Rebelde (Rebel) operates in Spanish around the clock with a power of 50kW.

Honduras

Sani Radio, La Ceiba on 4755 at 0040, local pops with announcements in Spanish. The schedule in Spanish and local languages is from 1200 to 1600 and from 2200 to 0200 with a power of 10kW.

NORTH AMERICA

WCSN Boston, a Christian Science station, on **9465** at 0540, listeners' letters being answered in the English transmission to South Africa, scheduled from 0400 to 0600.

WHRI South Bend, Indiana on 9620 at 0710, YL and OM with a religious talk followed by the station identification in the English programme for

Canada and Europe, timed from 0600 to 0800.

WCSN Boston on 17640 at 1050, YL and OM with Bible readings in an English programme for South Africa, timed from 1000 to 1200.

SOUTH AMERICA

Bolivia

On a recent good night for Bolivian reception here in the UK, the following were logged:

Radio Reyes, Beni on 4421.6 at 0123, male broadcaster with a folk ballad in Spanish. The schedule is from 1500 to 1800 and from 2315 to 0335 in Spanish with a power of 0.4kW.

Radio Movima, Santa Ana on 4471.9 at 0147, OM with announcements in Spanish, YLs with a folk song complete with guitar backing. This 1kW transmitter operates in Spanish from 1055 to 2000 and from 2200 to 0300.

Radio Paititi, Guayamerin on 4682.2 at 0234, folkloric songs and music with announcements in Spanish. The schedule is from 1100 to 1800 and from 2100 to 0300 in Spanish, the power being 5kW.

Radio 2 de Febrero, Bambamarca on **5505.2** at 0148, male broadcasters with a discussion, a short interlude of orchestral music then back into the talking. Broadcasting in Spanish, this one is on the air from 1100 to 1600 and from 2100 to 0245. The power is 0.5kW.

Peru

Radio Ancash, Huarez on 4990.6 at 0235, announcements, YL with a folk song then OM with the station identification. Radio Ancash is on the air in Spanish from 0830 to 0500 with a power of 10kW.

Radio Tacna, Tacna on 6571 at 0020, OM with a talk in Spanish. This one operates entirely in Spanish from 0900 to 0500 and from 2200 to 0500 at 0.2kW.

Venezuela

La Voz de Carabobo, Valencia on 4780 at 0454, promotions, an announcement and local pops on records. Programming in Spanish, this 1kW transmitter is operative from 0900 to 0400.

Radio Capital, Caracas on **4850** at 0050, local pops, music and promos (promotions). The schedule is from 1000 to 0500 (Sunday around the clock) with a power of 1kW.

ASIA

Bangladesh

Dhaka on 6240 at 1835, YL with a talk in English about foreign affairs. This English and Bengali transmission is intended for Europe, being timed from 1815 to 2000. Also heard when in parallel on 7505.

China

Yunnan PBS Kunming on 2460 at 2137, OM with a talk in Chinese. This 15kW transmitter carries the Home Service 1 in Chinese from 2130 to 0100. from 0255 to 0600 and from 0855 to 1540. There are English language lessons from 2200 to 2230, from 0500 to 0530 and from 1400 to 1430. A parallel channel is 4760.

Hubei PBS, Wuhan on 3940 at 2147, interview in Chinese. At 10/50kW, Hubei PBS is on the air with the Home Service 1 in Chinese from 2100 to 0610 and from 0850 to 1530.

Quinghai PBS, Xining on 3950 at 2233. OM with a talk in Chinese. Radiating the Home Service 1, the schedule is from 2155 to 0030, from 0340 to 0630 and from 0955 to 1530, an English language lesson being timed from 1400 to 1430. The power is 10kW, parallel channels being 4940 and 6260.

Iran

Teheran on 9790 at 1657, YL with the station identification, announcements, chimes at 1700 then a newscast, all in Farsi.

Oman

Muscat on 9735 at 1905, OM with a talk about Medina during an Arabic transmission for the Middle East, scheduled from 0400 to 2130.

Baghdad on 9555 at 1755,

music and songs then a pips timecheck, the station identification and a newscast in the Arabic programme for North Africa, scheduled from 1600 to 0000.

Pakistan

Azad (Free) Kashmir on 4790 at 1749, YL with a talk in Kashmiri. The Home Service in Urdu and Kashmiri is timed from 1200 to 1415 and from 1430 to around 1805, which includes a news bulletin in English relayed from Radio Pakistan scheduled from 1600 to 1610.

United Arab Emirates

Abu Dhabi on 9630 at 1825. OM with a talk followed by the station identification, all in the Arabic transmission to Europe, timed from 1600 to 2130.

SOUTH-EAST ASIA

Vietnam

Hanoi on 9840 at 1313, OM and YL with the news followed by the station identification during the French programme for East Asia, timed from 1300 to 1330.

EUROPE

Austria

Vienna on 9600 at 0637, OM and YL with the local and world news during the English programme for Europe, timed from 0630 to 0700.

Iceland

Revkiavik on 9985 at 1858. OM and YL with news items in the Icelandic transmission to Europe, timed from 1855 to 1940

Finland

Helsinki on 9560 at 0629, interval signal, the station identification, schedules and then the news in the English programme for Europe, timed from 0630 to 0655.

Sweden

Stockholm on 9630 at 1104, OM with a news bulletin in the English programme for Europe, timed from 1100 to 1130.

Switzerland

Berne on 9565 at 0655, OM with a talk about African farming techniques affairs in an English programme for Africa, scheduled from 0600 to 0700

Greece

ERT Thessalonika on 9935 at 1443, non-stop Greek music and songs in the Greek Home Service to the Middle East, timed from 0900 to 2115.

Warsaw on 9540 at 1732, YL with a news bulletin during an English programme for West Europe, scheduled from 1730

PACIFIC

Australia

Carnarvon on 7120 at 1524, OM with the station identification in English, 'Waltzing Matilda' and sign-off at the end of the Cantonese programme for Central Asia, scheduled from 1430 to 1530.

Carnarvon on 7205 at 1551, OMs with a discussion about the characteristics of Australians. This English transmission is directed to Europe from 1530 to 2040.

Shepparton on 9655 at 0654. interval sign ('Waltzing Matilda'), timecheck pips, OM with the station identification and news of both local and world events in the English programme for Europe, timed from 0700 to 1030.

Canada

Montreal on 9750 at 0515, schedule information, the identification station followed by the news in the English presentation to Europe, timed from 0515 to

CLANDESTINE

Radio Iran Toilers on 4775 at 1830, YL with the identification, music and songs in Farsi (Persian). This one backs the Iranian Tudeh (Communist) Party, radiating via the facilities of Radio Afghanistan. It identifies 'Radio-ve as Zahmatkeshan-e Iran' Significantly, Radio Afghanistan is on this channel with the Kabul City Service from 0130 to 0230.

NOW HEAR THESE

Radio Zimbabwe, Harare, on 3395.5 at 2105. YL with a pop song in English. This 100kW transmitter carries Radio 1 programmes in English from 0325 (Sunday from 0400) to 0530, and from 1530 to 2100 (Saturday until 2200) with newscasts at 0400, 0500, 1600, 1745 and at 2000. It relays Radio 3 programmes from 2100 to 2200 from Sunday to Thursday inclusive. The frequency can vary slightly.

ABC Brisbane, Australia on 4920 at 2022, OMs with an interview all about Australian sporting events and personalities. ABC Brisbane is on the air in English from 1900 (Sunday from 1930) to 1402 with a power of 10kW.

NOW LOG THESE

Radio Andina, Huancayo, Peru on 4996 at 0452, OM with announcements, promotions, YL with a song in Spanish followed by the station identification.

Radio Andina has a power of 2kW and operates in the Emisoras Cruz del Peru network from 1000, closing any time between 0430 to 0530.

Radio Rio Amazonas. Macuma, Ecuador on 4870 at 0132, OM with a talk in Spanish. This one seems to excel in long and seemingly interminable talks, at least that is the impression after logging their transmissions many times. The power is 5kW and the schedule is from 1100 to 1600 and from 0000 to a variable sign-off between 0400 and 0500.





REE CLASSIFIED AD

FREE CLASSIFIED ADS CAN WORK FOR YOU

We are pleased to be able to offer readers the opportunity to sell your unwanted equipment or advertise your 'wants'

Simply complete the order form at the end of these ads, feel free to use an extra sheet of paper if there is not enough space on the order form. We will accept ads not on our order form.

Send to: Radio & Electronics World, Sovereign House, Brentwood, Essex CM14 4SE.

DEADLINE AND CONDITIONS

Advertisements will be inserted in the first available issue on a first come first served basis. We reserve the right to edit and exclude any ad. Trade advertisements are not accepted.

FOR SALE

- 934MHz bumper bargain. For sale Reftec 934 with 2 × 18 element Yagis for only £199 ovno. Go on make me an offer, I might say yes! Ring Jon on (0249) 712009 (Wilts)
- 2 metre Slim Jim antenna plus 10 yds 50 ohm co-
- ax cable, £6.50. Tel: (0422) 53979

 High and low band Pye Cambridges, ideal for 2m and 4m, £8.50, 30A fully protected PSU, £40, lambic keyer with built-in dual paddle, £11. Bug key, £7. RTTY 656 tape reader, £3. 80m direct conversion Rx, £20. HF all band ATU, £20. LED peak reading power meter, £12. Handy Morse code oscillator or continuity tester etc, £3. Phone Gino G4NNZ QTHR on Melton Mowbray (0664) 500228
- MET 50/3 antenna unused, £32. 2m Slim-Jim, unused £5. Buyers to collect. Tel: Leamington Spa (0926) 313669
- General coverage Rx. 1.5MHz 25.5MHz, ex Russian marine, professional Rx in first class cond. SSB/CW/AM. Variable IF bandwidth, very large and heavy (buyer collects or carriage extra), £100 ono. Revd John Morris, The Vicarage, Clehonger, Near Hereford HR2 9SE. Tel: (0432) 277224
- Trio R-600 boxed as new condition, £250, Also Mizuho KX-3 ATV, £25. Together would make an ideal starter pack for a new SWL. Both units hardly used. Tel: Aberdeen (0224) 311597, after 8.30pm
- Home base portable CB trans hand, built by proff/s, not a production model, nice job, first class cond built-in nicads and charger, carrying strap and DX portable antenna, cost £198.00 will swop for good modem, auto dial, auto answer. AVO valve tester meter, Mk IV with manual and valve data, manual very good cond, £50.00 or will swap for Teletex adaptor or WHY. S Deacon, 25 Moseley Road, Poulton Road Estate, Rebington, Wirral, Merseyside. Tel: (051) 334 6859 any time
- WKŚ1001 10m and 11m transceiver, good condition, £60. Mr Martin Fuller, 37 Green Field Close, Eccles, Nr Maidstone, Kent ME20 7HU
- Microwave Modules linear amplifier for 2 metres, 10 watts in 100W out, perfect condition, with manual, £75. Mr Richard De Ste Croix. 46 Nelson House, Albert Street, Grimsby, Sth Humberside DN32 7HH
- Hitachi B/W 9 inch monitor, video input and output, Hitachi CCTV camera B/W, video output, £100, Tel: (Southend on Sea) 65181
- BBC computer and power supplies for sale. Complete hard disc system for BBC, £260. Xebel 1410A SA51 controller, £100. Rodime 10meg drive, £90. Midwich SA51 to 1MHz bus adaptor, £50 with utils s/ware. Farnell 160 watt s/mode power supply, £22. MMS 75 watt power supply, £12. Gould Advance 90 watt s/mode supply, £18 with circuit. Boschert 180 watt s/mode supply, £14. Hantarex RGB med res monitor for BBC, etc in OEM case, £85. (TTL or analogue). Half height DS 40/80 TRK disc drive, in beige case with BBC cables, £75. Ditto but DS 80 TRK, only £70. 128K Lynx micro with slight screen flicker (can run CP/M with suitable disc drive), £40. Unused beige plastic case for 14in RGB monitor, £15. Modem chip 7910 with data, £10. Acorn speech chips, £10. Disc drive case for two half height drives (BBC beige), £12. Disc drives, leads, data and power, for twin drive, £8. Small stereo amp PCB out of Atari pub machine, £5. Bytedrive (Oric) power supply in case, will operate other floppies, £10. Miniscribe 10 meg half height hard disc (unused), £110. All items plus post-age/insurance. Tel: David. Harrogate (0423) 872045 ■ 1000s of components and many other items. free! Send a stamp for list and help me clear out my hobby shed quickly. Mr D Lawrence, 7 Griffin Crescent, Epsom KT18 5SJ
- Ferguson Videostar camera recorder tuner.

complete with 2 spare batteries, leather case, etc. £500. Calscope Super 6 oscilloscope, £90. Tel: (0903) 724805

- Yaesu comm receiver FRG7700 with handbook, as new, £200 ono. Grundig Satellit 1400 professional global receiver. Nine wavebands, AM, FM, USB, LSB, internal rechargeable battery Grundig Dry-Fit, complete with circuit, handbook and ac mains lead. Perfect condition, £140 ono. C A Earl
- G3OXV QTHR. Tel: Daventry 702265

 R107 Rx, working, £25. SX27 VHF Rx, non-runner, £7.50. Airmec p/s type 776 0-750 dc, 0-250mA 6-3V. £40. Eddystone 880 Rx, perfect order, £90. Marconi RF meter type CT419, £10. Trio MC60 desk mike, £60. Tel: (0908) 313507
- Yaesu FT707 (100W) with mike, Morse key, £260 KR400RC rotator with controller, £50. Squeeze key MK705 (with keyer), £15. HF ATU Amtech 300, £20. HF SWR/power meter, Hansen SWR-3E, £10, Tel: Tisted 306, after 4pm, ask for Darren
- Quantity of service sheets for sale. Wireless and electrical trader sheets (1937 to 1974). Plus ERT service charts (1970 to 1979). Both sets almost complete with indexes, £75 ono. Also quantity of used TV valves, PL509, PL508, PY500A, etc, all OK, £25. Buyer collects. R Weaver, Tel: (0452) 714372, evenings
- Grundig Yachtboy 700 int analogue/digital, 150kHz to 30MHz BFO clock/timer, £85 ono. Plus Grundig Satellit 300 150kHz to 30MHz digital computer controlled with memories and scan, £75 ono, both as new with extended 3 year guarantees. Tel: Steve (day) (0202) 678719 ex 4240 or evenings (0202) 825654
- SX200N scanner in fair condition and good working order. No mods made to unit. Complete with power supply, telescopic antenna and instruction book. List of mods available for various improvements. Must be a bargain at £160 incl p&p or £150 if buyer collects. No offers please! Must upgrade to AR2002 soon, so quick sale preferred but not essential. Frequencies list available also. lan G1LSK QTHR. Tel: (0522) 46145
- Pantec Banana multimeter, unwanted gift, robust, reliable. Easy to use, usual shop price £29. On offer for £12.50. First come first served. K A R Grant, 3 Sandymount Avenue, Bognor Regis, Sussex. Tel: (0243) 823176
- Trio 9130 VHF multimode, £335 delivered. Ham Jumbo MkII, £110. Also Datong Morse tutor, £40. All in first class cond. Andy GM0GON. Tel: (0586) 52496 ■ Yaesu FRG9600, Mk2 100kHz-950MHz, mint, £390, ono. Tel: 01-228 4835
- Ex computer printed circuit boards containing 100s of components, ICs, etc. 10 different, £8.00, 20 for £15 post free. 500 assorted new components capacitors, resistors, diodes, pots, etc. £5 post free. Large box, weight 15kg, all sorts of components boards, equipment and other electronic goodies, fantastic bargain, only £25 post free (sale of all items due to retirement from electronics hobby - callers welcome). Mr K Bailey. 40 Seymour Close, Selly Park, Birmingham BZ9 7JD. Tel: (021) 472 3688
- Trio MC60A mike, as new, £60. HRO, glass tubes, rack job and p/s. 4 coils good order, £60. Eddystone S880 very clean proff Rx, £90. SX27, non runner, £10. B107, works OK, £25. Daiwa ATU CNW 419, perfect order, £175. Airmec p/s 776, 0-750V dc at 250mA + 6-3V, good working condx, £40. Want HRO b/spread coils + junk HRO. Also want BRT400. Tel: Milton Keynes (0908) 313507
- Yaesu FRG7700M, 12 memories, FRA7700A active antenna, handbook, all vgc, now have ICF2001D, hence little used in last year, £205 ovno. Mr R E Gray, 1 Verder Grove, Heron Ridge, Nottingham NG5 9BH. Tel: (0602) 760105
- FT101 late (Mk1), good condition, unused on Tx

- for last 3 years, complete with handbook, etc. good reason for sale as going to university, £275 ono. Buyer collects or pays carriage. Stephen Thomas, 14 Brown Street, Shotts, Scotland ML7 5ML. Tel: (0501) 23725
- Cupboard clearout: anti-static foam, approx 250 160 x 15mm, 13p each. Also anti-static plastic bags. Lots of different sizes from 1.5p each. Ideal for CMOS ICs or any other sensitive products, from 1.5p each. Resistors E12 and E24 values, 2% tolerance from 2n each for 1/4 watt. For any further details write to Justin Jones, 36 Greengate Farm Est, Coedpoeth, Wrexham, Clwyd LL11 3PX. Tel: (0978) 755202
- Workshop clearout 25m 50 core screened signal cable, 250V, 0.25A per core, ideal low voltage lighting sys. £35 ono. Stepper motor 6V dc 3A, £5. Solid-state relays × 2 3-32V in 240V 2A max load, £5 each ono. Martin Watts, 67 Partridge Gardens, Cowplain, Portsmouth, Hants. Tel: (0705) 269485
- ITT Starphones, SF1, VHF, single channel with NiCad, £20. Creed 444 teleprinter, £10. Pye charger for PF70 and PF2 NiCads, ten position, £25. Pye Starphone charger, £5, Mr N Cook, 88 Harts Green Road, Harborne, B'ham. Tel: (021) 427 2987
- Eddystone general coverage communications receiver, model 730/4, good condition, £125 ono. Tel: 01-397 7931
- Yaesu FT newsletters, two volumes, 1984/85, packed with mods, hints, fault finding tips, etc for all Yaesu rigs, £5. G Knox, 20 Pullan Avenue, Eccleshill, Bradford BD2 3RT. Tel: (0274) 630266
- Reftec 934MHz transceiver, two beams collinear, £160 or near offer. Tel: (0244) 332008
- Component storage bags, new, top quality, 5in × 7in, can be written on in Biro or felt tip. Saves time and space. I have too many so will sell at half price, 50 for £2.50, free post or send a stamp for sample. Mr D Martin, 7 Griffin Crescent, Wick, Sussex BN17 7LH
- AOR AR2002 VHF/UHF scanning receiver, 25 to 1300MHz, hardly used, less than 12 months old, boxed as new, complete with PSU, removable whip antenna, 12 volt lead for mobile use. Also free VHF/UHF guide to frequencies book, £380 (save up to £100). N Lewis (G1UQK). Tel: daytime (0386) 556105, night (0386) 554525 (ask for Neal)
- Yaesu FT225RD with muTek front end, £600. Mizuho MX-22m SSB/CW transceiver (hand-held), £40. 600W UHF dummy load, 0-3000MHz, £80. John Richardson G0IAZ, Tel: (0909) 485342 (Worksop)
- Yaesu FT290R MkII with accessories (nicads, Microwave charger, I/s), £340. Microwave Modules MML144/30LS 30W linear amplifier, £65. Drae 4A PSU, £30. Hansen FS300V SWR/power meter, £20. Commodore C64 computer with PSU, joystick, data recorder and assorted software, £95. Citizen DP560 dot matrix printer (uses 3 inch paper), £25. All items in excellent condition. Contact Mark Lees G8XQB, 12 Alesia Road, Luton LU3 3QH. Tel: (0582) 574073 (after 6.30pm)
- Computer power supply. 2.4 volt, 75 amp, brand new by ICL (sorry no data), £15 collected. Loads of old valves, all new and boxed, sae please for a quote on any type(s) required, 100 new assorted capacitors, £1 post free. Video distribution amplifiers, audio jackfields, switches, multicore cable, scopes, meters, ex-BBC equipment, motors, leads, plugs, sockets, fruit machine, fans, mainframe computer. Cheap to callers. K Bailey, 40 Seymour Close, Selly Park, B'ham B29 7JD. Tel: (021) 472 3688, any time
- Sunair automatic antenna tuner type SAC-69(A), automatically tunes for min VSWR from 2 to 18MHz (can be modified for other freq). Up to 130W power. Complete with manual, £45. Write to DJL G8YTE, 202 Farmers Close, Witney, Oxon OX8 6NS. Tel: (0993) 2864, evenings

- Eddystone 770R MkII 19MHz to 165MHz, £125. Hammerlund HQ170, 1.8MHz to 54MHz, £125. Microdot CW, RTTY, ASCII, £150. R208 10MHz to 60MHz, £90. MS1 mobile stand and charger for 2500, £25. SMC monitorscope, £70. All in good condx with manuals or exchange any for 70cm equip, heavy duty rotator, HF linear, good quality SWR power meter or WHY? McCallum G4VNG. Tel: (0733) 231639
- Sony ICF-7600D portable SW FM receiver with mains PSU, boxed £110 ono. Tel: Pete, 01-393 9115, Epsom

WANTED

- Scope Tektronix 453, urgently wanted, working ornot. Also manual or copy for same, will pay costs. Tel: 648 7483 Mitcham/Morden
- Spare hearing aid. Behind ear or spectacle frame type. G3VMR. Tel: (0628) 24929 any time
- Valves wanted by radio/audio enthusiast, also information and obsolete equipment for pre-war valve manufacture, coil winders, spot welder, small 100W RF heater, small oven, vacuum pump, small Hunton press and any tools. Pre-1960's valve amplifiers. N Covington, PO Box 23, Letchworth, Herts SG6 1PF. Tel: (0462) 679681
- Sony CRF-330K. Also Pan-International Crusader X 12 band Rx, must be exc condition and moderately priced. Private cash buyer. Have ZX81 16K PSU, plus KWEB 8m Russian Telefoto camera in leather case, would exchange for National Micro 9, Sony ICF7600D or any traveller set with similar coverage. Tel. (061) 7431570
- similar coverage. Tel: (061) 7431570

 Can someone help? I need two 'R' valves, someone must have some somewhere! Tel: Dean. (0594) 36021
- Lafayette general coverage HF receiver circuit diagram, manual, etc or any info. Especially Smeter circuit. Will cover all costs of copy, post, etc, or could I borrow original for copying? (Work being undertaken on behalf of young SWL). All

- help would be most appreciated. Please write (QTHR) or tel: Roy G0BZT, Sedgley (09073) 78792

 Yaesu FT7B, urgent, good price paid. Also NATO 2000 must be original and not tampered with. Tel: (0283) 221870
- Dual beam scope, bandwidth about 20 meg, must be solid-state, but looks not important. RS or similar disc drive exerciser, and Dysan or similar alignment diskette. Manual for Adaptec 4000 hard disc controller. 8271 disc controller chip. Direct dial modem. 51/kin drive alignment diskette. Tel: David, Harrogate (0423) 872045
- Dead or alive! HRO Rxs and coils p/s spkrs etc, Want ham band b/spread coils and all HRO type bits and pieces. Tel: (0908) 313507
- Help: Science teacher has started a project into ham radio for the blind, problem being how (apart from carrier noise on Rx) do you tune/load a valve rig, is there an audio unit one can use? Also has anyone a PSU that's not wanted lying around, for an '807' Tx, or even an 807 set up complete for 40 metres phone? A gift would be most welcome or very low priced, please write. All letters replied to. Mr Bendicks (ST), c/o 120 Loughton Way, Buckhurst Hill, Essex 1G9 6AR
- Lynx printer, must be in working order and have operating instruction. K A R Grant, 3 Sandymount Avenue, Bognor Regis, Sussex PO22 9ET. Tel: (0243) 823176
- Has anyone for sale a battery charger that would recharge 12 Nickel Cadmium cells size 'D'. Help is required in repairing a Minim digital timer model DT1200. I understand the chip needs replacing, which is a (AY-5-1230) GIMT7911U, fault is that the LEDs have gone haywire. A cheap auto reverse cassette player wanted, held together with string and tape would do, as long as working. Contact Mike Evans. Tel: 01-505 6303
- Can anyone please help with circuit diagram or service manual to get faulty Pye Pocketphone PF5 working? Also, can anyone please help with

- information on Swanco Products Coventry 70cm converters? Coil information etc required for 28MHz IF model, photocopies would help, will pay costs. G8AYK D Johnson, No 2 Church House Rd, Berrow, Burnham on Sea TA8 2NG. Tel: (0278) 784570
- Fellow amateur electronics fanatic or ham radio fanatic willing to exchange circuit ideas, etc, please contact me. Also, does anyone have data sheets for TAA550, will pay your price if fair. Stephen Clapson, 44 South Road, Portishead, Avon BS20 9DX. Tel: Portishead 846484
- Exchange top of the range Fluke model 77 digital multimeter with analogue bar graph, plus rubber case for Realistic Pro30 synth hand-held scanner, or similar h/held synth scanner with airband. Tel: (0207) 544342 eves/weekends
- Can anyone supply the data sheets and/or other relevant paperwork, or photocopies of the above paperwork relating to the following integrated circuits: MCI35IP. SN76227N, TAA940B, TMS1045NL, UPC1350C? If so, please contact Mr S Clapson by writing to him at the Jubilee Day Care Centre, 49 Slade Road, Portishead, Avon BS20 9DX or by phoning him at Portishead 846484 after 5.00pm or before 7.00pm
- N type connectors for Cellflex HCF ½in 50-ohm co-ax (the correct ones; not Andrews 44 ASW). Also wanted. Andrews FSJ4-50B co-ax ½in 50-ohm superflexible, any length considered. Contact Ian on (0676) 40744 after 6pm
- Info & circuit for WD scope, Hartley CT316 ref 10S/14605. Info & circuit for scope, EMI 101. Serial H00363. Free copies of Hi-Fi News magazine 1961 to 1978, collect or pay carriage costs. Also Amateur Cine World magazine, 1950 to 1961. Greenfield, 20 Church Meadow, Lilleshall Newport, Salop TF10 9HD. Tel: Telford (0952) 604302
- SP102 l/spkr, good condition please, price etc to Bob, 41 Poets Corner, Margate, Kent CT9 1TR. Tel: (0843) 225445


FREE CLASSIFIED AD ORDER FORM

Send to: Radio & Electronics	s World Classified Ads Sovereign F	House · Brentwood · Essex · CM14 4SE				
Classification: (tick appropagate sheets for second and subsequent		der more than one classification use separate				
For Sale	For Sale Wanted					
USE BLOCK CAPITALS (One word per box) To avoid mistakes please write clearly and punctuate your ad						
Name/Address Postcode/Telephone						

USE SEPARATE SHEET FOR MORE WORDS

Ensure that you have included your name and address, and/or telephone number

CONDITIONS: Your ad will be published in the first available issue. We will not accept trade advertisements. We reserve the right to exclude any advertisement.



Selectronic

The UK's leading suppliers of 934MHz personal radio equipment

> 203 High Street Canvey Island, Essex, Tel: 0268 691481

(Open Mon-Sat 9-5.30)

Amateur radio equipment also in stock

AGRIMOTORS MERTON CB AND RADIO CENTRE MERTON GARAGE AND POST OFFICE, MERTON. Nr OAKHAMPTON, DEVON EX20 3DZ

OPEN 6 DAYS 9-6 LUNCH 1-2pm EARLY CLOSING THURSDAY 1.00pm (SUNDAYS BY APPOINTMENT) SPECIALIST IN 934 MHz
SUPPLIERS OF ALL 27MHz AND 934 MHz EQUIPMENT AMATEUR ACCESSORIES CATERED FOR 08053 200

TURN YOUR SURPLUS

IC's TRANSISTORS etc. into cash, immediate settlement. We also welcome the opportunity to quote for complete factory clearance. CONTACT:

COLES-HARDING & CO 103 South Brink, Wisbech, Cambs TEL: 0945 584188

Est Over 10 years

JAPANESE Ic's (PART OF OUR RANGE)

ANTIFIE CE 8 BA5408 EZ 20. HA1377 EZ 20. HA1392 EZ 50, HA1394 EZ 56. HA1397 FZ 276. HA1397 FZ 276. HA1397 FZ 276. HA1398 FZ 75. HA1398 EZ 75. HA13001 EZ 95. LA4600 E1 80. LA4661 E1 80. LA4607 E4 26. LC137 FZ 75. M51517 EZ 80. M853736 E1.80. M85373 E1.30. M85373 E2 50. M853730 EZ 50. HA1394 EZ 50. FZ 7270 EZ 75. TA7271 EZ 75. TA72

T POWELL 16 PADDINGTON GREEN LONDON W2 1LG OPEN MON-FRI 10AM-SPIR, 8AT 8AM-12 MOON. TELEPHONIE: 01 723 9246 ACCESSIVISA. TELEPHONE ORDERS ACCEPTED OVER 65.00

RF DEVICES AT ROCK **BOTTOM PRICES!**

Nobody beats us!

Over 30,000 RF devices at low prices

REPLACEMENT RF TRANSIS	TORS
MRF454 HF/SSB 80W	£24.50
MFR450 HF/SSB 50W	£11.60
MRF238 VHF/FM 25W	£12.80
MRF475 HF/SSB 20W	£3.25
2SC1969 HF/SSB 18W	£2.75
2SC2043/1307 HF 16W	£2.00
2SC1947 VHF 3.5W	£7.60
2SC1946A VHF 32W	£15.30
BLW 60R HF/VHF 50W (Special)	£7.50

REPLACEMENT RF POWER MODULES

M57704/SAU3 UHF 15W	£39.20
M57712/37 SAV7 VHF/FM 25W	£39.50
M57713/SAV8 VHF/SSB 15W	£39.00
M57716/8AU4 UHF/88B 15W	€49.50
M57719 VHF/PMR 15W	£31.20
M57727 VHF/SSB 38W	£47.50
M57749/SAU11 934/FM 7W	£39.20

Send £1.00 p&p. SAE for full list Ail prices inc. VAT Many ic's and other types in stock Equivalent for most devices available

RAYCOM LTD DEPT AR 584 HAGLEY RD WEST QUINTON BIRMINGHAM **B68 OBS**

021 421 8201-3

(24hr answ

CONQUER ELECTRONICS

Offers a wide range of electronics, components and many TV and VIDEO panels (tested and untested) at unbelievable prices. We also stock TV, HiFi and VIDEO service manuals at very competitive prices. For more information please ring Woking (04862) 71897 or write to

Conquer Electronics 25 Windsor Way, Maybury, Woking, Surrey GU22 8DT. cheques payable to C CONQUER

THE SCIENTIFIC WIRE COMPANY 8oz 2.09 8 to 34 0.88 1 10 1.27 2.31 35 to 39 3 82 0.93 40 to 43 6.00 3.20 2.25 1.61 44 to 47 8.67 5.80 3 49 2.75 3.6¥ 48 15.96 9.58 SILVER PLATED COPPER WII 14 to 30 1 97 14 to 30 3.97 1.39 0.94

5 90 Solder 1.82 0.94 pr 5.90 3.25 1.82 0.
Please add 15% VAT. Orders under £2 add 20p.
SAE for list of copper and resistance wire.
Dealer enquiries welcome.

Fluxcore

This method of advertising is available in multiples of a single column centimetres -(minimum 2cms). Copy can be changed every month.

RATES

per single column centimetre: 1 insertion £9.65, 3 — £9.15, 6 — £8.65, 12 — £7.75.



RADIO & ELECTRONICS WORLD SMALL AD ORDER FORM

ver phone)	TO: Radio & Electronics World · Sovereign House Brentwood · Essex CM14 4SE · England · (0277) 219876						
	PLEASE RESERVEcentimetres bycolumns						
VICE MANUALS	FOR A PERIOD OF 1 issue 3 issues 6 issues 12 issues						
NO TV - £4.50 EUR RADIO - £9.50 TEST - £19.50	COPY enclosed to follow						
PE. PLUS 50p post. RS PLUS FREE REVIEW.	PAYMENT ENCLOSED: £ — Radio & Electronics World Overseas payments by International Money Order - Credit Card	F					
CHERRY TREE ROAD,	CHARGE TO MY ACCOUNT	Ī					
OSHIRE OX9 4QY.	COMPANY						
	ADDRESS						
REPARATION	SIGNATURETELEPHONE						
sional examination preparation							
booklets) £3.95 ry (PP3) — driven solid-state produces clear tone for sending							
roduces clear tone for sending inic unit £8 95 se atc. Europe only	C P I						

WORKSHOP SER

ANY MUSIC AUDIO, MO ANY COLOUR TV. AMAT ANY VIDEO RECORDER.

STATE MAKE/MODEL/TY LSAE ENQUIRIES OTHER

MAURITRON (REW), 8 CHINNOR, OXFORD

MORSE CODE I

Cassette A. 1-12 wpm for amateur Cassette B 12-25 wpm for profess Each cassette is type C90 Price of seach cassette (including) Morse key with separate batte oscillator and sound transducer poscillator and sound transducer professional price poscillator and sound transducer professional profess

THE



for details



G4 DXX Video Electronics

For Icom, Dray, Wells, DAIWA, Datong, N934 MHz equipment, logbooks, rotators cable etc.

OPEN 9-5pm, Closed Wednesdays

141 Lancaster Road, Morecombe, Lancashire LA4 SQJ

Phone: (0524) 418873

JAYCEE ELECTRONICS LTD

JOHN GM30PW

20 Woodside Way, Glenrothe File KY7 5DP

Tel: 0592 756962

Open: Tues-Sat 9-5

Quality secondhand equipment in stock. Full range of TRIO goodies. Jaybeam - Microwave Modules - LAR.

ETESON ELECTRONICS

15B Lower Green. Poulton-le-Fylde, Blackpool Tel: (0253) 885107

Open 9 30am - 12 30, 1 30 - 5 30 Closed Wed & Sun Electronic Component Specialists

A wide range of electronic components, IC's, capacitors, transistors, resistors, plugs and sockets etc

PROFESSIONAL GRADE VHF-FM BROADCAST EQUIPMENT

The Galaxy range offers superb specifications at an economic price. We offer a special range of high quality transmitters, power amplifiers, stereo encoders, UHF repeater links, compressors, antennas, Powers 10w to 1kw. Built to high specifications at an economic price. Meets IBA & Full Broadcast

> Phone now for prices and delivery: **Cyberscan International** 3 Eastcote View, Pinner, Middx HA5 1AT. Tel: 01-866 3300

specifications.

CATALOGUE No24

Bigger and better than ever before, 64 pages crammed with thousands of exciting bargains. Electronic components, power motors, fastenings, ballraces, tools, surplus mechanical miscellanea, plastics, PTFE and many more all at bargain prices.

SEND 75p

J A CREW & CO

Spinney Lane, Aspley Guise Milton Keynes MK17 8JT

R. WITHERS COMMUNICATIONS LTD

Manufacturers, importers and suppliers of world famous communication products 584 HAGLEY ROAD WEST OLDBURY, WARLEY, BIRMINGHAM B68 OBS 021-421 8201/2/3. CELINET 0860 323056. PRESTEL MBX 214218216 FAX 0215614074 Amateur Radio. Business Radio, Radio Telephones, Sales, Service Accessories and antenna systems.

ICOM

YAESU



THE TECHNICALLY ORIENTATED RADIO COMMUNICATION **SPECIALIST**

RADIO SERVICE ENGINEERS

£8,000-£15,000 per annum plus expenses

Ray Withers Communications Ltd, based near Birmingham are a small, but very dynamic, marketing lead company. Oue to increasing business we are urgently seeking service engineers for field work and bench servicing on the latest portable, mobile, and based transceivers often employing CTCSS tone squelch, as well as general Amateur Radio equipment servicing.

Op you have the flexibility and skill required for this well paid position? Practical ability would be even more important than formal qualifications, if for instance you are a radio amateur who can, with confidence, build and repair your own equipment, you could be ideal!

A basic knowledge of radio is essential, and a practical test may be given. If you want to improve your career prospects, then

Please send a written application or call Ray Withers personally, on the above telephone number

WE OFFER YOU THE CHANCE TO GROW WITH AN EXPANDING COMPANY, PROVIDING BUSINESS AND AMATEUR RADIO ENTHUSIASTS WITH TOMORROW'S RADIO TECHNOLOGY TODAY . .

EX R.A.F. VULCAN SOLID STATE.

Tail warning, Radar, Indicator unit (Part of Red Steer) Last Chance to Obtain A Once £49.50 + Securicor Operational Item.

> **BRENT ELECTRONICS** Tel: 0472 690383

D & D ELECTRONICS

(Kennington)

The sort of shop you used to see in Lisle St. All sorts of surplus supplies, so come along and browse or send SAE for info. sheets.

3a Braganza Street, London SE17 3RD Tel: 01-793 0054 (Open 6 days a week)

C	0	U	1	U	Y
G	U	Ti		7	

3 issues

£158.00 £88.00 €94.00 £176.00 £316.00

RADIO & ELECTRONICS WORLD COUNTY GUIDE ORDER FORM

TO: Rac	la & oit	ectronics i	World -	Sovereign	House	· Brentwood ·	Essex
CM	14 4SE	· England	· (0277) 219876			

orint your copy here

NUMBER OF INSERTIONS REQUIRED

ingle County	Guide	3	£47.00	
ouble Count	y Guide	3	£94.00	

6		£	88	.00
6	£	1	76	.00

-1	2	£	1	58	.00	
1	2	£	3	16	.00	

PAYMENT ENCLOSED

£	_

Cheques should be made payable to Radio and Electronics World Overseas payments by International Money Order

Payment must be sent with order form. No copy changes allowed. Ads accepted subject to our Conditions — Payment must be sent with a standard conditions, available on request

					кедізівіва	NO	2307007	(ELIGHOLIA)
$\overline{}$	р	1	1					

									_	_	
С	Р	T									



ADVERTISING RATES & INFORMATION

DISPLAY AD RATES			series	rates for consecutive ins	ertions
depth mm x width mm	ad space	1 issue	3 lesues	6 lesues	12 icoues
61 x 90	1/apage	£91.00	00.883	€82.00	£73.00
128 x 90 or 61 x 186	1/4 page	£160.00	£150.00	£145.00	£125.00
128 x 186 or 263 x 90	1/2 page	€305.00	£290.00	£275.00	£245.00
263 x 186	1 page	2590.00	£560.00	£530.00	£475.00
263 x 394	double page	£1140.00	£1070.00	£1020.00	£910.00

COLOUR AD RATES	THE R. L. (3)	colour rates exclude cost of separations	series	rates for consecutive ins	ertions
depth mm x width mm	ad space	1 issue	3 issues	6 issues	12 issues
128 x 186 or 263 x 90	1/2 page	£420.00	£395.00	€375.00	€335.00
297 x 210	1 page	\$810.00	£760.00	£730.00	€650.00

SPECIAL POSITIONS	Covers Bleed: Facing Matter	Outside back cover 20% extra, inside covers 10% extra 10% extra [Bleed area - 307 x 220] 15% extra
-------------------	-----------------------------------	--

DEADLINES		.0	ates affected by public holidays	
issue	colour & mono proof ad	mono no proof and small ad	mono artwork	on sale thurs
Sept 87	16 Jul 87	22 Jul 87	24 Jul 87	13 Aug 87
Oct 87	13 Aug 87	19 Aug 87	21 Aug 87	10 Sept 87
Nov87	10 Sep 87	16 Sep 87	18 Sep 87	8 Oct 87
Dec 87	15 Oct 87	21 Oct 87.	23 Oct 87	12 Nov 87

CONDITIONS & INFORMATION

SERVES RATES

Series rates also apply when larger or additional space to that initially booked is taken. An ad of at least the minimum space must appear in consecutive issues to qualify for series rates. Previous copy will automatically be repeated if no further copy is received. A hold ad is acceptable for maintaining your series rate contract. This will automatically be inserted if no further copy is received. Display Ad and Small Ad series rate contracts are not interchangeable.

If series rate contract is cancelled, the advertiser will be liable to pay the unearned series discount already taken.

Except for County Guides copy may be changed

No additional charges for typesetting or illustra-tions (except for colour separations).

For illustrations just send photograph or artwork.
Colour Ad rates do not include the cost of separations.

PATMENT
Above rates exclude VAT
All single insertion ads are accepted on a pre-payment basis only, unless an account is held.
Accounts will be opened for series rate advertisers subject to satisfactory credit references.
Accounts are strictly net and must be settled by publication date.

FOR PURTHER INFORMATION CONTACT
Radio & Electronics World, Sovereign House, Brentwood, Essex CM14, 4SE (0277), 219878

Overseas payments by International Money Order Commission to approved advertising agencies is 10%

CONDITIONS

10% discount if advertising in both Radio & Electronics World and Amateur Radio. A voucher copy will be sent to Display and Colour advertisers only.

only. Ads accepted subject to our standard conditions.

ADVERTISERS INDEX

Aerial Techniques52	Marlow 47
Barrie Electronics47	Newtech54
J Bull67	QSL Mailbox68
Cirkit	Brian Reed
Display Electronics 48,49	Sherwood Data27
CPL Elec	Specialist Semi Conductors 14 C R Supply 39
Greenweld43	Technical Software39
	Western Elec11 R Withers2
Keytronics57	Xen Electronics31

£1 BAKERS DOZEN PARCELS

Price per parcel is £1.00, but if you order 12 you get one extra free.

All the parcels listed below are brand new components Unless marked s.h

- 5 13 amp ring main junction boxes
- 5 13 amp ring main spur boxes
 3 flush electrical switches

- 3 Rush electrical swrtches
 4 in flex line swrtches with neons
 2 80 watt brass cased elements
 2 mains transformers with 6V 1A secondaries
 2 mains transformers with 12V §A secondaries
 1 extension speaker cabinet for 6§* speaker
- 5 octal bases for relays or valves
- 12 glass reed switches
- 4 OCP 70 photo transistors
- tape heads, 2 record, 2 erase
 ultra sonic transmitters and 1 ditto receiver
 15000 mfd computer grade electrollics
- 2 light dependent resistors
- 20 - 5 different micro switches 21
- 23
- 2 mains interference suppressors
 2 25 watt crossover units 2 way
 1 40 watt 3 way crossover unit
 1 6 digit counter mains voltage
- 30 2 Nicad battery chargers 31 1 key switch with key
- 32 2 humidity switches
- 33 2 aerosol cans of ICI Dry Lubricant

- 2 aerosol cans of ICI Dry, Lubricant 96 x 1 metre lengths colour-coded connecting wires 2 air spaced 2 gang tuning condensors 2 solid diselectric 2 gang tuning condensors 10 compression trimmers 6 Rocker Switches 10 amp mins SPST 5 Rocker Switches 10 amp SPDT Centre Off 4 Rocker Switches 10 amp SPDT Centre Off 1 24 hour time switch mains operated (s.h.) 1 6 hour clock times witch mains operated (s.b.) 2 6 vo perated reed switch relays 10 neon values make good night lights
- 49
- 10 neon valves make good night lights 2 x 12V DC or 24V AC, 4 CO relays 1 x 12V 2C O very sensitive relay
- 51

- 1 x 12v 2C O very sensitive relay
 1 12v 4C relay
 2 mains operated relays 3 x 8 amp changeovers
 1 locking mechanism with 2 keys
 Miniature Uniselector with circuit for electric jigsaw
 5 Dolls' House switches
 5 ferrite rods 4" x 5/16" diameter aerials
 4 certific place and by with 1 8 Marcar entitle

- 61 4 ferrite slab aerials with L & M wave coils
- 4 200 ohm sarpieces
- Mullard thyristor trigger module
 assorted knobs { spindles
 different thermostats, mainly bi metal
- Magnetic brake stops rotation Instantly
- 66 67 Low pressure 3 level switch

- Low pressure 3 level switch
 2 25 watt pots 8 ohm
 2 25 watt pots 900 ohm
 4 wire wound pots 18, 33, 50 and 100 ohm
 4 wire wound pots 50 ohm
 1 time reminder adjustable 1-60 mins
 5.5 amp stud rectifiers 400V
 1 mains shaded pole motor ½ stack ½ shaft
 2 5° ali fan blades fit ½ shaft
 Wains motor suitable for above blades
 1 mains motor suitable for above blades
 1 mains motor with gear box 1 rev per 24 hours
 2 mains motors with gear box 16 rpm
 4 11 pin moulded bases for relays
- 93 4 11 pin moulded bases for relays
- 5 87G valve bases
- 95
- 4 skirted 89A valve bases
 1 thermostat for fridge
 1 motorised stud switch (s.h.)
 1 2) hours delay switch
- 103
- 105
- 1 23 hours delay switch
 6V mains power supply unit
 1 43V mains power supply unit
 1 5 pin flex plug and panel socket
 15 "speaker size radio cabinet with handle
 103" spindle type volume controls
 10 slider type volume controls
 1 heating pad 200 watts mains
 1 1W amplifier Mullard 1172 107
- 112
- 118

- 1 1W amplifier Mullard 1172
 Wall mounting thermostate 24V
 Teak effect extension 5" speaker cabinet
 p.c.b. with 2 amp full wave and 17 other recs
 10 mtrs twin screened flex white p.v.c. outer
 2 plastic boxes with windows, ideal for interrupted beam switch etc
- 3 varicap push button tuners with knobs 155 188
- 1 plastic box, sloping metal front, 16 x 95mm, average depth 45mm 241 -
- 1 car door speaker (very flat) 6} 15 ohm made for Radiomobile 2 speakers 6" x 4" 15 ohm 5 watt made for
- Radiomobile
- 266 -2 mains transformer 9V A secondary split primary so
- 2 mains transformer 37 yr secondary spin primary so OK also for 115V 1 mains transformers 15V 1A secondary p.c.b. mounting 2 6V 0.6V mains transformer .3A p.c.b. mounting

- 40 double pole leaf switches 1 7uf 660V 50hz metal cased condenser 2 2¼m. 80ohm loudspeakers 365
- 453
- 463
- 2 2 jim. 800hm loudspeakers 2 2 jim. 80hm loudspeakers 1 mains operated relay with 2 sets c/o contacts 2 peckets resin filler/sealer with cures 3 5A round 3 pin plugs will fit item 193 4 7 segment I.e.d. displays
- 466
- 470
- 4 pc boards for stripping, lots of valuable parts
 1 5° 4ohm speaker with built in tweeter fladiomobile
 1 3A double pole magnetic trip, saves repairing fuses
 4 1000uf 25V axial electrolytic capacitors

TELEBUONE BITE

TELEPHONE BITS
Master socket (has surge arrestor - ringing condenser etc) and take:
8.T. plug £3.95
Extension socket £2.95
Dual adaptors (2 from one socket) £3.95
Cord terminating with 8.T. plug 3 metres
Kit for converting old entry terminal box to new 8.T. master socket
complete with 4 core cable, cable clips and 2 8T extension
sockets £11.50
100 mtrs 4 core telephone cable £8.50

COMPACT FLOPPY DISC DRIVE EME-101

The EME-101 drives a 2" disc of the new standard which despite its small size provides a capacity of 500k per disc, which is equivalent to the $3\frac{1}{2}$ " and $5\frac{1}{2}$ " discs. We supply the Operators Manual and other information showing how to use this with popular computers: BBC. Spectrum, Amstrad etc. All at a special snip price of £27.50 including post and VAT. Data available separately £2, refundable if you purchase the drive.

EVERLASTING BATTERIES!

Well not gaits, but if you don't switch a on, the lithium battery has an almost indefinite shelf life, which makes it suitable for emergency, standby 8 similar applications, also for quartz clocks and instruments that drew only microscopic currents. The lithium battery we have is 3V and about as tile gant thick as 2p coin. Price 2 for £1 ref 80 558. Note these plug into Dil socket our ref 80553.

3 POLE MODEL MOTOR

ed will increase steadily as the voltage is will injure to thim as now as 1,39 am speed will into less should be seed remains constant — a increased, at 59 however a governor takes over and the speed remains constant — a ideal motor for models. Size approx 28mm ox 40mm easily reversible and with good length spindle 60p each our ref 8M30.

CASSETTE STEREO TAPE HEADS

With mounting brackets arase £1 pair ref B0541.

OPTO INTERRUPTER

s of a IR emitter mounted close to light dependent resistor when light or IR is ted the change of resistance can be made to switch or operate a relay – useful nting, motor stopping etc. Price 2 for £1 ref 80545,



VENNER TIME SWITCH

VENNER TIME SWITCH Mains operated with 20 amp switch, one on and one off per 24 hrs. repeats daily automatically correcting for the lengthening or shortening day. An expensive time switch but you can have it for only £2.95 without case, metal case —£2.95, adaptor kit to convert this into a normal 24hr. time switch but with the added advantage of up to 12 on/offs per 24hrs. This makes an ideal controller for the immersion heater. Price of adaptor kit is £2.30. is £2.30

12 volt MOTORS BY SMITHS
Made for use in cars, etc. these are
very powerful and easily reversible. Size
3½ long by 37 dis. They have a
good length of ½ "spindle —
1/10 hp £3.45
1/8 hp £5.75. 1/6 hp £7.50



SOUND TO LIGHT UNIT



Complete kit of parts for a three channel sound to light unit controlling over 2000 watts of lighting. Use this at home if you wish but it is plenty rugged enough for disco work. The unit is housed in an attractive two tone metal case and has controls for each channel, and a master on/off. The audio input and output are by §" sockets and three penel mounting fuse holders provide thyristor protection. A four pin plug and socket facilitate ease of connecting lamps. Special price is £14.95 in kit form.

This Month's Snip

This Month's Snip

9" VOU DR MONITOR does to work with computer or view camera uses Philips
black and within the ref M24/300W. Which tube is implesion and X-Rey radiation
protected VOU is brand new and has a time base and EHT circutty. Requires only a
150 of supply to ser it going. It's made up in a leaguered mate if harmouth but has
open sides so should be cased (if you are handy with a trill and file you could make
a case out of two of our 6¹/₉" speaker cabiners). The VOU comes complete with
circuit diagram and has been line tested and has our six months guarance offered
at a lot less than some firms are easing for the tube ofeno, only (16 light £3 post.
We also have some that laided the line test, again brand new but offered without
purantees at \$6 but £3 post. We do a bit for the 16V 2A pau to operate this monitor price is £3 our livel 3P26.

SLIDE SWITCHES

m single pole change over or on/off. Price 5 for £1 ref

LOW VOLTAGE RELAY

ts, 5a c/o contacts. Brand new offered at a silly price 2

POLARISED RELAY

Depending upon its direction dc current as low 14 Ma malas this open circuit, so it could be used to protect delicate instruments or as on earth leakage, or reverse voltage trip etc. 2 for £1 ref 80549.

SLOTTED OPTO SWITCH Infar and enviter and sensor mounted in slotted moulding, so that the enviter beam when brothen makes a contactless switch, can be used in electronic ignition, speed sensing etc. etc. Prize 2 for £1 of 80545.

24hr TIME SWITCH Beautifully made with West German precision. Just under 4" square with 15amp c/o contacts can be set anywhere around 24hr dial to the nearest 15 mins also with a overide switch. Ret 8P6 but hurry we hav early 300. Price £8,

COMPUTERS

The Acon "Electron" as used in many schools for games and serious jobs. Works into colour or Black and White TV, Proper price was £199, our Price, tested and working £45 ÷ £3 post, tested but slightly fluidly £30 ÷ £3 post and listly tested but not working £20 ÷ £3 post, all are new and complete with imains \$8 ut, 300 page handbook, TV lead, and starter cassette. Full range of Software also in stock

TELEPHONE LEAD

3 mits long terminating one and with new 81, flat plug and the other and with 4 correctly coloured coded wifest to fit to phone or appliance. Replaces the lead on old phone making his shit bole for new 81 socker. Prise £1 nf 80552 or 3 for £2 nf 2*f164.

POWERFUL IONISER

Generates approx. 10 times more IONS than the ETI and similar circuits. Will refresh your home, office, shop, work room etc. Makes you feel better and work harder – a complete mains operated bit, case included £9,50 + £2 P&P.

J & N BULL ELECTRICAL Dept. R.E., 250 PORTLAND ROAD, HOVE, **BRIGHTON, SUSSEX BN3 5QT**

MAIL ORDER TERMS: Cash, P.O. or cheque with order. Orders under £20 add £1 service charge. Monthly account orders accepted from schools and public companies. Access & 8/card orders accepted. Brighton 0273 734648 or 203500.

NEW ITEMS

£2 POUNDERS*

ork switch and thermostat for boiler control

- 1 Compined cleanward syntch and the muscle our control
 1 30e retary switch, surface mounting with pointer knob
 1 25e retary switch, surface mounting, cover engraved, high, mi 29123

- 2P124 2P127 2P129 2P131 2P132 2P133 2P134 2P135
- 2P136 2P137

- 2P138 2P141 2P142 2P144 2P145
- 1 25s rotary swirch, surface mounting, cover engraved, high, medium I off
 1 26kr, 001 mfd block condensor
 1 30k bridge rectifier assembly on heat sinks
 1 10pm motor 115V so supplied with adeptor for 230V
 1 Crouzet motor 230V ffs the Crouzet gearbox
 1 claiming heart-stat for fire warning or protection
 1 Circuit treating 20k Caliform erf C50
 1 99 V50mA pau, plags into 13s socket
 1 0m 10 conductor wine corn cable
 1 2 km element mode for targential blowers
 1 Thermo cough, stainless steel tipped for measuring internal heat
 1 Mains treasformer 20v 4-0 20v 1s using the mounting
 1 rechargeable batter of bias 4 AM societ rag ended
 10m 4 gair intercorn cable White PVC outer
 1 10,000 of 70V d.e. smoothing capacities
 1 10 w 1006m lise menticing timesformer
 1 10v 1006m lise menticing timesformer
 1 1 Tachinical information on 3" FD0 orthonoloble if you buy fdd
 5 dff better governed on sor
- 2P147 2P148 2P149

- 27197 1 Tow Loomer law macrosing transformer 27188 1 Technical information on 3° FD0 orhandable if you buy fod 27148 5 diff bortery operated model motors 27150 1 PSU cheasis with all components for 24V 2A d.c. unwered 27151 1 Metal box 14½ x 1 4 x 4 with lid add £2.00 port 27152 1 Metal box 14½ x 1 4 x 4 with lid add £2.00 port 27153 1 Two station intercom unused but liles reject 27154 1 Read charge plug into 13a socket 5.7V. 7UA output 27154 1 Read charge plug into 13a socket 5.7V. 7UA output 27155 1 Read charge plug into 13a socket 6V. 994 output 27155 1 Read charge plug into 13a socket 6V. 994 output 27155 1 Read charge plug into 13a socket 6V. 994 output 27155 1 Seniar transformer growing 16, 17, 18 & 20V 60W 27156 1 3a plug adoptor hasel talest 3 x 13a plugs 27151 1 6° diagnost side curturs 1 27160V AC 1500V 6C 27163 1 AC Working appacent 21V 860V AC or 1500V 6C 27160V AC OR AC OR AC OR AC OR AC OR AC OR A
- £3 POUNDERS*

- POUNDERS®

 1 DC voltage, doubler or halver for 12V to 24V 12 to 6V 24 to 12V

 1 24h trime switch Sangarino, new condition Guaranteed 1 year

 1 2V 500mA psu plags in 13a socket

 1 Mains transformer 50V 2A with 6:3 plint light winding, upright mounting, butly shrouded

 1 Noise Ritter of fir in mains lead of appliance up to 75a

 1 wasterycord case well table 200 went transformer

 1 signal box 3 lamps on face plate of metal box size 5 j x 3 l

 1 cholse and starts to word 8 "Noursecent table at 125W

 1 22V 3a mainst transformer with bridge next fitted on top panel

 1 D-5a armster 3 lb at 6c are supament

 1 power factor correction condense 35x1 350ac

 1 200vs and transformer 201 to 115V transfel and psuddetd £1.50 post

 1 30° 0-30° tapped 20° 0-20° 100vs

 1 31° 10gpy visit for Amstrad etc.

 1 7 Flectricians plans 3p13 3P15 3P16 3P17 3P18 3P20 3P21 3P22 3P23 3P24 3P25

£4 POUNDERS*

- 1 Car Ratio serial
 50m low loss co-ex 75ohm + £1 port
 50m low loss co-ex 75ohm + £1 port
 3 Hortsman lime and set swetches 15smp
 1 150w mains transformer ("c core 43y 3.5A secondary
 1 powerful motor 2" stack fitted with gearbox final speed 80rpm in operated, could operate door openar etc.
 1 Unisatedora 3 pole 25W, 50Y coil standard size
 1 Voh mater with displat display (IDIGNSOR)
 1 12V dc motor will fit to gearbox 4P20
 1 Gasr train giving speed reduction
- 4P18 4P19 4P20
- £5 POUNDERS*
 5P86 1 Transformer uproof
- Trensformer upright mounting 230/240V primary 2 x 100 1s secondary
 1 Transformer in writerproof metal box 24V 5A add £2 post
 1 8 bank heating element sech 2 bev ideal convector heater
 1 18" long tangenrial blower with motor at one and
 1 14" blower, motor in middle

- 5P88 5P89 5P90 5P91 5P92 5P93 5P94 5P95 5P97 5P98a 5P98b
- = 1.16" blover, motor is middle
 10m Audio chee double screened 750hm super low loss for TV
 1.8" Alarm Bell 24V dc or ac
 1.0" Carrent stranformer 14V out with 1s dc input
 1.1 Virtage photo cell
 1.1 Impedance martiching transformer D-4-5-8-160 ohm 100 add £150 post
 1.0-90s ammeter for mounting outside control panel
 1.0-180s ammeter for mounting outside control panel
 1.1 Main's opin etail blover cantribugal output size app, 5" x 1 ½"
 1.1 Main's opiner 45s sevind 3 x 15e fused circuits
 1.1 Main's plaint 45s sevind 3 x 15e fused circuits
 1.1 Model motor 1 rpm from 6V reversible

£7 POUNDERS*

- £8 POUNDERS*
- former 10a upright mounting 230/240 primary 16v 10a
- secondary 1.6" underdome alarmbell suitable for a fine alarm or burglar alarm mains
- ope at al.

 1 heat sink big powerful so ideal for power transmitter.

 1 heat sink big powerful so ideal for power transmitter.

 1 1/₂ he moter 900 rpm capacitor run.

 1 24hr time switch 2 on offs 16a c/o contact 3" x 3" x 1½".

 1 2 Reps trainel winsible run; big.

 1 Papst fan 3½ x 3½ x 1½ 230V metal bodied.

- £10 POUNDERS*

- POUNDERS*
 I mercible more with paerbox 104-pm Pannilux
 1 100a time switch 1 on/off per 24th extre triggers £1 pair
 1 Max demand meter 230 ac mains
 1 powerful air mover 2 zmall type blowers with motor in middle
 1 mains operated blazon
 1 12V slarm bull really loud, mains operated, in bon case + £5 post
 1 super metal box size 19° x 20° x 7° deep lockable + £3 post
- 1 super metal box size 19" x 20" x 7" deep lockable + £3 pest

 1 sensitive volt metar railey

 1 huit nachine heart 3 huit wheels each stapper motor opereted

 1 big parel meter face size 4\frac{3}{2} \times 2004A movement scaled 1-10

 1 100W add to transforme 50-6-50W primary 5 ohm secondary

 1 "Secretary" phone auto-deline complete unrested sold as such

 1 12V engine cooling fan

 1 instrument pau on pch has 4 outputs 1,2V/,5V 8A/12V 5A/5V 5A

 1 day time swirch 16s c/c contacts sep switches for each day

 1 68 rpm 1/5th hp motor reversible 10P22 10P23 10P24
- 10P25

10P32 £15 POUNDERS*

- | POUNDED | 1 libit for 115W libit file on 1 libit for 115W libit file on 1 libit for pau to supply one or two 15P1 amps 1 time switch bettery or mains operated 16a c/o contacts, 7 day programmable has 38hr reserve

£25 POUNDERS* 1 1500 PSI hydraulic pump 24V dc motor, made for operating aircraft under carriage etc.

LIGHT CHASER KIT motor driven switch bank with connection diagram, used in connection with 4 sets of xmas lights makes a very eye catching display fo home, shop or disco, only £5 ref 5P56.







QSL MAIL BOX HEREFORD HR4 7TA. UNITED KINGDOM

QSL MAIL BOX is the alternative professional QSL CARD madedicated to the rapid distribution of QSL CARDS efficient	ailing service ly worldwide
NO WAITING NO POSTAGE	NO LIMITS
Membership to QSL MAIL BOX is open to all AMATEURS and wish to confirm those all important QSOs.	nd SWLs who
All member's QSL CARDS received by QSL MAIL BOX will be each month on the same day each and every month by FI MAIL or AIRMAIL. FREE of post and packing charges r Quantity. So all QSL CARDS in your box on your despatch mailed to you.	IRST CLASS egardless of
NO WAITING NO POSTAGE	NO LIMITS
Membership to QSL MAIL BOX is by annual subscription. Justine form below (Photocopies accepted) include your subscription to us and our worldwide QSL MAIL BOX is at your second to the property of the proper	iption, return
DON'T DELAY QSL 100% VIA MAIL BOX TODAY 73s and 88s Good DX	DE GOHGU
DAY MONT	TH YEAR
DATE	
CALLSIGN	
NAME	
ADDRESS	

ANNUAL SUBSCRIPTION:CHEQUE/POSTAL ORDER/MONEY ORDER. £7.50 inc VAT

POST CODE

COUNTRY

Subscription receipts will be forwarded on your first despatch date

RETURN TO

QSL MAIL BOX. HEREFORD. HR4 7TA. UNITED KINGDOM