RAGIO & ELECTION ELECTION STANLARY 1989 £1.95 ELECTION STANLARY 1989 £1.95

The communications and electronics magazine //orld

MULTIPLE OUTPUT LOW VOLTAGE POWER SUPPLY CIRCUIT



HEATSINKS: THE IMPORTANCE OF KEEPING YOUR COOL

DX-TV RECEPTION REPORTS MEDIUM WAVE DXING NETWORK 934



${f RAYCOM}$

Raycom wish all customers a very merry Christmas and a happy New Year

New opening hours: 9.00am-5.30pm 5 Days, late night Friday (until 7.00pm). Closed all day Thursday RAYCOM SPECIAL CHRISTMAS BOXES AVAILABLE DURING DECEMBER ONLY

Challenger BJ 200 Mk2

HF/VHF Scanning Receiver ☆ 26-520MHz (with gaps) ☆ Included Civil and Most of Military Airband ☆ 16 memory channels Search scan

priority function and delay ☆ c/w Raycom Air Band antenna FREE

£189 00 P& P £10 00



CTE1600 (same as IC2E)

- * Inc FREE 2m mag mount ant
- * 144-148MHz. c/w NiCad chrar
- ★ 2.5W output * Ideal mobile/
- portable use

£149.00. P&P £10.00 (while present stocks

receiver

antenna

Bearcat

BC 200XIT

The super new scanning

★ 29-956MHz (with gaps)

★ 200 memory channels

* C/w FREE mobile



Dual-band mobile package

Icom IC3200 144-430

transceiver

★ C/w FREE dual band mobile ant



* 25W on both bands.

* Built-in duplexer

£399.00. P&P £10.00 (while stocks last)

The ultimate receiving stations

Icom ICR7000 V-UHF receiver

+ Inc FRFF

Royal 1300 discone * 25-1300MHz (2GHz) £925.00. Carr £10.00 (limited stocks)

Icom ICR71 SW receiver

* FREE long wire

receiving ant ★ Covers all

short wave bands

£825.00. Carr £10.00 (limited stocks)



HF station package

Yaesu FT747GX all band/mode transceiver

* C/w FREE 20A metered PSU



* Inc Raycom Mk2 Rx mod *

★ Continuous coverage receiver £725.00. Carr £12.50 (limited supplies)

Our famous Yaesu FRG9600 packages

* FREE

Royal 1300 25-1300MHz discone

* Supplied



specification ★ Wide choice of options Mk2 60-950MHz £545.00 Mk5 100kHz-950MHz £699.00 P&P £10

★ C/w NiCad/charger £239.00 P&P£10.00

★ Detachable NiCad

Raycom Communications Systems Ltd International House, 963 Wolverhampton Road Oldbury, West Midlands B69 4RJ

Telephone 021 544 6767. Fax 544 7124. Telex 336483 Identi-G

00

25 123 430

Call in easy to get to, easy parking

Raycom gives you more purchasing power!

For fast service phone in your order with any major credit card, or in most cases we can offer you instant credit of up to £1,000.00 (subject to status). Raycom are licensed credit brokers. APR 29.8% subject to variation. Free credit on certain products at MRP prices, 50% deposit and six monthly payments. Please telephone for more details and application

PLEASE TEL: 021 544 6767



FOR THE BEST IN AMATEUR RADIO

New Icom super rigs

Raycom news box

multiband dipole kits with

balun...colinear antennas,

dipoles, groundplanes. . .all

at silly low prices. . .Ten-Tec

transceivers...new range of

antennas...Sony receivers

and accessories. . . super

transceivers. . . Royal 1300

AH7000) now £59.50. . .full

Bearcat-Uniden scanner

range in stock...new range

Remember we now close on

Thursdays. . . by the time you

again...please phone ASAP

deals on Standard C500

antenna (same as Icom

of mobile scanning

antennas available.

should be available

for details. . .73 es 88

read this, Uniden 2830s

accessories...Butternut

antennas...latest Icom

mobile and hand-held

2/70 dual band mobile

Just in. . .professional

antennas from TCL, HF

transceivers...MFJ

- ★ Icom IC2GE £265.00
- ★ Icom IC32E £399.00
- ★ Icom IC3210E £499.00

Expandable Rx POA Call us for the best deal around.



Ordering info our new mail order dealth and the low dispatch many items same day full and all a up to 14 days delivery time if suggested a gethod. If ordering by mail, place and state your daytime te products over \$750.00 carriage me for personal cheques to clea

New Infoline 0836 282228 available 5-9pm (weekdays only)

Full range of Icom, Yaesu, Bearcat-Uniden, MFJ, Butternut, Jaybeam, Tonna, Welz in stock. Most products and label in this magazine available at Raycom, plus our special package deals. Call now for details.

CONTENTS

- 6 Multiple Output Low-Voltage Power Supplies
- 9 DX-TV Reception Reports
- 13 ATV on the Air
- **14 Network 934**
- **16 Amateur Radio World**
- 20 Heatsinks
- 22 Medium Wave DXing
- 24 Data File
- 29 Short Wave News
- 31 Free Classified Ads
- 34 Advertisers' Index
- 34 Advertising Rates & Information

ON THE COVER

This month's cover shows: (top) the 2001A function generator. Bottom: the 6002D frequency counter. Both items are produced by: Global Specialties, 2nd floor, 2-10 St John's Street, Bedford MK42 0DH, Tel: (0234) 217856

Editorial

Jain Mackenzie Penny Phillips

Advertisement Manager Marian Vidler

Advertisement Executive Maria Smith

Publisher Peter Williams

Published by

Radio & Electronics World Magazines Sovereign House Brentwood, Essex. CM14 4SE, England Tel: (0277) 219876

ISSN 0262-2572

Printed In Great Britain

Newstrade sales

S M Distribution 6 Leigham Court Road Streatham, London SW16 2PG. Tel: 01-677 8111

Subscriptions Tel: 01-684 9542

© Copyright 1988 Radio & Electronics World Magazines

Safety in the shack

Some of the constructional projects featured refer to additions or modifications to equipment; please note that such alterations may prevent the item from being used in its intended role, and also that its guarantee may be invalidated. invalidated.

When building any constructional project, bear in mind that sometimes high voltages are involved. Avoid even the slightest risk - safety in the shack please, at all times.

Whilst every care is taken when accepting advertisements we cannot accept responsibility for unsatisfactory transactions. We will, however, shoroughly investigate any complaints. The views expressed by contributors are not necessarily those of the publishers. Every care is taken by RADIO AND SECTIONICS WORLD to ensure that the information given to our readers is reliable. We cannot however guarantee it and we cannot assume legal responsibility for it nor for any effects however caused

1989 * * AMATEUR RADIO DIARIES

A5 Desk Diary

with 32 extra pages containing amateur radio information

> ONLY £2.53 plus 65p P&P

Pocket Diary

with 16 extra pages containing amateur radio information

> **ONLY £1.44** plus 35p P&P

* * **OSL CARDS**

> Have your own design or photograph made into a OSL card

DIY OSL CARDS Five designs and five colours only £2.25 plus 50p P&P per 100

> R W GRAPHICS 355 Cressing Road **Braintree** Essex CM7 6PE Tel: (0376) 45058

SATELLITE TV RECEIVING EQUIPMENT

SATELLITE RECEIVER 80 Channel, Quartz PLL Tuning Programmed for Eutelsat, Intelsat and Astra + 38 spare. Suppliers returns - fully serviced. Limited quantity

£125.00 LNB's for KU band, 10.95-11.7GHz £58.00 Chaparral KU Polarotor £49.00

> SPECIAL OFFER PRICE All three above items @ £215.00

Dish Spinnings 60cm RAW £18.30 90cm RAW £27.45 1.2M RAW £48.10 1.8M RAW.....£92.25

80cm RAW.....£21.55 1.0M RAW..... £40.05 1.5M RAW.....£70.25 2.3M PTD £172.96

KU Band from £58.00 C Band from £76.50 KU Band from £23.25 C Band from..... £24.40

Actuator Arms 12in, Pot type £90.35 18in, Pot type £95.75

Positioner E/W Remote control£82.80

Carriage and VAT to be added to all prices

World Satellite Almanac - contains over 650 pages with full details on satellites, footprints, charts, tables, etc. Price: £15.00 +carriage

The World of Satellite TV - over 200 pages on everything you need to know about selecting, installing, operating and maintaining your satellite earth station. Price: £9.95 +cerrieo

ARRISON ELECTRONICS

Century Way, March, Cambs PE15 8QW Tel: (0354) 51289





P.M. COMPONENTS LTD SELECTRON HOUSE,

TELEX 966371 TOS PM

PHONE 0474 560521

SELECTRON HOUSE, SPRINGHEAD ENTERPRISE PARK, SPRINGHEAD ROAD, GRAVESEND, KENT DA11 8HD

INTEGRATED CIRCUITS	DIODES BYX36-150R Dear Customers
AN103 2.50 LA4401 3.50 SN7410 1.50 TA7609P 3.95 TCA760 2.50 TDA600 2.50 AN124 2.50 LC7120 3.25 SN7421 0.85 TA7629 2.50 TCA800 5.65 TDA600 2.50 AN124 2.50 LC7130 3.50 SN76110N 0.95 TA3104 3.50 TCA800 1.95 TDA600 2.50 AN126 2.50 LC7137 5.50 SN76115N 1.25 TA320A 3.50 TCA800 1.95 TDA600 2.50 AN126 2.50 LM326 4.95 SN76115N 1.25 TA320A 3.50 TCA800 1.50 UPC566H 2.95 AN126 2.50 LM326 4.95 SN76115N 1.25 TA320A 3.50 TCA800 1.50 UPC566H 2.95 AN126 2.50 LM326 4.95 SN76115N 1.25 TA320A 3.50 TDA400 2.50 UPC566H 2.95 AN126 2.50 LM326 AN126 2.50 LM326 AN126 2.50 LM326 AN126 2.50 LM326 AN126 2.50 SN7623N 1.55 TA320A 3.50 TDA1001 2.95 UPC566H 2.95 AN126 2.50 LM326 AN126 2.50 LM326 AN126 2.50 SN7623N 1.55 TA320A 3.50 TDA1000 2.50 UPC566H 2.95 AN126 AN12	## Continued support and wish you for your continued support and wish you all a Very Happy Christmas and prosperous New year. ### We thank you for your continued support and wish you all a Very Happy Christmas and prosperous New year. ### Our stock of valves particularly UK manufacturered items has continued to grow and you can be assured of a continued supply of most types for many years. ### Our stock of valves particularly UK manufacturered items has continued supply of most types for many years. ### Our stock of valves particularly UK manufacturered items has continued supply of most types for many years. ### Our stock of valves particularly UK manufacturered items has continued supply of most types for many years. ### Our stock of valves particularly UK manufacturered items has continued supply of most types for many years. ### Our stock of valves particularly UK manufacturered items has continued supply of most types for many years. ### Our stock of valves particularly UK manufacturered items has continued supply of most types for many years. ### Our stock of valves particularly UK manufacturered items has continued supply of most types for many years. ### Our stock of valves particularly UK manufacturered items has continued supply of most types for many years. ### Our stock of valves particularly UK manufacturered items has continued supply of most types for many years. ### Our stock of valves particularly UK manufacturered items has continued supply of most types for many years. ### Our stock of valves particularly UK manufacturered items has continued supply of most types for many years. ### Our stock of valves particularly UK manufacturered items has continued supply of most types for many years. ### Our stock of valves particularly UK manufacturered items has continued supply of most types for many years. ### Our stock of valves particularly UK manufacturered items has continued supply of most types for many years. ### Our stock of valves particularly UK manufacturered items has con
LA1201 0.96 SABB5608 1.76 TA720AP 2.18 TBA950/2X TDA2680A 2.76 556 0.90 LA1201 1.95 SAS5708 1.78 TA7205AP 1.15 1.80 TDA2690 2.45 723 0.56 LA1201 0.95 SAS90 2.88 TA7208 1.80 TBA990 1.49 TDA3210 2.95 741 0.33	BZY88 Series 0.20 CATHODE RAY TUBES
LA101 0.08 SA859 2.75 TA7222AP 1.90 TBA590Q 1.49 TDA3510 3.80 747 0.80 LA102 1.80 SL809 8 7.08 TA722P 4.28 TA272P 2.80 TDA3560 3.95 748 0.35 LA4140 2.05 SL1919 1.00 TA7310P 1.00 TCA270SQ 7805 0.35 TA7310P 1.00 TCA270SQ 7805 0.35 TA7310P 2.05 TCA650 2.80 7812 0.55 TA7321P 2.25 T	Decca 100 Perca 100 Our stock of 10,000. Universal Tripler 5.45 Decca 1700 Mono 9.95 Please add £3 additional Perca 1730 8.25 Carriage per tiple
AC126	ITT CVC1-9
AF178 1.96 BC327 0.10 BF127 0.39 BR100 0.45 R20099 2.50 2.8549 0.44 AF178 0.49 BR103 0.45 R2009 2.50 2.85496 0.49 AU106 0.96 BC337 0.10 BF154 0.20 BR103 0.95 R2019 2.50 2.85496 0.49 BR103 0.95 R2019 2.50 2.85496 0.49 BR103 0.95 R2019 2.50 2.8415 0.51 BR103 0.95 R2019 0.49 BR103 0.49 BR	NEW RANGE - LOWER PRICES MI 1000M 35.00 MI 1000M 36.00 MI
SC199 0.09	Ray



0474 60521

P.M. COMPONENTS LTD

SELECTRON HOUSE

SPRINGHEAD ENTERPRISE PARK, SPRINGHEAD ROAD FAX NO.0474 333 762 **GRAVESEND, KENT DA11 8HD**

TELEX 966371 TOS PM

	LECTION FROM		OM5B 3.00 OM6 1.75	R19 2.50 R20 1.20	VR105/30 2.50 VR150/30 2.50	4-250A 85.00 4-400A 87.50	6CA7 3.50 6CB5 3.95	7Y4 2.50 8B8 2.50	35A3 3.96 5704 3.50 35A5 4.60 5718 6.18.
DL35 2.50	BRANDED VAL	GY501 1.50	ORP43 2.50 ORP50 3.95 P61 2.50	R1169 \$8.00 R5559 9.50 RG1-125 4.95	VU29 4.50 VU39 2.50 W21 4.50	1000A 425.00 4832 35.00 48/5518	6CB6 1.96 6CD6GA 4.60 6CF6 1.95	8B10 2.50 8BQ5 1.95 8CW5 1.80	35C5 4.80 5725 2.80 35L6GT 2.00 5726 2.80 35Z3 1.98 5727 2.80
DL63 1.00 DL70 2.50 DL73 2.50	ECL86 0.95 ECL805 0.96 EF37A 2.50	GY802 1.50 GZ32 2.50 GZ233 4.50	P41 2.50 PABC80 0.75	RG1-240A 14.50	W61 4.50 W77 5.00	125.00 48Q7A 1.75	6CG7 4.50 6CH6 6.95	8EB8 1.50 8FQ7 1.97	35Z5GT 3.80 5749 2.80 38HE7 8.98 5750 1.85
DL91 3.96 DL92 1.28	EF39 1.50 EF40 4.50	GZ234 2.50 GZ237 4.50	PC86 0.75 PC88 0.75	RG3-250A 6.50 RG3-1250A	W81M 4.50 W729 1.00 W739 1.50	48Z6 1.95 4C28 25.00	6CL6 3.25 6CL8A 1.50	10D2 1.25 10DE7 2.50 10DX8 2.50	40KD6 8,80 5751 2,96 42 8,95 5763 8,80 47 8,00 5814A 3,28
DL93 1.10 DL96 2.50	EF42 3.50 EF50 2.50	HBC90 1.95 HF93 2.80	PC97 1.10 PC900 1.25 PCC84 0.40	35.00 RK2K25 62.50 RPY18 2.50	X24 4.50 X41 4.50	4C35 145.00 4CX125C Eimac 150.00	6CM7 2.95 6CS6 0.75 6CS7 0.95	10EB8 1.98 10EW7 2.95	47 8.00 5814A 3.28 5823 9.80 5085 1.96 5829WA 6.80
DLS16 10.00	EF54 4.90 EF55 4.95 EF70 1.20	HL41 3.50 HL90 3.50 HL13DD 3.50	PCC85 0.55 PCC88 0.70	RPY43 2.50 RPY82 2.50	X86/X65 4.96 X76M 1.96	4CX250B 45.00 4CX250BM	6CW4 8.00 6CX8 2.50	10F1 0.78 10GK6 1.95	50C5 0.96 5840 3.80 50CD6G 1,96 5842 11.00
DM70 3.95 DM160 6.60 DOD-006 79.50	EF73 3.80 EF80 0.86	KT8C 7.00 KT33C 3.50	PCC89 0.70 PCC189 0.70	RR3-250 15.00 RR3-1250	XC24 1.50 XC25 0.50	4CX250K	6DC6 2.36 6DJ8 1.00	10P14 2.50 11E3 55.00 11R3 5.50	50EH5 1.80 5863 95.00 50JY6 2.98 5886 13.96
DY51 1.50 DY86/87 0.75	EF83 3.96 EF85 0.60	KT36 2.00 KT44 4.00	PCC805 0.70 PCC806 0.80 PCE82 0.80	36.00 S6F17 5.96 S6F33 28.95	XFW47 1.50 XFW50 1.50 XG1-2500	115.00 4C250R 125.00 4CX350A	6DK6 1.80 6DQ5 8.50 6DQ6B 2.50	12A6 3.95 12AD6 1.50	53KU 4.80 5894 39.80 7581 3.80 5899 4.80 75C1 4.80 5963 1.75
DY802 0.85 E55L 49.50	EF86 2.25 EF86 Mullard 4.50	KT45 4.00 KT61 5.00 KT63 2.00	PCF80 0.65 PCF82 0.60	\$11E12 38.00 \$30/2K 6.50	75.00 XL628FT 7.50	100.00 4CX350F 95.00	6DT6A 1.50 6DW4B 3.50	12AE6 8.50 12AHZGT 4.95	80 4.80 5965 2.18 83 8.80 6005 1.88
E80CC 19.50 E80CF 12.50 E80F 16.50	EF86/CV4085 8.00	KT66 USA 9.95	PCF84 0.68 PCF86 1.20	\$104/1K 10.00 \$109/1K 15.00 \$130P 5.95	XNP12 2.60 XR1-1600A 48.50	4CX1000A 428.00 4CX1500B	6EA7 2.50 6EA8 2.50	112AT6 1.25 112AT7 1.15	83A1 7.50 6021 3.86 85A1 6.50 6057 3.76
E81CC 8.50	EF89 1.50 EF91 1.95	KT66 GEC 25.00	PCF87 1.25 PCF200 1.80 PCF201 1.80	\$130P 5.95 SC1/800 5.00 SC1/1100 6.00	XR1-3200A 79.80	475.00 475.00 4CX5000A	6EB8 1.75 6EJ7 0.85	112AT7WA 2.50 112AU6 1.50 12AU7 0.85	85A2 2.95 6059 3.75 90AV 17.50 6060 2.25
E81L 12.00 E82CC 4.50 E83CC 4.50	EF92 2.15 EF93 1.50 EF94 1.50	KT67 9.00 KT77 Gold lion 11.95	PCF801 1.35 PCF802 0.85	SC1/1200 8.00 SC1/1300 8.00	XR1-6400A 149.50	1000.00 4D21/4-125A	6EM5 2.50 6EM7 2.50	12AV6 1.95 12AV7 2.50	90CG 17.50 6062 4.50 90CV 17.50 6063 2.00
E83F 6.50 E86C 6.50	EF95 1.96 EF86/CV4085	KT81 7.00 KT88 USA	PCF805 1.25 PCF806 1.00 PCF808 1.25	SC1/1400 6.00 SP41 5.00 SP61 3.50	Y65 6.95 YD1100 78.00 YJ1020 42.50	4D32 125.00 4GS7 2.25	6EV8 1.78 6EV7 2.86 6EW6 1.50	12AX4GTB 1.50	91AG 9.00 6064 3.28 92AG 19.50 6067 7.00
E88CC 3.80	6.00- EF97 0.90-	10.96 KT88	PCH200 1.80 PCL82 0.85	ST11 5.00 STV280/40	YJ1060 265.00 YL1060 195.00	4GV7 2.25 4JC6A 2.95	6F1 2.00 6F5 5.50	12AX7 0.95 12AX7WA 2.50 12AX7S 7.95	92AV 19.50 6072 6.95 95A1 6.50 6080 8.50 100E1 10.00 6080WA 9.50
E88CC Mul- lard 4,96 E88CC-01 6,95	EF98 0.80- EF183 0.75- EF184 0.86-	Selectron 18.00 KT88 GEC	PCL83 2.50 PCL84 0.75	11.95 SU42 4.95	YL1070 195.00 YL1071 195.00 YL1290 65.00	4KT6 1.50 4X150A 35.00	6F6G 2.50 6F7 5.50	12AY7 3.96 1284A 4.60	108C1 2.50 6132 10.80 150R2 6.80 6136 2.50
E90CC 7.96 E90F 7.96	EF731 4.50 EF800 11.00	22.50 KTW61 2.50	PCL85 0.80 PCL86 0.85 PCL805 0.90	TB2-5/300 95.00 TB2-300	YL1290 68.00 YL1440 480.00 Z77 1.20	4X500A 380.00 5A/102D 9.60	6F13 3.00 6F14 1.00 6F17 2.78	12BA6 2.50 12BE6 1.95	150C1K 9.00 6146B 9.80 150C2 2.80 6146W 12.50
E91M 4.50 E92CC 3.96	EF804S 19.50 EF805S 25.00 EF806S 25.00	KTW62 2.50 KTW63 2.00	PD500 8.95 PE1-100 89.00	195.00 TB3-750	Z300T 6.00 Z302C 12.00	5A152M 9.00 5A163K 10.00 5A170K 6.25	6F23 0.60 6F24 1.25	128H7A 3.60 12BL6 1.75 12BR3 1.95	185BT 1.80 6156 72.00 211 33.50 6157 2.50
E99F 6.99 E130L 18.80 E180CC 9.80	EF812 0.65 EFL200 1.50	KTZ63 2.50 LB7-20 95.00 LS98 6.95	PEN25 2.00 PEN40DD 3.00	115.00 TB3-2000	Z359 9.00 Z520M 4.00 Z700U 9.80	5A-180M 9.00 5A-206K 10.00	6F25 1.25 6F28 1.25	128Y7A 3.50 12C8 2.50	230D 15.00 6158 3.20 231D 18.00 6189 4.50
E180F 6.50 E182CC 9.00	EFP60 3.50 EH90 0.72	M508 195.00 M5143 155.00	PEN45 3.00 PEN45DD 3.00 PEN46 2.00	460.00 TBL2-300 395.00	Z759 19.85 Z803U 18.95	5AM8 2.18 5AN8 1.20 5B-110M 10.00	6F32 1.25 6F33 12.50 6FH5 6.50	12CA5 1.95 12CX6 1.20	250TH 150.00 6201 6.48 307 5.00 6205 6.95
E186F 8.50 E188CC 7.50	EK90 1.80 EL32 0.96 EL33 8.00	M5199 295.00 M8079 6.00 M8082 7.50	PFL200 0.95 PL36 1.75	TBL2-500 495.00	ZA1000 12.50 ZA1001 1.50 ZM1001 12.00	5B-254M 14.80 5B-255M 19.80	6FH8 5.95 6FL2 4.50	12DQ6B 3.80 12DW4A 3.50 12DZ6 3.96	404A-10 0.95 6267 4.50 425A5 6.00 6299 250.00
E285L 12.80 E280F 18.80 E283CC 12.00	EL34 2.96 EL34 Sie-	M8083 3.25 M8091 7.50	PL38 1.50 PL81 1.25 PL82 0.60	TC04/10-02 45.00 TD03-10E	ZM1001 12.00 ZM1005 8.00 ZM1020 6.00	5B-256M 18.00 5B-257M 18.00	6FQ7 4.50 6GE5 3.95	12E1 18.50 12E14 38.00	436A 35.00 6350 3.50 572B 65.00 6360 4.50
E288CC 17.50 E810F 25.00	mans 4.50 EL36 2.50	M8096 3.00 M8098 5.50	PL83 0.52 PL84 0.78	35.00 TD03-10F	ZM1021 6.00 ZM1023 7.96	5B-258M 14.80 5C22 125.00 5CL8A 2.80	6GH8A 2.50 6GK6 3.95 6GJ7 0.85	12FX5 1.98 12GN7 3.96 12HG7 3.96	705A 12.80 6386 14.50 708A 8.00 6442 75.00 713A 25.00 6443 7.00
E1148 1.00 EA50 1.00	EL36 Mullard 3.96 EL37 9.00	M8099 5.00 M8100 5.50 M8136 7.00	PL500 1.10 PL504 1.15	38.00 TDD2A 4.96	ZM1041 14.00 ZM1082 9.00 ZM1084 10.00	5J180E 1950.00	6GM6 2.65 6GS7 2.15	12J5GT 3.96 12J7GT 3.60	723A/B 75.00 6463 7.50
EA52 85.00 EA76 1.95 EA79 1.95	EL38 9.00 EL41 3.50	M8137 7.95 M8161 6.50	PL508 1.75 PL509 4.85 PL519 4.95	TH328 850.00 TH2321 4.95 TP2620 5.50	ZM1175 6.60 ZM1177 9.00	5LJ8 2.95 5R4GB 5.50	6GV8 0.95 6GW8 2.50 6GY5 4.95	12JZ8 2,95 12K7GT 1.50	725A 275.00 15.00 726A 75.00 6550 GE 10.95
EABC80 1.50 EAC91 2.50	EL42 2.00 EL509 Mul- lard 7.80	M8162 5.50 M8183 5.50 M8190 4.50	PL802 8.00 PL802T 3.50	TT11 1.50 TT15 48.00	ZM1202 55.00 ZM1263 4.00	5R4GY 4,95 5TA 5,95 5T8A 1,95	6GY6 2,50 6H1 9.50	12K8Y 1.98 12KU7 1.96 12PE13A 63.00	801A 15.00 6761 12.50 802 25.00 5870 11.50
EAF42 1.20 EB34 1.60	lard 7.80 EL71 4.50 EL81 6.95	M8195 6.50 M8196 5.50	PL820 2.95 PY32 0.60	TT21 45.00 TT22 39.50	1A3 4.50 1AE4 3.50 1AX2 3.50	5U4G 4.80 5U4GB 4.80	6H6 2.50 6H6GT 1.95	12S7GT 1.50 12SA7GT 1.95	803 14.95 6883B 9.95 805 59.00 6973 7.96
EB41 3.95 EB91 0.85 EBC33 2.50	EL83 7.50 EL84 Mullard	M8204 5.50 M8223 4.50	PY33 0.50 PY81 0.70 PT82 0.70	TT100 * 89.00 TTR-31MR 65.00	1822 10.00 1827 85.00	5V4G 2.80 5X4 4.95	6HB7 1.95 6HF8 2.50 6HM5 2.50	12SG7 4.75 12SK7 1.95	807 5.50 7025 2.50 808 5.95 7025S 6.95 810 85.00 7027A 8.50
EBC41 1.95 EBC61 1.80	3.50 EL64 Sie- mans 2.50	M8224 2.00 M8225 3.95 ME1400 3.50	PY83 0.70 PY88 0.65	TY2-125A 86.00 TY4 400 85.00	1835A 48.00 1863A 75.00	5Y3GT 1.95 5Z3 4.80 5Z4GT 2.50	6HQ5 3.50 6HS6 4.95	12SJ7 1.80 12SN7GT 1.85 12SW7 3.50	811 15.00 7032 2.00 812A 35.00 7036 4.95
EBC90 1.95 EBC91 1.95	EL85 4.50 EL86 1.75	ME1401 29.50 ME1402 29.50	PY500A 1.95 PY800 0.79 PY801 0.79	TY7-6000A 600.00	1K3 2.50 1N5GT 2.50 1P28 25.00	6/30L2 0.70 6A203K 9.00	6HS8 2.95 6HZ6 3.50	12SY7 4.80 12X4 1.95	813 27.50 7044 6.95 813 Philips 7054 3.95
EBF80 0.95 EBF83 0.95 EBF89 0.70	EL90 1.75 EL91 6.00	MHLD6 4.00 MS4B 5.50 MU14 3.50	Q83-300 72.00 Q83-1750	TY8-600W 368.00 TYS2/250	1R5 0.90 1S5 1.50	6A7 4.95 6A8 1.50 6AB7 4.50	6J4 2.15 6JAWA 3.15 8J5GT 2.80	13D7 3.20 13D9 3.20 13DE7 2.50	35.00 7059 2.50 8298 14.50 7119 9.00 833A 95.00 7167 3.95
EC95 7.00 EBL1 4.50	EL95 1.78 EL152 18.00 EL360 8.75	N37 12.50 N78 9.85	139.50 QB5-3500	375.00 U18-20 2.75	1T4 1.00 1U4 1.75 1U5 1.00	6AC7WA 2.00 6AG5 2.50	6J6 2.00 6J7 4.15	13DR7 2.95 13E1 148.00	843 7.50 7189 8.50 866A 8.50 7193 7.50
EBL21 4.50 EC52 0.75 EC70 1.75	EL500 1.96 EL504 1.96	OA2 1.50 OA2WA 2.50 OA3 2.50	995.00 QE03-10 4.95 QQE02-5 19.50	U19 11.95 U24 2.00 U25 0.90	1X2B 2.50 2A3 16.50	6AG7 1.95 6AH6 3.50 6AJ4 3.50	6J7G 4.15 6JB6A 7.95 6JE6C 7.50	13EM7 3.50 14B6 4.80 14B7 3.50	872A 20.00 7199 7.50 873 80.00 7247 4.95 954 1.00 7475 5.00
EC81 7.95 EC86 1.95	EL506 5.95 EL509 5.25 EL519 6.96	OB2 1.50 OB2WA 2.50	QQE03-12 7.95 QQE03-20	U26 0.90 U35 3.50	2AS15A 11.50 2B7 2.50 2B22 69.50	6AJ7 2.00 6AK5 1.95	6JM6 7.50 6JUBA 2.50	14R7 3.50 15E 5.50 16AQ3 1.95	955 1.00 7486 153.00 9584 1.00 7527 85.00
EC88 1.95 EC90 1.50 EC91 5.50	EL802 3.86 EL821 6.95	OC3 2.50 OD3 2.50	35.00 QQE06-40 45.00	U37 9.00 U41 8.95	2C36 70.00 2C39A 32.50	6AK6 2.50 6AL5 0.85	6JS6C 8.50 6K7G 2.00 6K8G 3.00	16GY5 2.95 16H 0.40	1299A 0.50 7551 8.50 1626 3.00 7558 9.45 1758 95.00 7581A 9.95
EC93 1.50 EC95 7.00	EL822 12.96 ELL80 22.50 EM34 12.50	OM4 2.50 10.95 KT88 Selectron	QQV02-6 19.50 QQV03-10 5.50	U50 2.00 U82 3.00 U191 0.70	2C39BA 39.50 2C40 37.00	6AM4 3.25 6AM5 8.00 6AM6 1.95	6KD6 8.95 6KG6A 6.95	16L 0.40 17A8 3.50 17AX4GTA	1849 318.00 7586 18.00 1927 25.00 7587 19.50
EC97 1.10 EC8010 12.00	EM34 18.50 EM83 1.65 EM84 1.65	17.50 KT88 Gold lion 18.95	QQV03-10 Mullard 15.00	U192 1.00 U193 1.00	2C42 29.50 2C43 60.00 2C51 2.50	6AN5 4.80 6AN8A 4.80	6KM8 2.50 6L1 2.50	1.95 178E3 2.50	2040 25.00 7591A 8.95 7609 47.00
ECC32 3.50 ECC33 3.50 ECC35 3.50	EM85 3.95 EM87 2.80	KTW61 2.50 KTW62 2.50	QQV03-20 25.00 QQV06-40A	U251 2.50 U801 3.50 UABC80 1.00	2CY5 1.50 2D21 1.95	6AQ5 1.75 6AQ8 1.00 6AR5 5.95	6L6GC 2.95 GL6GC USA 8.50	17DW4A 2.95 17EW8 0.95 17J78 4.50	2050W 6.95 7699 75.00 4004A 11.50 7699 25.00 7788 25.00
ECC81 1.80 ECC81 Special	EN32 15.00 EN91 1.95 EN92 4.50	KTW63 2.00 KTZ63 2.50	27.50 QQV06-40A	UAF42 1.95 UBF80 0.60	2D21W 3.18 2E22 40.00 2E26 7.95	6AS5 1.50 6AS6 2.50	6L6GT 2.95 6L6WGC 5.50	17JZ8 4.50 18D3 8.00 18GB5 3.50	4212H 280.00 7815 59.80 4313C 4.00 7868 7.50
quality 2.25 ECC82 0.85 ECC82	EY51 0.80 EY70 7.80	L87-20 95.00 LS98 6.95 M508 195.00	Mullard 39.50 QQV07-50 55.00	UBC41 3.95 UBC81 1.50	2,555 295.00 2K25 35.00	6AS7G 4.50 6AT6 1.95	6L7 3.50 6L15 3.18 5L19 3.95	19AQ5 3.50 19AU4GT 2.50	43280 9.00 7895 17.50 4471 35.00 7963 7.95 4687A 9.50 8005 95.00
Philips 1.95 ECC83 0.95	EY81 2.35 EY82 1.15 EY83 1.50	M5143 155.00 M1599 295.00	QQZ03-20 42.50	UBF89 1.00 UBL21 1.75 UC92 1.20	2K25 Raytheon 75.00	6AT8 1.75 6AU4GT 2.00 6AU5GT 4.50	6LJ8 2.50 6LD20 1.15	198G6 3.50 19G3 19.50 19G6 9.00	4687A 9.80 8005 95.00 5544 79.80 8020 45.00 5636 5.50 8136 2.15
ECC83 Brimar 2.15	EY84 8.95 EY86/87 0.50	M8079 6.00 M8082 7.50 M8083 3.25	QQZ06 40 45.00 QS75/20 1.50	UCC84 0.70 UCC85 0.50	2K26 95.00 2K29 250,00 2K48 140.00	6AU6 0.95 6AV6 1.95	6LF6 7.50 6LQ6 7.50	19H4 35.00 19H5 33.50	5642 9.50 8156 7.95 5651 2.50 8417 8.95 5654 4.96 8844 25.00
Philips 1.95	EY88 0.85 EY91 5.50	M8091 7.50 M8096 3.00	QS75/40 3.00 QS92/10 5.00	UCF80 1.00 UCH21 2.50 UCH41 2.50	2K56 250.00 2X2A 5.00	6AW8A 3.50 6AX4GT 1.95 6AY3B 1.95	6P28 2.00 6Q7GT 1.50 6R7 3.15	20CV 9.50 20D1 0.70 20LF6 7.95	5670 3.25 8874 218.00
ECC83 Siemens 2.50 ECC83S 3.50	EY500A 1.50 EY802 0.70 EZ35 1.00	M8098 5.50 M8099 5.00	QS95/10 4.85 QS108/45 4.00	UCH42 3.95 UCH81 1.00	3A/107B 12.00 3A/108A 9.00 3A/109B 11.00	6AZ8 4.50 6B8G 1.50	6RHH8 10.00 6S4A 1.50	20LF6 7.95 20L1 0.95 20P1 0.55	5675 28.00 9001 1.50 5679 28.00 18042 10.50
ECC85 1.00 ° ECC86 2.78	EZ40 2.75 EZ41 2.75	M8100 5.50 M8136 7.00 M8137 7.95	Q\$150/15 6.95 Q\$150/30 1.15 Q\$150/40 7.00	UCL82 1.75 UCL83 2.50	3A/110K 12.00 3A/141K 11.50	6B10 1.95 6BA6 1.50	6SA7 1.35 6SC7 1.50	20P4 1.95 20P5 1.15	5687 4.50 18045 10.00 5696 4.50 18046 11.50
ECC89 1.80 ECC91 2.00	EZ80 0.75 EZ81 0.75	M8161 6.50 M8162 5.50	QS1200 3.95 QS1202 3.95	UF41 2.25 UF42 2.25 UF80 1.75	3A/145J 7.50 3A/147J 7.50	6BA7 4.50 6BA8A 3.50 6BC8 0.85	6SH7 1.35 6SJ7GT 1.20 6SK7 1.35	21JZ6 4.95 21KQ6 4.95 21LU8 3.75	OVER 4 MILLION VALVES IN STOCK
ECC91 2.00 ECC189 2.50 ECC801S 6.95	EZ90 1.50 FW4-800 2.96 G55/1K 9.00	M8163 5.50 M8190 4.50	QS1203 4.15 QS1205 3.96	UF85 1.20 UF89 2.00	3A167M 10.00 3A3A 3.95 3A4 1.10	6BE6 1.50 6BG6G 3.00	6SL7GT 1.95 6SN7GT 1.95	21LU8 3.75 24B1 39.50 24B9 39.50	4,000 - Different Types Please enquire for types not listed Specially selected and matched valves
ECC803S 6.95 ECC804 0.60	G180/2M 6.95 G240/2D 9.00	M8195 8.50 M8196 5.50 M8204 5.50	OS1209 3.15 OS1212 3.20 OS1213 5.00	UL41 10.00 UL44 3.50	3A5 4.50 3AT2 3.36	6BH6 1.95 6BH8 1.50	6SQ7GT 1.50 6SS7 1.95 6T8 1.50	25BQ6 1.75 25DQ6B 2.95	CALLERS WELCOME
ECC2000 7.95 ECF80 1.15 ECF82 1.15	GC10B 17.50 GC10D 17.50 GC10/4B 17.50	M8223 4.50 M8224 2.00	QS1218 5.00 QU37 9.50	UL84 1.50 UL85 0.85 UU5 3.50	3822 28.00 3824 12.00	6BJ6 1.30 6BK4 8.30 6BL6 85.00	6U6GT 3.50 6U7G 3.50	25L6GT 1.75 29C1 19.50 29KQ6 8.50	OPEN MON-THUR 9AM-5.30PM
ECF86 1.70 ECF200 1.85	GC10/4E 17.50 GC10/4E 17.50 GC12/4B 17.50	ME1400 3.30 ME1401 29.50	QV03-12 6.50 QV06-20 29.50	UU6 6.00 UU7 8.00	3826 24.00 3828 15.00 3826 1.50	6BL8 1.15 6BM6 118.00	6U8A 1.50 6V6G 1.25	30C15 0.50 30C17 0.40	FRI 9AM-5.00PM
ECF202 1.85 ECF801 0.85	GD86W 8.00 GDT120M 5.00	ME1402 29.50 MHLD6 4.00 MS4B 5.50	QV08-100B 145.00 QY3-125 72.00	UU8 9.00 UY41 3.50 UY85 0.70	3C45 39.50 3CX3000A7	68N6 1.65 68N8 3.95 68O5 0.95	6V6GT 1.95 6W4GT 1.95 6Y6G 3.95	30C18 1.48 30FL2 1.35	*24-HOUR ANSWERPHONE SERVICE*
ECF804 6.50 ECF805 2.50 ECF806 10.25	GN4 8.00 GN10 15.00 GR10G 4.00	MU14 3.50 N37 12.50	QY4-250 72.00 QY4-400 85.00	V235A/1K 250.00	3CY5 1.50	6BQ5 0.95 6BQ7A 1.50 6BR7 4.95	6X2N 1.00 6X4 1.50	30FL12 0.98 30FL13 1.10 30FL14 1.25	ACCESS & BARCLAYCARD
ECH3 4.50 ECH4 4.50	GR10G 4.00 GS10C 16.50 GS10H 12.00	N78 9.85 OA2 1.50 OA2WA 2.50	R10 4.00 R11 4.50	V238A/1K 295.00	3D21A 29.50 3E22 49.50 3E29 39.50	6BS7 5.50 6BW6 5.35	6X5GT 1.00 6X5GTY 1.00	30L1 0.459 30L15 0.00	PHONE ORDERS WELCOME UK ORDERS P&P £1
ECH35 3.50 ECH42 1.50 ECH81 1.75	GS12D 12.00 GT1C 14.00	OA3 2.50 OB2 1.50	R16 12.00 R17 1.50 R18 2.50	V246A/2K 315.00 V2406/1K	3EJ7 1.95 3H 0.40	68W7 1.50 68Z6 2.50 68Z7 2.95	6X8A 2.25 7A6 4.50 7AU7 1.50	30L17 0.60 30P4MR 1.00 30P12 1.00	PLEASE ADD 15% VAT
ECH81 1.75 ECH83 1.00 ECH84 1.00	GU20 35.00 GU50 17.50 GXU1 13.50	OB2WA 2.50 OC3 2.50		225.00 V241C/1K	3J 170E 1450.00 3L 0.40	6C4 1.50 6C5 1.95	786 3.50 787 2.50	30P12 1.00 30P18 0.60 30P19 1.00	EXPORT ORDERS WELCOME CARRIAGE AT COST
ECH200 1.50 ECL80 0.50	GXU3 24.00 GXU50SS	OD3 2.50 OM4 2.50		195.00 V453 12.00	3Q4 2.50 4-65A 75.00	6C6 3.50 6C8G 1.50	7D8 4.50 7J7 5.50	30PL13 0.60	PLEASE SEND YOUR
ECL82 1.00 ECL83 2.50 ECL84 0.74	14.50			VLS631 10.95 VP4B 9.50 VP41 4.95		6C9 4.95 6CA4 4.95	7K7 7.50 7L 1.50 7O2 4.50	30PL14 1.75 31JS6C 8.50	ENQUIRIES FOR SPECIAL QUOTATIONS FOR LARGE
ECL84 0,74_				VP41 4.95 VR7-30 3.00 VR101 2.50			7Q7 4.50	33A/158M 19.50	REQUIREMENTS.

MULTIPLE OUTPUT LOW – VOLTAGE POWER SUPPLY

by W G Borland G3NXM

Many test instruments and other pieces of ancillary equipment require a low-voltage power supply and have a current consumption of less than 1 amp. Batteries are expensive, particularly as different types of equipment may require different voltages. These may be 5, 9 or 12V, or sometimes even have both a positive and negative 9V supply. This power supply was designed to provide these voltages at a maximum current of 1 amp for each one.

Transformer

The transformer came out of an old battery charger and provided 18V at 5 amps. Any transformer between 15 and 25V can be used as long as it will provide a minimum of 4 amps. The easiest method of obtaining the required voltages is to use voltage regulators. The circuit is shown in Fig 1.

Half-wave rectification was used for simplicity and proved to be satisfactory, no doubt due to the fairly large smoothing capacitors and the use of regulators. Three diodes, D1, D2 and D3 are connected to give positive outputs which are smoothed by capacitors C1, C2 and C3. Although the diodes shown in Fig 1 are 1N4003, any diodes rated at a minimum of 1 amp can be used. If you pick up a 3 amp or larger diode, then D2, D3, C2 and C3 can be omitted and the

output via C1 can be connected directly to regulators VR1, 2 and 3. A separate diode must be used for D4 which is connected to provide a negative voltage output. Make sure that C4 is connected so that its positive is to ground. One end of capacitors C5 to C12 must be connected to the voltage regulators with as short a lead as possible.

The required output voltages from VR1 and VR3 are 12 and 5V respectively. Unfortunately, 9V regulators are not available, so a 5V one is used for VR2 with the common raised above ground by R1. Admittedly, this will destroy the regulation to a small extent, but this was accepted as it is principally a 9V output which is required. A 4.7k ohm skeleton preset resistor was used for R1 and adjusted to give a 9V positive output from VR2. Once the correct value was found, it was replaced by a fixed resistor.

For the 9V negative output, a negative 5V regulator is used for VR4, with the common raised above ground by R2 in the same way as for the 9V positive. Note however, that the connections to the negative regulator differ from those for the positive one (see Fig 2). A 4.7k ohm preset resistor is also used for R2 and adjusted for a 9V negative output from VR4. After adjustment a fixed resistor replaced R2.

Built-in power supply

The power supply was built into an aluminium box. Voltage regulators VR1 and VR3, are bolted on to the case which acts as a heatsink. As the centre pin is connected internally to the metal backplate, both VR2 and VR4 are mounted on a piece of mica which is then bolted on to the case with a 4 or 6 BA nylon bolt. This insulates the common of VR2 and the input of VR4 from the case as well as from each other. A little heatsink compound is advisable.

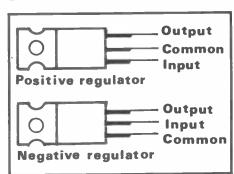
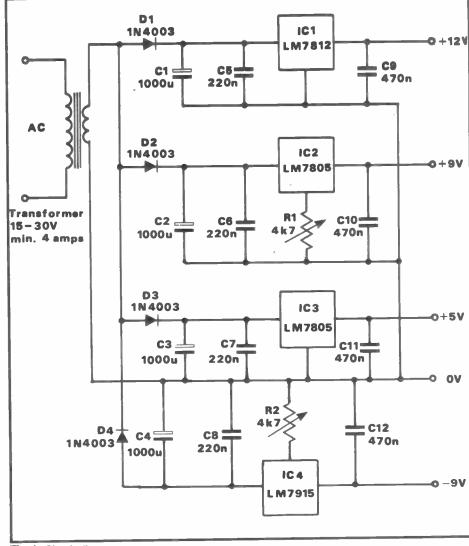


Fig 2: Connections to DIN sockets



Flg 1: Circuit diagram

Four 4 pin DIN sockets were mounted on the box and connected as shown in Fig 3. This particular socket was chosen as this configuration is not used elsewhere by the author, so preventing wrong connection to the power supply. However, any type of connector could be used as long as it has sufficient ways.

The power lead from each of the various pieces of equipment was connected to a 4 pin DIN plug which was wired to provide the required voltage. If the requirement was 5V, then the lead's

positive would be connected to pin 1 and the negative to the shell. For both positive and negative 9V, the positive would be connected to pin 2, the negative to pin 4 and the common to the shell. This method ensures that the correct voltage is used for each piece of equipment.

Modifications

This power supply can be modified or added to quite easily. A variable voltage output can be provided by having a

panel-mounted variable resistor connected to the common of a 5V regulator. Adding 15V outlets for the ICs will entail changing the 4 pin DIN plug to 6 pin ones.

When modifying the circuit, there are two points to bear in mind. Firstly, the transformer will provide the necessary current. Secondly, the dc voltage input to the 5V regulator has to be between 7 and 25V; into the 12V one between 14.5 and 30V, and into the 15V regulator between 17.5 and 30V, either positive or negative as required.

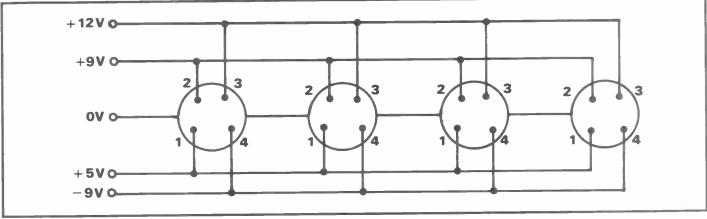


Fig 3: Connections to DIN sockets

ICS



Incredible value at ONLY £399.95 inc. VAT

Carriage and packing (Securicor) £9.50 Send large SAE for details, print sample and product review. Printer and FAX-1 available separately if required.

WEATHER FAX/RTTY/NAVTEX:COMPLETE RECEIVE SYSTEM

Operates with any HF SSB Receiver. Easy to use. No computer knowledge needed. Fully automatic operation. Built in timer and tuning indicator.

Gives superbly detailed weather maps, satellite cloud cover printouts, printed weather forecasts, navigation warnings and new bulletins from around the globe.

Includes FAX-1 demodulator, mains power unit, Epson compatible printer, paper, ribbon and all connecting cables. **Nothing more to buy.** Just connects to receiver loudspeaker output.

Hundreds of FAX-1s already in use world wide by professional and amateur weather forecasters, yachtsmen, aviators and enthusiasts. British designed and manufactured.

ICS ELECTRONICS LTD

P.O. Box 2, Arundel



West Sussex BN18 ONX
Telephone: 024 365 655 (2 lines)
Facsimile: 024 365 575
12 months parts and labour warranty. Price includes VAt at 15%

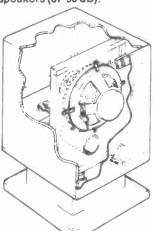
VISA



£150 + £125 = £1000?

Add our £125 sub-bass unit to your £150-per-pair "Best Buys" and your system will sound as if it has LARGE (and expensive!) speakers.

Although very compact, this ingenious Push-Pull design will fill-in that missing "Bottom Octave" and can be sited almost anywhere in the room without affecting the stereo image. It can be connected directly into systems with medium sized speakers (87-90 dB).



The Wilmslow Audio CCP sub-bass speaker contains 2 10" drive units, flatpack cabinet kit (inc. stand) machined from smooth MDF for easy assembly, low pass filters, grille fabric, reflex port etc. Dims. (inc stand):

> 571×366×336mm Amp. suitabilty: 20-120 watts Impedance: 8 ohms

PRICE £125 inc. VAT plus carr/ins £11 Telephone credit card orders

WILMSLOW AUDIO LTD.

35/39 Church Street, Wilmslow, Cheshire SK9 1AS. Tel 0625 529599 Call and see us for a great deal on Hi-Fi (Closed all day Mondays)

DIY Speaker catalogue £1.50 post free (export \$6)

PROFESSIONAL

J							
]	SU	DV				PE	
]	30	NV				UE	
J						VITA	
J			EUU	PME			9
			*				
]	= MTX	Micro-miniature	VHF transmitter.	The smallest kit	on the marke	et, measuring	an

	EQUIPMENT KITS	5
MTX	Micro-miniature VHF transmitter. The smallest kit on the market, measuring incredible. 17mm. x. 17mm. including on-board mic. Super sensitive. Fu	lly

tuneable over FM band, 9V operation with range up to 1000m. = VT500

High power version of the MTX with on-board PA stage providing 250mW of RF. Measures just 20mm x 40mm, power requirements 9-15V. Excellent sensitivity and stability. Fully tuneable over FM band. Ranges over 3000m can be

= VOX75 CTX900

Sub-carrier scrambled transmitter. Audio is double modulated providing very secure transmissions. Any unauthorised listener will not be able to demodulate signal without DSX900 Decoder unit. Variable modulation behad. Fully tuneable output covering FM band. 9V operation, range up to 1000m. Measures 30mm x 40mm. ■ DSX900

Decoder unit for CTX900 Connects to earphone output of receiver to descramble signal from CTX900. Monitor using small speaker or headphones. Variable decode frequency on-board for best resolution. 9-12V operation. Measures

RF Bug Detector/Locator Wide band input circuitry detects presence of RF field and triggers flashing LED and piezo bleeper. Variable sensitivity enables source of transmission to be pinpointed to within 6 inches. Max sensitivity will detect MTX or similar transmitter at around 15-20 feet. 9V operation. Measures. 55mm x 55mm.

All kits come fully documented with concise assembly and setting-up instructions, high quality \Box fibreglass PCB and all components necessary to complete the module. All prices are inclusive but please add £1.50 to cover P&P. Orders over £50,00 post free. Please state requirements clearly and enclose cheque or PC to cover.

Phone orders on ACCESS or AMEX accepted. Tel: 0827 714476 NOTE: It is illegal to operate a transmitter in the UK without a licence Send 9x4 SAE for full catalogue of these and other surveillance kits

SUMA DESIGNS (Dept. REW), THE WORKSHOPS, 95 MAIN ROAD BAXTERLEY, Nr ATHERSTONE, WARKS CV9 2LE. TEL: 0827 714476





 \Box

Г

 \Box

e TLX700

BATR2

= XML900

DX-TV RECEDITION REDORTS

Compiled by Keith Hamer and Garry Smith

Although well on the decline, long-distance TV reception via Sporadic-E propagation occurred during the first few days of September. Much of this was fairly routine reception from various European countries rather than anything exciting from further afield.

A good deal of tropospheric DX reception was evident in Band III and UHF throughout the month, creating one or two surprises for enthusiasts. At least one DXer commented that he had seen Swiss signals six times in twenty-one days.

Mystery test card

DX reception isn't complete without a good mystery! At Derby, late on 18 September, a test pattern composed of blocks and squares was located at fair strength on channel E36. No identification was present but it was assumed to have originated from one of the new West German local stations operating in the north of the country. Did anyone else see this?

The RTBF-1 test pattern underwent a

transformation during the Olympics. A message was superimposed across a white band in the lower part of the pattern advising viewers which network would be providing coverage.

DX-TV log for September

This month, we are featuring details of the reception log sent in by Kevin Jackson of Leeds.

o1/09/88: TVE-1 (Spain) on channels E2 and E4 with Breakfast TV at 0944; TSS (USSR) on channel R2 showing the UEIT test card at 1022; RAI UNO (Italy) IA programme at 1127; ORF (Austria) E2a (Jauerling) and E4 (Patscherkofel) with clock caption at 1141 followed by the 'ORF FS1' PM5544 test pattern.

06/09/88: RAI UNO IA and IB displaying the 'RAI-1' PM5544 at 0624; TDF Canal Plus (France/Corsica) L2 programme at 0642-all received via Sporadic-E. TDF tf1 L39, L42, L43 and L63; Antenne 2 L34, L35, L39, L45, L46 and L57; FR-3 L37, L40, L45 and L60; Canal Plus L5, L6, L7 (2 stations), L8, L9 and L10; LA CINQ L34, NED-1 (Netherlands) E39; NED-3 E34 and E35;

BRT-1 (Belgium) E10 and E43; BRT-2 E46; RTBF-2 (Belgium) E49; RTL PLUS (Luxembourg) E7; ZDF (West Germany) E34 and E35; SWF-1 (West Germany-Südwestfunk) E8, E9 and E10; AFN-TV (American Forces Network at Soesterberg in the Netherlands) on channel A80; +PTT TSI (Switzerland-Italian language) E7 and E34 — all via tropospheric reception.

07/09/88: TDF tf1 L27, L30, L37, L39, L42, L43 and L63; Antenne 2 L21, L34, L35, L39, L43, L45, L46, L48, L53 and L57; FR-3 L34, L37, L40, L42, L45 and L60; Canal Plus L5, L6, L6 (vertical polarisation), L7 (2 stations), L8, L9 and L10; LA CINQ L30, L34 and L38; BRT-1 E10 and E43; BRT-2 E46; RTBF-1 E8 and E11; NED-1 E5 and E39; NED-2 E27, E31 and E45; NED-3 E30, E34, E35 and E42; RTL PLUS E7; ZDF E35 and E37; SWF-1 E8; +PTT SRG (Switzerland-German language network) E6 and E12; +PTT SSR (Switzerland-French language) E9 and E10 – all via tropospheric reception.

08/09/88 to 17/09/88: Mainly French, Belgian and West German trops.

PHOTO FILE • PHOTO FILE • PHOTO




Fig 1: PM5544 test card received from Belgium on E11 during the 1988 Olympic Games




Fig 2: Mystery test pattern received on channel E36, possibly from West Germany




Fig 3: New colour-bar pattern with identification from Ned-1 in the Netherlands




Fig 4: FuBk test card used by the Yugoslavian second network from the Zagreb Studios




Fig 5: Yuglosalvian clock caption radiated by JRT-Zagreb without indification



Fig 6: Clock caption used by JRT-Beograd (Belgrade) with cyrillic identification

18/09/88: French and Belgian trops, also +PTT TSI E34.

19/09/88: French and Belgian tropospheric reception in Band III and UHF; ZDF E34; HR-1 (West Germany-Hessischer Rundfunk) E8; SWF-1 E9; RTL PLUS E7; DDR:F1 (East Germany) E5; RTE-1 (Eire) Ch H; +PTT TSI E34.

20/09/88: French and Belgian tropospheric reception in Band III and UHF; ZDF E34 and E35; HR-1 E8; HR-3 E37; SWF-1 E9 and E10; SWF-3 E40 and E56; BR-3 E46; DDR:F1 E6; DDR:F2 E34; +PTT TSI E34; +PTT SRG E6 and E7 – all via

enhanced trops.

21/09/88: French, Dutch and Belgian reception in Band III and UHF; LA CINQ L49; ZDF E34, E35 and E37; WDR-1 (Westdeutscher Rundfunk) E11; WDR-3 E39, E40, E48, E50, E53 and E60; HR-1 E7; HR-3 E37; SWF-1 E9; SWF-3 E40 and E56; BR-3 E49; AFN-TV (Soesterberg) A80; DDR:F1 E6; DDR:F2 E34; +PTT SRG E6 and E12; +PTT SSR E9; +PTT TSI E34.

Six metre record

Amateur reception on 50MHz occurred in West Germany on 6 June from the USA. There are no details regarding the state or states the signals originated from, but Joop Prosée of the Netherlands comments that an 'absolute record' was established between two amateurs in Holland and Texas on 6 metres on 6 and 7 June – a distance of 7500km! Also in the Netherlands, USA/Canadian TV-DX was received on channel A2 between 2030 and 2236UTC on 5 August.

Joop also mentions that the 5kW channel E3 outlet of Aramco-TV at Dhahran (Saudi Arabia) was noted on 12 July and the Bulgarian test card was seen on channel R3 (12 and 21 July) and channel R5 on 24 July.

Transatiantic trop?

The recent instances of transatlantic DX reception by both amateur radio and TV-DX enthusiasts have aroused new theories about how the signals were actually propagated. The usual assumption is that double-skip or multi-skip Sporadic-E is the cause of such reception because of the immense distances spanned. However, the sceptics argue that multi-skip or even double-skip Sporadic-E may not, in fact, exist and it is merely a way of explaining how signals traverse such distances.

Joop Prosée of the Netherlands has contacted us voicing his opinion on the subject. He writes 'the only unquestionable mode of propagation is single-skip Sporadic-E. Until now, no absolute proof has been found that double-skip Sporadic-E exists in the way it is commonly assumed to do so by radio amateurs and TV DXers. If double-skip Sporadic-E does exist, the only signals that are propagated and received will originate at a distance of about 5000km for the 40-70MHz spectrum.

'When the distances of the transatlantic opening on the 6 and 7 June are examined, one can see that there was no optimum reception distance of around 5000km. It appears that the transmitters are regularly divided over the total area received. The distances ranged from 3600km (Newfoundland to the UK) and 6800km (South Carolina to the Netherlands).

what mode of propagation 'So accounts for this reception? It's certainly not Sporadic-E, and F2-layer DX is out of the question. Neither is it auroral reception or a form of TEP (transequatorial propagation). If I analyse the reception from across the Atlantic, I can draw no other conclusion than that it is caused by means of a sort of tropospheric propagation. Note that I do not say it is tropospheric reception, only that the actual propagation mechanism can be likened to a tropospheric one. I have found several factors which indicate this. These are:

1: Tropospheric reception paths of thousands of kilometres exist over both the Atlantic and Pacific Oceans (Hawaii to California is one example).

2: Tropospheric reception of Iceland has been possible on channels E3, E4, E5 and E6 in the Netherlands and Belgium via a long sea-path.

3: The areas on both sides of the Atlantic affected by reception, such as that on 6 and 7 June, are too extensive to be normal ionospheric propagation.

4: All known transatlantic reception (for example 1974, 1982, 1987 and 1988) has occurred in July.

5: The optimum time for reception seems to be in the late evening around 2200GMT, which is not a favourable hour for normal ionospheric DX.

6: Higher frequencies (such as USA channels A4 and A5) are often better propagated than the lower ones; this is typical of most tropospheric modes.

7: The extremely long duration of transatlantic reception (a 12-hour opening has been known to occur).

8: The maximum usable frequency (muf) was extremely high for ionospheric DX and was sometimes almost 90MHz.

'Proving the 'tropospheric' theory does not seem too difficult since this type of propagation is affected by weather conditions – usually anticyclonic systems. Therefore, weather reports pertaining to the day of reception should be examined concerning North-Eastern America, the North Atlantic and Western Europe. If they show major similarities, it is then inevitable that the propagation was a tropospheric phenomenon.'

Well that is the theory put forward by Joop Prosée. We would be interested to hear your thoughts on the subject.

Reception reports

As usual, Kevin Jackson of Leeds has logged signals which make many of us go

Kermit-green with envy (see this month's reception log). Kevin informs us that he saw some outstanding tropospheric reception in August (the 17th to be precise) when ETB (Basque TV service operating in the north of Spain) was resolved on channel E35. It is not the first time this has been received in the UK, but it does illustrate that we should check all directions for DX activity and not just concentrate on signals arriving from the south-east!

Despite heavy interference from the local water authority at the lower end of Band III, Andy Webster of Billinge was fortunate enough to witness the 'ORF FS1' PM5544 on the 20th from Austria on channel E8. Luckily, the Belgian RTBF-1 station on E8 was off the air at the time. Earlier in the month, the '+PTT TSI 1' FuBK test pattern from Switzerland on channel E34 made an appearance between 1030 and 1100 on the 7th.

Simon Hamer of New Radnor, Powys, reported two 'firsts' during a mobile DX outing atop his local mountain, one with Sweden at UHF and the other with the Danish networks DR and TV2 on their new UHF channel allocations. During the same opening a low-power DR repeater station was received on channel E9. Simon's log shows that most RTE-1 and RTE-2 transmitters were received during the period including one on ch E on the 16th. All channel E outlets use low power. RTE-1 signals from the 50W Glanmire relay on channel C (61.75MHz vision, 67.75MHz sound) were evident during the same opening, which suggests that the channel E broadcasts originated from the co-sited RTE-2 transposer - also 50W. Other tropospheric signals worth mentioning were AFN-TV Soesterberg (Netherlands) on USA channel A80 and Switzerland E6 (SRG-1) and E34 (TSI-1). The latter two transmitters are situated on Rigi mountain in central Switzerland.

An intense late season Sporadic-E opening with high mufs on the 4th brought in Albania on channel IC, Rumania R3 and Russia R3. Other signals included Spain E2, E3 and E4, Portugal E3, Hungary R1 and R2, France (Canal Plus) on L3. Rumanian DX occupied channel R2 for a time and so did Russia. An interesting selection of DX signals filtered their way through on the 28th when the Icelandic 'RUV ISLAND' PM5544 test pattern appeared on E3, followed by Sweden and Finland on E4. Polish, Russian, Czechoslovakian and Italian stations completed the log for that day.

Bob Brooks of South Wirral also noted the Sporadic-E opening on the 4th with reception from early morning until midafternoon. Checking Band I on the 6th revealed more Sporadic-E activity – RAI UNO on channels IA and IB and Canal Plus L3. French Canal Plus transmissions were present on most Band III channels on the 7th via tropospheric propagation,

but a holiday soon after meant that his DXing activities were curtailed.

Lt Col Rana Roy in India reports that many of the DX signals seen this summer have originated in Russia or China. Sporadic-E deteriorated towards the end of August, although weak Chinese signals were evident on 9 September between 1700 and 1730 local time on channel R1. Tropospheric reception from transmitters in India and Pakistan was possible during the first half of September. The most impressive day was the 6th with Pakistan TV from Lahore on E5 (present from 2000 local time) along with Kasauli E6, Delhi (Channel 11 Delhi LPT) E7, Jalandhar E9 and, at times. there were co-channel signals from Pakistan TV on E10 (Bhawalpur) affecting Masoorie TV.

Co-channel confusion

A recent trip to the south of France has acquainted lain Menzies of Aberdeen with the sights and sounds of Europe in more ways than one. While in Antwerp. NED-1 pictures were present on channel E3. At first he thought it might be leakage from a CATV system in the hotel where he was staying, but it was also present at good strength on the TV's rod aerial some distance away. He also confirms that the Swiss Band I transmitters are on air all night with the test pattern. At his destination, Nice, the UHF band was choc-a-bloc with Italian private stations. Every available UHF channel was occupied by at least one transmission and in many cases two or more. Needless to say co-channel problems were the order of the day - something the UK government seems bent on creating with extra terrestrial TV services!

Abandoned test card

Chris Howles of Lichfield has been out and about in Europe too. His journey took him through Luxembourg, West Germany, Austria and finally into Italy. RTL PLUS (Luxembourg) was 'everywhere' in West Germany since the introduction of local relays. While in Austria only the 'ORF FS1' PM5544 was seen during test

periods, which confirms our suspicion that the old Telefunken TO5 test card which used to alternate with the PM5544 has been discarded. The only other test pattern seen was an electronic type resembling the FuBK which was switched in during a breakdown in the programmes.

Video inverter for DX-TV

Resolving French DX pictures is always a problem because of the inverted video system used. On a normal TV, French pictures will appear 'negative' with unstable synchronisation.

The NV148 video inverter unit has been designed to connect between the video output of a VCR and the aerial input of a TV set enabling French DX pictures to be displayed on a normal TV. The VCR is used solely to obtain a convenient video source although it can still be used to record normal negative modulated signals from other countries. The unit will not convert SECAM to PAL, nor will it handle audio signals which, in the case of France, are AM with 6.5MHz spacing.

Used in conjunction with a normal VCR fed from a D-100 DX-TV converter system, switched to its narrowest IF bandwidth, extremely weak French DX signals can be resolved. The unit features a switch for normal or French video and a control for optimum display. The video input is a standard 'phono' socket. The NV148 comes complete with a mains PSU and operating instructions. It is available, together with a whole range of other DX-TV products, including the D-100, from: HS Publications, 7 Epping Close, Derby DE3 4HR. Tel: (0332) 381699. The price is £29.95 including UK p&p. A suitable video lead is available at £2.45 but please state whether a BNC or PL259 connection is required. Export prices are available upon request.

An aerial system with wideband coverage of both Bands I and III will soon be available from the above suppliers. The aerial has been developed to provide a compact and cost-effective chimney-mounted system which should be readily accepted by the neighbours!

Stop press!

During the preparation of this column in October, signals via the F2 layer were received on channels R1 and E2. Solar cycle 22 is expected to peak during the next year or so and from what we've already experienced, it could be an excellent one. More on the exciting F2 layer phenomenon next month.

Service Information

Switzerland: The FuBK test pattern is now radiated throughout the night from the main Band I transmitters. The German-language network DRS no longer uses an analogue clock. Instead, a small, rather pathetic-looking digital clock is superimposed during the first few seconds of the news programme's (Tagesschau) opening sequence.

West Germany: A report in a local newspaper, Bremer Weser Kurier, states that private TV will not be introduced in Bremen this year because the SPD political party has opposed it.

Italy: Breakfast TV is no longer shown according to recent programme schedules. It was broadcast early during the season, but from July 1988 many DXers reported seeing the PM5544 around 0800 followed by pages of sample teletext.

A new private station recently logged has been identified on IA called Tele Radio Broland.

Denmark: Since 17 August the TV2 transmitter at Videbaek has been on the air using channel E40.

Netherlands: Colour bars have been noticed prior to the PM5544. An identification, 'PTT-NL-AVVC' appears towards the top, superimposed on a black band.

Hungary: MTV-1 is now broadcast on channel R43 from Tokaj with 20kW ERP. This may indicate that the R4 Tokaj transmitter will soon be taken out of service.

This month's service information was kindly supplied by Gösta van der Linden and the Benelux DX Club (Netherlands), Thomas Graf (West Germany).

Photographs were supplied by HS Publications.

SOFTMACHINE DISTRIBUTION LTD FOR OEMs/TRADE

- **★** EPROM WRITER
- ★ EPROM ERASER
- ★ PC HAND TOOLS
- **★** CPU STANDS
- ★ COMPUTER CASES
- **★ POWER SUPPLY**
- ★ MAIN BOARDS
- **★** MONITORS

TRADE HOURS: 10-6pm

TEL: 01-8077644

FAX: 01-807 2748

SOFTMACHINE

SOFTMACHINE DISTRIBUTION LTD UNITS F18/F25, HARBET ROAD, LEA VALLEY, EDMONTON, LONDON N18 3LR, ENGLAND

BROADCAST ENGINEERS

Ref: 40/88

Required for work in the Broadcast Engineering and Production Departments of the SSVC, which provides Radio, Television and Training Services for the British Forces and their dependants in the UK and abroad.

Candidates (preferably aged 22-35) should be educated to HND standard in

Candidates (preferably aged 22-35) should be educated to HND standard in electronic and electrical engineering and have had at least three years' work experience in broadcast or related industries.

The work, often overseas, includes the operation, maintenance and installation of the full range of professional radio and television studio equipment and, in some areas, medium wave and VHF transmitters.

The salary offered is tax free when on overseas service, plus generous

The salary offered is tax free when on overseas service, plus generous overseas allowances and other fringe benefits. There are promotion prospects to higher grades and opportunities for training and transfer to other departments of the SSVC.

For further information and an application form please contact:

Mrs A R Sive, Assistant Personnel Manager

Telephone: 02407 4461, ext 221



The Services Sound and Vision Corporation Chalfont Grove, Narcot Lane, Chalfont St Peter Gerrards Cross, Bucks SL9 8TN



North Pier =

To Blackpool Airport

and oytham St. Anne

Norbreck

ELECTRONICS EXHI

at the

NORBRECK CASTLE HOTEL EXHIBITION CENTRE QUEENS PROMENADE, NORTH SHORE, BLACKPOOL

(Formerly held at Belle Vue. Manchester)

on Sunday, January 29th, 1989

Doors open at 11 am

The North's Premier Amateur Radio & Electronics Event

The Norbreck Castle Hotel . Vorth Station To M55 (M6) A583 from Preston and

Oxford

Square

- Construction: Competition ★ Grand Raffle Bring & Buy Stall * Amateur Computer Stands
 - * Free car parking

* Restaurant & Bar

- R.S.G.B. Book Stall * Club Stands
- Overnight Accommodation at reduced rates (contact hotel directly)

★ ALL THE USUAL "BELLE VUE" TRADERS ★ RADIO TALK-IN ON S22 and SU22

ADMISSION £1 (OAP's 50p, under 14's free) BY RAFFLE TICKET AND EXHIBITION PLAN

Exhibition Manager: Peter Denton G6CGF 051-630-5790

The Archer Z80 SB

Extra car park


The SDS ARCHER – The Z80 based single board computer chosen by professionals and OEM users.

- ★ Top quality board with 4 parallel and 2 serial ports. counter-timers, power-fail interrupt, watchdog timer, EPROM & battery backed RAM.
- ★ OPTIONS: on board power supply, smart case, ROMable BASIC, Debug Monitor, wide range of I/O & memory extension cards.

e Bowman 68

The SDS BOWMAN – The 68000 based single board computer for advanced high speed applications.

- ★ Extended double Eurocard with 2 parallel & 2 serial ports, battery backed CMOS RAM, EPROM, 2 countertimers, watchdog timer, powerfail interrupt, & an optional zero wait state half megabyte D-RAM.
- ★ Extended width versions with on board power supply and case.



wood Data Systems Ltd

Sherwood House, The Avenue, Farnham Common, Slough SL2 3JX. Tel. 02814-5067



Andy Emmerson G8PTH puts you in the picture

News, news, news

Yes, we start off this time with some trade news. I consider the Leicester rally to be one of the most significant in the amateur's calendar, and as a result I always check out the prices of second-hand video equipment for new trends. Prices seemed to stabilise this year, with plenty of cameras in the £30.00 to £50.00 region – black and white ones of course! Vision monitors (as opposed to computer ones) were not so prominent. A professional monochrome special effects generator was (not) selling at £30.00 and overall I thought prices were pretty reasonable.

Kenzen of Birmingham (I've never quite fathomed the derivation of the name) has sent another one of their bargain lists. They offer a lot of the good old-fashioned types of components (transformers, fuses, pots, mains connectors) at surplus prices instead of the very high prices you would have to pay new. Particularly interesting are the very high resolution TV studio monitors in excellent condition. These are handy 6in screen units, ideal for a compact ham shack, and they cost just £29.95 including insured post. For more details and the full list tel: 021-472 3688 or send an SAE to: 1435 Pershore Road, Stirchley, Birmingham B30 2JL.

The autumn issue of **Der TV Amateur** (the German ATV magazine) has arrived. Technical articles include a 20W transistor PA for 2.35GHz and a dual band receiver (13 and 23cm bands). Klaus Engelmann DL4FAE is offering a radar blip killer for sale, ideal for those troubled with white lines from 23cm radars. It replaces the white lines with mid-grey ones which are a lot less obtrusive. The kit version costs just over £20.00, ready-made at just under £40.00. Send me an SAE for more details.

New ATV magazine

Yes, a new ham TV magazine is out from the ham that brought you ATV DX via balloon (WB8ELK) and the ham who got ATV into 'TV Guide' (KB9FO). Amateur Television Quarterly is a highquality, technically orientated journal for TV amateurs. Each issue will contain forty-eight pages and virtually no editorial, just build-it projects, equipment reviews, theory articles and operating news. They even intend to pay for articles! Apart from the two hams mentioned, Tom O'Hara W6ORG and Dave Williams WB0ZJP are also on the editorial board, so we can expect some pretty expert features.

Subscriptions cost \$15.00 a year in the USA, probably \$25.00 for overseas. I am on the mailing list, so I'll let you know

how it turns out. If you can't wait and wish to subscribe (and why not, it should be good), you can write to: ATVQ, 1545 Lee Street (Suite 73), Des Plaines, IL 60018, USA. Tel: 010 1-312 298 2269 (business hours).

Balloon video pix

The balloon man, Bill Brown WB8ELK, has sent me one of his VDG-1 PC boards. This is a compact board comprising sync pulse generator, graphics source and colour coder – the graphics comprise two different colour pictures and colour bars, selectable or controlled by a carousel-type timer.

Since the device was developed in the USA the colour is NTSC but that's all right - R&EW circulates in Canada and readers there can make good use of the VDG-1! In fact, the colour circuitry is virtually identical to that of the Radio Shack Colour Computer, which in turn is very similar to the Dragon micro. It should be easy to make this handy device work on PAL, therefore, and I am sure it would be an extremely popular project the detail on the graphics screens is first rate. All I need is the circuit of the Dragon computer and work can commence - can any reader help with this please? I'll tell you more about the VDG-1 next time, when I have had more time to play with it.

TV in the air

In the meantime, Bill has been busy launching more ATV transmitters in balloons. One went up on 4 June from near Don Miller W9NTP's QTH (Don is the USA representative of the British ATV Club) and full details follow. Another was sent up on 8 October from Greensburg, Indiana, but was about a P-point weaker as a result of an antenna change. It was seen at 350 miles away and flew seventyfive miles south-east into Kentucky. It was found by the Indianapolis Fox Hunters Club in someone's front yard just off a highway, still sending out its picture! It took only one and a half hours to find after landing. The next project is a packet radio launch: this should be interesting, with thousands of packet stations trying to connect with a balloon digi-peater.

Why does nothing like this happen in Britain? Write and tell me, but after you have read Bill's fascinating story. Relax and enjoy!

Helium balloon experiment

A helium balloon amateur radio experiment was launched on 4 June 1988 at 0858EDT from a grass airstrip eight miles north-west of Greensburg, Indiana. The balloon package consisted of a 1W ATV

transmitter (Wyman Research), a computer video ID generator with two graphics screens timed in sequence (Elktronics VDG-1), and a ½W 2m FM transmitter sending out a CW ID. The package was built and launched by Bob W9PRD, Bill WB8ELK and Chuck WB9IHS.

The balloon system consisted of a 6ft weather balloon (Kaysam 105G), a parachute for recovery, aluminium foil for FAA radar, and the 3.25lb transmitter package. The 2m antenna was a quarterwave vertical whip and the ATV antenna was the omni-horizontal KS&J 'beachball' type, consisting of two loops at right

angles to each other.

The beachball antenna is somewhat directional and has a deep null off the back. This resulted in deep fades in the ATV picture as the balloon package spun around. By observing the deep fades we determined the overall spin rate of the balloon throughout the flight. This varied between twenty seconds per revolution to as fast as four times per second. As our next flight will carry an on-board live TV camera, some way of stabilising the package is necessary or we will all get very dizzy!

The fading will be eliminated in future flights by using a phasing line to feed one of the loops to make it a true omnidirectional antenna. Since a combination of cold temperatures and battery failure caused the WB8ELK flight last August to guit at 70,000 feet, a search for improved insulation and batteries was started. We used a styrofoam package 2.5in thick, painted black to absorb solar radiation, and WB9IHS found some 'super' lithium cell batteries. These are the SAFT LX 2649 'C' cells and are specifically designed to withstand low pressure and low temperatures. Ten cells were used (two chains of five cells) and after eight and a half hours continuous drain at 700mA they still had over three hours' life in them!

Quite a few ATVers from central Indiana were present at the launch site to help launch the balloon. A live link-up to the Indianapolis ATV repeater was established by Larry WA9YAJ from the airstrip, so that everyone within range of the repeater could view the launch activities. The weather was perfect with crystal clear skies and only a light wind at 0830 when we started inflating the balloon inside an aircraft hangar.

Mother nature didn't let us off that easy however, and gave us winds of over 10mph just a few minutes before launch! With the balloon fully inflated and the winds approaching impossible speeds for launch we decided to send it up before things got worse. With the balloon flailing around, narrowly missing the

hangar door, a telephone pole and several other sharp objects, we carried everything about 200 feet into the centre of the runway. Suddenly, the wind died down and the balloon floated straight up, gently taking the transmitter package on its journey to the edge of space!

The Indianapolis Fox Hunters Club volunteered to be the ground tracking team and, armed with all kinds of direction-finding gear for 2m and 70cm, headed off for the chase across southern Indiana in six cars. The balloon was observed for fifteen minutes heading fairly quickly towards the south-west, rising at a rate of about 750 feet per minute. After the launch the kids present had loads of fun sending up party balloons with notes attached with the left-over helium. Nearly fifty balloons including the 'big' one were launched that morning!

Bill WB9SBY filmed the launch from a small chase plane for the first few minutes of the launch, however the balloon quickly gained altitude on them. Unfortunately, all of the bigger chase planes that had promised to come for the launch were unable to attend owing to maintenance problems.

HF net as well

There was a 40m net chaired by Rick WA3USG, in York Pa on 7.155MHz and an 80m net run by George N9CJD on 3.871MHz. Over eighty check-ins and reception reports were received on the net during the flight. It was quite exciting to hear the reports come in from greater and greater distances as the balloon gained altitude.

The whole HF operation sounded much like a space launch and Rick has my vote for a NASA controller position! Stations from over nine states received the balloon signals covering most of the mid-west and part of the south. S-meters were reported as 'pegged' out to nearly 300 miles in all directions and there were many reports of reception on walkietalkies and scanners over the same area.

The furthest reception of the 2m signal was by Ralph WORPK, in Indianola, Iowa at 450 miles. Sync bars and a brief locked picture were observed by VE3JO and VE3ZK in London, Ontario, at a distance of 400 miles. Mike WB0QCD had a P3 to nearly P4 picture at one time at 340 miles. W8YOS near Cleveland had a P2 at 334 miles. WA8KQQ reported a P5 during most of the flight from over 100 miles and. in fact, several P5 reports from over 100 miles were received. Joe WB8MSJ received P4 signals in full colour from 220 miles and in fact P3 to P4 levels were seen over 250 miles away by Henry KB9FO and Andy N9AB in the Chicago area. A brief P5 report came in from Jim K9MTE from over 270 miles!

After two and a half hours of flying time the balloon reached its final maximum altitude of 115,000ft, and with the exception of an intermittent relay on the 2m transmitter, everything was still operating well. Several internal temperature readings were taken which indicated that the new insulation was working very well. The temperature was actually over 90°F inside and never seemed to go below 60°F during the flight!

At 1127EDT, upon reaching the upper limit of its flight envelope the balloon burst and started its downward plunge! The first indication of the fall was a rapid fading and flutter on the ATV signal as the package started spinning madly. Also the furthest receiving stations started losing the signal fairly quickly. In the near vacuum at 115,000ft the package probably dropped at nearly 700mph until the parachute slowed it down around 50,000ft or so. It then dropped at around 2,000ft per minute from that point on. After falling for twenty-seven minutes the balloon finally landed at 1154EDT.

Since the jet stream was directly over southern Indiana we gave the chase team a real challenge. At times the balloon was speeding along at over 100mph. In what has to be the ultimate fox hunt, the tracking crews were nearly thirty miles from the balloon when it

landed. After a dedicated search across a great deal of southern Indiana the three remaining cars finally got a good fix on the 2m signal at 1600. They were about ten miles north of it at that time when the 2m relay stuck again, killing the signal. However, after driving through a small town, a very weak signal was heard on 439.25MHz. After driving as far as he could down a dirt road, Paul W9DUU started on his way through incredibly dense underbrush and thorns in the worst possible terrain for direction finding – thick woods and rolling hills!

Lost forever?

Worried he might not find his way out again, Paul took one last reading after hacking his way through nearly a mile of woods. AT 1720 he looked up and saw the balloon hanging sixty feet up in a large tree! The transmitter package was dangling about twenty feet off the ground still sending out its ATV picture. Paul hooked it with a sapling and brought everything back intact. The balloon landed one mile east of English, Indiana, right in the middle of the Hoosier National Forest, after travelling eighty-six miles from the launch site!

Except for the fact that the beachball loop antenna now looks like a pair of coat hangers (probably hit a tree limb) the transmitter package will be ready in the near future for a repeat flight with a live TV. Also a future flight will have the first airborne ATV repeater! (Too late, Bill, – the French have already done this with their Arsene balloon!). It will have a 910.25MHz input, 439.25MHz output and the potential to link up two stations nearly 700 miles apart!

Hopefully, these balloon flights will serve to increase ATV activity and will also provide us with an indication of the feasibility of ATV aboard the space shuttle or space station. With the experienced launch team we've put together, who knows, maybe NASA will give us a chance to help launch the shuttle!

Feedback

A couple of readers' letters have arrived – most welcome, by the way; let's have lots more!

Bill Holroyd, UK 934 Club callsign UK1005, has dropped us a line from Kirkham, near Preston in Lancashire. He requested a copy of the construction dimensions for the 900MHz Alford Slot aerial we mentioned a few months ago, so I hope he will favour us with a letter when he has built and tested it.

In the meantime, he says that from his QTH west of the Pennines he can beam east and shout for Jack BDC69, in Moortown (Leeds). Using a preamp, Bill gets a good 'five lights' S3 signal from Jack, who is currently using just a collinear. With a beam at BDC69's end it

NETWORK 934 Andy Emmerson G9BUP

would be even better. Bill's QTH is low down and the path length is roughly 100 miles, so this is a pretty good achievement for a system which was intended to give only 'short distance communication'. Incidentally, these communications are only pleasant outside business hours since Jack's preamp picks up too much cellular radio interference during the daytime.

Cellular problems

This may be a good time to point out why cellular interference occurs and what you can do about it. In radio receivers you should look for two things – sensitivity and selectivity. It is no use having one without the other. Sensitivity is important (otherwise you won't pick up the weaker signals) and you can usually 'wake up' a deaf receiver by using a preamplifier (also known as a preamp or aerial booster). Similar devices are used in areas of poor TV reception.

Boosting the received signal is no help, however, if the radio lacks selectivity, because you only wish to hear the station you are trying to tune into. If there is a stronger signal on an adjacent channel you hope that your radio will nonetheless ignore this. Now the fact is that Vodafone (not Cellnet) cellular radio has been allocated frequencies close to our 934MHz band and their signals are up to ten times stronger than ours. All this is totally legal and just an unfortunate planning accident.

All radios have some degree of selectivity, but there is always a point at which they give up under the strain when faced with a much stronger signal slightly off channel. This is what the 27 meggers call 'bleedover'. If you have a cellular base station very close, there is a strong risk that its signal will overpower those on 934MHz and if you add a preamp as well, this will amplify the difference in signal strengths even more.

Solutions

What can you do about this and why is the problem reduced at night? Well, one thing is to change hobbies but no true radio fan would do this. Alternatively, find out where your local Vodafone cell site is (ring them up if you can't recognise the distinctive aerials). They usually look like electric fires mounted vertically, often in a triangle of three, and tend to be on a tower or on top of tall office blocks or apartments. Once you know the direction of the base station (you may also work this out by noting the beam heading which gives you the worst interference) you can note this and switch off the preamp when beaming in that direction. This assumes you are using a beam antenna and not an omnidirectional (collinear) 'stick'.

If this is not the case, you should invest in a yagi beam and rotator. Your nearest dealer should be able to give advice, otherwise speak to the big mail order firms like Selectronic, Canvey Island or Nevada Communications, Portsmouth. They can give you some tips.

Interference is worse during the day because more people are making cellphone calls so more cellular channels are active. All these add up and while your preamp may be able to close its ears to two or three cellular conversations, it will certainly be deafened by, say, twenty. If you can confine your 934MHz contacts to evenings and weekends, and directed away from the cellular base station, you should have less trouble.

Or go Flatside . . .

I hate that expression but it has caught on in some areas. Another option is to change your aerials from the vertical polarisation, which most 934ers and cellphone owners use, and mount them horizontally (or have both polarisations). Jerry Wyatt UK845 and HC62, has written from Hersham, Surrey on this subject.

'I have read with interest the October 1988 issue when you returned to the subject of horizontal polarisation. You appear to have softened your attitude to that expressed in the May 1988 issue. The view that I advanced in the August 1988 issue is to enjoy contacts, particularly during the daytime, free from adjacent channel interference.

'It's interesting, too, to read about the Alford Slot antenna with its horizontal polarisation. Since scepticism abounds and as the saying goes, the proof of the pudding is in the eating, a group of interested operators wishing to make the best transmissions possible with such an antenna, which is manufactured and commercially available in the UK, expressed this objective to the makers. However, I am sorry to say their consent was not forthcoming.'

Perhaps . . . ?

Sad, Jerry, but I suppose the return was not considered sufficient to justify the investment. As amateurs we can do what the 'professionals' cannot, though. Perhaps one of our readers will make one from the diagram now available and let us know how easy this is (and how successful the antenna is).

Jerry continues: Frank UK933 (OD93) of Hayes (Middlesex), is a much travelled operator, who must by now be a well-known enthusiast of the frequency nationwide. Together with Eric UK369 (CO369), also of Hayes, he maintains a late weekday afternoon mobile net, which I occasionally join, speaking to stations passing from the North, central and south-west London, through to Surrey and Berkshire. I suggest that stations taking this route should particpate.

'The 934MHz Club contest took place on Sunday 16 October and I heard a considerable number of contacts being made. Stuart UK1390 (ST90) at Worthing, had a great day working more than 100 stations to the north and south-west. It was a great pleasure for me to speak again to Glenys UK02 in Althorne, Essex, the club's secretary. My longest contact was made with Peter UK310, of Sheffield, Yorkshire — 175 miles — and I did, incidentally, work Charles MC232 in your neck of the woods, Northampton.'

is it a record?

Good work Jerry and thanks for the reports. These are most appreciated, because everyone likes to see what has been happening on the bands (and what they missed). Also, how can we claim the 934MHz band is active and worth keeping if no-one appears to be active? Did anyone work a longer distance than 175 miles during the contest or is Jerry's contact a record? It is, unless we hear otherwise! Keep those letters rolling in, care of the editor...

Radio & Electronics World

February issue on sale 12 January 1989

GROSVENOR SOFTWARE (G4BMK) DRAGON/TANDY COLOUR

Software and hardware for:

PACKET RADIO RTTY CW AMTOR SSTV

CBM64/128

RTTY & CW

SAE or 'phone for details 2 Beacon Close, Seaford, E Sussex BN25 2JZ Tel: (0323) 893378

EPROM PROGRAMMER £95.00 inc VAT

A unit that may be operated by any host system equipped with an RS232 interface.

No special communications protocol is required. (Any terminal emulation program should be adequate). IBM software available.

For further details contact:

Brian Price Electronic Instruments 389, Aspley Lane, Nottingham NG8 5RR. Tel: 0602-296311

Compiled by Arthur C Gee G2UK

Satellites and the SWL

It should not be thought that amateur radio satellite operation is confined to the transmitting amateur - an idea which seems to be around. Apart from those who use the UoSAT spacecraft for educational purposes, there is a lot to interest the short wave enthusiast in satellites that are used specifically for amateur radio communications. Apart from participating in the very latest amateur radio technology, there is a lot of fun to be had from listening and recording the signals heard from these satellites; in much the same way as SWLs listen for amateur signals and short wave broadcast stations and report on them. In fact, satellite users are more likely to appreciate reports on their signals than any other group of radio amateurs. At worst, those whose interest is solely collecting QSL cards are more likely to be successful if they report on satellite QSOs than any other amateur radio signals.

To encourage more SWLs to get involved in the satellite scene, AMSAT-UK propose to make awards available for satellite SWL activities. Details of these will be announced shortly. In the meantime it might be worth mentioning several publications which AMSAT-UK already produce with the beginner to satellite operations specifically in mind.

The first booklet was produced to enable teachers and youngsters to learn about the use of satellites. The contents could well assist others to do the same. It is called The Sheffield Project, and explains the very first principles of listening to and taking data from UoSAT satellites. The Sheffield Project originated at Jordanthorpe School, Sheffield, as a project associated with the University of Surrey UoSAT spacecraft programme. The students' aim was to learn by doing', and then to write about their experiences for the benefit of others. The booklet provides a 'snapshot' of their early progress from the reception point of view. It starts by explaining what an antenna and a 2m receiver are (very basic stuff) and follows on with the use of computer activities relating to satellite operations.

The **SEUK, A Guide for Teachers**, is a book which explains in layman's terms the use of all kinds of equipment that a school may acquire to teach pupils the

basis of observing satellites and gathering data.

Then there is the **Guide to OSCAR**Operating, the latest edition of which has just been produced, written by Richard Limebear G3RWL, a long standing AMSAT-UK management committee member. It covers the subject in a way which introduces both the beginner and the more experienced radio amateur to all he needs to know to become operational – both as a listener and ultimately as a transmitting satellite operator.

All of these publications are available from: AMSAT-UK HQ, 94 Herongate Road, Wanstead Park, London E12 5EQ. The Sheffield Project costs £2.20. SEUK, Teachers' Guide, £2.60 (postage in the UK is free, but £1.75 for overseas). Guide to OSCAR Operating costs £2.06.

New BARTG publication

BARTG has just produced a nice little booklet outlining its aims and objectives, explaining the various modes of amateur radio including amateur radio teleprinting, AMTOR, packet and fax. The equipment needed for each of these is outlined, and operating techniques are explained as well as the various technical terms used in these modes. A useful little publication for those wishing to participate for the first time in this speciality. Available from: Pat Beedie GW6MOJ, Ffynnonlas, Salem, Llandeilo, Dyfed, Wales SA19 7NP, the price is 30p plus a large SAE.

Amateur radio on MIR

According to current rumours, amateur radio should now be in operation on the Russian spacecraft MIR. A 2m antenna has been fixed to the outside of the spacecraft and a 2W output FM transceiver has been installed. This will be replaced by a 10W installation later on. The callsign is U1MIR. Testing should have been completed by 14 November last, and QSOs started by 19 November. Transmission is on Channel S22-145.550MHz; reception is on 145.500 to 146.000MHz. Operation is likely to be on Saturdays and Sundays and limited to times dictated by their work schedule.

Chicken Little II Contest

This contest, the second of its type to be run by AMSAT-NA, was to predict the

precise time of COSMOS 1900's re-entry into the atmosphere. This was the rogue Russian satellite with a nuclear reactor power supply on board which was gradually losing orbit. It was feared it might crash down to earth on re-entry without 'disintegrating. However, on Saturday 1 October Tass announced that the primary safety device had activated at 0008 Moscow time, shutting down the reactor and boosting the satellite into a stable orbit of 720km. The threat of radioactivity has now been removed.

More trouble on the 70cm band

Readers will recall that early last year we reported on the furore which had arisen over a proposal by the Japanese Amateur Radio League that Japanese radio amateurs should be allowed to use FM transmissions on the 70cm satellite band. We were able to report that due to the extensive protests made by radio amateurs world-wide, the proposal was dropped. Similarly, an earlier proposal by the Mexican Band Planning authorities to allocate 70cm amateur frequencies to commercial radio was dropped because of amateur radio protests.

Now, two more similar episodes are reported. The first is aired in 'The Westland Report', published by the Poco Press in the USA. It seems that the United States Army is testing a new missile system in North Alabama, which, whilst it may appear to have few connections with amateur radio, is bringing the 70cm band to a standstill. The system is called FOG-M, which stands for 'Fibre Optic Guided Missile'. Radio amateurs share the 420 to 450MHz band with some government agencies and this band is being used for lowpower airborne sensors which are used in experimental development tests for this missile. Amateurs in Huntsville, Alabama, are being requested to keep off the air for periods of up to five hours at a time. As expected, reaction from the radio amateur community has in many cases not been sympathetic to the army authorities!

The second instance of 70cm band usage by non-amateur operation comes from Ireland. Reports from there suggest that the Irish Department of Transport and Power (Amateur Radio Licensing Department) were to allow transmissions of Fast Scan TV in the 70cm

amateur band. The use of 70cm for FSTV has been the subject of much discussion in recent years. It was thoroughly discussed at the recent Region 1 IARU conferences, and mutual agreement was reached that FSTV was not acceptable on 70cm due to the high power and wide bandwidth many TV amateur stations use. Most of those using this mode now use 23cm. AMSAT-UK has reminded the Irish Amateur Radio Licensing Department of these arrangements and it is hoped that they will act in accordance with these.

European 1992 Community Award

The 'E-1992-C Award' is being initiated to emphasise the objectives of the European Community. It is available to all licensed radio amateurs and short wave listeners from 1 January onwards. The idea is to work twelve different stations from each of the twelve countries making up the European Community. These countries are: Belgium, France, Germany FRG. Denmark, Greece, Ireland, Italy, Luxemberg, Netherlands, Portugal, Spain and the United Kingdom. Full details are available from: UBA HF Award Manager, Van Campenhout Mat ON5KL, Hospicestraat 175, 9080 Moerbeke-Waas, Belgium.

Third-party amateur messages

For a very long time there has been some confusion about the regulations governing the transmission of third-party messages by radio amateurs in this country.

The DTI has recently issued a statement clarifying the position following discussions with the RSGB.

The main principle is that the amateur service exists on the understanding that it is used 'for the purpose of self-training, intercommunication and technical investigation by amateurs'. The DTI has grouped its views under two headings: 'the passing of messages on behalf of other licensed radio amateurs' and 'the passing of messages on behalf of non-licensed people or organisations'.

The first of these is, of course, quite in order and should lead to no problems, but the DTI has gone to the trouble of especially mentioning one or two specific cases where some doubt may still exist.

'The passing of third-party messages initiated by, or intended for unlicensed persons in the case of special event stations where the authority of a letter of variation has been granted by the RSGB on behalf of the DTI and at the request of a "User Service", for which authorisa-

tion has been granted for the purpose of self-training for natural disaster planning and exercise'. User services are defined in the regulations and include such organisations as the Red Cross, St John Ambulance Brigade, county emergency planning officers, the police and so on. A variation is that third-party messages may be passed in the event of natural disasters where the established lines of communication have failed, without reference to user services.

Third-party messages on behalf of nonlicensed people or organisations and for commercial purposes are still strictly prohibited. If UK radio amateurs were to pass messages on behalf of unlicensed persons thereby providing a service, a breach of the Telecommunications Act (1984) would be committed.

This statement permits the handling of international third-party traffic.

The 4Ms – amateur radio's burden

A letter from John Branegan GM4IHJ, in last November's **Rad Comm**, praised OSCAR 13 J as being the most affordable satellite mode. 'It is affordable by those most valuable of radio amateurs – the newcomers, and those burdened by the 4Ms of: middle age, marriage, mortgages and multiple offspring'. Well said, John!

MAKING ELECTRONICS CAD AFFORDABLE

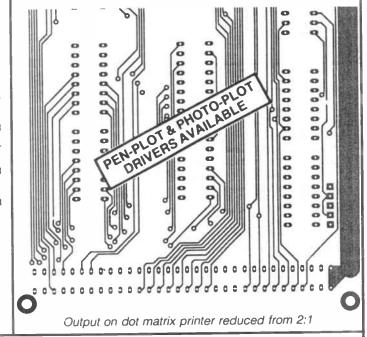
TINY-PC & EASY-PC

- HAVE YOU BEEN PUTTING OFF BUYING PCB CAD SOFTWARE?
- ARE YOU STILL USING TAPES AND A LIGHT BOX?
- HAVE YOU ACCESS TO AN IBM PC/XT/AT OR CLONE INCL
- AMSTRAD 1640 & 1512? (EASY-PC will run on the Archimedes in DOS emulation mode)
- WOULD YOU LIKE TO BE ABLE TO PRODUCE PCB LAYOUTS UP TO 17" SQUARE?
- WITH UP TO 8 TRACK LAYERS AND 2 SILK SCREEN LAYERS?
- PLUS DRILL TEMPLATE AND SOLDER RESIST?
- WITH UP TO EIGHT DIFFERENT TRACK WIDTHS ANYWHERE IN THE RANGE .002 TO .531"?
- WITH UP TO 16 DIFFERENT PAD SIZES FROM THE SAME RANGE?
- WITH PAD SHAPES INCLUDING ROUND, OVAL, SQUARE, WITH OR WITHOUT HOLD, AND EDGE CONNECTOR FINGERS?
- WITH UP TO 1500 IC'S PER BOARD, FROM UP TO 100 DIFFERENT OUTLINES?
- WITH AUTO REPEAT ON TRACKS OR OTHER FEATURES IDEAL FOR MEMORY PLANES?
- THAT CAN BE USED FOR SURFACE MOUNT COMPONENTS?
- -WITH THE ABILITY TO LOCATE COMPONENTS AND PADS ON GRID OR TO .002" RESOLUTION?
- WITH AN OPTIONAL AUTO-VIA FACILITY FOR MULTILAYER BOARDS?
- WITH THE ABILITY TO CREATE AND SAVE YOUR OWN SYMBOLS?
 THAT IS AS GOOD AT CIRCUIT DIAGRAMS AS IT IS AT PCB's?
- THAT CAN BE USED WITH EITHER CURSOR KEYS OR MOUSE?
- -WHERE YOU CAN LEARN HOW TO USE IT IN AROUND HALF AN HOUR?

THAT ONLY COSTS £95 + VAT (TINY-PC), £275 + VAT (EASY-PC)


WRITE OR TELEPHONE FOR FULL INFORMATION

Number One Systems Ltd REF: REW HARDING WAY, SOMERSHAM ROAD ST IVES, HUNTINGDON, CAMBS PE17 4WR



Telephone: 0480 61778

IC-3210E Dual Band FM Mobile



- Full crossband duplex.
- 20 double-spaced memory channels.
- Built-in duplexer
- 4 priority watch functions.
- 25 watts output.

If you are newly licensed or just undecided about which band to operate first, then the new ICOM IC-3210 is just the answer. This dual band FM transceiver is ideally suited for the mobile operator. Transmit on one frequency and receive on the other and you're operating full duplex. It's just like talking on the telephone.

- Programmed, memory and selected band memory scan.
- Variable LCD backlight intensity.
- Tone squelch and pocket beep functions (optional).

The simple and well laid-out front panel ensures quick and easy operation of all its many functions. A great convenience when driving. Optional accessories available are the UT40 tone squelch board. HS15 + SB mobile microphone and switch box SP8 external speaker and PS45 AC power supply.

Icom (UK) Ltd.

Dept REW, Sea Street, Herne Bay, Kent CT6 8LD. Tel: 0227 363859. 24 Hour.

Seasons Greetings to you all

"75" Series Transceivers



ICOM have a winning line-up for fixed, portable and mobile operations. The deluxe "75" series of transceivers offers a new standard of excellence from VHF to UHF communications. Each compact all mode unit delivers maximum performance, reliability and ease of operation. The "75" series transceivers feature 99 tunable memories, twin VFO's, pass band tuning, I.F. notch, noise blanker and CW break-in. The scanning modes include memory scan, mode scan, programmable scan and frequency skip. These transceivers can be used in a variety of ways, for propagation experiments, satellite communications, moonbounce, D'xing or straight rag chewing contacts. When high speed digital systems such as PACKET or AMTOR data communications are used then the ICOM DDS system provides a lock-up time of just 5msec.

2 Meters

ICOM's 25 watt IC-275E is a superb transceiver for contest operating and for general DX working. This prestige

144MHz multimode is also available as a IC-275H 100 watt version, which requires an external AC supply.

Enjoy 430MHz operation with the 25 watt IC-475E, or go high power using the IC-475H. An optional CT-16 Satellite Interface Unit is available for combining ICOM "75" transceivers for easy tuning.

6 Meters/10 Meters

The 10 watt IC-575 covers 28-30MHz and 50-54MHz and includes the AC supply. Join in with the recent openings to the U.S.A. with this superb transceiver. Also to be released soon is the IC-575H 50/100 watthigh power version, which will operate with an external AC supply.

With the introduction of the "75" series you now have all the technical quality you'll need to enjoy VHF and UHF communications. For more detailed information on these transceivers contact your local ICOM dealer of ICOM (UK) Ltd.

Helpline: Telephone us free-of-charge on <u>0800 521145</u>, Mon-Fri 09.00-13.00 and 14.00-17.30. This service is strictly for obtaining information about or ordering Icom equipment. We regret this cannot be used by dealers or for repair enquiries and parts orders, thank you. Datapost: Despatch on same day whenever possible.

Access & Barclaycard: Telephone orders taken by our mail order dept, instant credit & interest-free H.P.



The Importance of Keeping Your Cool

by Samuel Dick

The hardest part of many projects is the final assembly of the electronics into the case. Often, one of the main drudges is fitting the heatsink. After all, there is nothing very exciting about a heatsink! And it does not add any function to the project.

But keeping the electronics working at the right temperature is a vital part of project engineering. So how do you calculate how much heat is generated and what size of heatsink is needed to dissipate the unwanted heat?

When the temperature rises

Before we delve into the calculations, perhaps we should consider what the consequences are of failing to provide the correct cooling.

The most obvious danger is fire. Hot components, especially if they have been under-rated and are carrying more load than the manufacturer's limits, can, at worst, burst into flames. If there are any inflammable materials near (insulation on wires, plastic cases, etc) then these might be ignited, too. Even if the component does not burst into flames, copious quantities of smoke can be generated and these may contain poisonous fumes. If you have a smoke alarm fitted then this may well be set off. False alarms are a mere nuisance when they happen at home; industrial and commercial organisations usually have to pay a call-out charge to the local fire brigade if they cause a false alarm!

But even on less disastrous scales, components which are allowed to become too hot are unwelcome. For a start, the increase in their temperature will degrade their performance.

Looking at manufacturers' literature, you often see phrases like 'maximum operating temperature 50°C - derate by 2W per 10°C to 80°C'. This means the component will work at its maximum stated load at temperatures up to 50°C and for every 10°C rise above 50°C this maximum figure will be reduced by 2W; the component is not expected to function above 80°C. So why pay for a component which you cannot use up to its design limits?

A more serious problem results when we consider the life time of a component. As the temperature at which it is normally operated rises, so its life expectancy drops. Operating a device even just 20°C above its recommended (not maximum) temperature can often halve its life. Another 20°C rise will cause another factor of two to be taken away! Life time, of course, is only a convenient means of expressing the probability of component failure. The real problem

when operating devices at too high a temperature is that the chance of failure rises. Your home-brew hi-fi amplifier fails in the middle of a party...or a safety monitoring device in a power station fails.

Calculating the watts

The simplest part of ensuring equipment is cooled correctly is calculating how much heat it dissipates. The number of watts for any part of a circuit is simply the product of the current (in amperes) which is flowing through it and the voltage across the component (in volts). This is trivial to calculate for components with dc currents passing through them. Ohm's Law allows V or I to be expressed in terms of the component's resistance, of course. Table 1 gives a few equivalents.

Formulae for calculating watts from V, I or R

Watts = volts* amps
Watts = volts²/resistance
Watts = resistance* amps²
where Resistance is measured in ohms

Table 1

When ac currents and voltages are considered, the situation is not so simple (but it is not complicated). In this case, we have to use the root mean square (RMS) value of the quantities. With sinusoidal waveforms, if an oscilloscope can be used to measure the peak-topeak value then the RMS value can be found by dividing the peak value by 1.4 (or, more precisely, the square root of 2). For waveforms with more complex shapes, the RMS value has to be calculated: it is, as its name implies, just the square root of the mean (ie average) of the squared values of the quantity being measured.

Removing the heat

Nature gives us several ways for dissipating heat: conduction, convection and radiation.

Radiation, in this context, is infra-red radiation. All objects with a temperature above 'absolute zero' radiate. Cool objects give off infra-red, while hot objects emit light eg, the wire in a tungsten bulb is so hot that it glows. Light can be thought of as higher-frequency infra-red, in this context. For most temperatures encountered in electronic systems, radiative cooling cannot be relied on as the sole source of cooling.

Emission from a black body

Temperature (°C)	Emission (watts per sq metre)
0	3 15 ′
25	450
75	830
125	1420
175	2290

Table 2

How much heat is lost by this method? Table 2 gives some figures. These refer to a perfect emitter of heat - the socalled 'black body' - and poor emitters (like highly polished surfaces) will emit much less than is indicated by the table. For a black body at temperature T, the Stefan-Boltzmann Law predicts the loss at (5.7*10-8)*T4 when measured in watts per square metre of surface. To increase the amount of heat which an emitter will radiate, the colour is very important that is why heatsinks are usually black. Note, too, that as well as emitting heat by radiation, any object will always receive heat from its surroundings; the surroundings have to be at a lower temperature for there to be a net loss of heat from the object we want cooled. The heat loss figures in the table assume surrounding objects are at absolute zero!

For practical purposes, convection and conduction usually work together in a heatsink. Conduction is responsible for carrying the heat from the component into the material of the heatsink, while convection is the main means by which heat is removed from heatsinks.

Conduction is fairly simple to understand. Hold a poker in a fire for long enough and sufficient heat will be conducted up the poker to make the handle hot! Air can conduct heat - but it is very poor at this. Hence the success of double glazing and cavity walls in houses - a still layer of air acts as a thermal insulator because its thermal conductivity is so poor. Conduction efficiency varies enormously with what the material is made from - the efficiency of heat conduction mimics that of electrical conduction. Silver is very good while plastics and most ceramics are poor. Aluminium is quite good - and has the advantage of being somewhat cheaper than silver - this is the material from which most heatsinks are made. Table 3 shows the relative heat conducting abilities of some materials.

Convection is the process whereby the air in contact with a warm surface rises and is replaced by (colder) air from below. This new air is then warmed

before its density decreases and it, too, rises away from the surface - carrying heat with it.

Relative thermal conduction efficiencies for various materials

Copper	385.0
Aluminium	211.0
Steel	47.6.
Concrete	1.7
Polyurethane foam	0.035
Still air	0.026

Table 3

If we had to calculate the effects of convection from scratch, it would be very difficult! Convection, while being very common in nature (from air in houses to the fierce heat of stellar atmospheres), is not well understood – at least quantitatively. However, its effect from the point of view of heatsinks can be determined empirically. This enables manufacturers to say how well their heatsink works. The efficiency of convection can be increased by using a fan to blow air over the cooling surface (forced convection).

Effectiveness


The figure of merit for a heatsink is its °C/W value. If a heatsink is quoted as having 10°C/W then it means that for every watt of heat which is put into the heatsink, its temperature will rise by 10°C above its surroundings. The bigger the heatsink, the lower this value will be. Typically, large heatsinks available from most mail-order companies have values around 2°C/W. Small heatsinks may have values as high as 50°C/W.

Apart from the intrinsic thermal properties of the heatsink, the efficiency of the cooling is dependent on how well the heat is transferred from the object being cooled to the heatsink. One major problem is preventing a layer of air (we said it was a relatively good insulator) between the object and the heatsink. Apart from ensuring a tight mechanical fit, the application of a special jelly (normally silicon grease) between the object and the heatsink will considerably improve efficiency.


The correct type

This requires gathering basic information about the object to be cooled and some simple sums. The first essential piece of information is the 'junction to case thermal resistance', TR(JC). This will be found in the manufacturers' data sheets and will be quoted in °C/W. Table 4 gives some approximate values for different types of device cases.

This figure tells us what temperature the case may be at for a given internal power dissipation, if we specify what the maximum internal temperature will be. Let this, T(max), be 100°C assuming we



T0220 fitting, 4°C/W heatsink




T03 fitting heatsink, 4.8°C/W

are dealing with a simple silicon semiconductor device; a smaller value (around 50°C) would be better for germanium devices. The allowable case temperature is then T(C)=100-(TR (JC)*W) where W is the power, in watts, being dissipated by the device. So if TR(JC) is 140°C/W (for a plastic smallsignal transistor) and the power dissipation is 100mW then the case could reach 86°C before the junction reached 100°C.

Typical junction-to-case thermal resistances

Case style	TR(JC) (°C/W)
T092 plastic T05	137 15
T0220	4
T03	2 approx

Table 4




T018 (large) and T05 (small) heatsinks, both around 50°C/W

What size?

To calculate what size of heatsink to use, we must also know the ambient temperature. If this is very near the case temperature then this will make it harder for any heatsink to dissipate the unwanted heat and so a larger heatsink must be used. Let us call the ambient temperature T(A) and the case-toambient temperature T(CA): T(CA)=T(C)-T(A). T(CA) is the available temperature drop for cooling at the required power dissipation. The size of the heatsink, in terms of its thermal resistance, is then just this temperature divided by the power dissipated. So if $T(C)=75^{\circ}C$, $T(A)=20^{\circ}C$, and 20W is to be dissipated then the thermal resistance of the heatsink has to be (75=20)°C/20W or 2.75°C/W.

Note that, in choosing a heatsink, a numerically smaller value (2.5°C/W) must be used.



Callsign chaos

In the earliest days of radio, transmission was by Morse code from spark transmitters and it was some years before amplitude modulation became a popular means of conveying the spoken word. Even for an experienced radio telegraphist operating at, say, thirty words per minute, Morse was a slow means of communication. Naturally, in order to speed things up a range of codes and abbreviations were developed; the most famous, of course, being the distress call 'SOS'. These early codes led to the 'Q-codes' we use today. In the UK, in May 1910, the first official callsigns (LBX and LSX) were allocated to a radio experimenter in the Midlands. As radio developed and more stations appeared on the air, callsigns were internationally rationalised to enable a unique means of identification of station and country.

In the formative years of the 1920s and 1930s the majority of licensed stations (amateur and broadcasting alike) possessed and used a distinctive callsign. Gradually over the subsequent years the use of callsigns fell into disuse for many broadcasters around the world. This was in contrast to radio users who required precision of communication, such as the military, emergency services, shipping and, of course, radio amateurs. The demise of the callsign in broadcasting is almost complete on this side of the Atlantic and perhaps one of the first things a MW DXer discovers about broadcasters in North America and Australia is that callsigns are still widely used. Stations in Latin and Central America are also all issued callsigns but their use is more haphazard.

The main reason that calls are still heard in North America is because the Federal Communications Commission (FCC) insists that they be used. However, in recent years the FCC has succumbed to pressure from industry and the rules governing callsigns have been slackened considerably. It has now reached a point where in some instances the use of callsigns actually makes identification more difficult as the following examples illustrate.

There is one station in Baltimore, Maryland, officially christened WWMX

that actually pretends to be WMIX. The FCC rules force a station to use a legal identification and callsign just once an hour so WWMX hides its real identity in the hourly weather forecast. Otherwise all media advertising, jingles and promotions only refer to WMIX.

If this causes confusion, imagine the situation where the bogus callsign is in fact allocated to another station. In the USA callsigns are deliberately allocated so that W??? stations are east of the Mississippi river whilst K??? calls are to the west. So even more confusion can be caused to the DXer when WKOS uses the bogus call KOST. As long as the station gives its legal ID at the top of the hour, it can get away with any call at other times since these are deemed to be slogans.

In contrast some stations proudly use their calls because they carry a message or have their roots in history and are therefore well known. Although the FCC makes the W/K distinction there are still a few historic stations in the east using K??? callsigns emanating from the early days of broadcasting: for example, KDKA in Pittsburgh.

Many stations have callsigns that reflect their location (eg, WCSC in Charleston, South Carolina or WKWF in Key West, Florida) but it is a minority that have a real message hidden in their official call letters. One of the best known is that of WSB in Atlanta, Georgia which stands for 'Welcome South Brother'. And in Canada VOWR is wellknown as the 'Voice of Wesleyan Radio', having been owned and run by this Church for the last sixty-four years. There is only so much you can do with four letters in a callsign so one organisation in Orlando, Florida has gone a step further; it owns a two station AM/FM combo WPRD and WJOY - 'the Pride and Joy of Orlando'!

Newsdesk

USA: WNBC, New York City, on 660kHz closed down for good on 7 October after sixty-six years of continuous broadcasting. This move is part of NBC's plan to get out of radio broadcasting all together. Another New York station, the all-sports WFAN, immediately moved to the highly desirable vacant frequency.

660kHz is classified as clear-channel status and this means that reliable nighttime reception is possible in thirty-five different states. Whereas WNBC operated a pop music format, it is arguable that the speech-based sports format of WFAN is much more suitable for long distance sky-wave reception and presumably WFAN wishes to capitalise on this huge potential audience. In a real example of musical chairs, the vacated 1050kHz channel has now been taken over temporarily by the Spanish station WSKQ, at Newark, New Jersey, which plans a further swap in the near future with the Jewish station WEVD.

International waters: Radio Netherlands Media Network recently reported that a Greek ship was being fitted with a 10kW transmitter and mast in Haifa, Israel. Since then, tests on 918kHz from Aruts Sheva (Channel 7) have been heard from the ship Erets Hatsui (which apparently means 'the land of the deer').

Meanwhile in the North Sea, Radio Caroline reactivated its 819kHz transmitter over the weekend of 23/24 October. At the time of writing, this channel has carried Dutch, English and religious programmes but on 6 November the station planned to relaunch a twenty-four hours a day Radio Caroline English service on 558kHz as well as a restyled Radio 819 Dutch service. It is likely that the short wave service will continue to be operated by World Mission Radio.

DX file

In early November I travelled to the very north of Scotland in search of super-DX. In the past I have reported on previous DXpeditions to Anglesey in North Wales and to Scotland but I was sure that my single trip to Scotland last year had not exhausted the potential of the location. In the past, luck has had it that I've gone on expeditions when DX conditions have been anything but favourable. Nevertheless, plenty of interesting and rare signals were heard for four good reasons.

 excellent Beverage aerials were employed offering good directivity and low noise;

 an electrically quiet location was chosen with no interference from TVs, home computers, car ignition, etc;

- location on the coast took advantage of sea gain in a westerly direction;

 location was far enough away from continental Europe to reduce broadcast interference.

This year I travelled up to Scotland with my fingers crossed for really good DX conditions and weather.

The DXpedition took place between 29 October and 7 November 1988 at Sheigra, Scotland (5° 06' 30" west, 58° 29' 45" north). The 'ears' belonged to Mark Hattam and Clive Rooms, both with Drake receivers and myself with a modified Sony ICF200ID. The antennas consisted of four Beverages ranging from 250m to 550m in length, which were erected to radiate like spokes on a wheel away from the farmhouse that was to become the DX nerve centre.

DX window

Asian stations first became audible around 1700UTC and the earliest transatlantic DX was noted around 1930. In fact, in the morning dawn-induced fadeout occurred as late as 1100 on one day. though 0930 was rather more typical. With a schedule like that you'd imagine that there was little time to eat or sleep but in practice, conditions were fairly variable and good DX wasn't always present. For the first four days excellent signals were audible from North-Eastern USA and Eastern Canada, though very few rarities were noted.

By the middle of the week ionospheric storm conditions had upset things and North American stations were in decline whilst some Latin American and Caribbean stations became audible. For the next three days the band was completely dead to North America with the sole exception of a most unusual DX opening: for about four hours on the morning of 4 November, reception of stations in Manitoba and Alberta became possible. This was most peculiar since high latitude absorption of signals seemed to be making all other North American signals completely inaudible and even central European stations were weaker than usual.

This phenomenon failed to recur and the following two nights were so poor that there really was no point staying awake. At the end of my stay, just as I was packing up to drive south, the American stations began to stage a come-back and undoubtedly more interesting DX could have been heard; as I unplugged the Sony, a station from Atlanta, Georgia was playing through the headphones!

From about 190 different DX signals

heard I've selected a few highlights to summarise the expedition (shown in the Table below).

Back home in Ipswich, I now have the daunting task of trying to get my reception reports written (and verified) but I'll make sure I have time to respond to your comments, queries and contributions to this column. Feel free to drop me a line care of the R&EW offices in Brentwood.

KHz	Station	Details (times are UTC)
765	ORTS Dakar, Senegal	Not heard for some years now owing to serious European interference
870	LRA1 Buenos Aires, Argentina	Furthest signal received from over 11,000km away
895	Voice of Nevis	A new Caribbean station only on the air a few weeks
930	CJYQ St John's, Newfoundland	A good barometer of DX conditions, heard as early as 1930 and as late as 1100
1230	CJOK Fort McMurray, Alberta	Just 500 watts from the frozen north
1240	CJAR The Pas, Manitoba	Another first in the UK, a local station of 1kW serving an isolated town of less than 6,000 people
1376	RFO	An unusual French station from the tiny country of St Pierre et Miquelon located next to
1566	HLAZ Cheju, Korea	Newfoundland Religious programmes in Russian from a super power transmitter

TX-3 RTTY/CW/ASCII TRANSCEIVE

The high performance, low cost system

Split-screen, type-ahead operation, 24 memories, clock, review store, callsign capture, RTTY auto CR/LF, CW software filtering and much more. Needs interface or TU. BBC-B and Master, CBM64 tape £20, disc £22. Spectrum tape £35, +3 disc £37 inc adapter board (needs interface/TU also). For VIC20 we have our RTTY/CW transceive program. Tape £20.

RX-4 RTTY/CW/SSTV/AMTOR RECEIVE

This is still a best-selling program and it's easy to see why. Superb performance on all 4 modes, switch modes at a keypress to catch all the action. Text and picture store with dump to screen, printer or tape/disc. An essential piece of software for the SWL. Needs interface. BBC-B and Master, CBM64 tape £25, disc £27. VIC20 tape £25. Spectrum tape £40, +3 disc £42 inc adapter board (needs interface also). The SPECTRUM software-only version (input to EAR socket) is still available, tape £25, +3 disc £27.

TIF1 INTERFACE

Perfect for TX-3 and RX-4, RITTYand CW Fitters, computer noise isolation for excellent reception. Transmit outputs for MIC, PTT and KEY. Kit £20 (assembled PCB + cables, connectors) or ready-made £40, boxed. State rig. Available only with TX-3 or RX-4 software.

ALSO MORSE TUTOR £6, LOGBOOK £8, RAE MATHS £9 for BBC and CBM64 (disc £2 extra), SPECTRUM, ELECTRON, VIC20

Prices include VAT and p&p, 1st Class inland, airmail overseas, normally by return. Eire, Cl, BFPO deduct 13%.

Technical Software (REW) Fron, Upper Llandwrog, Caernarfon LL54 7RF

Tel 0286 881886

VISA

NOW LOW LOSS CABLE PRODUCT

WEST FLEX 103

FEATURES

50 OHMS

- 1 LOWER LOSS THAN URM67/RG213 and H100
- 2 MORE FLEXIBLE THAN H100 3 VERY EASY TO FIT CONNECTORS...BOTH PL250 & N TYPES
- 4 NORMAL 10.3mm DIAMETER 5 AIR SPACES 5 CELL CONSTRUCTION
- 6 CENTRE CONDUCTOR HELD FIRMLY IN CENTRE OF CABLE
- **7 LIGHTWEIGHT**
- 8 AFFORDABLE PRICE

In response to many requests we have now introduced another super low loss Coaxial Cable... this is now being marketed under our own WESTFLEX Brand Name... type 103. In order to keep the loss as low as possible we have kept the braid and tape screening and the said centre conductor... apart from this the construction is very much different from H1000. For a Start it is the same size as URM67/RG213U...10.3mm dia. . . hence the 103 in the name. Also the Jacket material is PVC rather than Polyethylene. This makes the cable much more flexible and very easy to secure all types of connectors. . . the fitting of any N Plug is as easily done as it is to URM67.

The Cable is of a 5 cell air spaced construction. This ensures that the centre conductor is firmly fixed in the dielectric and will not creep or pull along the length of the coax.

Another bonus of the construction is that the attenuation is less than H100 at all frequencies.

TECHNICAL SPECIFICATION

As a comparison with ot RG213/URM67 (Mil spec) n with other types. All expressed in DB per 100 Met H100 Westflex 103 100 MHZ... .7db 3.2dh 4.4db 144 MHZ .8.5db 5.5db 4.5db 200MHZ. .10db figures NA 5.4db 300 MHZ 7.3db 6.2db 432 MHZ. 15 Adb 9.1db 7.5db 1000 MHZ .27db 13.3db 13.0db

PRICE......95p per Metre
Postage 6p per m (Minimum postage per order £2)

SPECIAL OFFER 100 METRE DRUM £80 Plus £5 Postage

W H WESTLAKE, CLAWTON, HOLSWORTH, DEVON 0409-253758

Ray Marston looks at synchronous ac power controllers and electric heater control circuits in the penultimate part of his latest series

In the last few editions of 'Data File' we have looked at basic electrical/electronic power control principles and devices, and at a variety of practical ac power switching circuits. This month we start off by looking at a selection of synchronous on/off ac power switching circuits which can be used to switch power to lamps, heaters, motors and a variety of other domestic or industrial appliances. We will then look at a few dedicated electric heater power control circuits. All the designs shown use Triacs as their power switching elements, and can be used on either 115V or 230V ac power lines. In these designs the user must select the Triac rating to suit his own particular application; where applicable, components values for use on 115V power lines are shown in parentheses in the circuit diagrams.

Synchronous power switching

We pointed out last month that Triac power switches can be triggered (turned on and latched) either synchronously or non-synchronously with the ac mains voltage, and that synchronous circuits always turn on at the same point in each ac half-cycle (usually just after the zerocrossing point) and generate minimal RFI (radio frequency interference). Nonsynchronous circuits are not invariably synchronised to a fixed point of the ac cycle and may generate significant RFI. particularly at the point of initial turn-on. In this month's edition of Data File we deal mainly with synchronous power switching circuits. Figs 1 to 10 show a variety of synchronous Triac power switching circuits that can be used in various on/off line switching applications.

Fig 1 shows the practical circuit of a transistorised synchronised ac power switch that is triggered near the zero-voltage crossover points of the ac waveform. The Triac gate trigger current is obtained from a 10V dc supply derived from the mains via R1-D1-ZD1 and C1. This supply is switched to the gate via Q5, which in turn is controlled by SW1 and zero-crossing detector Q2-Q3-Q4.

The action of Q5 can turn on and conduct gate current when SW1 is closed and Q4 is off. The action of the zero-crossing detector means that Q2 or Q3 are driven on whenever the instantaneous mains voltage is positive or negative by more than a few volts (depending on the setting of RV1), thereby driving Q4 on via R3 and inhibiting Q5. Thus, gate current can only be fed to the Triac when SW1 is closed and the instantaneous mains voltage is within a few volts of zero. Hence, this power control circuit generates minimal switching RFI.

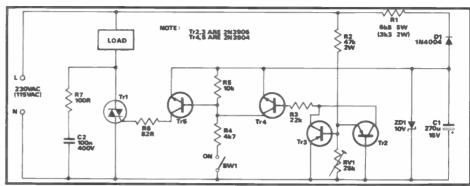


Fig 1: Transistorised synchoronous line switch

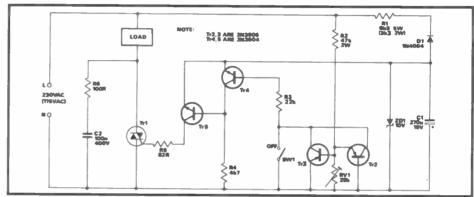


Fig 2: Alternative version of the transistorised line switch

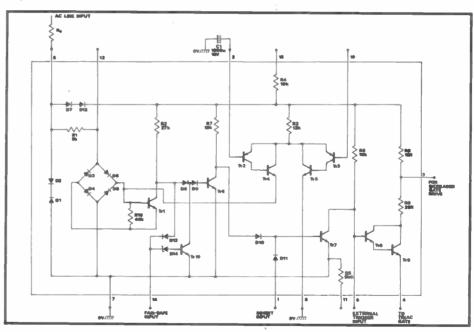


Fig 3: Internal circuit and minimal external connections of the CA3059 synchoronous zero-voltage Triac driver IC

Fig 2 shows how the above circuit can be modified so that the Triac can only turn on when SW1 is open. Note in both of these circuits that, since only a narrow pulse of gate current is sent to the Triac, the mean consumption of the dc supply is

very low (about 1mA). Also note that SW1 can easily be replaced by an electronic switch to give automatic operation via heat, light, time, etc or by an optocoupler to give fully isolated operation from external circuitry.

DATAF

Special ICs

A number of special-purpose synchronous zero-crossover Triac-gating ICs are available, the best known examples being the CA3059 and the TDA1024. These devices incorporate mains-driven dc power supply circuitry, a zerocrossing detector. Triac gate drive circuitry and a high gain differential

amplifier/gating network.

Fig 3 shows the internal circuitry of the CA3059, together with its minimal external connections. Mains power is connected to pins 5 and 7 via limiting resistor Rs (22k, 5W when 230V mains is used). D1 and D2 act as back-to-back zeners and limit the pin 5 voltage to ±8V. On positive half-cycles D7 and D13 rectify this

nal circuitry if needed. Bridge rectifier D3 to D6 and transistor Q1 act as a zero-crossing detector, with Q1 being driven to saturation whenever the pin 5 voltage exceeds ±3V. Gate drive to an external Triac can be made via the emitter (pin 4) of the Q8-Q9 Darling-

ton pair, but is available only when Q7 is turned off. When Q1 is turned on (pin 5 greater than ±3V) Q6 turns off through lack of base drive, so Q7 is driven to saturation via R7 and no Triac gate drive is available at pin 4. Thus, Triac gate drive is available only when pin 5 is close to the 'zero-voltage' mains value and is delivered in the form of a narrow pulse centred on the crossover point; its power is supplied via C1. The CA3059 incorporates a differential amplifier or voltage comparator, built

voltage and generate 6.5V across the

100μF capacitor connected to pin 2. This

capacitor stores enough energy to drive

all internal circuitry and provides adequ-

ate Triac gate drive, with a few mA of spare drive available for powering exter-

around Q2 to Q5, for general purpose use. Resistors R4 and R5 are externally available for biasing one side of the amplifier. The emitter current of Q4 flows via the base of Q1 and can be used to disable the Triac gate drive (pin 4) by turning Q1 on. The configuration is such that the gate drive can be disabled by making pin 9 positive relative to pin 13. The drive can also be disabled by connecting external signals to pin 1 and/or pin 14.

Figs 4 and 5 show how the CA3059 can be used to give manually controlled zero-voltage on/off switching of the Triac. These two circuits use SW1 to enable or disable the Triac gate drive via the IC's internal differential amplifier (the drive is enabled only when pin 13 is biased above pin 9). In the Fig 4 circuit pin 9 is biased at half-supply volts and pin 13 is biased via R2-R3 and SW1. Thus, the Triac turns on only when SW1 is closed.

In Fig 5 pin 13 is biased at half-supply volts, pin 9 is biased via R2-R3 and SW1 and the Triac again turns on only when SW1 is closed. In both of these circuits, SW1 handles maximum potentials of 6V and maximum currents of about 1mA. Note in these designs that capacitor C2 is used to apply a slight phase delay to the pin 5 'zero-voltage detecting' terminal and causes the gate pulses to occur after (rather than to 'straddle') the zerovoltage point.

In the Fig 5 circuit the Triac can be turned on by pulling R3 low or can be turned off by letting R3 float. Figs 6 and 7 show how this can be put to use to extend the versatility of the basic circuit. In Fig 6 the Triac can be turned on and off by transistor Q2, which in turn can be activated by on-board CMOS circuitry (such as one-shots, astables, etc) that are powered from the 6V pin 2 supply.

In Fig 7 the circuit can be turned on

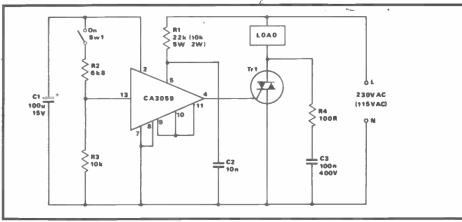


Fig 4: Direct-switching IC-gated zero-voltage line switch

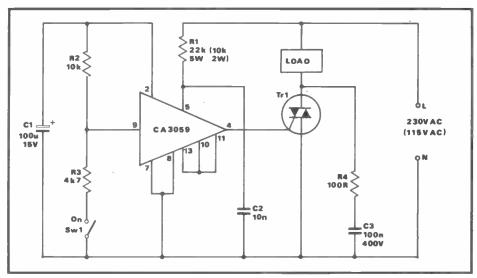


Fig 5: Alternative method of direct-switching the CA3059 1C

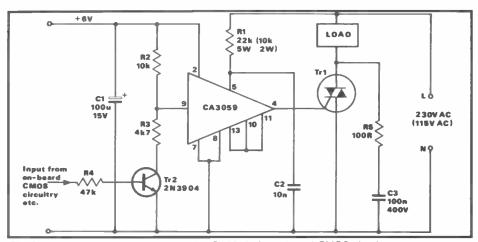


Fig 6: Method of transistor-switching the CA3059 via on-board CMOS circuitry, etc

and off by fully isolated external circuitry via an inexpensive optocoupler, which needs an input in excess of only a couple of volts to turn the Triac on.

Alternatively, Fig 8 shows how the TDA1024 IC can be used in place of the CA3059 to give either directly switched or optocoupled 'zero-voltage' Triac control.

Finally, to complete this section, **Figs 9** and **10** show a couple of ways of using the CA3059 so that the Triac operates as a light-sensitive, dark-operated power switch. In these two designs the IC's built-in differential amplifier is used as a precision voltage comparator. This turns the Triac on or off when one of the comparator input voltages goes above or below the other.

Fig 9 is the circuit of a simple darkactivated power switch. Here, pin 9 is tied to half-supply volts and pin 13 is

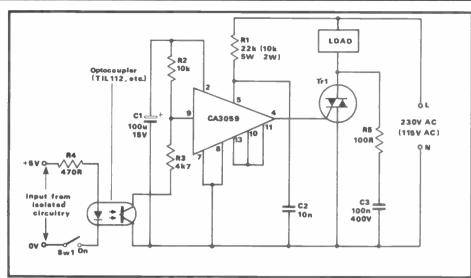


Fig 7: Remote switching the CA3059 via an optocoupler

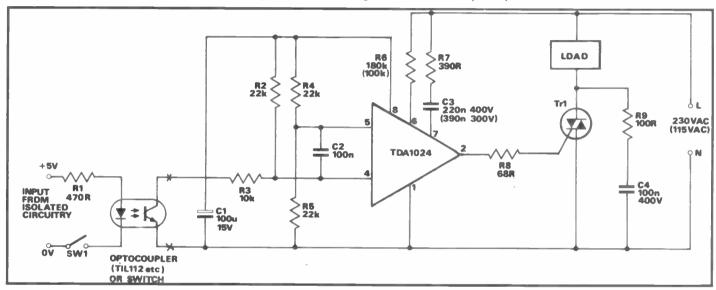


Fig 8: The TDA1024 IC is used to give directly switched or optocoupled zero-voltage Triac control

controlled via the R2-RV1-LDR-R3 potential divider. Under bright conditions the LDR has a low resistance, so pin 13 is below pin 9 and the Triac is disabled. Under dark conditions the LDR has a high resistance, so pin 13 is above pin 9 and the Triac is enabled and power is fed to the ac load. The threshold switching level of the circuit can be preset via RV1.

Fig 10 shows how a degree of hysteresis or 'backlash' can be added to the above circuit so that the Triac does not switch annoyingly in response to small changes (such as those caused by passing shadows, etc) in ambient light level. The hysteresis level is controlled via R3 which can be selected to suit particular applications.

Electric heater controllers

Triacs can be used to give automatic room temperature control by using electric heaters as the Triac loads and thermostats or thermistors as the Triac feedback control elements. Two basic

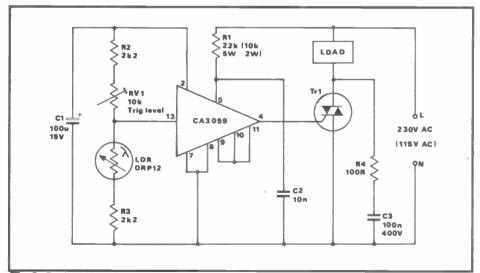


Fig 9: Basic dark-activated zero-voltage switch methods of heater control can be used, either simple automatic on/off power switching, or fully automatic 'burst-fire'

proportional power control (as described in part one of this series). In the former, the heater switches on fully

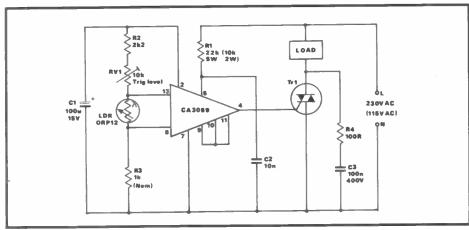


Fig 10: Dark-activated zero-voltage switch with hesteresis provided via R3

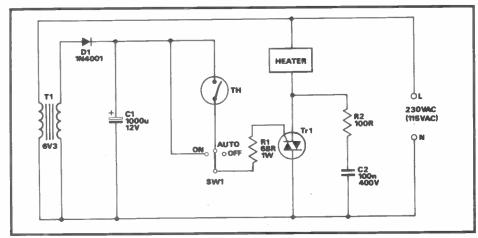


Fig 11: Heater controller with thermostat-switched dc gating

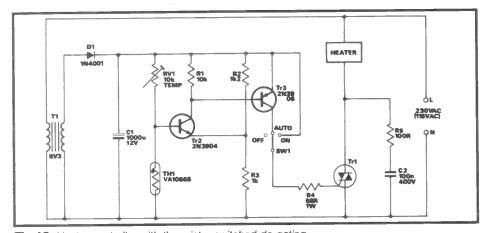


Fig 12: Heater controller with thermistor-switched dc gating

when the room temperature falls below a preset level and turns off when it rises above this. In the latter, the mean heater power is automatically adjusted so that, when the room temperature is at the precise preset level, the heater output power self-adjusts to exactly balance the thermal losses of the room.

Because of the high-power requirements of electric heaters, special care must be taken in the design of Triac controllers to keep RFI generation to a minimum. Two options are open to designers; to use either continuous dc gating of the Triac or to use synchronously pulsed gating. The advantage of dc gating is that, in basic on/off switching applications, the Triac generates zero RFI under normal (on) running conditions; the disadvantage is that the Triac may generate a very powerful RFI spike as it is initially switched from the off to the on condition.

The advantage of synchronous gating

is that no high-level RFI is generated as the Triac transits from the off to the on condition; the disadvantage is that the Triac generates continuous very lowlevel RFI under normal (on) running conditions.

Dc-gated circuits

Figs 11 and 12 show examples of degated heater controller circuits, in which the dc supply is derived via T1-D1 and C1, and the heater can be controlled either manually or automatically via SW1. The Fig 11 circuit is auto-controlled via a thermostat and calls for no further explanation.

The **Fig 12** circuit, on the other hand, is controlled by ntc thermistor TH1 and transistors Q2-Q3. RV1-TH1-R2-R3 are used as a thermal bridge, with Q2 acting as a bridge-balance detector. RV1 is adjusted so that Q2 just starts to turn on as the temperature falls to the desired preset level; below this level, Q2-Q3 and the Triac are all driven hard on, and above this level all three components are cut off.

Note in this circuit that, since the gatedrive polarity is always positive but the Triac main-terminal current is alternating, the Triac is gated alternately in the so-called I+ and III+ modes or quadrants, and that the gate sensitivities are quite different in these two modes. Consequently, when the TH1 temperature is well below the preset level, Q3 is driven hard on and the Triac is gated in both quadrants and gives full-power drive to the heater.

However, when the temperature is very close to the preset value, Q3 is only lightly driven on, so the Triac is gated in the I+ mode only and the heater operates at only half of maximum power drive. The circuit thus gives fine control of temperature.

Synchronous circuits

Fig 13 shows how a CA3059 IC can be used to make an automatic thermistor-regulated synchronous electric heater controller that gives a simple on/off heater switching action. The circuit is similar to that of the dark-activated power switch of Fig 9 except that ntc thermistor TH1 is used as the feedback sensing element; the circuit is capable of maintaining room temperature within a degree or so of the value preset via RV1.

Finally, in order that you are able to complete this heater controller section, Fig 14 shows a burst-fire or proportional heater controller that is capable of regulating room temperatures to within ±0.5°C of a preset value. In this circuit a thermistor controlled voltage is applied to the pin 13 side of the CA3059's comparator, and a repetitive 300mS ramp waveform, centred on half-supply volts, is applied to the pin 9 side of the comparator from CMOS astable IC1.

The action of this circuit is such that

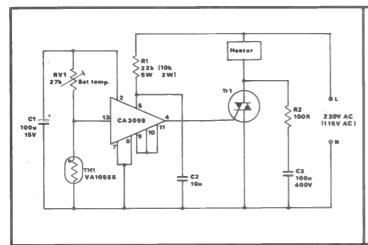
the Triac is synchronously turned fully on if the ambient temperature is more than a couple of degrees below the preset level, or is cut fully off if it is more than a couple of degrees above. When the temperature is within a couple of degrees of the preset value, however, the ramp waveform comes into effect and synchronously turns the Triac on and off (in the burst-fire or integral cycle

mode) once every 300mS, with a mark/space (M/S) ratio proportional to the temperature differential.

Thus, if the M/S ratio is 1:1, the heater generates only half of maximum power and if the ratio is 1:3 it generates only one quarter of maximum power. The net effect of this action is that the heater output power self-adjusts to meet the room's heating needs. When the room

temperature reaches the precise preset value, the heater does not switch fully off, but generates just enough output power to accurately match the thermal losses of the room. The system gives very precise temperature control.

Next month, we'll show a variety of practical ac lamp dimmer and motor control circuits, plus a selection of dc variable power control circuits.



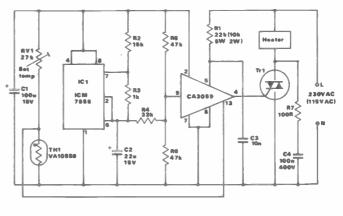


Fig 13: Diagram showing the heater controller with thermistor-regulated zero-voltage switching

Fig 14: Heater controller giving integral-cycle precision temperature regulation



THE COMMUNICATIONS AND ELECTRONICS MAGAZINE

- Regular well-informed columns on various aspects of amateur communication
- Simple and useful constructional projects, plus clear explanations of the theory behind them
- Delivery to your door by publication date each month

On sale NOW at your newsagent and at equipment dealers

RADIO & ELECTRONICS WORLD	SUBSCRIPTION ORDER FORM
To: Subscription Department • Radio & Electronics	PLEASE SUPPLY: (tick box) for 12 issues, all rates include P & P
World ● 45 Union Road ● Croydon ● Surrey ● CR0 2XU Tel: 01-684 9542	Inland World-Surface Europe-Air World-Air £26.00 £27.50 £30.10 £34.10
NAME	PAYMENT ENCLOSED: Cheques should be made payable to Radio & Electronics World. Overseas payment by International Money Order, or credit card.
ADDRESS	CREDIT CARD PAYMENT I EXPIRY
Postcode	Signature

Short Wave News for DX Listeners

by Frank A Baldwin All titles in UTC, bold figures indicate the frequency in kHz

Signals from the Far East on the frequency range 2560 to 4735 are now at their peak for DXers residing in the UK. Attention is, therefore, directed to the following stations. It should be borne in mind that the entering into the receiver's memory of some of the channels specified here. is a factor which may well be considered by individual operators.

Past experience has shown that the peak times allowing the best chance for reception of some of these elusive signals is from 1515 to 1730 and 2200 to 2400.

CHINA

Xinjiang PBS, Urumqi, radiates the Home Service in Uigher on 2560 with a power of 15kW from 2300 to 0200. from 0330 to 0730 and from 1030 to 1700. It can also be heard in parallel on 4735 and on 5800.

Voice of the Strait, Fuzhou. on 3200 carries the Haixia 2 programme in Chinese from 0800 to 1630 with a power of 10kW It is sometimes reported in the SWL press.

CPBS (Chinese People's Broadcasting Station) Beijing, on 3220 has a power of 50kW with which it radiates the Home Service 1 programme in Chinese from 1958 to 2400 and from 1000 to 1730. An English language lesson is featured from 1430 to 1500.

Guizhou PBS at Guiyang. operates on 3260 at 10kW from 2155 to 0030 and from 0150 to 1600 radiating the Home Service 1 in Chinese and local dialects. English language lessons are featured from 2200 to 2230, from 0230 to 0300 and from 1300 to 1330. Guizhou PBS is in parallel on 7275

Radio Beijing irregularly transmits the Foreign Service in Chinese on 3270 with a power of 50kW from 1500 to 1600 and from 1730 to 1830, in Swahili from 1600 to 1730 and in French from 1830 to 2230. I should add that it is only rarely reported by European DXers.

The recently active Voice of Pujiang, Shanghai, reportedly operates on 3280 from 0955 to 1545 in Chinese and a Shanghai dialect. The power is

unknown at the time of writing, parallel channels being 3990 and 4950

CPBS Beijing carries the Home Service 2 in Chinese from 2058 to 2330 and from 1030 to 1600 on 3290 with a power of 50kW.

The seldom logged Voice of the Strait, Fuzhou, on 3300 transmits the Haixia 2 programme in Chinese from 2200 to 0031 and from 0955 to 1751 at 10kW.

On 3310 is Jilin PBS, at Changchun. It features Chinese programmes in the Home Service from 2050 to 0630 and from 0820 to 1505 with English language lessons from 1340 to 1410 at 10kW, Jilin PBS is in parallel on 6070. After an absence of some ten years from the logbook, this Chinese regional station was heard on one occasion during 1987 and again recently. Unfortunately, the frequency is subject to severe utility interference for most of the time, just occasionally being absent and thereby providing a chance of logging the Jilin PRS

The ubiquitous Voice of the Strait appears again on 3535 with the Haikia 1 programme in Chinese from 2230 to 0030 and from 1340 to 1754 at 10kW, being in parallel on 2490.

CPBS Beijing, on 3815 transmits the Taiwan Service 1 in Chinese, Amoy and Hakka from 0955 through to 2400, also being in parallel on 5125.

The Chinese transmitter on 3940 is frequently reported in the SWL press, often being heard during our late evenings. Hubei PBS, Wuhan, radiates the Home Service 1 in Chinese from 2100 to 0610 and from 0850 to 1530 at 10/50kW.

JAPAN

The Home Service Japanese from 2045 to 2030 (Saturday until 1630, Sunday until 1700) identifying as Radio Tampa may be heard on 3925, being logged at times by European DXers. The power is 50kW.

Rarely heard in the UK, is the Japanese station NSB Chiba, Radio Tanpa, in Tokyo on 3945 carrying the Home Service 2 programme in Japanese from 2300 to 1300 with a power of 10kW.

NORTH KOREA

The 120kW KCBS (Korean Central Broadcasting Station) at Pyongyang, North Korea, radiates the Home Service 1 in Korean from 1958 to 1800 daily on 2850. Reports of reception by European DXers occasionally appear in club journals. The writer recently logged this one at 1546 on a measured 2849.9 when featuring a choir. Some orchestral music, followed by announcements in Korean.

The rarely heard Korean station at Wonsan, Kangwon Province, carries the Home Service 1 in Korean from 1958 to 1800 on 3220. The schedule includes regional programmes from 2230 to 2300, from 0430 to 0520 and from 1110 to 1800. The power is 1kW, hence the rarity rating. Furthermore, the frequency is slightly variable.

The 3250 frequency belongs to the 120kW KCBS at Pyongyang, North Korea. On this channel, Pyongyang is in Korean (from 2255 to 0100. 0555 to 0830 and 1500 to 2030) and Japanese (from 2100 to 2250, 0900 to 1050, 1100 to 1250 and 1300 to 1450). Messages in code are radiated from 1500 to

Pyongsong, South Pyongvang Province, is sometimes reported by Asian DXers. It occupies the 3350 channel from 1958 to 1800 carrying the Home Service 1 and regionally originated programmes. The power is 10kW.

The signals emanating from the North Korean station at Shinuiju, in North Pyongyang Province, are sometimes logged in the UK during the winter. Radiating the Home Service 1 on 3920 is slightly variable. It is on the air in Korean from 1958 to 1800: this schedule also includes locally originated programmes.

SOUTH KOREA

On 3930 is the South Korean transmitter at KBS Suw'on. with the Home Service 1 from 2000 to 1500 and the Social Educational programme from 1500 to 2000. The power is 5kW.

TAIWAN

BCC (Broadcasting Corp-

oration of China) Taipei, Taiwan, has a 10kW transmitter operating on 3335. Transmitting the Network 6 programme in Hakka from 0950 to 2200, it is subjected to jamming from the Chinese mainland. Needless to state, it is seldom clearly heard far from its signal source.

ON THE AIR

The following stations have recently been heard by the writer. Interested readers may care to tune to the frequencies specified at, or near, the times stated when success may ensue if the prevailing conditions allow.

AFRICA

Burundi

Buiumbura on 3300 at 1820. OM with a talk in French followed by some pipe music then more talk. Unfortunately, this frequency is subject to utility interference during most of our evening periods but just occasionally, during a break in transmission, Bujumbura becomes audible

Radiodiffusion TV Nationale du Burundi radiates the Home Service in French. Kirundi and Swahili from 0300 to 0700 (Sunday until 1000) and from 1600 to 2100 with an English newscast at 1645. The power is 25kW.

Cameroon

Garoua on 5010 at 0516, a newscast in English until 0517, some announcements then a French programme. Radio Garoua operates the Home Service in French and local vernaculars from 0425 to 0805 and from 1630 to 2315. The schedule includes relays of news bulletins in English from Yaounde at 0500, 1800 and at 2100. The power is 100/4kW.

Djibouti

Radiodiffusion TV de Djibouti on 4780 at 1842, weird sounding songs, chants and a song in Somali with drum accompaniment. The ional Service is broadcast in Somali, Afar and Arabic and is timed from 0300 to 0800 (Friday from 0500 to 0900) and from 0900 to 1900. The power is 20kW.

Rwanda

Kigali on 3330 at 1805, OM with the news in French which included a phone-in report. Radiodiffusion de la Republique Rwandaise with the Home Service is on this frequency from 0300 to 0600 (Sunday until 2100), from 0900 to 1200 (Saturday until 2100) and from 1330 to 2100 in Kinyarwanda, Swahili and French. The power is 5kW.

South Africa

Radio Oranje, Johannesburg, on **3215** at 1728, a programme of recorded local pops with announcements in Afrikaans. The schedule is from 0300 to 0420 and from 1545 to 1930 entirely in Afrikaans. The power is 100kW.

CENTRAL AMERICA

Costa Rica

Radio Reloj, Irazu, on 4832 at 0319, OM with a political talk in Spanish. This station operates irregularly, but it is sometimes on the air around the clock or closes any time between 0400 and 0600. The power is 3kW.

Guatemala

Radio Cultural, Guatemala City, on 3300 at 0352, a USA tape-recorded religious talk, some announcements, choir with a hymn, the station identification then more religious talk, all in English. This station often puts a good signal into Europe from around 0400 to 0630, being frequently heard by UK DXers. The power is 10kW and the schedule is from 1000 through to 0730 with the English programme being timed from 0300 (Sunday from 2345) to 0430.

Nicaragua

Mangua on 6100 at 0631, a USA tape-recorded religious talk during the English programme scheduled from 0600 to 0700. The Voice of Nicaragua is on the air in Spanish from 1200 to 0600 with a power of 50kW.

SOUTH AMERICA

Bolivia

Radio Capitan Victor Ustariz (La Voz del Tropico), Villa Tunari, on a measured 4747.4 at 0023, songs and announcements in Spanish followed by some orchestral

music. The schedule of this 0.25kW transmitter is from 1000 (sometimes 1030) to 1400 and from 2200 to around 0230. This one is elusive and heard only after many attempts with the use of receiver memory bank retrieval.

Brazil

Radio Bare, Manaus, on 4895 at 0224, a football (futebol) commentary in Portuguese, with the much excited commentator witnessing a scored goal. At 1kW, Radio Bare operates entirely in Portuguese from 0800 to around 0500.

Colombia

La Voz del Cinaruco, Arauca, on 4865 at 0426, songs and guitar music, the station and Caracol identification in Spanish and a local pop song; in the middle of which, LV del Cinaruco went off the air. The schedule is from 0900 to around 0400 (Sunday until 0200) and the power is 1kW.

Ecuador

Radio Zaracay, Santo Domingo de los Colorados, on 3394.8 at 0306, OM with the station identification in Spanish then some folk songs and music. Radio Zaracay is on the air from 1000 to 1300 and from 2100 to 0300, or often 0400 at 10kW

Venezuela

Radio Mundial Bolivar, Cuidad Bolivar, on 4770 at 0150, OM with a talk in Spanish having mention of both Punta Arenas (Chile) and Caracas (Venezuela). This station operates on an irregular basis from 0900 to around 0200 at 1kW.

SOUTH EAST ASIA

China

Fujian PBS, Fuzhou, on 2339.9 at 2135, an announcement in Chinese then a western-type orchestral rendition of music from the Swan Lake ballet. The Home Service 1 in Chinese is scheduled from 2050 to 2400 and from 1020 to 1700. The power is 10kW.

CPBS Beijing on 4250 at 2134, when radiating a programme of Chinese songs and music. At 50kW, the Home Service 2 in Chinese is on the air from 2058 to 2330 and from 1100 to 1600.

CPBS Beijing on 4800 at 2302, much talking in Chinese in the Home Service 2 programme timed from 2230 to 0200, from 0955 to 1130 and from 1300 to 1600 with an English language lesson from 2230 to 2300. This is followed by relays of the Beijing Minority Language Service in Mongolian from 2200 to 2226 and 1230 to 1256.

India

AIR (All India Radio) Kurseong on 3355 at 1543, OM with a newscast in English which was also in parallel on 3905 and 4800.

SOUTH EAST ASIA

Indonesia

RRI (Radio Republik Indonesia) Padang, Sumatra, on 4003 at 1524, a talk in Indonesian, some orchestral music then a choral song. The schedule of this 10kW transmitter is from 2200 to 0100 and from 0900 to 1600.

RRI Jakarta, Java, on 4774.3 at 2158, Song of the Coconut Islands, theme interval signal repeated, OM with the station identification and a news bulletin in Indonesian. Programa Nasional is radiated from 2158 to 0100 and irregularly from 0958 to 1710. being Khusus Programa timed from 0100 to 0200 (Sunday from 0800 to 0958) and sometimes to 1500. The power is 50kW and the frequency is liable to slight variation.

Sri Lanka

Colombo on **4870** at 1520, YL with songs, announcements, two pips and the news in Sinhala at 1530, OM with a series of promotions then more local style music and songs.

Colombo on 9720 at 1501, a news bulletin of both local and world events. This English programme for South Asia is timed from 1230 to 1530 daily.

PACIFIC

Tahiii

Papeete on 11826 at 0857, local-style music with songs in Tahitian then chimes followed by announcements and the station identification in French at 0900. With a power of 20kW, Papeete operates in French and Tahitian from 1600 to 0930.

Australia

ABC Brisbane on 9660 at 0852, a programme of pop music and songs with announcements in English. At 10kW, Brisbane is on the air around the clock to North-East Australia.

CLANDESTINE

Radio Voice of Ethiopian Unity on 9435 at 1835, OM with a talk in Amharic, the transmission being jammed. The policy is one of hostility to the Ethiopian regime headed by Mengistu Haile Miriam. The transmitter location is thought to be Omdurman in Sudan.

NOW HEAR THIS

Radio Candip, Bunia, Zaire on 5066 at 1753, the local-style hi-life music with songs in vernacular then the station identification in French at 1800. The Home Service in French, vernaculars and Swahili is scheduled from around 0330 to 0600 and from 1300 (Saturday from 1000) to around 1945. The power is 10kW.

KCBS Pyongyang on a measured 2849.9 at 1546, choir, some orchestral music then announcements in Korean. The Home Service 1 is timed from 1958 to 1800. The power is 120kW.

NOW LOG THESE

RTM (Radio Television Malaysia) Kuala Lumpur, Malaysia on **4845** at 1445, Indian-type music with songs followed by some announcements.

This Tamil programme is radiated from 2100 to 0100 (Saturday until 0300, Sunday until 1500), 0200 to 0300, 0515 to 0600 (Saturday until 1500) and 0700 to 1500. The power is 50kW. Also heard at 2250 over co-channel Nouakchott, Mauritania

Radio Mondou, Mondou, Chad on 5286 at 0517, OM with announcements then some music and a song in vernacular, unfortunately wiped out by utility interference at 0520. Radio Mondou transmits the Home Service in vernaculars and French from 0500 to 0800 and from 1400 to 1830 with a power of 5kW.

The prime time for logging this one is undoubtedly from 0500 until around 0530.

REE CLASSIFIED A

We are pleased to be able to offer readers the opportunity to sell your

unwanted equipment or advertise your 'wants'

Simply complete the order form at the end of these ads, feel free to use an extra sheet of paper if there is not enough space on the order form. We will accept ads not on our order form.

Send to: M CM14 4SE. le & Electronics World, Sovereign House, Brentwood, Essex

Advertisements will be inserted in the first available issue on a first come first served basis. We reserve the right to edit and exclude any ad. Trade advertisements are not accepted.

FOR SALE

■ About 2,000 Meccano parts, cheap, ideal Christmas present. Also for sale: electronic components. Write to K Bailey, 40 Seymour Close, Selly Park, Birmingham B29 7JD

5in monochrome television set, battery and mains operated, offers. Tel: (0283) 221870

Invisible vinyl repair kit, ideal as a spare-time earner or for personal use, send SAE for full details. Photographic developing solutions and formulae, detailed guide for developing monochrome and colour film cheaply, £4. Matchbox-size transmitter, easy to build plans, £2. Stereo cartridge BSR SX5H, £3. Non-magnetic tweezers, ideal for etching circuit boards and handling small components, send 2x14p stamps to: Mr Lawrence, 7 Griffin Crescent, Littlehampton **RN17 7LH**

■ Swan 270B HF transceiver, manual, mic, internal PSU and matching frequency counter, £250. Icom IC202A USB/LSB/CW 2m transceiver with manuals, mint condition, £100. Tel: (05612) 697

■ Medium wave 'Sooper loop', fully built, with FET preamp, £25. Write to: Mike Evans, 120 Loughton Way, Buckhurst Hill, Essex IG9 6AR

Sony D40 compact CD player with mains power supply/charger, rechargeable battery pack, standard battery pack, Sony headphones, carrying case, Sony car mount/power supply and car mounting arm. All approximately three months old, in as new condition, £175 ono. Watford Electronics EPROM programmer MkII for the BBC B micro, hardly used, with handbook, £30. 5×200

scanner, 26-58MHz, 58-88MHz, 108-180MHz, 380-514MHz, vgc, handbook, power supply, etc, £130 ono. Collection of sixteen valve radios, please phone for details. Quantity of assorted magazines on electronics, radio, etc, approximately 600. Free to collector. Several books on the C programming language, about £65 worth, will accept £30 ono. Sansui D70 radio/amp, 80W per channel (rms), pair of speakers, good condition, £130 ono. Or £100 without speakers. Tel: (0525) 28543

FT-290, Ni-Cads, charger, flexi-whip, soft case. companion FL-2010 10W linear and mobile mount. £275. Cobra 148 GTLDX modified for 10 metres, plus 150W linear with preamp and four position power selection, £265. Going HF mobile, sorry no splits. Tel: (0903) 36780

■ Yaesu FT-747 with FM board and general coverage Tx, worked all over with simple antennas, as new and boxed, £600 ovno, cash only. Ask for Mike G0EIG. Tel: (0772) 424878 after 6pm ■ NEC 8201 lap-top computer, vgc, complete with 8206A RAM expansion, software pack, Grundig cassette recorder, Brother HR-5 printer, cables, ribbons, £250. MuTek GMFA144E 2m preamp, 0.7dB NF 1.2kW pass-thru, including sequencer, £150. Colecovision video game system, vgc, boxed twelve cartridges, including Pole Position, Atari VCS converter, offers. Ask for Mike. Tel: (04023) 45969 evenings

■ TR-2400 2m FM transceiver, hand-held, 1.5W with keypad and memory, etc, includes charger, instructions, carry-case, rubber antenna and flat Ni-Cad batteries, hardly used, £100 ono. Tel: 061480 1451

 KW1000, KW108, KW2000A, KW2000B, Viceroy. all mint, offers. Yaesu FT-200, badged as Tempo AC-one, PSU, offers. MM2002 RTTY modem with keyboard, £90. Various valve Rx/Tx NEC PC 8201. Lap-top computer, extra RAM, ultimate Rom II, disc drive, CRT controller, etc, £275. Epson PX8 lap-top, RAM expansion, SW, manuals, £225. Brother, portable, disc drive, new, for NEC/Tandy, £90. John. Tel: 01-328 9275

Heathkit R-C, bridge model G-3U, including handbook, £25. Maplin keyboard with metal case, £20. Philips car radio with push button control, £10. Aerial boot-mounts, £5. Photocopies of service

manuals: TR-2400, TR-9500, TR-9000, TR-2500, TR-3500 and TR-3200, £5 each. TR-3200 operating manual photocopy, £3. All items ono, carriage extra. Des Thompson G8SBJ. Tel: (0395) 265059

■ 128k Spectrum with turbo interface, interspec and speech pack, £140. Memotech MTX512, 64k, £45. Three channel chart recorder with accessories and paper, £50. All brand new and unused. Racal Termicette cassette data terminal, £20. Gambrell Decade resistance box 2086/595, polished-wood case, £50. Sony camera adaptor CMA/3CE, £20. Tel: (0256) 893761


■ Icom 1200E, 23cm, mobile/base rig, latest model with 10W out, complete, mint with all accessories. hardly used, £425. Trio/Kenwood SW 200A SWR/PWR meter, plus SW2 (70cm range) head unit. £100. Professionally made 10GHz 'penny feed' unit, superb, £24. Jaybeam 10XY 2m antenna (new). £20. Paul G4XHF. Tel: (0293) 515201

FREE CLASSIFIED AD ORDER FORM

Send to: Radio & Electication: (tick sheets for second and subsetor Sale	appropriate bequent ads	ox) If you want to	o insert ads un		classification	
					100	
						Land A
			AND THE RESERVE			
				Ottives	E. Districts to	Sa Control
			1093053 4			
Name/Address Postcode/Telephone						
				图表图形	7 5 10	

Ensure that you have included your name and address, and/or telephone number

CONDITIONS: Your ad will be published in the first available issue. We will not accept trade advertisements. We reserve the right to exclude any advertisement.



THE SCIENTIFIC WIRE COMPANY Forest Road, London E17. Telephone 01-631 16 ULED CO 48b 8 to 34 36 to 39 40 to 43 44 to 47 48 3.63 3.82 6.00 8.67 2.00 1.10 0.86 2.31 3.20 5.80 1.27 2.25 3.49 6.38 0.88 0.93 1.61 2.75 3.69 14 to 30 9.09 5.20 2.93 1.97 D COI 0.94

lease add 15% VAT, Orders under £3 add 50p. SAE for list of copper and resistance wire. Dealer enquiries welcome,

AMATEUR TELEVISION

IS TELEVISION YOUR INTEREST? Then you need the BRITISH AMATEUR TELEVISION CLUB, only 26 per year - super magazine. Send SAE to:

'Grenehurst', Pinewood Road High Wycombe, Bucks HP12 4DD

AGRIMOTORS
MERTON CB AND RADIO CENTRE
MERTON GARAGE AND POST OFFICE, MERTON.
NO OAKHAMPTON, DEVON EX20 3DZ
OPEN 6 DAYS 9-6 LUNCH 1-2pm
EARLY CLOSING THURSDAY 1.00pm

(SUNDAYS BY APPOINTMENT) SPECIALIST IN 934 MHz

SUPPLIERS OF ALL 27MHz AND 934 MHz EQUIPMENT AMATEUR ACCESSORIES CATERED FOR 08053 200

BRENT **ELECTRONICS &** COMMS

49 Seaview Street, Cleethorpes South Humberside DN35 8EU Tel: 0472 690383

Pve M296 UHF mobiles.....POA

Pye A200 linear amp, 148/ 174MHz£35 each Airlight 62 headset EM mic.... £35 X-Band 20 inch dish and feed EL/AZ mount inc motor drives and syncros.....£50 Solid State indicator units ex. "Red Steer" radar £65

.....£295 **AII + 15% VAT**

Marconi Apollo HF receiver

Cheque with order - carriage included

Selectronic

The UK's leading suppliers of 934MHz personal radio equipment

> 203 High Street Canvey Island, Essex, Tel: 0268 691481

(Open Mon-Sat 9-5.30)

Amateur radio equipment also in stock

TURN YOUR SURPLUS

IC's TRANSISTORS etc. into cash, immediate settlement. We also welcome the opportunity to quote for complete factory clearance. CONTACT:

COLES-HARDING & CO 103 South Brink, Wisbech, Cambs TEL: 0945 584188/Fax. No. 0945-588844 Est Over 10 years

MILITARY SURPLUS EQUIPMENT MANUAL

Giant collection Military Equipment Circuits/ Data, Only £10.00 including Post/Packing, Just one of many unique Repair and Data Guides. LSAE for your FREE catalogue.

FULL WORKSHOP SERVICE MANUALS

Video Recorders £12.00, All others £6.00 inclusive. State Make/Model/Type with order.

MAURITRON ELECTRONICS LIMITED (REW) 8 Cherry Tree Road, Chinnor Oxfordshire OX9 4QY Tel: (0844) 51694

TISREW

76 Church Street, Larkhall Lanarks ML9 1HE for IMMEDIATE DESPATCH of all ACCESS Phone Orders. Ring 0698 884585 or 883334 outwith Business Hours.

Every issued FULL SIZE SERVICE SHEET in stock; CTVs or

Combinations £3.50/Singles £2.50; Plus LSAE. LSAE any Custation, FREE Catalogus, Review, Prices.

Spectrum Repairs £5.00; Prac TV Repairs £12.96; Prac Radio Rep/Serv £3.96; Video Serv Mans ea £15.00. Almost any Circ Video £7; CTV £4; + Isae. Write in for details of our Integrated Servicing and Repair Systems for Video, all TV & Domestic Equipment

860 Distributors for all Held

ETESON ELECTRONICS



15B Lower Green. Poulton-le-Fylde, Blackpoo Tel: (0253) 885107

Open: 9.30am - 12.30, 1.30 - 5.30, Closed Wed & Sun. Electronic Component Specialists.

A wide range of electronic components, IC's, capacitors, transistors, resistors, plugs and sockets etc.

NEWMARKET TRANSFORMER LTD

Now manufacturing Toroidal transformers, 30va to 2.5kva. Competitive prices, prompt delivery, one-off to production runs. Phone M Durnan on 0638 662989/660799 for quotations.

This method of advertising is available in multiples of a single column centimetres (minimum 2cms). Copy can be changed every month.

per single column centimetre: 1 insertion £9.65, 3 — £9.15, 6 — £8.65, 12 — £7.75.



TO:	Radio & Electronics World - Sovereign House Brentwood - Essex CM14 4SE - England - (0277)	219876
PLEA	SE RESERVEcentimetres bycol	umns
FOR A	A PERIOD OF 1 issue 3 issues 6 i	ssues 12 issues
COPY	enclosed[*] to follow[.]	Cheques should be made payable to
PAYN	MENT ENCLOSED: £ -	Radio & Electronics World Overseas payments by International Money Order Credit Card
CHAF	RGE TO MY ACCOUNT[]	CREDIT CARD EXPIRY DATE
COM	PANY	

SIGNATURETELEPHONE......

RADIO & ELECTRONICS WORLD SMALL AD ORDER FORM

C P ı

JAPANESE ic's (PART OF OUR RANGE)

N778 C2.95. BAS406 C2.20. HA1377 C2.20. HA1392 C2.96. HA1394 C2.95. A1397 C2.75. HA1396 C2.20. HA1397 C2.20. HA1392 C2.80. HA1396 C2.75. HA1396 C2.95. HA1397 HA139

T POWELL 16 PADDENGTON GREEN LONDON W2 1LG OPEN MON-PH 10AM-SPA, EAT 9AM-12 NOON. TELEPHONE: 01 723 9246 CESSAVISA. TELEPHONE: ONDERS ACCEPTED OVER 25.00

24v ni-cad battery contains twenty XD type cells, used condition, some cells may be £12.00 faulty..... Spring tension gauges, set of 3. 0-4 ounce, 0-16 ounce. 0-6lb83 Ex Vulcan bomber hitch and roll assembly. contains gears, shafts, bearings etc.....£15.00 Range and bearing marker unit, contains bevel gears, servos, shafts etc.....£15.00 Ex Government Geiger counter with 3 probes x-ray, alpha, beta €45.00 MUIRHEAD Fax reciever type K401£45.00 Transmitter type K400£45.00 Other types in stock Type R210 receiver 2-15 MHz, complete with plug and headphones.....£55.00 ITT UHF TX-RX base station ITT 149 MHz VHF transmitter..... 640.00 Collins R390A receiver, poor condition £150.00 Ring for details Readyphone 100 watt, LIN, amplifier, complete with ATU£75.00

A C ELECTRONIC SERVICE 17 APPLETON GROVE, LEEDS LS9 9EN TELEPHONE: 0532 496048

Prices include postage and packing



ELECTRONIC EQUIPMENT CO (LONDON) LTD

UNIT 180, LAKEBEDE PARK, HEPTUNE WAY, ROCHESTER, KENT.
Tol: Medway (0634) 290826. Fax: 290843: Allow 10 days delivery

PROFESSIONAL SURVEILLANCE _ EQUIPMENT -

Crystal Controlled Micro Transmitters, Telephone Transmitters and Covert Body Transmitters

High Grade, Superb Stability

Countersurveillance

Portable and Pocket Bug Detectors and the Unique CS420 Top Defeat System which will Nutlify the Effect of ANY Telephone Interceptions

Cyberscan International

3 Eastcole View, Pinner, Middlesex HA5 1AT. 01-866 3300. FAX: 01 429 0950



Catalogue

FOR FREE COPY

JUST SEND SAE 91/2x61/2

TAR COMMUNICATIONS

King William Street, Stourbridge, W. Midlands DY8 4EY ଷ 0384 390944

MRZ MICROWAVE MOBILE ANTENNA

ICOM-BUSINESS/AMATEUR/ MARINE/AIR **UK AND EXPORT**

> MRZ COMMUNICATIONS LTD **NEWCASTLE UNDER LYME**



TEL: (0782) 619658 7 DAY SERVICE



IAN FISHER COMMUNICATIONS **OF STANHOPE**

CB Works, The Market Shop, Market Place, Stanhope, County Durham 2 (0388) 528464

Main Distributors of 27MHz CB radios and the NEW CEPT models including UNIDEN and DNT.

Including U.K. and CEPT walkie talkies.

Large stocks of coaxial cable, plugs, sockets and adaptors. Stockists of the new UNIDEN 28/30 Multimode Transmitter reciever

AIRBAND RADIO

Superb new SKIPTECH 9,000 airband and PMR band receivers £18.50

All available via mail order. Retail/Wholesale

OPEN: MON-SAT 10.30am-6.00pm SUN 2.30 - 4.30 RING FOR DETAILS (0388) 528464

COUNTY	BOXES ad si 20mm x 59 40mm x 59	nm single			
GUIDE	Total prepayment rates	Ad space single double	3 issues £47.00 £94.00	€88.00	12 issues £158.00 £316.00
RADIO & ELECTRONICS W	ORLD COUNTY G	UIDE ORD	ER FOR	M	
TO: Radio & Electronics W	/0077\ 01007 <i>/</i>				
CM14 4SE · England · (•			***************************************	
CM14 4SE · England · (
CM14 4SE · England · (REQUIRED \$47.00 6	£88.00 £176.00		£1	58.00
print your copy here	REQUIRED 6	\$88.00		2	58.00

ADVERTISERS INDEX

	Narsa
P M Components4, 5	The Services, Sound and
ICS Electronics 7	Vision Corporation11 Sherwood Data12
•	Softmachine Distribution11 Suma Design8
Harrison Electronics3	Technical Software23
Icom18, 19	W H Westlake23 Wilmslow Audio Ltd8
	R Withers2

ADVERTISING RATES & INFORMATION

DISPLAY AD RATES		series rates for consecutive insertion			rtions
depth mm x width mm	ad space	1 leeue	3 issues	6 issues	12 leques
61 x 90	1/apage	£91.00	£86.00	£82.00	£73.00
128 x 90 or 61 x 186	1/4 page	£160.00	£150.00	£145.00	£125.00
128 x 186 or 263 x 90	½ page	£305.00	£290.00	£275.00	£245.00
263 x 186	1 page	€590.00	2560.00	£530.00	£475.00
263 x 394	double page	£1140.00	£1070.00	£1020.00	£910.00

COLOUR AD RATES Colour rates exclude cost of separations		rates for consecutive insertions			
depth mm x width mm	ad space	1 leave	3 lesues	6 issues	12 leques
128 x 186 or 263 x 90 297 x 210	½ page 1 page	£420.00 £810.00	£395,00 £760.00	£375.00 £730.00	£335,00 £650,00

SPECIAL POSITIONS

Outside back cover 20% extra, inside covers 10% extra 10% extra [Bleed area = 307 x 220] 15% extra

DEADLINES		*D.	*Dates affected by public holidays		
icsue	colour & mono proof ad	mono no proof and small ad	mono artwork	on sale thurs	
Jan 89			18 Nov 88	8 Dec 88	
Feb89	7 Dec 88	14 Dec 88	16 Dec 88	12 Jan 89	
March 89	.11 Jan 89	18 Jan 89	20 Jan 89	9 Feb 89	
April 89	8 Feb 89	15 Feb 89	17 Feb 89	9 Mar 89	

CONDITIONS & INFORMATION

SRRES RATES
Series rates also apply when larger or additional apace to that initially booked is taken. An ad of at least the minimum space must appear in consecutive issues to qualify for series rates. Previous copy will automatically be repeated if no further copy is received. A hold ad is acceptable for maintaining your series rate contract. This will automatically be inserted in of further copy is received. Display Ad and Small Ad series rate contracts are not interchangeable.

No additional charges for typesetting or illustra-tions (except for colour separations). For illustrations just send photograph or artwork. Colour Ad rates do not include the cost of separations.

Printed — web-offset PAYMENT

PATMENT
All single insertion ads are accepted on a pre-payment basis only, unless an account is held.
Accounts will be opened for series rate advertisers subject to satisfactory credit references.
Accounts are strictly net and must be settled by publication date.

FOR FURTHER INFORMATION CONTACT Radio & Electronics World, Sovereign (0277) 219878

CONDITIONS
10% discount if advertising in both Radio & Electronics World and Amateur Radio. A voucher copy will be sent to Display and Colour advertisers

only.
Ads accepted subject to our standard conditions, available on request.
n House, Brentwood, Essex CM14 4SE.



No. 1 LIST BAKERS DOZEN PACKS

All packs are £1 each, if you order 12 then you are entitled to another free. Please state which one you want. Note the figure on the extreme left of the pack ref number and the next figure is the quantity of items in the pack, finally a short description

- BD1 5 13A junction boxes for adding extra points to you ring main circuit.
- 5 13A spurs provide a fused outlet to a ring main where devices such as a clock must not be switched off. RD2
- RD7 4 In flex switches with neon on/off lights, saves
- leaving things switched on. 6V 1A mains transformers upright mounting with BD9 fixed clamps
- 1 61/2in speaker cabinet ideal for extensions, takes BD11 our speaker. Ref BD137.

 12 30 watt reed switches, it's surprising what you can
- **BD13** make with these - burglar alarms, secret switches, relay, etc., etc.
- 2 25 watt loudspeaker two unit crossovers. BD22
- B.D.A.C stereo unit is wonderful value.
 Nicad constant current chargers adapt to charge
- almost any nicad battery 2 Humidity switches, as the air becomes damper the **BD32** membrane stretches and operates a microswitch.

 2 meter length of connecting wire all colour coded
- **BD34 BD42** 5 13A rocker switch three tags so on/off, or change
- over with centre off
 1 24hr time switch, ex-Electricity Board, automati BD45 cally adjust for lengthening and shortening day iriginal cost £40 each
- 10 Neon valves, with series resistor, these make good BD49 night lights
- BD56 1 Mini uniselector, one use is for an electric jigsaw puzzle, we give circuit diagram for this. Dne pulse into motor, moves switch through one pole.
- 2 Flat solenoids—you could make your multi-tester read AC amps with this. **BD59**
- 1 Suck or blow operated pressure switch, or it can BD67 be operated by any low pressure variation such as water level in water tanks.
- 2 Mains operated motors with gearbox Final speed BD91 16 rpm 2 watt rated.
- 1 6V 750mA power supply, nicely cased with mains BD103A input and 6V output leads.
- 2 Stripper boards, each contains a 400V 2A bridge BD120 rectifier and 14 other diodes and rectifiers as well as dozens of condensers, etc.

 BD122 10m Twin screened flex with white pvc cover.
- 10 Very fine drills for pcb boards etc. Normal cost BD128
- BD132 2 Plastic boxes approx 3in cube with square hole through top so ideal for interrupted beam switch
- 10 Motors for model aeroplanes, spin to start so needs BD134 no switch. BD139 6 Microphone inserts-magnetic 400 ohm also act
- as speakers 4 Reed relay kits, you get 16 reed switches and 4 coil BD148
- sets with notes on making c/o relays and other
- 6 Safety cover for 13A sockets-prevent those inqui BD149 sitive little fingers getting nasty shocks.
 6 Neon indicators in panel mounting holders with
- BD180 lens. BD193 6.5 amp 3 pin flush mounting sockets make a low
- cost disco panel. 1 in flex simmerstat-keeps your soldering iron etc. BD196 always at the ready.
- 1 Mains solenoid, very powerful, has 1in pull or could BD199 push if modified. 8 Keyboard switches - made for computers but have
- BD201 many other application 4 Transistors type 2N3055, probably the most useful RD210
- power transistor 1 Flectric clock, mains operated, put this in a box and BD211
- you need never be late. 5 12V alarms, make a noise about as loud as a cal BD221
- horn. Slightly soiled but OK.

 2 6in x 4in speakers, 4 ohm made from Radiomobile BD242
- so very good quality Tacho generators, generate one volt per 100 revs.
 Panostat, controls output of boiling ring from sim-RD 246 BD252
- mer up boil. BD259 50 Leads with push-on 1/4in tags-a must for hook-
- ups—mains connections etc.

 2 Oblong push switches for bell or chimes, thes BD263 mains up to 5 amps so could be foot switch if fitted into pattress.
- 1 Mini 1 watt amp for record player. Will also change BD268 speed of record player motor.
- 1 Guitar mic clip-on type suits most amps RD275
- 3 Mild steel boxes approx 3in x 3in x 1in deep-stan-BD283 dard electrical
- RD293 50 Mixed silicon diodes
- 3 Car plugs with lead, fit into lighter socket. **BD296**
- 1 Tubular dynamic mic with optional table rest BD305
- Most other packs still available and you can choose any as your free one

VERY POWERFUL 12 VOLT MOTORS—Vard HORSEPOWER Made to drive the Sinclair C5 electric car but equally adapable to power a go cart, a mower, a rail car, model railway, etc. Brand new. Price £15.00 plus £2.00 postage. Our ref. 15P8

OVER 400 GIFTS YOU CAN CHOOSE FROM

There is a total of over 400 packs in our Baker's Dozen range and you become entitled to a free gift with each dozen packs.

A classified list of these packs and our latest "News Letter" will be enclosed with your goods, and you will automatically receive our next news letter.





ATARI 65XE COMPUTER At 64K this is most powerful and suitable for home and business Brand new, complete with PSU TV lead, owner's manual and six ames. Can be yours for only games. Can be year. £45 plus £3 insured delivery.

DATA RECORDERS ACORN for Acorn Electron, etc., reference num ALF03, with TV lead, manual and PSU. Brand new. Price £10 plus £1.50 st. Order ref 10P44.

ATARI XC12 for all their home computers. With leads and handbook. Brand new. Price £10 plus £2 post. Order ref 10P53.

JOYSTICK FOR ATARI OR COMMODORE for all Atari and Commodore 64 and Vic20. New. Price £5. Order ref 5P126

EXTRA SPECIAL OFFER We will supply the Atari 65XE, data recorder XC12, joystick and six games for £57.50 plus £4 insured delivery.

SUB-MIN TOGGLE SWITCH Body size 8mm x 4mm x 7mm SBOT with chrome dolly fixing nuts. 4 for £1. Order Ref. BD649

Ex GPO MULTI-RANGE TEST METER 12/C1 Complete in real leath case with carrying handle-this is a 20,000 OPU instrument, with 19 ranges including AC and DC volts-dc current 5mA to 1A 3 ohms ranges up to 20meg— the low ohms range is particularly useful, you will be able to read right down to one ohm and below. Not new but are i class condition—tested and guaranteed. Price is £7.00. order ref 7P5.

RE-CHARGEABLE NICADS 'D' SIZE

These are tagged for easy joining together but tags, being spot welded, are easy to remove. Virtually unused, tested and guaranteed. £2.00 ref 2P141 or 6 wired together for £10.00 ref 10P47.

RECORD PLAYER DECK BRS. 12volt operated, belt driven with an 11in turntable, stereo cartridge. It will play 7in-10in or 12in individually at either 45rpm or 33rmp. Fitted speed selector and pick-up cueing lever. Price £12 plus £3 postage. Order ref 12P4.

2.5kw TABGENTIAL BLOW HEATER has an approximate width of 8in figlius motor), elements made up of two 1.2kw sections so with switch available you can have 2.5kw, 1.2kw or cold blow. Over-heat cutout eliminates fire risk should fan stop or air flow be impeded. Fan blades are metal. Price £5 plus £2.50 post. Our ref 5P62. Switch 50p.

BA TWIN CASSETTE RECORDER AND PLAYER WITH STEREO RADIO This is a mains/battery portable made to sell, we understand, at about £50 but the ones we have are line rejects. They are brand new still in the manufacturers' boxes but have a slight defect associated with the cassette section. The radio and amplifier section, both mono and stereo, is perfectly OK. If you are handy at mending things then this should be for you. Price £20 or two for £38 plus £3 insured post, either package. Our ref 20P7 or 2 x 20P7.

LASER TUBE

Made by Philips Electrical. New and unused. This is helium-neon and has a typical power rating of 1.6mW. It emits ran-dom polarised light and is completely safe provided you do into the beam when result, DON'T MISS THIS SPECIAL BARGAIN! Price £29.95

POWER SUPPLY FOR PHILIPS LASER is now available in kit form. Price £13 plus £2 postage, or make-up ready-to-use at £18 plus £2.50 postage. Our ref 13P1 for the kit and 18P1 for the made-up

PAPST AXIAL FAN-MANUFACTURERS REF NO. TYP4580N

This is mains operated, 15 watt rating and in a metal frame with metal blades so OK in high temperatures. Body size approx. 434" square x 15%" thick, £6.00 each, plus £1.00 postage. Our ref 6P6

VERY POWERFUL MAGNETS Although only less than 1" long and not much thicker than a pencil these are very difficult to pull apart. Could be used to operate embedded reed switches, etc. Price 50p each, 2 for £1.00. Ref B0642.



ORGAN MASTER is a three octave musical keyboard. It is beautifully made, has gold plated contacts and is complete with ribbon cable and edge connector. Brand new, only £3 postage. Order ref 15P15 only £15 plus

MUSIC FROM YOUR SPECTRUM 128 We offer the Organ Master three octave keyboard, complete with leads and the interface which plugs into your 128. You can them compose, play, record, store, etc., your vn music. Price £28 plus £3 special packing and postage. Order ref 28P2

20A DOUBLE POLE RELAY WITH 12V CDIL complete with mounting brackets, made by the Japanese Omron Company, Price £2 each, Ou Ref 2P173A ROIDAL MAINS TRANSFORMER with twin outputs. 6.3V 2A and

12V 600mA, so ideal for FOO power supply. Price £5. Dur Ref. 5P122.

DOUBLE MICRO CASSETTE DECK made by the Japanese ABS company. This takes two micro cassettes and is complete with motors, solenoids to select the deck to use and record and playback heads. Price £10. Our Ref. 10P49.

QUICK FIX MAINS CONNECTOR A must for your workshop. Saves putting on plugs as you just push the wires under the Automatically off when lid is up. Price £7.50. Our Ref. 7P5/1

BT HANDSET with curly lead terminating with flat BT plug. Colour cream. Price £5. Our Ref. 5P123.

J & N BULL ELECTRICAI Dept REW, 250 PORTLAND ROAD, HOVE **BRIGHTON, SUSSEX BN3 5QT**

MAIL ORDER TERMS: Cash, PO or cheque with order. Orders under £20 add £1.50 service charge. Monthly account orders accepted from schools and public companies. Access and B/card orders accepted. Brighton (8273) 734640 or 203500

POPILI AR ITEMS

Some of the many items described in our current list which you will receive if you request it

31/2in FDD CHINON 80 track 500k. Shugart compatible interface. Star dard connections, interchangeable with most other 31/2in and 51/4in drives. Brand new. £28.50 plus £3 insured post.

CASE NOW AVAILABLE FOR THE CHINON F353 This is the 80 track. single sided one which we have been selling at £28.50. The case is sheet metal, finished in hammer-beige with ample ventilation and rubber feet. Overall size 41/4in x 7in x 11/2in approx. Designed to take the ribbon cable and 3 core power lead. Price £8. Our ref 8P21.

3in FDD HITACHI HFD305SXA Shugart compatible interface. 500k on 3in disc. Recommended for many Amstrads but interchangeable with 3in disc. Recommended for many Ams most drives. £29.50 plus £3 insured post.

FDD CASE AND POWEN SUPPLY KIT for the 3in or 3½in, £11.00. Ref 11P2 for the Chinon, 11P3 for the Hitachi.

Sin MONITOR made for ICL, uses Phillips black and white tube. Brand new and complete but uncased, £16.00 plus £5.00 post

ACORN COMPUTER DATA RECORDER REF ALFO3 Made for th tron or BBC computers but suitable for most others. Complete with mains adaptor, leads and handbook. £10.00. Ref 10P44.

POWERFUL IONISER Uses mains transformer. Generates approx. 10 ions than the normal diode/cap ladder circuits. Complete kit £11.50 plus £3.00 post.

FREE POWER! Can be yours if you use our solar cells—sturdily made modules with new system bubble magnifiers to concentrate the light and so eliminate the need for actual sunshine—they work just as well in bright light. Voltage input is .45—you join in series to get desired voltage – and in parallel for more amps. Module A gives 100mA, Price £1, Our ref. 8D631. Module C gives 400mA, Price £2, Our ref. 2P199. Module D gives 700mA, Price £3, Our ref. 3P42.

SOLAR POWERED NI-CAD CHARGER 4 Ni-Cad batteries AA (HP7) charged in eight hours or two in only 4 hours. It is a complete, boxed ready to use unit. Price Ω 6. Our ref. 6P3.

50V 20A TRANSFORMER 'C' Core construction so quite easy to adapt for other outputs—tapped mains input. Only £25 but very heavy so please add £5 if not collecting. Order Ref. 25P4.

SWITCH AC LOADS WITH YOUR COMPUTER This is easy and reliable SWITCH AC LUADS WITH YOUR COMPUTER INTO SEASY and reliable if you use our solid state relay. This has no moving parts, has high input resistance and acts as a noise barrier and provides 4kW isolation between logic terminals. The turn-on voltage is not critical, anything between 3 and 30V, internal resistance is about 1K ohm. AC loads up to 10A can be switched. Price is £2 each. Ref. 2P183.

METAL PROJECT BOX Ideal size for battery charger, power sup etc.; sprayed grey, size 8in x 41/4in x 4in high, ends are louvred for ventilation other sides are flat and undrilled. Order Ref. 2P191. Price £1.

BIG SMOOTHING CAPACITOR. Sprague powerlytic 39,000uF at 50V. £3.

4-CORE FLEX CABLE. Cores separately insulated and grey PVC covered overall. Each copper core size 7/0.2mm. Ideal for long telephone runs or similar applications even at mains voltage. 20 metres £2. Our ref.2P196 or 100 metres coil £8. Order ref. 8P19.

6-CORE FLEX CABLE. Description same as the 4-core above. Price 15 metres for £2. Our ref. 2P197 or 100 metres £9. Our ref. 9P1.

TWIN GANG TUNING CAPACITOR. Each section is .0005uF with trin mers and good length 1/4 in spindle. Old but unuse3d and in very good condition. £1 each. Our ref. 80630.

13A PLUGS Good British make complete with fuse, parcel of 5 for £2.

13A ADAPTERS Takes 2 13A plugs, packet of 3 for £2. Order ref. 2P187. 20V-0-20V Mains transformers 2½ amp (100 watt) loading, tapped primary. 200-245 upright mountings £4. Order ref. 4P24.

BURGLAR ALARM BELL $-6^{\circ\prime}$ gong OK for outside use if protected from rain. 12V battery operated. Price £8, Ref. 8P2.

24 HOUR TIME SWITCH-16A changeover contacts, up to 6 on/offs per day. Nicely cased, intebnded for wall mounting. Price £8. Ref. 8P6.

CAPACITOR BARGAIN-axial ended, 4700 µF at 25V. Jap made, normally 50p each, you get 4 for £1. Our ref. 613.

PIEZO ELECTRIC FAN—An unusual fan, more like the one used by Madame Butterfly than the conventional type, it does not rotate. The air movement is caused by two vibrating arms. It is American made mains operated, very economical and causes no interference, so it computer and instrument cooling. Price is only £1 each. Ref.

SPRING LOADED TEST PRODS—Heavy duty, made by the Bulgin company, very good quality. Price 4 for £1. Ref. B0597.

ASTEC P.S.U.—Switch mode type. Input set for +230V. Output 3.5 amps at +5V, 1.5 amps at +12V, and 3 amps at +5V. Should be OK for amps at +5V, 1.5 amps at +12V, and 3 amps at +5V. Should be OK for floppy disc drives. Regular price £30. Our price only £10. Ref. 10T34. Brand new and unused.

APPLIANCE THERMOSTATS - Spindle adjust type suitable for conveciters or similar. Price 2 for £1. Ref. B0582

3-CORE FLEX BARGAIN No. 1—Core size 5mm so ideal for long extension leads carrying up to 5 amps or short leads up to 10 amps. 15mm for £2. ref. 2P189.

extension leads carrying up to 13 amps, or short leads up to 25A. 10m for £2. Ref. 2P190.

ALPHA-NUMERIC KEYBOARD — This keyboard has 73 keys giving trouble free life and no contact bounce. The keys are arranged in two groups, the main area is a QWERTY array and on the right is a 15 key number pad, board size is approx. 13" x 4"—brand new but offered at only a fraction of its cost, namely £3, plus £1 post. Ref. 3P27.

WIRE BARGAIN -500 metres 0.7mm solid copper tinned and p.v.c. covered. Only £3 plus £1 post. Ref. 3P31--that's well under 1p per metre, and this wire is ideal for push on connections.

INTERRUPTED BEAM KIT-This kit enables you to make a switch that ill trigger when a steady beam of infra-red or ordinary ligh Main components—relay, photo transistor, resistors and caps, etc. Circuit diagram but no case. Price £2. Ref. 2P15.

1/8th HORSEPOWER 12 VOLT MOTOR Made by Smiths, the body length of this is approximately 3in, the diameter 3in and the spindle 5 16th of an inch diameter. It has a centre flange for fixing or can be fixed from the end by means of 2 nuts. A very powerful little motor which revs at 3,000rpm. We have a large quantity of them so if you have any projects in mind then you could rely on supplies for at least two years. Price £6. Our ref 6p1, discount for quantities of 10 or more.

ELMASET INSTRUMENT CASE	ELECTRET MIC
300x133x217mm deep£10.00 ea (£2.20) REGULATORS	304-267
REGULATORS LM317T Plastic T0220 variable	Hall Effect IC U
LM317 Metal £2	CHEAP PHON
7812 Metal 12v 1A	1 pole 12 way re
LM338 5A variable	AUDIO ICS LN 555 Timer 5/£1
COMPUTER ICS	COAX PLUGS
8741 Micro Ex equipment £1.30	4×4 MEMBRA
8039 Ex equipment £1.00	15.000uF 40V S
4164-15 Ex Eqpt £1 27128 250n ⁸ NEW £3.00	NEW BT PLUG
68008 Processor Ex-Equip	1.25" PANEL F
27256-30 wiped and verified	TOK KEY SWI
2764-30 2176 USED	alarms
2732-45 2716 USED £2	12v 1.2W small
2114 EX EQPT 60p 4116 EX EQPT 70p 4416 RAM £3.50	12V MES LAMP
ZN427E-8 £4.00	STEREO CASS
ZN428E-8 £4.00	MONO CASS.
41256-15 USED £4 41256-12 USED £4.50	THERMAL CU
41256-10 Surface Mount Ex. New Boards£4	TRANSISTOR
HD146818 Clock Chip	TO-3 TRANSIS
2864 EEPROM	STICK ON CAR
CRYSTAL OSCILLATOR	PCB PINS FIT
1,8342MHz2/£1.50	TO-3 micas + b
SIL RESISTOR NETWORKS	PTFE min scre Large heat shr
8 pin 10K 22K	CERAMIC FIL
9 pin 22K	TOKIN MAINS
10 pin 68R 180R 22K	IEC chassis plu
SURFACE MOUNTED TRANSISTORS	Potentiometer new value
BCW31 BCW72 NTAV70 1S2836 min 50/type100/£2.50	500k lin 500k lo
TRANSISTORS	40Khz ULTRA
BC107 BCY70. Pre formed leads full spec 20/£1 100/£4 1000/£30	PLESSEY INV
POWER TRANSISTORS	240v 200VA
POWER FET IRF9531 8A 60V P channel to 2202/£1	Op amp LM10
2N3055H RCA House numbered	Powerful small 12 Volt CO-AX
2SC1520 sim BF259	Tails. Change
TIP35B £1.30 TIP35C £1.50	Sonnerschein
SE9302 100V 10A DARL SIM TIP121	Multicore cabi
2N3055 Ex eqpt tested	Widthcore cab
2N3773 NPN 25A 160V C1 80 10/C16	ZENERS
BD132	5.6V IW3 Semi
QUARTZ HALOGEN LAMPS	Supressor OF package
A1/216 24v 150w	DIODES
NICKEL CADMIUM BATTERIES	1N4148
7.2 Volts 1.8 A/hr C Celis in packs of 6	1N4004/SD4 1/
ZIF SOCKETS	1N5401 3A 100
TEXTOOL single inline 32 way. Can be ganged for use with	BA158 1A 400V BA159 1A 1000
any dual inline devices	120v 35A stud.
MISCELLANEOUS	12 FL10 12A 20
BNC to croc clips lead 1 metre£1	BY127 1200V 1. BY254 800v 3A
Small Microwave Diodes AEI DC1028A	BY255 1300v 3/
To - 220 Heat Sink sim RS 403-162	6A 100V Simila
	1A 800v bridge 4A 100V bridge
D.I.L. Switches 10 Way £1 8 Way 80p. 4/5/6 Way 50p	
180 Volt 1 watt ZENERS ALSO 12V	6A 100v bridge
180 Volt 1 watt ZENERS ALSO 12V	6A 100v bridge 8A 200V Bridge
180 Volt 1 watt ZENERS ALSO 12V	6A 100v bridge 8A 200V Bridge 10A 200v bridge
180 Volt 1 watt ZENERS ALSO 12V. 20\(\mathbb{L}^2\) 10 Olivetti logos calculator keyboard (27) key plus 12 Digit flourescent display on driver boad (ie calculator less case, transformer and printer) \(\mathbb{L}^2\) 1.30 Plastic Equipment case 9x6x1.25" with front and rear panels containing PCB with eprom 2764 -30 and ICS 7417	6A 100v bridge 8A 200V Bridge 10A 200v bridg 25A 200v bridg
180 Volt 1 watt ZENERS ALSO 12V	6A 100v bridge 8A 200V Bridge 10A 200v bridg 25A 200v bridg 25A 400v bridg
180 Volt 1 watt ZENERS ALSO 12V. 20\(\mathbb{L}^2\) 10 Olivetti logos calculator keyboard (27) key plus 12 Digit flourescent display on driver boad (ie calculator less case, transformer and printer) \(\mathbb{L}^2\) 1.30 Plastic Equipment case 9x6x1.25" with front and rear panels containing PCB with eprom 2764 -30 and ICS 7417	6A 100v bridge 8A 200V Bridge 10A 200v bridge 25A 200v bridge 25A 400v bridge SCRS
180 Volt 1 watt ZENERS ÁLSO 12V. 20/£1 Olivetti logos calculator keyboard (27) key plus 12 Digit flourescent display on driver boad (ie calculator less case, transformer and printer). £1.30 Plastic Equipment case 9x6x1.25" with front and rear panels containing PCB with eprom 2764 -30 and ICS 7417 LS30 LS32 LS74 LS367 LM311 7805 Reg, 9 way D plug, push button switch, din socket £1.90 VNIOLM 60V 1/250hm TO-92 mosfet 4£1.100/£20 MIN GLASS NEONS 10/£1	6A 100v bridge 8A 200V Bridge 10A 200v bridg 25A 200v bridg 25A 400v bridg SCRS 2P4M equiv C1 MCR72-6 10A 6
180 Volt 1 watt ZENERS ALSO 12V 20161 Olivetti logos calculator keyboard (27) key plus 12 Digit flourescent display on driver boad (ie calculator less case, transformer and printer) £1.30 Plastic Equipment case 9x6x1.25" with front and rear panels containing PCB with eprom 2764 -30 and ICS 7417 LS30 LS32 LS74 LS367 LM311 7805 Reg. 9 way D plug, push button switch, din socket £1.90 VNIOLM 60V 1/2 50hm TO-92 mosfet 4£1.100/£20 MIN GLASS NEONS 10/£1 RELAY 5v 2 pole changeover looks like RS 355-741 marked	6A 100v bridge 8A 200V Bridge 10A 200v bridge 25A 200v bridge 25A 400v bridge SCRS 2P4M equiv C1 MCR72-6 10A 6 35A 600v stud
180 Volt 1 watt ZENERS ALSO 12V. 20/£1 Olivetti logos calculator keyboard (27) key plus 12 Digit flourescent display on driver boad (ie calculator less case, transformer and printer) £1.30 Plastic Equipment case 9x6x1.25" with front and rear panels containing PCB with eprom 2764 -30 and ICS 7417 LS30 LS32 LS74 LS367 LM311 7805 Reg, 9 way D plug, push button switch, din socket £1.90 VNIOLM 60V 1/250hm TO-92 mosfet 4/£1.100/£2 MIN GLASS NEONS 10/£1 RELAY 5v 2 pole changeover looks like RS 355-741 marked STC 47WBO5T 2/£1 MINIATURE CO-AX FREE PLUG RS 456-071 2/£1	6A 100v bridge 8A 200V Bridge 10A 200v bridge 25A 200v bridge 25A 400v bridge SCRS 2P4M equiv C1 MCR72-6104 35A 600v stud. TICV106D .8A
180 Volt 1 watt ZENERS ALSO 12V. 20/£1 Olivetti logos calculator keyboard (27) key plus 12 Digit flourescent display on driver boad (ie calculator less case, transformer and printer). £1.30 Plastic Equipment case 9x6x1.25" with front and rear panels containing PCB with eprom 2764 -30 and ICS 7417 LS30 LS32 LS74 LS367 LM311 7805 Reg, 9 way D plug, push button switch, din socket £1.90 VNIOLM 60V 1/250hm TO-92 mosfet 4/£1.100/£20 MIN GLASS NEONS 10/£1 RELAY 5V 2 pole changeover looks like RS 355-741 marked STC 47WBO5T 2/£1 MINIATURE CO-AX FREE PLUG RS 456-071 2/£1 MINIATURE CO-AX FREE SKT RS 456-273 2/£1.50	6A 100v bridge 8A 200V Bridge 10A 200v bridg 25A 200v bridg 25A 400v bridg SCRS 2P4M equiv C1 MCR72-6 10A 6 35A 600v stud TICV106D .8A MEU21 Prog. u
180 VOIL1 watt ZENERS ALSO 12V. 20/£1 Olivetti logos calculator keyboard (27) key plus 12 Digit flourescent display on driver boad (ie calculator less case, transformer and printer) £1.30 Plastic Equipment case 9x6x1.25" with front and rear panels containing PCB with eprom 2764 -30 and ICS 7417 LS30 LS32 LS74 LS367 LM311 7805 Reg, 9 way D plug, push button switch, din socket £1.90 VNIOLM 60V 1/250hm TO-92 mosfet £1.90 VNIOLM 60V 1/250hm TO-92 mosfet £1.100/£20 MIN GLASS NEONS 10/£1 RELAY 5v 2 pole changeover looks like RS 355-741 marked STC 47WB05T £2£1 MINIATURE CO-AX FREE PLUG RS 456-071 2/£1 MINIATURE CO-AX FREE SKT RS 456-273 2/£1.50 STRAIN GAUGES 40 ohm Foil type polyester backed balco	6A 100v bridge 8A 200V Bridge 10A 200v bridg 25A 200v bridg 25A 400v bridg
180 Volt 1 watt ZENERS ALSO 12V. 20/£1 Olivetti logos calculator keyboard (27) key plus 12 Digit flourescent display on driver boad (ie calculator less case, transformer and printer). £1.30 Plastic Equipment case 9x6x1.25" with front and rear panels containing PCB with eprom 2764 -30 and ICS 7417 LS30 LS32 LS74 LS367 LM311 7805 Reg, 9 way D plug, push button switch, din socket £1.90 VNIOLM 60V 1/250hm TO-92 mosfet 4/£1.100/£20 MIN GLASS NEONS 10/£1 RELAY 5V 2 pole changeover looks like RS 355-741 marked STC 47WBO5T 2/£1 MINIATURE CO-AX FREE PLUG RS 456-071 2/£1 MINIATURE CO-AX FREE SKT RS 456-273 2/£1.50	6A 100v bridge 8A 200V Bridge 10A 200v bridge 25A 200v bridge 25A 400v bridge SCRS 2P4M equiv C1 MCR72-6 10A 6 35A 600v stud. TICV106D .8A 4 MEU21 Prog. U

Linear Hall effect IC Micro Switch no 613 SS4 sim RS	Diacs
304-267 £2.50 100+ £1.50	TRAL 2230D 30A 400V isolated stud
Hall Effect IC UGS3040 + MAGNET	CONNECTORS
CHEAP PHONO PLUGS 100/£2 1000/£18	34 way card edge IDC connector (disk drive type)
1 pole 12 way rotary switch 4/£1	Centronics BBC Printer lead
AUDIO ICS LM380 LM386	Centronics 36way Plug (solder type)
555 Timer 5/£1 741 Op AMP	USED Centronics 36W plug & socket
4 x 4 MEMBRANE KEYBOARD £1.50 15.000uF 40V SPRAGUE £2.50 (£1.25)	'D' 9-way £1; 15-way £1.50; 25-way
INDUCTOR 20uH 1.5A	WIRE WOUND RESISTORS
NEW BT PLUG + LEAD £1.50	W21 or Sim 2.5W 27R 10 of one vi
1.25" PANEL FUSEHOLDERS	R10 0R15 0R22 2R0 4R7 5R0 5R6 8R2 10R 12R 15R 1 22R 27R 33R 47R 56R 62R 75R 3R9 91R 100R 120R 180
TOK KEY SWITCH 2 POLE 3 KEYS ideal for car/home	430R 470R 560R 680R 820R 910R 1K15 1K2 1K5 1K8 2
alarms	3K3 3K0 5K0 R05 (50 milli-ohm) 1% 3W
12v 1.2W small wire ended 1 amps fit AUDI VW TR7 SAAB VOLVO	R47 1R0 1R5 3R3 6R8 9R1 10R 20R 27R 33R 51R 56R 6
12V MES LAMPS	100R 120R 180R 390R 500R 560R 620R 910R 1K0 1K2 1 2K7 3K3 3K9 4K7 W23 or Sim 9W
STEREO CASSETTE HEAD	R22 R47 1R0 1R1 15R 56R 62R 68R 100R 120R 180R 220
THERMAL CUT OUTS 50 77 85 120C	390R 680R 1K0 1K5 5K1 10K W24 or Sim 12W4 of one vi
THERMAL FUSE 121C 240V 15A	R50 1R0 2R0 6R8 9R1 10R 18R 22R 27R 56R 68R 75R 82
TRANSISTOR MOUNTING PADS TO-5/TO-18 £3/1000 TO-3 TRANSISTOR COVERS	150R 200R 220R 270R 400R 620R 6K8 8K2 1K0 10K 15
STICK ON CABINET FEET 30/£1	WIRE WOUND RESISTORS - B
PCB PINS FIT 0.1" VERO	ON HEATSINK TYPE
TO-220 micas + bushes 10/ 50p 100/ £2 TO-3 micas + bushes 10/ £1	25 watt R33, 1R2, 1R5, 4R7, 25R, 100R50
PTFE min screen cable 10m/£1	50 watt 3R3, 5R1, 18R, 27R60
Large heat shrink sleeving pack£2	BPW50 Infra red photo Diode
CERAMIC FILTERS 6M/9M/10.7M	Slotted opto-switch OPCOA OPB815
IEC chassis plug rfi filter 10A	2N5777
Potentiometers short spindles values 2k5 10k 25k 1M 2M5	Photo diode 50p
new value	RPV58A LDR 50n ORP12 LDR
40Khz ULTRASONIC TRANSDUCERS EX-EQPT NO	GREEN or YELLOW 3 or 5mm 10/£1
PLESSEY INVERTER TRANSFORMER 11.5-0-11.5V to	LEDS assorted RD/GN/YW + INFRA/RED
	SUB MIN PRESETS HORIZONT
240v 200VA £6 (£3) Op amp LM10 CLN £2.90	and the same and t
240v 200VA £6 (£3) Op amp LM10 CLN £2.90 Powerful small magnets 3/£1	and the same and t
240v 200VA £6 [£3] Op amp LM10 CLN £2.90 Powerful small magnets 3/£1 12 Volt CO-AX relays similar to RS349-666 with short BNC Tails. Change over contracts £6	1K 4K7 10K 22K 47K 1M 10M 15/£1 CERMET MULTI TURN PRES
240v 200VA	1K 4K7 10K 22K 47K 1M 10M
240v 200VA £6 [£3] Op amp LM10 CLN £2.90 Powerful small magnets 3/£1 12 Volt CO-AX relays similar to RS349-686 with short BNC Tails. Change over contracts £6 Sonnerschein dryfit batteries 12 Volt 20 A/HR £20 (£3.50 carr)	1K 4K7 10K 22K 47K 1M 10M
240v 200VA	1K 4K7 10K 22K 47K 1M 10M
240v 200VA	1K 4K7 10K 22K 47K 1M 10M
240v 200VA	1K 4K7 10K 22K 47K 1M 10M
240v 200VA	15/£1 CERMET MULTI TURN PRES 3/4" 10R 20R 100R 200R 250R 500R 2K 5K 10K 22K 50K 100K 200K 2K2 2K5 47K 500K 2M IC SOCKETS6-pin 15/£1 8-pin 12/£1; 14-pin 1 18/20-pin 7/£1; 22/24/28 pin 4/£1 40 pin 30p TRIMMER CAPACITORS Grey larger type 2 to 25pF 5 to 50pF, 2 to 22pF Tran Feed Thru Ceramic Caps 1000pF
240v 200VA	1K 4K7 10K 22K 47K 1M 10M
240v 200VA	1K4K7 10K 22K 47K 1M 10M
240v 200VA	15/£1 CERMET MULTI TURN PRES 3/4/ 10R 20R 100R 200R 250R 500R 2K 5K 10K 22K 50K 100K 200K 2K2 2K5 47K 500K 2M IC SOCKETS6-pin 15/£1 8-pin 12/£1; 14-pin 1 18/20-pin 7/£1; 22/24/28 pin 4/£1 40 pin 30p TRIMMER CAPACITORS Grey larger type 2 to 25pF 5 to 50pF, 2 to 22pF Trans Feed Thru Ceramic Caps 1000pF SOLID STATE RELAYS NEW 250v AC Zero voltage switching Control voltage 8-28v DC
240v 200VA	CERMET MULTI TURN PRES (A) 10R 20R 100R 200R 250R 500R 2K 5K 10K 22K 50K 100K 200K 2K2 2K5 47K 500K 2M IC SOCKETS-6-pin 15/£1 8-pin 12/£1; 14-pin 1 18/20-pin 7/£1; 22/24/28 pin 4/£1 40 pin 30p TRIMMER CAPACITORS Grey larger type 2 to 25pF 5 to 50pF, 2 to 22pF Tran Feed Thru Ceramic Caps 1000pF SOLID STATE RELAYS NEW 250V AC Zero voltage switching Control voltage 8-28v DC. 40A 250V AC Solid State relays. Miniature relays suitable for RF 5 volt coll changeover.
240v 200VA	TK4K7 10K 22K 47K 1M 10M 15/£1 CERMET MULTI TURN PRES 10R 20R 100R 200R 250R 500R 2K 5K 10K 22K 50K 100K 200K 2K2 2K5 47K 500K 2M IC SOCKETS6-pin 15/£1 8-pin 12/£1; 14-pin 1 18/20-pin 7/£1; 22/24/28 pin 4/£1 40 pin 30p TRIMMER CAPACITORS Grey larger type 2 to 25pF 5 to 50pF, 2 to 22pF Trans Feed Thru Ceramic Caps 1000pF SOLID STATE RELAYS NEW 250V AC Zero voltage switching Control voltage 8-28v DC 40A 250V AC Solid State relays Miniature relays suitable for RF 5 volt coll changeover 12 volt coil 1 pole changeover
240v 200VA	TK4K7 10K 22K 47K 1M 10M 15/£1 CERMET MULTI TURN PRES 1/4 10R 20R 100R 200R 250R 500R 2K 5K 10K 22K 50K 100K 200K 2K2 2K5 47K 500K 2M IC SOCKETS6-pin 15/£1 8-pin 12/£1; 14-pin 1 18/20-pin 7/£1; 22/24/28 pin 4/£1 40 pin 30p TRIMMER CAPACITORS Grey larger type 2 to 25pF 5 to 50pF, 2 to 22pF Tran Feed Thru Ceramic Caps 1000pF SOLID STATE RELAYS NEW 250v AC Zero voltage switching Control voltage 8-28v DC
240v 200VA	CERMET MULTI TURN PRES 10R 20R 100R 200R 250R 500R 2K 5K 10K 22K 50K 100K 200K 2K2 2K5 47K 500K 2M 1C SOCKETS6-pin 15/£1 8-pin 12/£1; 14-pin 1 18/20-pin 7/£1; 22/24/28 pin 4/£1 40 pin 30p TRIMMER CAPACITORS Grey larger type 2 to 25pF 5 to 50pF, 2 to 22pF Tran Feed Thru Ceramic Caps 1000pF SOLID STATE RELAYS NEW 250V AC Zero voltage switching Control voltage 8-28v DC 40A 250V AC Solid State relays Miniature relays suitable for RF 5 volt coll changeover. 12 volt coil 1 pole changeover. POLYESTER/POLYCARB CAPS 100V 10mm SIEMENS block polycarb 10k availa
240v 200VA	1K4K7 10K 22K 47K 1M 10M 15/£1 CERMET MULTI TURN PRES 3/4" 10R 20R 100R 200R 250R 500R 2K 5K 10K 22K 50K 100K 200K 2K2 2K5 47K 500K 2M IC SOCKETS6-pin 15/£1 8-pin 12/£1; 14-pin 1 18/20-pin 7/£1; 22/24/28 pin 4/£1 40 pin 30p TRIMMER CAPACITORS Grey larger type 2 to 25pF 5 to 50pF, 2 to 22pF Tran Feed Thru Ceramic Caps 1000pF SOLID STATE RELAYS NEW 250V AC Zero voltage switching Control voltage 8-28v DC 40A 250V AC Solid State relays. Miniature relays suitable for RF 5 volt coll changeover. 12 volt coil 1 pole changeover. POLYESTER/POLYCARB CAPS 1uf 100v 10mm SIEMENS block polycarb 10k availating 11/3n3/5n6/8n2/10n 1% 63v 10mm
240v 200VA	CERMET MULTI TURN PRES 10R 20R 100R 200R 250R 500R 2K 5K 10K 22K 50K 100K 200K 2K2 2K5 47K 500K 2M 1C SOCKETS6-pin 15/£1 8-pin 12/£1; 14-pin 1 18/20-pin 7/£1; 22/24/28 pin 4/£1 40 pin 30p TRIMMER CAPACITORS Grey larger type 2 to 25pF 5 to 50pF, 2 to 22pF Tran Feed Thru Ceramic Caps 1000pF SOLID STATE RELAYS NEW 250V AC Zero voltage switching Control voltage 8-28v DC 40A 250V AC Solid State relays Miniature relays suitable for RF 5 volt coll changeover. 12 volt coil 1 pole changeover. POLYESTER/POLYCARB CAPS 100V 10mm SIEMENS block polycarb 10k availa
240v 200VA	15/E1 CERMET MULTI TURN PRES 14/20 100R 200R 250R 500R 200R 250R 50R 200R 250R 50R 50R 200R 250R 50R 50R 50R 50R 50R 50R 50R 50R 50R
240v 200VA	15/E1 CERMET MULTI TURN PRES 14/20 100R 20R 100R 250R 500R 2K 5K 10K 22K 50K 100K 200K 2K2 2K5 47K 500K 2M C SOCKETS6-pin 15/E1 8-pin 12/E1; 14-pin 1 18/20-pin 7/E1; 22/24/28 pin 4/E1 40 pin 30p TRIMMER CAPACITORS Grey larger type 2 to 25pF 5 to 50pF, 2 to 22pF Transed Thru Ceramic Caps 1000pF SOLID STATE RELAYS NEW 250V AC Zero voltage switching Control voltage 8-28v DC 40A 250V AC Solid State relays Miniature relays suitable for RF 5 volt coll changeover 12 volt coil 1 pole changeover 12 volt coil 2 pole changeover 12 volt coil 2 pole changeover 12 volt coil 3 pole changeover 12 volt coil 1 pole changeover 13 volt coil 2 pole changeover 14 volt coil 2 pole changeover 15 volt coil 3 pole changeover 15 volt coil 1 pole changeover 16 volt coil 1 pole changeover 17 volt coil 1 pole changeover 17 volt coil 1 pole changeover 18 volt coil 1 pole changeover 19 volt coil 1 pole changeover 19 volt coil 1 pole changeover 19 volt coil 1 pole changeover 10 volt
240v 200VA	15/E1 CERMET MULTI TURN PRES 14/20 100R 200R 250R 500R 200R 250R 50R 50R 200R 250R 50R 50R 50R 50R 50R 50R 50R 50R 50R
240v 200VA	CERMET MULTI TURN PRES 14 10 15 12 10 10 10 10 10 10 10
240v 200VA	CERMET MULTI TURN PRES (A) 10R 20R 100R 200R 250R 500R 2K 5K 10K 22K 50K 100K 200K 2K2 2K5 47K 500K 2M IC SOCKETS6-pin 15/£1 8-pin 12/£1; 14-pin 1 18/20-pin 7/£1; 22/24/28 pin 4/£1 40 pin 30p TRIMMER CAPACITORS Grey larger type 2 to 25pF 5 to 50pF, 2 to 22pF Trans Feed Thru Ceramic Caps 1000pF SOLID STATE RELAYS NEW 250V AC Zero voltage switching Control voltage 8-28v DC 40A 250V AC Solid State relays Miniature relays suitable for RF 5 volt coll changeover. 12 volt coil 1 pole changeover. POLYESTER/POLYCARB CAPS 1uF 100V 10mm SIEMENS block polycarb 10k availated to 100 to 10
240v 200VA	TK4K7 10K 22K 47K 1M 10M 15/£1 CERMET MULTI TURN PRES 3/4/ 10R 20R 100R 200R 250R 500R 2K 5K 10K 22K 50K 100K 200K 2K2 2K5 47K 500K 2M IC SOCKETS6-pin 15/£1 8-pin 12/£1; 14-pin 1 18/20-pin 7/£1; 22/24/28 pin 4/£1 40 pin 30p TRIMMER CAPACITORS Grey larger type 2 to 25pF 5 to 50pF, 2 to 22pF Tran Feed Thru Ceramic Caps 1000pF SOLID STATE RELAYS NEW 250v AC Zero voltage switching Control voltage 8-28v DC 40A 250V AC Solid State relays. Miniature relays suitable for RF 5 volt coll changeover. 12 volt coil 1 pole changeover. POLYESTER/POLYCARB CAPS 10F 100v 10mm SIEMENS block polycarb 10k availated to 11 to 12 to 13 to 14 to 15 to
240v 200VA	CERMET MULTI TURN PRES (A) 10R 20R 100R 200R 250R 500R 2K 5K 10K 22K 50K 100K 200K 2K2 2K5 47K 500K 2M 1C SOCKETS6-pin 15/£1 8-pin 12/£1; 14-pin 1 18/20-pin 7/£1; 22/24/28 pin 4/£1 40 pin 30p TRIMMER CAPACITORS Grey larger type 2 to 25pF 5 to 50pF, 2 to 22pF Tran Feed Thru Ceramic Caps 1000pF SOLID STATE RELAYS NEW 250V AC Zero voltage switching Control voltage 8-28v DC. 40A 250V AC Solid State relays. Miniature relays suitable for RF 5 volt coll changeover. 12 volt coil 1 pole changeover. POLYESTER/POLY CARB CAPS 10F 100V 10mm SIEMENS block polycarb 10k availation 100 rad 22mm 33n/47n 250v AC X rated rad 15mm 11μ600V Mixed dielectric. STC NTC BEAD THERMISTORS G22 220R G13 1K G23 2K G54 50K G25 200K (Res 62 20 c directly heasted type. FS22BW NTC Bead inside end of 1" glass probe res 200R BEAD TANTALUM CAPS SUB 25V, 47U 3V, 2U2 20V, 10U 10V 12/£1. MONOLOTHIC CERAMIC CAPS
240v 200VA	CERMET MULTI TURN PRES (FRMET MULTI TURN PRES (A) 10R 20R 100R 200R 250R 500R 2K 5K 10K 22K 50K 100K 200K 2K2 2K5 47K 500K 2M IC SOCKETS6-pin 15/£1 8-pin 12/£1; 14-pin 1 18/20-pin 7/£1; 22/24/28 pin 4/£1 40 pin 30p TRIMMER CAPACITORS Grey larger type 2 to 25pF 5 to 50pF, 2 to 22pF Tran Feed Thru Ceramic Caps 1000pF SOLID STATE RELAYS NEW 250V AC Zero voltage switching Control voltage 8-28v DC 40A 250V AC Solid State relays Miniature relays suitable for RF 5 volt coll changeover. 12 volt coil 1 pole changeover. POLYESTER/POLYCARB CAPS 1uF 100V 10mm SIEMENS block polycarb 10k availated to 100 years
240v 200VA	CERMET MULTI TURN PRES (CERMET MULTI TURN PRES (A) 10R 20R 100R 200R 250R 500R 2K 5K 10K 22K 50K 100K 200K 2K2 2K5 47K 500K 2M 1C SOCKETS6-pin 15/£1 8-pin 12/£1; 14-pin 1 18/20-pin 7/£1; 22/24/28 pin 4/£1 40 pin 30p TRIMMER CAPACITORS Grey larger type 2 to 25pF 5 to 50pF, 2 to 22pF Tran Feed Thru Ceramic Caps 1000pF SOLID STATE RELAYS NEW 250V AC Zero voltage switching Control voltage 8-28v DC 40A 250V AC Solid State relays. Miniature relays suitable for RF 5 volt coll changeover. 12 volt coil 1 pole changeover. POLYESTER/POLYCARB CAPS 11 100V 10mm SIEMENS block polycarb 10k availated 11 100V 10mm 10m SIEMENS block polycarb 10k availated 11 100V 10mm 10m SIEMENS block polycarb 10k availated 11 100V 10mm 10m SIEMENS block polycarb 10k availated 11 100V 10mm 10m SIEMENS block polycarb 10k availated 11 100V 10mm 10m SIEMENS block polycarb 10k availated 11 100V 10mm 10m SIEMENS block polycarb 10k availated 11 100V 10mm 10m SIEMENS block polycarb 10k availated 11 100V 10mm 100
240v 200VA	CERMET MULTI TURN PRES (FRMET MULTI TURN PRES (A) 10R 20R 100R 200R 250R 500R 2K 5K 10K 22K 50K 100K 200K 2K2 2K5 47K 500K 2M IC SOCKETS6-pin 15/£1 8-pin 12/£1; 14-pin 1 18/20-pin 7/£1; 22/24/28 pin 4/£1 40 pin 30p TRIMMER CAPACITORS Grey larger type 2 to 25pF 5 to 50pF, 2 to 22pF Tran Feed Thru Ceramic Caps 1000pF SOLID STATE RELAYS NEW 250V AC Zero voltage switching Control voltage 8-28v DC 40A 250V AC Solid State relays Miniature relays suitable for RF 5 volt coll changeover 12 volt coil 1 pole changeover POLYESTER/POLYCARB CAPS 11 11/303/506/8n2/10n 1% 63v 10mm 12 11/300V Mixed dielectric STC NTC BEAD THERMISTORS G22 220R G13 1K G23 2K G54 50K G25 200K G22 220R G13 1K G23 2K G54 50K G25 200K G20 C directly heated type FS22BW NTC Bead inside end of 1" glass probe res 200R BEAD TANTALUM CAPS 6UB 25V, 47U 3V, 2U2 20V, 10U 10V 12/£1. MONOLOTHIC CERAMIC CAPS 100 n 50V 2.5mm 100 100 n 50V 2.5mm 100 100 n 50V 2.5mm or 5mm 100 n 3V ong leads
240v 200VA	CERMET MULTI TURN PRES
240v 200VA	CERMET MULTI TURN PRES (FRMET MULTI TURN PRES (A) 10R 20R 100R 200R 250R 500R 2K 5K 10K 22K 50K 100K 200K 2K2 2K5 47K 500K 2M IC SOCKETS6-pin 15/£1 8-pin 12/£1; 14-pin 1 18/20-pin 7/£1; 22/24/28 pin 4/£1 40 pin 30p TRIMMER CAPACITORS Grey larger type 2 to 25pF 5 to 50pF, 2 to 22pF Tran Feed Thru Ceramic Caps 1000pF SOLID STATE RELAYS NEW 250V AC Zero voltage switching Control voltage 8-28v DC 40A 250V AC Solid State relays Miniature relays suitable for RF 5 volt coll changeover 12 volt coil 1 pole changeover POLYESTER/POLYCARB CAPS 11 11/303/506/8n2/10n 1% 63v 10mm 12 11/300V Mixed dielectric STC NTC BEAD THERMISTORS G22 220R G13 1K G23 2K G54 50K G25 200K G22 220R G13 1K G23 2K G54 50K G25 200K G20 C directly heated type FS22BW NTC Bead inside end of 1" glass probe res 200R BEAD TANTALUM CAPS 6UB 25V, 47U 3V, 2U2 20V, 10U 10V 12/£1. MONOLOTHIC CERAMIC CAPS 100 n 50V 2.5mm 100 100 n 50V 2.5mm 100 100 n 50V 2.5mm or 5mm 100 n 3V ong leads

0	Diacs	
S	TXAL225 8A 400V 5mA gate 2/£1	
0	TRAL 2230D 30A 400V isolated stud £4 each	
ю	CONNECTORS	
8	34 way card edge IDC connector (disk drive type) £1.25	
1	Centronics BBC Printer lead	
1	Centronics 36way plug (solder type)	
	Centronics 36way plug (solder type) £4 USED Centronics 36W plug & socket £3	
0	'D' 9-way £1; 15-way £1.50; 25-way	
5)	37-way £2; 50-way £3.50; covers 50p ea WIRE WOUND RESISTORS	
1	W21 or Sim 2.5W 27R 10 of one value £1	
1	W21 or Sim 2.5W 27R	
8	22R 27R 33R 47R 56R 62R 75R 3R9 91R 100R 120R 180R 390R 430R 470R 560R 680R 820R 910R 1K15 1K2 1K5 1K8 2K4 2K7	
10	3K3 3K0 5K0 R05 (50 milli-ohm) 1% 3W 4 for £1	
3	3K3 3K0 5K0 RO5 (50 milli-ohm) 1% 3W	
1	R47 1R0 1R5 3R3 6R8 9R1 10R 20R 27R 33R 51R 56R 62R 68R 100R 120R 180R 390R 500R 560R 620R 910R 1K0 1K2 1K5 1K8	
1	2K7 3K3 3K9 4K7 W23 or Sim 9W 6 of one value £1	
2 p	R22 R47 1R0 1R1 15R 56R 62R 68R 100R 120R 180R 220R 300R	
ia Ia	390R 680R 1K0 1K5 5K1 10K W24 or Sim 12W4 of one value £1	
1	R50 1R0 2R0 6R8 9R1 10R 18R 22R 27R 56R 68R 75R 82R 100R	
0	150R 200R 220R 270R 400R 620R 6K8 8K2 1K0 10K 15K	
1	WIRE WOUND RESISTORS - BOLT	
1	ON HEATSINK TYPE	
	10 watt 39R, 180R 40p each 25 watt R33, 1R2, 1R5, 4R7, 25R, 100R 50p each 50 watt 3R3, 5R1, 18R, 27R 60p each	
	50 watt 3R3, 5R1, 18R, 27R	
1	PHOTO DEVICES BPW50 Infra red photo Diode 3/£1 Slotted opto-switch OPCOA OPB815 £1.30	
0	BPW50 Infra red photo Diode 3/£1	
3	2N5777	
15	Photo diode 50p	
1	MEL 12 (Photo darlington base n/c) 50p RPY58A LDR 50p ORP12 LDR 70p GREEN or YELLOW 3 or 5mm 10/£1 100/£6.50	
0	GREEN or YELLOW 3 or 5mm 10/£1 100/£6.50	
pr	FLASHING RED OR GREEN LED 5mm 50p	
to	SUB MIN PRESETS HORIZONTAL	
3)	SUB MIN PRESETS HORIZONTAL 1K 4K7 10K 22K 47K 1M 10M	
1	1K4K7 10K 22K 47K 1M 10M 15/E1 100/E5 CERMET MULTI TURN PRESETS	
С		
:6	10R 20R 100R 200R 250R 500R	
T)	IC SOCKETS6-pin 15/£1 8-pin 12/£1; 14-pin 10/£1.00;	
	18/20-pin 7/£1; 22/24/28 pin 4/£1 40 pin 30p TRIMMER CAPACITORS 5/50p	
8	TRIMMER CAPACITORS 5/50p	
ю	Grey larger type 2 to 25pF 5 to 50pF, 2 to 22pF Transistors	
/E	Feed Thru Ceramic Caps 1000pF 10/£1 SOLID STATE RELAYS NEW 10A	
ю	SOLID STATE RELAYS NEW 10A	
	250v AC	
50	Zero voltage switching Control voltage 8-28v DC £2.50	
23	Miniature relays suitable for RF 5 volt coil 1 pole	
3	40A 250V AC Solid State relays. Miniature relays suitable for RF 5 volt coil 1 pole changeover. £1 12 volt coil 1 pole changeover. £1	
4	POLYESTER/POLYCARB CAPS	
5p	1uF 100v 10mm SIEMENS block polycarb 10k available	
1	1000/£80	
	1n/3n3/5n6/8n2/10n 1% 63v 10mm 100/£6 2µ2 160v rad 22mm 100/£10	
21	33n/47n 250v AC X rated rad 15mm 10/£1.00	
13	1µ 600V Mixed dielectric	
13	G22 220R G13 1K G23 2K G54 50K G25 200K G16 1M	
0p 25	Res@ 20'c directly heated type £1 each	
50	FS22BW NTC Bead inside end of 1" glass probe res @ 20'c	
8	BEAD TANTALUM CAPS	
22	6UB 25V, 47U 3V, 2U2 20V, 10U 10V 12/£1100/£6	
	MONOLOTHIC CERAMIC CAPS	
1	10n 50V 2.5mm 100/£4.50	
2	100n 50v	

KEYTRONICS

MAIL ORDER ONLY P.o. Box 634

Bishops Stortford, Herts, CM23 2RX ☎ 0279 505543 : FAX 0279-757656

MIN CASH ORDER £3.00 OFFICIAL ORDERS WELCOME UNIVERSITIES COLLEGES SCHOOLS GOVT DEPARTMENTS MIN. ACCOUNT ORDER £10.00

5/£2 100/£30 £3.50.

P&P AS SHOWN IN BRACKETS (HEAVY ITEMS) 65p OTHERWISE (LIGHT ITEMS)

ADD 15% VAT TO TOTAL ELECTRONIC COMPONENTS BOUGHT FOR CASH

