
RAGIO& E1.95 RECEIONICS MARCH 1989 £1.95 The communications and electronics magazine

EXPERIMENTAL LF SPIRAL LOOP ANTENNA SYSTEM



AN AUDIO DIGITISER FOR THE AMIGA A500 COMPUTER

DC LAMP/LED FLASHER,
SWITCHER AND BRIGHTNESS
CONTROL CIRCUITS DATA FILE:





BD9

BD13

No. 1 LIST BAKERS DOZEN PACKS

All packs are £1 each, if you order 12 then you are entitled to another free. Please state which one you want. Note the figure on the extreme left of the pack ref number and the next figure is the quantity of items in the pack, finally a short description.

BD2 5 13A spurs provide a fused outlet to a ring main devices such as a clock must not be where BD7

4 In flex switches with neon on/off lights, saves leaving things switched on.
2 6V 1A mains transformers upright mounting with

ixed clamps BD11 1 61/2in speaker cabinet ideal for extensions, takes

our speaker, Ref BD137.

12 30 watt reed switches, it's surprising what you can make with these-burglar alarms, secret switches, relay, etc., etc.

BD22 att loudspeaker two unit crossovers. BD29

B.D.A.C. stereo unit is wonderful value.

BD30 2 Nicad constant current chargers adapt to charge almost any nicad battery.

2 Humidity switches, as the air becomes damper the

BD32 membrane stretches and operates a microswitch **BD34**

48 2 meter length of connecting wire all colour coded.
5 13A rocker switch three tags so on/off, or change over with centre off **BD45**

1 24hr time switch, ex-Electricity Board, automati-cally adjust for lengthening and shortening day, original cost £40 each.

BD49 10 Neon valves, with series resistor, these make good night lights.

1 Mini uniselector, one use is for an electric jigsaw **BD56** puzzle, we give circuit diagram for this. Dne pulse

into motor, moves switch through one pole.

2 Flat solenoids—you could make your multi-tester **BD**59 read AC amps with this.

BD67 Suck or blow operated pressure switch, or it can be operated by any low pressure variation such as water level in water tanks

1 Mains operated motors with gearbox. Final speed 16 rpm, 2 watt rateo. BD91

6V 750mA power supply, nicely cased with mains BD103A input and 6V output leads

2 Stripper boards, each contains a 400V 2A bridge rectifier and 14 other diodes and rectifiers as well BD 120 as dozens of condensers, etc.

BD122 10m Twin screened flex with white pvc cover.
BD128 10 Very fine drills for pcb boards etc. Normal cost

about 80p each. BD132

2 Plastic boxes approx 3in cube with square hole through top so ideal for interrupted beam switch.

BD134 10 Motors for model aeroplanes, spin to start so needs no switch

RD139 6 Microphone inserts-magnetic 400 ohm also act

BD148 4 Reed relay kits, you get 16 reed switches and 4 coil sets with notes on making c/o relays and other gadgets.

BD149 6 Safety cover for 13A sockets-prevent those inquisitive little fingers getting nasty shocks **BD180**

6 Neon indicators in panel mounting holders with BD193 6.5 amp 3 pin flush mounting sockets make a low

cost disco panel.

In flex simmerstat—keeps your soldering iron etc. always at the ready. **BD196**

1 Mains solenoid, very powerful, has 1in pull or could **RD199** push if modified.

BD201 8 Keyboard switches-made for computers but have many other applications. BD210 4 Transistors type 2N3055, probably the most useful

power transistor BD211 1 Electric clock, mains operated, put this in a box and

you need never be late 5 12V alarms, make a noise about as loud as a car horn. Slightly soiled but OK. BD221

BD242 2 6in x 4in speakers, 4 ohm made from Radiomobile o very good quality.

1 Panostat, controls output of boiling ring from sim-BD252 mer up boil. 50 Leads with push-on 1/4in tags—a must for hook BD259

ups – mains connections etc. 2 Oblong push switches for bell or chimes, these can BD263

mains up to 5 amps so could be foot switch if fitted nto pattress. 1 Mini 1 watt amp for record player. Will also change BD268

speed of record player motor **BD283** 3 Mild steel boxes approx 3in x 3in x 1in deep-stan-

dard electrical. 50 Mixed silicon diodes.

free one

BD305 1 Tubular dynamic mic with optional table rest. Most other packs still available and you can choose any as you

VERY POWERFUL 12 VOLT MOTORS—1/ard HORSEPOWER Made to drive the Sinclair C5 electric car but adaptable to power a go-kart, a mower, a rail car, model railway, etc. Brand new. Price £15.00 plus £2.00 postage. Our ref. 158.

> **OVER 400 GIFTS** YOU CAN CHOOSE FROM

There is a state of over 400 packs in our Balter's Dazon range and yos become entitled to a free gift with such dezen packs. A classified list of these packs and our latest "News Letter" will be enclosed with your goods, and you will automatically raceive our next news letter.





ATARI 65XE COMPUTER At 64K this is most powerful and suitable for home and business Brand new, complete with PSU. TV lead, owner's manual and six £45 plus £3 insured delivery.

DATA RECORDERS ACORN for Acorn Electron, etc., reference no ALF03, with TV lead, manual and PSU Brand new. Price £10 plus £1.50 post. Order ref 10P44.

ATARI XC12 for all their home computers. With leads and handb Brand new. Price £10 plus £2 post. Order ref 10P53.

JOYSTICK FOR ATARI OR COMMODORE for all Atari and Commodore 64 and Vic20. New. Price £5. Order ref 5P 126.

EXTRA SPECIAL OFFER We will supply the Atari 65XE, data recorder C12, joystick and six games for £57.50 plus £4 insured delivery.

SUB-MIN TDGGLE SWITCH Body size 8mm x 4mm x 7mm SBDT with chrome dolly fixing nuts. 4 for £1. Order Ref. BD649

VENNER TIME SWITCH. Mains operated with 20 amp switch, one on and off per 24 hrs. repeats daily automatically correcting for the lengthening or shortening day. An expensive time switch but you can have it for only £2.95 without case, metal case—£2.95, adaptor kit to convert this into a normal 24hr, time switch but with the added advantage of up to 12 on offs per 24hrs. This makes an ideal controller for the immersion heater. Price of the adaptor kit is £2.30

SOUND TO LIGHT UNIT. Complete kit of parts for a three channel sound to light unit controlling over 2000 watts of lighting. Use this at home if you wish but it is plenty rugged enough for disco work. The unit is housed in an attractive two-fone metal case and has controls for each channel, and a master on off. The audio input and output are by 1/ain. sockets and three panel mounting fuse holders provide thyristor proplug and socket facilitate ease of connecting lamps Special price is £14.95 in kit form

RE-CHARGEABLE NICADS 'D' SIZE

are tagged for easy joining together but tags, being spot d, are easy to remove. Virtually unused, tested and guaranteed. ef 2P141 or 6 wired together for £10 00 ref 10P47

RECORD PLAYER DECK BRS. 12volt operated, belt driven with an 11in turntable, stereo cartridge. It will play 7in-10in or 12in individually at either 45rpm or 33rmp. Fitted speed selector and pick-up cueing lever. Price £12 plus £3 postage. Order ref 12P4.

2.5kw TANGENTIAL BLOW HEATER has an approximate width of 3in folius motor), elements made up of two 1.2kw sections so with switch available you can have 2.5kw, 1.2kw or cold blow. Over-heat cutout eliminates fire risk should fan stop or air flow be impeded. Fan blades are metal. Price £5 plus £2.50 post. Our ref 5P62. Switch 50p.

ALBA TWIN CASSETTE RECORDER AND PLAYER WITH STEREO RADIO This is a mains/battery portable made to sell, we understand, at about £50 but the ones we have are line rejects. They are brand new still in the manufacturers' boxes but have a slight defect associated with the cassette section. The radio and amplifier section, both mono and stereo, is perfectly OK. If you are handy at mending things then this should be for you. Price £20 or two for £38 plus £3 insured post, either package. Our ref 20P7 or 2 x 20P7

LASER TUBE

Made by Philips Electrical, New and unused. This is helium neon and has a typical power rating of 1.6mW. It emits ran dom polarised light and is completely safe provided you do not look directly into the beam when eye damage could result. DON'T MISS THIS SPECIAL BARGAIN! Price £29.95 plus £3 insured delivery

POWER SUPPLY FOR PHILIPS LASER is now available in Price £15 plus £2 postage, or made-up ready-to-use at £20 plus £2.50 postage. Our ref 13P1 for the kit and 18P1 for the made-up

PAPST AXIAL FAN-MANUFACTURERS REF NO. TYPASHON

This is mains operated. 15 watt rating and in a metal frame with metal blades so OK in high temperatures. Body size approx. 434" square x 15% thick £6.00 each, plus £1.00 postage. Dur ref 6F6.
VERY POWERFUL MAGNETS Although only less than 1" long and not

much thicker than a pencil these are very difficult to pull apart. Could used to operate embedded reed switches, etc. Price 50p each, 2 for



ORGAN MASTER is a three octave musical keyboard. It is beautifully made, has gold plated contacts and is complete with ribbon cable and edge connector. Brand new, only £12 plus £3 postage. Order ref. 12P5.

MUSIC FROM YOUR SPECTRUM 128 We offer the Organ Master three octave keyboard, complete with leads and the interface which plugs into your 128. You can then compose, play, record, store, etc., your own music. Price £19 plus £3 spécial packing and postage. Order ref.

20A DOUBLE POLE RELAY WITH 12V COIL complete with mounting brackets, made by the Japanese Omron Company, Price £2 each. Our

TORROIDAL MAINS TRANSFORMER with twin outputs, 6.3V 2A and 12V 600mA, so ideal for FOO power supply. Price £5. Our Ref. 5P122.

DOUBLE MICRO CASSETTE DECK made by the Japanese ABS company. This takes two micro cassettes and is complete with motors olenoids to select the deck to use and record and playback heads

QUICK FIX MAINS CONNECTOR A must for your workshop. Saves putting on plugs as you just push the wires under the spring clips. Automatically off when lid is up. Price £7.50. Our Ref. 7P5/1.

BT HANDSET with curly lead terminating with flat BT plug. Colour cream, Price £5. Our Ref. 5P123.

J & N BULL ELECTRICAI Dept REW, 250 PORTLAND ROAD, HOVE **BRIGHTON, SUSSEX BN3 5QT**

MAIL ORDER TERMS: Cash, PO or cheque with order. Orders under £20 add £1.50 service charge. Monthly account orders accepted from schools and public companies. Access and B/card orders accepted. Brighton (6273) 734540 or 203560

POPULAR ITEMS

Some of the many items described in our current list which you will receive if you request it

31/2in FDD CHINON 80 track 500k. Shugart compatible interface. Standard connections, interchangeable with most other 31/2in and 51/4ir drives. Brand new. £28.50 plus £3 insured post.

CASE NOW AVAILABLE FOR THE CHINON F353 This is the 80 track single sided one which we have been selling at £28.50. The case is sheet metal, finished in hammer-beige with ample ventilation and rub-ber feet. Overall size 41/4in x 7in x 11/zin approx. Designed to take the ribbon cable and 3 core power lead. Price £8. Our ref 8P21

3in FDD HITACHI HFD305SXA Shugart compătible interface. 500k on 3in disc. Recommended for many Amstrads but interchangeable with most drives. £29.50 plus £3 insured post.

FOO CASE AND POWER SUPPLY KIT for the 3in or 31/2in. £11.00. Ref 11P2 for the Chinon, 11P3 for the Hitachi

Sin MONITOR made for ICL uses Phillips black and white tube. Brand and complete but uncased. £16.00 plus £5.00 post

ACORN COMPUTER DATA RECORDER REF ALFO3 Made for the Elec tron or BBC computers but suitable for most others. Complete with mains adaptor, leads and handbook, £10,00, Ref 10P44.

POWERFUL IONISER Uses mains transformer, Generates approx. 10 than the normal diode/cap ladder circuits. Complete times more ions than the kit £11.50 plus £3.00 post.

FREE POWER! Can be yours it you use our solar cells sturdily made modules with new system bubble magnifiers to concentrate the light and so eliminate the need for actual sunshine—they work just as well in bright light. Voltage input is .45- you join in series to get desired voltage—and in parallel for more amps. Module A gives 100mA, Price £1, Our ref. BD631. Module C gives 400mA, Price £2, Our ref. 2P199. Module D gives 700mA, Price £3, Our ref. 3P42.

SOLAR POWERED NI-CAD CHARGER 4 Ni-Cad batteries AA (HP7) charged in eight hours or two in only 4 hours. It is a complete, boxed ready to use unit. Price £6. Our ref. 6P3

50V 20A TRANSFORMER 'C' Core construction so quite easy to adapt for other outputs - tapped mains input. Only £25 but very heavy so please add £5 if not collecting. Order Ref. 25P4

SWITCH AC LDADS WITH YOUR COMPUTER This is easy and reliable SWITCH AC LDADS WITH YOUR COMPULER Inis is easy and reliable if you use our solid state relay. This has no moving parts, has high input resistance and acts as a noise barrier and provides 4kW isolation between logic terminals. The turn on voltage is not critical, anything between 3 and 30%, internal resistance is about 1K ohm. AC loads up to 10A can be switched. Price is £2 each. Ref. 2P183

METAL PROJECT BOX Ideal size for battery charger, power supply, etc., sprayed grey, size 8in x 4½ in x 4in high, ends are louvred for ventilation other sides are flat and undrilled. Price £2. Order ref. 2P191

BIG SMOOTHING CAPACITOR. Sprague powerlytic 39,000uF at 50V £3.

4-CORE FLEX CABLE. Cores separately insulated and grey PVC covered overall. Each copper core size 7/0.2mm, Ideal for long telepho or similar applications even at mains voltage 20 metres £2. Our ref 2P196 or 100 metres coil £8 Order ref 8P19.

6-CORE FLEX CABLE. Description same as the 4-core above Price 15 metres.for £2. Our ref. 2P197 or 100 metres £9. Our ref. 9P1

TWIN GANG TUNING CAPACITOR. Each section is .0005uF with trim mers and good length $\frac{1}{4}$ in spindle. Old but unuse3d and in very good condition £1 each. Our ref. BD630

13A PLUGS Pins sleeved for extra safety, parcel of 5 for £2 Order ref

13A ADAPTERS Takes 2 13A plugs, packet of 3 for £2 Order ref 2P187 20v-0-20V Mains transformers 2½ amp (100 watt) loading, tapped primary 200 245 upright mountings £4 Order ref 4P24

BURGLAR ALARM BELL - 6" gong OK for outside use if protected from rain. 12V battery operated. Price £8. Ref. 8P2

24 HOUR TIME SWITCH = 16A changeover contacts, up to 6 on/offs per day. Nicely cased, intebnded for wall mounting. Price £8. Ref. 8P6.

CAPACITOR BARGAIN axial ended, $4700\mu F$ at 25V. Jap made, normally 50p each, you get 4 for £1. Our ref. 613

PIEZO ELECTRIC FAN An unusual fan, more like the one used by Madame Butterfly than the conventional type, it does not rotate. The air movement is caused by two vibrating arms. It is American made mains operated, very economical and causes no interference, so is ideal for computer and instrument cooling. Price is only £1 each Ref

SPRING LOADED TEST PRODS- Heavy duty, made by the Bulgin company very good quality. Price 4 for £1. Ref. B0597

ASTEC P.S.U. - Switch mode type. Input set for +230V. Output 3.5 amps at +5V, 1.5 amps at +12V, and 3 amps at +5V. Should be OK for floppy disc drives. Regular price £30. Our price only £10. Ref. 10734. Brand new and unused

APPLIANCE THERMOSTATS - Spindle adjust type suitable for convector heaters or similar. Price 2 for £1. Ref. B0582

3-CORE FLEX BARGAIN No. 1 - Core size 5mm so ideal for long extension leads carrying up to 5 amps or short leads up to 10 amps. 15mm for £2, ref. 2P189.

3-CORE FLEX BARGAIN No. 2 Core size 1.25mm so suitable for lon extension leads carrying up to 13 amps, or short leads up to 25A 10i for £2: Ref. 2P190

ALPHA-NUMERIC KEYBDARD - This keyboard has 73 keys giving trouble free life and no contact bounce. The keys are arranged in two groups, the main area is a QWERTY array and on the right is a 15 ke; number pad, board size is approx. 13" x 4"—brand new but offered at only a fraction of its cost, namely £3, plus £1 post. Ref. 3P27

WIRE BARGAIN—500 metres 0.7mm solid copper tinned and p covered. Only £3 plus £1 post. Ref. 3P31—that's well under 1p metre, and this wire is ideal for push on connections well under 1p per

INTERRUPTED BEAM KIT - This kit enables you to make a switch that will trigger when a steady beam of infra-red or ordinary light is broken.

Main components—relay, photo transistor, resistors and caps, etc.

Circuit diagram but no case. Price £2. Ref. 2P15.

1/8th HORSEPOWER 12 VOLT MOTOR Made by Smiths, the body length of this is approximately 3in, the diameter 3in and the spindle 5 16th of an inch diameter, it has a centre flange for fixing or can be fixed from the end by means of 2 nuts. A very powerful little motor which revs at 3,000rpm. We have a large quantity of them so if you have any projects in mind then you could rely on supplies for at least two years. Price £6. Our ref 6p1, discount for quantities of 10 or more.

CONTENTS

- **4 Data File**
- 9 An Experimental LF Spiral Antenna System
- 14 Short Wave News
- **16 Amateur Radio World**
- 20 ATV on the Air
- 21 Network 934
- 21 Medium Wave DXing
- 23 DX-TV Reception Reports
- 28 An Audio Digitiser for the Commodore Amiga 500
- 30 Advertisers' Index
- 31 Free Classified Ads
- 34 Advertising Rates & Information

ON THE COVER

This month's cover shows top: the Hitachi VC6065 digital storage oscilloscope; combining 100MHz bandwidth real-time operation with digital storage at up to 50 megasamples per second on two channels simultaneously. Available from Reltech Instruments. Tel: (0480) 63570. Bottom: the Thandar TA1000 portable logic analyser; features include multi-level triggering with restart, event count and delay, high impedance (1mΩ/5pF) clock with data inputs and three external clocks. Available from STC Instrument Services. Tel: (0279) 641641

Editorial

lain Mackenzie **Penny Phillips**

Advertisament Manager

Marian Vidler

Advertisement Executive

Maria Smith

Peter Williams

Published by

Radio & Electronics World

Magazines

Severeign House Brentwood, Essex. CM144SE, England

Tel: (0277) 219876

0262-2572

Printed

In Great Britain

Rewetrade sales

S M Distribution 6 Leigham Court Road Streatham, London SW16 2PG, Tel: 01-677 8111

Subscriptions

Tel: 01-684 9542

© Copyright 1989 Radio & Electronics World Magazines

Safety in the shack

Some of the constructional projects featured rater to addition or modifications to equi ment; please note that such alterations may prevent the item from being used in its intended role, and also that its guarantee may be invalided.

invalidated.

When building any construction of project, been in mind that sometiment high voters are involved. Avoid on the eligibility risk — saf by in the shade please, at all times.

se of the publishers is taken by second to ensure to our readers is

THE UK'S SCANNER SPECIALISTS

BLACK JAGUAR MkIII

The new Mark III is probably our most popular handhold scanner with 16 channels of memory and a sensitive receiver. Selectable AM or FM reception and the facility to power the set from the mains or car using one of the many accessories now available. Frequencies: 28-30 MHz, 50-88 MHz.

115-178 MHz, 200-280 MHz, 360-520 MHz.

£199 NEW LOW PRICE

Black Jaquar Accessories

(suitable for all models, BJ200, Challenger etc.)
Mobile Mount £6.95
Base Mount
BJ1 Car Supply (Mk III version only) £14.95
BCA6 Mains Slow/Fast Charger £14.95
Airband Rubber Duck Antenna £6.00
SA7 UHF Stub Antenna £4.95

£99.00

£269.00

We are the UK Distributors for Bearcat Scanners Handheld Scanners

Bearcat 70 XLT	£149.99
Bearcat 100 XL	£189,99
Bearcat 100 XLT	£199,99
Bearcat 200 XLT (including 900 MHz)	
Base/Mobile Scanners	
Bearcat 175 XLT	£169.99
Bearcat 210 XLW	£179.99
Bearcat 580 XLT	£199.00
Bearcat 800 XLT (including 900 MHz)	£229.00

Bearcat 950 XLT (including 900 MHz).....

Bearcat 55 XLT

NEW MODELS	
COBRA SR925 Base Receiver - Ideal for aircraft enthi	usiasts.
Covers 29-54 MHz, 118-174 MHz, 406-512 MHz	£149.00
AOR 800 Handheld with 900 MHz	£199.00
AOR 900 Handheld with 900 MHz	£235.00
AOR 2002 Base with full coverage	£487.00
AOR 3000 New Broadband Base Model	
SAB9 MW and Airband Handheld	£19.95
Sony Air 7 Handheld - Airband	£249.95
Sony Pro 80 Handheld - Wide band	£349.95

NEW LOW LOSS JAPANESE COAX

Essential for best performance with wideband UHF scanners. We have directly imported this cable which has exceptional

10 44 1033.			
Frequency	5D	8D	10D
Loss/mtr @ 100 MHz (dB)	0.055	0.039	0.031
Loss/mtr @ 400 MHz (dB)	0.121	0.085	0.068
Loss/mtr@1GHz(dB)	0.187	0.130	0.105
Price per meter	£0.56	£1.40	£1.99

DISCONE ANTENNAS - New British Made Antennas



Nevada WB1300 (25-1300 MHz) Wideband Top of the range £59.95 stainless steel

Nevada Discone (50-700 MHz) High Quality 8 Element €24.00



USE YOUR CREDIT CARD FOR IMMEDIATE DESI ATCH

HOTLINE (0705) 662145

NEVADA COMMUNICATIONS 189 London Road, North End, Portsmouth PO2 9AE. Telex: 869107

DATA FILE

Ray Marston looks at a variety of dc lamp/LED flasher switches and brightness—control circuits in the latest part of his power control series

We concluded last month's episode of 'Data File' by looking at various dc power control principles. This month we show how these principles can be put to use to make a variety of practical dc lamp/LED power control circuits. We start by looking at simple LED flasher designs.

LED 'flasher' circuits

Simple 'static' dc on/off lamp or LED power switching actions are usually best carried out via conventional electromechanical switches or relays, which give minimal voltage loss but generate slight switching RFI. Repetitive dc switching, such as in lamp or LED flasher (pulser) circuits, however, is often best carried out via solid-state power switches, to minimise RFI problems. Figs 1 to 6 show a variety of practical circuits of this type.

Fig 1 shows a transistor 2-LED flasher circuit that operates at about one flash per second and turns one LED on as the other turns off, and vice versa. The circuit is wired as an astable multivibrator, with its timing controlled via C1-R3 and C2-R4. The LEDs and their current-limiters (R1 and R2) are used as the transistor collector loads. This circuit can be converted to single-LED operation by replacing the unwanted LED with a short circuit.

Fig 2 shows an IC version of the 2-LED flasher based on the faithful old 555 timer chip or its more modern CMOS counterpart, the 7555. The IC is wired in the astable mode, with its time constant determined by C1 and R4. The action is such that IC output pin 3 alternately switches between the ground and positive supply voltage levels, shorting out and disabling one or other of the two LEDs. The circuit can be converted to single-LED operation by omitting the unwanted LED and its associated current-limiting resistor.

Lamp flasher circuits

The above two circuits are suitable for driving LED loads up to only a few tens of mA; if desired, greater output currents can be obtained by interposing a suitable transistor 'booster' stage between the astable output and the external load, as shown in Figs 3 to 6. In each of these circuits the astable is designed around one half of an inexpensive 4001B CMOS IC, and Q2 can drive a 12V lamp load at maximum currents of up to 2A.

In Fig 3, the astable operates at a fixed rate set by R1 and non-polarised (NP) capacitor C1, and turns the lamp on and off about forty times per minute (ie, at 1.5 seconds per flash). The astable output (from pin 4) switches alternately between 0V and the full positive supply voltage; when this output is at 0V, Q1-Q2

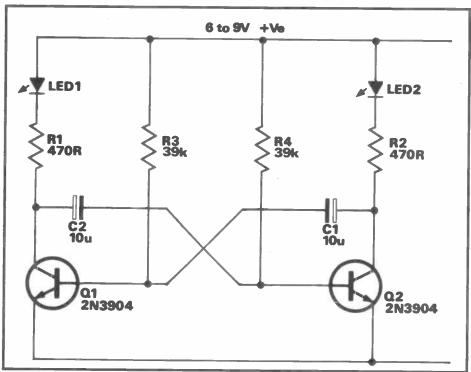


Fig 1 Transistor 2-LED flasher circuit

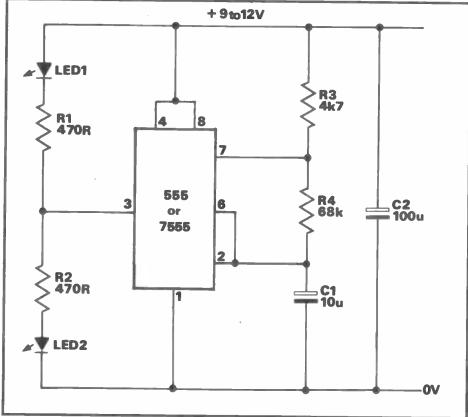


Fig 2: IC 2-LED flasher circuit

are driven on via R2, and the lamp is illuminated, but when the output is fully

positive Q1-Q2 are cut off, and the lamp is also off. Note that this circuit drives a

DATA FILE

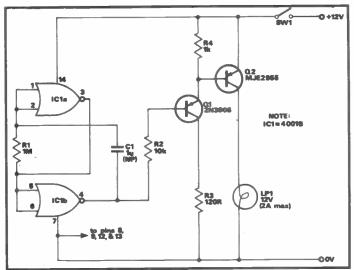


Fig 3: Simple dc lamp flasher

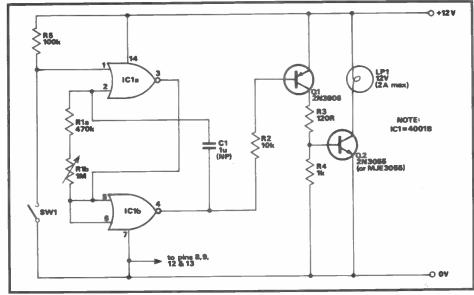


Fig 4: Modified dc lamp flasher circuit

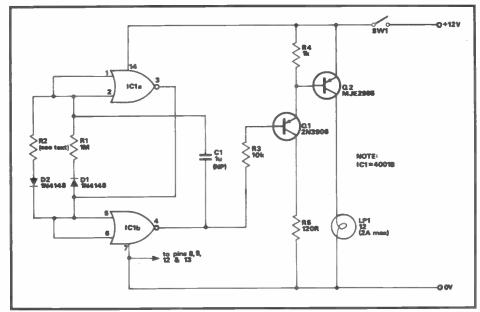


Fig 5: Programmed duty cycle (PDC) lamp flasher circuit

lamp that has one side tied to the zerovolts rail.

The basic Fig 3 circuit can be usefully modified in a number of ways, as shown in Fig 4. Firstly, the astable frequency can be made variable by replacing R1 with a series-connected 470k resistor and a variable 1M0 resistor, thus making the flash rate variable between twentyseven and eighty times per minute. Secondly, the output can be used to drive lamps that have one side tied to the positive supply rail by using the alternative output stage shown in the diagram. Finally, the astable can, if desired, be turned on and off via SW1 and the highimpedance pin 1 'gate' pin of the iC1a, as shown, rather than via a switch wired in series with the positive supply rail.

The above two astable circuits generate 1:1 duty cycles or mark/space ratios, and thus turn the lamp on and off for equal periods. Fig 5 shows how the basic circuit can be modified to give a programmed duty cycle (PDC) so that, for example, the lamp gives a 0.75 seconds flash once every 8.25 seconds, thus giving a 1:10 duty cycle and giving great current economy as an emergency lamp flasher. The lamp's on time is controlled by D1-R1 and is fixed at about 0.75 seconds, but the off time is controlled by D2-R2 and can be varied over a wide range; the R2 value can vary from a few kilohms to tens of Megohms, and gives an off time of 0.75 seconds at 1M0, or 7.5 seconds at 10 Megohms, etc.

Fig 6 shows how the above circuit can be modified for use with the alternative type of output stage, and with direct astable on/off gating. This diagram also shows how R2 can be replaced with a fixed and a variable resistor in series, so that the off time of the lamp is made variable. No specific values are shown for these two resistors, but note that R2a determines the minimum value of the off time, and R2b determines the maximum off value.

Automatic flashers

Each of the above four lamp flasher circuits are manually activated; Figs 7 and 8 show how the basic and the PDC circuits can be modified so that they activate automatically when the ambient light level falls below a pre-set value.

Both of these circuits operate in the same basic way; in each case, the astable is wired in the 'gated' mode, but has its gate (pin 1) signal applied in the form of a variable voltage that is generated via light-sensitive potential divider LDR-RV1. The action of the astable is such that it is disabled, with its pin 4 output driven high, when this gate voltage exceeds a 'threshold' value of approximately half-supply volts, but is automatically enabled when this voltage is below the threshold value.

In these circuits, the light-sensitive LDR gives a low resistance under bright

conditions, and a high resistance under dark ones. Thus the LDR/RB1 divider generates a high voltage when it is bright and a low voltage when it is dark. RV1 enables this voltage to be adjusted so that it precisely matches the IC's 'threshold' value at the desired light 'trip' level. Consequently, when RV1 is suitably adjusted, these lamp flasher circuits turn on automatically when the light level falls below the desired trip level, and turn off again when it rises above that level.

NB . .

The LDRs used in these circuits can be any cadmium-sulphide photocells with resistances greater than a few thousand ohms at the required turn-on light levels; RV1 should have a maximum value roughly double that of the LDR under the turn-on condition. When building these circuits, note that the LDR faces must be shielded from the light of the flasher lamps, so that the LDRs respond to ambient light level but are unaffected by the lamp-flashing action. Also note that master on/off switch SW1 is wired in series with the supply line of each circuit, so that each circuit can be disabled when put away in a dark storage area.

One-shot lamp drivers

Another useful type of dc lamp-driving power control circuit is the one-shot or auto-turn-off design. This turns the lamp on as soon as a start button is pressed, but then turns it off again automatically after a pre-set interval variable from a few seconds to several minutes. Figs 9 and 10 show practical circuits of this type.

Both of these operate in the same basic way, and have two gates of a 4001B CMOS IC wired as a simple manually-triggered monostable multivibrator. Normally, the monostable output is low, so Q1 and Q2 are both cut off and zero power is fed to the lamp. When SW1 is briefly closed the monostable triggers and its output switches high, driving the transistors and lamp fully on. After a preset delay, the monostable output automatically switches back to the low state again, and the transistors and lamp turn off. The circuit action is then complete.

The time delay of each circuit is determined by the C1-R1 values, and equals roughly 0.5 sec/ μ F of C1 value when R1 equals 680k. C1 can be an electrolytic component and can have any value up to a maximum of about 1000μ F, thus giving time delays of up to several minutes; this capacitor must, however, have reasonably low leakage characteristics

Note that these two circuits can give control of lamps that have one side taken to either the positive or the zero voltage rail, but that the transistor output stages differ from those described earlier.

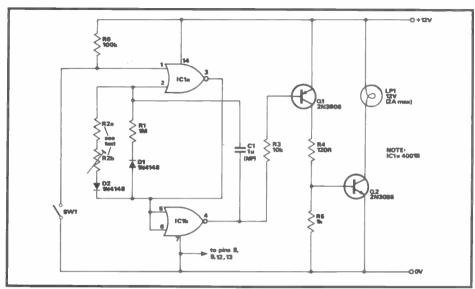
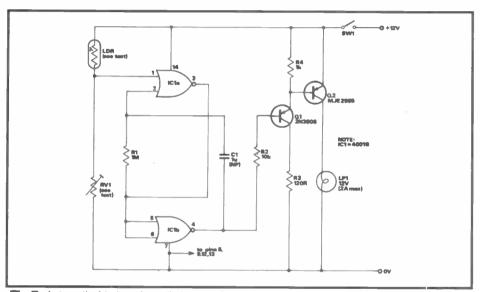


Fig 6: Gated and modified PDC lamp flasher



Flg 7: Automatic (dark-activated) dc lamp flasher

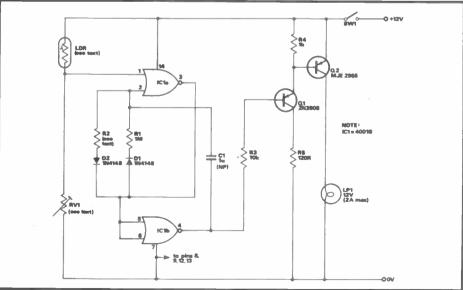


Fig 8: Automatic PDC lamp flasher

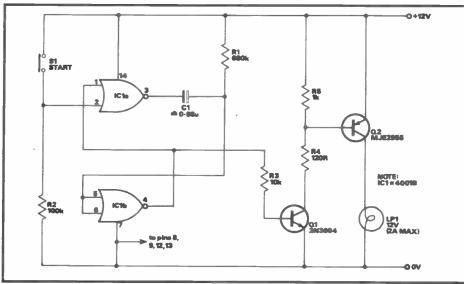
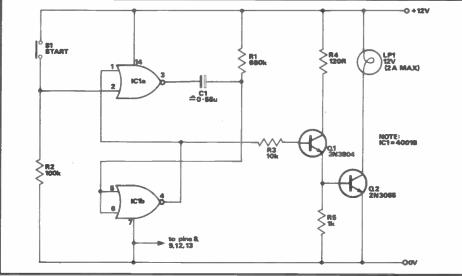


Fig 9: Auto-tum-off, time-controlled dc lamp driver



Flg 10: Alternative auto-turn-off lamp driver circuit

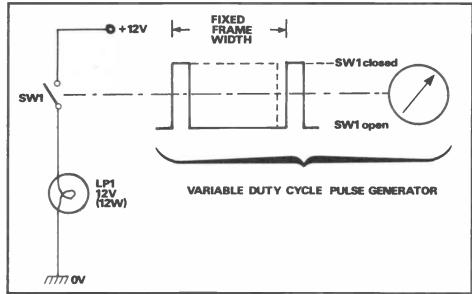


Fig 12: Basic switched-mode dc lamp brightness- control circuit

Dc lamp-dimmer circuits

It was explained earlier in this series that a load's dc power levels can be varied by using either 'variable-voltage' or 'switched-mode' control techniques, and either of these techniques can in fact be used to control the brightness of a dc filament lamp. Fig 11 shows the practical circuit of a simple variable-voltage type of dc lamp dimmer.

In Fig 11, RV1 acts as a variable potential divider which applies an input voltage to the base of emitter follower Q1, which buffers (power boosts) this voltage and applies it to the lamp. RV1 thus enables the lamp voltage (and thus its brilliance) to be fully varied from zero to maximum. Disadvantages of this simple circuit are that it is very inefficient, since all unwanted power is 'lost' across Q1, and Q1 needs a large power rating and must be capable of handling the cold current of the lamp.

Fig 12 illustrates the basic principles of switch-mode variable power control. Here, an electronic switch (SW1) is wired

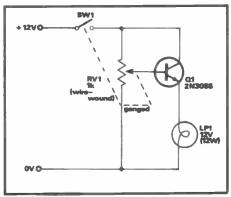


Fig 11: 'Variable-voltage' dc lamp brightnesscontrol circuit

in series with the lamp and can be opened and closed via a pulse-generator waveform. When this pulse is high, SW1 is closed and power is fed to the lamp; when the pulse is low SW1 is open, and no power is fed to the lamp.

The important thing to note about the Fig 12 pulse generator is that it generates a waveform with a fixed frame width but with a variable mark/space (M/S) (on/off) ratio or duty cycle, thereby enabling the mean lamp voltage to be varied. Typically, the M/S ratio is fully variable from 1:20 to 20:1, enabling the mean lamp voltage to be varied from 5% to 95% of the dc supply-voltage value.

Because of the inherently long thermal time constant of a filament lamp, its brilliance responds relatively slowly to rapid changes in input power. Consequently, if the frame width of the Fig 12 waveform generator is less than roughly 20mS (ie, the repetition frequency is greater than 50Hz), the lamp will show no sign of flicker, and its brilliance can be varied by altering the M/S ratio.

Thus, if the M/S ratio of the Fig 12

circuit is set at 20:1, the mean lamp voltage is 11.4V and the consequently hot lamp consumes 10.83W. Alternatively, with the M/S ratio set at 1:20, the mean lamp voltage is only 600mV, so the lamp is virtually cold and consumes a mere 120mW. Therefore, the lamp power consumption can be varied over a 90:1 range via the M/S ratio control. Note, however, that this wide range of control is obtained with virtually zero power loss within the system, since power is actually controlled by SW1, which is always either fully on or fully off. So, the switched-mode control system is highly efficient (typical efficiency is about 95%).

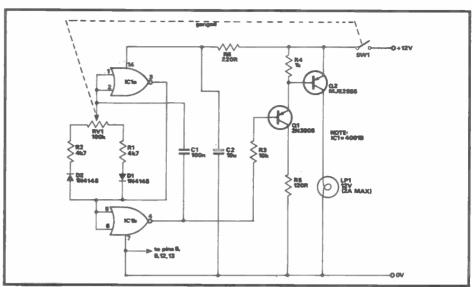
Fig 13 shows a practical switchedmode dc lamp dimmer circuit. Here, IC1a and IC1b are wired as an astable multivibrator that operates at a fixed frequency of about 100Hz and has its output fed to the lamp via Q1 and Q2. However, it has the mark part of its waveform controlled via C1-D1-R1 and the right-hand part of RV1, and the space part controlled via C1-D2-R2 and the lefthand part of RV1, thus enabling the M/S ratio to be varied from 1:20 to 20:1 via RV1, and so enabling the mean lamp power to be varied over a 90:1 range. Note that on/off switch SW1 is ganged to RV1, enabling the circuit to be turned fully off by turning the RV1 brilliance control fully anti-clockwise, and that R6-C2 protect IC1 against damage from supply-line transients, thus enabling the circuit to be powered via 12V motor vehicle supplies, etc.

The Fig 13 circuit can be used to control the brilliance of any low-power (up to 24W) 12V filament lamp that has one side wired to the zero volt rail of the power supply. Fig 14 shows how the design can be modified (by using an alternative output stage) for use with lamps that have one side wired to the positive rail of the power supply.

Finally, Fig 15 shows how the basic switched-mode circuit can be used to efficiently control the brilliance of one (or more) LEDs, at maximum currents up to about 20mA. In this case the two spare gates of IC1 are wired as simple parallel-connected inverters and used to provide a medium-current buffered drive to the LED via current-limiter R3. This circuit can be powered from any dc supply in the range 5 to 15V.

Radio & Electronics World

April issue on sale 9 March



Fla 13: Switched-mode dc lamp dimmer

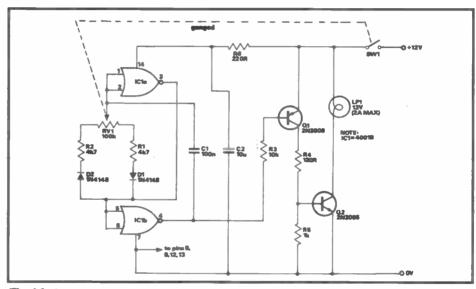
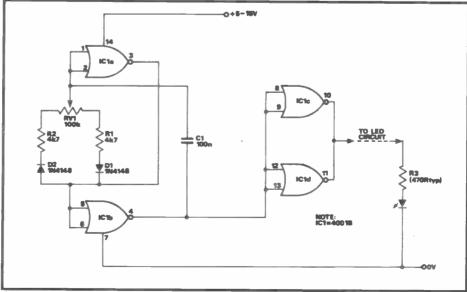


Fig 14: Alternative switched-mode lamp dimmer circuit



Flg 15: Switched-mode LED brightness-control circuit

AN EXPERIMENTAL LF SPIRAL ANTENNA SYSTEM

by Richard Q Marris G2BZQ

This experimental antenna system started life as a prototype and was designed so that changes could be made to the system in the light of trials, and also for future use with a variety of receivers.

What is an LF loop antenna? It consists of a compacted spiral loop for long range LF reception. This system covers that much neglected range between 140 and 400kHz which is part of the LF spectrum and therefore covers all of the long wave band, with overlap at the ends. It can also be easily modified to cover a lower or higher frequency range. At first it was only intended to be an experimental antenna system, but because of its superb performance it is now a permanent fixture, with the wave-range adjusted for use with a PCR receiver converted for long range, long wave reception.

There is far more activity in this spectrum than first meets the eye, with entertainment and DX possibilities in the long wave section and a variety of interesting and occasionally strange signals sometimes of DX origin. With a good receiver and antenna the QRM can be unexpected and almost unbelievable. Until recently, I had neglected this part of the LF spectrum since childhood when a variety of crystal sets and one and two-valve wireless sets were made.

After a lot of experimental work on loops for various frequency ranges, it

became apparent that a spiral loop antenna gives better directional selectivity (nulling) than a conventional 'box' loop, though it is usually more difficult to construct.

Published information on LF loop design is difficult to find, but one fact is clear which is that a long wave box loop requires approximately 3½ times more wire than a medium wave loop. When it comes to LF loops, however, a standard box-style construction is rarely attempted or if it is, then details appear to be seldom published.

From personal experience the LF spiral is a difficult project for the faint-hearted to contemplate designing and making. In addition, the design of a compacted spiral LF loop can be difficult to fit on to a limited table space. For the medium or short wave bands, however, it is a comparatively simple project. The result is not beautiful to look at, but it works superbly and is far superior to a box loop of a similar size. The Spiral is 19½ in high by 16in wide. It is not difficult to build providing you follow the instructions carefully and take your time.

Description

The general view of the antenna in Fig 1 shows an 'X' boom holding the multiturn spiral winding on a solid base unit, plus the tuning capacitor and a coaxial feedline socket. In Fig 2 the spiral L1 is

tuned by a two-gang, 350 + 180pF variable capacitor wired in parallel, ie 530pF in total. This VC came complete with an impressive-looking reduction drive gearing which unfortunately had backlash, so the gearing had to be removed. Remember that it is essential to use an insulated extension spindle on the VC to eliminate hand capacity effects.

Various means of coupling to the receiver were tried, including coupling directly to an FET amplifier. This worked well, except that the receiver already had a very high RF and IF gain. The most effective coupling loops were two pairs of turns in series (L2). Note that the pairs are spaced apart adjacent to L1. However, facilities were left to enable L1 to be tapped or used with an integral amplifier later if required.

L2 is coupled to the receiver via a 3750pF silver mica capacitor (C1) and a 50 ohm coaxial feedline. C1 was arrived at experimentally for best loop sensitivity-v-bandwidth. If a 75 ohm coaxial feedline is used then a smaller value of C1 should be tried. It should be noted that eliminating C1 widens the bandwidth, thus introducing poor selectivity.

Construction

Figs 3a and 3b show the construction of the X boom comprising two lengths of sound, dry wood each measuring 24in long by ½in wide which have been

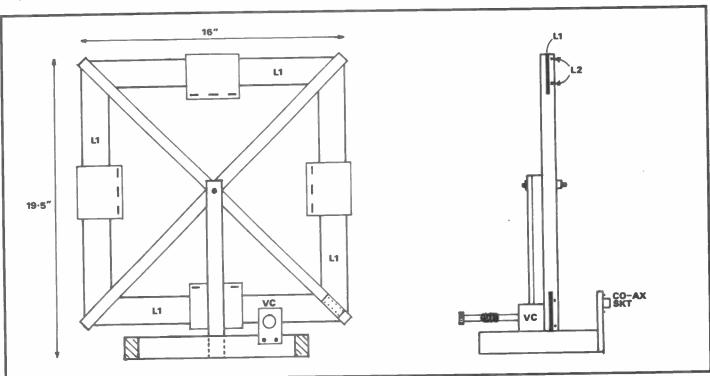


Fig 1: Compacted LF spiral loop antenna

AN LF SPIRAL ANTENNA SYSTEM

dovetailed together at the centre and secured with a nut, bolt and washers. It should be noted that the two pieces are not at right angles (see Fig 3a).

At the end of each boom-arm a slot is

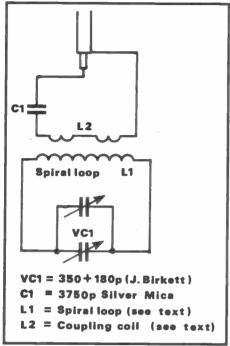


Fig 2: Spiral L1 and coupling loops L2

cut down the 'flat' side to accommodate the loop wire. Before cutting the slot a 1/1sin diameter hole should be drilled 31/2sin from the end as shown in Fig 3b (this prevents the wood from splitting when sawing the slot). Begin cutting each slot with a junior hacksaw until the saw-frame prevents further progress and then continue with a saw-blade. A small 'V' is filed at the end of each slot to guide the wire into place. Sandpapering the slot removes the saw marks and rounds the edges of the slot.

The base unit shown in Fig 4 is stable enough to prevent the finished assembly from tipping over or falling off a turntable. The vertical member holds the X boom (see Fig 1). After completing the winding it was found that the weight of the wire made the vertical member 'whippy', so a bracing strip was added. Both the X boom and base were finished with a quick-drying teak wood dye. A 5way terminal block is fitted to the end of the bottom right-hand boom so that the loop can be connected to an amplifier, or to the variable capacitor (VC) if loop coupling turns are used. The block was cut from a standard 12-way block. Only the two outside terminals are used to anchor and space the loop ends, leaving the remaining three holes for possible loop taps later. At the rear of the base unit a coaxial socket is mounted on a

vertical bracket, with the VC fixed to the front of the centre piece and spaced out with a small block of wood to keep it clear of the winding. The exact mounting details of the VC will depend on the VC-type used. An insulated extension spindle should then be fitted to the VC spindle.

A 100m reel of 1/0.6mm PVC wire (1.2mm o/d) was used for winding the spiral L1, and the X boom was removed from the base unit. One end of the wire is anchored to the inner terminal of the block (see Fig 5) and the entire 100m is tightly wound anti-clockwise from one end slot to the other (see Fig 3b). It is necessary to force the wire down the end slots one by one. After three turns the 1/1sin diameter holes are filled and then you continue, turn by turn, until all of the wire has been completely wound. This will probably take at least one hour. The wire end is cut and terminated at the outer terminal of the 5-way terminal block. This produces a spiral loop which, if resonated by the VC, will have an LF resonance of well below 140kHz. This is not important at this stage and will be covered later under 'Pruning and tuning'.

With so many turns the wire has a nasty habit of catching everything, so collars should be fitted (see Fig 1) comprising several pieces of glossy card 3in wide by 4½in long, folded over sharply from the middle and slipped over each side of the winding then secured with staples (see Fig 5). This is preferable to using insulating tape which makes it difficult to remove the turns later.

The coupling coil L2 is wound by passing two turns through each of the two holes drilled behind the slots (Fig 3b). After bolting the X boom to the vertical member of the base unit, the lead ends of L2 are connected to the coaxial socket via the 3750pF capacitor. The VC is connected to the ends of L1 at the terminal block.

An initial test can be made by connecting the loop to the receiver's input antenna socket with 3 or 4ft of 50 ohm coaxial feedline. Long wave BC stations should be received and a check made of the frequency range. Finally, adjust the loop from 140 to 400kHz (or the required range).

Pruning and tuning

When the spiral has been completed it will perform over most of the long wave band (BC) with a low frequency of 150kHz (2000m). The initial resonating and nulling tests are done at this stage, and a note should be taken of the frequency range.

The procedure for pruning and tuning the spiral L2 to the required frequency range of 140 to 400kHz (2142 to 750m) is simple. The immediate task is to resonate 140kHz with the VC rotar plates nearly fully meshed. This was done by disconnecting the outer turn of L1 from

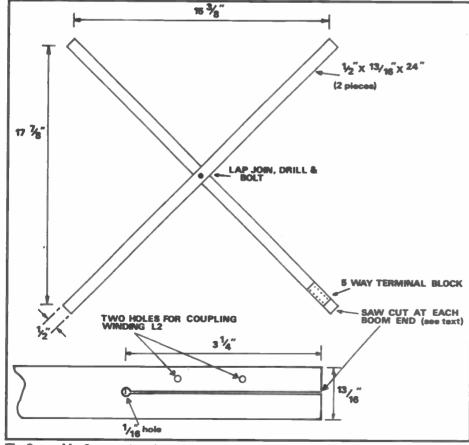


Fig 3a and b: Construction of the X boom

the boom-arm's terminal block (see Fig 3), cutting off one turn, reconnecting, checking and recording the tuning range and then removing each turn until 140kHz can just be resonated while the VC is fully meshed. With the VC plates fully open it peaks at just over 400kHz. Approximately 18m of wire should be removed, leaving 82m of wire in the spiral L1.

Options

Although this is an experimental project, the LF spiral offers various interesting options to the potential builder:

1. Make the prototype and enjoy using the 140 to 400kHz range (2142 to 750m).
2. Leave the full 100m of wire on the spiral intact to give a low frequency of below 140kHz, thus clipping off the HF end of the long wave band. To obtain further LF a silver mica capacitor of 300pF should be wired across the VC or, alternatively, a 2 × 500pF, 2 gang, VC could be used.

3. Remove more wire to get into the HF end of the medium wave band while leaving the VC plates open. This will lose part of the LF end of the long wave band, but should nearly tune to BBC 4 on 200kHz (it's moving to 198kHz).

4. The more adventurous constructor might use the complete 100m of wire and fit a couple of taps on L1 to obtain the facilities of 1, 2 and 3 above.

Whichever option you decide to follow, only remove the turns one at a time and keep a running log of 'turns off' and the 'frequency range'. Remember, it is easier to cut wire off the winding than to add it on, and that any variation in construction or winding, however slight, may vary the initial frequency range, although pruning and tuning will cover this.

Constructing a large spiral loop for LF differs from the more usual 40in medium wave box loop which has, perhaps, seven turns of wire, because if you make a mistake the wire can be removed and replaced or rewound. On a compacted spiral loop with a large number of turns wound into slots you are firmly committed, since it would be necessary to start again because of being too hasty with the pruning and tuning operation. Rotation of the loop will either peak-up signals which are wanted, or reduce QRM/QRN and electrical interference from domestic appliances and house wiring.

Conclusion

The original purpose of this experiment was achieved. In the case of compacted spiral LF antennas, textbook information was unavailable and the result was achieved by proceeding cautiously, step by step, while thoroughly checking the frequency range. The antenna system is sufficiently versatile to enable future ideas to be developed with modifications, rather than having to start from the beginning.

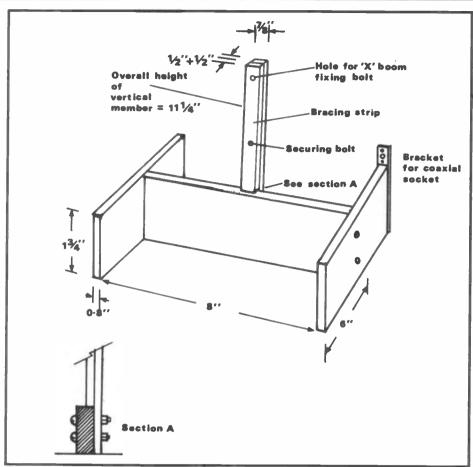


Fig 4: The base unit

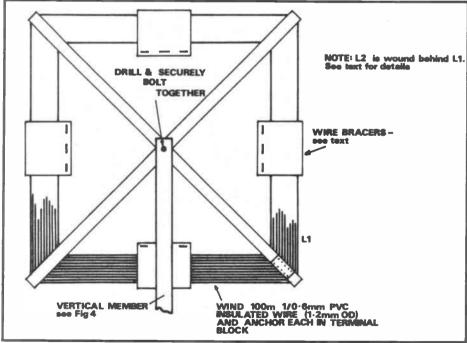


Fig 5: Spiral loop winding details

Although antenna coupling turns are used, they can be ignored when the spiral is used with an amplifier. This loop can be 'tapped' as required by routing the tap(s) to one of the spare connec-

tions on the boom-arm's terminal block. The performance of the LF compacted spiral far exceeded expectations and proved to be a reliable and compact system to use.



P.M. COMPONENTS LTD

SELECTRON HOUSE, SPRINGHEAD ENTERPRISE PARK, SPRINGHEAD ROAD, GRAVESEND, KENT DA11 8HD

TELEX 966371 TOS PM

PHONE 0474 560521

WITEGRATER AIRCUITS	INTECRATED AIRCUITS									
AN124 2.60 LA4461 3.86 SN7421 0 AN214Q 3.60 LC7120 3.85 SN7421 0 AN214Q 3.60 LC7131 3.80 SN76110N 0 AN239 2.60 LC7131 3.80 SN76110N 0 AN239 2.60 LC7131 3.80 SN76110N 0 AN249 2.60 LM324N 4.86 AN262 2.80 LM324N 4.86 AN262 2.80 LM36N 1.80 SN76226D 3 AN262 2.80 LM36N 1.80 SN76226D 3 AN262 2.80 LM36N 1.80 SN7625A SN7626D 3 AN303 3.90 M5156L 2.86 SN7626B SN7626B 3 AN313 3.98 M51521L 3.80 SN76353N 1 AN303 3.90 M5156L 2.86 SN7666N 0 AN313 3.98 M51521L 3.80 SN7635N SN765A 3 AN315 2.88 M51521L 3.80 SN7656N 0 AN313 3.98 M51521 1.80 STK014 7 AN316 2.88 M51521 1.80 STK014 7 AN316 3.86 M5370 1.80 STK018 7 AN316 3.86 M5370 1.80 STK018 7 AN317 3.98 M51521 1.80 STK018 7 AN318 3.98 M51521 1.80 STK018 7 AN319 3.98 M51521 1.80 STK018 7 AN311 3.98 M51521 1.80 STK018 7 AN312 3.98 M51521 1.80 STK018 7 AN312 3.98 M51521 1.80 STK018 7 AN315 2.80 MC1307 1.00 STK018 7 AN315 2.80 MC1307 1.00 STK018 7 AN315 2.80 MC1327 0.08 STK028 7 AN316 3.98 MC1327 0.08 STK018 7 AN317 3.98 MC1357 2.85 STK435 7 AN318 3.98 MC1357 2.85 STK435 7 AN3118 3.98 MC1357 2.85 STK435 7 AN312 3.98 MC1357 2.85 STK435 7 AN314 3.98 MC1357 2.85 STK435 7 AN315 3.98 M51521 1.70 STK039 7 AN315 3.98 M51521 1.70 STK039 7 AN312 3.98 M51521 1.70 STK039 7 AN312 3.98 M51521 1.70 STK039 7 AN313 3.98 M5357 3.75 STK435 7 AN315 3.98 M5357 3.75	287 TAA320A 3.86	AA19	wish you all a Very Prosperous New year. Our stock of valves pairered items has continued by the special in house selection of the following service: * Special selection of microphony etc	rticularly UK manufactu- iued to grow and you can ued supply of most types ve recently introduced a tion facility and can offer						
LA1201 0.98 SABB5608 1.78 TA7204P 2 LA1230 1.96 SAS570 1.78 TA7205AP 1 LA4101 0.98 SA6500 2.88 TA7205AP 1 LA4102 1.80 SA6500 2.78 TA7208 1 LA4102 1.80 SA6500 2.78 TA7222P 4 LA4102 1.80 SL1310 1.80 TA722P 1 LA4400 2.80 SL1310 1.80 TA7310AP 2 LA4400 2.80 SL1327 1.10 TA7313AP 2 TA731AP 2	TBAS20 1.85 TDA2855 4.80 555 0.38	BZX61 Series 0.15 BZY89 Series 0.20 EHT MULTIPLIERS Universal Tripler 5.46 Decca 30 0.35 Decca 100 0.95 Decca 120 0.95 Decca 1730 6.35	LINE OUTPUT TRANSFORMERS Decca 80 7.96 Decca 1700 7.96 Decca 1730 9.95 Decca 1730 6.26 Decca 2230 6.26 GEC210 14.80 Grundig 1500 16.48	CATHODE RAY TUBES A small selection from our stock of 10,000. Please add £3 additional carriage per tube ICP1 28.80 38.91 24.00 12CSP4 35.00 1074h 45.00						
AC127 0.30 BC183 0.10 BC242 AC128 0.38 BC183 0.00 BD246 BC183 0.00 BD246 AC128 0.38 BC183 0.00 BD246 BC181 0.00 BC184 BC181 AC141 0.38 BC204 0.38 BC183 BC183 AC142 AC142 0.48 BC208 0.26 BC11 0.00 BC143 AC176 0.32 BC212 0.00 BC143 AC176 0.32 BC212 0.00 BC143 AC176 0.32 BC212 0.00 BC143 AC176 0.32 BC213 0.00 BC143 AC187 0.28 BC213 0.00 BC143 AC187 0.28 BC213 0.00 BC143 AC187 0.28 BC214 0.00 BC151 AC188 0.25 BC214 0.00 BC151 AC188 0.37 BC214C 0.00 BC151 AC188 0.37 BC214C 0.00 BC151 AC186 0.37 BC214C 0.00 BC151 AC186 0.37 BC214C 0.00 BC151 AC186 AC186 BC214 0.00 BC151 AC186 0.37 BC214 0.00 BC151 AC186 0.30 BC214 0.30 BC151 AC181 AC114 0.80 BC251 AC18 BC557 AC18 BC558 AC18 BC58 BC251 AC18 BC58 BC71 AC124 0.65 BC254 0.18 BC58 BC71 AC124 0.65 BC254 0.30 BC71 AC124 AC124 0.65 BC71 AC124 0.30 BC71 AC124 AC124 0.30 BC71 AC124 AC	.40 BF493 0.38 MRF453 17.50 TV106 1.86 .86 BF596 0.23 MRF454 28.80 TV106/2 1.86 .778 BF597 0.23 MRF455 17.50 TV106/2 1.86 .82 BFR39 0.23 MRF455 17.50 ZRF0112 16.86 .83 BFR39 0.23 MRF475 2.95 ZRF0112 16.86 .84 BFR81 0.28 C018W 2.80 ZRF0112 16.86 .85 BFR81 0.28 C018W 2.80 ZRF0112 16.86 .86 BFR81 0.30 C023 9.80 ZRF0112 16.86 .80 BFR90 1.80 C023 9.80 ZRF0113 10.30 .80 BFR91 1.78 C026 1.80 ZRF012 16.86 .80 BF742 0.35 C028 8.80 ZRF012 16.86 .80 BF741 0.35 C028 8.80 ZRF013 16.86 .80 BF741 0.78 C029 8.80 ZRF013 16.86 .80 BFW10 0.85 C029 8.80 ZRF013 16.86 .80 BFW10 0.80 C024 1.80 ZRF013 16.86 .80 BFW10 0.80 C071 0.70 ZRF013 16.86 .80 BFW10 0.80 C071 0.70 ZRF013 16.86 .80 BFW10 0.28 C071 0.70 ZRF013 16.86 .80 BFW10 0.28 C071 1.00 ZRF013 16.86 .80 BFW10 0.28 C071 1.00 ZRF013 16.86 .80 BFW10 0.28 C071 1.00 ZRF013 16.86 .80 BFW10 0.28 C071 0.70 ZRF013 16.86 .80 BFW10 0.28 C072 ZRF013 16.86 .80 BFW10 0.80 ZRF013 16.86 .80 BFW10 0.80 ZRF013 16.86 .80 ZRF013 16.86	ITT CVC1-9 6.35 ITT CVC20/25/30 6.35 ITT CVC245 6.95 Philips G8 (550) 6.95 Philips G8 (550) 6.95 Philips G9 6.00 Pye 6/97 6.50 6.95	Grundig 5010-6010 225011-6011 13.48 ITT CVC20 8.20 Philips G8 Philips G9 Philips G9 Pye 691/697 11.80 Pye 713/715 11.80 Pye 725 Pye 725 Pye 731 Rank Murphy 718A Rank Murphy 718	1386P 96.00 1424A/G1 85.00 30780 95.00 95447Gm 78.00 AL13.35 95.00 CME822W 7.00 CME1523W 9.50 CRE1400 29.50 ECR35 38.00 D9.110GH 45.00 D10.210GH 45.00 D10.210GH 45.00 D10.230GM 45.00 D13.851GH 59.00 D14.172GV 63.00 D14.172GM 63.00 D14.173GM 63.00 D14.191GM 78.00 D14.191GM 78.00 D14.200GM 78.00 D14.300GM 78.00 D14.30GM 78.00 D6.30GM 78.00 D73.39 95.00 D73.39 95.00 D73.39 95.00 D73.39 95.00 D73.30 78.00 F31.10GM 78.00 F31.10GM 78.00 F31.10LD 78.00 F31.10LD 78.00 F31.10LD 78.00						
AF299 0.48 BC328 0.10 BF154 0.40 AU106 6.80 BC337 0.10 BF177 0.40 AU102 2.98 BC338 0.00 BF167 0.40 AU102 2.98 BC338 0.00 BF167 0.40 BC107A 0.11 BC347A 0.13 BF173 0.40 BC107B 0.11 BC347A 0.13 BF173 0.40 BC107B 0.12 BC347 0.20 BF178 0.40 BC108 0.12 BC527 0.20 BF178 0.40 BC108 0.12 BC527 0.20 BF178 0.40 BC108 0.12 BC548 0.10 BF181 0.40 BC108 0.12 BC548 0.10 BF181 0.40 BC115 0.48 BC357 0.00 BF181 0.40 BC115 0.48 BC357 0.00 BF181 0.40 BC115 0.48 BC559 0.10 BF183 0.40 BC116 0.48 BC357 0.48 BF183 0.49 BF185 0.40 BC116 0.48 BC357 0.48 BF185	MINU	NEW RANGE — L If in doubt please phorn number and we will confi- 3HSSV For Fergusor/JVC 3HSSUIN For National Panas 3HSSIN For National Panas 3HSSIN For National Panas 3HSSIN For National Panas 3HSSUIN For National Panas 3HSSUIN For National Panas 3HSSUIN For National Panas 3HSSUIN For National Panas 3HSSIN For Sony SLC5.6.7 PSBIS For Sony SLC5.6.7 PSBIS For Sony SLC6.6.7 PSBIS FOR SONY SLC6.7 PSBIS F	OWER PRICES the quoting your model make the property of the	LD918 75,00 M7.120W 19.50 M7.120W 35.00 M7.131GVR 175.00 M17.151GVR 175.00 M21.11W 55.00 M23.111LD 45.00 M23.111LD 45.00 M24.120gm 45.00 M24.121GH 55.00 M24.122WA 55.00 M24.122WA 55.00 M24.122WA 55.00 M24.121GH 55.00 M24.121GH 55.00 M24.123WA 55.00 M31.184W 55.00 M31.184W 55.00 M31.191GV 45.00 M31.191W 55.00 M31.195W 55						
BC1708 0.16 BD180 1.50 BF335 0 BC171 0.00 BD186 0.50 BF337 0.10 BC1714 0.10 BD182 0.70 BF335 0 BC172 0.10 BD182 0.70 BF355 0 BC172 0.10 BD201 0.50 BF362 0.50 BF362 0.10 BD203 0.50 BF363 0 BC172C 0.10 BD203 0.50 BF371 0 BC174C 0.16 BD203 0.50 BF371 0 BC174C 0.16 BD225 0.46 BF422 0 BC177 0.16 BD223 0.48 BF427 0 BC182 0.10 BD223 0.48 BF457 0 BC182 0.10 BD223 0.48 BF457 0 BC182 0.10 BD223 0.38 BF458 0 BF458 0.10 BD232 0.38 BF458 0 BF458 0 BF458 0.10 BD232 0.38 BF458 0 BF458 0 0.10 BD232 0.38 BF458 0 0.10 BD232 0.38 BF458 0 0.10 BD232 0.38 BF458 0.10 BD232 0.38 BF458 0 0.10 BD232 0.38 BF458 0.10 BD232 0.38 BF458 0 0.10 BD232 0.38 BF458 0.10 BD232 0.38 BP458 0.10 BD232 0.38 BP458 0.10 BD232 0.38 BP458 0.10 BD232 0.38 BD235 0.38 BP458 0.10 BD235 0.38 BP458 0.10 BD235 0.38 BD235 0.38 BP458 0.10 BD235 0.38 BP458 0.10 BD235 0.38 BP458 0.10 BD235 0.38 BD235 0.38 BP458 0.10 BD235 0.38 BD235	Section Sect	Ferguson 3V23/JVC HR7700 1.50 Ferguson 3V29/JVC HR7200 2.78 Ferguson 3V31/JVC HR7650 2.75 JVC HR3330/3600 2.75 Hitach VT11/33 2.75 Hitach VT1600 1.25 National Panasonic NV2000B National Panasonic NV2000B National Panasonic NV777	NV8500/8610/8520 3.75 Sanyo VTC5000 1.50 Sanyo VTC5500 1.78 Sanyo VTC5500 2.76 Sanyo VTC9300 3.75 Sanyo VTC9300 3.75 Sanyo VTC9300 3.50 Sharp 6300 3.50 Sharp 7300 3.50 Sharp 7300 3.50 Sharp 7300 3.50 Sharp 7300 3.50 Sony C6 2.75 Sony C7 3.50 Sony C7 3.50 Sony C7 3.50 Sony SL8000/8080 4.60 Toshiba 7540 3.50 Toshiba 7540 3.50	A SELECTION FROM OUR STOCK OF BRANDED VALVES A1714 24.50 ACS2PEN A1834 7.50 A1998 11.50 ACS PEN 4.50 ACS11 4.95 ACT12 59.78 A						

XX

PHONE 0474 560521 SPRINGHEAD ENTERPRISE PARK, SPRINGHEAD ROAD FAX NO.0474 333 762 GRAVESEND, KENT DA11 8HD

NUMBRISSO 2.28

NUMBRISSO 2.28 TB2-300
TB2-700
TB2-70 V236A/1K V236A/1K V236A/2 V246A/2 V246A/2 V246A/1K V241C/1K V241C/ R19 1.2.00
R1180 1 SU42 TB2-5/300 PCLES 0.25
PCLES 0.25 00E06-00
00V02-10
00V02-10
00V03-10
00V03-10
00V03-10
00V03-00
00V T86 ielectron 18.00 KT86 GEC 82.80 KT77 Gold lion 11.96 7.00 KT88 USA 10.96

Short Wave News for DX Listeners

by Frank A Baldwin

All titles in UTC, bold figures indicate the frequency in kHz

Now is the time for listening on and around the 60m band (4750 to 5060kHz) for those elusive signals emanating from the Spice Islands – Indonesia.

The prime times for Indonesian station reception are from 1515 to 1800 and 2200 to 2400.

Listed below are some of the Indonesian stations that I have logged here, except where stated, during the past two months.

RRI (Radio Republik Indonesia) located at Ujung Pandang in Sulawesi (Celebes) operates on 4719.3 from 0855 to 1605 or 1625 but sometimes from 2055 to 0030 on, or around, 4753. The power is 50kW.

On or around the frequency of 4753 with the power of 25kW, RRI Ujung Pandang is on the air from 2055 to 0030 but sometimes only from 0855 to 1605 or 1625. The actual frequency can vary from 4753.1 to 4753.5. This alternate channel working must be very confusing for the local populace!

Adjusting the receiver to 4774.8 may result in the signals of RRI Jakarta in Jawa (Java) being heard. Programa Nasional is timed from 2158 to 0100 and irregularly from 0958 to 171 with Programa Khusus being on the air from 0100 to 0200 on Sunday and from 0800 to 0958 (irregularly to 1500). The frequency can vary to 4774.5 on occasions.

All RRI transmitters are obliged by law to relay the Jakarta originated news bulletins every hour, on the hour, from 2300 to 0800 and from 1200 to 1700 inclusive. Newscasts are usually preceded by the interval signal, a distinctive repeated musical theme entitled Love Ambon, sometimes termed 'Song of the Coconut Islands'.

RRI Fakfak in Irian Jaya (West Irian) represents perhaps the greatest Indonesian DX achievement realistically possible on the 60m band. I have not heard it so far this season — or during the last one for that matter! The frequency varies from 4789.7 to 4791.1, the power being varied at will from 0.25 to 1kW. The schedule is from 2000 to 0100 (1kW), from 0100 to 0300

(0.5kW), from 0700 to 1400 (1kW) and from 1400 to 2000 (0.25kW). Around midnight would therefore appear to provide the best chance of logging RRI Fakfak for us DXers located in the UK.

RRI Ambon, Maluku (Moluccas), is reportedly now on 4845.2 (ex-4863.9) and parallel 3241.4. At 10kW, it is scheduled from 2000 or 2100 to 0015, from 0330 to 0600 and from around 0800 to 1400. This station is noted for frequently changing channels, and for this reason is rated as elusive.

RRI Palembang in Sumatera (Sumatra) is another Indonesian station not heard up to the time of writing, and is only rarely logged here in the UK. It operates on 4855.8 with a power of 10kW from 2200 to 0300 and from 0900 to 1600.

Another Irian Jaya transmitter is that located at Sorong. RRI Sorong has a power of 10kW and is active on, or around 4874.9 from 0800 to 1500 and from 2000 to 2200 but has been reported as being active from 2000 to 2200 on 4870 and is therefore thought to alternate these two channels. It has lately been reported by Asian DXers as being on the air at 1330 and 2000. This is another Indonesian station rarely heard here in the UK.

One that has been heard on many occasions during this present season is the 1kW RRI Bukittinggi located Sumatra. It transmits from 2300 to 2400, from 0800 to 1200 and from 1440 to 1715 but has also been reported as being on the air from 0000 to 0135. It has also been heard signing off at 2135, the schedule obviously varying to quite a degree. The frequency is also variable, from 4910.1 to 4911 in fact.

The frequency of 4927 is that of RRI Jambi in Sumatra. This 7.5kW transmitter operates from 2200 to 0100 (Sunday until 0700) and from 1000 to 1400. This one has been logged here during the first time period, and it is during these times that UK DXers have their best chance of logging the station.

Another Indonesian station recorded in the logbook during this present season is RRI Surakarta, in Java. When located, this one was found to be on a measured 4931.6kHz. It operates from 1100 to 1705, the power being 10kW.

RRI Banda Aceh in Sumatra on 4954.7 appears to operate irregularly from 2200 to 0100 (Sunday until 0500), regularly from 0500 to 0800 and from 1000 to 1600, 1700 or 1805 signoff. However, it alternates with the 3904.8kHz channel and irregularly is on both frequencies in parallel.

Another frequently heard Indonesian is RRI Yogyakarta in Java. At 20kW, it is on the air from 0930 to 1800 varying in frequency from 5045.8 to 5046.5kHz. Success with this one sometimes provides a good indication of possible Indonesian reception during that particular operating session.

The out of band channel of 5256.4 provides an opportunity of logging the signals from the 1kW RRI Sibolga in Sumatra. Heard on several occasions recently during our late afternoons in the current season, RRI Sibolga is scheduled from 0900 through to 1900 but has been reported as being on the air from 2230 to 2330.

Lastly, it is worth trying to log the signals of RRI Pekanbaru in Sumatra, on **5894**, during our afternoon period. At 1kW it operates from 0200 to 0830 and from around 1600 sign-on to close at 2200. During this season it has been heard here on several occasions but would seem to be irregular in operation.

ON THE AIR

We start with some recently heard African stations, but the salient feature of the month has been the logging of several Chinese regional transmitters which, together with reception of some Indonesian originated signals, has resulted in many entries in the logbook.

AFRICA

Benin

Cotonou on 4870 at 0545, chants in the African manner followed by a talk in vernacular. The Home Service in French and vernaculars is on this channel from 0500 to 0800 (Saturday and Sunday from

0600 to 2300), from 1100 to 1400 and from 1600 to 2300 with a power of 30kW. An English news bulletin is broadcast irregularly around 2000.

Cameroon

Garoua on **5010** at 2004, OM with a talk in vernacular. Radio Garoua transmits the Home Service in French and vernaculars from 0425 to 0805 and from 1630 to 2315 but does relay the Yaounde newscasts in English timed at 0530, 1800 and at 2100. The power is 100kW.

Chad

Radio Mondou on a measured 5287.1 at 0538, ann and songs in vernacular. This station was also heard some days later on 5286.9 at 0457 when it opened with the National Anthem, a choral song, 'Bonjour Madame' then a news bulletin in French. Radio Mondou operates the Home Service in French and vernaculars from 0500 to 0800 and from 1400 to 1830, the frequency sometimes varying to 5290.1. The power is 5kW and the best opportunity of logging this African station is from 0500 to 0530.

Kenya

The Voice of Kenya, Nairobi, on 4934 at 0300, OM with the station identification followed by a newscast in English. The General Service in English is radiated from 0200 (Sunday from 0230) to 0630 and from 1300 to 2010 (Saturday and Sunday until 2110). The power is unknown.

Nigeria

Kaduna on 4770 at 0511, OM with a news bulletin in English. Also heard a few days later at 0432, OM with the station identification, the date (Islamic Year) followed by a religious talk in English. The Home Service 2 in vernaculars and English is carried on this channel, timed from 0430 (sometimes from 0530) to 2305, the power being 50kW.

Senegal

Dakar on 4890 at 0547, pop music and songs, announcements in French. The National Service in French and vernaculars from Dakar is around this frequency, varying a few kHz on occasions, from 0600 (Sunday from 0700) to 0830 and from 1515 to 2400. The power is 100kW.

SOUTH AMERICA

Colombia

Radio Caracol, Bogota, on 4755 at 0240, OM with the local news, the various place names preceding items but mostly about events in Bogota, this being followed by the station identification, all in Spanish. At 10kW, Radio Caracol on this frequency works around the clock.

Guatemala

Radio Tezulutlan, Coban, on **4835** at 0120, folk music and songs in Spanish then a talk in Quechua, a few days later being heard at 0017 when radiating some marimba music, a talk in Quechua, followed by some more marimba music, then OM with the station identification in Spanish. This Guatemalan station is on the air in Quechua and Spanish from 1100 or sometimes 1200 to 1830 and from 2100 to around 0230, the power being 1kW.

Venezuela

Radio Mundial, Caracas, on 5049.9 at 0558, Latin American dance music then OM with the station identification in Spanish. Also heard as late as 0648 when radiating a programme of local pops ending with the station identification in Spanish. The schedule is unknown at the time of writing.

ASIA

China

Voice of the Strait, Fuzhou, on **3300** at 1516, YL with a talk in Chinese. The schedule, as far as known, is from 1120 to 1625 with a power of 10kW.

Jilin PBS on 3310 at 2216, YL with a talk in Chinese. This one is difficult to receive owing to co-channel utility interference for much of the transmission period. Just occasionally, however, the channel is clear, this providing an opportunity to hear signals from the transmitter location at Changchun, The Home Service in Chinese is on the channel from 2050 to 0630 and from 0820 to 1505 with an English language lesson timed from 1340 to 1410. The power is 10kW.

CPBS Beijing on 4250 at 2233, an English language lesson ending with 'Goodbye

everyone', an announcement in Chinese, six pips and then the station identification in Chinese at 2300. The Home Service 2 in Chinese, except for the English language lesson, is from 2058 to 2330 and from 1100 to 1600, the power being 50kW.

Heilongjiang PBS, Harbin, on **4840** at 2154, Chinese songs and music, five pips at 2200, the station identification and a newscast. The Home Service 1 in Chinese on this frequency is timed from 2050 to 0610 and from 0855 to a closing between 1200 and 1500. The power is 50kW.

Hunan PBS, Changsha, on 4990 at 1507, YL with songs in Chinese, some orchestral music followed by announcements. The Home Service 1 in Chinese is scheduled here from 2100 to 0100, from 0320 to 0515 and from 0920 to 1610 which includes an English language lesson from 1330 to 1400. The power is 10kW.

India

AIR Lucknow on 3205 at 1517, YL with a talk in vernacular, also heard in parallel on 3235 and 3355. Lucknow is on the air from 0025 to 0215 and from 1100 to 1741 with the news in English timed at 1530 and 1730: The power is 10kW.

AIR Gahauti on 3375 at 1525, YL with a talk in vernacular, also heard in parallel as above and additionally on 3905 and 4800. Gahauti operates from 0025 to 0145 and from 1230 to 1741 and features an English newscast at 1530. The power is 10kW.

Mongolia

Ulgii, Bayan-Ulgii Province, on 4750 at 0140, Mongolian songs and mandolin music, YL with announcements. The Home Service 1 is carried on this channel from 2200 to 1600, the schedule including relays of the Moscow Foreign Service in Mongolian from 0600 to 0630, from 0930 to 1000 and from 1200 to 1245, in Russian (Tuesday and Friday only) from 1130 to 1200 and in Kazakh from 1330 to 1500. The power is 12kW.

Nepai

Kathmandu on **3230** at 1511, local style music with songs in Nepali, also heard in parallel on **5005**. The Home Service in Nepali is scheduled from 0015 to 0445, from 0715 to 1015 and from 1145 to 1715 with English news bulletins at 0215 and 1415. The power is 100kW.

Pakistan

Islamabad on 4780 at 1458, songs and music in the local manner, OM with the station identification, three pips at 1500 then a newscast with several mentions of Ms Bhutto, all in Urdu, this being a relay of the Peshewar Home Service timed from 1300 to 1600. The power is 100kW.

Azad Kashmir, on 4790 at 1505, OM with an Urdu newscast in parallel with the above Islamabad transmission. Azad Kashmir radiates the Home Service in Urdu and Kashmir from 1145 to 1804, this schedule including a relay of the Radio Pakistan English newscast timed from 1600 to 1610. The power is 100kW.

Azad Kashmir was also heard on 4980 at 0056, a talk with several mentions of Pakistan, OM with the station identification at 0100 followed by a news bulletin, all in Urdu. Azad Kashmir on this rarely heard channel operates the Home Service in Urdu and Kashmiri from 0045 to 0430 at 100kW.

SOUTH EAST ASIA

Indonesia

RRI Padang, Sumatra, on 4002.7 at 1536, OM with a talk in Indonesian. At 10kW, Padang is on the air from 2200 to 0100 and again from 0900 to 1600.

RRI Surakarta, Java, on 4931.6 at 1528, songs and kronchong music. The schedule is from 1000, 1100 or 1330 to 1705 with a power of 10kW.

RRI Sibolga, Sumatra, on 5256.3 at 1530, Love Ambon interval signal, OM with the announcement 'warta berita' (news) and many mentions of Indonesia, this being followed by a choral song, all in Indonesian. Sibolga is on the air from 0900 to 1900 with a power of 1kW.

North Korea

Shinuiju, North Pyongyang Province, on 3919.6 at 2344, sombre orchestral music, OM with a talk in Korean, some songs and then an announcement. The Home Service 1 schedule is from 1958 to 1800 which includes regional originated programmes from 2230 to 2300, 0430 to 0520 and from 1110 to 1800. The power is 10kW.

Malaysia

Kuala Lumpur on 4845 at 1449, OM and YL with a duet, OM with a talk in Tamil, choral rendition of the National Anthem and off at 1500. The power is 50kW and the schedule of this Tamil Service is from 2100 to 0100 (Saturday until 0300, Sunday until 1500), from 0200 to 0300, from 0515 to 0600 (Saturday to 1500) and from 0700 to 1500 with newscasts in Bahasa Malaysia timed at 2230 and 1230. The power is 50kW.

Sri Lanka

Colombo on 4870 at 0019, religious chants in Sinhala, drums, OM with a talk then some orchestral music. This transmitter was also logged at 1556 on a later occasion, OM with a song, some announcements, the station identification at 1600 followed by some promotions in Sinhala. On this frequency Colombo irregularly transmits the Commercial Service in Sinhala from 0000 to 0230 and from 1030 to 1730. An Educational Service in English is radiated from 0235 to 0628. The power is 10kW.

NOW HEAR THESE

Bukuvu, Zaire, on 4843.7 at 0346, YL with some announcements, African xylophone music, OM with announcements and a talk, all in French. Recently reactivated after an absence of just over a year, the present schedule of the 4kW Bukuvu is unknown at the time of writing.

Parakou, Benin, on **5025** at 0553, OM with a talk in French. This 20kW transmitter operates irregularly from 0500 to 0800 (Saturday and Sunday from 0600 to 2300), from 1100 to 1400 and from 1600 to 2300. The power is 20kW.

NOW LOG THESE

ABC Brisbane on 4920 at 1928, OM with English announcements amid a programme of recorded Country and Western songs and music. At 10kW, Brisbane operates around the clock.

Radio Kek'chi, Las Casas, Guatemala, on 4844.4 at 0150, OMs with a talk in Kek'chi, orchestral music. some announcements and the station identification at 0200 then off without the National Anthem at 0203. This station reportedly opens between 1030 and 1200 and closes at 1250, opens again at 0000 and closes at 0230, which differs from the sign-off time observed here. The languages used are Kek'chi, a local vernacular and Spanish.



AMATEUR RADIO WORLD

Compiled by Arthur C Gee G2UK

Morse code

The BBC's Radio 4 programme 'Today' recently carried a piece on the future of Morse code, basing their commentary on the fact that Portishead Radio, which handles much of the long distance marine traffic, was phasing out the use of Morse code in favour of computer data systems for message handling. There would, they suggested, be few marine radio operators in the future who could handle such traffic via the old, long established Morse code.

One cannot argue against the introduction of the new systems of communication, which are faster and often more efficient than the old Morse code. However, as the BBC's commentator remarked, there are still times when Morse code has its uses, for example, for long distance, lone sailors, such as Chay Blyth and Clare Francis, and sailors whose small craft would be quite unsuitable for more sophisticated equipment.

From our point of view, it seems unlikely that Morse will cease to play a very useful part in amateur radio communications. There are so many occasions where Morse is the best mode to use. In a survey recently carried out by the RSGB on the current feeling amongst their membership about matters relating to the future of amateur radio, the majority of members answering the consultative questionnaire regarded CW as a necessary requirement for the amateur radio transmitting licence. They also pointed out that 'many young people particularly enjoy the fun and experience of learning Morse code'. I firmly believe in this view. The beginner will be much more capable of building or acquiring Morse code transmitters, both technically and financially. Then there are the specialist interests such as EME, meteor scatter and DX working where very weak signals are the order of the day.

Even if Morse code is ultimately erased as a requirement for full amateur radio transmitting licences, it will be worthwhile for the radio amateur who wants to get the best out of his hobby, to learn to use CW properly. There is nothing so enjoyable as being able to 'converse' in CW. Fluency in this type of Morse gives as much pleasure as being able to speak a foreign language.

'Glasnost' for amateur radio

Some months ago we mentioned in these columns a 'Space Future Forum' held in Moscow. It was sponsored by the Space Research Institute of the USSR and was timed to coincide with the thirtieth anniversary of the launch of the first artificial earth satellite **Sputnik.** AMSAT was invited to participate at this meeting and took the opportunity of exploring the possibility of future cooperation on amateur satellite projects between American, European and Soviet teams.

The meetings were very useful, took place in a friendly atmosphere and, it was felt, augered well for cooperation between Soviet and American radio amateurs.

It seems that 'Glasnost' is having an effect on the amateur radio scene. Tony Smith G4FAI, in his feature 'Morse Report' in the September 1988 issue of our sister journal Amateur Radio, commented on the new-found freedom of Russian amateurs to QSL direct: 'Like everyone else, I know that QSLs with USSR stations must be sent via Box 88 Moscow. Imagine my surprise, therefore, when a UB5 recently sent "QSL DIRECT" to me. Thinking it was a mistake, I replied "QSL VIA BURO"? Back he came with "NO. QSL DIRECT, MY ADDRESS IS ... PSE UR ADDRESS"? I sent my card straight away, expecting that if I got one back at all it would be via Box 88. Amazingly, and by return, I received direct, a QSL, a calendar, two postcards and a car windscreen sticker, the latter, of course, in Russian . . . Is this the new order of things? Has anyone else had the same experience?'

Yes, I have just had a similar experience. I received a QSL card from a Russian SWL, reporting a satellite QSO he had heard me having with a Russian station on the satellite RS11. His letter contained a QSL card and one from the station I had worked. It seems they must have been friends or at least known each other. The letter also contained two self-addressed labels, on one of which was written in English 'I am a collector of stamps'. So things are certainly changing!

There have been reports from short wave listeners that many of the jamming stations operated by the USSR have disappeared during the past few months.

This has been welcomed as it is now possible to hear some of the more choice DX stations which have hitherto been almost completely blocked out by these jammers. Furthermore, it is reported that President Gorbachev specifically mentioned in this New Year's message that he hoped more Soviet and British people would get to know each other, and that wireless jamming of each other's SW broadcasts would cease.

Amateur radio from MIR

Amateur radio is now well established on the Russian spacecraft MIR. The first amateur radio activities from MIR took place last November, when the astronauts Manarov and Titov made a fourhour spacewalk to repair the Dutch-British telescope mounted outside the spacecraft. This they did successfully, at the same time fixing a quarter-wave antenna for 2m on the outside of MIR. This was for use with a 2m amateur bands transceiver which had earlier been installed in MIR. Manarov had had no experience of making amateur radio QSOs, so to begin with he limited his activities to the times when MIR was over the USSR, so amateur stations in Moscow could help him if necessary. Since then he has been making QSOs with amateur radio stations throughout the world. Some language difficulties have been experienced as no one on the spacecraft at that time spoke English. However, a change of crew towards the end of the year resulted in an English speaking astronaut joining the crew, and since then amateur radio QSOs have been much more frequent.

A number of different frequencies are being used in the band 145.500 to 145.600MHz using FM. The callsigns being used are in the series U2MIR through to U0MIR. QSL cards and reports can be sent to: B Stepanov, UW3AX, POB 679, Moscow 107207, Moscow, USSR.

MIR interview

Whilst there are reports of successful amateur radio contacts with MIR from around the world, few have been confirmed from British amateurs at the time of writing. However, I received a very interesting letter from my daughter in Hamilton, Canada, saying that they had heard an excellent programme on their broadcast radio of a QSO made by a

Canadian amateur with MIR. She writes: 'I heard a fascinating interview on the radio some weeks ago about a Canadian (Albertian) radio amateur who had managed to contact the Russians in that satellite that's been circling the earth for a year. He had taped some of the call and it was so interesting to hear them talk together. It was after midnight when they made contact - his English was not very good but they had a good conversation. The Canadian amateur said he did not want to hog the airwayes and let others talk as well. There was only an eightminute time span before his signal got too weak - but it was all very exciting. Was wondering if anyone in Britain had managed to speak to him'?

Ward Hunt Island expedition

Last month we gave some preliminary details of the forthcoming expedition by Sir Ranulph Fiennes to the North Pole. More details are now available about this, the third expedition to the North Pole for an 'unsupported' journey to the geographical North Pole. The intention of the expedition is for two people pulling sledges without any mechanical support, to make the journey on foot as did earlier explorers. No help from aircraft or other mechanical aids will be provided. The expedition will start from Ward Hunt Island in the north-west territories of Canada and will travel 450 miles in temperatures averaging -45° Celcius.

Previous attempts have had to be called off because of the weather and dreadful travelling conditions. The ground is not flat and smooth as might be expected from our experience of heavy snow, but is rough ice with pressure ridges over which sledging is at times almost impossible. Lawrence Howell GM4DMA and his wife Morag GM1ILL joined the last expedition as radio operators and they will be going this time to carry out radio observations and scientific experiments.

Base camp

The base camp consists of a canvas hut about 15ft by 10ft. The Howells' tasks will include maintaining a round-the-clock radio watch for the sledging party and carrying out a number of scientific observations including providing meteorological data for the World Meteorological Organisation, some ice core drilling sampling and investigating the local flora and fauna. They will carry out propagation experiments on 50 and 144MHz and satellite communication using the Russian amateur radio satellite RS11. The very high geographic and magnetic latitudes will add an interesting dimension to these observations.

They expect to arrive at Ward Hunt Island on 3 March. Listeners should look their signals on 50.110 and 144.123MHz and on 14.345MHz in the 20m band. Callsigns to be used are GM4DMA/VE8 and GM1ILL/VE8.

П

П

П

П

П

П

П

П

□ = V0X75

□ • CTX900

■ D8X900

= XML900

☐ = TLX700

□ • ATR2

UoSAT-2

UoSAT-2 is five years old on 1 March. It was launched by NASA as a 'piggy-back' secondary payload accompanying the spacecraft LANDSAT-5 into a 700km, polar, sun-synchronous orbit on 1 March 1984. The spacecraft had been built within a very short period of six months by the UoSAT Spacecraft Engineering Research Unit at the University of Surrey. Throughout its five-year operation in a low-earth orbit, UoSAT-2 has supported many wide-ranging experiments, among the most recent being communications with members of the Transpolar Skiing Expedition using the digitalker.

UoSAT-2 is tracked by thousands of radio amateurs, school children, students and amateur scientists world-wide in addition to numerous professional establishments. The spacecraft has provided a wealth of information on costeffective spacecraft-engineering techniques, whilst also stimulating a great interest in the direct use of satellites in space education.

The University of Surrey has signed an agreement with Arianespace for the launch of two more similar satellites into an 800km, polar, sun-synchronous orbit on the Ariane launcher which will be launching the SPOT-2 primary payload during the coming year. Progress on building these two satellites at Kovrou, French Guyana, is progressing satisfac-

SATELLITE TV RECEIVING EQUIPMENT

DRAKE ESR3240 RECEIVER 950-1750MHz. Less than 7db threshold. Rotary switch channel tuning.....£199.00 Chaparral KU Polarotor£49.00

SPECIAL OFFER PRICE All three above items @ £295.00

Dish Spinnings 60cm RAW..... £18.30 90cm RAW £27.45 1.2M RAW......£48.10

80cm RAW..... £21.55 1.0M RAW.....£40.05 1.5M RAW..... £70.25 1.8M RAW.....£92.25 2.3M PTD £172.96

KU Band from £58.00 C Band from...... £76.50

Actuator Arms 12in, Pot type **£90.35** E/W Remote control

C Band from...... £24.40 Positioner

KU Band from £23.25

Feed horns

18in, Pot type **£95.75** Carriage and VAT to be added to all prices

.....£82.80

World Salellite Almanac - contains over 650 pages with full details on satellites, footprints, charts, tables, etc. Price: £15.00 +carriage The World of Satellite TV - over 200 pages on everything you need to know about

selecting, installing, operating and maintaining your satellite earth station. Price: £9.95 +carriage

HARRISON ELECTRONICS

Century Way, March, Cambs PE15 8QW Tel: (0354) 51289

PROFESSIONAL EQUIPMENT KITS

- MTX

Micro-ministure VHF transmitter. The smallest kit on the market, measuri incredible 17mm x 17mm including on-board mic. Super sensitive, tuneable over FM band, 6V operation with range up to 1000m........................ **= VT500**

Voice-activated transmitter. Variable sensitivity trigger level switch transmitter on when sounds are detected. Stays on for time delay variab between 1-20 sec. Fully tuneable output covers all FM band. Very sensitive ar

Sub-carrier acrambled transmitter. Audio is double modulated providing very secure transmissions. Any unauthorised listener will not be able to demodulate signal without DSX800 becoder unit. Variable modulation on-board. Full tuneable output covering FM band. 9V operation, range up to 1000m. Measures 30mm x 60mm.

Micro size telephone recording unit. Connects onto line at any point and connects into ANY normal casester recorder, standard or micro having MiC and REM sockets. Requires no batteries. Switches recorder on silently when phone is used for incoming or outgoing cals, switches off when phone replaced. Clearly records both sides of convensations. Undetectable by phone users.

RF Bug Detector/Locator. Wide band input circuitry detects presence of RF field and triggers flashing LEO and piezo bleeper. Variable censitivity enables source of transmission to be pinpointed to within 6 inches. Max sensitivity with detect MTX or similar transmitter at around 15-20 feet. 9V operation. Measures Stimm x 55mm; x 55mm

All kits come fully documented with concise assembly and setting-up instructions, high quality fibreglass PCB and all components necessary to complete the module. All prices are inclusive but please add £1.80 to cover P&P. Orders over £50.00 post free. Please state requirements clearly and enclose chaque or PC to cover.

Phone orders on ACCESS or AMEX accepted, Tel: 0827 714478 NOTE: It is illegal to operate a transmitter in the UK without a licence Send 9x4 SAE for full catalogue of these and other surveillance kits

SUMA DESIGNS (Dopt. REN), THE WORKSHOPS, 95 MAIN ROAD BAXTERLEY, IN ATHERSTONE, WARKS CV9 2LE, TEL: 0027 714476





П

 \Box

 \Box

П

 \Box

 \Box

П

OCOM

IC-725 Budget HF



- General Coverage Receiver
- 105dB Dynamic Range
- 100W Output

- DDS System
- 26 Memories
- Scanning
- CI-V Computer Control
- Semi Break-in

The new ICOM IC-725 budget H.F has been produced due to the demand for a simple, high specification transceiver. Despite the limited features, compared to more expensive equipment this set retains a superior level of technical performance necessary to operate on the H.F. bands today.

Additional features include Noise Blanker, Pre-amp, Attenuator, AGC and RIT. The DDS Sytem (Direct Digital Synthesizer) ensures fast Tx/Rx switching times, ideal for Data Communications. An A.T.U. controller is built

into the IC-725 for use with the AH-3 H.F. Automatic Antenna Tuner for mobile or base station operation.

Accessory options available are the PS-55 20A P.S.U., AH-3 Auto Antenna Tuner, UI-7 AM Tx. FM Tx/Rx Unit, FL-100 500Hz CW Filter, FL-101 250Hz CW Narrow Filter and SP-7 External Loudspeaker.

For more information on the IC-725 budget H.F. and other ICOM amateur equipment contact your nearest authorised ICOM dealer or phone us direct.

Icom (UK) Ltd.

Dept REW, Sea Street, Herne Bay, Kent CT6 8LD. Tel: 0227 363859. 24 Hour.

Count on us!



IC-575, 28/50MHz **Dual band** multimode.

The ICOM IC-575 base station has been developed to meet the demand for advanced communications for the recently acquired 6m band. Similar in appearance to the IC-275/475 2m and 70cm base stations, the beauty of this new transceiver from ICOM is that it gives you the best of both worlds, 6 & 10m in one compact unit. The IC-575 covers 28-30Mhz and 50-54Mhz.

Operating modes are SSB, CW, AM & FM. Power output is 10 watts (AM 4 watts) with a front panel control to reduce output for QRP operations. A pass band tuning circuit narrows the I.F. passband width, eliminating signal in the passband. A built-in notch filter eliminates beat signals with sharp attenuation characteristics.

Some PLL systems have difficulty meeting the lockup time demands placed on them by new data communications. This is why ICOM developed the DDS (Direct Digital Synthesizer) method. With a lockup time of just 5msec the DDS method allows the IC-575 to handle data communications such as packet or AMTOR. 99 programmable memories can store frequency, mode, offset frequency and direction. A total of four scanning functions for easy access to a wide range of frequencies, memory scan, programmed scan, selected mode memory scan and lock out scan. The IC-575 has an internal A.C. power supply, but can also be used on 13.8v DC for mobile or portable operation.

Optional accessories available are the UT36 voice synthesizer, the IC-FL83 CW narrow filter, SM7 external loudspeaker, HP2 communication headphones and SM8/SM10 desk microphones. Other transceivers available in this range are: IC-275E 2m multimode 25w, IC-275H 2m multimode 100w, IC-475E 70cm multimode 25w, IC-475H 70cm multimode 75w.

IC-505, 50Mhz Transceiver

The IC-505 is a 6mtr BAND SSB, CW, FM (Optional) transceiver. It can be used as a portable or like other transceivers of this type as a base station unit. When used with an external 13.8v power supply the 505 gives 10 watts RF

output, 3 watts or 0.5 watts on low power is available when using internal batteries. Other features include 5 memories with memory scan, program band scan, dual VFO's with split operation.

The easy-to-read LCD readout includes frequency, memory scan and call modes. Full metering of battery condition signal strength and power output is provided. When fitted with the optional EX248 FM unit the IC-505 offers 50MHz operation at an affordable price.

Helpline: Telephone us free-of-charge on <u>0800 521145</u>, Mon-Fri 09.00-13.00 and 14.00-17.30. This service is strictly for obtaining information about or ordering Icom equipment. We regret this cannot be used by dealers or for repair enquiries and parts orders, thank you.


Datapost: Despatch on same day whenever possible. Access & Barclaycard: Telephone orders taken by our mail order dept, instant credit & interest-free H.P.











Andy Emmerson G8PTH puts you in the picture

Unique airing for ATV on satellite

This year's ATV coverage of the Pasadena Rose Parade was uplinked to Galaxy 2 transponder 5! OK, I'll explain...

The Rose Parade is one of the USA's largest pageants, a bit like the Lord Mayor's Procession in London. For several years ATVers have provided video cameras along the route plus motorcycle mobile and even helicopter cameras, all linked back to 'movements control' to assist the police and ambulance services during this three-hour event. It's like a giant Raynet exercise, only with live video as well. It's a superb public service event and gains amateur radio a lot of favourable mentions.

This year, however, the video went out on a commercial satellite, so that anyone with a home TVRO could watch the proceedings! This was broadcast for two hours between 0800 and 1000hrs PST on Monday 2 January. The idea to uplink the video coverage came from Dave Steinfeld WA6ZVE, who works for Hughes. He wanted to do something that was unique and also portray ATV to the public in a favourable light; fortunately he was able to buy some unwanted satellite time from his company at a token cost (\$150 an hour).

The video was live and raw, just as it was put out by the portable repeaters (built by Ernie Williams WB6BAP) to the receivers at the Tournament of the Roses command centre, parade starting line and law enforcement headquarters. Inputs on 434.0MHz from at least six portable and fixed ATV stations along the parade route went out on 1265.0MHz and 10.28GHz to the respective communications centres. Tom W6ORG was up in his Enstrom helicopter to give a birdseye view of any incident back to ground to augment the ground-level signals. The 2m audio used to direct video transmissions was also repeated on the output sound subcarrier.

The resultant signal was then relayed on 10GHz to the satellite earth station for uplinking and was also transmitted on the K6KMN ATV repeater on 1241.5MHz (at an altitude of 6,000 feet on Mount Wilson). Wow!

New 70cm bandplan

Interference between established TV amateurs and the growing band of packet radio operators in Germany has reached chaotic proportions, and the situation in the Netherlands is not much better. Accordingly a new bandplan has been proposed by the German and Swiss ATV clubs which should alleviate the problem.

This is what they are proposing:

- 1. ATV vision carrier to be shifted to 434.100MHz.
- 2. ATV sound carrier thus becomes 439.600MHz.
- 3. This leaves room for twelve duplex digipeater inputs above the ATV sound carrier, viz from 439.675 (DD1) to 439.975MHz (DD12).
- 4. With a 9MHz shift, this gives digipeater outputs on 430.675 (DD1) to 430.975MHz (DD12).
- 5. Simplex digipeaters should use from 430.600 (D1) to 430.650MHz (D3).
- 6. Individual packet radio traffic should use only the bands from 438.025-438.175MHz and 433.625-433.775MHz, avoiding interference with ATV traffic.

Shifting the ATV vision carrier 150kHz lower may cause some occupancy of the upper part of the beacon band due to the lower vestigial sideband, but this should be minimal. Though not perfect, this bandplan should achieve the best compromise between the various modes on 70cm and the minimum QRM. Note that ATVers in Germany virtually all put out sound on the 5.5MHz sound carrier and (try to) filter out one sideband. We seem to have more flexibility here as well as no PR interference, since thankfully (for us at least) the Ministry of Defence has effectively banned digipeater operation on 70cm. We should be grateful for small mercies ...

Dragon computer

A little while ago I was trying to get hold of the circuit diagram for this computer, which is still used in many ham shacks. In case you too can make use of this, you can get one for the princely sum of £1.00 from Mike Stott, 10 Mellor Close, Prescot, Merseyside L35 1RL. Mike runs NDUG, the National Dragon User Group, which provides a lot of support for users of this well-made machine.

Computer-video Ilnks

Many people have the dream of using their computer to produce attractive graphics, captions and titles to transmit over the air or to graft on to their video films. In the past I have covered captioning programs and ideas for genlocking in this column, but there is a new generation of computers which I haven't mentioned.

Most variants of the IBM PC (and its clones) are a dead loss, since they use a 60 or 70Hz frame refresh rate and you will never get a PAL VCR to lock-up to that. The Atari ST and Amiga computers seem to offer more hope, so the next few words are devoted to these machines.

If you intend to superimpose computer graphics on existing video signals you need to be able to 'genlock' or slave the

computer to the other video signal – or vice versa. Normal home video cameras cannot be slaved or locked to an external video source, so that means you must get the computer to accept external control signals. This of course is easier said than done and not the province of the rank amateur.

The choice between the Amiga and the ST is a difficult one, simplified for many people by the £100.00 price difference between the basic models. Apparently Amigas have been used to generate graphics on both BBC2 and Channel Four, on shows such as Network 7, Def II and The Chart Show. There is a superb video graphics software package for the Amiga called VideoStudio, costing £79.95 but apparently worth every penny. Details from Probe Marketing on (0621) 783504. On the hardware side, I understand there is an official genlock version of the Amiga but it is rather expensive, and a lower-cost add-on device would be a more attractive course. The 'Minigen', from Applied Systems and Peripherals on (0724) 280222, is said to be the lowest cost genlock unit for the Amiga; it costs £115.00 and simply plugs into the back of the computer. I saw a review of this gadget in the issue dated 15 December of Popular Computing Weekly, and the author seemed reasonably satisfied with it, if not ecstatic.

For the ST the picture is less clear; I have heard rumours of genlock units but most of these seem to be vapourware. The only name which has appeared in print is the unit made by Rendale and sold by SCC Mail Order, 29 Crowtree Road, Sunderland SR1 3JU (091-565 5756). This may be vapourware as well, since a request for information brought no response. If any of you have firm details please write in and tell me, because I have had several requests for information on this subject. Not having either of these computers I am not as well-informed as I'd like to be.

Letter from America

W1REQ of the IVCA writes not to say thanks for the mention but that his address is 101 Oenoke Lane, New Canaan, Conn 06840 (not number 99 as I accidentally stated in the November article). Apparently sending mail to number 99 causes problems, so perhaps he doesn't get on with his neighbours!

X-band enquiry

Are you on 10GHz ATV? I shall be featuring this up-and-coming mode in a future article and I'd like to compile a register of who's already active on the band. Please drop me a line – thanks!




On-air news

A detailed letter from Terry HC62/UK845 at Hersham starts us off. He writes, 'the usual Christmas day morning Essex-Middlesex-Surrey network took place and was, I am sure, enjoyed by all of the stations who participated. It is good to know that there is a great number of stations "out there", but regretfully they are infrequent users of the 934.

'The old year went out and 1989 started with good working conditions on New Year's Eve and Day. My contacts included UK476/CL117, Phyl at Ventnor, Isle of Wight (110km). Brian (believed to be SH07) at Gosport, Hampshire, was heard prior to my break call. No Phyl, I was not mobile on the Isle of Wight but speaking from Walton-on-Thames! Ralph GR587 and Ken ID01 were logged in Biggleswade, Bedfordshire (100km), also Dory DT01 in March, Cambridgeshire and Fred KS04 at Peterborough (120km)'.

Terry continues, 'it was interesting to learn at the DTI meeting on 5 December 1988, at Waterloo Bridge House, that it costs the DTI £450,000 a year to have the Post Office collect licence fees for them; so I anticipate licences will be renewable at Chesterfield. Nice to learn too that 934 is "a well-balanced frequency", but even so, they were not able to make a commitment as to antenna relaxation. Pleased to hear, however, that apart from the withdrawal of specification MPT 1321, it was accepted that the useful life of our transceivers could extend to twenty years.



'Would you please be good enough to mention in your column that subscriptions to the 934MHz Club are due in April for 1989/90?'

Consider it done, Terry, and many thanks for such an informative letter. We could do with more news of this kind. And if our sets have another twenty years of life in them, will I still be writing this column in twenty years' time? It already feels as if I have been writing it for twenty years!

Here and there

From the frozen north came Christmas greetings, courtesy of Stevie and the Black Diamond Circle. She says, 'please give our best 73s to a// radio enthusiasts'. I am delighted to do so, and hope our 934 readers manage a few contacts up to Yorkshire where most of the Black Diamond folk reside. The mild weather at the time of writing was certainly helping DX contacts.


902MHz

From time to time, I have mentioned the 902MHz band in the USA which is so similar to our own. More commercial equipment is now appearing for the 33cm band. In the 73 Amateur Radio magazine, Pete Putman KT2B recently reviewed products by VHF Communications and SSB Electronics. The former offering is a 902MHz transceiver and attenuator/post-amp board which bolts on to a 2m rig to give full transmit and receive facilities on 902MHz. Power output is 2W which is adequate for QRP contacts, or can be used to drive a 'blue brick' amplifier gain block to 20W output. Since the unit is linear, SSB and CW can be used as well as the 'normal' FM mode. The price is \$348.00.

Whereas the former products are PCBs which are ready to put inside the cabinet of your choice, the SSB Electronics linear transverter LT-33S is a fully finished unit in a smart instrument case and comes complete with panel lights and power meter. Output is in excess of 20W. KT2B used it with a 33-element loop yagi to achieve several DX contacts (distance not specified). Send me a self addressed envelope if you want any further information on these products.

Blast from the past

No more news this month (why didn't you send some?), but stand-by next month for a round-up of some classic products from the past.



Round the clock

It is possible to DX on the medium wave band twenty-four hours a day (provided you don't need to sleep) but the band has two distinctly different 'personalities' according to the time of day. During daylight hours MW radio signals are absorbed in the lower layers of the ionosphere and only ground-wave signals propagate; these signals radiate away from the transmitter rather like ripples in a pond and allow reception at distances up to about 500km. Daytime is a good time to listen for low-power local radio stations in the UK, since very few

distant signals are audible and therefore interference is at a minimum.

At night the ionosphere tends to reflect, rather than absorb, MW signals and thus energy radiated upwards from a transmitter is reflected back down to earth at some point far away from the transmitter. It is quite possible for night-time signals to undergo multiple hops with alternate reflections occurring in the ionosphere and off the earth's surface. This mechanism allows reception to take place many thousands of kilometres away from a transmitter. For example, Radio Globo (1220kHz) in Rio

de Janeiro, Brazil, is regularly heard in the UK, its signal having to cross 9500km of ocean on the way. You will, of course, notice that night-time sky-wave propagation fills your radio dial with hundreds of powerful European signals, so how is it possible to hear the weak DX signals?

Over the years, international broadcasting organisations have agreed a bandplan arrangement on the MW band which entails all stations in one area operating on fixed frequency channels. This has been arranged to maximise the number of broadcasters who can operate and to minimise the degree of interference affecting the listener. Fortunately for the DXer, international agreement is not perfect and as a result different MW bandplans are operated in different continents; most European, African and Asian stations use channels that are exact multiples of 9kHz, whereas in the Americas channels are assigned as multiples of 10kHz. This means that by tuning between the European broadcasters, reception of transatlantic stations becomes possible. For example: 1008kHz (112 × 9kHz) - NOS Hilversum, Holland: 1010kHz (101 × 10kHz) - WINS New York, USA; 1017kHz (113 × 9kHz) - SWF Baden Baden, Germany,

This particular example also illustrates the value of knowing a station's timetable. Although reception of WINS is technically possible as soon as a path of darkness exists between New York and the UK, NOS is a pretty powerful signal

and will cause interference. However, the Dutch station signs off for the night at the unusually early time of 2100 or 2200hrs (GMT) and, knowing this, it is possible to tune a virtually interference-free signal from WINS before midnight. If you've yet to hear your first American station, WINS is a pretty good bet; try any time after 2300 and listen for an allnews/talk station with the slogan 'Give us twenty minutes and we'll give you the world'.

Out of town stations

Amongst the North American stations heard fairly regularly by DXers in the UK and Europe, are several 50kW clear channel stations on the eastern seaboard of the USA. For the listener trying to catch as many stations from different states, there can be some confusion.

The Federal Communications Commission always defines a particular city or town as a station's authorised city of licence, but this does not define the physical location of the transmitter and antennas. To illustrate this point let's take a closer look at New York City stations in the table (bottom right).

As you'll notice, several of these stations are in fact located in New Jersey which, normally, is not one of the easiest states to log and verify if one goes by listings of stations and their city of licence. In addition, the easiest station to log from Philadelphia, WCAU 1210kHz, is not in fact located in Pennsylvania at all, since its transmitter facility is located at Moorestown in New Jersey. There are, of course, many other examples of this sort of anomaly throughout the world (including here in the UK) and unless the DXer has accurate information to hand, it is common practice to use the city of licence as the guide to a station's location.

World Radio TV Handbook

Undoubtedly the most vital reference book for any DX shack (for either the MW or the SW listener) is the World Radio TV Handbook published by Billboard. You might still find the 1988 edition in the shops but at the time of writing, the new 1989 version is just being printed to be ready for distribution from February onwards. This year, as for the previous two, the cover price is £17.95 in the UK. The 1989 edition includes the following features: WRTH Radio Industry Awards, a review of radio-related computer software, a separate section called 'Listen to the World', satellite TV, MW in Asia and the regular equipment test-bench. This year much of the publication has been computerised and this should have shortened the lead-time between compilation and publication, potentially increasing the accuracy of the information.

Channel check - DX tlp

1350kHz: In Europe this frequency is dominated twenty-four hours a day by two transmitters at Nice and Nancy in France, carrying France-Inter program-

ming. On the same frequency but by no means as strong as the French signals are four transmitters in the USSR plus local transmitters of 10kW or less in Greece, Hungary and Yugoslavia. The last one, Studio B in Belgrade, is easily heard when France is off the air.

Meanwhile, on the other side of the Atlantic 1350kHz is designated as a regional channel with around seventy stations in North America on the frequency. Another dozen or so stations in Central America use the frequency along with thirty-five in South America.

The best time to DX this frequency is when France-Inter is off-air for maintenance, which happens for four hours every Tuesday morning between 0100 and 0500hrs French local time.

Generally speaking, the best times to DX 1350kHz are between 2305 and 0258UTC in the summer and between 0005 and 0358UTC in the winter.

DX possibilities are: WLRQ, Cocoa Beach, Florida – 1kW (formerly WEZY); WNIS, Norfolk, Virginia – 5kW; CKAR, Oshawa, Ontario – 5kW.

I wouldn't want to raise your hopes too far since this channel has always been a difficult one; in fact, nothing has been reported in the UK from Central or South America in the last decade!

Newsdesk

This month the newsdesk is dominated by the confused goings-on in the Irish Republic. On 31 December 1988 new tough legislation came into effect to outlaw the unlicensed Irish broadcasters who have flaunted the law for many years. Most stations decided that £20,000 fines were too great a risk to bear and duly closed down. In fact, many stations did not wait till the midnight deadline on the 31st but signed off around midday in order to maximise audience impact; bearing in mind the New Year celebrations, most stations would not have had many listeners if they had staged their farewells at midnight.

Of about sixty or so stations operating before the new law took effect, a handful decided to press on regardless. At the forefront was a defiant Radio Dublin (still on 1188kHz and 6910kHz SW) who went to court to challenge the new laws on constitutional grounds. It is also known that Radio Star Country on 891kHz continued past the deadline, and that several stations which had closed down either played continuous taped music instead of normal programmes or, in fact, returned early in January.

So far no raids have taken place but in a round-about way the Irish government

appears to be implementing the law. They have instructed the Electricity Supply Board and Telecom Eirrean to write to illegal stations asking them for a good reason why their electricity supply and phone lines should not be cut off. The situation seems to be rather volatile and much could have happened by the time you read this column.

Briefly returning to these shores, the latest news on the local radio front comes from Radio Brunel in Bristol. This is the first station in Britain to be targeted at the over-forties. The music is provided by Frank Sinatra, Ella Fitzgerald, Cole Porter and others of that ilk. In addition, classical music is featured every evening. This mix of programming is aimed at the 'glammie' market (greying, leisured, middle-aged spenders). If successful in Bristol, I could imagine further success in typical retirement areas such as Devon and Cornwall and the Sussex coast. Of course, Radio Brunel is not new but merely a relaunched MW service (1260kHz) from GWR which now carries separate VHF-FM programming.

DX file

Since I returned from my November DXpedition it has seemed that medium wave radio conditions have been less than spectacular; then again, maybe I've been spoilt by the benefits of listening in Scotland with all the right gear! A few regular stations (VOCM-590, CJYQ-930, WINS-1010, etc) have been making the trip across the Atlantic, but the only station that made my ears prick up was from Italy. Try looking for Radio International from Verona just outside the top end of the band; they are nominally listed on 1620 but I heard them on 1619.15kHz. Strangely enough, this is the first time I've logged the station (at around midnight) so either they were on an extended schedule or operating much more power than usual, since their signal was quite good. If you do hear this station you can send your reception reports to the Station Director, Flavio Mischi, at the following address: Corso Porta Palio 36, 37122 Verona, Italy.

Sign-off

I'm afraid that rounds up the column for yet another month. So until we meet again don't forget to send in (care of **R&EW** in Brentwood) any queries you may have or any information you can offer about medium wave radio. Details of the stations you've been hearing recently would also be very welcome for the DX file. Good listening.

Frequency	Station	Transmitter Location
660kHz 710kHz 770kHz 880kHz 1010kHz 1050kHz 1560kHz	WFAN WOR WABC WCBS WINS WUKQ WQXR	High Island, New York State Lyndhurst, New Jersey Lodi, New Jersey High Island, New York State Lyndhurst, New Jersey East Rutherford, New Jersey Maspeth, Queens County, New York City

DX-TV DECEDIION DEDODIS

Compiled by Keith Hamer and Garry Smith

The excitement created by the F2 layer propagation didn't exactly spill over into November. Past experience with this mode of propagation shows a recurrence in activity about twenty-seven days later but at the time of writing, no further signals of similar impact have been experienced here in Derby. However, Chris Howles of Lichfield reported a brief F2 encounter on the 6th.

Sporadic Ereception established itself on various dates throughout the month. There was widespread reception of Spain and Italy on the 13th, and a longer opening lasting for much of the morning was present on the 17th. Simon Hamer of New Radnor in Powys noted several unidentified signals on channels E2 and R1.

Reception via enhanced tropospheric conditions prevailed for much of the month, although activity was at a very low level on some days.

Eleven-year sunspot cycle

At roughly eleven-year intervals, solar activity reaches a peak. The activity is

created by severe magnetic storms within the sun's photosphere. These storms are visible from the earth and appear as dark areas known as sunspots. A high number of sunspots generates an enormous amount of energy which ionises the F2 layer some 350km above the surface of the earth. The actual height of this layer is not constant. It depends upon various factors such as the time of day, the amount of solar activity and the time of the year. During daytime in winter, ionisation is at its highest and television reception via this mode of propagation is more likely to occur between October and March in the northern hemisphere.

First encounters

Most enthusiasts first encountered TV signals via the F2 layer towards the end of 1978 during cycle 21. Signals were also noted throughout November and December. In 1979/80/81 the bulk of the reception occurred during October, November and December with peaks noticed around the middle of each

month. Activity during the first three months of each year was very low compared with the autumn months.

Thursday 19 October, 1978 was a date to remember. At lunchtime an intense opening brought in strong F2 signals from the USSR, when the 0249 test card and a 'blockboard' pattern were deciphered among the severe multiple images present on the screen. Below channel E2 there were various communication networks that could be heard, some of which sounded like Russian. When the aerials were directed to the west. American voices could be heard with occasional snatches of Indian music breaking through. At first, TV DXers didn't really know what to expect from this novel mode of propagation. Would signals like this be few and far between? Fortunately the answer was no, and during the next few winters, Bank transmitters were received phenomenal distances.

DX-TV log for November

The following DX-TV reception was

PHOTO FILE • PHOTO FILE • PHOTO




Fig 1: The PM5544 as used by Abu Dhabi. The channel numbers are shown at the top




Fig 2: Modified PM5544 test card used by Dubai with channel details at the bottom




Fig 3: Electronic test pattern used by the Canadian Forces Network



Fig 4: Italian clock caption radiated by the first network of RAI




Fig 5: Caption used at the end of the Italian weather forecast




Fig 6: Iranian FuBK test card. Note the graduated band at the bottom

logged by Garry Smith of Derby during November:

02/11/88: NRK (Norway) on channel E2. 04/11/88: Dutch, French and Belgian tropospheric signals in Band III.

06/11/88: F2 communications below channel E2; RTL PLUS (German-language service from Luxembourg) on channel E7 via enhanced tropospheric conditions.

07/11/88: SVT-1 (Sweden) on channel E10 with the 'KANAL 1 SVERIGE' PM5534 via meteor-shower (MS) propagation! Also noted on channel E4 slightly later. 13/11/88: JRT (Yugoslavia) on E3 with subtitled programme; TVE-1 (Spain) E2; RAI (Italy) on channel IA – all via Sporadic E between 1000 and 1040GMT. 14/11/88: TSS (Russia) on R2 with the UEIT test card via Sporadic E.

15/11/88: CST (Czechoslovakia) on channel R2 radiating the EZO test card; TSS on R2 with the UEIT test card.

17/11/88: TVE-1 on channels E2, E3 and E4; RTP (Portugal) on E3 via Sporadic E.

Reception reports

A mid-morning Sporadic E opening on 2 November produced a variety of European stations for Bob Brooks of South Wirral. Among them was Bantiger (Switzerland) on channel E2 showing the +PTT SRG 1' FuBK test pattern. He also logged programmes from Italy on channels IA and IB. The last signal to be received was Canal Plus on channel L3 showing cartoons at 1245. Other good days were the 3rd when Spanish programmes, including Dynasty in colour, were resolved between 1030 and 1100 on channels E3 and E4. The Russian test card was resolved on the 14th on channel R2 followed later by Czechoslovakia on R1 and Switzerland on E2. The most intense opening occurred on the 17th with signals present between 0835 and 1145GMT. The opening was from the south with high-level Spanish signals on channels E2. E3 and E4 showing Breakfast TV, Dynasty and a programme on hairdressing. The same opening also brought in Portugal on E3 and Italy on IA and IB.

The 14th was a strange day', writes Kevin Jackson of Leeds, 'I had RTE at really high levels on Ch H and a few Irish radio stations at FM. Also present were NRK from Bokn on E5 and Switzerland on E34, with nothing else at all. It must have been some form of ducting effect associated with the foggy weather that day'. Kevin logged a new country at UHF on the 16th when test patterns from the new Danish outlets at Aabenraa and Videbaek emerged. A surprise Sporadic E opening on the 17th gave sustained signals from Spain and Italy for nearly three hours. In addition to the state channel RAI on channel IA, an Italian private station was detected. An advertisement for a fur coat was being shown accompanied by a telephone

number in the lower corner of the screen. Some form of symbol or logo appeared on the left. Unfortunately, the co-channelling was so bad that the writing could not be made out. The station seemed to be a more upmarket version of another private station called Telemarket, which shows masses of low-budget adverts — a sort of armchair shopping channel.

Dalibor Frkovic of northern Yugoslavia has been experiencing signals on channel E3 from the south-west during the late afternoon and early evening period, but sometimes as late as 2100 local time. The sound channel has never been resolved but at times the pictures are fairly distinct. Once he saw Negro people in traditional African dress and also a test pattern composed of vertical stripes. There are also many breakdowns in the transmission! So far there have been no real clues as to its origin.

David Glenday of Arbroath has once again received the new Danish TV2 PM5534 test card. The most recent reception took place on channel E30 at 0950 on 17 November from the Hedensted transmitter. Sporadic E signals from Spain were observed later in the morning on E2 and E4. The serial *Dynasty* was being broadcast.

Low-power success

According to Joop Prosée in the Netherlands, the 1kW WDR-1 (West Germany) outlet at Ibbenbüren/Tecklenburg on channel E8 relays the 'WDR1 Mü 32' FuBK from Münster. WDR-3 is relayed on E5 from the same site. This means the mystery WDR-1 reception of 14 June, seen by Garry Smith, Kevin Jackson and Mark Dent was the genuine thing rather than a switching error!

Joop has also commented that Simon Hamer's Icelandic reception in Band III via Sporadic E early last June was a remarkable achievement, considering the great distance involved and the fact that both the E6 and E7 transmitters have directional aerials. Vadlaheidi E6 is situated in the north-west of the island and is totally shielded by mountains in the direction of the UK and the Netherlands. The main radiation directions are 108° and 317°. The Hafell transmitter on channel E7 is situated on Iceland's south coast with 1100kW ERP. Radiation direction is 62°, (47° to 77°). Joop has estimated that the power directed towards the United Kingdom from both transmitters would not be more than between 1kW and 5kW.

Not a world-wide record!

The '6m Record' heading in a recent issue of **R&EW** and Joop Prosée's reference to an 'absolute record' were, of course, referring to record reception conditions noted in the Netherlands and were not a world-wide event! The Netherlands-Texas opening was not via

F2 layer propagation – this mode of propagation could not provide reception distances far in excess of 7500km. Duncan Fraser in New Zealand has commented that the NZ record is Wellington-VE1 (New Brunswick?) which is approximately 14,000km.

Malaysian reception

Lt Col Rana Roy is experiencing spectacular openings from Malaysia at his location in northern India. The propagation is thought to be either F2 or a form of TEP (Trans-Equatorial Propagation). Reception has occurred as early as 0730 local time but much of the reception was noted from late afternoon onwards, mainly on channel E2 but signals on E4 have also been encountered. Rana writes, 'They have programmes in Malay, Mandarin and at times I have seen script which is similar to the Malayalam script used in southern India. The main identification is a number "3" which is present in the lower right-hand corner of the screen for most of the time. For much of the time the signals are strong and in colour, although due to smearing the colours are not very good. As I write this letter, I am watching a movie from Malaysia. Their sound channels are also available on FM at 103.75, 105.5 and 107MHz. Signals from Thailand on E3 are still coming in but on a less regular hasis'.

Sensation from down-under

Duncan Fraser noticed the first Sporadic E opening on 2 November. There were six days of Australian Sporadic E. The signals were weak at first but the openings are gradually improving. On the 8th, a Tasmanian FM station '7 ABC' was received at good strength on a telescopic rod aerial. Duncan reports a lack of signals on channel R1.

Both Duncan (and Roger Bunney of Romsey in the UK) have sent details of some rather encouraging reception experienced by Anthony Mann in Western Australia by a combination of TEP and Sporadic E. The 6m band was open most days during October, but on the 15th Chinese channel 1 (49.75MHz vision and 56.25MHz sound) was received during the mid-afternoon at high strength. The best was yet to come. On 29 October, Chinese channel 4 video (77.25MHz) was present for most of the evening but at a fairly low level. However, for about ten minutes around 1940 local time (UTC+8h) it peaked to levels normally reached by channel C2 video (57.75MHz). During this opening, signals on channels C1 (49.75MHz) and C2 were also present at very high strengths. By 2300 the C4 signals had finally faded, some four hours after they were first noticed. Also noted were signals on (48.25MHz), E3/A2 channels E2 (55.25MHz), E2 sound at 53.75MHz, C1 sound at 56.25MHz, A2 sound at 59.75MHz, A3 vision at 61.25MHz, and E4 vision at 62.25MHz (there were two stations present). There were no signs of any Russian stations. The C1 signals from China had been present for most of the afternoon. The 6m band was open to Hawaii during the morning.

Beware - OSPJ!

A growing contagious disease among. the presentation departments in television broadcasting is now about to hit the BBC in a big way. Its medical name is On-Screen Plastic Junk (OSPJ) and it can be diagnosed as a colourful switchback of flying balls, parts of letters and other shapes which swirl about and lunge out towards the unsuspecting viewer before finally descending in a heap on the living-room carpet - the last thing you'd want to experience after a night out down the pub! However, the presentation department is about to turf out the traditional captions of the BBC and take the network into an age of hitech television graphics. Impressive and colourful as they are, many people, and not just DX-TV enthusiasts, have a deep interest in this particular technical side of television broadcasting and have delevoped a soft spot for the traditional captions.

This hi-tech presentation seems to be growing in use throughout the world. Duncan Fraser thought it was just an awful idea confined to television in New Zealand, and Simon Hamer in Wales wonders what HRH Prince Charles thinks about all this appalling technical

architecture!

Service information

Australia: Western Australian amateur VK6RO has been granted experimental licence to carry out tests on propagation and MUFs between 30 and 50MHz. He will be transmitting on 35.81 and 41.75MHz using FM with 83W and a 6-element log periodic array. He will also monitor 28.385 and 28.885MHz. No further details are available.

TVQ-0 (Universal Telecasters Qld Ltd),

the Australian commercial TV station in Queensland, has swapped channels with DDQ-10 (Darling Downs TV Ltd, Toowoomba). TVQ now uses channel 10 and DDQ channel 0.

Malaysia: The PM5544 test pattern carries the identification 'RTM-WARNA'.

India: Two new transmitters were commissioned at Delhi to replace the old ones. They are: Delhi 1 E4 20kW (old transmitter was 10kW), and Delhi 2 E7 10kW (previously 1kW).

The new TV tower is 235m high. It carries all the TV transmitting antennas for Delhi 1 and 2 and the FM sound transmitting aerials for AIR. The TV tower incorporates several futuristic features including an observation gallery for the public and a revolving restaurant just below its microwave

The TV set-up in India is mainly a national service with regional variations. The regional service operates from 1700 and 2040. The national network from Delhi is then relayed by all TV transmitters until closedown at 2330. Regional transmissions take place in the various regional languages. All test transmissions are regional with their identification superimposed over the test card along with the channel, date and time.

Educational TV is relayed by all centres. The University Grants Commission has programmes for university students from 1245 to 1345 with a repeat from 1600 to 1700, six days a week. These consist of educational programmes made in India, USA, UK, USSR and West Germany. The Russian and German programmes are dubbed into English. School TV is regional and is screened everyday between 0930 and 1030. Some regions also have programmes for schools in the afternoon.

United Kingdom: Around 25% of households in the UK now have teletext which amounts to some 5.5 million receivers. The service is paid for by advertising which accounts for no more than 30% of the pages. The advertising is mainly national but local classified advertising

is now being introduced in each ITV region. Apart from the normal IBA Oracle service, additional teletext services are available by subscription. These services are encoded and the payment covers equipment needed for extra decoding.

The IBA is making regular D-MAC test transmissions from the Intelsat V F4 satellite which covers much of Europe. These take place between 0745 and 1145 on weekdays and are intended for receiver manufacturers. The satellite is located at 34.5°W with an 11GHz downlink frequency.

France: The fifth Television network in France is called LA5 (La Cinq) and is relayed to the various terrestrial transmitting sites via the TELECOM 1A (8 °W) satellite which is also used for the distribution of M6 (Métropole Télévision). Eventually it is intended to transfer the broadcasts to a new satellite, TELECOM 1C.

La Cing broadcasts take place at UHF. Tables showing the transmitters in operation at the end of last summer are on pages 26 and 27.

Yugoslavia: There are plans to extend the third television network in Yugoslavia. Future transmitters in the order of 10kW ERP are planned at Belje (near Osijek), Labistica (near Split) and Ucka (near Rijeka). Zagreb-3, which is already in operation, has been showing only satellite material since early November. From 1-6 November: RAI UNO; 7-13 November: CNN; 14th-20th: 3-SAT; 21st-27th: TV5. Initially, Zagreb-3 radiated a mixture of SKY and SUPER CHANNEL music programmes to supplement their own local programmes.

This month's service information was kindly supplied by Gösta van der Linden (Rotterdam, Netherlands), the Benelux DX Club (Netherlands), Dalibor Frkovic (Yugoslavia), Bertrand Prince (France), Duncan Fraser (New Zealand) and the IBA (Winchester, United Kingdom). Photographs were supplied by Fred Pilkington, Keith Hamer and Garry

Smith.

EXCHANGE RESOURCES RECRUITMENT

28 MILSOM ST. BATH BA1 1DP

Vacancies in all areas of radio, communications, electronics and computing, UK and elsewhere. Permanent or contract. Large and small companies, new starts and co-operatives. Call now. We take time to suit your preferences in all aspects of your working environment and career. No pressure. No defence work.

TONY WILSON

0225-69671

NEWSAGENT ORDER FORM To (name of newsagent) Please order a copy of Radio & Electronics World for me every month Newstrade distributors: S M Distribution, 6 Leigham Court Road, Streatham London SW9 2PG. Tel: 01-677 8111

DX-TV RECEPTION REPORTS

TOWN	SITE	CH	POL	ERP (kW)	SERVICE	TOWN	Site	CH	POL	ERP (kW)	SER ICE DATE
BOURGES	Neuvy	21	Н	130	30/09/86	ARCACHON	Foret Piraillan	35	Н	0.5	24/06/88
BRIVE	Lissac	21	Н	2	30/11/87	BAR-LE-DUC	Cote Ste Catherine	35	Н	0.18	29/06/88
NANTES	Haute Soulaine	21	Н	50	30/06/86	BRIVE	Roc de Mioule	35	Н	0.1	30/11/87
LONS-LE-SAUNIER	Route de Valagna	22	Н	0.1	28/03/88	CHERBOURG	Digosville	35	н	20	23/12/86
CHARTRES	Les Hauts Saumons	23	Н	0.45	30/01/88	ALBERTVILLE	Fort du Mont	36	Н	0.095	29/04/88
RIBERAC	Puy de Beaumont	24	v	250	04/02/88	SAINT RAPHAEL	Pic de L'Ours	36	Н	80	30/09/87
LYON	Fourviere	28	н	5	20/02/86	SAVIGNY SUR ORGE	Rue Bords de l'Orge	36	Н	0.03	20/11/87
LE PUY	Mont Denise	29	Н	0.45	27/07/88	VESOUL	Chapelle de la Motte .	36	Н	0.07	28/03/88
MAROMME	Houpeville	29	н	0.06	04/06/88	COULOMMIERS	Mouroux	37	Н	0.06	31/12/87
TOULOUSE	Pic du Midi	29	Н	60	07/07/88	BOURG-EN-BRESSE	Ramasse	38	v	0.3	30/06/86
TROYES	Les Riceys	29	Н	250	15/12/86	CAEN	СНИ	38	Н	0.6	11/07/86
BELFORT	Valdoie	30	٧	0.25	12/09/87	LA BAULE	Saint Clair	38	Н	0.15	30/09/86
BORDEAUX	Cauderan	30	н	0.055	29/06/88	LE CREUSOT	Mont Saint Vincent	38	Н	2.5	30/06/86
CLERMONT- FERRAND	Puy de Dome	30	Н	100	24/12/87	LIMOGES	Puy Las Rodas	38	Н	1.4	30/09/86
PARIS	Tour Eiffel	30	Н	100	20/02/86	NIORT	Maisonnais	38	Н	200	01/11/86
SAINT LO	Agneaux	30	Н	0.065	18/02/88	PERPIGNAN	Neoulous	38	Н	2	16/12/87
SAINT QUENTIN	Gauchy	30	н	0.5	28/03/86	DREUX	Plateau des Bates	39	Н	0.1	29/02/88
ANGOULEME	Saint Saturnin	31	н	5	30/09/86	FOIX	Roc du Prat de Redon	39	Н	0.075	31/12/87
NIMES	Immeuble Bas Rhone	31	Н	0.2	20/02/86	MAZAMET	Pont de l'Arn	39	н	0.075	03/03/88
DRAGUIGNAN	Les Fourches	32	Н	0.1	18/05/88	METZ	Luttange	39	н	200	31/10/87
LE MANS	Mayet	32	н	150	30/11/87	VILLERS COTTERETS	Fleury	39	v	25	31/12/87
MARSEILLE	Grande Etoile	32	Н	160	20/02/86	QUIMPER	Lycée Brizieux	40	Н	0.07	03/12/87
MAUBEUGE	Roussies	32	Ĥ	3.5	28/03/86	JARRIE	Rocher de la Bourg	41	Н	0.2	04/05/88
MEYMAC	Les Gardes	32	н	0.02	30/05/88	NEVERS	Challuy	41	Н	0.4	20/02/86
SAINT DIZIER	Tour de Gigny	32	н	0.03	03/12/87	POITIERS	Hopital des Champs	41	н	1	30/06/86
SOISSONS-LEURY	Meunier Noir	32	Н	0.06	31/12/87	MORET SUR LOING	Le Calvaire	42	н	0.05	06/01/88
TOULOUSE	Bonhoure	32	Н	5	17/02/86	AURILLAC	Caussac	43	Н	0.03	18/02/88
DIGNE 1	Saumon	33	Н	0.05	18/02/88	LE PLESSIS ROBINSON	La Terrasse	44	Н	0.05	19/09/87
LAVAL	Montrochard	33	н	20	28/03/88	LILLEBONNE	St Jeanne Folleville	44	н	0.03	04/06/88
BREST	RocTredudon	34	н	100	15/12/86	MEZIERES	Sury	44	н	4.5	29/06/88
CHEZY SUR MARNE	Troncet	34	Н	0.05	31/12/87	VIERZON	Rue du Chateau d'Eau	44	н	0.125	02/08/88
FECAMP	Cote de la Vierge	34	H	0.02	04/06/88	ANNECY	Belvédère de Jeanne	45	н	0.05	31/12/87
LISIEUX	Saint Desir	34	Н	0.15	18/05/88	AUXERRE	Biegny le carreau	45	Н	0.1	16/12/87
RENNES	Saint Pern	34	н	75	15/12/86	BESANCON	Breguille	45	н	1	30/04/86
ROANNE	Les Hauts Vavres	34	Н	0.45	29/06/88	ROUEN	Bois du Roule	45	Н	0.04	04/05/88

DX-TV RECEPTION REPORTS

TOWN	SITE	CH	POL	ERP (kW)	SERVICE DATE	TOWN	SITE	CH	POL	ERP (kW)	SERVICE DATE
DIJON	Général Ruffey	46	V	1	28/03/86	CHAMBERY	Les Monts	55	Н	4	13/04/88
LE MANS	La Foréterie	46	Н	0.3	30/11/87	EVREUX	Netreville	55	Н	0.19	31/12/87
SAINTES	Vélodrome	46	Н	0.01	31/12/87	MANTES	Maudetour en Vexin	55	Н	2.7	30/06/86
STRASBOURG	Pont du Rhin	46	V	0.5	26/05/88	NANCY	Malzeville	55	Н	7	20/02/86
AVIGNON	Le Pontet	47	Н	1	30/06/86	SAINT NAZAIRE	Etoile du matin	55	Н	4	27/03/86
CHARTRES	Montlandon	47	Н	50	15/12/86	VILLENEUVE SUR LOT	Pech de Montfabes	55	Н	0.2	31/12/87
IGNY-PALAISEAU	Les Marnières	47	Н	0.075	16/10/87	BAYONNE	La Rhune	56	Н	40	30/06/86
LAVAL	Stade Jean Mace	47	Н	0.025	19/04/88	OYONNAX 2	La Grande Roche	56	Н	0.1	09/08/88
SENS	Gisy les Nobles	47	Н	40	06/01/88	TOULON	Cap Sicie	57	Н	100	20/02/86
FONTAINEBLEAU 2	Butte Montceau	48	٧	0.035	16/10/87	TOURS	Chissay	57	Н	95	01/08/86
LA ROCHELLE	Mereuil	48	Н	0.8	31/03/86	USSEL	La Garènne	57	Н	0.006	30/05/88
MONTPELLIER	Saint Baudille	48	Н	250	12/09/87	CLERMONT- FERRAND	Royat	58	Н	1	30/06/86
PARIS-EST	Chennevieres	48	Н	5	12/09/87	GAP	La Romette	58	Н	0.15	29/06/88
VENDOME	La Poterie	48	Н	0.05	18/06/88	VANNES	Moustoir'ac	58	Н	75	30/09/86
AMIENS	Dury	49	Н	5	30/06/86	DUNKERQUE	Tour de Rouze	59	Н	1	11/04/87
BEAUVAIS	Saint Just	49	Н	100	15/12/86	GRENOBLE	Tour-sans-Venin	59	н	0.6	20/02/86
ETAMPES	Stand du Tir	49	Н	0.02	04/02/88	LYON	Mont Pilat	59	Н	250	24/12/87
MONTLUCON	Marignon	49	н	0.5	30/06/86	MELUN	Hopital	59	Н	0.08	19/09/87
PROVINS	Bellevue	49	Н	0.08	06/01/88	PARIS-SUD	Villebon	59	Н	2	31/10/87
VALENCIENNES	Marly	49	Н	6	30/09/86	ROUEN	Grand Couronne	59	Н	100	30/09/86
VIENNE	Tour de Pipet	49	Н	0.01	31/03/88	AGEN	Saint Esprit	60	Н	0.11	23/03/88
ANGERS	Rochefort sur Loire	50	Н	20	30/06/86	CHATELLERAULT	Les Minimes	60	Н	0.2	20/11/87
BLOIS	Rue A Poulain	51	н	0.015	18/06/88	PAU	Assat	60	Н	2	01/05/87
LENS	Bouvigny	51	н	10	20/02/86	LES SABLES D'OLONNE	Vaire	61	Н	1	30/05/88
NICE	Mont Alban	51	Н	2	01/06/87	MEAUX	La Justice	61	Н	0.07	19/09/87
ORLEANS	Trainou	52	Н	20	30/06/86	ALES	L'Hermitage	62	Н	0.05	30/06/86
DOLE	Plateau de Plumont	53	V	0.15	31/03/88	LORIENT	Ploemeur	62	Н	1	30/06/86
EHAVRE	Harfleur	53	Н	20	30/06/86	BREST 1	Queliverz'an	63	Н	0.05	18/02/88
REIMS	Hautvillers	53	н	25	15/12/86	CANNES	Vallauris	63	н	0.15	20/02/86
VALENCE	St Romain de Lerps	53	н	1	30/06/86	PERIGUEUX 1	La Curade	64	Н	0.075	04/02/88
ALBI	Mascrabière	54	н	0.08	31/12/87	BORDEAUX	Bouliac	65	Н	60	20/02/86
MARSEILLE	Pomeques	54	н	4.5	30/06/86	LILLE	Lambersart	65	Н	5	20/02/86
MAYENNE	Route d'Ambière	54	Н	0.025	31/12/87	PARIS-NORD	Sannois	65	Н	4	12/09/87
CACHAN	Rue de la citadelle	55	Н	0.055	16/10/87	SAINT ETIENNE	Croix de Guizay	65	н	12	20/02/86
		+					+				

AN AUDIO DIGITISER FOR THE COMMODORE AMIGA 500

by Terry Weatherley

This project shows how to build an audio digitiser for the Commodore Amiga A500 computer. The digitiser uses easily obtainable components and derives its power from the A500. Although the circuit can be constructed on a piece of stripboard, a PCB design is given. Also described are two other circuits which, although not essential, enhance the performance of the digitiser.

The Commodore Amiga A500 is one of the new generation 16 bit micros. It contains a 68000 microprocessor chip and has 500K of memory fitted as a standard feature which can be easily upgraded to 1 megabyte. The working environment makes extensive use of the mouse, and the machine is almost entirely icon driven. Software with any new machine is always difficult to obtain at first, but the Amiga is well supported by a wealth of public domain software which is readily available from user groups or elsewhere at a modest cost.

Public domain software is developed by enthusiasts and shared by posting on bulletin boards world-wide.

Shareware

Shareware, on the other hand, is sometimes supplied free of charge, except for the manual which can be purchased from the author of the program, thus giving some return on their time. Again, you are encouraged to pass on the program.

A great deal of public domain software is collected together by Fred Fish which is available on the aptly named 'Fish discs'. Another collection of useful program material is collected and issued on Amicus discs by Amazing Computing Magazine. User groups sometimes collect software under different titles for their members.

This digitiser is the direct result of the author's browsing through some of the Amicus discs. In one collection there was a program entitled PSOUND, written by Anthony Wood of Sunrize Industries. This program offered a way of replaying digitised sound samples and gave some routines for manipulating them. The sample could be replayed faster or slower, and the sound could be inverted or altered in frequency. A graphical representation of the sound could be displayed and the sample fragmented and reconstituted in the same, or different order. All in all, a very useful set of programs. In the public domain there are some digitised sounds, of which the most well-known are

extracts from 2001 or Startrek. The program allows the user to sample their own sounds, and the text accompanying the program indicated that a digitiser can be purchased from the software writer cheaply. This tempting offer came from the United States, so it was decided to see if a digitiser to complement the program could be built.

Waming

I think it is important to add a word of caution at this stage. Poking about the ports of a computer can be hazardous to the computer's health. Similarly, plugging in homebrew add-ons can also cause problems if the add-ons are faulty. Neither **RAEW** or the author are responsible for any damage you might inadvertently cause to your computer. Always check and re-check the circuit and test with an external supply first.

I decided first to investigate how digitised information was put into the computer. Was the choice between the serial or the parallel (printer) ports? The parallel port was thought most likely and the pin-outs were investigated with a 'scope probe (see warning). The A500 manual shows excellent circuit and pin-out diagrams, and the pin-out diagram for the printer port was easily located. When the program called for a digitised input, a strobe signal was shown on the relevant pin (pin 1). Pins 2 to 9 of the pin-out diagram were data pins and pins 17 to 25 were ground. Pin 14 was the only non-standard pin and supplied 5V at 100mA to power the external add-ons.

Digital data

The next step was to discover if the program would accept digital data through the parallel port. One option on the relevant program menu was to monitor the digital levels being received by the computer. Numbers from 0 to 255 (the full 8 bit range) were displayed as received. Number 128 was set up by grounding the relevant pin through a 1k

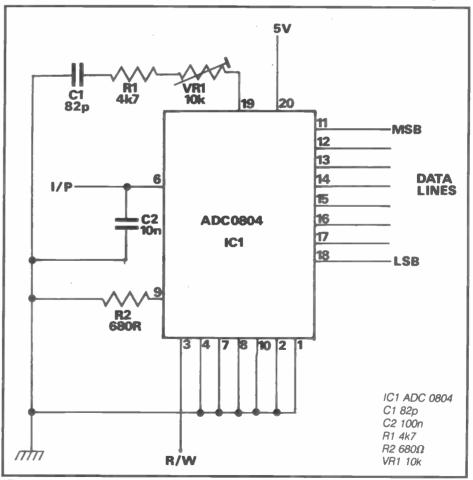


Fig 1: A/D circuit

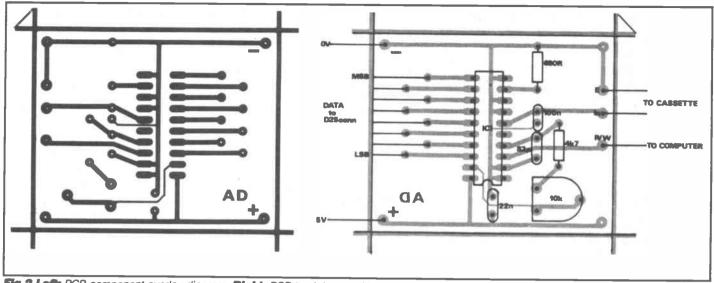


Fig 2 Left: PCB component overlay diagram. Right: PCB track layout with the component overlay diagram in position

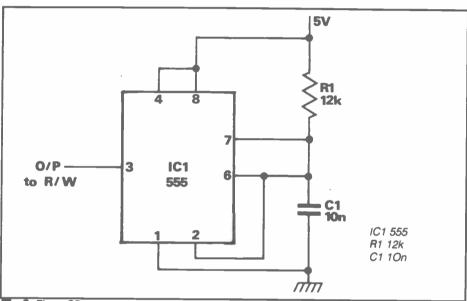


Fig 3: Timer CD

resistor. The computer displayed this number, together with the rest in a similar way. This showed, therefore, that the receive portion of the program was active. All that was needed now was an audio digitiser.

The A/D chip is the heart of any digitiser. The ADC 0804 chip was used because it was readily available and reasonably fast. The datasheet describes it as 'a CMOS 8 bit analogueto-digital converter with output latches that directly drive a microprocessor data bus. The IC looks like a memory location or I/O port to the microprocessor, so interfacing logic is not required. The analogue input voltage range is 0-5V with a single 5V supply and 2.5V supplied to pin 9. Any voltage span can be converted to full 8 bit resolution by connecting half the span voltage to the reference pin (pin 9)'. The conversion rate was given as 8770 per second and the current needed as 1.3mA.

An A/D converter works by comparing the incoming voltage to the reference voltage. At the start of each conversion the most significant bit (MSB) is set to 1 and all the other bits are set to 0. This produces a voltage from an internal D/A converter of half the reference voltage. This is compared with the input voltage $(V_{\rm in} < V_{\rm ref} / 2)$ if the MSB is set to 0, otherwise it is held high. This process is repeated for all of the 8 bits on successive clock cycles, until a valid digital representation of $V_{\rm in}$ appears at the outputs. This method of A/D conversion is known as 'successive approximation', and it can be seen that this type of conversion will always take nine clock cycles whatever the value of $V_{\rm in}$.

The external circuitry of the AD 0804 shown in the circuit diagram is not complex (see **Fig 1**). Additional amplification is not required since the input's impedance is sufficient. For the holding function, a 100nF capacitor is used across the input. The 680 ohm resistor from pin 9 (V_{ref}) to ground defines the dynamic range of the A/D. This gives 1V on pin 9 and, consequently, the range is set to 2V. The A/D has an external clock oscillator which is provided with external components via pins 19 and 4. The clock is set to about 1000kHz. The

conversion starts at the leading edge of the conversion command signal and when it is completed, the data is transferred to the output storage of the AD 0804.

PCB track layout

The circuit could be made up on a piece of stripboard, but making a PCB with an etch resist pen is quite easy and probably as quick. A suitable track layout is shown with the component overlay diagram (see Fig 2).

When completed, it is connected to ribbon cable and then to a 25-way D plug to interface with the computer. Before connecting, it is wise to re-check the circuitry and test with an external supply to ensure there are no short circuits. The 'scope should show the clock oscillator on pin 4, and all the output's pins (11 to 18) should be high. Pin 20 should have 5V and pins 8, 10, 1, 2 and 7, 0V. Pin 9 (V_{ret}) should have about 1V, and pin 1 should be connected from the computer to the read/write pin (pin 3). The data lines should be connected to the relevant pins and the 5V and 0V connections will complete the circuit. Audio from a cassette recorder should be connected to the input via pins 6 and 7.

With the computer off, connect the unit to the printer port. After switching on the computer it should kickstart in the usual way. The PSOUND program should be used and the signal levels monitored. If the displayed numbers are very low (< 50), increase the input from the cassette. If they are too high (>230), decrease the volume. If they show 255 it is worth unplugging the audio and waiting for them to decrease. A test sample can be digitised, although it was here that the results proved unreliable. Sometimes the unit would digitise well and on other occasions not at all. The problem appeared to be connected with the R/W pulses from the computer. I felt matters could be improved.

I decided to build an external oscillator to furnish the A/D with R/W pulses. After experimenting with a 555 timer IC the circuit shown in Fig 3 evolved and was built on a small piece of stripboard. After checking with an external supply and a 'scope the circuit was ready to use. After the power was re-generated from the computer, the connection from pin 1 of the computer printer port was disconnected and the new circuit connected. The effect was two-fold. Firstly, the program digitised reliably and secondly, the other menu options could be used. These were 'monitor digitiser' and 'monitoring', prior to recording a sample.

The PSOUND program was accompanied by useful notes and a full manual and can be obtained from the address

shown in the program.

I added an indicator to my digitiser (see Fig 4) to show when the full range of the A/D was in use. Each data line was connected to one input of an eight input NAND gate. When all the inputs to this gate were low the output was high. This occurred when the output from the A/D was 255 and indicated by an LED(a 74LS30 was used.)

The circuit shown in Fig 4 was built on a piece of stripboard and interfaced to the main board with ribbon cable. The volume of the cassette recorder was set so that the LED flickered, indicating that the full range of the A/D was in use. This was a useful addition to the main circuit. It should be possible to redraw the PCB to accommodate all of these additions without too much difficulty. The audio digitiser can be housed in any suitably sized box-a small plastic one will do. It is necessarv to keep the ribbon cable as short as possible when you use RFI (Radio Frequency Interference) spray to prevent the PCB from shorting out because of the conductive coating.

This project was simple to build and certainly enhanced the use of a quite remarkable computer. Components are easy to obtain from many advertisers in **RAEW**.

The software is available on an Amicus disc. I can supply a copy of the software with some digitised samples on receipt

of a disc and a self-addressed label and postage (19p is enough for one disc in a padded envelope). No charge is made for the software, but each disc should be accompanied by £1.00 for copying, etc. Discs should be sent to: Terry Weatherley, 16 Beverley Court, Carlton Colville, Lowestoft, Suffolk NR33 P8JZ. Ready-made audio digitisers, together with program enhancements and a manual, are available from the address given in the program.

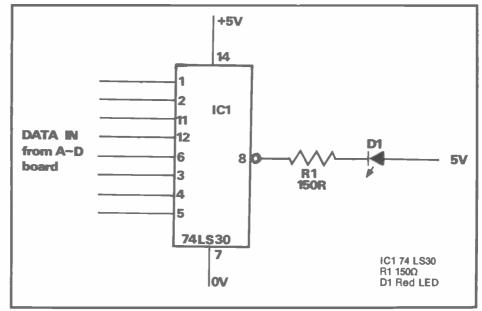


Fig 4: Peak indicator

TX-3 RTTY/CW/ASCII TRANSCEIVE

The high performance, low cost system

Split-screen, type-ahead operation, 24 memories, clock, review store, callsign capture, RTTY auto CR/LF, CW software filtering and much more. Needs interface or TU. BBC-B and Master, CBM64 tape £20, disc £22. **Spectrum** tape £35, +3 disc £37 inc adapter board (needs interface/TU also). For **VIC20** we have our RTTY/CW transceive program. Tape £20.

RX-4 RTTY/CW/SSTV/AMTOR RECEIVE

This is still a best-selling program and it's easy to see why. Superb performance on all 4 modes, switch modes at a keypress to catch all the action. Text and picture store with dump to screen, printer or tape/disc. An essential piece of software for the SWL. Needs interface. **BBC-B and Master, CBM64** tape £25, disc £27. **VIC20** tape £25. **Spectrum** tape £40, +3 disc £42 inc adapter board (needs interface also). The SPECTRUM software-only version (input to EAR socket) is still available, tape £25, +3 disc £27.

TIF1 INTERFACE

Perfect for TX-3 and RX-4, RITTYand CW Fitters, computer noise isolation for excellent reception. Transmit outputs for MIC, PTT and KEY. Kit £20 (assembled PCB + cables, connectors) or ready-made £40, boxed. State rig. Available only with TX-3 or RX-4 software.

ALSO MORSE TUTOR £6, LOGBOOK £8, RAE MATHS £9 for BBC and CBM64 (disc £2 extra), SPECTRUM, ELECTRON, VIC20

Prices include VAT and p&p, 1st Class inland, airmail overseas, normally by return. Eire, CI, BFPO deduct 13%.

Technical Software (REW)
Fron, Upper Llandwrog, Caernarfon LL54 7RF

Tel 0286 881886

VISA

ADVERTISERS INDEX

Arrow Electronics35
Bi-Pak35 J BullIFC
P M Components 12,13
Exchange Resources25
L F Hanney35 Harrison Electronics17
ICOM18,19
Myandering Ltd ⁻ 35
Nevada Communications3
Suma Design17
Technical Software30
R Withers36

FREE CLASSIFIE

FIED ADS CAN WORK FOR YOU

We are pleased to be able to offer readers the opportunity to sell your unwanted equipment or advertise your 'wants'

Simply complete the order form at the end of these ads, feel free to use an extra sheet of paper if there is not enough space on the order form. We will accept ads not on our order form,

Send to: Radio & Electronics World, Sovereign House, Brentwood, Essex **CM14 4SE**

DEADLINE AND CONDITIONS

Advertisements will be inserted in the first available issue on a first come first served basis. We reserve the right to edit and exclude any ad. Trade advertisements are not accepted.

FOR SALE

- Sony PRO-80. Only one week old, reason for selling - too costly on batteries. Bargain: £240.00. Tel: 01-228 4835
- Yaesu FT-747 GX, FM board fitted, 20A power supply. Boxed as new. Hardly used. First £550,00 secures, no offers and cash only please. G0EIG. Tel: Leyland (0772) 424878. Ask for Mick
- Yaesu FT-480R 2m all-mode transceiver. Mountings missing. Used only once. Genuine reason for sale. £250.00. Mrs M Stacey, 53 Heanor Road, Ilkeston, Derbyshire DE7 8DY. Tel: (0602) 324499
- Yaesu equipment FRG-9600 VHF/UHF scanning receiver, £395.00. FT-790R UHF multi-mode portable Tx/Rx with case and acc, £285.00. FRG-7 short wave receiver, £120.00, NEC PC8201A 64K CMOS portable computer with Ni-Cads, manuals and case, £160.00. Prefer buyer to inspect and collect after 6pm. Bob G8VOI. Tel: Portsmouth (0705)
- Racal RA17L receiver, RA37 LF adaptor, cabinet and manuals, £170.00. Solartron CD1400 15MHz dual-beam scope and manual; £75.00. Spare CRT and power supply, rack-mount £10.00. Marconi TF801A signal generator 10-300MHz, manual, £35.00. Marconi TF2400 wavemeter/frequency converter £12.00/£8.00. AVO CT471A electronic multimeter, £30.00. Creed 75 teleprinter, adjustment manual, £15.00. Metrix LCR bridge, £25.00. Grundig TK120 reel-reel tape recorder, £15.00. John Graham. Tel: (04862) 30201 (day), (0865) 515143 (evenings)

- Medium wave: active, Sooper Loop, High 'O' factor, tuneable from 500kHz high end of the band. to almost 2.200kHz low end. Cost to make well over asking price of £25.00. Hand-made. NB, please enclose cost of postage. Frame size - 12×12in. Write to: Mike Evans, 120 Loughton Way, Buckhurst Hill, Essex IG9 6AR
- FT-290, Ni-Cads, charger, flexi-whip, soft case, companion FL-201010 watt linear and mobile mount, original packing, £275.00. Cobra 148 GTLDX, modified for 10m, plus 150W linear with preamp and four-position power output, £170.00 ono. Will gladly demonstrate both outfits. Tel: (0903) 36780 (Worthing)

WANTED

- Yaesu FL-6010 linear to match 50MHz FT-690 Mk1, anything considered. Last one needed to complete set. Tel: (091) 2689204
- Disabled amateur looking for valved HF Tx/Rx TS510/20 or similar, matching pair or KW202/KN204 considered. Will pay fair price. Will collect within reasonable distance of Halifax. Tel: (0422) 843373 Aerial - suitable for 2-10, 15-20 and 40m. Tel:
- (0283) 221870 ■ VFO for Heathkit or KW2000B tranceivers, Dave G4SQA. Tel: (0733) 232211
- 2m-6m HF valve receiver, mint condition, perfect working order. Frame loop antenna for MW DX123 spy set, good condition, perfect working order complete with Xtals and Clandestine. Tel: (051) 6449185

- Philips enthusiasts please help. I urgently need circuit diagram/layout to repair a type 595 receiver. 5-band broadcast, '40's vintage. Suggestions for a likely source of information would also be welcome. Tel: (0905) 56818
- FT-101E or similar required for old timer to get started again. Write to: G3YQ, 12 Harpham Road, Marsh Chapel, Lincs; or Tel: (986) 337. Will collect if not too far
- Elderly HF/TCR or communications Rx, for winter restoration project. Transport available, no serious offer refused. Write to: A Elkins, c/o The
- Post Office, Lavenham, Sudbury, Suffolk

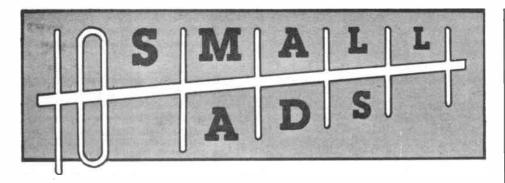
 FT-757 GX wanted. Also FP-757 HD power supply, must be mint inside and out. Cash waiting for model. Tel: (0522) 28645 anytime
- Hallicrafters SX122 Rx. Tel: (0923) 675438
- Icom R7000 receiver. Will swap any of the following items: Yaesu FRG-9600 VHF/UHF scanning receiver; FT-709R UHF multi-mode portable Tx/Rx with case and accessories: FRG-7 short wave receiver; NEC PC8201A 64K CMOS portable computer with Ni-Cads, manuals and case, or will pay cash. Bob G8VO1. Tel: (0705) 250830
- CB suitable to convert to 28MHz. Tel: (0283) 221870
- Circuit diagram and component list for Sooper Loop. Will pay £3.00 for both. Better still, if you have a neat and well-constructed Sooper Loop for sale, I am willing to pay £25.00. I am unable to collect. Write to: Mr Dobbin, 81 Falmouth Gdns, Ilford, Essex IG4 5JJ

FREE CLASSIFIED AD ORDER FORM

Send to: Radio & E Classification: (ti heets for second and su for Sale	ick appropriate bubsequent ads	ox) If you want	to insert ads u	one classificatio	
				TO THE WAY	
Name/Address Postcode/Telephone					
	I ENTER				

Ensure that you have included your name and address, and/or telephone number

CONDITIONS: Your ad will be published in the first available issue. We will not accept trade advertisements. We reserve the right to exclude any advertisement.



MRZ MICROWAVE MOBILE ANTENNA

ICOM-BUSINESS/AMATEUR/ MARINE/AIR
UK AND EXPORT

MRZ COMMUNICATIONS LTD NEWCASTLE UNDER LYME





TEL: (0782) 619658 7 DAY SERVICE

JAYCEE ELECTRONICS LTD

JOHN GM30PW



20 Woodside Way, Gienrothes, Fife KY7 5DP

Tel: 0592 756962



Quality secondhand equipment in stock. Full range of TRIO goodles. Jaybeam – Microwave Modules – LAR.

AMATEUR TELEVISION

IS TELEVISION YOUR INTEREST? Then you need the BRITISH AMATEUR TELEVISION CLUB, only £6 per year – super magazine. Send SAE to:

'Grenehurst', Pinewood Road High Wycombe, Bucks HP12 4DD

MILITARY SURPLUS EQUIPMENT MANUAL

Giant collection Military Equipment Circuits/Data. Only £10.00 including Post/Packing. Just one of many unique Repair and Data Guides. LSAE for your FREE catalogue.

FULL WORKSHOP SERVICE MANUALS

Video Recorders £12.50, All others £6.00 inclusive. State Make/Model/Type with order.

MAURITRON ELECTRONICS LIMITED (REW) 8 Cherry Tree Road, Chinnor Oxfordshire OX9 4QY Tel: (0844) 51694

SOUTH WALES

ELECTRO DISPOSALS

BY THE TIME YOU READ THIS WE WILL HAVE MOVED TO LARGER PREMISES, COME AND SEE!

UNIT 31, LONLAS WORKSHOPS SKEWEN, NEATH Tel: 0792 818451

Selectronic

Radio communications and scanning receiver specialist

203 High Street Canvey Island, Essex, Tel: 0268 691481

(Open Mon-Sat 9-5.30)

Amateur radio equipment also in stock

24v ni-cad battery contains twenty XD type cells, used condition, some cells may be ...£12.00 faulty... Spring tension gauges, set of 3.0-4 ounce, 0-16 £8.00 ounce, 0-6lb..... Ex Vulcan bomber hitch and roll assembly, contains gears, shafts, bearings etc......£15.00 Range and bearing marker unit, contains bevel gears, servos, shafts etc.....£15.00 Ex Government Geiger counter with 3 probes x-ray, alpha, beta £45.00 MUIRHEAD Fax reciever type K401£45.00 Transmitter type K400£45.00 Other types in stock Type R210 receiver 2-15 MHz, complete with plug and headphones.....£55.00 ITT UHF TX-RX base station£40.00 ITT 149 MHz VHF transmitter...... ...£40.00 Collins R390A receiver, poor condition £150.00 Ring for details Readyphone 100 watt, LIN, amplifier, complete with ATU£75.00

Prices include postage and packing

A C ELECTRONIC SERVICE 17 APPLETON GROVE, LEEDS LS9 9EN TELEPHONE: 0532 496048

ETESON ELECTRONICS



15B Lower Green, Poulton-le-Fylde, Blackpool Tel: (0253) 885107

Open: 9.30am - 12.30, 1.30 - 5.30. Closed Wed & Sun. Electronic Component Specialists.

A wide range of electronic components, IC's, capacitors transistors, resistors, plugs and sockets etc.

AGRIMOTORS

MERTON CB AND RADIO CENTRE
MERTON GARAGE AND POST OFFICE, MERTON.
Nr OAKHAMPTON, DEVON EX20 3DZ
OPEN 6 DAYS 9-6 LUNCH 1-2pm

OPEN 6 DAYS 9-6 LUNCH 1-2pm
EARLY CLOSING THURSDAY 1.00pm
(SUNDAYS BY APPOINTMENT)
SPECIALIST IN 934 MHz
SUPPLIERS OF ALL 27MHz AND 934 MHz EQUIPMENT
AMATEUR ACCESSORIES CATERED FOR

Radio& Electronics

This method of advertising is available in multiples of a single column centimetres — (minimum 2cms). Copy can be changed every month.

RATES

per single column centimetre: 1 insertion £9.65, 3 — £9.15, 6 — £8.65, 12 — £7.75.



RADIO	& F	FCTR	ONICS	WORLD	SMALI	L AD	ORDER	FORM

TO:	Radio & Electronics World · Sove Brentwood · Essex CM14 4SE · E	ereign House England · (027)	7) 219876						
PLEA	PLEASE RESERVEcentimetres bycolumns								
FOR	A PERIOD OF 1 issue 3	issues	6 issues	12 issues					
PAYI CHAI	Y enclosed	€ —	Radio & Electron payments by Inte Credit Card CREDIT CARD EXPIRY DATE	be made payable to orcs World Overseas rrnational Money Order					
ADD	RESS		LEPHONE						
i				***************************************					

CP

NEW VHF MICROTRANSMITTER KIT, tuneable 80-115MHz, 500 metre range, sensitive electret microphone, high quality PCB, SPECIAL OFFER complete kit ONLY 25, POST FREE. Access orders telephone 021 411 1821, cheques/P.O's to:

QUANTEK ELECTRONICS LTD, (Dopt REW), 45a Station Road, Northfield, Birmingham, B31 3TE

PROFESSIONAL SURVEILLANCE

Crystal Controlled Micro Transmitters, Telephone Transmitters and Covert Body Transm

High Grade, Superb Stability

Countersurveillance

Portable and Pocket Bug Detectors and the Unique CS420 Top Defeat System which will Nullify the Effect of ANY

Telephone Interceptions (includes auto tel recorders, tel transmitters etc.)

Cyberscan International

3 Eastcole View, Pinner, Middlesex HAS 1AT. 01-866 3300, FAX: 01 429 0950

TEKTRONIX OSCILLOSCOPES

150MHz Dual-trace delay sweep £625 Eight-trace 50MHz, delay sweep £225; 19MHz..... Dual-trace 24MHz delay sweep £85 Dual-trace 85MHz delay sweep £175 Pulse generator 3n Sec Risetime £35 Transistor curve tracer (Philips PM6507), needs attention£40

> DRAM'S. DISKS. Tel: 01 868 4221

CENT LOCP ANTIBIAS COMPLETE WITH A TO PORTO HAM BAND TRANSMISSION (SWR One to One 40, 15 and 10 and One Point Five to One 80 and 20) AND SWILE, AND LONG AND MISSIAN WAYER AND FOR ECL'S LOCP 21 inches square or triangle. No special skills required, Circuits, Parts Lists with sources of supply seembly data. Next Practically LOOP 80 to 10 Metres CE, LOSS AND MISSIAN WAY LOOP 100 to 10 Metres FOR THE ECL AND SWILE, CHARLES AND THE PORT LOOP OR LOOP WAYER AND SWILE AND THE WAYER AND THE PORT LOOP OR LO

QUARTZ CRYSTALS and FILTERS

Large numbers of standard frequencies in stock for amateur, CB, professional and industrial applications. Stock crystals £5.00 each (inc VAT and UK post). Any frequency or type made-to-order from £6.80. Phone or SAF for lists

GOLLEDGE ELECTRONICS

Merriott, Somerset TA16 5NS Tel: (0460) 73718

USED AMATEUR EQUIPMENT?

I buy, sell and exchange

For the deal you've been looking for, phone Dave, G4TNY, anylime on Homchurch (0708) 862841 or (0836) 201530 9am-7pm Mon-Sat or send SAE Personal callers by appointment please

G4TNY Amateur Radio, Unit 14 mock Commercial Centre, Juliet Wo Ockendon, Essex, RM15 479 illet Way, South




Catalogue

FOR FREE COPY JUST SEND SAE 91/2x61/2

TAR COMMUNICATIONS King William Street, Stourbridge, W. Midlands DY8 4EY

ଟ 0384 390944



IAN FISHER COMMUNICATIONS OF STANHOPE

CB Works, The Market Shop, Market Place, Stanhope, County Durham 2 (0388) 528464

Main Distributors of 27MHz CB radios and the NEW CEPT models including UNIDEN and DNT.

Including U.K. and CEPT walkie talkies.

Large stocks of coaxial cable, plugs, sockets and adaptors. Stockists of the new UNIDEN 28/30 Multimode Transmitter

AIRBAND RADIO

Superb new SKIPTECH 9,000 airband and PMR band receivers £18.50

£18.50 Very latest sonic 4=8342 multiband radio receiver airband +PMR from 54MHz to 176MHz two aerials £21.00 Very latest \$50HC 8342 Multi Band Radio receiver AIRBAND & PMR from 54MHz to 176MHz with two aerials £21.00 All available via mail order. Retail/Wholesale

OPEN: MON-SAT 10.30am-6.00pm SUN 2.30 - 4.30 RING FOR DETAILS (0388) 528464

JAPANESE Ic's (PART OF OUR RANGE)

MATARIESE IC'S [FART | UT UUTI TAITNIE].
ANTITIS (25 B. BASSIGS 220 MA1397 (25 B. MA1394 (25 B. MA1396 (25 B. MA13

T POWELL 16 PADDINGTON GREEN LONGON W2 1LB OPEN MON-FRI 10AM-SPM, BAT BAB-12 NOON. TELEPHONE: 01723 8946 ACCESSAVEA. TELEPHONE ONDERS ACCEPTED OVER 25.00

TURN YOUR SURPLUS

IC's TRANSISTORS etc, into cash, immediate settlement. We also welcome the opportunity to quote for complete factory clearance. CONTACT:

COLES-HARDING & CO 103 South Brink, Wisbech, Cambe TEL: 0945 584188/Fax. No. 0945-588844 Est Over 10 years

CO	U	N	П	Y
GU				

.

ı

BOXES ad sizes

Total

rates

3 issues Ad space single double €47.00

£94.00

£88.00 €176.00

£158.00 €316.00

RADIO & ELECTRONICS WORLD COUNTY GUIDE ORDER FORM

10:	KUUIU	Or EI	ecilonics	MOHO.	. 20Aeteiðu	HOU26	 pleulmood 	· F226x
	CM14	4SE	· England	· (027 7	219876			

onni your copy here

NUMBER OF INSERTIONS REQUIRED

Single County Guide	3£47.00	6
Double County Guide	3£94.00	6

6	**********	£	88.	00.,	\Box
6	£	1	76.	00	丌

	2	*********	٤	Ţ	5	8	O.	O	
1	2	*********	£	3	1	6	.0	0	

PAYMENT ENCLOSED

2	-	
_		

C P 1 Chaques should be made payable to Radio & Electronics World. Overseas payments by international Money Order

Conditions — Payment must be sent with order form. No copy changes allowed, Ads accepted subject to our standard conditions, available on request,

	Register	ed No	2307667	(England)
Т				



ADVERTISING RATES & INFORMATION

DISPLAY AD RATES		series	rates for consecutive ins	ertions	
depth mm x width mm	ad space	1 leeve	3 leaves	6 leeues	12 leeves
61 x 90	1/epage	£91.00	286.00	£82.00	£73.00
128 x 90 or 61 x 186	1/4 page	€160,00	£150.00	£145.00	£125,00
128 x 186 or 263 x 90	½ page	£305.00	£290.00	£275.00	£245.00
263 x 186	1 page	2590.00	£580.00	£530.00	£475.00
263 x 394	double page	£1140.00	£1070.00	€1020.00	£910.00

COLOUR AD RATES		colour rates exclude cost of separations	series rates for consecutive insertions		
depth mm x width mm	ad space	1 leeue	3 leeues	6 leeues	12 leeues
128 x 186 or 283 x 90 297 x 210	1/2 page 1 page	£420.00 £810.00	£395.00 £780.00	£375.00 £730.00	£335.00 £650.00

SPECIAL POSITIONS	POSITIONS	SPECIAL	SP
-------------------	-----------	---------	----

Covers: Bleed: Facing Matter:

Outside back cover 20% extra, inside covers 10% extra 10% extra [Bleed area = 307 x 220] 15% extra

DEADLINES			*Dates affected by public holidays				
loovo	colour ad	mono proof ad	mone so proof & small ad	mono artwork	on sale thurs		
Apr89	8 Feb 89	9 Feb 89	15 Feb 89	17 Feb 89	9 Mar 89		
May 89	14 Mar 89	*15 Mar 89	*21 Mar 89	*23 Mar 89	13 Apr 89		
Jun 89	12 Apr 89	13 Apr 89	19 Apr 89	21 Apr 89	11 May 89		
Jul 89	10 May 89		17 May 89	19 May 89	8 Jun 89		

CONDITIONS & INFORMATION

Series rates also apply when larger or additional space to that initially booked is taken. An ad of at least the minimum space must appear in consecutive issues to qualify for series rates. Previous copy will automatically be repeated if no further copy is received. A hold ad it is acceptable for maintaining your series rate contract. This will automatically be inserted if no further copy is received. Deptey Ad and Small Ad series rate contracts are not interchangeable.

If series rate contract is cancelled, the advertises will be liable to pay the unearned series discount already taken.

COPY
Except for County Guides copy may be changed monthly.

monthly.

No additional charges for typesetting or illustra-tions (except for colour separations).

For illustrations just send photograph or artwork.

Colour Ad rates do not include the cost of separations.

Printed — web-offset.

PAYMENT
Above rates exclude VAT.
All single insertion ads are accepted on a prepayment basis only, unless an account is held.
Accounts will be opened for series rate edvertisers
subject to satisfactory credit references.
Accounts are strictly net and must be settled by
publication date.

POR PURTHER INFORMATION CONTACT Radio & Electronics World, Soversign House, Brents (0277) 219678

Oversess payments by International Money Order. Commission to approved advertising agencies is 10%.

CONDITIONS

10% discount if advertising in both Radio & Electronics World and Amateur Radio. A voucher copy will be sent to Display and Colour advertisers

onry.

Ade accepted subject to our standard conditions available on request, rood, Essex CM14 48E.



THE COMMUNICATIONS AND ELECTRONICS MAGAZINE

- Regular well-informed columns on various aspects of amateur communication
- Simple and useful constructional projects, plus clear explanations of the theory behind them
- Delivery to your door by publication date each month

On sale NOW at your newsagent and at equipment dealers

RADIO & ELECTRONICS WORLD	SUBSCRIPTION ORDER FORM		
To: Subscription Department • Radio & Electronics World • 45 Union Road • Croydon • Surrey • CR0 2XU Tel: 01-684 9542	PLEASE SUPPLY: (tick box) for 12 issues, all rates include P & P		
	Inland World-Surface Europe-Air World-Air £26.00 £27.50 £30.10 £34.10 £34.10		
NAME	PAYMENT ENCLOSED: Cheques should be made payable to Radio & Electronics World, Overseas payment by International Money Order, or credit card.		
ADDRESS	CREDIT CARD PAYMENT J. DESCRIPTION		
Postcode	Signature		

L F HANNEY

77 Lower Bristol Road, Bath, Avon TEL: 0225 24811

Your electronic component specialist for Avon, Wilts & Somerset

Closed Thursdays

BANDEDGE ANTENNAS.

Vertical HF Antennas for 10-15-20 designed and manufactured in the UK. We introduce a new concept in design giving exceptional performance with a very low V.S.W.R across the band and no adjustments required. Superb mechanical construction, extruded aluminium brackets, stainless steel and galvanised fittings, high tensile tubing, waxoil coating to prevent corrosion

D.X.TRISTAR. Intoduction at NEC "SUPERB DX PERFORMANCE FROM THE SMALLEST OF GARDENS" Have you seen the review? A new approach to the TRI-BAND vertical ground plane using two trapped tabular self supporting radials. Very easy to assemble, no adjustments necessary. £94.00

WBV-1 TRI-BAND vertical with wire radial kit. Price £70.00

Prices include VAI, post packing and insurance. Please send for

MYANDERING LTD, BARNWELL HOUSE, BARNWELL DRIVE CAMBRIDGE. CB5 8UJ. Tel 0223 410699

ARROW ELECTRONICS LTD

HEAD OFFICE Dept REW, 5 The Street, Hatfield Peverel

(Nr Chelmsford) Essex Tel: 0245 381626 0245 381673

Please mention Radio & Electronics World when calling

Hours: 9-5 Mon-Sat. Closed Thursday

GLASGOW OFFICE

Unit 17 Six Harmony Row, Govan, Glasgow C15 3AD Tel: 041 445 3060

8.30-5.30 Mon-Fri. Late nite Thurs 8pm

TEN-TEC

Products now available from stock

- SAE for brochure

NORTH WALES

John Lewis. Tel: Anglesey 0248 714657

WIGAN Jim Cook Tel: 0942 214969

LEICESTER Dave Foster Tel: 0533 608189

latest 9pm, Call by appointment

NEW! 'COMPUTARIG' SERVICE

Arrow will sell your unwanted equipment for only 10% commission, via our nationwide network of agents. Please phone for access for our computer listings, or send SAE

ACCESS - VISA - CREDIT SALES (HP) - PROMPT MAIL ORDER



The undisputed pack king for over 20 years, we offer you the very best in Electronic Components and Semiconductors that your money can buy. Look at our lists and prices, they are unbeatable in value and quantity and you always have our "Satisfaction or money back guarantee". For 1989 we offer more and more Super Value Packs. All goods advertised in stock at time of going to press. This is just a small part of our stocks. Send a stamped SAE for our Free Catalogue. Please note our new mail order address: BI-Pak, PO Box 33, Royston, Herts SG8 5DF. Telephone 0763 248851.

Pak RESISTORS Pak No Gty Description Price No	
	Price
VP3 200 Asserted Resistors mixed values and types C1.00 VP241 2 ORP12 Light Dependant Resistors C1.50 VP453 10 BC107 Transisto	s, brand new, NPN TO18 £1.00
	s, brand new, NPN TO18 £1.00
VPZ 300 Carbon nesistors 14-72 watt, pre-to-med, mixed and pre-to-	s, brand new, NPN TO18 £1.00
VP4 200 72-1 Watt Hesistors mixed values and types 10 PC107 Asserted	ain group Transistors, AB and C £1.00
VP16 50 Wirewound Resistors mixed watt values	ain group Transistors, A B and C £1.00
VP287 100 Close Tolerance Resistors, 05-2% 10-910ohms, mixed€1.50 VP269 2 Large 5mm red Flashing LEDs €1.00 VP459 10 BC17/78/9 mixed	Fransistors, PNP, TD18
VP289 100 Metal oxide high stability Resistors, 1/4w 2% mixed values VP267 & Stackable LEDs, rectangular, mixed colours, rgy C1.00	ICS
£1.50 VP268 15 LED panel mounting clips. Metal & plastic, 3-5mm £1.00 VP40 40 TTL ICs all new	ates - Flip Flop - MSI Data £4.00
The state of the s	
20 ASSOTIEGIOS III	22.00
	£2.00
	£2.00
require eg R100 1K = V4w 1K VP212 10 CD4011B	£2.00
BI-PAK PRICE PER 100 PIECES R100 £1.00 per pk R200 £1.30 per pk TRANSISTORS	£2.00
VP38 100 Silicon Transistors, NPN plastic, coded, with data E3.00 VP215 10 741P8 pin	£2.00
VP39 100 Silicon Transistors, PNP plastic, coded, with data E3.00 VP3+s 10 555 timer 8 out	£2.00
VP3 200 Associated Capacitors, arrives VP45 40 NPN Transistors like BC107/D all good, 1018 E1.00 VP066	Chip AY-3-8912, GI 28 pin IC C3.00
VP6 200 Ceramic miniature, mixed values 100 An PNP Transistors like BC177/8 all good TO18	
VP9 100 Assorted polyester/polyestyrene Capacitors C1.00 VP47 10 Sil Power Transistors similar 2N3055 uncoded C1.00 VP291 200A CPO Micro	
VP10 60 C280 Capacitors metal foil, mixed values 11.00 1049 6 Page NIPN/DNP plactic Power Translators 44 with data 61 VP292	
VP11 50 Flortrolytics all types E1.00 VP40 5 Falls NATION TO Flortrolytics all types 1 Z80A CTC Count	er Timer Circuit, 28 pin DIL C2.00
VP294 1 2732D 32K Epror	00.83
VP305 1 6821P Periphera	Interface Adaptor 1/3PIA) £1.50
VP60 100 Assorted Transistors, NPN/PNP VP998 # 1 M324 14 pin DII	
VP150 20 BC183B Sil Trans, NPN 30V 200mA H1e240+ TO92 F1.00 VP297 CA3130F MOS-F	T I/P CMOS O/P Op-Amp E2.00
VP15 25 U1/250V MITHATURE TAYOF ITECATION STATES AND ASV 200 MA HTG240+ 1(192 C1.00)	Decoder, 14 pin DIL C2.00
VP160 23 Talliatum Bead Capacition, assorted values 15 TIS90 Sil Trans. NPN 40v 400mA Hte100+ TO92 E1.00 VPness	Reg 1.7y-46y 8 pin TO5 C2.00
VP182 4 1000uk 50v Electrolytics C1.00 Up 52 to TISO1 Sil Trans PNP 40v 400mA Hte100 + TO92	
VP192 30 Min Electrolytics, mixed, values, 47mf-1000mf, 6/16V E1.00 UP154 IE MPSA56 Sil Trans PNP 80v 800mA Hfe50 + TO92 C1.00 VP401 2 LM31/1 A01 VVI	
VP193 6 Sub Min Electrolytics 2 x 1000/2200/3300mf 10/16v £1.00 Up 55 30 PE506 Sul Trans MPN eart RE184 HE TO92	
VD530 20 High Voltage Flortrolytics 47-47mt 100-500 Volts 12.00 No. 10.000 No	p IC 4 2w 13v 2-4ohms £1.00
VP631 10 High Voltage Flectrolytics 100-330mf 100-350 volts £2.00 TBA461 Audio P	wer Amp 4.5w £1.50
VP522 20 Electrolytics assorted 2 2-470mf 40-63 volts £1.50 VP432 8 CD4016B	£2.00
VP 332 E COMMISSION OF THE PROPERTY OF THE PRO	£2.00
VP139 15 ZIX108 Sil Trans, NPN eqvt BC 108 plastic VP434 10 CD4018B	£2.00
VP161 25 BC183L Sil Trans, NPN 30v 200mA TD92 C1.00 VP478 10 CD4028B	£2.00
VP162 5 S.IE5451 S.II Power Trans. NPN 80v 4A Hte20+	£2.00
VP1530 S Addit Electrolytics 4700mm to 40163 VP163 9 NPN/PNP pairs Sil Power Trans, like SJE5451 E1.00 Up as A Addition And Addition An	14 pm, DIL 2.5w IC £1.00
VP537 4 Avial Electrolytics 1000mt 6.3 volts	
THE STANDARD CONTRACTOR OF THE STANDARD CONTRACT	
UPIUS	Itage Comparator IC £1.00
VP24 10 125 LEDS clear snowing red VP4/0 10 6 pin to sockets	08.03
VP25 10 129 EEDS clear a 310 Wingleto VP27 10 129 EEDS clear a 310 Wingleto VP27 10 14 pin IC Socket	CO.75
VP168 10 BC478 eqvt BCY71 PNP Sil Trans, TO18 LP478 10 16 pin IC Socket	
VP37 15 Large 2" rod LEDs 11 Pack of 5 each	18-20-22 pin IC Sockets £1.50
VP170 10 Restauration 3 could see the second seed and data C1.00 VP480 1 1 Pack of 5 each	24-28 pin IC Sockets £1.50
VP57 25 Opto Special Pack Assorted Super Value VP172 10 SM1502 PNP TO39 Stil Trans 100v 100mA Hfe100+ C1.00 VP187	
VP130 B RED / Seg CC 14mm x / Simm RDF PND333 EED DISPINY AR OCTA Was designed AF Translators uncoded Ft 00 74 SERIES SA	E "ROCK BOTTOM" PRICES
VP131 4 GREEN 7 Seg CA 6" LDP XANI6520 LED DISPIRY	Il gates new & coded our mix 7400-7453 £6
VP133 6 RED OVERTION 6 3X CA3 X CC 0030/50 LED DISPLAY	II Gates new, coded our mix 6400-7453 £10
VP134 5 GREEN OVERTION & CA AANOSSULED DISPLAY	chmitt Trigger 4-Input £1.00
VP2/0 10 FETS UNF/VMF Amps, switching, choppers, a datastico vr/413 4 7413 Dualitano	
VP2/1 10 FET signeral purpose like 2N3819-2N3497, with data £1.00 VF7440 4 7440 Botal 4 mpc	
	'ive-edge-triggered Flip-Flop & preset £1
VP147 1 Pair Octo Coupled Modules with data VP280 12 ZTX300 NPN Silicon Transistors \$1.00 VP7480 4 7480 Gate Full A	
VP14/ 1 Fall Opto Coupled Woodles, With Gata 1 7481 16 Pet Page	m Access memories £1.00
VP199 4 DL/OLH LED DISplay, CA	
VP203 15 Triangular snape LEDS, mixed colours	
VP204 10 Large 5mm green LEDS	
VP206 10 Large 5mm yellow LEDs C1.00 VP431 25 PNP Sil Transistors, TO39 like 2N2905A E1.00 VP7497 47494 4-Bit Shift?	
1/000 VP/411 + /4111 Dual 3-N N	aster Slave, Flip-Flop £1.00
VP208 10 Large 2' LEOs clear showing red £1.00 VP452 5 PNP Power Transistors BD244AX eqvt TIP2955 £1.00 VP74119 4 74119 Hex SR La	ch C1.00
YF200 TO Large 2 CLDS OF CAT OF COMMING TO C	





BER YOU MUST ADD £1.50 PAP AND 15% VAT TO TOTAL ORDE

RAYCOM

COMMUNICATIONS SYSTEMS LTD

SONY

Large range of shortwave receivers normally in stock

Limited stocks of Christmas Boxes still available

Scanner Package Challenger BJ200 Mk2 HF/VHF Scanning Receiver

- * 26-520MHz (with gaps)
- ★ 16 memory channels, search scan priority, function and delay
- * Includes civil and most of military bands
- ★ C/W Free Raycom air band antenna

£189.00 + p&p £10.00

CTE 1600

Hand-held

c/w Ni-Cad

charger

★ 2.5W

output

(same as IC2E)

* Inc Free 2m

magmount ant ★ 144-148MHz,

* Ideal mobile

+ p&p £10.00 (While present

Bearcat

BC 200XLT

Bearcat UBC200XLT The Super New

Scanning Receiver

★ C/W Free mobile

* 29-956MHz (with

★ Detachable Ni-Cads

★ C/w Ni-Cad/charger

* 200 memory

antenna

channels

£239.00

VISA

"조) 4.36*전 1 (2.56 43)

gaps)

portable use

stocks last)

£149.00



П

Dual-Band Mobile Package Icom IC3200 144/430 Transceiver * C/w Free dual band

mobile ant

★ 25W on both bands, 10 memories ★ Built-in duplexer

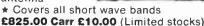
£399.00 + p&p £10.00 (While stocks last)

The Ultimate Receiving Stations Icom ICR7000 VHF/UHF Cont



 All modes * 25-1300MHz (2GHz) £925.00 Carr £10.00 (Limited stocks)

Icom ICR71 SW Receiver







(authorised UK distributor)

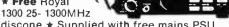


★ C/W Free 20A



Our Famous Yaesu FRG9600 **Packages**

* Free Royal



discone * Supplied with free mains PSU * Improved receiver specification

* Wide choice of options Mk2 60-950MHz @ £545.00 Mk5 100kHz-950MHz @ £699.00 +


p&p £10.00 + p&p £10.00

Call in easy to get to,

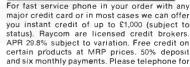
Oldbury, West Midlands B69 4RJ Telephone 021 544 6767 Fax 544 7124 Telex 336483 Identi-G



easy parking



Raycom gives you more purchasing power!





Late Night Friday (until 7.00pm)



FOR THE BEST IN AMATEUR RADIO

Full range of Icom, Yaesu, Bearcat-Uniden, MFJ, Butternut, Jaybeam, Tonna, Welz in stock. Most products available in this magazine available at Raycom, plus our special package deals. Call us now for details.

News Box **Royal 1300**

(same as Icom AH7000 Diamond D109)



Raycom is saving you money again

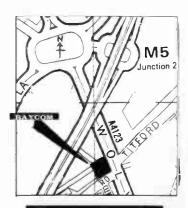
£65 £59.50

p&p £5.00

New Icom Super Rigs

★ Icom IC2GE	£265.00
★ Icom IC32E	£399.00
* Icom IC3210E	£499.00

Expandable RX. POA Call us for the best deal around Call in, easy to get to, easy parking



All products we advertise are normal stock items. Our new mail order department can now dispatch many items same day, but please allow up to 14 days. Delivery time is subject to carriage method. If ordering by mail please include carriage and state your daytime telephone number. All products over £750.00 carriage free. Please allow time for personal cheques to clear. Please call before ordering and for more information.

New Infoline 0836 282228 available 5-9pm (weekdays only)