

SHORT-WAVE

EXCLUSIVELY FOR THE RADIO EXPERIMENTER & TRANSMITTING AMATEUR

VOL. IX No. 12 FEBRUARY, 1952

H. WHITAKER G3SJ

10 YORKSHIRE STREET, BURNLEY

Phone 4924

RESISTORS. New and Unused Erie and Dubilier. We have secured another fine parcel of these and offer as follows. $\frac{1}{2}$ watt $\frac{8}{2}$ fe per $\frac{100}{2}$, $\frac{1}{2}$ watt $\frac{12}{2}$ fe per $\frac{100}{2}$ that type $\frac{9}{2}$ insulated $\frac{15}{2}$ per $\frac{100}{2}$, $\frac{1}{2}$ watt $\frac{15}{2}$ per $\frac{100}{2}$ watt $\frac{15}{2}$ per $\frac{100}{2}$ and $\frac{1}{2}$ per $\frac{100}{2}$ and $\frac{1}{2}$ per $\frac{100}{2}$ and $\frac{1}{2}$ per $\frac{100}{2}$ and $\frac{100}{2}$ are $\frac{100}{2}$ per $\frac{100}{2}$ per $\frac{100}{2}$ per $\frac{100}{2}$ per $\frac{100}{2}$ per $\frac{100}{2}$ per $\frac{100}{2}$ matt, $\frac{100}{2}$ matth $\frac{100}{2}$ mathh $\frac{100}{2}$

WIRE WOUND. 5 watt. Values in ohms. 15, 20, 25, 50, 75, 100, 150, 175, 200, 250, 500, 750, 1000, all with wire ends at 6/per doz. assorted.

U.S.A. GROYES, UEI. Vitreous. 25 ohm 5 watt, 175 ohm, 200 ohm and 3k, 7 watt, 175 ohm 10 watt, 182 k 20 watt, 5k, 8k, 10k, 15k, 25 wt. tail at 1/6 each. Groves. 11½in, vitreous 25k and 50k 80 watt, at 3/each. R.C.A. 8k and 16k 120 watt at 3/each. U.S.A. screw in type element for 4336 Tx 5/6 each.

screw in type element for 4336 Tx 5/6 each.

OSCILLOSCOPES. By well known British Manufacturer. In black crackle steel cases, size 12 x 8 x fairurer or AC ains 20/200 500x. Tube size 3 ins. (green). Hard wall steel cases, size 12 x 8 x from 5 to 250,000 c.ds. Push-pull "v" effection circuit with T.B. wave form brought out to separate terminal for wobulator work or synchronising. Provision for fly back suppression. Push-pull "Y" deflection circuit, level from 15 to 300,000 c.ps. All usual controls and provision for using a D.C. volt-meter to measure the amplitude of an A.C. waveform. Separate synchronised amplifier and no control interaction. Complete with all test leads and instruction manual. They are brand new and boxed in original cartons. and represent an un-repeatable bargain at £19/10/0. Carr. paid.

ELECTRONIC KEYER. 230v 50cy. A.C. Mains. Our own production. Grey crackle steel case 9 x 7 x 6ins. Employs in all 5 valves. Controls for dot, dash, and spacing, with speed control continuously variable from below 10 wds. per minute to 60 wds, per minute, with perfect formation of characters. This is precision first class operating made easy. Carr. paid £12/10/0.

first class operating made easy. Carr. paid £12/10/0. CRYSTALS. 1000 kc Valpey, Billey or Somerset, standard \$\frac{2}{2}\tau\$, pin spacing, 20/--. R.C.A. 100 kc substandards, 20/--. Western Elec. 500 kc Fe 243 holders with \$\frac{1}{2}\tau\$, pin spacing, 7/6. Full range of Western I.F. freqs. 450, 465 Kc, etc., 12/6 each. Amateur and Commercial bands. G3 SJ Xtals are precision lapped, and acid etched to final freq. Are available in either Ft 243 holders, \$\frac{1}{2}\tau\$, British, \$\frac{1}{2}\tau\$, U.S.A. or \$\frac{1}{2}\tau\$, P5 holders. Your own choice of frequency 2 Mc to 10 Mc inclusive. We will despatch to within 1 Kc of your chosen frequency at 15/- each, accurately calibrated with freq. clearly marked. Slight extra charges for decimal point freg. We also undertake the calibration, or re-griding of your own crystals at extremely reasonable and nominal charges.

This month's special offer. 7290 Kc 3 in. 10x type standard British holders, G.E.C., Standard, etc. at 7/6 each.

CONNOISSIEUR LIGHT WEIGHT PICK-UP. Connoissieur standard light weight pick-up complete with input transformer, brand new and boxed. List price £4/10/5 inc. tax. To clear £1/6/10 each. Available in quantity for export.

U.S. SIGNAL CORPS. Light weight speed Keys. J.38 with cranked arm. 3/9. Ditto with short circuiting lever 5/-. U.S. Signals J5a Flame proof 3/-. R.A.F. Mk2 Nr2 2/-.

ATKINS 465 Kc I.F. TRANSFORMERS. Dust core tuned 4/6 each, Ditto Wearite 552 type, 465 Kc 6/- each. Weymouth P2 miniature IF, 465 Kc 4/- each. Wearite coils P type. The following only now available at 2/- each PA,4,5,6, and 7. PHF4,5,6, and 7. PO4,5 and 6. AF, RF, BFO. Weymouth Coils. The following at 2/6 each, DAI, DA3, DA6, KAI, KHI, KOI, DH6, DOI, DO3, DO6, HOI, HO4, KO2, KA2, HA4, MSC3, QI IF filter, CS3 W3 Three wave super het, per pair with circuit 4/-. Weymouth and Wearite coil packs are also available, details on receipt of enquiry.

THIS MONTH'S BARGAIN. 78 Tx. G.E.C. INPUT 230V 50cy. Crystal Osc. and Doubler, (Det 19) Push Push Doubler Det 19, Push Push dubter foet 19, Push Push Doubler Det 19, Push Push Guber of 19, Power Amp. Det 19, KT66 Modulator Statisfact and panel complete with power spply 2. USA Rectifiers. All stages tuned Grid and anode. Link coupled throughout. Completely enclosed, weight approx. 80lb. Relay for push to talk. Provision for remote HT switch. Frequency coverage approx. 100 to 120 Mc. Easily adapted for 144. Oscilator will function on 8 mc xtals. All stages are meter jacked. Filament and HT pilot lights, Microphone jack. This is a complete Tx with all valves, and beautifully built. Input about 50 watts, Tune/Operate switch for tuning up on low power. This is a really exceptional bargain at 68 Carr. Paid. 30/- extra Ireland.

PANEL MOUNTING TOGGLE SWITCHES. Brand new single pole 8 /- per doz.

TAG BOARDS. Brand new, One doz. assorted multi way 3/-.

HAMMERLUND. Variable 00047, solid brass construction with quartz insulation, Rotor on dual ball bearings, ‡in. spindle extended for front or back mounting, Brand new, 7/6 each, A.R. Car Battery Chargers 230/50cy, 6 or 12v, output at lamp. Metal rectification 39/6, carriage paid.

DUAL FIXED AIR GAP CONDENSERS. Tech. Rad. San Francisco. 70Mmf | 130Mmf _2in. spacing, Micalex insulation. Ant. or Tx loading, Two in a box at 5/p per box post free.

SOUND MIRROR. Tape recorders. Immediate delivery from stock. Carr. Paid £69/10/-. High Fidelity Acoustical Mike for the above £6/16/6.

STATION LOG BOOKS. A quality production. 300 pages cream laid paper, section sewn, opens completely flat like a ledger. Stout heavy cover, 18/- post free. Sample leaves on request.

VALVE HOLDERS. All ceramic. Octal with flanges I./-, 807 do I./3. 4 pin UX Lock-in Johnson 4/-. British 5 pin 6/- doz., British 7 pin 4/- doz. BrG complete with valve screen and valve retaining spring 2/3. B8G Amphenol 8d. 805 Lock-in 6/-.

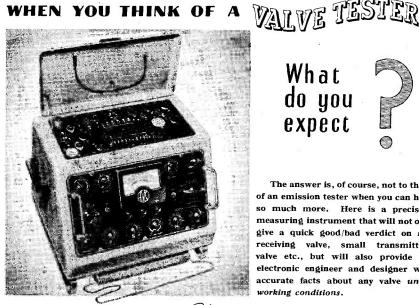
2/3. B8G Amphenol 8d. 805 Lock-in 6/-. CONDENSERS. Silver Mica Approx. 10 assorted values including 1000v wkg at 4/6 per doz. Flat mica, 0002, 002 350v. 005, 0047, 006 1000v at 3/6 per doz. Mica 2500v wkg Sangamo etc. 12/- doz. assorted. Mica 5 Kv wkg Sangamo etc. 0004, 0006 and 001 2/-each. Mica 100 and 002 Muirhead 4 Kv at 30 Mc 4/-each. All high voltage mica are bakelite cased. Paper and oil. 4mf 2000v wkg 6/- 4mf 1500 wkg 4/-. 4mf + 2mf 2000v wkg 8/-. G.E.C. .25 350v wkg Tublar 12/6 per original box of 100. Bias. One doz. assorted 6/-. 100 Assorted, every conceivable type included, Mica, metal can smoothing, bias, bath tub, high voltage types at 15/- Post free. We will be pleased to have your enquiries for any type condensers up to 20 Kv wkg, we carry exceptionally good stocks in: Juding U.S.A. all types.

in: Juding U.S.A. all types.

TRANSFORMERS. Thermador 500 ohm to 805 grids 20/-, ditto R.C.A. 15/-, Woden P/P. 6L6s to 500 ohm line 22/6. Thermador speech input trans. m/c mike 15/-. U.S.A. miniature P.P. divier trans. Mu metal with P.P. output trans. to match 5/- pair. Plate etc. Woden 350/0/350 80 mills 6/5 v. 30/-, ditto 120 mills 40/-. ditto 500/0/500 150 mills 5/2 amp. 6.3 v5 amp. 75/-. Radio Receptor Co. U.S.A. Switched primary 100/250v. Output 1250/0/1250 at 450 mills 2.5 v1 oamp., 12v ct 14½ amp. 90/-. Met-Vik Auto 500 Va 35/-. 3 Kv A £5. Hallicrafter Output P.P. Primary, separate High & Low impedance outputs, 55-CO 19 30/10000cy, 7/6. Met-Vik Plate 1900/0/19000 at 1 amp. weight 5 cvt. 6in. stand offs £10 Carr. Paid. Chokes. 10hy 450 mills 1131 replacement 15/-, R.C.A. 10hy 800 mills 35/-. U.S.A. Potted 8hy 80 mills 5/6. U.S.A. Potted 8hy 80

POWER SUPPLY UNIT. TYPE 247. Input 230v 50cy, output 550v at 300 mills, plus 6.3v at 3 amp. In grey steel cases I lins. x 10ins. x 9ins., with pilot light. 5U4 rectifier required. £3/19/6. Carr. paid.

WHEN YOU THINK OF A



What do you expect



The answer is, of course, not to think of an emission tester when you can have so much more. Here is a precision measuring instrument that will not only give a quick good/bad verdict on any receiving valve, small transmitting valve etc., but will also provide the electronic engineer and designer with accurate facts about any valve under working conditions.

12 GOOD REASONS for the success of



Whilst its features make it invaluable for the skilled radio and television engineer, it can be used as a re-liable good-bad indicator by any unskilled operator of normal intelligence.

2 It is more than an emission tester . . . it enables the slope of a multi-electrode valve to be checked at any point between 0 and-100V. on the control grid.

3 A special form of polarised relay provides protection against in-advertent overloads or valve failure.

With the exception of a small diode, there are no internal electronic components to deteriorate or break down and cause misleading readings. Thus no expensive periodical re-placements are required.

5 The comprehensive Data Book supplied free with the instrument facilitates the rapid checking of over 3,000 different types of valve. The instrument can be used however, with complete accuracy by employing any other data available thus ing any other data available, thus bringing obsolete and experimental valves within its scope.

- It enables Ia/Va, Ia/Vg, Ia/Vs etc. characteristics to be plotted. 6
- It detects grid current and in-dicates its direction and magnitude.
- measures inter-electrode insulation in rotation with valves cold or hot, also cathode/heater insulation with the valve hot, and indicates any breakdown below 10 megohms.
- Rectifiers and Signal Diodes can be subjected to maximum operating
- 1 It subjects the valve under test to working voltages.
- It will carry out tests on small thyratrons, tuning indicators, etc.
- 12 It is fitted with bases for most valves in current use and adaptors will be available to keep the instrument fully up-to-date as new bases come into use.

Write for fully descriptive pamphiet, or for complete cata-logue of all "Avo" logue of all Instruments.

INFORMATION SERVICE

Price £50

taining data covering more than 3,000

British, American and Continental

valves, plus approx-imately 1,200 Service

equivalents.

Plus FREE

with

reference quick - reference Data Manual con-

complete

and

Brings you from time to time ad-ditional data which has been set out in such a manner that it can be inserted in the manual in correct alphabetical and numerical sequence.

THE AUTOMATIC COIL WINDER & ELECTRICAL EQUIPMENT CO. LTD.
WINDER HOUSE - DOUGLAS STREET - LONDON SW.1 Jelephone VICtorio 3404-9

Lyons Radio Ltd.

3 GOLDHAWK ROAD (Dept. MS), SHEPHERDS BUSH, LONDON, W.12 Telephone: Shepherds Bush 1729

VCR 97 CR. TUBES. As brand new and unused. Supplied in makers transit cases. PRICE 39/6, carr. and insurance 7/6.

CRYSTAL DIODES.
Germanium type, wire-ends 4/6: Ceramic body, metal end caps CV101 3/-. Handbook of Circuits, includes Radio control of models, Door lock, Using as photo-cell, etc. 2/9 post paid.

TRANSMITTERS TYPE TI403A. This Tx. provides an output of 40w, on WT. or 10w, on RT. over the frequency range of 2 to 7Mc/s. crystal or MO. operation (Plug-in MO. unit if required 19/6 extra). Circuit comprises a Pierce CO. (YR55), tuned buffer (EL33), PA. (807), MOD. (EL33). Contained in handsome metal instrument cases with hinged lid on top and all controls brought out to front of twin-metered panel. Meters indicate Aerial and Amplifier current. Overall dimensions approx. 19 x 15 x 14ins. Supplied with circuit diagram and instructions in new and unused condition. PRICE £12, carriage £1 (10/returnable on crate). unused condition. returnable on crate).

POWER UNITS TYPE 229. Contain rotary converter for 24v. DC. input with twin DC. output of 12v. at 24, and 300v. at 70mA. Principal components fitted are carbon pile voltage regulator, fuses, wirewound pots, 8mfd. Electrolytics, resistors, 2-stabiliser valves type CV45. etc. PRICE 22/6, carriage 3/6

VALVE SPECIALS, VR136(EF54), VR91(EF50), VU120A 6/6 each. VR92(EA50), 3/6, VU111 5/-, VU134(HVR2) 8/6, All new and unused. Post 1/up to 3, over post free,

SUB-STANDARD VARIABLE CONDENSERS. Fitted in glass containers with heavy brass frame. Calibrated 0.5 to 0.95 grs. Approx, size 7 x 7 x 6ins. Front panel fitted with brass terminals and shorting switch. In good condition. PRICE 25/- or with glass container cracked 15/-. Carriage 3/-.

0/3500 VOLTMETERS. Moving coil, $3\frac{1}{2}$ in. dia., projecting pattern with built-in resistance. Basic movement 5mA. PRICE 25/-, post 1/6.

 $\begin{array}{ll} \textbf{HIGH} & \textbf{VOLTAGE} & \textbf{CONDENSERS.} & 1.5 \text{mfd.} \\ 4000v. \ \text{wkg.} \ 9 \times 5 \times 1_{\frac{1}{2} \text{ins.}} : 10 \text{mfd.} & 1000v. \ \text{wkg.} \ 5_{\frac{1}{2}} \times 4 \times 3 \text{ins.} : 0.4-0.4 \ \text{mfd.} & 7500v. \ \text{wkg.} \ 8_{\frac{1}{2}} \times 4_{\frac{3}{4}}^2 \times 3_{\frac{3}{4}}^2 \text{ins.} \\ \text{PRICE } \ 10/9 \ \text{each} \ \text{post paid.} \end{array}$

MORSE OSCILLATORS (R.A.F. Buzzer Type 2). MONSE OSCILLATORS (R.A.F. Buzzer Type 2). An excellent set for morse practice. Incorporates switch to select 5 different notes with facility for providing interference in order to practise under difficult conditions. In wooden cases 9 x 8 x 8ins., battery operated. Specification includes valve type VR21 and VR22, morse key and pair of headphones. Complete outfit (Less batteries) 32/6. Oscillator only 15/-. Carriage 2/6:

THE OSCILLOSCOPE. Constructional and its use for a wide range of tests explained. A copiously illustrated handbook well-worth having if only for its notes on use. PRICE 5/3 post paid.

HIGH RESISTANCE HEADPHONES:— Ericsson's first grade, 4,000 ohms per pair, Brand New, boxed. ONLY 17/6.

THE NEW 1355 CONVERSION

Data for all five T.V. Channels 3/-.

RECEIVER P40 Tunes 85-95 mc/s; crystal RECEIVER P40 Tunes 85—95 mc/s; crystal controlled oscillator, with subsequent frequency multiplication ensures stability. With 4 EF54's (RF, mixer, and multipliers) I EC52 (LO.). 2 EF39's (2.9mc/s IF's) EB34 (det) and 615 and 6V6 (audio), these may be easily converted for "2" or the new BBC UHF transmissions from Wrotham. BRAND NEW with circuit 69/6. post 1/8 (circuit only 1/3).

MODULATION TRANSFORMERS to match class B 211's to a class C 221 final, these may be used as 2:1 mains auto-transformers handling some 75 watts. ONLY 6/6. (1/- post). Input transformers, to drive class B 221's 4/6. (1/- post).

POWER UNIT \$441B 300v at 200mA DC, 12v 3A-AC and 5v DC provided from 200/250v 50cps input. These, in attractive grey crackle finish cases, use separate HT and LT transformers, with individual switching and indicator lights, the HT being also relay controlled if desired. In SEALED MAKER'S CARTONS. 65/- (5/- carr.).

MAINS TRANSFORMERS to deliver approx. 200y at 30mA, and 18v at 200mA from 200/250v 50cps. ONLY 4/6 (1/- post).

TRANSMITTER 21 Covering 4.2—7.5 mc/s, sending speech, CW or MCW, and complete with valves, key, control box and circuit, the PA coils (not formers) and relays have been stripped by the MOS, but may easily be replaced by following our data. Complete with front panel for mounting receiver and vibrator pack. 25/-VIBRATOR PACK 21 Delivers approx 140v at 40mA from 6v input. ONLY 17/6.

RECEIVER 1225; with five EF50's, two EF39's, one EB34; these have four preset tuned frequencies, and Xtal controlled oscillator; precision tuning condensers ensure stability. Ideal for tuning condensers ensure stability. Ideal use on two metres. ONLY 39/6. (1/6 post).

power pack 532. Complete with one 5Z4, one SU2150A (2v indirectly heated filament) SKV rectifier, three condensers, two high cycle transformers, choke relay, etc. OUR PRICE complete with our 50 cps EHT and HT conversion data. To supply approx. 1,800v EHT or approx. 450v at 50 mA, 17/6. (2/3 carr.).

CARBON MICROPHONES, in black hemispherical cases with switch, NEW and boxed, 5/5. NON-SPILLABLE **ACCUMULATORS** Multi-plate, in celluloid cases (approx 4x3x1\frac{1}{2}ins.). 2v, 7AH. OUR PRICE 5/11. (6d. post).

TUNING METERS. 2in. Square flange mounting—2mA, F.S.D., scaled 10/0. New and boxed, ing-2mA, F.S.I. 7/6 (6d. post).


MIDGET AMPLIFIERS: with 2 x 12 SH7's and 1 x 12SJ7. measures only 5 x 3 x $3\frac{1}{2}$ ins. 15/-.

RADIO EXCHANGE CO.

9 CAULDWELL STREET, BEDFORD

Phone 5568





SPRING CLEARANCE SALE

Enquiries to: Telcon Works, Greenwich, S.E.10 Telephone: GREenwich 3291

CONDENSERS FIXED AND VARIABLE.

| Moulded Mica | 14 Kv working | .0011 | for | T.B. ci | rcui ts | 5/- each |
|--------------|---------------|-------|------|---------|----------------|-----------|
| Metal cased | l mfd. | 1500 | volt | wkg. | | 2/6 each |
| Metal cased | .5 + .5 mfd. | 1500 | | | | 2 /- each |
| Metal cased | I mfd. | 4000 | | ,, | | 3/6 each |
| Micamould | .5 mfd. | 350 | | ,, | tubular | 6/- doz. |
| Metal cased | 6 mfd. | 1000 | ., | | upright | 5 /- each |
| Bakelite | .001 mfd. | 5000 | | | tubular | 2/6 each |
| Dubilier | .1 mfd. | 500 | | | tubular | 3/6 doz. |
| Cardboard | .05 mfd. | 1000 | ., | | tubular | 4/6 doz. |
| Cardboard | , I mfd. | 1000 | ,, | | tubular | 4/6 doz. |
| Metal | 20 mfd. | 600 | ,, | | upright | 3 /6 each |
| Mica | .0001 mfd. | 350 | ., | 21 | wire ends | 3/6 doz. |
| Mica | .0005 mfd. | 350 | | 65 | wire ends | 3/6 doz. |
| Mica | ,01 mfd. | 500 | | ., | wire ends | 4/6 doz. |
| Metal case | 2 mfd. | 600 | ,, | ,, | upright | 2/6 each |
| Tubular | .03 mfd. | 2500 | ,, | ,, | bakelite case | 6/- doz. |
| Tubular | 50 mfd. | 25 | ,, | -11 | Alican | l/- each |
| Flat type | ,01 mfd. | 500 | ., | | paper | 6/- doz. |
| Mica | .003 mfd. | 2000 | ,, | ,, | upright | 4/6 each |
| | | | | | | |

Butterfly variable ex. SCR 522. 25 pfds. 3/16in. diam: by lin. spindle, ceramic end plates. 2/6 each.

POSTAGE EXTRA ON ABOVE

SEND S.A.E. NOW FOR BARGAIN LISTS!

METERS

Master volt meters 6in. dial, mirror scale 0/20 volts AC. 25/- ea. post païd. 0/25 volts DC. M/coil 2½in. 7/6 each. 0/500 microamps 2in. square 20/- each 0/300 volts rectifier type to measure your mains 2½in. 25/- each. 0/.5 amp thermo 2in. square for your antennae current 3/6 each. 0/3500 volts M/coil D.C. 4in. round, for, your HT. 35/- each post paid. Oil Temperature Gauges (0/100 microamps). 8/6 each post paid.

Postage extra except where stated

VALVES

| VA | LAF2 | | |
|-----------------|---------|---------|-------|
| Receiving types | : | | each |
| DH63 | *** | | 5/6 |
| EF50 red sy | Ivania | | 8/6 |
| 57 | | | 10/6 |
| 58 | | | 10/6 |
| VR65A (SP | 41) | | 4/- |
| VUIII | , | | 4/6 |
| | | | -,0 |
| Transmitting ty | pes : | | |
| | | | 35 /- |
| RCA808 | | | 40 /- |
| RK34 (DET | 19) | | 10/6 |
| 834 | | | 17/6 |
| DET18 (357 | | | 40 /- |
| 211 | * | | 45 /- |
| | • • • • | • • • • | |
| | | | 55 /- |
| 813 | • • • | | 80 /~ |
| 35T | | | 40 /- |
| 100TH | | | 60/- |
| GU50 | | | 20 /- |
| | | | |

U19/23 1500 v 250 m/a rectifier 15/- each. Postage extra Volume Controls. Most values. 2/6 each without switch.

TRANSMITTERS

COLLINS type 30J, 10-20-40-80 metres. 250/350 watts as new 295. Type 1131 converted to 10-20-40-80 metres £50. WEBS MX50 50 watts 10-20-40-80 metres £30. SCR 522 complete TX and RX £25.

All above carriage paid

PANDA RADIO CO., 58, School Lane, Rochdale Tel: 47861

SOLONS FOR ESSENTIAL

JOBS!

W. T. HENLEY'S TELEGRAPH
WORKS CO. LTD...

Use SOLONS for the jobs that matter—this modern precision tool makes soldering speedier, simpler and more reliable. 5 models: 65 watt with oval tapered and round pencil bit; 125 watt with oval tapered and round pencil bit; each with 6 feet 3-core Henley flexible. Voltage ranges from 100 to 250. Write for folder Y.10.



WORKS CO. LTD., 51-53, Hatton Garden, London, E.C.I



R.C.A. TRANSMITTER ET4336.

UNUSED AND RECONDITIONED

THIS MAGNIFICENT TRANSMITTER IS COMPLETE IN ONE TOTALLY ENCLOSED RACK AND INCLUDES AERIAL TUNING PANEL.

TUBE LINE UP: 807 C.O./Buffer, Two 813 P.A. Two 805 P.P. Class B Modulator. Four 866A Rectifiers. CONTROLS: Manual or Remote. POWER OUTPUT: Normal 350 watts, FREQUENCY COVERAGE: Normal 2 to 20 mcs continuous FREQUENCY CONTROL. THE TRANSMITTER HAS A DETACHABLE FRONT PANEL FOR INSERTION OF WILCOX GAY V.F.O. OR CRYSTAL MULTIPLIER.

20 page manual and circuit diagram with each equipment. Every Instrument is Air Tested and Guaranteed perfect.

WILCOX GAY Crystal Multiplier for use with above transmitter.

WILCOX GAY VFO for use with above transmitter. SPEECH AMPLIFIER British made with 500 ohm output, suitable for use with EF4336B.

R.C.A. ET4336 SPARES. Very large stocks of essential maintenance spares available.

McELROY-ADAMS Manufacturing Group Ltd.

(Sole concessionaries U.K. for Hallicrafter Communication Equipment)

Phone Fulham 1138/9. 46 GREYHOUND ROAD, LONDON, W.6. Cables Hallicraft London.

The efficiency of your

equipment depends on

the solder that you use

Just a single faulty connection may interfere seriously with reception or transmission. Make sure that every joint is sound by using Ersin Multicore—the 3-core solder that ensures complete freedom from "dry" or H.R. joints.



This is the Handyman (Size 2) Carton, specially made for use in the home. Contains enough solder for 200 average ioints. Price 6d.



Illustrated above is the Size 1 carton for Service Engineers and maintenance use. Price 5/-. Both sizes are obtainable at most radio and electrical shops.

MULTICORE SOLDERS LTD., MELLIER HOUSE, ALBEMARLE ST., LONDON, W.I • REGent 1411

RADIO CLEARANCE

27. TOTTENHAM COURT ROAD, W.I

SPECIAL LINE TELEVISION COMPONENTS

Comprising, Line Transformer with E,H.T. winding (gives 7KV using E,Y.51). Scanning Coils (low imp line and frame), and Focus Coil (res 10,000a, current approx. 20 mA). Special offer at 42/- the set, Post 1/6, while they last.

MEDIUM-WAVE PERSONAL RECEIVERS

3-valve medium-wave dry battery operated receiver, housed in smart bakelite box, size 7" x 6\frac{1}{2}" x 5", with plastic carrying handle. T.R.F. circuit, using 3-1.T.4 valves, with reaction. Output to pair of lightweight H.R. phones, self-contained. Frame aerial in lid, provision for external aerial, S.M. dial. Powered by self-contained dry batteries, 1-W1435 and 2-U2's. Supplied brand new, with valves and batteries. Open the lid and it plays. Covers whole M.W. band. Purchase Tax paid £4/4/0. Not ex-Govt. surplus. Postage paid

MOVING COIL METERS

2 in. Square bakelite cased 0/5mA, 6/6; 0-50mA, 7/6; 0-300v, D.C. with series res., 8/-;

2 in. Square bakelite cased 0/5mA, 6/6; 0-50mA. 7/6; 0-300V, D.C. with series res., 8/-; ELECTROLYTIC CONDENSERS

500 + 500 MF 6v 1" × 2" Lug 2/6. 250 + 250 MF 6v 1" × 2" Lug 2/6. 700 ÷ 700 MF 6v 1" × 3" Lug 2/9. 1500 MF 6v 1" × 2\frac{2}{2}" Clip 2/6. 250 + 250 MF 6v 1\frac{2}{2}" × 2" Clip 3/6. 40 ÷ 40 MF 150v 1\frac{1}{6}" × 2" Clip 3/6. 40 † 40 MF 150v 1\frac{1}{6}" × 2" Clip 3/6. 40 ± 40 MF 150v 1\frac{1}{6}" × 2" Clip 3/6. 40 ± 40 MF 150v 1\frac{1}{6}" × 2" Clip 3/6. 40 ± 275v 1\frac{1}{2}" × 2" Clip 3/6. 42 ± 10 MF 275v 1\frac{1}{2}" × 2" Clip 5/6. 32 ± 12 MF 350v 1\frac{1}{6}" × 2" Clip 5/6. 32 ± 12 MF 350v 1\frac{1}{6}" × 2" Clip 5/6. 16 ± 8 MF 450v 1\frac{1}{6}" × 2" Clip 5/6. 16 + 16 MF 450v 1\frac{1}{6}" × 3" Lug 5/6. 16 MF 450v 2\frac{1}{2}" × 2" Clip 3/3. 10 MF 450v 1\frac{1}{2}" × 2" Clip 3/6. 40 MF 150v 1\frac{1}{2}" × 2" Clip 2/9. 12 MF 50v \frac{1}{6}" × 1\frac{1}{6}" × 1\frac{1} paid, all guaranteed fresh stock.

ROTARY POWER UNITS Type 104. 12v D.C. input, outputs 250v 65mA, 6.5v, 2.5A, D.C. P.M. rotary on chassis with cover, size 8½" x 4½" x 6½", 7/-, post paid. Type 87, input 24v. output as Type 104, 6/6 post paid

P.M. LOUDSPEAKERS
61in. P.M. New and Boxed, 12/6 post paid. 10in. P.M. with Trans. 4500.1; 33/6 P.P.

SMOOTHING CHOKES 8H, 250mA, 50 z Potted 10/-

5H, 200mA, 100 z ... 5/6

MANSBRIDGE CONDENSERS 4mf. 1000v. wkg.. 3/6 each, 6/- pair, post paid

ULYDESDALE-

Bargains in Ex-Services Radio and Electronic Equipment

COMPONENTS FOR THE CONSTRUCTOR

MANUFACTURER'S SURPLUS

MANUFACTURER'S SURPLUS
Radio Cabinet. A handsome walnut
finish wooden cabinet well ventilated
with removable back panel.
External dimensions Ht. 9½ x 17 x 8 ins.
approx. External appearance facing
cabinet. Speaker opening right side.
Ht. Spins. Lth. 4½ ins. Dial opening,
left side Ht. 3½ ins. Lth. 5½ ins. Internal
dimensions Ht. 8½ ins. x 7½ ins. approx.
CLYDESDALE'S
PRICE ONLY

25/PAID

8ins. P. M. LOUDSPEAKER With transformer, standard chassis type. Brand new in original carton. CLYDESDALE'S 17/6 POST PRICE ONLY 17/6

2 GANG VARIABLE
CONDENSER
Cap. per section, 0.00035 mfd. Size—
2½ × 2½ × 1½ins. with standard spindle.
CLYDESDALE'S
PRICE ONLY
POST 9d.

3 GANG VARIABLE
CONDENSER
Cap. per section 0.0005 mfd. Size—
4 × 24 × 24 ins. with standard spindle.
CLYDESDALE'S 7/6 POST 9d.

VARIAC TRANSFORMER
Type 200C.U. Ref. ZC20334. Three
Hole Flange Mounting. Input II5
volts A.C. Output 0/135 volts A.C.
at 800 watts. Dim Ht. 5½ x 5½ x 5½ins.
Wgt. 91lbs.
CLYDESDALE'S
23/15 POST

PRICE ONLY

£3/15

RESISTORS
Wirewound fixed 5 watt, 80, 33 ohms at 1/6 each. 3 watt, 3.5K, 2.2K, 1.8K, 1.5K, 320, 200, 150, 140, 33 ohms at 1/e each. 1.5 watt, 1.5K, 1.2K, 1K, 200, 150, 33 ohm at 6d. each

RADIO CABINET



Smart Plastic Cabinet, with ornamental speaker grill and dial apertures, top front centre. Col., walnut, mahogany, white and black. External dimensions: Ht. 12 × 7½ × 6½ins. Internal dimensions: Ht. 11 × 6½ × 4½ins. CLYDESDALE'S 15/- POST PRICE ONLY

VIEWMASTER TELEVISION
Build it yourself Circuits with
templates and all data.

London, "A" Sutton Coldfield
"B" Holme Moss and Kirk-o-Shotts
"C" PRICE 5/- EACH.

All components normally in stock Subject to manufacturers production. Coils for ALL Areas including:—Holme Moss and Kirk-o-Shots 2/- ea. Set of Coils, Filter and Choke 30/- ea. Post Paid. Large and varied selection of Books on Radio and Television always available. Also Circuits of Ex-Service Units.

NEW LIST OF EX-SERVICE ITEMS NO 8. Price I /6 PRICE CREDITED ON FIRST PURCHASE OF 10/- OR OVER.

CONDENSERS

Tubular wxd, (picto covered) 600V.
wkg, 0.056, 0.039, 0.011, 0.0082,
0.0033, 0.0092, Mfd, at 9d, each,
400V. wkg, 0.033, 0.027, 0.0082, 0.0056,
0.0047, 0.0039, 0.0027, 0.0018, 0.00082,
0.0068 Mfd, at 6d, each, Ceramic
Tubular, 180, 120, 102, 97, 82, 68, 56,
47, 39, 33, 27, 15, 12, 8, 5.6, 47, 39, 9f,
at 6d, each, Silver Mica 2°, 6000,
450, 4000, 1000, 500, 300, 250, 230,
220, 150 pf, at 9d, each, 5000, 2000,
504, 450, 432, 356, 175, 135, 75, 47, 45,
30, 20, 10, 8 pf, at 6d, each.

Order direct from:

LYDESDALE Supply Go. Ltd.

2 BRIDGE STREET, GLASGOW C.5. Phone: SOUTH 2706/9 Branches in Scotland, England & N. Ireland

BROOKES CRYSTALS

3851 KC/S

"SENSITIVE TRF RECEIVER"

(Amos & Johnstone W.W. November Issue)

SMITHS

of EDGWARE ROAD

THE COMPONENT SPECIALISTS

Can supply ALL the parts as used by the designers, for this amazing receiver.

TOTAL COST about Send For Complete Priced List of Parts

H. L. SMITH & CO., LTD.

ELECTRONIC COMPONENT SPECIALISTS 287/9 Edgware Rd., London, W.2

Tel. Paddington 5891. Hours 9 till 6 (Thurs. 1 o'clock)

Near Edgware Road station, Metropolitan and Bakerloo

BROOKES

CRYSTALS

with a World-Wide Reputation for Quality

TYPE "SM"

Range 3 to 17 mc/s.

Hermetically sealed metal can 1.125" high under pins, 0,825" wide, 0.457" thick, with 3/32" diameter pins at 0.490" centres.

OOKES CRYSTALS LIMITED

10 Stockwell Street, Greenwich, Phone: Greenwich 1828. Grams: Xtals Green, London. Cables: Xtals. London

T. V. I.

SPECIFIED FOR THE **G5RV TRANSMITTER**



5 Wide Band Couplers 21/- each 1 5-Band Turret ... 54/- each

Delivery ex. Stock from all LABGEAR S.W. Agents For details write to:

LABGEAL

Willow Place

CAMBRIDGE (Cambridge) LTD.

SAMSONS=

SURPLUS STORES

36Ft. AERIAL MASTS R.A.F. Type 50 Complete kit consists of 9 Tubular Steel Sections length 4ft. diameter 2in Set of pickets, Top plate, guys and all fittings. Brand new in canvas carrying bags. Ideal for TV aerial masts £8/10/0 Carr. 7/6.

E.D.C. ROTARY CONVERTORS DC input 200-240v AC output 220-230v 175 watts. Completely shrouded in metal cases £12/10/0 Carr. 5/-.

HEAVY DUTY TRANSFORMERS Prim 200-240v 50cy. Sec. 6.3v 15amps. 19/6 Carr. 1/-Prim 200-250v 50cy. Sec. 45v 2amps. Completely shrouded in metal case 25/- Carr. 1/6. Prim 180-230v 50cy. Sec. 4.2 - 4.2 v 10amps 25/- Carr. 2/6.

ADJUSTABLE THERMOSTATS 37-85°F approx. size $3\frac{1}{2}$ in. \times $\frac{3}{4}$ in. \times $\frac{3}{4}$ in. 5/6 Post 6d. 500-0-500 Microammeters centre zero blank scale 2½in. panel mounting 25/- Post 1/-.

SIEMANS INERT CELLS 12 v size 5in. 2in. 2in. 2/9 Post 6d.

=== 169/171 EDGWARE ROAD : LONDON, W.2. Tel : PAD 7851

125 Tottenham Court Road, W.I. Tel: EUS 5982 Hundreds of Bargains for Callers

Edgware Road Branch Open All Day Saturday. All orders & enquiries to our Edgware Rd. branch please

Benson's Better Bargains =

VALVES: IS4, IS5, IT4, IRS at 9/-; 2X2 VR65, VR65A, VR66, 7V7, 9004, 9006, 12SH7, CV6, VUI20, CV54, 6H6 at 3/6; 574, 6AG5, 6B8M, 6C4, 6J7M, 6J5M (GT), 6N7M, 12SI7, 6X5, 12SR7, 12A6, EF54, EC52, EBC33, EL32, CV66, AC6/pen, SG2/15, Pen 46, 1625, ATP4, 9002, 6K7, SP4, KT2, 3Q5, 6L7M, EK32, VR150, 72/A, VS1/0A, VS70, at 7/6; Pen 25, 717A, 5Z4M, RK34, 6L6G at 8/6; SU4G, KT66 at 10/-; 6AC7, 12SK7, 954, 955, 956B, 9D2, EF39, EF50, ARP12, ARB, 9003, 65H7, 9001, ML6 at 5/6; EA50, 7193, 12H6, EB34 at 2/6; Over 2000 BVA type valves at below list prices. (Enquiries, SA, E. Please), B.V.A., types at 10/-; EL41, UF41, UCH42, UY41, ECL80, EZ40, EF41, EBC41, UAF42, UBC41, 12SC7, 7/6; 35L6GT, 10/-; 6F6G 10/-; ECH35, 10/-; NGT17/6; NEONS, SBC/DCL, 80/100v.2/-; MOBILE RXS (ex Police) Xtal controlled, 95mcs, Grey met, case approx if (F, NEONS, SBC/DCL, 80/100v.2/-; MOBILE RXS (ex Police) Xtal controlled, 95mcs, Grey met, case approx if 2/6, Bork Similar to Rxs., Valves: RX3/46, EL6G, at 22.6, Bork Similar to Rxs., Valves: RX3/46, EL6G, at 22.6, Bork Similar to Rxs., Valves: RX3/46, EL6G, at 22.6, Bork Similar to Rxs., Valves: RX3/46, EL6G, at 22.6, Bork Similar to Rxs., Valves: RX3/46, EL6G, at 22.6, Bork Similar to Rxs., Valves: RX3/46, EL6G, at 22.6, Bork Similar to Rxs., Valves: RX3/46, EL6G, at 22.6, Bork Similar to Rxs., Valves: RX3/46, EL6G, at 22.6, Bork Similar to Rxs., Valves: RX3/46, EL6G, at 22.6, Bork Similar to Rxs., Valves: RX3/46, EL6G, at 22.6, Bork Similar to Rxs., Valves: RX3/46, EL6G, at 22.6, Bork Similar to Rxs., Valves: RX3/46, EL6G, at 22.6, Bork Similar to Rxs., Valves: RX3/46, EL6G, at 22.6, Bork Similar to Rxs., Valves: RX3/46, EL6G, at 22.6, Bork Similar to Rxs., Valves: RX3/46, EL6G, at 22.6, Bork Similar to Rxs., Valves: RX3/46, EL6G, at 22.6, Bork Similar to Rxs., Valves: RX3/46, EL6G, at 22.6, Bork Similar to Rxs., Valves: RX3/46, EL6G, at 22.6, Bork Similar to Rxs., Valves: RX3/46, EL6G, at 22.6, Bork Similar to Rxs., Valves: RX3/46, EL6G, EL6G,

MAINS TRANS. New, std. inputs 50c. Outputs, 230v. (S.E.) 20ma., 6v. IA 12/-; 350v. 80ma., Univ. LTs 18/-; similar 250v. 18/-. Cellulose Cement 1/-bot. Condensers, block, 8mfd. 440VAC Wkg. 5/-, 4mfd. 750vw 3/-. Sprague tub., 01 IKV 6d., Fuse-holders, single 6d., twin 8d., Panel, single 1/-; Fuse-clips 3d. pr., Fuses 1½in. carridge 4½d. each. Terminals B/Lec, black, insulated 9d.: METERS: 500 ma RF 2in. 5/6; 40/120ma 2in. 6/6 Mine Detector Amp with 3x IT4 etc. 28/6, chassis only 3/6. IFTs, canned, new 10/13mcs 2/-, 1/6. 10mcs for G2IG WB Couplers, 2/9. Coilformers 2in. x ½in. 4 for 1/-, Morse keys, small, brass 2/6. Vibrapacks, Mallory 12v synch. 150v. 30ma 12/6; Vibrators 2v. synch. 7pin UX, 6/-. Cable, 5 core rubber, 2yd lengths 1/6, Spindle couplers,

brass; concertina or insulated 9d. each; Eddystone type 1/3. Chokes, RF 4 pie Rx 9d., TX 1/-; LF 5H 150ma 120u 5/3, 10H 250ma 12/6. Muirhead Dials (black) 7/6. Ferranti 30w Mod. Trans, 2: 1 ratio 10/-. ET4336 Driver Trans. 1: 1, 8/6. XTALS: 100kcs, 2/ins. or 3-pin 12/6; Dynamotors 9v. to 450v. 9/-; 24v. to 250v/6v 5/6; 28v. to 285v. 7/6. CO-AX: Plugs/Skts. Pye: 5/- doz., D.E. Skts. 1/-, Triple skts. 1/-, 3-way skt/plugs 1/-, Vitreous resistors: 20k, 120w, 350u, 20w, 20k, 50w, 300, 25w, 400; 25w, 65k 10w, 9k Tap 2k 25w, 21k Tap 3k 15w, 15k 25w, 3k 12w, 30µ, 30w, each 1/-, AERIAL c/o RELAYS 12v. balanced, 4/6; Price Bros DP c/o, 28vdc 12/6. HANDDRIVEN GENERATORS. outputs 28/300v 9/- RXS. R.3/ARR.2X. 234/258 mcs. Valves-3/6AKS, 7/9001, 1/12A6. New condition, each £4. R78, less valves, xtal, tuning knob. 10/6. R28/ARC5. 100/150mcs, 11 valves, new 45/-, HANDSETS, Self-energised, with bracket, 25/-, pr.


LINECORD. 3 way .3A $(60\mu \text{ p.ft})$ 1/- yd. VALVE-HOLDERS, English, pax asstd. doz. 5/-. INSULLATORS: Beehive $2 \pm in$. ceramic 9d. ribbed 3ins. glass, 1/-. Single standoff chassis, 4 for 6d. Glass lead-thru' chassis type, 6 for 1/-. Thru' chassis, double cone 4 in. 1/-. Aerial, 4 in. metal ends, 1/-. Aerial double "U." cer. 6d. Chassis thru' double $\frac{2}{3}$ in. cones, cer. 9d. Pillars, 2 in. cer. 6d. Double-cones with skirt 6d. Aerial spreaders, cer. 9 in. 9d., Aerial insulators, black torpedo, 3d. Cable 3 core, braided non-kink, 9d. yd. Perspex CRT windows $5 \pm ins$. $5 \pm ins$. 1/-; Lampholders, panel, ruby (Bulgin) metal, 1/6; bakelite, 1/-. 3 pin (sunken) mains 91/5kt. 3/6, 2 pin, chassis type, 1/3. R3132, soiled, 65/-.

LISTS AVAILABLE 14d. S.A.E.

Terms : C.W.O. CARR. PAID OVER 12/6. S.A.E. enquiries please ==

W. A. BENSON, 308 Rathbone Rd., Liverpool, 13 STONEYCROFT

YOUR EQUIPMENT CAN HAVE THE PROFESSIONAL LOOK— BY USING WODEN POTTED COMPONENTS



Woden Potted Transformers and Choken ensure a clean layout with uniform smart appearance. They are used by many leading radio and television manufacturers, and this is sufficient testimony to the high standard of efficiency which characterises these components. Availiable for "Wireless World" Williamson Amplifier. "Electronic Engineering" Home-built Televisor and other popular circuits

THE EQUIPMENT SHOWN IS THE TOP BAND CABINET TRANSMITTER AS DESCRIBED IN THE "SHORT WAVE MAGAZINE."

ge

Send for illustrated literature and price lists of our complete range

MOXLEY ROAD BILSTON STAFFS

JTL

THE RADIO & ELECTRICAL MART

OF 253-B PORTOBELLO ROAD, LONDON, W.11

Phone: Park 6026 Please add postage when writing.

Valves. 155. 1R5. 12/6; 1T4, 154, 10/6; 354, 3V4, 10/6; 6AG5, 10/6; 117Z6, 12/6; 6SH7, 6/6; EF50, 8/6; 9003, 6/6; 9001, 9002, 7/6; 955, 954, 6/-; 5G215, 6/6; Pen 220A, 6/6; 6V6GT, 11/6; TT11. 8/6; 6Q7G.T., 10/6; 6SN7G.T., 12/6. 5Y3G.T, 10/6; YG3.10/6; MU14, 10/6; VR150, 10/6; 5Z4, 10/6; VP4B, 11/6; 42, 10/6. 25L6GT's, 315/6GT's, 11/- 6K8GT's 14/6. EF36, EF39, EBC33 8/6.

Selenium Rectifiers. H.W. 120mA, 8/6. F.W. 6-12 3A, 14/6, 4A, 26/-. 12v ½ amp., 5/6. Post paid

New and Boxed P.M. Speakers. W.B., 2½ 14/6 P.P. Rola 8ins. P.M. 21/6.

New IN34 Germaniam Crystal Diodes with wire ends, 5/6, P.P.

Mains Transformers. Input, 200/240v. output 6.3v. 1.5A, 10/-. 350-0-350v. or 250-0-250v. 80mA, 4v. and 6:3v. 4A and 4v. and 5v. 2A, 22/6. Trans.: 200/240v. output 3, 4, 5, 6, 8, 9, 10, 12, 15, 18, 20, 24, 30 volts at 2 amps, 21/3. One Year's Guarantee. Post paid.

RF24 Units. Converted to 28 mcs band variable tuned with 100-1 geared SM. dial. Complete with plug and leads for immediate use. £3. Post paid. Deaf Aid Miniature Valves. DL72 and CK512AX. New, 9/-. P.P.

Army Morse Key and Buzzer Practice Set. 6/6 New and Boxed.
0-500 microammeters 2in. 14/6. P.P.

Special Offer. 'Scope Unit. Containing VCR138/ ECR35, 3½in. CRT with mu-metal screen. 2-EF50's, 2-EBC34's. Pots and the usual resistors and condensers, in steel case, 6in. x 6in. x 15in. Can be modified as a standard scope in a few hours and only requires external power pack (which would cost £3. Price 70/- post paid with conversion data.

D.P.D.T. Relays. Operate at 200/300 volts D.C.. 6mA., 13 /- P.P. D.P. Change over 8 /6. Make and break. We can also supply any combination voltage

2 volt Battery Receivers 190/200 Mcs. Complete with 2 valves. Unused 14/-.

M/C Microphone with Switch, 6/6, P.P. Transformer to match, 5/- P.P.

New odd Freq. Crystals between 6 to 9 mcs 3/6 each P.P. Spot freq., 5/6; Amateur band 12/6.

Trans. 230/6.3v. ½ amp., 6/6 P.P.

Army Morse Keys, 2/- P.P.

200/240 volt A.C. Alarm Bells, 3/6 P.P.

10H-120MA. Shrouded Chokes, 7/6 P.P. 6 volt Vibrator Units. Complete in black steel case, $7\frac{9}{8} \times 5\frac{5}{8} \times 3\frac{1}{2}$ ins. Output 200 volts, 40 mA., 22/6 P.P.

2 — Complete A.C. 240v. Army Film Unit, Sound on Film 35mm. Projectors — (less lenses, which are obtainable). Amplifiers and Speakers. £50 each. Write for details.

INDEX TO ADVERTISERS

| | | | $Pa\mu$ |
|------------------------|--------|---------|----------|
| Adcola | | 100 | 74 |
| Alpha Rac | | | 76 |
| Altham Ra | | 1111 | 76 |
| Anglin, J. | | 214- | 76 |
| Ashworth. | H. | 20.00 | 76 |
| Audigraph | | 200 | 76 |
| Automatic | Coil | 16000 | ··· 70 |
| Bensons | | | 71 |
| Brookes Cr | ystal | s. Ltd. | 71 |
| Brown, S. | | | 76 |
| Burn Engi | | | 76 |
| Candler Sy | | | 76 |
| Clydesdale | | | |
| Cook Furn | | | |
| Easibind | | 22 | 768 |
| Easibind Electrad R | adio | | 766 |
| Electradix | Radio | os | 765 |
| | | | 767 |
| E.M.I. Field, N. H | I. | ip | 763 |
| Gage & P | ollard | | Cover ii |
| | | | 708 |
| Henry's | | | 71- |
| Hoile, A.C. | | | 768 |
| H.P. Radio | | | |
| Johnsons | | | = 0= |
| Labgear | | | 767 |
| | | **** | 711 |
| Lyons Rad | | *** | 706 |
| McElroy A | | | |
| Multicore | | | 709 |
| Panda Rad | 10 707 | 766 8 | |
| P.C.A. Rad | | | 761 |
| Pullin (M.I. | | 859 | 762 |
| Radiocraft | | 100 | 768 |
| Radio and | | | |
| Radio Clear | | | 709 |
| Radio Exch | ange | | 706 |
| Radio Servi | icing | Co. | 765 |
| Radio Supp | | | 761 |
| Rollett, H. | | | 767 |
| Samsons Su | rplus | Stores | 711 |
| Small Adve | | | |
| Smith, H.L | | QUA | 710 |
| Southern R | adio | 28.5 | 762 |
| T.C.M. | -1974 | 1.99 | 707 |
| Whitaker | 540 | • 4, •, | Cover ii |
| Woden | *** | Ven | 712 |
| Young | 1.65 | 200 | Cover iv |

SHORT WAVE MAGAZINE

FOR THE RADIO AMATEUR & AMATEUR RADIO

Vol. IX FEBR

FEBRUARY 1952

No. 103

CONTENTS

| D44 | | | | | | | | | Page |
|--------------|-----------|---------|---------|----------|---------|----------------|------------|---------|------|
| Editorial | 4.00 | 45% | 54400 | in g | | 1.400.3 | 254 | 0.6.4 | 715 |
| The Structu | re of a | Natio | nal So | ociety | by The | Editor | | 34.4 | 716 |
| The W2ZXM | I/MM I | Epic | | | | 201 | 2.1 | | 721 |
| Two-Metre | | ement | Sta | ck & | y W. | C. Brad | ford, | A.M. | |
| Inst. E. | GM3D1 | Q) | . 115 | • • • • | | | | • • • | 722 |
| Predicting F | ropaga | tion (| Condit | ions b | y R. M | . Prevet | t (G3E | KG) | 728 |
| DX Commer | ntary by | L. H. | Thom | as, M. | B.E. (G | 6QB) | | 1.4 | 734 |
| Random Jot | tings b | y The C | old Tir | nek | 100 | 39.4 | *** | 191.469 | 742 |
| Here and Th | iere | | 151 | | ••• | Total le- | 205 | | 743 |
| VHF Bands | by E, J | Willu | ıms, B | .Sc. (G | 2XC) | | *** | 40.4.4 | 744 |
| Starting on | Seventy | cems | by W. | J. Cra | wley (C | (2 1 Q) | | AX. | 751 |
| Abstracts of | Intere | st | | | .4. | metric) | 100 | 2.54 | 753 |
| The Other M | Ian's S | tation | -G13 | IBC | th Mig | 250 | 60 k. inc. | (0) | 755 |
| The Month | with the | Club | s—Fre | m Rep | orts | otto * Para | A 40e | Did-1 | 756 |

Editor: AUSTIN FORSYTH, O.B.E. (G6FO)

Advertisement Manager: P. H. FALKNER

Assistant Editor: L. H. THOMAS, M.B.E. (G6QB)

Published the Friday following the first Wednesday each month at 55 Victoria Street, London, S.W.1. Telephone: Abbey 2384 Annual Subscription: Inland 24s. Abroad 24s, post paid

Copyright Reserved throughout the World

AUTHORS' MS

Articles submitted for editorial consideration must be typed double-spaced with wide margins on one side only of quarto sheets, with diagrams shown separately. Photographs should be clearly identified on the back. Payment is made for all material used, and a figure quoted in the letter of acceptance. It is a condition of acceptance that copyright of all material used passes to the Short Wave Magazine Ltd., on publication.

THE SHORT WAVE LISTENER ASSOCIATED WITH THIS MAGAZINE IS SPECIALLY FOR THE RECEIVING ENTHUSIAST

HENRY'S

OSCILLOSCOPE TYPE 3BPI. We have pleasure in offering a 'scope designed primarily for simplicity and low cost at the same time giving reliable and consistent results. The Service engineer will find this an invaluable instrument due to its compactness, simplicity and speed of interpreting faults in radio receivers, checking transmitters, modulation, depth, etc.



Specifications

Amplifier: Max. Gain. Peak to Peak = .3 volts per cm. Frequency response 10 c/s—100 k/c. Flat = 100 c/s to 50 k/c. Time Base: frequency range 5 c/s —30 k/c.

Dimensions: 8½ x 6½ x 11½. Weight 17½lb. Black crackle finish.

Price: Brand New, £14/14/0, carr. pd.

MAINS TRANSFORMERS. 250-0-250, 90 m a., 6.3 v. 3 amp., 5 v. 2 amp., input 110 v., 250 v. £1, post 9d.

EX-MANUFACTURERS, 350-0-350, 100 m/a., 6.3 v. 4 amp., 5 v. 2 amp., input 200/250, **25**/-. REPLACE-MENT TYPE, 350-0-350, 90 m/a., 4 v. 6 amps., 4 v. 3 a.ps., input 200/250, 18/6. DUAL PURPOSE TYPE, 350-0-350 80 m/a., 6.3 v. tapped 4 v. at 3 amps., 5 v. tapped at 2 amps., 4 v., 20/- (post 9d.).

RECEIVER TYPE 25. The receiver portion of the T/R 1196. Covers 4.3—6.7 Mc/s. and makes an ideal basis for an all-wave receiver as per Proctical Wireless, August. 1949, issue. Complete with valves type EF36 (2), EF39(2), EK32 and EBC33. Supplied complete with necessary conversion data for home use, 35/-. New condition.

GERMANIUM CRYSTAL DIODES, complete with full wiring circuit and diagram, 4/6.

METAL RECTIFIERS. S.T.C. 200 volts 75 m/a., 6/-; G.E.C. 6 volts | amp., 4/-; Westinghouse 12 volts 2 amps., 12/6; Pencil Type E.H.T., 600 v. | m/a., 4/7; Pencil Type E.H.T., 1,000 v. | m/a., 6/-; 12 v. 34 amps., 17/6.

S.T.C.R.M.2. 125 v. 100 m/a., 4/6.

R.3515 1.F. STRIP. A complete t.F. Unit. comprising 6 SP61 I.F. Stages, tuned to 13.5 Mc/s., 1 EA50 diode detector, and 1 EF36 or EF39 output or video stage. A few modifications only are required to adapt this unit which will give pictures of extremely good quality. Price complete with valves and foolproof modification instructions, is 45/-, plus 5-carriage and packing Limited quantity only.

RECEIVER R.1355.—As specified for "Inexpensive Television." Complete with 8 valves VR65 and 1 each 5U4G, VU120, VR92, Only 55/-, carriage 7/6. MOVING COIL METERS. 0—5 m/a. square panel mounting 2in. scale, 7/6; 0—50 m/a., square panel mounting, 2in. scale, 7/6; 0—50 m/a., square panel mounting, 2in. scale, 7/6; 0—20 amps., square panel mounting, 2in. scale, 7/6; 0—300 v., square panel mounting, 2in. scale, 12/6; 0—40/120 m/a., double reading round scale, 12/6; 0—40/120 m/a., double reading round scale, 12/6; 0—1,500 v. Electrostatic 2½in. scale round 25/-; 0—100 v. A.C. rectified type, 2½in. round scale, 25/-.

POWER UNIT \$532. Complete with 5Z4G VU120, .! mfd. 2,500 v. wkg. relay and 80 v. input trans., 15/-, new condition (post 1/6).

RECEIVER UNIT TYPE 159. Containing VR91, VR92, VR65 and 24 v. selector switch. New condition, 151- (post 1/6).

CATHODE RAY TUBES. VCR97, brand new, in original crates. Guaranteed for full picture on television, 45/-, 5CPl, brand new, 25/-, plus 5/-carriage, 3BPl complete with base, holder and shield in metal case. Ideal for 'scope 25/-, 2/6 carriage.

TUBE ENLARGING LENS for VCR97 or 5CPI. Double your picture area, without distortion. Easy fixing. Really amazing in performance. Only 25)-6in. Masks. standard. For rectangular picture, 7/6.

E.H.T. TRANSFORMER for VCR97. Input 230 v., output 2,500 v., 4 v. 2-0-2, 39/6.

E.H.T. TRANSFORMER for 5CPI. Input 230 v., output 3,250 v., 6,3 v. at 0.6 a/m. 2-0-2 v., 39 /6.
"HIGH-VOLT" R.F. OSCILLATOR. 5—7
K.v. at 250 µ/a., £5/10/3; 12.5 K.v. at 250 µ/a., £10/10/2.

CONDENSERS. I mfd. 2,500 v.w., metal or bakelite, 2/6. Electrolytics, 8 mfd. 450 v.w., 2/6. 8 × 8 mfd. 4/-. 16 mfd. 450 v.w., 3/6. 16 × 16 mfd. 450 v.w., 3/6. 16 × 16 mfd. 450 v.w., 5/-. All midget Tubular Cans, cardboard sleeves. 60 mfd. x 40 mfd. 350 v.w., size 4‡ins. x 1in. 7/6. Bias Condensers, 25 x 25 mfd. 50 x 12, 12 x 50, 1/6; 50 x 50, 3/-. All new stocks—NOT surplus.

VR91 (EF50). Red Sylvanian. Brand new, original boxes U.S.A., 10/-; Silver, brand new original boxes, British. 8/6; red or silver ex-units guaranteed, 6/-.

6/-.

CONDENSERS—TUNING. 2-gang. 0005 standard ½ spindle. 5/-: 2-gang. 0005 standard trimmers, 7/6: 3-gang. 0005 with ceramic insulation, ½ spindle. 7/6: 4-gang. 0005 with ceramic insulation, ½ spindle, 7/6: 4-gang. 0005 with ceramic insulation. ½ spindle, 5/-- will be considered to the constant of th

RCA 931A PHOTO-ELECTRIC CELL AND MULTIPLIER. For tacsimile transmission, flying spot telecine transmission and research involving low light-levels, 9-stage multiplier. Brand new and guaranteed, only 30/£. Data sheets supplied.

PUSH-PULL OUTPUT TRANSFORMER. U.S.A. potted type primary 10,0000 sec., 20, 80, 150, 15 watts, 21/-.

No. 38
RECEIVER.
Complete with throat mike, 'phones,'
innetion box and aerial rods in canvas bag. Freq,
range 7.4 to 9 mc/s. All units are as new and tested
before despatch. As supplied to Overseas Police
Forces. £4/19/6, carriage 2/6.

WALKIE-TALKIE TYPE 46. Complete with six valves, 2 VP23, HL23/DD, QP25, TP25 and ATP4, 8 aerial rods, I.F. trans., I.6 kc/s. In new condition but less transmitting components and coils removed by M.O.S., 5/F. carr. pd.

WEARITE. 705 Coil Pack, 3-wave band, 37/10; 400B Min. I.F.T. 465 14/- pair; 501 and 502, 465, 14/-.

If unable to call please send stamp for Current Comprehensive Component List.

5, HARROW ROAD, W.2

We are situated at the junction of Edgware Road and Harrow Road, facing Edgware Road Tube Station
OPEN ALL DAY SATURDAY
Telephone—PADdington 1008/9 & 0401

SHORT-WAVE FOR THE AMATEL AMATEL AMATEL

FOR THE RADIO AMATEUR AND AMATEUR RADIO

EDITORIAL

Economics

During the last two years, and particularly in the last twelve months, publishing costs have risen steeply and alarmingly especially in regard to paper, the raw material of publishing, which is now about twice the price it was a year ago, and promises to go higher yet.

All publishers are faced with the same problem, and for us the solution became one of two alternatives: Reduce the size, or increase the cover price.

We have chosen the latter course, not because it is the easiest (quite the reverse), but because thereby we can also enlarge SHORT WAVE MAGAZINE and so make it a much more attractive proposition to the reader.

Hence, effective with the next issue, which is No. 1 of the new volume, the MAGAZINE cover price will be advanced to 2s. 6d. But it will also be much bigger in terms of page area, with a completely re-designed cover, and of much improved layout and appearance inside. We shall have more space for features and articles we have long wished to bring within the orbit of SHORT WAVE MAGAZINE; and altogether our objective has remained, as it always will, to give the reader the best possible value for money.

When they see the MAGAZINE in its new format, we feel sure readers will agree that we have taken the right course.

Auram Fodyl

The Structure of a National Society

AN EXAMINATION OF PRESENT PROBLEMS AND SOME PROPOSALS FOR THEIR FUTURE SOLUTION

By AUSTIN FORSYTH, O.B.E. (G6FO) (Managing Editor, Short Wave Magazine)

BACKGROUND

THOSE readers of Short Wave Magazine who are also members of the Radio Society of Great Britain will be well aware that recently there has been something of a boil-up, with an "exchange of views" carried out in the public print, and no marks gained by either side.

It is widely, but quite erroneously, supposed that this is some new angle on a long-standing disagreement or quarrel between the National Society and SHORT WAVE MAGAZINE, and that we are attempting to sabotage the RSGB for

nefarious purposes of our own.

In fact, there has been no disagreements, no arguments and no quarrels—because there has never been any discussion on which a disagreement could be founded. Such contacts as may have occurred have been purely personal and social, with but slight efforts for any

sort of co-operation.

The reasons for this strange state of affairs will not be very obvious to the RSGB membership at large, though they have been quite clear to those directly concerned for at least the last five years. These reasons come down to the factor of competition; as it has turned out for the National Society, this has meant a critical and disparaging attitude on the part of important sections of its membership, mainly in regard to the BULLETIN in comparison with MAGAZINE. For us, it has meant on the one hand abuse for "not supporting the RSGB" and on the other a demand for a "new society for Transmitters Only." We, for our part, are in the additional difficulty that while the majority of RSGB members are readers of the MAGAZINE, we have quite as large a body of readers who are not, and have no interest whatever in the matters to be discussed here.

Hence, until recently our policy had been to hold a balance between these interests—which indirectly has been of the greatest service to the RSGB itself, as thereby the Society has been protected from a great deal more public criticism than it would have had if our columns had been open for correspondence of this sort. This is an important point which has been completely lost sight of by practically all those who have vilified us for not "supporting" the national society. During a very trying period for the RSGB, we gave it the best sort of support it could possibly have had—by preventing the MAGAZINE from becoming the focus for public criticism of the Society. (And if any-body challenges us on this point, all the letters are still on file!).

However, looked at from the point of view of the RSGB hierarchy, the very existence of SHORT WAVE MAGAZINE quite irrespective of its policy linestarted to become an embarrassment and a menace as long ago as 1946. Why? Because the MAGAZINE provided. as it still provides, so much of what is required by the licensed operator and the potential amateur transmitter. This is a general statement which we do not propose to argue out in detail here, but we believe it to be true. At any rate, its effect is that for years now there has been no need for licensed amateurs to join the RSGB or renew membership. and it would be true to say that the steady decrease in RSGB membership is at least partly due to many members having to decide (for economic or other reasons) between RSGB membership and a MAGAZINE subscription.

If these trends are not very obvious to the casual reader or the lukewarm RSGB member "out in the country." they are to those who shape the Society's policy, as they are to us. If our reasoning is accepted as fitting the facts, it will also be clear why, on the RSGB side, the existence of Short Wave Magazine came to be looked upon as a menace. In this atmosphere, and with such a condition of mind, any question of real

co-operation became difficult, if not impossible, whatever lip-service may have been paid to the principle of co-operation. There would be the feeling of giving away information to the MAGAZINE, and therefore advantages. and in countless ways it would almost subconsciously become policy on the part of RSGB Hq. to avoid co-operation, rather than to seek it—as, in fact, has happened.

More recently, it also became RSGB Hq. policy to disparage Short Wave MAGAZINE and publicly and privately to impute to the writer personally the most unworthy motives, without attempting any sort of analysis of the situation or seeking in what way a basis of cooperative working could be evolved. It has been assumed that we are "anti-RSGB" and that the MAGAZINE, or, the writer, was only waiting for an opportunity to start a rival organisation. In fact, the writer has never been anti-RSGB in the concept of a national society, and it is only the RSGB Hq. group who have ever said that it was we who intended to start a new union! What we have done is to report "as a matter of public interest" that there was a feeling afoot for the idea of a new society.

Representation

A holier-than-thou attitude has been sustained by the RSGB hierarchy on the topics of Representation and Commercialism. Large claims have been made before the membership in connection with such matters as licensing. But all the RSGB can do, and has ever done, in this respect is to negotiate with the Post Office on matters of detail. And it is fair to say that they have discharged this responsibility with credit and ss. But given that amateur transsuccess. mission is, in the first intance, to be permitted at all-which is a high-level Government decision in broad principle —it is then for any organisation or undertaking active in the field of Amateur Radio to negotiate with the GPO, as the issuing authority, on the points of detail-such as bands, power, restrictions, the form of the licence and so on. And as we have said already, such negotiations are not the monopoly or prerogative of any particular body; and it is as well that the RSGB membership should understand this, whatever inspired remarks may have been made at the opening of the recent Exhibition. In the past, our own attitude has been that while we have always felt free to take up points with the Post Office, we have considered that, as the RSGB has undertaken and discharged this responsibility to the general satisfaction, a third party would merely complicate matters, delay proceedings and perhaps embarrass the authorities. But the decision to adopt this line of policy has been our own, and in no way has it been, nor could it have been, imposed upon us.

Commercialism

On the subject of Commercialism, of which Short Wave Magazine has been so frequently accused—as if it were a grave social failing or misdemeanour, instead of a tax-paying asset to the community—there is a great deal of confused thinking and misrepresentation, about which much could be said. But of what there can be no doubt is that the RSGB has, by a gradual process, itself been allowed to become a commercial publishing concern, competing in many directions on the open market. There can be no valid objection to this on our part so long as the membership understands what is going on, and the RSGB Hq. group itself refrains from using the term "Commercialism" as an epithet to disparage its competitors with those of its membership who do not appreciate the true position.

We have already drawn attention to the heavy losses which these publishing activities have incurred, are incurring and will incur in the future. It is probably fair to say that the only publishing venture which has ever shown the membership a profit was the RSGB "Amateur Radio Handbook," which sold by the 100,000 during the war when the Society had a clear run and no competition of any kind-when, in fact, there was a large market and nothing else on offer. The Society's reserves were all built up during this period. They will now have to be used to meet the loss on adventuring in the present highly competitive publishing field, for which the RSGB Hq. group has neither commercial experience nor a mandate from the membership.

Responsible Comment

We conceive it to be our duty and one of the functions of the MAGAZINE, as an independent publication, to comment on anything which seems to us to touch upon Amateur Radio, in the sense of "fair comment on matters of public

interest." It is astonishing that this should be guestioned by anybody, or that it should be imagined that the RSGB, because it is a national society, should be immune from public criticism of any kind. What would newspaper readers think if recent public criticism of the Air Ministry regarding the supply of new aircraft types for the Royal Air Force had been avoided or suppressed on the grounds that it might weaken the authority of the Air Staff with the Ministry of Supply? Or if details about the provision of winter clothing for the Commonwealth Division in Korea had been held back for fear of upsetting the relationship between the War Office and the troops? Or if comment about the affairs and organisation of a particular trade union had not been permitted in print because all the members of that union were not readers of the newspaper concerned?

That such an article as this could come to be written at all is itself a reflection on the post-war management of the Society's affairs, and this, in turn. suggests that some new approach is called for, more in keeping with the needs of the times and less related to the procedures of the past. The whole pattern has changed and the RSGB-or. for that matter, any other similar national organisation—has long since ceased to be, by right, the final arbiter in the affairs of Amateur Radio. healthy and competitive press has come into being, to fish in the same pool. And there are now a great many licensed operators who no longer need to join any organisation for the active pursuit of their hobby.

It will by now be fairly evident to the patient reader that actually the atmosphere for co-operation between the Society and the MAGAZINE has never really existed—that in the circumstances it could hardly be expected to exist, if our reasoning is sound and our arguments are fair.

There are those who do not want co-operation; those who would like it but cannot see how it is to be brought about; those who believe that co-operation is unnecessary and that competition (as between the RSGB and the MAGAZINE) is a good thing; and those who imagine that what "co-operation" means is the exchange of polite platitudes in the public print.

But we for our part believe that a workable basis for co-operation—with-

out the necessity for full agreement on anything and everything on both sides is vital for the well-being and progress of Amateur Radio in the future.

How, then, in view of all that we have already said, can this desirable state of affairs—the undoubted desire of the majority—be brought about?

Before going on to discuss and enlarge upon this theme, it might be as well to emphasise that the writer of this piece is himself an RSGB member, and has been for a great many years; that for long before the war he was an active worker in the Society's interest in various capacities, as well as being a keen contributor to the BULLETIN; all this can be seen from issues prior to 1938. Of all the people who are now writing, talking and arguing on the topics being discussed here, the writer might, with due diffidence, point out that he is one of the few with a long record of actual pre-war service to the Society! This is a curious reflection on the turn of events.

In case this is not by itself sufficient to refute any suggestion that this article amounts to "outside interference in the Society's affairs by a commercial interest," let us also remind the reader that the majority of RSGB members are also readers of SHORT WAVE MAGAZINE, and a number of them have shown themselves to be deeply interested in the matters we are discussing. What the recent correspondence and "exchange of views" has also shown is that, almost without exception. they were quite unaware of the background detail we have tried to fill in here, merely assuming that SHORT WAVE MAGAZINE. and the writer in particular, had some dreadful purpose in mind which could lead only to disaster. Hence, totally erroneous conclusions, of massive proportions, have been drawn and few have been prepared to believe that what we have been working for is strength and unity, with genuine co-operation all round on a basis that is mutually acceptable. This is the sort of thing which not only needs repeating several times, but also calls for some concrete suggestions to put it into practice.

CONSTITUTIONAL FACTORS

A national society of any kind, to be truly representative, must be broadly based. This is only possible if its system of effective government (as distinct from its system of local repre-

sentation — quite a different thing) allows for the voice of the individual to be truly heard. Not by correspondence through some distant unknown per-sonality, but through personal contact. Local representatives can do nothing if they have no authority with the centre. They tend to become, and to be regarded, merely as workers for the cause, with no voice in the conduct of its affairs; therefore, they have no real standing with those whom supposedly represent, because they can get nothing done.

Causes of Weakness

If at the centre the elected Council is a working body, the field of choice is immediately narrowed to a comparatively small group of individuals-those who live within reach of London and have sufficient time for the Society's affairs (for it is unquestionably true that the load on a working Council is now very heavy). A restricted field of choice for the governing body means one of two things—either individuals from the same group or area tend to "come up for Council" over and over again, and some of the most suitable candidates (taking the country as a whole) never come forward at all, or there is a tendency for change for the sake of change within the relatively narrow field of choice. The membership at large is presented with a list of names of people who are quite unknown to them and on whose relative merits they are quite unable to form any opinion.

In either case, the result is the same—fundamental weakness at the centre.

The ideal state, where the Council consists of individuals of great experience, business ability, commercial knowledge and an understanding of "what people want" is not really attainable in an amateur organisation such as the RSGB. The reason for this, obviously, is that most people have a living to earn and the hobby-interest must necessarily take second place.

But it is possible to suggest an organisation which would come much nearer this ideal than the present system of management.

The R.R. Council

This is that the Regional Representatives should function as the elected governing body, with an executive committee at the centre for the conduct of the monthly business, this committee controlling the permanent staff responsible for the day-to-day conduct of affairs. In brief, the R.R. Council would meet quarterly, and the Executive Committee monthly, the President of the Society being the chairman of the R.R. Council, and elected by the R.R.'s from amongst themselves.

The immediate effect of this change would be that the system of regional representation would begin to mean something. An R.R., elected by the membership of his region, would go to Council meetings armed with local knowledge and the authority to make himself heard; not as an adviser, but as a member of the Governing Body. The local member would have a representative, in most cases known personally to him and for whom he had voted, with power to act. The field of choice for the governing body would be immeasurably widened and local elections in regions-with possibly rival candidates pledged to this or that policy or course of action, and known personally to the electors—would become of real importance and interest to the members concerned.

The result would be broadly based representation, a much more experienced and confident governing body, and a more positive interest in its own affairs on the part of the membership. The R.R. Council, as the governing body, would lay down the policy line for the guidance of the Executive Committee, which in turn would control the permanent staff and see that policy was carried out. Even if the Executive Committee were to consist (as it would have to) largely of members within reach of London it would work as a committee and not as the governing body.

The change of emphasis would make a considerable and a most important difference in another respect. By separating the governing body from the permanent staff by an executive committee, the authority and strength of the governing body with the permanent staff would be increased and the impression prevailing among the membership that "the whole show is run by one bunch of chaps on an old-boy basis" would be finally removed.

(It is true that the most recently elected Council is more broadly based, but this in no way affects the validity of the main argument put forward in the preceding paragraphs; for one thing, it is still supported by a very low total vote, and for another it is

more than questionable whether a working Council drawn from the country as a whole could possibly be got together on a regular monthly basis, which is what the present system demands.)

In the Regions, the R.R's could form their own local councils consisting of the elected representatives of groups of members within their areas, so that ultimately each individual member could, if he so wished, have a direct say in the Society's affairs. This is quite a different matter from merely having a vote under the existing system of election.

Of course, were the membership at large to demand an organisation in the form outlined here, there would be an immediate bleat of "It can't be done" and "Altering the Articles of Association" and "The need for decision on the spot," and so on. But if the membership wants it, and believes such an organisation to be desirable and sound, then it can be done.

* * * *

PUBLISHING ACTIVITIES

This is an aspect of the matter which, while of great importance, is one on which many people would suppose that we have an axe to grind. Well, we are in business as commercial publishers in this particular field, and we are not alone in that respect. The RSGB publishing activities are competitive in some degree, since in recent years the Society has aimed to get into a market beyond its own relatively restricted membership.

But the point here is not the competitive aspect, so much as whether publishing activities on the part of the Society are desirable, or even necessary at all. This is the more debatable when it is realised to what extent the membership subsidises-and will be called upon to subsidise still further—the publishing adventures which have been so misguidedly embarked upon since the war. With the enormous increase in publishing costs during the last two years or so the Society's publications do not pay their way. Commercial competition has compelled the RSGB, in deference to the attitude of large sections of its membership, to plunge heavily with the BULLETIN. In the near if not the immediate future, this will either have to be pruned down drastically or more money found for it—from a declining membership.

But there is a solution to this

problem, too. The Society could now be re-modelled on the lines of an outstandingly successful organisation which, though operating in quite a different field and with a very much larger membership, is vet similar in many respects to the RSGB.

The Royal Automobile Club is the obvious example. The R.A.C., as will be known to a great many readers who are members or associate members, is accepted as the "body governing the sport" and also, jointly with other motoring organisations, as the negotiating authority with the Government. But the difference is that the R.A.C., while being a membership association, is not a commercial publishing organisation beyond its yearly Handbook and circulars to members. The leaves the interest in motor publishing commercial concerns who, while competing among themselves, support the R.A.C. as the "body governing the This would never have been possible if, independently, the R.A.C. had set out to produce a lush monthly publication of its own, offered on a members-only basis as a subsidised competitor with the tax-paying commercial publications.

Yet that is the very situation which now exists in the Amateur Radio field, with all the waste of money and effort which is entailed thereby.

Supposing that, in fact, the RSGB were to be organised on the lines suggested here—as a broadly-based representative organisation, operating not as a publishing concern but as the "body governing the sport," what would be the result?

Without analysing the financial position in detail now (though that has, of course, been done to check the facts) the Society could offer better services to members at the same cost, or probably even a lower subscription rate, and at the same time gain, as a right, the support of SHORT WAVE MAGAZINE in the widest sense and in the fullest degree.

To be more specific, it would mean

- (a) That we would provide, free, ample regular space for the reporting of the Society's affairs,
- (b) We would accept the RSGB as the authority for the conduct, organisation and judging of all Contests,

- (c) We would recognise the Society as the sole competent negotiating authority with the Post Office.
- (d) We would merge our own QSL Bureau organisation with that of the RSGB,
- (e) We would form, jointly with the Society, a Technical Committee to decide and direct the development of new techniques in the amateur field.
- (f) We would examine, with the Society, the feasability of book publishing (for the Amateur Radio market) on a 50/50 cost-profit basis,
- (g) We would take the necessary steps to guarantee continuity, to give both parties the necessary protection against unforeseen calamity.

The main effect of these proposals, which are far-reaching and, of course, call for much consideration as to detail,

would be that both organisations would maintain their separate identities and interests, while at the same time working together on the basis of mutual co-operation for the furtherance of their respective interests. The result would be a strengthening and unification of the amateur movement without breaking with the traditions of the past or endangering the future.

* * * *

We invite comment on the general principles discussed here, and a selection of letters which seem to us to be constructive, whether for or against our proposals, will be published in forthcoming issues of Short Wave Magazine. It is not supposed that all the factors involved, one way or the other, can be settled immediately and there must be ample time for the fullest discussion, publicly and privately, in the interests of all concerned. In any case, the first essential is to see whether the principles are acceptable.

We have been asked by many, and challenged by some, to put forward constructive proposals.

Here they are!

THE W2ZXM/MM EPIC

During the early days of the New Year, the world was following with the most urgent interest the happenings to the American freighter Flying Enterprise, Capt. H. K. Carlsen.

Shipmasters, no matter how competent and capable, are very rarely qualified radio operators. But if Capt. Carlsen had not been an experienced amateur himself, he would not have been able to communicate with the outside world—the ship's regular radio equipment was dead because power was off—and all the operations connected with the location of the ship and getting her under tow would probably have been made so difficult as to have become impossible. Reliable communication between the Flying Enterprise and her escorts was the essential factor, and it was only because Capt. Carlsen was W2ZXM/MM (and so had battery-operated gear of his own) that this

communication link could be established. So behind the story of the Flying Enterprise as published, there lies, for all radio men, professional or amateur, a still more enthralling story of technical knowledge, operating skill and bold improvisation—and it is fair to say that only a man of the calibre of Capt. Carlsen, with his exceptional ability and resourcefulness as a shipmaster, aided by his personal experience as a radio amateur, could have brought his ship as far as he did.

For the particular reason that he holds a call-sign, we are glad to add our tribute to the gallantry and skill of W2ZXM/MM. The names of Capt. Henrik Carlsen and his ship Flying Enterprise will in due time be put on the long roll of those who have inspired the traditions of the sea. Let us hope that his call-sign also will be remembered in the years to come.

Always mention the Short Wave Magazine when writing to Advertisers—It Helps You, Helps Them and Helps Us

Two-Metre 16-Element Stack

DESIGN AND
CONSTRUCTION

By W. C. BRADFORD, A.M.Inst.E. (GM3DIQ)

A FTER some months of working on two metres, using the evergreen four-element closed-spaced rotary beam at GM3DIQ, it was decided that the results obtained merited the installation of a much more efficient aerial system. Accordingly, all the available literature on VHF aerials was read avidly and much thought put into the final design. The result is the beam shown in the drawings and photograph.


As in most amateur construction these days, the cost of such an array was a primary consideration, and the design finally settled on seemed to hold out possibilities of being both reasonably cheap and very strong. Mechanical strength was a very necessary consideration, since the QTH in Stevenston is 420 ft. above sea level, with no higher ground for miles, and therefore subject to the full force of the westerly gales from the Atlantic. The final cost was approximately seven guineas, which, it is suggested, is not prohibitive. The only items not bought by the writer were the two supports for the thrust bearing and the bearing itself. The bearing was picked up in a nearby scrapyard and the bearing supports were contributed by a friend in the local workshop.

The Mechanical Design

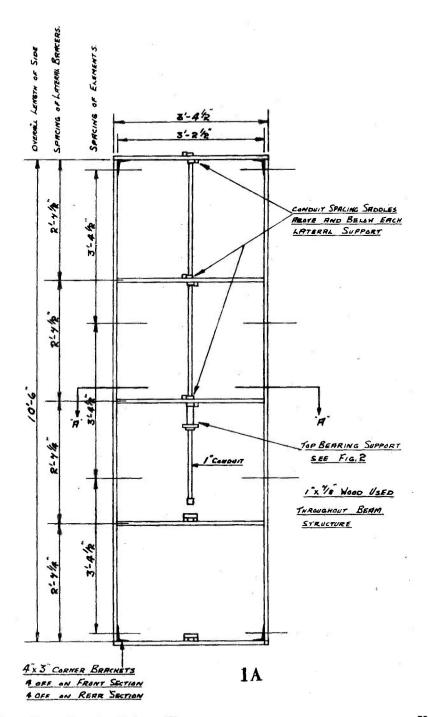
To commence construction, lay out two of the 10ft. 6in. lengths of wood and two of the 3ft. 4½in. lengths. Join these, using the 4in. x 3in. shelf brackets, being sure to see that the spacing between the 10ft. 6in. sections is 3ft. 3½in. exactly. This forms the front "panel" of the beam structure, and the rear panel is built up in the same way. Next, insert the six 3ft. 2½in. spacers at the points shown in the drawing, pinning them to the sides using 4in. galvanized nails. This is quite permissible since, as will be seen later, the

This useful article describes, with ample detail by way of drawings, the mechanical design and construction of a multi-element stacked array for VHF working. Since this beam is operated at a very exposed location, constructional strength has been an essential consideration in the design.—Editor.

main corner members (10ft. 6in. lengths) cannot pull off the spacers. The two sections, front and back, are now joined, using the other eight 4in. x 3in. shelf brackets at the top and middle of the structure. Four are put at the top so that the sides of the structure will be rectangular, and the other four are used at the middle so that it is perfectly rectangular when looking down on the beam. This takes up four of the 1ft. 5in. lengths of wood. The other six lengths are now inserted in the structure, using 4in. galvanized nails. Taking six of the 1ft. 7in. lengths of wood, the lin. conduit spacing saddles are screwed into position, and these lengths are then mounted above and below the front and rear spacers and off



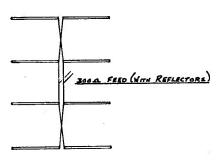
The GM3DIQ beam, constructed as described in the accompanying article, in position and ready for operation.



centre so that the lin. conduit will lie in the centre of the structure. The other four 1ft. 7in. lengths of wood are then mounted on top of the lower two sets of spacers, such that clearance is left for the $1\frac{1}{2}$ in. conduit. Four small pieces are placed so that a clear square hole is left in the centre to take the $1\frac{1}{2}$ in. conduit.

The lin. conduit is now placed in position through the saddles and cut so that it is flush with the top of the structure and about two feet projects below the upper thrust-bearing support (see Fig. 2). There should be a coupling on the lower end of the conduit, and this should be pinned to prevent it turning off. The top of the lin. conduit is sealed by a wooden plug. The finished structure should now be as shown in the drawings marked 1A, 1B, 1C and 1D.

The whole frame is weatherproofed, using the new plastic enamel on the market. This gives an excellent finish and, what is sometimes more important, it gives the finished job a really nice "look," so that the XYL won't be too displeased! After the paint has dried, the \(\frac{1}{2}\)in. saddles are placed in position, the radiator saddles being on the outside of the structure and the reflector saddles on the inside, thus leaving the back of the frame unobstructed to allow the array to be slid up a roof for mounting and, at the same time, giving



METHOD OF FEEDING ELEMENTS

REFLECTORS - 38" LONG

REFLECTORS - 40.5" LONG

HORIZONTAL SPACING = 39.5" CENTRES

VERTICAL SPACING = 40.5" CENTRES

A X 3" CORNER BRACKETS ZOFF PER SIDE AS SHOWN SPACERS PLACED ARAVE LEVEL OF FRONT AND BACK LATERALS TO ALLOW FOR' NAILING OF ALL JOINTS 1B SIDE VIEW SHOWING WOOD ONLY AND OMITTING CENTRE SUPPORTS

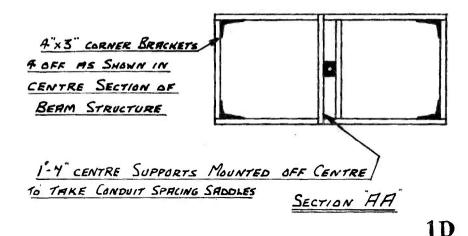
the required seventeen-inch spacing

between radiator and reflector.

The Element Layout

When cutting up the five lengths of aluminium tubing for the sixteen elements, care should be taken to measure all the tubes first, as, if you don't, you may be left a couple of elements short. Taking each of the

Short Wave Magazine, February 1952



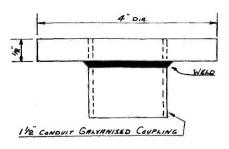
eight radiators, holes should be bored near the end to accommodate the interelement feedline in use in each element. The wire used at GM3DIQ was 3/16in. dia. aluminium line, thus obviating corrosion between wire and elements. The elements are now placed in position and the feedline laced through the elements. As a point of interest, the feedline at GM3DIQ was bent down and up through the elements, so that the feedline lay alternately above and below the centre line of the elements. Thus, the feedline at the two crossover sections was spaced the diameter of the elements, and no insulators were required. The feed impedance of the beam is just under 300 ohms. The feedline in use at GM3DIQ is 72 ohm coaxial cable with half-wave phase inverter to 288 ohms, this giving a standing wave ratio of approximately 1.2 to 1. The construction of the half-wave phase inverter is shown in Fig. 3.

Mounting the Array

The beam at GM3DIQ is mounted through the roof of the shed forming the shack. The fixed pipe is $1\frac{1}{2}$ in. galvanized conduit secured by saddles, and lashed, to the roof joists and projecting through the roof. The beam was hoisted into position and placed over the $1\frac{1}{2}$ in. pipe. This is a simple matter, due to the light weight of the structure. With the thrust-bearing and bearing flange in position, the $1\frac{1}{2}$ in pipe is lifted up through the lower two sets of spacers and the bearing flange screwed on. This holds the frame in

position while the lin. conduit is being secured to the necessary length of lin. conduit pushed up the $1\frac{1}{2}$ in. pipe from underneath. Again, all couplings on this lin. pipe are pinned and locked in position. The $1\frac{1}{2}$ in. pipe is now lifted up and the beam hoisted the required height above the roof-top. If the $1\frac{1}{2}$ in. conduit is not to be guyed, the coupling between lengths of the pipe should consist of about fifteen inches of $1\frac{1}{2}$ in. bore steam pipe, secured by eight $\frac{1}{4}$ in. Whitworth screws tapped into the conduit and no more, since clearance must be left for the lin. conduit.

The lin. conduit should be projecting below the 1½ in. conduit by about one



LOWER BEARING FLANGE SUPPORT

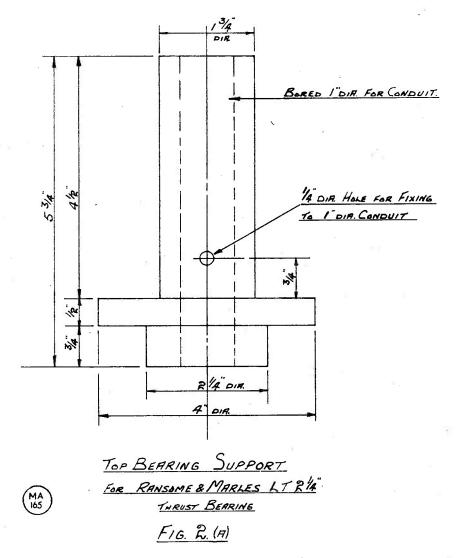


foot to allow for attachment of drive gear. (A prop-pitch motor would be excellent for this.) The beam turns very easily and can be operated by hand if some braking method is incorporated to hold the beam in the desired direction. Little or no trouble has been experienced due to high winds, since the bearing is in the centre of gravity of the structure. If about three feet of co-axial cable is left slack before securing it through the roof, there should be enough for a good three revolutions of the beam.

On test, the array has shown up excellently with a beam of about 40° to

the half-power points and a gain of approximately 15 dB.

In conclusion, the author wishes to point out that brass screws should be used throughout the beam structure, as it has been found that steel screws rot the wood very quickly. A table is given



OUTPUT IMPEDANCE : 288 D. To BEAM FIRRAY




Fig. 3. The half-wave phase inverter, 72-ohm coax to an impedance of 288 ohms. Note that the length of the phase inverter should include the clips securing the coax to the array feed-line

showing the details of the wood lengths and the cost of materials, all of which should be obtainable through any local workshop. No trouble should show up in the operation of the beam, since there is so little to go wrong, the design being simplicity itself.

LENGTHS OF WOOD

| 4 at 10ft. 6ins. long of lin. | in. | woo | d. | |
|-------------------------------|-----|-----|----|----|
| 4 at 3ft. 4½ins. long ,, | ,, | | | |
| 6 at 3ft. 2½ins. long ,, | ,, | | | |
| 10 at 1ft. 5ins. long ,, | ., | | | |
| 10 at 1ft. 7ins. long ,, | ,, | | | |
| TOTAL COST | | | | |
| | | £ | s. | d. |
| 2 lengths 1½in. galv. conduit | | 1 | 12 | 4 |
| 3 ,, lin. enam. ,, | | | 18 | 0 |
| 5 ,, ¾in. alum. ,, | | 1 | 16 | 0 |
| 120 feet of lin. > 3in. wood | | 1 | 5 | 0 |
| 16 shelf angles 4ins. > 3ins. | | | 6 | 0 |
| 6 lin. alum. spacing saddles | | | 5 | 0 |
| 16 ³ in. ,, ,, ,, | | | 15 | 0 |
| Brass fixing screws | | | 8 | 6 |
| | | £7 | 5 | 10 |

INCREASE IN PRICE

As announced on the Editorial page in this issue, Short Wave Magaztne is to cost 2s. 6d., in an enlarged and improved format, with effect from the next (March) issue, No. 1 of Vol. X.

In accordance with the usual trade conditions, the cost to direct subscribers will be advanced to 30s. post free for a year of twelve issues.

Readers who are already direct subscribers will, however, not be affected by the increase until their next renewal falls due. We shall also accept new (home) subscribers at the old rate of 24s, per annum until February 29. For overseas readers who wish to become direct subscribers, this date is extended to March 31. Payment of subscriptions can be made in any currency exchangeable with sterling.

Direct subscription orders, with remittance, should be addressed to: The Circulation Manager, Short Wave Magazine, Ltd., 55 Victoria Street, London, S.W.1.

Predicting Propagation Conditions

PRACTICAL CONSIDERATIONS AND DATA REQUIRED

By R. M. PREVETT (G3EKG)

FOR the past year the writer has been making use of ionospheric prediction charts to forecast the times of reception and strengths of signals from many The predictions parts of the world. have, in nearly all cases, been surprisingly accurate, thus allowing a more efficient use of operating periods (as far as DX is concerned). It would seem that most amateurs have only a sketchy knowledge of ionospheric prediction, and so it it hoped that the discussion here will provide some interest.

It is not proposed to go into the elementary theory of ionospheric propagation, since this is adequately dealt with in the radio handbooks and textbooks. Therefore it will be assumed that readers are familiar with the meaning of such phrases as "Maximum Usable Frequency," "Skip Distance." "E and F Layers," and so on.

There are two main factors which govern the possibility of radio communication over any particular path by means of reflection by the ionosphere. These are:
(a). The Maximum Usable Frequency

(MUF) for that path;

(b). The absorption encountered by the signal while travelling over that

path.

the MUF is lower than the operating frequency, the signals will pass through the ionosphere and not return to the earth. Therefore, the operating frequency must be equal to, or preferably lower than, the MUF. Under these conditions the signal will be reflected by the ionosphere and returned to earth, thus completing one hop. The maximum distance which can be covered in one hop is about 4000 kilometres, so that in order to travel a greater distance the signal must perform two or more hops. As the signal travels away from the For most of us, trying to work DX means no more than going on the air when conditions seem right and pushing out a call. It is not always realised that there is a science, albeit at present a somewhat inexact one, of ionospheric prediction. Broadly, this means foretelling in advance what conditions are going to be. Much learned thought is given to this problem, and it is fair to say that, within limits, reliable predictions are possible. These limits are such as to enable long-distance Service and commercial circuits to be set up in advance with reasonable certainty. Our contributor goes into the matter from the practical point of view and discusses his own experience in making predictions for DX working on the 14 mc band.— Editor.

aerial it will undergo some form of absorption-in other words, it will lose power. If the absorption is great, the signal may become so weak that it cannot be detected at the receiving end; the remedy is to increase the transmitting power until the signal is detectable, but amateurs are restricted in the amount of power they may use, and thus, as far as they are concerned, that particular path is "dead," So it is seen that, to make a prediction for any path, we must know the MUF and the amount of absorption to be expected over that path.

MUF Prediction

Charts are published from which the MUF can very easily be predicted in advance for any path at any time of the day. Thus, if we are interested in 14 me transmission to South Africa we merely refer to the charts and find out at what times of the day the MUF is greater than 14 mc for that month, and we know then that the band will be open to South Africa for that period. For example, during December, 1950, the MUF was greater than 14 mc between about 0620 until 1900 GMT. (See Fig. 1). However, due to absorption, amateur communication would not be possible between England and South Africa over the whole of that period.

There is a term often used in the text books which is related to the MUF; this is the Optimum Working Frequency (OWF), sometimes called OTF (Optimum Traffic Frequency). The value of the OWF is always 15% lower than that of the MUF; the reason being that the MUF is subject to a certain amount of fluctuation about its predicted value, and consequently it is better to use an operating frequency rather below the MUF, i.e. use the OWF, to avoid sudden fades. The prediction charts give MUF values from which the OWF is found by means of a conversion table. Having found the times during which the band is open for a particular path, we must then estimate the amount of absorption to be encountered on that path.

Types of Absorption

There are two main types of absorption. As a radio wave travels out from the aerial its intensity decreases with increasing distance; also, when travelling via the ionosphere, energy will be lost at each reflection at the ground. These, and some other forms of energy loss, are constant for a given path: that is, they do not vary with the day or season but only with the distance the wave has travelled.

The other type of energy loss is due to ionospheric absorption; this occurs principally in a region which exists at a height below that of the E-layer, and is known as the D-region. Absorption in the D-region is dependent on the angle at which the sun's rays strike the earth, and is thus greatest at noon in those latitudes where the sun is vertically overhead, and negligible at night. D-region absorption also varies with frequency, being greatest at low frequencies and least at high frequencies; and it varies with the 11-year sunspot cycle.

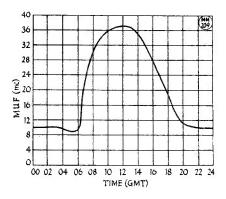


Fig. 1. Showing MUF plotted against time for the path London-Cape Town during December 1950.

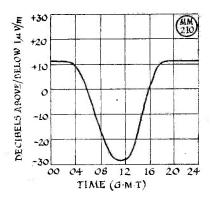


Fig. 2. Predicted field strength in London during December 1950 of a 14 mc CW transmitter located in Cape Town and radiating 100 watts.

being greatest during the sunspot maximum period. All forms of absorption can be predicted fairly accurately and easily, and, knowing their values, we can estimate the field strength to be expected in any part of the world, affecting a transmitter located in England, under given conditions. It must be emphasised that the predictions are only valid under normal ionospheric conditions. During periods of ionospheric storms both the MUF and absorption are affected, the former usually decreasing and the latter increasing, thus combining to make communication difficult if not impossible.

Fig. 2 shows the predicted field strength in London of a 14 mc transmitter located in Cape Town and radiating 100 watts from an omni-directional aerial, during December, The field strength is given in decibels above (and below) one microvolt per metre (usually abbreviated to Assuming that a change of one S-point on the signal strength scale corresponds to 6 dB, it is quite simple to convert the scale of Fig. 2 into an S-scale. Suppose that $1 \mu V/m$, i.e. zero on the scale of Fig. 2, represents S5, then + 12 dB on the scale represents S7, and so on. Unfortunately, the matter is not quite as simple as this, because we consider atmospheric to The intensity of these receiver noise! noises may quite easily be greater than that of the signal, making communica-tion impossible. However, this subject is dealt with in full in the next part of the discussion.

It has been shown that, with a knowledge of the MUF and the absorption factor for a given path, it is possible to predict the field strength due to a particular transmitter at any point on the earth. It was mentioned that a further factor, namely, the prevailing noise level, must be considered before the prediction is of use. In general, there are two sorts of noise present in a receiving system: man-made and otherwise. In the former category are included car ignition noises, power leaks, and so on; in the latter category we have, in order of importance, atmospheric noise, receiver or set noise, and cosmic noise.

Origin of Noise

Atmospheric noise is caused by lightning flashes; these radiate energy over a wide band of frequencies and consequently some of the energy will be transmitted over long distances by way of ionospheric reflection in the same manner as the normal radio waves. So, in many cases, thunderstorms occurring in quite distant places will have an effect on the noise level in a receiver.

Receiver noise is due to the random motion of electrons in resistances, and to the irregular fluctuations of the anode current in valves. It is of great importance because the amplitude of the receiver noise sets the limit to the sensitivity of the receiver. The normal communication receiver has a noise level such, that a signal having an intensity of 1 µV at the aerial terminal will give an output which would be classed as S5-S6. Since the aerial also has some resistance, noise will be developed in it. and for a signal to be receivable it must have a strength greater than that of the noise due to the aerial. In the case of the usual forms of horizontal aerial. a field strength of about 1 μ V/m will give an intensity of 1 uV across the receiver input terminals, i.e. it would be an S5 signal.

Cosmic noise is due to radiations arriving from outer space in the same manner as does light. Its effects are only of importance on the higher frequencies, 28 mc and above. Although these radiations are merely a nuisance to those interested in normal communication work, they are of great importance in radio astronomy, a branch of physics which has received much attention in the last few years.

The most important form of noise is that originating in the atmosphere. The receiver and aerial noise sets a limit to the maximum sensitivity of the receiver, and we have seen that in the average case this limit is about $1 \mu V/m$; however, atmospheric noise very often produces a field greater than $1 \mu V/m$, and so a signal giving a field of only $1 \mu V/m$ would obviously not be receivable.

Making a Prediction

Summarizing, we see that to make a complete prediction for one path, the following steps should be carried out:

- (1) The OWF found for each of the 24 hours and a graph plotted of OWF v. Time (similar to Fig. 1).
- (2) A graph plotted of Field Strength v. Time.
- (3) Noise level plotted on the same graph as in (2).
- (4) The difference between the signal and noise levels is an indication of the expected signal strength.

This figure is then plotted (with an eye on the OWF) against the time of day. The signal strength scale can be in S-units; this graph then represents the final prediction, as in Fig. 2.

To make matters clearer, it is proposed to give a worked example. The full line in Fig. 3 represents the field strength in London of a 14 mc CW transmitter located in Cape Town, and radiating 100 watts from an omni-directional aerial; the graph is for December, 1950. The dotted line gives the strength of the field at London due to noise. Comparing this graph with that of Fig. 2 above, it will be noticed that in this case the field strength of the signal is much higher, and yet the conditions involved are identical. The reason is that in this case we are dealing with a CW transmitter, whereas in the previous case it was a phone transmitter. The actual field strengths are, of course, the same, but the readability of CW signals is greater than that of phone signals and consequently the CW signals are given a greater effective field strength (actually + 17 dB).

Analysis of the Curves

Referring to Fig. 3, it is seen that at about 1600 hrs. the field strength of the signal and the noise are equal, and so we should just be able to read the signal; we might call this value S3. At 1700 hrs. there is a difference of 13 dB between the two field strengths; this represents an increase of just over two S-points, so that signals at this time

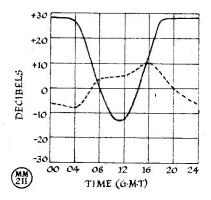


Fig. 3. Illustrating the effect of noise. Compare with Fig. 2. It should be noted that the noise factor plays an important part in determining the effectiveness of the path.

should be at about the S5 level. At 1900 hrs. the MUF drops below 14 mc, and so after that time no signals will be receivable. Fig. 4 is produced by plotting the signal strengths, as found from Fig. 3, against time of day; and so Fig. 4 represents the completed prediction.

It will be noticed that this prediction refers to the signal strength in London, due to a transmitter in Cape Town. The converse is not necessarily true; the reason is that the noise level in Cape Town may not be the same as that in In actual fact, in this case London. there was little difference, but in some instances there is considerable divergence and consequently the signal strength at the far end is not the same as that in Britain, even though the equipment used at both stations is identical. In other words, if you give S7 to a VU2 who is running 25 watts into a dipole, and he gives you S5 when you have 150 watts fed into a three-element rotary, don't say it must be his receiver-it may be the high noise level at his end! In this matter, the predictions are very helpful, because they will tell you whether your signals are receivable at the far end regardless of the strength of the DX signals, and you will thus save yourself the trouble of fruitless calling-although there is always the temptation of calling " just to see"!

The Variables

The predictions when made out as above are really only correct for one set of conditions; what is right for one station may not be for another located in the same area, due to differences in aerials, receivers, man-made noises, and so on. In the next section it is proposed to show how to prepare predictions for a given set of conditions.

The last paragraphs have shown how a prediction applicable to amateur working was constructed. When the writer first used prediction charts he found that predictions for some routes were quite satisfactory, but on other routes they definitely did not fit with the actual results obtained. Comparing the predictions with actual results for a period of four months over sixteen routes to most of the areas usually worked, brought to light several facts which should be taken into consideration when preparing the predictions.

when preparing the predictions.

First, it must be remembered that the predictions are only valid for days of "ionospheric quietness." When conditions are poor or erratic the predictions do not necessarily hold. Some indication of conditions can be obtained by listening to the twice-hourly broadcasts of WWV (details of this service are to be found in various magazines and handbooks). It is also believed that Radio Australia broadcasts a weekly programme concerning ionospheric conditions

Most amateurs use aerials which give some form of directional effect; longwire users find areas hard to work, due to blind spots in the aerial radiation pattern. Such effects must be borne in mind when preparing predictions. A high prevailing noise level due to local power leaks will cause errors, as will an insensitive receiver or a badly mismatched aerial. The following method

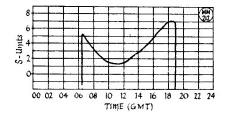


Fig. 4. Final prediction having regard to the circumstances discussed by the author. The expected signal level in London of a ZS station radiating 100 watts on 14 mc during December 1950. This prediction was made some three months earlier from published data, as explained by G3EKG in this article.

of correction of predictions was used by the writer and found to be satisfactory.

Practical Results

A normal prediction was prepared as shown in the previous article; then a number of QSO's were obtained with stations in the area for which the predictions were made. The results were compared with the predictions, and these were adjusted accordingly. For example, in the last section we saw that during December, 1950, a 100-watt 14 mc CW signal originating in Cape Town should have a strength of about S5 in London at 1700 hours. In practice, at a particular location, it might be found that most ZS1 signals were about S7 at that time; therefore, we should add 12 dB on to the field strength parameter, i.e. the field strength parameter would read + 12 dB higher for all times of the day. Suppose now, in the same example, the predicted signal strength in Cape Town of the G station was S5 and that in most cases the G station received a report of Then since the field strength parameter for both stations is the same (assuming the G station to be 100 watts). the adding of 12 dB to the field strength parameter (in order to make the prediction of signal strengths from Cape Town fit with the actual results) would give erroneous readings for the report the G station would expect for his signals in Cape Town-because the G station would then expect S7 and would, in fact, only get S5. In this case, the field strength parameter is probably correct, but the noise parameter requires adjustment; the noise parameter for G would be lowered by 12 dB and the noise parameter for ZS1 left as it was. Once these corrections have been made, they are, of course, valid for future years; if it has been necessary to lower the G noise parameter for the ZS1 route for December, 1950, by 12 dB, then this must also be done for December, 1951. So after using the charts for a year, most of the discrepancies will be ironed out and the work involved in the preparation of the charts considerably reduced.

Local Value Only

It will be appreciated that a complete prediction table, covering several areas, is really only useful to the person who compiled the table because of the effects mentioned above. The table shown here was worked out by the writer during October, 1950, for 14 mc CW work during December, 1950; readers might find it interesting to compare these predictions with results they obtained during that month. The table was constructed for a 150-watt station in England using a centre-fed six-half-wave

SAMPLE PREDICTION TABLE

FOR 14 mc BAND IN DECEMBER 1950

Col. (a) Expected S-level of DX station in G. Col. (b) Expected S-level of G Station at DX, in both cases under conditions as stated in text. Figures underlined indicate predicted Optimum Working Frequency to be below 14 mc.

| Time | South Africa | Buenos Aires | Japan | Japan New Zealand | | | | Hawaii | West Indies | |
|------|-----------------|-----------------|-------|----------------------|-----|------------|-------|--------|----------------|--|
| a b | a b | a b | a b | a b | a b | a b | a b | a b | a b | |
| 00 | | | | | | | | | | |
| 01 | | . — — | | · | | | | | | |
| 02 | , | | | ! | | | | | | |
| 03 | 1 | | | | | | | | | |
| 04 | | 4-16, | | | | | | | | |
| 05 | | | | | | | | | | |
| 06 | 1 | : | | | 0 0 | 6 5 5 4 | | | | |
| 07 | 4 3 | | | 1 10 | 0.0 | . • - | | | | |
| 08 | 3 2 | 78 | 6 6 | 5 4 | 0 0 | 4 3 | | | | |
| 09 | 2 1 | 5 7 | 6 6 | 4 3 | 0 0 | 4 3 | | | | |
| 10 | 0 0 | 3 5 | 6 6 | 4 4 | 1 0 | 4 3 | | | | |
| 11 | 0 0 | 1 2 | | 5 5 | 2 1 | 5 4 | 7 8 | | 9.6 | |
| 12 | 0 0 | 0.0 | | 5 6 | 4 3 | 5 5 | 6 7 | | 5 5 | |
| 13 | 1 0 | 0 0 | | 5 7 | 5 4 | 6 6 | 6 7 | | 3 3 | |
| 14 | 2 1 | 0.0 | | 5 7 | 5 5 | 00 | 5 6 | | 3 3 | |
| 15 | 3 2 | 0 0 | | 5 8 | 5 6 | 67 | 5 6 | ! | 3 3 | |
| 16 | 4 4 | 0 0 | | 5 8 | 5 6 | 67 | 1 - 2 | 5 6 | 4 4 | |
| 17 | 5 6 | 0 0 | , | | 00 | 7.8 | 6 7 | 4 5 | 4 4 | |
| 18 | 6 7 | 2 2 | | | | | 7 7 | | 5 5 | |
| 19 | 7 7 | 4 3 | | | | | 8 7 | | 6.5 | |
| 20 | | 5 4 | | | | | 8 7 | | 7 5 | |
| 21 | | | | · | | | 9 7 | | 8 6 | |
| 22 | | 2 | | | | | | | 8 6 | |
| 23 | | | | | I | | 9 8 | į — | 8 0 | |

long-wire aerial, running NE/SW, and assumes the DX station to have a power of 100 watts into an omni-directional aerial. Column (a) gives the expected signal strength in England of the DX station, and column (b) the anticipated report of the G station in the DX areas. Where a blank occurs, the MUF is below 14 mc; figures underlined indicate that the MUF is above 14 mc but the OWF is below 14 mc (in these cases. signals may be normal or possibly not receivable, but are generally erratic). It was found that these predictions, in some cases, were not altogether accurate; for example, no signals were heard from However, this was the first Japan. December forecast which the writer had made, so some errors could be expected; also, conditions appeared to be erratic most of the month, so perhaps the predictions were not to blame!

The information required for the com-

piling of these predictions is not published for circulation to the general public in this country. It is, however, obtainable from the United States Government Printing Offices in Washington, D.C. There are two separate sets of data required:-

(a) Predicted MUF values, which are published every month, three months in

advance. (CRPL-D series).

(b) Information concerning absorption and noise values; this is contained in the National Bureau of Standards Circular 462, which also contains detailed information on the use of the MUF charts and much other interesting material

It is hoped that this treatment has interested readers, in particular the DX fraternity, and that those who undertake the preparation of their own predictions will find them as useful and fascinating

as the writer has done.

TELEVISION HONOURED PIONEER ELECTRONIC

J. D. McGee, O.B.E., Ph.D., M.Sc., A.M.I.E.E.

E.M.I. Research Laboratories Ltd.. announce that Dr. J. D. McGee was among the recipients of the Order of the British Empire in the New Year Honours List.

Dr. McGee is a senior scientist with E.M.I. Research Laboratories Ltd., and was one of the team that evolved the all-electronic Emitron Television system, which provided Britain with the world's

first public television service.

born near Canberra was Australia in 1903 and entered St. John's College, Sydney University, in 1923. He took his M.Sc degree and was awarded the University Medal in Physics. McGee was also awarded a research scholarship by the Royal Commission for the Exhibition of 1851 to Clare College, Cambridge, where he worked under the late Lord Rutherford in the Cavendish Laboratory from 1928 1931 on Atomic Physics. He took his Ph.D. degree in December, 1931.

In January, 1932, he joined the staff of E.M.I. Research Laboratories, and has since worked mainly on electronic tubes used in television, and in particular on the development of camera pickup tubes. He was responsible for the development of the original Emitron Camera tube as used from the inception of the London Television Service. This type of tube is still in use by the R.B.C.

at Alexandra Palace today.

XTAL XCHANGE

The few simple rules for insertions in this space, which are free, were given on p.677 of our January issue. All dealings should be discussed direct.

G2KB, 7 Abbotsfield Cotts., Wareside, Nr. Ware, Herts. Has OCC Type P5 crystal 14078kc, certificated.

Wants similar type 7011-7013 kc.

G3BMX, 55 Greenwood Mount, Leeds, 6 Has OCC Type P5 crystal 3573 kc. 100, 500 or 1000 kc bar.

G3CJU, 164 London Road, Newbury, Berks. Has numerous crystals 5350-6450 kc, and 500 and 1000 kc bars, all \(\frac{3}{4}\)in mounting, no certificates. Wants any crystal for 1.7 mc, centre preferred; any 3.5 mc band crystal not within 5 kc of 3760 or 3780 kc; any frequency 8001-8100 kc.

G3CNM, 23 The Circuit, Cheadle Hulme, Cheshire.

Has QCC Type P5 crystal 7055 kc, certificated. Wants 100-1000 kc bar.

Montazah, Charles

Brentwood, Essex. Has QCC 3545, 3595 and 7380 kc crystals. Wants 400 kc bar.

G8WP. 31 Lascelles Hall, Kirkheaton, Huddersfield.

Has QCC Type P5 crystals 1813 and 1918.5 kc, certificated. Wants mounted 100 kc bar, with certificate.

Lt./Cdr. (E) E. W. Burgis, R.N. (ex-G6FB), R.N. Air Station, Abbotsinch, Paisley, Scotland.

Has QCC Type P5 crystals 7011, 7018, 7026, 7033, and 7046 kc, no certificates; also ex-A.M. 7040 kc crystal, \$\frac{2}{3}\text{in. mounting, and 500 kc bar.} Wants crystals QCC Type P5 or similar in ranges 1715-2000 kc and 3500-3600 kc.



By L. H. THOMAS, M.B.E. (G6QB)

WE have to report a very satisfactory mixed bag this month; there is no epoch-making DX to talk about, but plenty of interesting happenings on all bands. If your one passion is the collection of new countries, you had better put yourself out to graze until about 1955, but if you can still rouse some interest in some of the other multifarious aspects of Amateur Radio, and even of "DX." then you may read on.

farious aspects of Amateur Radio, and even of "DX," then you may read on.

The New Year has not been at all kind to us, as far as DX conditions are The last time we ran a concerned. WAZ Marathon was in 1948, and we well remember working 31 Zones in the first week of the year. Now here we are in 1952 with no one claiming more than 16 Zones by January 16! Entries have started coming in, but we want more and more of them. This is not an affair that is going to steal your sleeping time or lash you into a frenzy every time you go on the air—you have a whole year in which to work (we hope) 35 Zones and perhaps 150 countries. Get weaving, and send in your present score, however small.

The Post-War Four-Band Table is also in need of more and more clients. As formerly, we intend to shuffle it from time to time so that its order of merit shows the top scorers on each band. And we should like as many

overseas entries as possible for this, please! We already welcome W2QHH and HC2JR on board—how about some of you VK's and ZS's?

Top Band News

Apart from the Trans-Atlantics, there have been quite a few developments on the Top Band, so we will cover the subject right away. As a full report on the present series of Magazine W/VE tests will appear when they have run their course, we will only summarise the happenings briefly. Up to the time of writing, it appears that the best session

Calls Heard, Worked & QSL'd

was that of December 23, although it seemed very disappointing during the

early stages.

Several British stations have already got across, the honours once more going to GW3ZV and GW3FSP (although 'ZV was not active on the morning of the 23rd). Stations known to have made contacts across the Atlantic include G2AJ, 2PL, 3COJ, 3ERN, 5JU, 6GM and the two GW's. G5JU (Birmingham) pulled off a nice one by working W9CVQ, who immediately sent off a QSL saying "I could hardly believe my ears when I heard you rolling through, clear as a bell and with very little QSB."

Nice work, this! G6GM (Holsworthy) tells us that W2MX and W2EQS reported him only RST 239 at 0600, but he had built up to 579 and peaked at 0800. He actually worked W2EQS at 0819 GMT—would that be the latest-ever for a QSO of this sort? This, by the way, was on December 23; January 6 was disappointing by comparison, except that several people heard KV4AA on that morning.

GW3FSP also worked W9CVQ on December 23, and confirms that conditions were poor at the start but warmed up nicely just before sunrise.

ZB1BJ (Hamrun, Malta) has been active on One-Sixty and heard by several G's, but at the time of writing he had not made a QSO. He reports GW3ZV (589), G6GM (579), G2UN, 3BKR and 6LB (569), all on the morning of January 6

ing of January 6.

4X4CJ (Tel-Aviv) has sent a lastminute message via G5FA, to the effect
that his P.M.G. has refused permission
for him to operate on the Top Band and
that therefore the whole thing is off.

Hard luck.



VEIEA, Windsor, Nova Scotia, "right on the edge of the ocean," is well known as a consistent signal when it comes to Top Band DX. His receiver is an RME-69 with DB-20 preselector and his station a good example of neat, individual design.

As some slight compensation, OH3NY is very much there and has raised quite a lot of G's. EK1CW is likewise pretty active when his work allows it. He mentions G6GM at RST 599 with G2YS and 6LB at 589—all around 0600, which time, he finds, is very much better for G's than late at night. EK1CW says he heard FA8BG (his "local") on the band —has anyone else logged him yet? 'CW uses 100 watts into a half-wave Zepp running NE/SW.

GW3FSP (Neath) now tells us that F9AW and F7AR are operating on 1.7 mc. He worked the former, who proved genuine enough, and he says that others

will appear shortly. This was almost certainly the first GW/F contact on One-Sixty; first G to work the French station was probably G2AJU. But now something even better from Dewi: On January 12 he and GW3ZV both worked ZC4XP at 2030 GMT. The ZC4 wishes it to be known that he is active on the band, and also that he has heard MD2BC and SU1JP up there! What exciting times we do live in

G2YS (Chester) reports HA4SA and YU3SLI as a couple of Gotaways, though he has no difficulty in working OK's. G2HKU (Sheerness) also mentions OK1DC, heard at 589, and

EK1CW as pretty consistent at weekends.

DX on Eighty Metres

By comparison with the Top Band, Eighty has been a local affair, except to the few DX workers who keep extremely quiet about their doings. We have heard some of these boys piling up the most amazing DX on this band, but we can't altogether blame them for being reluctant to publicise it. (All the same, there would be no harm in telling us what

they had already worked!)
G2YS found a new one in the guise
of 3V8AB (3540 kc at 2220 GMT); he also worked W6SAI, who, with W5BE, was audible until 0900 one morning. G3FXB (Hove) finally made his WAC on the band, with PY7WS. Other Other interesting ones were CT2BO (3550) and OY2Z, who seems genuine-in fact, 'FXB says that EI9J has a QSL from him. KG4AD and SU1FX have been heard, and someone was calling an FF8.

FOUR BAND MARATHON (January 1-December 31, 1951) Final Placings

| Station | Points | 3.5 mc | 7 mc | 14 mc | 28 mc | Countries |
|---------|--------|-----------|---------|----------|----------|-----------|
| G3ATU | 303 | 41 | 90 | 152 | 20 | 158 |
| G6QB | 284 | 34 | 69 | 139 | 42 | 15€ |
| G2AJ | 284 | 39 | 65 | 129 | 51 | 141 |
| G5JU | 282 | 34 | 73 | 128 | 47 | 141 |
| G3FXB | 279 | 37 | 85 | 133 | 24 | 144 |
| G5BZ | 264 | 35 | 63 | 149 | 17 | 154 |
| G6QX | 251 | 45 | 80 | 104 | 22 | 126 |
| G5FA | 222 | 31 | 75 | 109 | 7 | 120 |
| G3ABG | 203 | 30 | 65 | 83 | 25 | 103 |
| GM2DBX | 191 | 1 | 30 | 95 | 65 | 113 |
| G2BW | 182 | 15 | 44 | 93 | 30 | 103 |
| G8KU | 156 | 16 | 29 | 100 | 11 | 10 |
| w2wc | 148 | 22 | 35 | 84 | 7 | 9 |
| G6TC | 137 | 14 | 37 | 71 | 15 | 7 |
| G8IP | 133 | 12 | 50 | 63 | 8 | 8 |
| G3COI | 115 | 20 | 21 | 72 | 2 | 7 |

G2VD (Watford) makes a welcome return to the fold. He worked VQ1RF at 2345 on December 7 and says he sounded genuine enough, but we still understand that the authentic one was never on Eighty; however, proof will be forthcoming in due course, no doubt. VD also collected OY2Z for a new one. G5JU worked PY7WS, who has been quite active on 80. G6QX (Hornchurch) reports nothing new-just VE, W and

G3ATU (Roker) finds, to his joy, that the VS7NG he worked up there was the real one after all; 'ATU was his second G on 80, G8KP being the first, G3FPQ (Bordon), using 18 watts to a 6L6 PA, raised CT3, EK, FA. FC, OY and lots of Europeans; gotaways were HP1AW, 3V8AB and some GM3EDU (Alexandria) worked the doubtful VOIRF, also ZC4XP and 4X4CJ.

G3DOZ (Feltham) seethes with mockindignation and asks "How dare you suggest that 20 kc of the band be set aside for the DX-crazed? The DXhunters have all of 10 and 20, what they can hear on 40, and now they are elbowing us off the Top Band—so leave 80 alone!" Never mind, 'DOZ-but watch out that the DX-bug doesn't get you some time.

G3GUM (Formby) says that G8KP gave him a list of 80-metre DX that he, personally, would have been pleased about on Twenty-but he doesn't tell us more, and G8KP keeps G3FYY (London, N.W.2) alludes to the peculiar conditions we mentioned last month, with no G's audible. He says that between 2000 and 2230 that is the normal state of the band. Personally, we should say that TV is largely responsible. 'FYY does think, though, that G activity as a whole has fallen off, probably on account of bad conditions. As he says, you can always work DL's, HB's and OK's, but GM, GI and EI, at similar distances, are just not to be found.

Next comes a note from VP5FR (Jamaica) saving that he wants G and other European contacts on phone. His usual frequency is between 3780 and 3800, and he hears the G's, but they are hard to raise.

Finally, a brief salute to W2QHH (Hamilton, N.Y.). Some time back he was involved in a bet about working 50 countries on 80 metres; his score is now 90, with 89 confirmed! With a maximum power of 35 watts, this strikes us as pretty fierce going, and we offer Howy our hearty congratulations on it.

Forty Metres

There's no need for us to comment on the shocking state of this band at present. Working the DX in the cracks is becoming a proper nerve-jangling pastime and one that we indulge in as seldom as possible. Some of the regulars still succeed in doing well, though, and more power to their elbows! G5FA (London, N.11) raised IS, SU. ZB1 and 2, VQ4, ZL and EA9, his gotaways including VS6, CR5, ZS, OX and a W6 at 2330. On phone he raised 4X4AK and FA8MF.

G2BJN (Loughborough) worked TF, PY, VE, VQ4 and WØ, mostly in the mornings around 0800. G3FXB says "the only stuff approaching DX is CN8. CT2BO, TF5TP, PY, ZB1 and W." He heard a few ZS's around 1900 and ZL's in the mornings, with odd Central and South Americans late at night, but thinks the band has been in a shocking state. GM3EDU managed ZD2, CT2 and 3, VE8 and TF—he thinks the band may be improving at last.

G2YL (Walton) asks whether we have heard "the prize liar" VP5XR, who explains his loud signal on Forty during the early afternoon by "Input 1 Kw. and Beams Rottary"! Worth an edition of Clots' Corner all on his own. "YL says she never did believe that you couldn't put up a 40-metre rotary! Also mentioned, PIILS, the Dutch weather ship, QTH 45 N., 16 W.

And there is no more news worth quoting for this band, so let us hope it wakes itself up a bit now that we are past the shortest day. (At the time of writing, it does seem a little better).

The Twenty-Metre Band

And so we come to the DX-ers' last hope—poor old Twenty again. For most of the time it's been neither one thing nor another; short-skip has not been so bothersome, but its absence at times has not made the DX any better. We have had several of those days that make one glance at the aerial switch to make sure it isn't in the wrong position.

G2AJ (Biggin Hill) raised ZS2MI for a new one on phone, others being KG4AC, CX6AD, PJ5RE, FF8AG, VP4LZ and VP8AI on CW. with EAØAB, JA2JW, VO3BM and YI3BZL on phone. With his score at 16 Zones, he heads the WAZ Marathon on its first lap. GW3FSP

raised ZS2MI on CW, and VQ1RF (1800) on phone. He also mentions this 9B3AA type who is active again; he now says QSL via 9S4AX, and the buzz is that he is in Bulgaria.

G6BB (London, S.W.2) returns to the fold after a period of reduced activity. He managed to find VQIRF, and comments that a call on his frequency produced no results, whereas another one 5 kc off rang the bell. 'BB wonders whether there is the slightest chance of getting a QSL from UAØKFD (possibly by writing direct). It would bring him a WAZ Certificate. The QSO was made years ago, and it seems hard luck that he can never get a WAZ unless that card turns up.

G2HKU (Sheerness) collected F9ID/FC, FQ8AE and LZ1AR. He now has his 110-sticker for DXCC, with 113 confirmed out of 128 worked. G2YL mentions P11LS (see also 7 mc) and 9B3AA, the latter saying "Unlis in the Balkan."

G3FXB found most of the so-called DX was just bread-and-butter stuff, and singles out CO7AH, EA9AP, some FF's, KG4AF, VQ2GW, ZE3JO and the like for mention. The Gotaways—much more interesting—were CR5AD, EAØAB, ZS2MI, EQ3UU and VP8AI. Others heard were Tl2TG, long way round at 1400, and JA, KG6 and KR6 at 1000. 'FXB has just collected his WAE and BERTA, as well as cards from XU6F and F8EX/AR.

(Walton-on-Thames) opened up on January 1 with FL8BC (how we would like him) and followed with EAØAB and KG4AF. He is spending most of his time on a TVI-proof final. which is coming out nicely. G5BZ (Croydon) says ZS2MI doesn't seem to hear G's, but he did get FD8AA for a He remarks that it is very new one. pleasant not to be called incessantly by Russians, but laments the general spread of the phones, down as low as 14060. In fact, he suggests that we should all call CQ together on top of phones heard below 14100; it should be effective when short-skip is evident! Finally, 'BZ wonders whether anyone has worked "4U-AI" in Kashmir (14060, T7, at 1300 GMT).

G2VD is also exasperated by ZS2MI, who says he will not answer stations calling on his own frequency, and then usually does. He puts the phone encroachment down as low as 14050. We must get together and provide a good CW barrage up as far as 14100: we have noticed less and less use of

that end of the band recently. 'VD says "Oh for the day when Ten comes into its own again—a gentleman's band if ever there was one."

G5JU mentions FK7WF on the band, but we are wondering if he means FM7WF? As a matter of interest, he worked the following on all four bands during 1951: CT, DL, EA, F, G, HB, I, LA, OE, OZ, OK, PY, VE, W, YO and ZC4. He had no contact on any band with CP, OY, XE or XZ.

G6QX (Hornchurch) worked "the usual," but says January 4 was peculiar. Between 2230 and midnight, with the dial apparently dead, he worked ZS2 and 6, PY, LU, CE and EA8 in rapid succession. G3ATU mentions ZS2MI, both phone and CW (QSL via ZS6BW). He worked VK9XK during the month, and says FB8XX has been heard again after months of silence. On the subject of conditions, 'ATU says that if they really are due to get worse for another two years or more, it's a fine opportunity to read some good books.

G6YR (Southport) thought conditions were terrible, but seemed to do pretty well, raising FY7YB, FF8AC, EAØAB, KG4AD, ZD2FFB, ZD6DU, ZS8MK

WAZ MARATHON, 1952

| STATION | ZONES | COUNTRIES |
|---------------|-------|-----------|
| G2AJ | 16 | 45 |
| G6QB | 16 | 25 |
| G2VD | 15 | 50 |
| G6QX | 15 | 43 |
| G5FA | 13 | 43 |
| G2BW | 13 | 28 |
| G5BZ | 13 | 18 |
| G6YR | 12 | 24 |
| G3FXB | 11 | 24 |
| G3FXA | 10 | 15 |
| G3GUM | 6 | 14 |
| C6TC | 4 | 10 |
| GM2DBX (Phone | 3 | 11 |

NOTE: New entries in this table must not include QSO's dating back more than two months from the time of entry. Regular reporters should send in their score month by month—three months' failure to do so will be taken to indicate loss of interest and the score will be deleted.

and many more. Among his Gotaways were FO8AC (1600), FM7WF (1930), FK8AC (0900), FL8BC (0730), JA's, KR6's and ZD7AR (1830). Does anyone know about this last one?

G3FPQ's 24 watts brought in AP2K, EA8JR, VQ4AO, ZC4DT, ZE5JA and some 4X's. G5FA collected VP9G, KH6IJ, KL7PB, F9JD/FC, JA2GU and CT3AE, to quote a few. 'FA witnessed the presentation of the Lloyd's Medal to Capt. Carlsen (W2ZXM/MM) and says "If ever I saw a real ham, he certainly was."

G3COI (Wolverhampton) says that, despite the conditions in 1946/47, he thinks the DX has been easier to work this past year because the band has not been so heavily populated. G6AY (Leicester) confirms that cards for ZS2MI should go to ZS6BW, and adds that '2MI will be active there until April, 1952. ZS6BW has a stack of cards, but will QSL only on receipt of a card.

G2NS (Bournemouth) worked EA8BE, ZE3JI and ZS1FD, and heard EAØAB, FB8BB, FI8KY, FY7YB, and other quite nice pieces. 'NS's working hours are restricted to 1400-1600 GMT.

The News from Overseas

We have already alluded to W2QHH and his fabulous score on 80 metres. He tells us that he has worked GW3ZV on the Top Band, and is hot-foot after a Magazine DX Award—No. 2, if possible (G2PL has No. 1). The only thing that even makes it tough for him is those 15 Top Band countries—he has to go 3000 miles to start! Howy would like to know who the operator of FB8ZZ is (meaning his home call-sign).

SU1FX has had two rapid changes of QTH; his XYL and junior op have been evacuated, but he has now got cracking again with a compact 40-watter (we see the point!) He has been on 80, but has only worked locals like ZC4 and 4X. If anyone wants him up there, look around between 2100 and 2300 GMT. He and SU1GB have both been listening on the Top Band, without results as yet. (It's daylight there by 0500 GMT). Some of the MD2's have gravitated into SU, so there has actually been an increase in activity of late.

Concerning a recent note about the VQ2 QSL Bureau, we regret that there was a slight misunderstanding. It is not Box 199, Livingston, but Box 332, Kitwe—the QTH of VQ2HW. Apologies for the slip, and we hope the above



G2FPC, Edmonton, London E. 18, started as AA 2FPC in 1938, when what were then known as "Artificial Aerial" licence calls were granted to experimenters who, for one reason or another, were not on the air under full or Open Aerial tickets. (All G2-plus-three's are in this category). Present transmitter at G2FPC is Wilcox-Gay VFO into 616-807-814 running 120 watts, modulated by a pair of 807's, all housed in a 6-ft. wooden rack. Activity is mainly on 14 mc CW and phone, receiver is an Eddystone 504, and the aerial a 20-metre folded dipole made of Telcon 300-ohm ribbon.

straightens it out. 'HW says the static is terrible now; they have terrific electrical storms there in the Copper Belt, and the shack is a good place to keep away from. Activity is increasing, and he says there soon won't be a G who hasn't worked VQ2.

Another slip, but not ours this time. We were informed that the only legitimate ZB2's were ZB2A and ZB2C. We remember raising an eyebrow at the time, thinking of ZB2I. We have now heard from him, to say that he is the second one and that there is no ZB2C. On behalf of our misinformed informant, we apologise. ZB2I is situated in the town and badly screened by the Rock; ZB2A is almost at one extremity of the Rock, and DX reception there is vastly different.

VK5WO (Laura, South Australia) was in this country with the RAAF for two years, and is most anxious to make contact with Brighton, Padgate, Staverton, Moreton Vallance, Hixon, Lindholme, Ludford Magna, Gamston and Millom (but we wonder how many of

those places, apart from Brighton, can conjure-up any activity?) ZE3JO (Salisbury) describes conditions as "putrid," but he has been working some quite good DX from his new QTH with his 270-ft, aerial—now 33Z and 99C.

A really hot one for the DX-hounds now... VS1ED (G2FRM) is already on Car Nicobar Island, where he has set up VU5AB. He says he will be active on Twenty CW for about six months. He will be rock-bound (no frequency given) and will not answer calls on his own frequency. We haven't heard him yet—have you?

EQ3UU reports on behalf of "The Teheran Gang," which comprises EP3SS, EQ3FM, 3SAM and himself. They had a flying visit from G2APN, who was also good enough to tell us the news. 'APN took them a copy of our last issue, which pleased them so much that he came away with a new 4-65A! EQ3UU says that they consider, out there, that the G's are the best operators on the air, even when they are busy "pouncing," and adds a remark

which should bring a modest blush to the cheek of G3TAU!

Expeditions

Still on the subject of EQ3UU, we have the news that he will be operating from Kabul at YA3UU, from January 19 for fourteen days. That will hardly help you now, unfortunately, but at least it might be good news to anyone who worked him—he was genuine!

Other expeditions have come to our notice, via the bush telegraph, and, again, all of them happened too soon for us to give you advance notice. EA8AW was to have been on the air from Rio de Oro on January 20, and EA9DC from Ifni on January 25. There was also talk about ON4QF's mysterytour, which hasn't happened yet, but we don't know where he was going or when.

Then we learn that the story of PX1AA and his motor-bike was a trifle far-fetched. The "motor-bike" was, in reality, a Jeep. He had a mobile 60-watt rig therein, and the receiver was a converter working into the car radio. Phone contacts were made with the Jeep parked high up the mountains; CW from a hotel in Andorra city. (Thanks to G3CMH and others for this information). All this has no connection with the type reported by G5FA-this one signed PX1A and said he was operating mobile with one kilowatt-on 7 mc!

Records and Recordings

Although that paragraph in December about the playing-back of recordings came from an official source, we have now been asked (again officially) to sublish the following statement: "No publish the following statement: objection is raised to the recording of amateur transmissions which fall within the scope of the PMG's licence. however, it is desired to re-transmit the recordings, care should be taken to ensure that no messages are sent that are not permitted under Condition 8 (i) of the Amateur Licence, that the callsign of the station from which any such message originated is not re-transmitted, and that the re-transmission is not sent for reception by anyone other than the person who originated the message."

General Patter

VQ3SS returns to Africa on February 14 and expects to be stationed in Nairobi, as VQ4SS. He visited many people to whom he had given their first

FOUR BAND DX TABLE
POST WAR

| Station | Points | 3.5 mc | 7 mc | 14 mc | 28 mc | Countries |
|---------|--------|-----------|---------|----------|----------|-----------|
| W2QHH | 495 | 90 | 90 | 209 | 106 | 209 |
| G6QB | 478 | 49 | 92 | 202 | 135 | 220 |
| G2AJ | 433 | 42 | 81 | 192 | 118 | 211 |
| G5BZ | 392 | 47 | 87 | 197 | 61 | 201 |
| G2VD | 392 | 41 | 77 | 168 | 106 | 176 |
| G5FA | 361 | 33 | 108 | 147 | 73 | 162 |
| G6BB | 306 | 36 | 80 | 136 | 54 | 147 |
| G3FXB | 301 | 38 | 89 | 145 | 39 | 153 |
| HC2JR | 293 | 3 | 15 | 143 | 132 | 183 |
| G6YR | 255 | 16 | 33 | 105 | 101 | 152 |
| G8VG | 253 | 31 | 74 | 122 | 26 | 140 |
| G2YS | 246 | 38 | 45 | 123 | 40 | 136 |
| G2BW | 232 | 19 | 49 | 133 | 31 | 139 |
| GM2DBX | 215 | 5 | 31 | 99 | 80 | 119 |
| G6TC | 212 | 17 | 58 | 109 | 28 | 117 |
| G3GUM | 208 | 28 | 38 | 141 | 1 | 152 |
| GM3EDU | 197 | 37 | 41 | 96 | 23 | 116 |
| G2HKU | 179 | 1 | 46 | 118 | 14 | 179 |

VQ3 and VQ4 contacts, and looks forward to meeting them again over the air. Furthermore, he hopes to be active on Forty and Eighty. We have to thank G3PR (Birmingham) for this news—'PR is an old friend who graduated at the time that VQ3SS was G3SS. He now wishes to fire a shot or two at those individuals who apply the law of the jungle in their DX-chasing, and wishes us more power to the elbow in our condemnation of these foul creatures!

GM2DBX (Methilhill) still wields his phone to good effect, but had the bad luck to lose his aerial in a gale. So far he is the only Phone entrant for the 1952 Marathon, and would like some company—offers, please? G6QX also lost one end of his aerial, and says "Never pass galvanized wire rope over an aluminium pulley."

G3GUM remarks that the Top Band is now the only one not haunted by the blue chin and garlic-laden breath of the well-known pest Al Ocique, who, he



VQ3SS, centre above, was a recent visitor to this country; he will shortly be heard as VQ4SS. On, the left is G3EJO, with G3PR on the right of the photograph.

suggests, is a distant relative of our demented friend El Bugg, who shares his rooted objection to Morse.

Ten Metres

We have just two reports on the tenmetre band this month. G3HCU (Chiddingfold) worked, during December, HCIFS and 10Y, KP4CC, OQ5BA, PY's, VE, VK2, 3, 4, 5 and 6, VQ1 and 2, VU, W's, ZB1, ZD4, ZE, ZL and ZS, plus lots of Europeans—all on phone. He runs a three-element rotary and an 813 PA in a band-switched rig. It seems t' work, too, judging by the above! GW3FSP raised VQ1RF twice, also VK, VQ and ZS. Considering that the band has been wide open on several occasions, we are surprised at the lack of reports. Are some of those ten-metre rigs getting rusty, or what? But what a pity there's never any CW activity.

ORP Corner

G2DYY (Cleckheaton) was interested in the articles by G3EJN and G3ANQ, which have given him new encouragement. He lives in the centre of a ring of large towns and finds that 10 watts maximum stands little chance during normal working hours unless the QRO fellows spend a little more time listening on the channels that they permanently occupy.

GŠOQ (Tunbridge Wells) harks back to our query, "Could it be done today?" and refers to a real QRP feat of his in 1937. He made contacts with three different GM stations (all over 400 miles) with a crystal oscillator and six volts HT from a grid-bias battery. Shortly afterwards he worked a GI station with 3 watts input, but discovered afterwards that only one foot of aerial was in use. So the outside aerial was then completely disconnected and earthed, and an

S5 report obtained straight off the tank coil! (Which shows why good screening is necessary for TVI purposes).

GM3EDU is keen to know the exact conditions of the LABRE "Worked All America" Certificate. We can't find them at the moment — would some holder of that award be so good, please?

We say a final farewell to 1951 with the last of the Four-Band Marathon Tables. Congratulations to G3ATU on having maintained his handsome lead all through the year, and thanks to the others who have faithfully reported each month. And now please get busy on the 1952 WAZ Marthon, which is of a much less exacting nature. Take them as they come, but do, please, report them each month.

Well, that's the shape of things for this month. Lots of news, even if there's a scarcity of super-DX. Let us have next month's news in by the deadline, first post on February 13. The one after that will be March 12.

Address it all to "DX Commentary," Short Wave Magazine, 55 Victoria Street, London, S.W.1. Until next month, 73 and Good Hunting.

MUMETAL SCREENS

We have been asked by a correspondent to suggest a source of supply for Mumetal for screening purposes. We would be glad if readers could let us have some suggestions.

OBITUARY

It is with deep regret that we have to record the death of Harold Gregory, G2FBP, of Palfrey, Walsall, on December 18, 1951. He was a keen and active amateur whose loss is mourned by many friends at home and abroad.

Random Jottings

By THE OLD TIMER

HOW much more interesting Amateur Radio could be if we bothered less about Christian names and found out more that really mattered about the other fellow. It's strange, but we have worked DX stations more or less consistently for years—ZL's, VK's and the like—and we still don't know, for instance, what their jobs are, or even whether they are tall or short! The other day we had a personal contact with an amateur who is a professional fire-eater on the variety stage; our next radio QSO was with a ZL who works in an ice-cream factory. What a chance for a really interesting contact between those two!

WORKING "ALL BANDS"

There is probably no other hobby which shows such diversity of interest or demands such versatility followers. No one succeeds in using its resources to the full. As an example, we should like to know how many stations in this country are equipped for all bands-meaning everything from the Top Band to Seventycems (we will take it no higher than that). Such a station would really demand at least three completely different types of equipment—in regard to receivers, transmitters and aerials. It is already the custom to use a separate transmitter for the Top Band, but a complete "station" for it is really an advantage. Of course, the VHF's demand different technique altogether, and it is quite impossible to share their equipment with that used for the DX bands.

ENCROACHMENT

It is time to record the fact that telephony stations are becoming more and more unscrupulous about the way in which they overlap into the CW parts of our bands. One often hears them, for instance, below 14100 kc. Considering that they have at least 250 kc of the band in which to disport themselves exclusively, it seems hard that they should start to invade the CW man's territory of a mere 100 kc. Fundamentally, it is a great pity that telephony takes up so much room and causes so much more interference than

CW. Maybe one day we shall realise yet another dream—the development of a receiver which is deaf to either Phone or CW, at the turn of a switch.

LEADING IT IN


All kinds of fairly tidy shacks are marred by a dreadful birds-nest of wires in the vicinity of the window, which sometimes has to be kept slightly open in the coldest weather to allow feeders to be brought in by some clumsy means. We know of quite a few stations where the problem has been neatly solved by the removal of a pane of glass and the substitution of a Perspex panel, which can be very easily drilled to suit any requirements. Wires can be brought straight through the holes, or pairs of small lead-in insulators can be clamped on either side by means of threaded rod. This is one of those schemes that are so obvious that they don't occur to many people at all.

OPERATING COMFORT

Another fairly obvious refinement that can be applied to any station is the provision of a comfortable operating position, preferably with the receiver "let into the bench" on a slope, so that its panel presents roughly a 45-degree angle to the operator. This, it is true, involves a little carpentry, but it is well worth while. The scheme of using a smallish operating desk carrying just the receiver, VFO, key and microphone is an excellent one; the various parts of the transmitter may be rack-mounted or may stray over another bench. Considering how much time most amateurs spend at their operating position, some of them are content to remain extraordinarily uncomfortable.

KITCHEN TABLE STUFF

Those who are horrified at the idea of complicated metalwork may take heart from the fact that very efficient layouts can be built up from modified surplus gear (in which the metalwork has already been done for them) and the judicious use of wooden panels and baseboards. It is not everything that needs screening, even in these days of TVI. Many surplus units, such as the well-known TU's, can be converted to jobs far removed from their original function, and we have seen them used as speech amplifiers, power-packs and aerial tuning panels.



Index, Vol. 1X

The next issue of Short Wave Magazine will contain a detailed index covering the current volume, of which this is the 12th month. Though Short Wave Magazine will be in its new appearance and the enlarged size in March, the Index to Volume Nine will be in the present size to match the bound volume.

Eric Megaw, ex-GI6MU

Many an Old Timer will remember GI6MU of the middle 20's, in the van of those who were blazing the trail to the higher frequencies. The call-sign has been re-allocated long since, but it is of interest to note that Dr. Megaw, who took his science degrees at Queen's, Belfast, has recently been appointed to the important post of Director of Physical Research, Admiralty.

"Letters to the Editor"

With the increase in size of the Magazine commencing with the next (March) issue, we are very glad to say that we shall, at last, have enough space for Reader Correspondence as a regular feature. In future, all "Letters to the Editor" (as distinct from those for our regular-feature contributors) will looked at as potential material for the correspondence columns, and will be used accordingly-unless the writer asks specifically that the letter should not be published. We will welcome letters for publication on any topic connected with short wave radio, asking only that letters intended for publication be factual and right to the point! Selection will, of course, be at the sole discretion of the Editor.

The Call Books

We understand that stocks of the Foreign Edition Radio Amateur Call Book are now completely exhausted, but that a certain number of copies of The G Call Book are still available at 1s. 6d. post free. The Autumn (or "Fall") edition of the Call Book proper—the

full 400 pages of the QTH lists of the world—has also nearly run out of stock, but a few copies can be supplied at 20s. post free.

Royal Visit to Ceylon

During the forthcoming visit of Her Royal Highness Princess Elizabeth and the Duke of Edinburgh to the Dominion of Ceylon, the Radio Society of Ceylon will be represented at an Exhibition to be opened by the Princess on February 16. To mark this very special occasion, the Singalese society is "going big with a fine 250-watt phone transmitter operating from the Exhibition, under the specially allotted call VS7RSC, on the 7, 14 and 28 mc bands. To overcome the difficulty of local electrical noise within the Exhibition—which was such a problem with GB3FB last year—remote reception is being arranged at VS7JB's station, with a VHF relay link into VS7RSC. One of the operators will be young VS7XG, son of G8VG (Dartford, Kent). So look out for VS7RSC from February 16 onwards.

Dutch Reorganisation

We are informed that an "Exclusive-PA Club" has come into being in Holland under the short title V.R.Z.A. As we understand it, this is because previously decisions affecting the transmitter-membership of VERON could be made by individuals who are not themselves amateur operators. Presumably, therefore. VRZA is a break-away from The QSL Bureau address of VERON. organisation is the new Box 190. Holland, and Groningen. the Manager is PAØHJK.

Small Advertising

The attention of readers is drawn to the wide coverage obtained through our Small Advertising columns — which always make interesting reading, even if there is nothing you particularly want to acquire. Readers having disposals, or a turn-out of gear in mind, would be well advised to use our Small Advertising space.



By E. J. WILLIAMS, B.Sc. (G2XC)

NCE again the time has come for Your conductor to make his annual retrospective report on VHF activities. 1951 was in many ways an outstanding VHF year; fresh records were set up both on Two Metres and Seventy Centimetres, and many new paths blazed. But if we forget the glorious VHF openings of June and September, the picture changes completely and 1951 would have to be recorded as rather a poor year. Over the first four months, for instance, there were only two nights which could be called really good. These were March 4 and April 5. The former was really excellent and provided some 300mile contacts. A small contest which we organised early in April coincided with a spell of very poor conditions (as usual!), but the appearance of EI8G on the band during the latter half of the month, and GC2CNC in May, helped to awaken enthusiasm in those who were gradually returning to Two Metres after their annual hibernations.

The opening days of June will not be forgotten for many a long day. The great openings across the North Sea which permitted the five- and sixhundred mile contacts with OZ and SM were something of which we had all been dreaming for months, if not years, and seemed almost too good to be true. The night of June 4, when ON4BZ worked 56 British stations, was perhaps the climax of the period. In mid-July a brief spell of good conditions enabled G3APY and G5BY to set up a new

Review of 1951—
Discussing Propagation Theory—
Individual Reports & Comment—
Activity Lists & The Tables

world's record on Seventycems. general, however, July did not reach the level of June, and the appearance of GD3DA/P on Snaefell at the end of the month was probably the greatest excite-August was disappointing, but with September came a return to some excellent conditions. This was particularly true from about the middle of the month, and the opening hours of the European 2-metre Contest organised by the PA's were blessed with a duct (or something) which enabled some 500-mile contacts to be made. From mid-October, conditions deteriorated rapidly. ever, before this, on October 9, G5YV was able to work F8MG for the best European two-metre DX so far. annual Two-metre Contest again was run under poor conditions.

From time to time, controversial points have arisen and been discussed in these columns. This may be an opportune time to summarise these and also to clarify your conductor's personal opinion on them. The Zone plan has come under fire more than once, mainly from those who reside in the London feel the frequency and who allocated to their Zone in the Plan is not proportional to the activity in the Zone. With this we agree, but the only solutions to this seem to be either to shift the frequency allocation of the neighbouring zones (a move which would be highly unpopular in those zones) or, to use part of the, at present unused, high-frequency end of the band. While admitting the difficulty, we feel that without the Zone Plan the position might have been far worse.

VFO-technique has also been a major topic of discussion, but on that there seems to have been fairly general agreement. Personal opinion of G2XC is that sticking to one frequency has advantages which far outweigh the occasional advantages which would accrue by flitting round the band at will. In general, the "flitterer" makes his gains at the expense of the other occupants of the band, and tends to destroy the

spirit of *friendly* competition which at present is such a grand feature of VHF working

From time to time, correspondents have reported instances of what are considered to be one-way transmission paths. Your conductor is far from convinced that such conditions exist. It must be remembered that in many cases the transmissions concerned are not on identical frequencies, that fading occurs and will not necessarily synchronise on different frequencies, that local noise level can obliterate a weak signal, that incorrectly matched beams can have different gains on transmit and receive. that all transmitters and receivers are not of equal efficiency, that some operators are more skilful than others, and so on. While all these possible explanations exist, it is considered there is not sufficient evidence to justify a statement that one-way propagation conditions can occur.

Finally, there has been some discussion on the effects of height on the efficiency of a VHF station. Here your conductor must repeat what he has said before, namely, that height above sea level is no criterion. Height above surrounding country is quite another matter, and is, of course, of major importance. But the surrounding country usually varies in height in different

directions, and any attempt to assess the comparative "goodness" of two sites is likely to be a very complicated matter. Hence, even the BBC need to make practical tests of various sites for their television transmitters

And there, we must leave 1951. Doubtless new records will be set up in 1952, and equally doubtless new points of controversy will emerge. It is highly desirable that discussion should arise from time to time, particularly on technical matters, as without it many of us are inclined to accept orthodox theory without further consideration. Only by taking theory and testing its application to practical experience can any real advance be made.

Propagation Note

On more than one occasion since he has been in charge of this feature, your conductor has put forward his theory that much of the abnormal tropospheric propagation of VHF waves was due to partial reflections in regions where the refractive index of the air was gradually changing. The more rapid the change, then the larger the magnitude of the Only when the reflected component. refractive index exceeded a certain critical value could refraction alone explain VHF reception at DX distances. The "ducting" theory depends on

TWO METRE ACTIVITY

SUPPLEMENTARY LIST

(This list should be used in conjunction with that puplished on page 620 of the December 1951 issue)

| G2AOK/A | Glos. | G3EHY G3EJR | Banwell, Somerset Whitehaven, Cumb. | G3HZF G3HZK | |
|------------------|--------------------------------------|----------------|--|----------------|---------------------------|
| G2AVR G2BZ | Bexhill, Sussex Park Lane, London | G3FKO G3FOO | Bath, Somerset | G3IAI | Northampton |
| G2DHV | S. E. London | G3FRY | Cheltenham, Gios. | G4AP | Swindon, Wilts. |
| G2FO | Stockton, Durham | G3FSL | Barnwell, Glos. | G5CM | Selsey, Sussex |
| G2XS | Mansfield, Notts. | G3FTR | E. London | G5QL | Watford, Herts. |
| G2YB | Reading, Berks. | G3GFV | | G6BO | Harrow, Middlesex |
| G3AMM G3AVO/A | Scunthorpe, Lines. | G3GHC | Kidderminster, | G6UH | Hayes, Middlesex |
| G3BRO | Watlington, Oxon Little Chalfont, | G3GOP | Wores. | G8DV/A | |
| GSDKQ | Bucks. | | Southampton, Hants. | G8HK | 117.1 |
| G3BW | Whitehaven Cumbs. | G3GTH | Hampstead, London | G8KL | Wolverhampton, Staffs. |
| G3BNC | Southsea, Hants. | G3GVC - | Purbrook, Hants. | G8LY | Lee on Solent, Hants |
| G3CCP | Shrivenham, Berks. | G3HEA | W. London | G8ML | Cheltenham, Glos. |
| G3CHY | Ashton, Lancs. | G3HSD | Bristol, Glos. | G8VA | * Leicester |
| G3CWW | Hendon, Middlesex | G3HUQ | * | GM3BDA | Airdrie, Lanark |
| G3DA | Speke, Lancs. | G3HWC | | GM3DDE | Largs, Ayr |
| G3DEP | Ryde, I.o.W. (Hants). | G3HXO | | GM3DIQ | Stevenston, Ayr |
| G3DDM | Petersfield, Hants. | G3HXS | Long Marston, Herts. | GM3OL | Dumfries |
| | | | | | |

The above list is based on call-signs reported for this issue of "VHF Bands"

Where gaps occur we would be glad to have the OTH

refraction and not reflection. All this was considered in much detail in "VHF Bands" for February, 1949, and, as on other occasions when the idea has been mentioned, it brought a spate of criticism from those readers who had come to accept the "ducting" explanation as the final word on the subject. They were, in fact, amazed that anyone with scientific knowledge should have the effrontery to challenge the experts.

Since then, however, it has become apparent that the professionals to whom your conductor was referred had also realised that there were many tropo-spheric VHF phenomena which superrefraction would not explain, and in the past year or so a number of papers on the subject have been published in various technical journals in all parts of the world. Atmospheric turbulences which give rise to scattering of metric and centimetric waves is one of the theories now generally accepted. A short article on this appeared in "Research Report" in Science News 20, published by Penguin Books in May. 1951, and more extensive treatments will be found in the Proc. I.R.E. The main reason for our comment here is, however, the appearance in the Journal of Applied Physics, October, 1951, of a paper by I. Feinstein, of the National Bureau of Standards, Washington, on "Tropospheric Propagation beyond the Horizon." In this it is pointed out that field strengths deep in the diffraction region (i.e. well beyond the optical horizon) are many orders of magnitude greater than those calculated on normal

theories, even when allowance has been made for refraction produced by a standard atmosphere. In addition, the turbulence theory, which was an outcome of the acceptance of this fact, still does not explain these abnormal fields at all adequately. Feinstein then proceeds to the point that a discontinuity in the characteristics of a medium traversed by a wave gives rise to a reflected as well as a transmitted wave. What is more, a gradual change in medium properties produces the same effect in principle, although the magnitude of the reflected component will be much smaller. Since the atmosphere possesses a gradient of refractive index, such partial reflection must occur. By this mechanism, wave energy is delivered to areas far beyond the line of sight of the transmitter.

All this in October, 1951. But it is exactly what your conductor said in October, 1946, when, in collaboration with G6DH, he read a paper on "Five-Metre Propagation Characteristics" to the Radio Society of Great Britain. This is the second occasion on which your conductor has been 5 years ahead of the "experts," the other occasion being the explanation of the "hissing phenomenon" in 1939. (We shall want an extra size in hats soon!).

The VERON (I.A.R.U.) Contest

Some of us are probably under the impression that this country is the main centre of VHF activity in Europe. It may, therefore, come as a shock to discover that the British entries in the VERON 2-metre Contest of last Sep-

TWO METRE CALLS HEARD

G3EHY, Banwell, Somerset. G2BZ, 2DTO, 2OI, 2WJ, 3BGR, 3EDD, 3FD, 3FIH, 3FMI, 3FRY, 3FSL; 3GFV, 3GHC, 3HAZ, 3HSD, 3HXS, 3IAI, 3RW, 3WW, 4HT, 5DS, 5TP, 6NB, 8HK, 8OU, GW2ADZ, 8UH, (December 14 to January 14).

G3VM, Norwich, Norfolk.

WORKED: DL3VI, G2FKZ. 2XV, 3ABA, 3AJP, 3AUS, 3CFK, 3DIV/A, 3FOQ, 3GDR, 3HBW, 4KO, 4PV, 5DS, 6LL, 0N4BZ, PAOAD, 6BP, 4EARD: G2BN, 2FVD, 2HCG, 3DUP, 3FZL, 3IL, 4HT, 6NB, 6XM, PAOFC. (December 12 to January 12).

G4HT, Ealing, Middlesex.

WORKED: G2AVR, 2FZU, 2HCG, 2HIF, 2NM, 2OI, 2UQ,

2YB, 3ABA, 3BNC, 3DAH, 3DIV/A, 3EDD, 3EHY, 3FAN, 3FEX, 3FMK, 3FTR, 3FUW, 3GHO, 3GVC, 3HVQ, 3HXO, 3HXS, 3HZF, 3VM, 4MW, 5RW, 5UF, 6Cl. 5YU, 8HK, 8IL. 8KL. HEARD: G2FWW, 5BD. (December 10 to January 12).

G3FAN, Ryde, Isle of Wight.

WORKED: G2HCG, 2NM, 2WJ, 2XV, 3ARL, 3BHS, 3CGE, 3DDM, 3DEP, 3GAV, 3GOP, 3GSE, 3GVC, 3HVO, 3HXS, 3WW, 4HT, 5CM, 5HN, 5NF, 5TP, 6NB, 6XM, 8DVJA, 8LY, HEARD: G2YB, 6KB, 8OU.

G2HIF, Wantage, Berks.

WORKED: G2HCG, 2MV, 3BVG, 3CCP, 3DJQ, 3EDD, 3EHY,

3FD, 3FRY, 3GSE, 3GHI, 3GXM, 3HXS, 4HT, 5DS, 8DM, 8DM/A, 8ML, 8VZ. (December 3 to December 20).

G2HDZ, Pinner, Middlesex.

WORKED: G2AOK/A, 2AVR, 2FNW, 2XC, 3BRQ, 3EDD, 3EHY, 3ENI, 3FD, 3FSG, 3GHS, 3GTH, 3HAZ, 3HCU, 3HEA, 3MI, 5DS, 5LK, 6BO, 6NB, 6VX, 6XM, 8KL, 8OU. HEARD: G2OI, 2XS, 3HXO, 8HK, 8VA, GW2ADZ. (November 7 to January 7).

GW5MQ, Mold, Flints.

G2FO, 2FZU, 2OI, 3AMM, 3APY, 3BLP, 3BW, 3CHY, 3DA, 3HWC, GM3BDA, 3OL, GW2ADZ. (December 13 to January 13).

tember made up only 15% of the total; 42 entries were received from DL, and 33 from PA. The British entry totalled 19. But we have the feeling that this could give rise to a misleading conclusion. The fact that the top seven scores come from G or GW suggests that only a very small proportion of the G stations active sent in contest logs.

Apparently many competitors complained that the period of the contest (two complete week-ends) was too long. VERON explain that their reason for making the Contest of such lengthy duration was to increase the chances of "hitting" at least one good spell of conditions.

In order to assist in solving the prob-lem of the effect of height above sea level on the performance of a VHF station, the contest organisers have listed the 15 longest contacts made during the contest. But, they say: "The con-clusions from this list we better leave to the reader." From that, it may be realised that the conclusion is not very definite! Unfortunately, the heights of many of the stations concerned in the list are not given, but we feel reasonably safe in assuming that the PA's and probably the ON's will be low-lying, but surrounded by generally flat country. Making that assumption, it is correct to say that at least 90% of the stations in the list were either on high ground in hilly country, or on low ground in flat country. Conclusion, therefore, seems to your conductor to be what he has been saying for some time, that height above sea level is not the actual factor that matters, but height above surrounding country. The list of the first 20 competitors points to the same thing. PAOPN, with 50 watts and aerial a mere DL4XS/3KE with 500 watts and aerial a field to the control of the London area.

Of the 15 longest QSO's, no less than 6 were made during the first hour of the Contest, 11 were made during the first 24 hours, and all during the first week-end. The best was between GW2ADZ and DL4XS/3KE over a distance of 550 miles at 0001 GMT on September 22.

Entries were received from DL, F, G, GC, GM, GW, HB, ON, OZ, PA and SM. Contacts were also reported with stations in OE and FA.

THE REGION 1 (I.A.R.U.) CONTEST

ORGANISED BY VERON
September 22/23 & 29/30, 1951

| | LEADING POSITI | ONS |
|----|----------------|-----|
| 1. | G3BLP | 519 |
| 2 | G3WW | 436 |
| 3 | G2NH | 406 |
| 4 | G2ANT | 393 |
| 5 | GW5MQ | 372 |
| 6 | G5YV | 362 |
| 7 | GW2ADZ | 349 |
| 8 | HB1IV | 338 |
| 9 | DL4XS/3KE | 331 |
| 10 | PAØFC | 322 |
| 11 | PAØPN · | 308 |
| 12 | G5DS | 295 |
| 13 | G2XC | 293 |
| 14 | ON4HC | 290 |
| 15 | DL3NQ | 278 |
| 16 | G5DF | 273 |
| 17 | DL3FM | 268 |
| 18 | PAØWO | 248 |
| 19 | PAØAD | 240 |
| 20 | G5MR | 221 |
| 21 | G3CGQ | 203 |
| 22 | DL6RL/P | 196 |
| 23 | DL6BU | 192 |
| 24 | F9DI | 187 |
| 25 | G5UF | 186 |
| 26 | DL3JI | 185 |
| 27 | DL3MH | 183 |
| 28 | PAØWI | 180 |
| 29 | SM7BE | 179 |
| 30 | G3CWW | 176 |
| | PAØHA - | 176 |
| | PAØNL | 176 |
| 33 | OZ2FR | 175 |

That Reliability Table

As G3WW points out in a critical letter to your conductor, the Reliability Table which we launched recently was doomed to failure Yes, your conductor thought so too, but the arguments put up by those who favoured the idea were such that it was felt the scheme had to be given a trial. Only three entries were received for it, but there was a con-siderable volume of criticism. G2HIE, one of the chief instigators of the scheme, summarises four of the major points which have been raised against the idea. First, winter was not the ideal time to initiate the scheme; secondly, not everyone is prepared to maintain schedules; thirdly, increased activity does not necessarily result, as a winning station could keep off the air at other than schedule times; and fourthly, the likelihood of finding a station regularly at distances beyond the first obvious choice is negligible The third of these points is probably the most serious, and there are those who would go further and say that it has a harmful effect on

both activity and on the friendly spirit which should exist on the band. The tone of several letters received this month leave no doubt that both these have been happening. Reliability Table was in many ways similar to the "Best Twenty of the Month" table which we tried out about a year or so ago. This table also gave rise to a certain amount of bad feeling and received little support. It is therefore quite clear to your conductor that the vast majority of two-metre operators do not favour this type of monthly contest, and the table is therefore cancelled. At the same time, many thanks to G2HIF, G3FRY and G4HT for sending in entries.

News of the Month

GM3DDE (Largs) writes for the first As this auspicious event is due time. to his being laid up with a 'flu bug, we almost felt inclined to wish him continued illhealth in the hope of receiving still further letters! Commenting on G2HIF's "moans and groans regarding only working two stations in 7 hours, he says that up in Largs he has only worked 5 stations in about 3 years! Some of them have, of course, been QSO'd many times, and they include even E12W. Largs is about 30 miles west of difficulty but great experienced in working into that city. In fact, the beam at GM3DDE has to be turned away from Glasgow and signals are received by reflection off the Isle of Arran. Many aerial systems have including some tried. elaborate ones, but they have not solved the problem of the lack of signals. The receiver is a G2IQ-type working into an S640. GM3DDE considers that many would-be VHF operators are deterred by a belief that gear for these bands is difficult to construct.

Also from North of the Border comes welcome letter from GM3BA/A lsburgh). He is, of course, at the (Salsburgh). new BBC TV station up there. His first lodgings were on gas, but he hopes to move to more suitable quarters near Motherwell. His Wallman converter has been tried out at GM3EST on a Zepp aerial and the Glasgow stations heard at good strength. However. GM3BA says that activity up there is not good. Regarding equipment, he feels the GM stations would do better if stacked arrays became more general. On this question, GM3BA comments that, before leaving Daventry for GM.

he did some tests on his aerial which proved very definitely that it is essential to have the same amount of RF in each of the radiators in a stacked system if maximum horizontal gain is to be achieved. When a stack is fed at the bottom, there tends to be less RF at the top than the bottom. Centre feeding improves this, but if there are many layers in the stack, it would be advisable to feed at several points in parallel. The difference in results is said to be very worth-while.

EI2W (Dublin) has been inactive, due to a bad cold and pressure of office work. He is moving QTH in the spring and is preparing a 32-element beam which he hopes to have working by April. Then he will be after the first El/W contact on Two. He joins the Five Band Club.

Like many others, GW5MQ regrets that he has not been as active as usual. On Two he has worked G3BW for a new county in the annual table, and on 70 centimetres has continued a schedule with G3APY, contacts now reaching 29. A sudden influx of QSL cards has improved the proportion of "In" to "Out," and has enabled GW5MQ to send off a number of reply cards.

G3EJR (Whitehaven) hopes to put Cumberland on the 70 cm map with 15 watts to a pair of 616's in parallel pushpull, using \(\frac{1}{4}\)-wave tuned lines. For receiver he has an APS13 awaiting modification. G3EJR is, unfortunately, located at the bottom of a valley, but says he is determined to "have a go." A portable expedition to the mountains may be undertaken in the summer.

G5YV (Leeds) writes to express his astonishment at the high position he would have had in the Magazine Contest had his entry been in time. Permission has been received to erect a lattice tower and, as soon as the weather permits, a start will be made. He is going to try a 4-over-4 system as a start. Looking forward to next summer's DX, G5YY enquires for details of two-metre activity in EA or CT1.

G2FJR (Spalding) asks for more beams to be pointed his way. He is on nine evenings out of ten and hears many Midland stations working amongst themselves. but never looking round the band afterwards. He has a 12-element stack which is waiting for suitable conditions to work some of the DX. A 70 cm Tx is ready and a converter for that band in preparation.

G6YU (Coventry) is active most even-

ings on Two. On December 12 he worked PAØAD, and on January 6 had a good contact with G3EHY. A new 4-over-4 has been erected, and it shows about 6 dB improvement on the previous

4-element single-tier Yagi.

From Bath, G3FKO reports "nothing new." He asks for a crusade to create more activity, and explains his own inactivity is due to working in Rugby and living (one week-end in three) in Bath. He hopes soon to be active on Two under the BTH Radio Club call from Rugby. G3FRY (Cheltenham) is taking the opportunity during this slack season of building a new modulator. He is, however, active most evenings between 1900 and 2000.

| TWO METRES |
|-------------------------------|
| ALL-TIME COUNTIES WORKED LIST |
| Starting Figure, 14 |
| From Fixed QTH Only |

| Worked | Station |
|--------|---|
| 54 | G20I |
| 53 | G3BLP (500) |
| 52 | GW5MQ (186) |
| 51 | G3EHY (310) |
| 48 | G2AJ (408) |
| 47 | G2NH, G3BW (122), G5WP, G6NE |
| | G8SB |
| 46 | G4HT (476), G5BY G5YV, G6XM (356) |
| 45 | G5YV, G6XM (356) |
| 44 | G3ABA (222), G5MA |
| 43 | G2XC, G3WW, G3COJ, G5DF |
| 42 | G5BD |
| 41 | G3BA, G3DMU (192) |
| 40 | G3BK, G3CGQ, G5BM, G5DS (297) G8OU |
| 39 | G2IO, G4SA, G5LI (285) |
| 38 | G3APY, G3VM (208) |
| 37 | G6YU (130) |
| 36 | G2FNW, G3CND, G6CB (312), G81 |
| | (258) |
| 35 | G2FQP, G3FAN, G8IL (212) |
| 34 | G4RO, G5JU |
| 33 | G4RÕ, G5JU E12W, G2HDZ (238). |
| 32 | G3AVÔ/A, G3FŽL, G6CW, G8QY |
| 31 | G2AHP (249), G3HAZ, G5RP |
| 30 | G5NF |
| 29 | G5UM (218), G6C1 |
| 28 | G2DL I/A |
| 27 | G3DAH, G3GSE, G3HBW, G3HC |
| 26 | G2FVD. G3BNC. G3FIH |
| 25 | C4MR (155). G5SK, G8VR |
| 24 | G3FD, G3FXG, G3GBO, G8KL |
| 23 | G5PV G6GR |
| 22 | G5PY, G6GR G3AEP, G3BPM, G3CWW (221) |
| | G8IC, GM3BDA |
| 21 | G3AGS, G5MR, G6XY |
| 20 | G3EYV |
| 19 | G3SM, G5LQ (176) |
| 18 | G4LX |
| 16 | G2AOL, G3FRE, GC2CNC, GM3EGV |
| 15 | G2DVD |
| 14 | G3CYY |

NOTE: Figures in brackets after call are number of different stations worked. Starting figure, 100.

G3EHY (Banwell) finds this season of the year the most interesting from the point of view of studying propagation possibilities. He notices, on the other hand, that many of the prominent stations during the DX periods of the year are now conspicuous by their absence. He feels this is the ideal time of the year for radio as a hobby, as gardening, outdoor sports and so on no longer claim the spare time. A few of the diehards remain on the band. Amongst the better spells during the past month, G3EHY noted December 16 to 21, and January 5 to 7.

GW8UH (Cardiff) has been hearing quite a few stations, ranging from Cornwall to Surrey. but only G3EHY and G8IL have been worked. The transmitter is a 522, and the converter the G2IQ-type. A 3-over-3 rotary serves as aerial 26 feet up. He is on 145.44 mc, and main period of activity is Sunday, 1830 to 2000.

G3FAN (Ryde) reports that when W3OZA/MM returns next time he may be operating on Two Metres. He wants to know if this would be counted as a new country — the quick answer would be "No," but. of course, it would depend a great deal on where the ship was at the time of the QSO. G5CM (Selsey) is reported active with an EF50 in the final and an indoor aerial.

G2HIF (Wantage) was luckier with contacts in early December, the yield being 41 QSO's. He is surprised at the number of under-modulated signals heard on the band. Plans for the future include a 75-watt Tx. G3AVO/A (Watlington), whose shack is a converted coal-cellar with stone floor and brick walls, has found it rather cold going. He is now rebuilding the gear into such a form that the XYL may accept it in the living-room! Some damage occurred to his feeders in recent gales, and he hopes to repair this with the help of a ladder or two. (What's a broken leg in the cause of VHF?)

G6JK (High Wycombe) sends on some news from the Antipodes, where VK2AH is reported to have worked ZL3AR on 144 mc over a distance of nearly 2000 miles. Also, on December 31. VK6BO worked VK5GL over 1300 miles. At the same time, the 50 mc band has been wide open for DX. G6JK himself has been busy building and unbuilding converters.

G5NF (Farnham) thinks DX would have been possible on quite a few nights had there been activity in the right

On December 16 he worked places. several French stations, and managed ON4BZ on December 18. (Selsdon) asks us to make it clear that his height above sea level is 450 feet, and not at the somewhat greater elevation that some people imagine. He has still higher ground to both east and south. He is interested to note that comparatively low-lying stations occupy 2nd and 3rd places in the VERON Contest, and 3rd and 4th in the Magazine Contest. He congratulates G3EYV on putting in a word for the Cascode circuit. To be fair, says G3BLP, there is only about half-a-dog biscuit in it, and that is in favour of the This difference is probably Cascode. too small to be significant, and it is really a matter of personal taste.

G2HDZ (Pinner) remaining quite unrepentant regarding his criticism of the Contest rules, nevertheless congratulates the winners. G3EYV also offers his congratulations, and was surprised to find himself so high. He has built a G3EJL-70 cm converter, plus variations by G2XC, plus variations by G3EYV. Results are not satisfactory! In conjunction with G6TA, he is working on a converter chassis with permanent mixer/oscillator but with facilities for plugging-in various RF stages to enable rapid checks to be made on different circuits.

G2DHV is now on 144.99 and 145.206 mc with 21 watts to a 4-element Yagi.

TWO METRES COUNTIES WORKED SINCE SEPTEMBER 1, 1951 Starting Figure, 14

| Worked | Station |
|--------|--------------------------|
| 43 | GW5MO |
| 42 | G3EHY |
| 37 | G3BK, G3WW, G5YV |
| 36 | G4HT |
| 34 | G2XC, G5MA |
| 33 | G4SA, G5DS |
| 32 | G2NH, G3FAN |
| 27 | G2HDZ |
| 26 | GSIL. |
| 25 | G2AHP, G3VM, G6YU |
| 21 | G2FVD, G2OI, G3BNC, C6CB |
| 20 | G2FOP, G3FD |
| 19 | G3AVO/A, G3CWW, G3GHO |
| 18 | G4MR, G8VR |
| 17 | G3HCU, G5ML |
| 16 | GM3EGW |
| 15 | G6CI |

Note: This table will run for one year until August

The transmitter is at present using an RK34 final, but an 832 PA will be added shortly. G4HT (Ealing) found conditions fair for the time of year. He worked G2OI eleven times. He suggests a better Reliability Table would be obtained by each contestant adding up his total mileage each month. Other comments from G4HT include one that some of the "Phone only" stations who have no use for CW would probably be surprised at the number of stations that have called them from rare counties. In the first six days of January, G4HT worked 14 counties.

G5QL (Watford) hopes to be active soon on 144.7, 144.9 or .45.35 mc. He joins the Five Band Club.

G3WW (Wimblington) replies to some of the Contest comments. He suggests that G5UM has disqualified himself for future contests by disclosing that he intends to use his telephone number as his reference figure! To G2HDZ's remarks he replies: "This is a hobby and not a business deal." News of G3WW is that one side of the feeder is broken 58 feet above ground. G3VM (Norwich) was on for the December opening and worked DL, PA and ON as well as having an excellent QSO with G3AUS in Torquay. DL3VJ, who was also contacted, had only been on Two for 14 days and was using but 10 watts input. On the same evening, G3IL (Bristol) was a good signal with G3VM, but was only testing. During the good spell around January 5 an excellent contact was made with G3DIV/A. To G2HIF, with his 2 contacts in 7 hours, G3VM replies that often in the past three years he has had no contact in 7 weeks!

G2OI (Eccles) has been fairly active with a view to finding out what could be done during a bad season. A severe gale in early January did some damage to the aerial arrays. Previous to this, southern stations were heard on many occasions during December and early January. He supports our remarks regarding those who are able to be active every night from tea-time to bed-time. G2OI is usually on the band after 2300. Regarding 70 cm, he again presses for a narrow band for DX working, this time suggesting 432 to 433 mc, which was internationally suggested some time ago.

Savings of the Month

"None of us are getting any younger, and when I come home I feel like my

slippers and a look at the TV" (G2OI) "I am disappointed with the Contest report. Only the first three are mentioned at all out of the 51 who troubled to send in entries" (G3WW) "What's been wrong with publishing an activity list lately instead of filling several pages with who-did-what in a contest a couple of months back?" (G3FKO) "I was considerably shaken to find I was the only critic of the rules" (G2HDZ) ... "Thank you for elevating my 4-ele Yagi into a 4-ele stack" (G3EYV) "Doubtless you'll get other criticisms" (G2HIF) ... "It is good to hear that another Five Band Dinner is projected" (G3EHY) "Banish Micawberism

and let yourself be heard " (GM3BA/A). New VHF CC members include G2FVD, G3CVO and G5DS, making 96 in all.

In Conclusion

Your conductor would like to express his regrets for being absent from Two Metres for such a long spell in December and January, and can only assure everyone that it was quite unavoidable. Many thanks to those who have written this month and given him such a vivid picture of what the band has been like. Next month's reports should reach us by February 13 and addressed: E. J. Williams, G2XC, Short Wave Magazine, 55 Victoria Street, London, S.W.1.

-WXXXXW-

Starting on Seventycems

SOME NOTES ON THE RECEIVER PROBLEM

By W. J. CRAWLEY (G2IO)

In a leader, entitled "Evolution" (Short Wave Magazine, August, 1949), the Editor drew attention to the remarkable results that had up to then been obtained on 145 mc. Looking back over the past years at the improvements made since September, 1948, and the ease with which amateurs have settled down in the band, it certainly does appear remarkable. What was to most of us three years ago unknown, distant territory, has now become our normal habitat, and we have become as used to the "feel" of it as if we had been there always

Nobody who works on Two will deny that it is a grand band. What the writer wishes to stress, however, is the fact that we started right. We used stabilised transmitters; during a long activity the writer cannot recall having heard a note worse than T6. We used selective receivers; rush-boxes and direct detection weren't given a second thought—in fact, receivers in use at most stations on Two have better performance figures than the average communications receivers have at .14 mc. Directional aerials of increasing gain and selectivity are in use at practically all two-metre

stations. The excellent results obtained could not have been achieved otherwise. We started in the right way.

Making a Start on 420 mc

Increasing interest is being shown in the 70 cm band. Very encouraging results have already been obtained by a handful of pioneers, and there appears to be no reason why we should not do as well on 420 as on 145 mc if we start right. One is reminded of the advice that is often given in Yorkshire to newlymarried couples: "Start as tha means to go on."

Many VHF workers have declared that they would not come on Seventycems until they could put out a decent crystal-controlled signal and possessed a receiver capable of receiving something beyond the electric blanket next door. This seems to the writer to be the correct attitude, provided that it does not lead to lassitude, and is more likely to produce results ultimately than is rushing on the band with self-excited oscillators and insensitive receivers. It depends on what we expect from the band. If we are content to work on schedule over line-of-sight paths, then simple apparatus is all we require. But there is no future in that type of activity. If, on the other hand, we wish to establish 420 mc as a communication band that we can work from the home QTH, we shall have to start right as we did on Two.

Fortunately, the two bands are harmonically related, and only one more stage need be added to the two-metre rig for fundamental operation of the PA; indeed, enough RF may be

obtained by running the two-metre PA as a tripler. Valves for 420 mc operation present the greatest difficulty, and those especially designed for working up to these frequencies do not usually lend themselves easily to power amplification but rather to self-excitation. However, with patience, about 4 to 5 watts may be squeezed from an 832 working at 18/20 watts input for a start.

Receivers for 70 cm

The really thorny problem comes up when one starts thinking about receivers for this band. We are reaching the region where, whilst valve technique is still useful, valve types available are very few. Several valves are capable of giving gain as RF amplifiers at 420 mc, but not many will give a gain of signal-over-noise! Most actually retard the signal-to-noise ratio of the receiver in that the added gain is not sufficient to compensate for the additional noise they themselves generate. The Lighthouse types, so called because of their construction, are the exception and are capable of improving the Noise Factor of receivers at these frequencies by several dB.

The alternative appears to be the use of a receiver with the mixer as the first Because of transit time losses. the conversion gain obtainable from a triode mixer decreases and the generated noise increases as the frequency, and at 420 mc diodes, preferably crystal-diodes, are superior. Although designed for use on much higher frequencies than these, on the score of generated noise crystals are superior to valve diodes at the comparatively low frequency of 420 mc. Transit time losses are negligible in crystals, but other effects cause them to give a conversion loss as mixers. The overall noise figure of a complete receiver with crystal mixer depends upon the mixer conversion loss, the noise temperature factor of the crystal used and the noise factor of the IF amplifier, expressed in the equation:-

N.F. = L (Fi + t-1)
where L = Conversion loss
t = Noise Temperature ratio (1 for
a perfect crystal, but usually
between 2 and 3)
Fi = Noise Factor of IF strip

It can be seen from the above that one of the main factors to consider in designing a sensitive receiver for Seventycems is the IF amplifier, as this has direct bearing on the overall noise factor of the receiver. This is some-

thing that at 145 mc and lower we have not had to calculate, because at those frequencies a gain is realised prior to the IF amplifier. In turn, the noise factor of the IF amplifier will depend upon the frequency and the bandwidth, but mainly upon the first IF valve and its associated circuitry. With modern RF pentodes, it is not difficult to make an IF strip for, say, 20-30 mc with a noise factor of as low as 4 dB, and suitable valves for this application are types EF54 or 6AK5.

Since the crystal mixer must inevitably produce a loss, every dB gained in the IF amplifier signal-to-noise is a gain in

the whole receiver.

Taking the theoretical case of a receiver with an IF amplifier of noise figure of 2.51 or 4 dB, a crystal mixer having a conversion loss of 4 and noisetemperature ratio of 2, then the overall noise factor of the receiver will be: $NF = L (Fi + t - 1) = 4 (2.51 \div 2 - 1) = 14.04$ or less than 12 dB. This figure is by no means the ultimate at the present stage of receiver design, but represents something which is well within the capabilities of the amateur constructor. purposes of comparison, it may be mentioned that very few general coverage receivers show as low a noise figure at very much lower frequencies. Therefore, it is not being too optimistic to assert that there is no reason why receivers for 420 mc should not be as sensitive as the low-frequency receivers in general amateur use.

INFORMATION IN INDUSTRY

Much of the success of the drive for industrial productivity depends on the speedy provision of accurate information in the scientific and industrial fields. Recognizing this fact, the Department of Scientific and Industrial Research has recently made available to Aslib a special grant to establish a Consultant Service in the library and information field.

This service, drawing upon the existing resources of Aslib, and backed by new research into information techniques, is now available to advise those who are considering the establishment of special libraries and information services in industry and research establishments, and to assist the development of existing services. Details regarding this service and other facilities provided by Aslib can be obtained from the Director, Aslib, 4 Palace Gate, London, W.8.

ABSTRACTS OF INTEREST

CURRENT TECHNICAL DIGEST

Each month we present brief references to useful practical articles appearing in the overseas radio press. These publications can be obtained on a sterling subscription basis on application to: Gage & Pollard, Publishers' Agents, 55 Victoria Street, London, S.W.1. We are informed that single copies of the periodicals mentioned can NOT be supplied.

OST, December 1951

An electronic break-in system in which complete station control is performed by the key is described by W5LVD. The author points out that any system requiring physical switching by the operator is annoying and fatiguing. The oscillator is not keyed in the true sense of the word, but is "disabled" when the key is up for any length of time. The receiver is muted, and the main aerial changed over from send-to-receive, all by the actual operation of keying. The ancillary apparatus consistencely of relays, battery, and the two halves of a 6SN7. An electronic break-in system in which complete

RADIO AND TELEVISION NEWS, November 1951

A simple two-valve volume compressor is described by Ed. Miller under the title of "The Ham-Lim." This has a fairly flat frequency response between 100 and 5000 cycles, anywhere within its operating range up to 15 dB. of compression. It is claimed that the instrument can be correctly set up, with the aid of nothing more clabeate the claimed that the instrument can be correctly set up with the aid of nothing more elaborate than a normal low-voltage DC voltmeter. Whether the modulator following this device is fitted with negative peak-clipping or not, it is claimed that a limiter of this type will allow more complete usage of the carrier by the modulating source, and, consequently, a louder signal at the receiving end.

RADIO ELECTRONICS, November 1951

A short note by Alfred Haas gives a useful suggestion for a mixer circuit such as might be needed for work with an oscilloscope or signal generator. A double triode is used as a double cathode-follower, the cathodes being tied together to deliver the combined output. The advantages of this scheme, apart from its simplicity, are a low input capacity and high input impedance; low output impedance; high stability, and cheapness.

RADIO AND TELEVISION NEWS, October 1951

A compact 20-metre beam aerial is described by A compact 20-metre beam aerial is described by W8MGP. This is unusual in that it uses two folded dipoles driven 135 deg. out of phase. Between them is a \$\frac{1}{2}\$-wave transposed matching section of 300-ohm win-lead. For this simple combination the author claims a forward gain of 8 to 10 dB. and a back-to-front ratio of 50 dB, together with broad loading over the entire band and a lack of critical adjustments. The main feeder, it is stated (if it has an impedance of 100 to 150 ohms) carries a very small standing-wave ratio. The back-to-front ratio is varied by adjusting the \$\frac{1}{2}\$-wave matching section.

PROCEEDINGS OF THE I.R.E. August 1951

Amateurs who believe in the necessity of accurate measuring equipment should be interested in the bridge-type RC oscillator described by F. B. Anderson. This instrument is continuously variable between son. Into instrument is continuously variable between 20 cycles and 3 mc, with an accuracy of setting of the order of 1 per cent, using ordinary components. The practical limits of the frequency range obtainable with one of these oscillators are stated to be 0.01 cycles and 10 mc. The frequency control is a two-gang linear potentiometer.

GO December 1951

The "Minipak," described by Ron Pickett, is The "Minipak," described by Ron Pickett, is a power supply, using three minature valves, built on a chassis only slightly larger than the base of the transformer itself. Extremely good regulation (better than most VR systems) is claimed for it, and its output is completely adjustable. The only "conventional" smoothing employed is one single 12 µF electrolytic; there is no choke, the rest of the involve hear aliminated by the use of two triedes. ripple being eliminated by the use of two triodes, one being used as a variable series resistor and the other as a DC amplifier. The published curves show that the regulation, up to the overloading point, is phenomenal.

OST December 1951


An old friend of ours appears again in an article on "The End-Fed Hertz," by WAADE. This is not what was once called the AOG aerial, but a well-planned use of end feed for the benefit of those whose physical location favours such a design. One end of an aerial, the length of which is a half-wave or a multiple thereof, is brought in to a properly designed and shielded aerial coupler, o-ax fed from the transmitter tank circuit. A switchable dummy lead is also provided for correct adjustment of the the transmitter tank circuit. A switchable duffinity load is also provided for correct adjustment of the coupler. While not recommended in locations where TVI is troublesome, it is pointed out that excellent results can be obtained from this system, which has, at least, the merits of simplicity, flexibility and cheapness.

RADIO ELECTRONICS, August 1951

A possible revolution in VHF technique is forecast in an article on "Miniature Magnetron for VHF TV Receivers," by Fred Shunaman. This experimental tube, constructed by the General Electric Co. of America, will operate with less than 200 volts. It is, in effect, a diode with eight plates connected alternately to two end rings. These eight "vanes" form a cylinder, 0.18-in. in diameter, round a cathode whose diameter is 0.1-in., actually forming two interleaving anodes of four vanes forming two interleaving anodes of four vanes each. The magnet used is two horseshoe magnets each. The magnet used is two horseshoe magnets butted together to form a perfect ring. This is fitted over the tube and turned to the position at which anode current is at a minimum. Though designed as a local oscillator for VHF receivers, it is also suitable for low-power transmitters, and even for portable operation.

Read Short Wave Magazine Regularly and Keep in Touch

The other man's station 6|3|BC



WE do not often feature a Club station in this series, and in this instance it will be the layout of the equipment and the fact that it is all home-built which will be of particular interest.

GI3IBC is the call-sign of the Cooperative Radio Society, Husband Memorial Hall, Frederick Street, Belfast. The Club has an Northern Ireland. expanding membership, now around the 60-mark, with a strong SWL section. The Hon. Secretary is W. F. Jordan. BSWL-4002, with G13SG as Treasurer. The transmitting fraternity, consisting of a number of enthusiastic local GI's, have such activities as organised lectures, constructional proclasses. grammes, and so on. The main objective of the Society is, in fact, to help, advise and encourage the SWL.

Station GI31BC is built into a cabinet, as shown in our photograph opposite.

and at present consists of a VFO-Doublers-PA arrangement running 25 watts on 3.5, 7 and 14 mc. The receiver now in use is a home-built superhet, replacing the BC-348. The aerial is a centre-fed Zepp. and good facilities exist on site of the erection of aerials.

Meetings and activities on the air take place two nights a week, with the SWL members of the Society as an enthusiastic group of supporters.

The honorary secretary (address as above) would be very interested to exchange ideas and information as to Club activities with the secretaries of other established Clubs; as he puts it, "We in GI-land do not have much opportunity of making contact with similar Clubs across the Channel." Well, there is much that could be done along these lines, and we feel sure that there are Club organisations over here which would be only too glad to help Belfast.

MULTICORE RECORD EXPORT SALES

Figures produced by Multicore Solders Ltd. Statistics Department show that record sales of ERSIN Multicore Solder were achieved in export markets during 1951. The increase in actual solder length compared with 1950 exceeded four thousand miles, more than the distance from England to the United States!

During the year extra packings were developed for markets having particular requirements and, in some countries. ERSIN Multicore Solder, with its three cores of flux, is now being wound on reels locally, the material being initially despatched in bulk from England.

The introduction during 1951 of television services in some South American countries has led to an increased demand for ERSIN Multicore Solder in these territories. The establishment of electric lamp manufacture overseas has also stepped-up the demand for the types of ERSIN Multicore Solder made for this purpose.

In the near future, when the works specially built by the Government Development Corporation at Hemel Hempstead for Multicore Solders Ltd. comes into operation, an even larger output will be available for overseas markets and re-armament requirements.

RECORD INCREASE IN TELEVISION LICENCES

Approximately 12,525,900 broadcast receiving licences, including 1,113,900 television licences, were current in Great Britain and Northern Ireland at the end of November, 1951. There was a record increase of 81,950 television licences over the previous month's figure.

Motorists are reminded that they need a separate broadcast receiving licence for a wireless set fitted in a car.

CHANGE OF NAME

At an Extraordinary General Meeting held on December 17, a resolution was made and adopted that the registered name of the Company of A. H. Hunt, Ltd., should include a reference to the products in which the Company are specialists and which enjoy a world-wide reputation as "Hunts Capacitors."

Therefore, the name has now been changed to A. H. Hunt (Capacitors) Ltd.

PHOTOGRAPHS

Readers are reminded that we are always glad to see good photographs—which can be any size, print or negative, but must be clear and sharp—of Amateur Radio interest, for possible publication in these pages. Payment is made for all such photographs used, immediately upon appearance in print.

The Month with the Clubs

CRIPTICAL DE LA CONTRACTICA DEL CONTRACTICA DE LA CONTRACTICA DE L

FROM REPORTS RECEIVED

An encouraging sign of vitality within the Club movement is the increase in the number of broadsheets and News Letters which are sent to us with the monthly notes. This month we acknowledge receipt of the following: G3BRX (Wanstead and Woodford); News Letter (Midland); Calling W.A.R.S. (Wirral); Brighton Link, QRV (R.A.F. Amateur Radio Society); CQ-TV (British Amateur Television Club); and QLF Newsletter (West Kent Radio Society). It would be appreciated if all Clubs publishing their own journal were to put us on the circulation list. Several others were received last month, but the report on MCC held out the usual Club Notes.

We have to apologise for a slight error in one of the tables in connection with MCC. The actual result of the first MCC, in 1946, was: 1st, Coventry; 2nd, Cheltenham; 3rd, Grafton. The second and third places were wrongly credited to West Cornwall and Rhigos (through reading the wrong way across a column in a previous table!) Rhigos, of course, did not show up until the 1948 contest, but they still hold second place on overall points, although their credit is 9 points and not 10 as stated.

And so to this month's reports, from 30 Clubs. Next month's deadline is first post on February 13. Reports should be addressed to Club Secretary, Short Wave Magazine, 55 Victoria Street, London, S.W.1.

Birmingham & District Short Wave Society.—The AGM was held in December, and the 1952 Officers elected. G2BON is Chairman, A. O. Frearson Secretary (note QTH in panel) and W. Neal Treasurer. Meetings will take place on the second and fourth Mondays at the Colmore Inn, Church Street, technical lectures being given on the fourth Monday. Next events: February 11, talk on Microwaves and VHF; March 10, talk on Short Wave Listening and keeping a Log.

East Surrey Radio Club.—At a recent meeting G3BLP gave a lecture on Two-Metre Gircuits and Allied Equipment. It is shoped that this will stir up some VHF activity among the newer members. The AGM and the first technical meeting of 1952 were held during January. Meetings are at the Barn Room, Lesbourne Road, Reigate.

Kingston & District Amateur Radio Society.—The new year opened on January 2 with a very successful Junk Sale at which 44 members were present. Radio Theory classes began on January 11 and will continue fortnightly from that date. On February 27 there is a lecture on The History of Amateur Radio, by G6CL, and the future programme includes Film Strips and talks on a wide variety of subjects. Headquarters are at Penrhyn House, 5 Penrhyn Road, Kingston on Thames.

Kirkcaldy & District Amateur Radio Society.—Meetings are held on the first and third Wednesdays at 285 Links Street, Kirkcaldy, and are well attended, but there is still room for more members. During the next few meetings it is proposed to build a new modulator for the Club Tx. The next meeting date after publication is February 20.

Lowestoft & Beccles Amateur Radio Club.—This Club has been active for one year, and meets monthly. Alternate meetings are held on the second Wednesday, in Lowestoft, and on the second Thursday, in Beccles. Recent events included a Junk Sale and the demonstration of a GDO. The Club will warmly welcome anyone in the district who is interested in Amateur Radio.

Midland Amateur Radio Society.—The high spot in recent

activities was the Annual Dinner, well attended both by members and by distinguished visitors. The usual "swindle" was held, and proved as popular as ever. The YL's and XYL's were present in numbers, and this social event was looked upon as some small compensation for their tolerance throughout the rest of the year.

North Manchester Radio Club.—At the recent AGM the committee was re-elected, and they hope to provide an interesting programme for the season. The Club Tx, G3HOX, should be on the air soon. New members will be welcomed to the Morse class, lectures, and so on, which are held at the Domett Street Schools, Blackley, Manchester.

Pontefract Area Transmitting Group.—The fortnightly meetings continue with great success, next dates being February 14 and 28. Round-table "ragchews" on matters of current interest are held at most meetings. Slow Morse practices are under way on Sundays (1990 kc at 1030), followed by a "net" for an hour or so.

Shefford & District Radio Society.—The AGM was held on January 11, and recent attractions have included lectures by Belling-Lee (Interference) and Decca (High-Fidelity and Long-Playing Recordings). The former secretary is now in Germany, and hopes to be on the air again soon. Note new Secretary's QTH, in panel. Headquarters—20b, Wharfe Buildings, Bridge Street, Shefford, Beds.

Slade Radio Society.—The AGM and a lecture on CRT Manufacture were the last events of 1951, not forgetting the social evening for the Christmas season. Future lectures will cover the Generation of Electric Power (February 15) and Nuclear Physics (February 29). A special meeting will be held shortly to discuss arrangements for this year's D-F Contest. All meetings are at the Parochial Hall, Broomfield Road, Erdington, at 7.45 p.m. Visitors are always welcome.

Spen Valley Radio & Television Society.—Forthcoming events are as follows: February 13, Annual General Meeting; February 27, lecture on Electronics in Warfare, by Mr. W. G. Merriman. Meetings are at 7.30 p.m., in the Temperance Hall, Cleckheaton.

Torbay Amateur Radio Society.—Members of the Dart-



Coventry emerged as winners of our Sixth MCC, with G2LU as the Club call. Here are some of the team, left to right; G5GR (Chairman, C.A.R.S.), G2LU, SWL Liggins on the receiver, and on right with that winning smile G3FAB, whose fine fist and steady operating have been such a feature of previous MCC events.

mouth Amateur Radio Club joined forces with Torbay to hear G2GM lecture on The Basics of a Three-Stage Transmitter, and the President, G5SY, was welcomed back after a long indisposition. At the January meeting G2GK talked on Aerial Couplers, and in February R. J. Whitnall will speak on Links in the High-Quality Chain. All meetings are at 7.30 p.m. on the third Saturday at the YMCA, Caste Road, Torquay, and visitors are always welcome.

Wanstead & Woodford Radio Society.—Five weekly meetings were held in January, including two Practical Nights, a Question Night, a Junk Sale and a talk on VHF Gear. All members, new or old, will be welcomed at these Tuesday meetings at Wanstead House, The Green, E. 11. February 19 is a practical evening. February 26 a transmitting night. Next meeting on the 12th, there is a talk on Signal Tracers.

Warrington & District Radio Society.—Recent meetings have included the showing of Mullard Film Strips, a talk on NFB, and the Annual Dinner and Presentation of Trophies. The AGM was also held in January. Recent

visitors have been W's from the Burtonwood Air Base, as well as amateurs from London and the South.

Worcester & District Amateur Radio Club.—After twelve months' rest, G8JC is again Hon. Sec.—note new address, in panel. Future meetings will take place on Thursdays, at 7 p.m. at the City Library and Museum, when old and new members will be welcomed. An open Meeting is being held shortly—to be advertised by posters. New members of .both sexes and all ages will be heartly welcomed by the Club.

Eastbourne & District Amateur Radio Society.—This Club now meets on alternate Thursdays at the new Headquarters, Swallow Cafe, 333 Seaside, Eastbourne. Next meeting after publication is February 21. The January meetings took the form of a Film Strip lecture and a Junk Sale. Note new Secretary's QTH, in panel.

Hounslow & District Radio Society.—This Club has again obtained the use of Grove Road School for its meetings on alternate Thursday evenings. the

next being on February 21 at 7.30 p.m. A Top Band portable transmitter, mainly for Field Day use, is under construction.

81 Reserve Centre Amateur Radio Club (R.A.F.V.R.)—This Club is a re-organisation of the former Club at No. 83 R.C. (Stanmore). Any member of the R.A.F.V.R. living in or near the London area is invited to apply for membership. The Club meets every Monday at 7.30 p.m., at 77 Hallam Street, W. 1, but the Club station, G3HAP, is available for use every evening of the week. Good canteen facilities are provided; later it is hoped to add a "Junior Section" to the present 150-watt transmitter, for the use of those not yet licensed to use the full power.

Gravesend Amateur Radio Society.—At the recent AGM G3H1.F and G3EJK were elected President and Chairman. The future programme is to include lectures from the Mullard Film Strips, and demonstrations of equipment. Every effort will be made to have the Club Tx, G3GRS, in regular operation.

Clifton Amateur Radio Society.- There has recently



The 1951 MCC was certainly a co-operative effort for the Surrey Radio Contact Club. Operators pictured above who ran G8TB into third place are, left to right: G2DN (one of the OT's on 160 metres), G6LX, G3BLP, G2FI, G3FWR, G3IAS, G3DVQ and G8TB. And G2KU and G3BFP (not shown) also lent a hand.

been a good increase in membership and attendance. Past events have been the second half of a lecture on Valves, the Christmas Party, and a lecture on Wave Filters by G3FLP. The Party was highly successful, with an attendance of about 50; representatives of other Clubs also attended, and a Film Show was given.

Downham Men's Institute (Radio Section).—Heetings are held every Wednesday at 8 p.m. at Durham Hill School, Downham under G2DHV, who is the Instruc-


tor and Club Chairman. Lectures in general theory and servicing are given, and practical work is also undertaken. Members of the class are welcome to join the Ravensbourne Club, whose station G3HEV will be in operation during the Durham Hill Schools Exhibition next May.

Hartlepools Amateur Radio Club.—This Club has been in existence for over two years, but now reports for the first time. Meetings are held at la Hope Street, West Hartlepool, every Tuesday at 7.30 p.m. A licence is hoped for, and the Club already looks forward to the Seventh MCC! February activities will include talks by members and by a visitor from the Tees-Side A.R.C.

Leicester Radio Society.—
The Annual Dinner and Dance
on January 11 was a highly
successful affair, and trophies
were presented; one to the Club
by G2CUR, and one to G3AFZ,
by Mrs. Ridgeway. A wandering
camera recorded most of the
major and amusing events of
the evening. New members are
always welcome—meetings are



This is the party of operators who gained second place for West Cornwall in the 1951 MCC. Left to right: G3FVD, G3FVD and G3FWC. It is not the first time that West Cornwall has figured in the leading three.



Surrey Radio Contact Club gained a place for the first time in the Sixth MCC. They were third with G8TB, on left above, with G6LX in the cans.

at the Holly Bush Hotel, Belgrave Gate, Leicester on the first and third Mondays.

Liverpool & District Short Wave Club.—The Hon. Sec. reports this Club as being in a "fine flourishing condition." The New Year started with a lecture by G3DOK on Radar Detection: this will be continued in February. The Club Tx, G3AHD, has been given several "airings" and some good contacts have resulted. Morse classes are held on Tucsdays, 7—7.30 p.m. The Club News. Sheet has got under way and its contents suggest that some of the locals are well monitored!

South Manchester Radio Club.

New premises have been acquired, at Ladybarn House, Mauldeth Road, Manchester 14. They fill a long-standing need and give the Club a separate room for the operation of its station G3FVA. Meetings are held on alternate Friday evenings, the subject for February 15 being TV and TVI.

Surrey Radio Contact Club (Croydon)...-This Club is elated by its recent success in gaining third place in MCC, coupled with several successes by individual members. At the last meeting G2IG spoke on high-

selectivity phone reception and illustrated his remarks with a double-conversion superhet. For February 12 the subject will be Aerials. Meetings are on the second Tuesday, 7.30 p.m. at the Blacksmiths' Arms, South End, Croydon.

West Kent Radio Society.—Among the interesting lectures given by members was a recent talk on Two-Metre Technique, by G2UJ and G4FB. Another subject that stimulated much argument was "Sites—Do They Matter?" (by G4IB). A Quiz brought together teams from the Club and from the newly-formed Association of Kent Radio Amateurs. The latter gathered the honours after a hot contest. The Annual Get-Together was also held, and was a most successful event.

Coventry Amateur Society.—Forthcoming events are a lecture—"Mathematics Made Easy"—on February 18 and the Annual Dinner at the Opera House on February 29. On March 3 there will be a lecture on FM. Meetings are at the YWCA, Queens Road, at 7.30 p.m. A slow Morse period is held every Club night, and transmissions are also made on 1830 kc on Wednesdavs, 2000—2015. from G2LU and G3HDB/A alternately. The Club also held its first "night on the air" on January 10, with nine club-member stations operating and other members at each station.

Derby & District Amateur Radio Society.—At the AGM new officers were elected, and the financial position was pro-

FEDERATION OF SUSSEX SOCIETIES

A meeting will be held at the Golden Cross Hotel, Western Road, Brighton, on Sunday, March 16, the object of which will be to form a Federation of Sussex Radio Societies for their mutal benefit. Any Sussex organisation which has not already become acquainted with the schene is invited to send representatives. Full details may be obtained from G. W. Morton, G3DRC, 42 Southfarm Road, Worthing.

nounced so sound that the subscription has been reduced! Meetings are held weekly in the Clubrooms in the sub-basement of the Derby College of Art, Green Lane, Derby—Wednesday is the night. The Annual Dinner and Social will be held on February 29 at the Iron Gates, Derby.

Newbury & District Amateur Radio Society.—The December meeting was in the form of a

Home Built Equipment contest and bring-and-buy sale. The contest was won by A. H. G. Smith with his "bike radio" a large number of stations has been logged on the set using its rod aerial. Second was A. W. Grimsdale with a minature mod-ulator, suitable for the B2 and rigs up to 25 watts. Third was J. Chown with a small Top Band and 80-metre minature Tx. Thanks go to Messrs. Hensford, Hill and Woodhouse of the Reading Radio Society for judging and for the very fair and ingenious marking system devised by them. Committee are preparing a varied programme for the coming months which will include a number of visits to places and installations of interest, outdoor activities, i.e. field days, and so on. Meetings last Friday of the month, Railway Hotel. Greenham Road. Newbury

NAMES AND ADDRESSES OF CLUB SECRETARIES REPORTING IN THIS ISSUE.

NAMES AND ADDRESSES OF CLUB SECRETARIES REPORTING IN THIS ISSUE.

BIRMINGHAM: A. O. Frearson, 66 Wheelwright Road, Birmingham 24.

COVENTRY: K. Lines, G3FOH, 142 Shorncliffe Road, Coventry.

CLIFTON: R. E. Brown, G3GZH, 210 Edward Street, London, S.E. 14.

DERBY: E. Shimmin, Leafmore Mount, Derby Lane, Derby.

DOWNHAM: W. H. F. Wilshaw, 4 Station Road, Bromley, Kent.

EASTBOURNE: W. A. Allwright, G2AON, 55a Lattimer Road, Eastbourne.

EAST SURREY: L. Knight, G5LK, Radiohme, Madeira Walk, Reigate.

GRAVESEND: R. Appleton, 23 Laurel Avenue, Gravesend.

HARTLEPOOLS: L. M. Arrowsmith, 51 Alverstone Avenue, West Hartlepool.

HOUNSLOW: J. Clarke, 124 Springwell Road, Heston, Middx.

KINGSTON: R. Babbs, G3GVU, 28 Grove Lane, Kingston, Surrey.

KIRKCALDY: J. Taylor, GM2DBX, The Pharmacy, Methilhill.

LEICESTER: A. L. Milnthorpe, G2FMO, 3 Winster Drive, Thurmaston, nr. Leicester.

LIVERPOOL: A. D. H. Looney, 81 Alstonfield Road, Liverpool 14.

LOWESTOFT: E. J. Hartley, G3DDK, 1 Boyscott Lane, Bungay, Suffolk.

MIDLAND: H. B. Bligh, 52 Norman Road, Birmingham 31.

NEWBURY: A. W. Grimsdale, 164 London Road, Newbury.

NORTH MANCHESTER: H. B. Shields, G3GB, 10 Deal Street, Newton Heath, Manchester 10.

PONTEFRACT: W. Farrar, G3BSP, Stanton, Hemsworth Road, Ackworth, Pontefract.

SHEFFORD: R. J. Roper, 294F, Married Quarters, RAF Henlow, Beds.

SIADE: C. N. Smart, 110 Woolmore Road, Birmingham 23.

SOUTH MANCHESTER: F. H. Hudson, 21 Ashbourne Road, Stretford, Manchester.

SPEN VALLEY: N. Pride, 100 Raikes Lane, Birstall, Leeds.

SURREY (CROYDON): S. A. Morley, G3FWR, 22 Old Farleigh Road, Selsdon, South Croydon.

TORBAY: W. A. Launder, B.Sc., G3FHI, 15 Cambridge Road, St. Marychurch, Torquay.

WANSTEAD: J. Binning, G3AJS, 150 Upton Park Road, London, E. 7.

WARRINGTON: S. Wood, G3EZN, 12 Thelwall Lane, Latchford, Warrington.

WEST KENT: L. King, G41B, Glenisla, Maidstone Road, Lower Green, Penbury.

WORCESTER: J. Morris-Casey, G8JC, 4 Kennels Road, Station Road, Fernbill Heath, Worcs.

81 RESERVE CENTRE, RAFVR: D. R. A. Pont

"PSE QSL"

This is the title of a regular feature appearing in our Short Wave Listener & Television Review, in which operators who want SWL reports, or observations on special tests, can have their requirements published. During the last five years, upwards of 3,500 such requests. different amateur throughout the world, have appeared in "Pse QSL." The object of this feature is simply to bring together those transmitters actually wanting SWL reports and those SWL's willing to co-operate by giving them, on the understanding that all useful SWL reports are acknowledged by QSL card. If you want such reports, please let us have: Callsign, address for QSL's, the band(s) which observations are required. normal operating periods, type of transmission, area or direction from which reports are wanted, and any other relevant details. Your request will be

published in the next issue of Short Wave Listener in which space becomes available in the "Pse QSL" list, and you will be notified when it appears.

OUR OSL BUREAU

- Delivers cards to addresses throughout the world
- Accepts cards from any overseas source for delivery to any G operator (or BSWL member)
- Can be used both ways only by Direct Subscribers and BSWL members
- Is recognised as a responsible independent agency
- Address is: BCM/QSL, London, W.C.1.

= RADIO SUPPLY

15, Wellington St., Leeds, I. Post Terms C.W.O. or C.O.D. No C.O.D. under £1. Postage 1/3 charged on orders under £3. Open to callers 9 a.m. to 5.30 p.m. Sats. until 1 p.m.

R.S.C. MAINS TRANSFORMERS

Fully Guaranteed, Interleaved and Impregnated. Primaries 200-230-250v 50 c/s Screened.

| Top Shrouded, Drop Through |
|--|
| 260-0-260 v 70ma., 6.3 v 2 a., 5 v 2a 13/9 |
| 260-0-260 v 80ma., 6.3 v 3 a., 5 v 2a 14/11 |
| 350-0-350 v 80ma., 6,3 v 2 a., 5 v 2a 15/11 |
| |
| 260-0-260 v 90ma., 6.3 v 3 a., 5 v 2a 19/9 |
| 350-0-350 v 90ma., 6.3 v 3 a., 5 v 2a 19/9 |
| 250-0-250 v 100ma., 6.3 v 4 a., 5 v 3a 21 /9 |
| 250-0-250 v 100ma., 6.3 v 6 a., 5 v 3a. |
| for R1355 conversion 25/9 |
| 350-0-350 v 100ma., 6.3 v-4 v 4 a. |
| ET 0 4 5 3 - |
| E.T. 0-4-5 v 3 a 21/11 |
| 350-0-350 v 120ma., 6.3 v 4 a., 5 v 3a 25/9 |
| 350-0-350 v 150ma., 6.3 v 4 a., 5 v 3a 27 / 11 |
| Clamped Upright Mounting |
| 250-0-250 v 100ma., 6.3 v-4 v-4a. |
| C.T. 0-4-5 v 3 a 21/11 |
| 250-0-250 v 100ma., 6.3 v 6 a., 5 v |
| |
| 3 a., for 1355 conversion 25/9 |
| 300-0-300 v 100ma., 6.3 v-4 v 4 a., |
| C.T., 0-4-5 v 3 a 21/11 |
| 350-0-350 v 100ma., 6.3 v 3 a., 5 v 3a 21 /6 |
| 350-0-350 v 150ma., 6.3 v 4 a., 5 v 3a 27 /9 |
| |
| Eulin Chandad (Installe |

| Fully Shrouded Upright |
|---|
| 250-0-250 v 60ma., 6.3 v 2 a., 5 v 2a. Midget type 2½-3-3in 16/9 350-0-350 v 70ma., 6.3 v 2 a., 5 v 2 a 18/9 350-0-350 v 100ma., 6.3 v-4 v 4 a., |
| C.T., 0-4-5 v 3 a |
| tronic Eng. Televisor 65/- 425-0-425 v 200ma., 6.3 v-4 v 4 a., C.T. 6.3 v-4 v 4 a., C.T., 0-4-5 v 3 a., suitable Williamson Ampli- |
| fier 49/9 325-0-325 v 20ma., 6.3v 0.5 a., 6.3v 1.5 a amplifier 17/6 |

| | Filament Transformers | 12C8 Met, 12SK7 Met, 12SQ7 Met, |
|-----|--|--|
| 9 | All with 200-250 v 50 c/s primaries; 6.3 v | 12SR7 Met, 6/9; 6K7G, 6J7 Met, 6J7G |
| 'n | 2 a., 7/6; 0-4-6.3 v 2 a. 7/9; 12 v 1 a | KTZ63, 6K7 Met, EF39, 6K6GT, 8/9; |
| ii. | 7/11; 6.3 v 3 a., 10/11; 6.3 v 6 a., 16/9; | SU4G. 6X5GT. VP4B. PEN46. SP4B. |
| ή. | 0-2-4-5-6.3 v 4 a., 16/9; 12 v 3 a., or | MHLD6, 9/6; 5Y3G, KT66, EB91, |
| š | 24 v 1.5 a 16/9 | 10/6 : 6Q7G, 10/11 : 6A8G, 12/9 |
| š | Charger Transformers | Valves. Ex New Equip. HL210, VT61A, |
| y | All with 200-230-250 v 50 c/s Primaries : | 1/11 ; SG215 4/6. |
| | 0-9-15 v 1.5 a., 12/9; 0-9-15 v 3 a., 15/9; | Special Offers. Mains Trans. |
| y | 0-9-15 v 6 a 21 /9: 0-4-9-15-24 v 3 a 21 /9: | 200-230 v Primaries, 6,3 v 1,5 a, |
| | 0-9-15-30 v 3 a 22/9 | small 5/9 |
| 11 | Smoothing Chokes | Auto 0-200-230-320 v 70ma, with |
| ?. | 200ma. 5 h. 100 ohms 7/6 | separate 6,3 v 3 a L.T 7/6 |
| • | 100ma. 10 h. 100 ohms 7/6 | P.M. Speakers, All 2-3 ohms, 5in. |
| | 90ma, 10 h, 100 ohms 5/9 | F.W., 11/9; 5in. Rola with Trans., 15/9; |
| | 80ma. 10 h. 350 ohms 5/6 | 6-in, F.W., 14/11; Bin, Plessey, 14/11; |
| • | 50ma, 50 h, 1,500 ohms (suitable | 8in. Rola, 17/6; 10in. FW., 25/9. |
| _ | | M.E. Speakers R.A. (2-3 ohms) Field |
| 9 | Auto Transformers | 600 ohms, 12/9. Plessey 10in. (Field |
| | 100 watts 110-200-230-250 v 19/9 | 1000 ohms) 21/9. |
| | Eliminator Transformers | Receiver Chassis, Undrilled, 16 s.w.g., |
| 6 | Primaries 200-250 v 50 c/cs, 120 v | aluminium 10-54-2in., 3/6; 11-6-24in. |
| y | | 3/11; 12-8-2+in., 4/11; 16-8-2+in., 6/9; |
| | 120-0-120 v 30 ma., 4 v ½ a 12/9 | 20-8-21in., 7/11. |
| | Output Transformers | Amplifier Chassis, Undrilled, 16 s.w.g. |
| | Midget Battery, Pentode 66: 1 for | aluminium, 12-8-2; in., 7/11; 16-8-2; in., |
| 9 | 354, etc 3/6 | 10/11; 20-8-2+in., 13/6. |
| ó | Small Pentode, 5,000 ohms to 3 | Selenium Rectifiers. Ex New Equip- |
| • | ohms 3/9 | ment. 230 v 50 ma. (small), 4/9; |
| 9 | Standard Pentode 8,000 to 3 ohms 4/9 | 120-0-120 v 60 ma., 4 /6; 250-500v 60ma., |
| Ĺ | Multi ratio 40ma., 30: 1, 45: 1, | 6/9 : 600 v 30 ma., 6/9 : New 12-15 v |
| | 60 : 1, 90 : 1 Class B Push-Pull 5/3 | 1.5 a. F.W. (Bridge) 7/11. |
| | Push-Pull 8 watts 6V6 to 3 ohms 8/9 | Full range of Standard Components |
| _ | Push-Pull 10-12 watts 6V6 to 3 or | available at Keen Prices. All Goods |
| | 15 ohms 15/11. | Guaranteed and New, unless other- |
| | Push-Pull 10-12 watt to match 6L6, | wise stated. Quantity Quotations |
| | PX4, 6V6, etc., to 3-5-8 or 15 | given for Standard Types or Specials. |
| 9 | ohms 15/11 | S.A.E. Please with all Enquiries. |
| | Push-Pull 15-18 watts to match | Full Stock List 4d. Special List for |
| 6 | | Trade, 4d. |
| | | |

| s 9 a.m. to 5.30 p.m. Sats. until I p.m. |
|--|
| New Ex-Govt. Valves. D1 1/3; EA50, 954, VU120A, 2/9; 12H6 Met. 1/11; 9D2, 2/11; MS/PEN, 4/6; KT2, 4/9; 12SG7 Met, 6J5GT, 12SH7 Met. |
| EA50, 954, VUI20A, 2/9; I2H6 Met. |
| 1/11; 9D2, 2/11; MS/PEN, 4/6; KT2, |
| 4/9; 12SG7 Met, 6J5GT, 12SH7 Met, |
| 5/9; 6SG7 Met, 6SS7 Met, 6C5 Met, |
| 5/9; 6SG7 Met, 6SS7 Met, 6C5 Met, 12C8 Met, 12SK7 Met, 12SQ7 Met, 12SR7 Met, 6/9; 6K7G, 6J7 Met, 6J7G. |
| VT762 6V7 Max 5520 6V6CT 0/0. |
| SLIAG AYSGT VPAR PENIAS SPAR |
| KTZ63, 6K7 Met, EF39, 6K6GT, 8/9 ; 5U4G, 6X5GT, VP4B, PEN46, SP4B, MHLD6, 9/6 ; 5Y3G, KT66, EB91, |
| 10/6; 6Q7G, 10/11; 6A8G, 12/9 |
| Valves. Ex New Equip. HL210, VT61A, |
| 1/11; SG215 4/6. |
| Special Offers. Mains Trans, 200-230 v Primaries, 6.3 v 1.5 a, |
| 200-230 v Primaries, 6.3 v 1.5 a, small 5/9 |
| Small 5/9 |
| Auto 0-200-230-320 V /oma, with |
| small 5/9 Auto 0-200-230-320 v 70ma, with separate 6.3 v 3 a L.T 7/6 P.M. Speakers, All 2-3 ohms, 5in. |
| |
| $6\frac{1}{2}$ in, F.W., 14/11; 8in, Plessey, 14/11; 8in, Rola, 17/6; 10in, FW., 25/9. |
| 8in. Rola, 17/6; 10in. FW., 25/9. |
| M.E. Speakers R.A. (2-3 ohms) Field |
| 600 ohms, 12/9. Plessey 10in. (Field 1000 ohms) 21/9. |
| 1000 ohms) 21 /9. |
| Receiver Chassis. Undrilled, 16 s.w.g., |
| aluminium 10-5\(\p\)-2in., 3/6; 11-6-2\(\p\)in. 3/11; 12-8-2\(\p\)in., 4/11; 16-8-2\(\p\)in., 6/9; |
| 20-8-2½in., 7/11. |
| Amplifier Chassis, Undrilled, 16 s.w.g. |
| Amplifier Chassis, Undrilled, 16 s.w.g. aluminium, 12-8-2½in., 7/11; 16-8-2½in |
| 10/11: 20-8-2+in., 13/6. |
| Selenium Rectifiers. Ex New Equip- |
| ment. 230 v 50 ma. (small), 4/9; 120-0-120 v 60 ma., 4/6; 250-500v 60 ma., |
| 6/9; 600 v 30 ma., 6/9; New 12-15 v |
| 1.5 a. F.W. (Bridge) 7/11. |
| Full range of Standard Components |
| available at Keen Prices. All Goods |
| Guaranteed and New, unless other- |
| wise stated. Quantity Quotations |
| given for Standard Types or Specials. |
| |

P.C.A. RADIO

R.C.A. TRANSMITTERS. ET-4336. Туре Complete with matched speech amplifier, crystal multiplier and VFO Units; brand new. (Export only).

AMERICAN ULTRA High Frequency Transceivers UFI, UF2, 60-75 mc.

TRANSMITTERS No. 12. With coupling units, remote control, microphone, etc.

COLLINS Navy Model TCS 9 transmitters and receivers 1.5—12 Mc.

NAVY MODEL TBY-8 TRANSMITTING RECEIVING EQUIPMENT. Output 0.75 watts on M.C.W. telegraphy and 0.5 watts on telephony. Frequency range 28-80 mc.

AR.77's NC.200. NC.45 (540 kc-30 mc AC/DC supply). HRO's and others.

All above items in excellent working condition with new valves, working demonstration on request.

TX VALVES. 803, 805, 807, 814, 861, 866A. RX VALVES. 1T4, 1S4, 1S5 and many others.

Large stock of transmitting condensers, crystals and other components. Alignment and repair of communication receivers and all other amateur equipment undertaken.

P.C.A. RADIO

Transmitter Div.: Cambridge Grove, The Arches, Hammersmith, W.6. Tel. RIV 3279. Receiver Div.: 170 Goldhawk Road, Shepherds Bush, W.12. Tel. SHE 4946.

| | | - | ALPHA | OFF | ERS | 5 | | |
|--------------|---------|-------|-------------|--------|--------------|----------------|---------|-------|
| VAI | .VES | GUA | RANTEE | D. NE | w | AND BOX | (ED | |
| OZ4 | | 8/9 | 6SN7GT | 11 | 1/6 | KT30 | | 11/~ |
| IT4 | | 9 - | 6SQ7 | 9 | 9/- | LP220 | | 6/9 |
| 1A5 | | 9/- | 6V6M | | 0/6 | ML4 | | 8/9 |
| 154 | | 9/- | 6V6GT | | 9/6 | ML6 | | 8/- |
| ₹R5 | | 9/- | 6V6G | | 9/6 | MS/PEN | | 7/9 |
| 155 | | 9/- | 6X5GT | | 9/- | MH4I | | 7/9 |
| IC5GT | | 8/6 | 6AM6 | | 1/6 | PP225 | | 8/- |
| 2A3 | | 7 /9 | 6AL5 | | 2/_ | PM2A | | 7/6 |
| 215SG | | 4 /- | 77 | | 7/9 | PM202 | | 71- |
| 2X2 | | 5/6 | 7B8 | | 9/6 | SP220 | in • • | 7/6 |
| 3A4 | | 9/- | 78 | | 2/- | SPI3A | | 7/6 |
| 3D6 | | 8 /6 | 80 | | 16 | TH233 | ••• | .91- |
| 3Q5GT | | 8/6 | 954 | | 2 /9 | TP22 | | 12/- |
| 354 | | 10/6 | 955 | | 5/- | TDD13C EF39 | | 10/- |
| 42 | | 9/6 | 956 | | 2/9 | EB34 | | 7/6 |
| 5U4G 5Y3G | | 9/- | 9D2 12A6 | | 4 /9 7 /9 | EF36 | • • • • | 7/6 |
| | | 9/6 | 12H6 | | 7 /9 | EK32 | • • • • | 7/6 |
| 5Y3GT | • • • | 9/6 | 12K8 | | 9/6 | 5P61 | | 4/- |
| 5Z4M 5Z4G | **** | 9/- | 12\$H7 | | 7/9 | SP41 | • • • • | 4/- |
| 6AC7 | • • • • | 6/9 | 12SG7 | | 7/9 | EF50 | • • • | 6/6 |
| 6AG7 | • • • | 9/- | 125K7 | | 9/- | EF50 | • • • • | 0,0 |
| 688 | *** | 7/9 | 1622 | | 1/6 | SYLVAN | AIL | 8/6 |
| 6C5GT | | 7/6 | AC6/PEN | J 7 | 7/9 | EA50 | | 2/- |
| 6C6 | | 7/6 | CV6 | | 2/- | V872 | | 41- |
| 6D6 | | 8/- | CV9 | | 4/ | DDL4 | | 4/6 |
| 6F6M | | 9/- | DDI3 - | | 8/9 | EF8 | | 7/6 |
| 6G6G | | 7 /6 | ECL80 | | 2 /6 | VR137 | | 5/9 |
| 6H6 | | 4/6 | EBC41 | | 1/6 | VP133 | | 9/- |
| 6J5GT | | 5/6 | EL4I | 11 | 1/6 | EL32 | | 7/9 |
| 6J7G | | 7/9 | E1148 | | 2/- | VU39 | | 9/6 |
| 6K7G | | 6/6 | H63 | | 9/6 | VUIII | | 4/6 |
| 6N7 | | 7/6 | HP210 | 1 | 8/- | VUI20A | | 4/- |
| 6Q7G | | 11/6 | KTW61 | | 8/9 | UY41 | | 10/6 |
| 6SA7GT | | 9/6 | KT66 | | 1 /6 | UL41 | | 11/6 |
| 6SG7 | | 7 /9 | KTZ63 | 7 | 7 /9 | Y63 | | 9 ! |
| 6SH7 | | 7/- | KT33C | I | 1/6 | X41 | | 11/6 |
| 6SK7 | | 7 /- | KTZ41 | 7 | 7 /9 | VMP4G | | |
| VOLUN | | | | M | OFE | nite | | each |
| 100K OF | ms. | ± Me | g. 🛓 Meg. | 1 Meg | . Ž | Meg., all | with | |
| Single | Pole | Swite | ch | | | | .,. | 4/3 |
| Meg. 1 | Meg | . I M | eg., less S | witch | | 4 | | 2/6 |
| 50K Ohn | ns 🚦 l | Meg. | l Meg. Mi | dget T | ype | • • • | | 1/9 |
| I Meg. L | og. S | .P.S. | | | | | | 4/9 |
| Post Orc | lers 1 | Only. | | or C.C | D.D. | Send for | Full | List. |
| Postage | extra | und | er_£2 | | | | | |
| | ALI | PHA | RADIO | SU | PPI | LY CO. | | |
| 5/6 YIN | CE'S | CH | AS. VIÇT | ORIA | Se | UARE, L | .EEI | DS, f |

761



PRICES

Nos. 1-4 7/= plus 3/1 P.T.

No. 5. 9/3 plus 4/1 P.T. post 6d.

No. 5 "Miniature Solid phire" needle for I weight pick-ups. All S. G. Brown Precision Sapphire Needles are protectively mounted on a useful double-sided stroboscope (78 & 33\frac{1}{2}, r.p.m.). An instructive and interesting Brochure with many useful hints on obtaining better reproduction, gladly sent on request. Write to Dept. R.T.

No. 4 "Knee Bend Trailer" jewel-tipped needle for older heavy-weight pick-

for light-

UDS.

3. 6. Brown Ltd, SHAKESPEARE ST., WATFORD, HERTS

SOUTHERN RADIO'S WIRELESS BARGAINS

WALKIE-TALKIE (TRANSMITTER-RECEIVER). Type 38 Mark II. Complete with 5 valves, Throat Microphone, Headphones and Aerial. 7 mc/s Amateur Band suitable for field use. Powerful Superhet Receiver, Modulated Transmitter. Guaranteed ready for the Air,

Modulated Transmitter. Guaranteed ready for the Air, less batteries £3/10/-.

R.3515 TELEVISION UNITS. Complete with 21 valves. 6 Stage 14 mc/s1.F. Strip. Ideal for T.V. Conversion Brand new in original wooden cases, £3/10/-.

G.E.C. "MINISCOPE" M861B. MINIATURE CATHODE RAY OSCILLOSCOPES 1½in. Tube. Time Base etc., etc. Brand New in Makers Sealed Cartons with Leatherette Carrying Case—£15/10/0 plus 5/-

carriage.

LUFBRA HOLE CUTTERS. Adjustable from \$\frac{1}{2}\text{in.} to \$\frac{1}{2}\text{in.} for use on Wood, Metal, Plastic, etc., \$\frac{5}{9}\text{. LUFBRA}\$

FLY CUTTERS, \$\frac{1}{4}\text{6.}\$

LIONEL "BUG" KEYS. Genuine U.S.A. Automatic Morse Key, Type \$\frac{1}{3}\text{6.}\$

THROAT MICROPHONES. Magnetic type complete with long lead and plug, \$\frac{4}{6}\text{.}\$

HAND GENERATORS. 6 volts at 5 amps. With Magnetic Metals \$\frac{1}{4}\text{6.}\$

MAND GENERATORS. 6 volts at 3 amps. VIIII.
Crank. 21 f...
PLASTIC TRANSPARENT MAP CASES 14 inches by 108 inches, Ideal for Maps, Charts, Display, Photographs, etc., 5 /6.
STAR IDENTIFIERS. With Hydrographic Office Modifications A-N Type 1. Complete in case, 5 /6.
MOVING COIL DIC METERS. Brand new, 2in. 0-2 mA., 0-5 mA., 0-30 mA., 0-20 volts, 9 /6 ea.
WESTECTORS. Type WX6 and W112, 1 f. ea., 11 f. doz.
MARCONI AERIAL FILTER UNITS. Type "916" in conformity with P.O. Specification Full instructions for fixing 4 f...

for fixing 41-cs. TIME SWITCHES. 10-hour movement 2 impulses per second. Thermostatic Control in soundproof Cases II /6.
VISUAL INDICATOR UNIT Type 3 (10Q/4). Contains

two Moving Coil movements, two Neons, etc. convertible to very efficient M.C. Meters, II /-version fully described in "W.W." Sept. 1951. Full list of Radio Publications, 2½d.

SOUTHERN RADIO SUPPLY LTD., II, LITTLE NEWPORT STREET, LONDON
GERrord 6653.

Electradix for satisfaction

METERS. Ammeter D.C. moving coil 0-20 A., with shunt 2in. panel, 9/6, 0-50 A., 2in. panel, 9/6, 0-20 V., 7/6, 2in. panel. Postage 9d. Electrostatic Voltmeters, Exerctt Edg. 1,500 V., 24in. lish panel 65/-.
A.C. Switchboard Meters, 500 V., 5in. flush panel Crompton Parkinson, with external resistance, 65/-, G.E.C. 44in. Switchboard, 0-60 V., 55/-.

RESISTANCES, variable sliders, 152 ohms 2 A., 30/post 2/-; 5 ohms 10 A., 27/6; $6\frac{1}{2}$ ohms 5 A., 25/-; 300 ohms $\frac{1}{2}$ A., 15/- post 1/-; 1.2 ohms 15 A., 12/6.

ROTARY CONVERTERS, 100 watts 24 v, D.C. to 230 v. A.C. 75 /-. carr. 5/-. 200 watts 230 v. D.C. to 230 v. A.C. £12/10/-. 200 watts 110 v. D.C. to 230 v. A.C. £10, carr. 10/-. I kW, 220 v. D.C. to 230 v. A.C. £25.

METAL RECTIFIER UNITS Westinghouse, 50 v. 5 A. 69/I0/-, 50 v. 14 A. 66. 50 v. 2 A. 64/I0/-, all for 230 v. A.C. 50 c/s input. Battery chargers for all sizes made to specification.

Hewitor Type Rectifier by E.C.C. 365/440 v. 3-ph. 50 c/s. input 110 v. 18.2 A. 2 kW, output ammeters, voltmeter, in ventil, metal case with new Hewitic type valve.

PANORAMIC RADIO ADAPTORS. Navy Model R.B.W.8. CPN 55090/A max. sweep width 100 kc/s. input frequency 5.25 m/s. Power source 115/230 v. A.C. 50/70 c/s sweep frequency adjustment 30 c/s., complete with tubes and cathode ray tube, £55, ex. London stores.


tubes and cathode ray tube, £55, ex. London stores. MOTORS. A.C. 50 c/s. 230 v. ± h.p. 1.425 r.p.m. £5/10/-; $\frac{1}{2}$ h.p. 230 v., 1.425 r.p.m. £6/10/-; $\frac{1}{2}$ h.p. 110 v. A.E.G., 1.400 r.p.m., £5/-, carr. $\frac{1}{2}$ r.j. ± h.p. 400 v. 3-ph., 1.425 r.p.m., £9/, carriage extra at cost, D.C. Motors, 230 v. $\frac{1}{2}$ h.p. shunt wound, 1.425 r.p.m. £4/10/-; 24 v. starter motors, new. 25/-; 12 v. $\frac{1}{2}$ h.p. high speed, 55/-, carr. 5/-.

TRANSFORMERS. 230/12 v. 3 A., 21/-, post 1/-. Dynamos, Alternators, Pumps, Battery Chargers, Micro-phones, Telephones, Test Equipment, Lighting Plants, etc Send us your enquiries.

ELECTRADIX RADIOS

114 QUEENSTOWN ROAD, LONDON, S.W.8

Telephone: MACaulay 2159



SERIES 100

MULTI-RANGE TEST SET

Sensitivity 10,000 ohms per volt, with A.C./D.C. Voltage Multiplier for 2,500 v. and 5,000 v. Volts A.C. and D.C. range: 10, 25, 100, 250, 500, 1,000. Milliamps D.C. only: 2.5, 10, 25, 100, 500. Ohms: 0/10,000 and 0/1 megohm. A.C. Current Transformer range: 0.025, 0.01, 0.5, 1.0, 5.0, 25.0 amps. Early deliveries.

MEASURING INSTRUMENTS (PULLIN) LTD. Electrin Works, Winchester Street, W.3

Tel.: ACOrn 4651/3.

Short Wave Magazine, February 1952

SMALL ADVERTISEMENTS

9d. per word, minimum charge 12/-. No series discount; all charges payable with order. Insertions of radio interest only accepted. Add 25% for Bold Face (Heavy Type). No responsi-bility accepted for errors. Replies to Box Numbers should be addressed to The Short Magazine, 55 Victoria Street, S.W.I.

TRADE

METALWORK. All types cabinets, chassis. Metal Works Ltd., (G4BI), Chapman Street, Loughborough, Leics.

QSL's and LOGS by MINERVA. The best there are. Samples from Minerva Press, 46 Queen's Road, Brentwood, Essex.

WANTED RCA speech amplifiers type MI-11220 W J or K, and Aerial Tuning Units BC939A. Offers stating quantity and price to PCA Radio, The Arches, Cambridge Grove, W.6.

WANTED BC-610 Hallicrafters, ET-4336 trans-mitters, SX-28's AR-88's. Receivers and spare parts for above. Best prices. Write Box 864, Go Spiers Service, 82 Centurion Road, Brighton, Sussex.

QSL CARDS AND LOG BOOKS. APPROVED G.P.O. SAMPLES FREE. ATKINSON PRINTERS, ELLAND, YORKS.

R OTARY-BEAM Antenna indication. Magslip transmitters from 10/-. (Listed £16). Stamp for circuit and full details. Engineering Facilities. Ltd., 29 Rea Street, Birmingham 5.

EXPORT Superhets: 6 valve, 2 IF stages, 4 wave bands. Only £16/18/6. B. J. Graff, 46 Tachbrook Street, S.W.1. (*Vic.* 9781).

QSL cards. Neat, attractive. Reasonable price. Samples. Lovedee, BRS. 15642, Mill Street, Barwell, Leicester.

TRANSMITTERS T.1154. Complete with valves and boxed 59/6, delivered. Apply Box No. 1030.

COMPASS BC43 G, complete except for 4 plugs. 24v rotary convertor 400 cycles available. Offers? R. Morrison, Barmufflock, Bridge of Weir, Renfrewsbire. (GMSST).

G3CSD, 616, N144, 12AT7, 12AU7, 12AX7 BC91, 6AL5, 6BA6, 6F33, 6/6. Skillman, Franchise Street, Weymouth.

DUMONT G.P. Oscilloscopes (2) wanted, double beam with 5SP11A tube, in any condition. YOUR PRICE PAID. Norman H. Field. 68 Hurst Street, Birmingham 5.

R EQUIRED URGENTLY. AR88's, SX27-28's, S38's, BC221's, All test equipment. Tape and Disc Recorders. Contact us before selling. Highest prices paid. Universal Electronics, 27 Lisle Street, Leicester Square, London, W.C.2. (GER. 8410).

Dits and Dahs!

THIS IS THE LANGUAGE OF THE AIR THAT EVERY RADIO AMATEUR, PILOT, SHIP'S OPERA-TOR, ETC., MUST BE ABLE TO READ AND SEND. IT IS EASILY AND QUICKLY LEARNED BY THOSE WHO TAKE UP A

CANDLER CODE COURSE



THE CANDLER SYSTEM not only teaches you the right way to send but the right way to read code sound just as easily as you read print by sight.

The Special Course covers all the Code training necessary to pass the G.P.O. test for an Amateur Transmitting

The Junior Course is a complete Code Course for the Beginner who desires to secure the G.P.O. Certificate in which he is interested.

The Advanced Course is for those with a consistent sending and receiving speed of not less that 15 w.p.m.

Courses supplied on Cash or Monthly Payment Terms

You are invited to send for a copy of the CANDLER "BOOK OF FACTS," it gives full details of the above training.

THE CANDLER SYSTEM Co., (55SW) 52b, ABINGDON RD., LONDON, W.S. Candler System Company, Denver, Colorado, U.S.A.

NORMAN H. FIELD

68, HURST STREET, BIRMINGHAM, 5 Mail Order Dept.

64-65 Church Lane, Wolverhampton.

CHEAPER VALVES

CHEAPER VALVES

At 12/6: 6K8G, ECC32, 5Y3/5Z4, 6Q7, X61, 6SN7, K766, 6F6, At 10/-; 1616, 6SQ7, PEN46, 12SL7, 50YG/GT. At 9/-: 6F7, 807, ARF6, 6X5, K763, 174, 1S4, 1R5, 1S5. At 7/6: V752, E132, EBC33, VR55, 787, 77, 6K7, 617, VR150, 66/GCT, 1A5/GT, 7C7, VR119, 6Y7/G, 7C5, ARTP2, TP25, OZ4, 12AC7, VR136. At 7/-: 6B8, 6B8/G, 1G6/GT/C. 6K7G, VR53, E739, E736, At 6/6: 6AB7, 6056, V7224, RX34, 2C34, AR8, HL23DD, ARP12, VP23. At 5/6: 6SS7, 12C8, 12SG7, 6C5/GT, 6C1, 7125, 607/G, 6SH7/G, VR91, EFS0, 3D6, 6SK7, TT11, VT501. At 5/-: 615, 12SK7, 6SK7/GT, 2A3, VU133, 2V3G, 1625, VT51, PEN22OA, VR118, KT2. At 4/6: 615/G, 615/GT, 615/GT, 12SH7, 12H6 VU120. At 3/6: KRK72, ARP3, 9D2, 6H6, At 3/3: VR18, 215SG, 2X2, VU111, HL2, VR24, EB34, VR92, EASO, VR78, D1. At 1/9: 7/193. WE STOCK VIEWMASTER VALVES AND WE STOCK VIEWMASTER VALVES AND TAPE RECORDER EQUIPMENT.

HEADPHONES B/A New and Boxed suitable for crystal sets, 12/6.

SWITCHES, YAXLEY, NEW, 4-pole, 2-way, 3-bank, 3/6, 3-pole, 3-way, 3-bank, 3/6.

BELLING-LEE PLUGS AND SOCKETS. 5-pin, NEW. Pair, 2/3.
ROTARY CONVERTERS. Approx. 6. v. input, 220 v. 80 m/a, output, 12/6.
LOOP AERIALS. 1155 D.F., 8/6.

NIFE ACCUMULATORS. 2.5 v. 15 a/h. Metal, cased. 7/-.

CRYSTALS, 500 Kc/s., 7/-.

CONDENSERS. 8 mfd. 600 v., Screwhole Fixing 2/-.

Please include something for postage. Money-back guarantee.

MAINS TRANSFORMERS, SCREENED, F INTERLEAVED AND IMPREGNATED Half Shrouded-MAINS **FULLY**

| Halt Shr | |
|----------|--|
| H.S.63. | Input 200/250v. Output 250/0/250v. 60 m/a. |
| | 6.3v 3 amps, 5v 2 amps 18/6 |
| H.S.40. | Windings as above, 4v 4 amps, 4v 2 amps 18/6 |
| H.S.2. | Input 200/250v, Output 250/0/250v. 80 m/a 21 /- |
| H.S.30. | Input 200/250v. Output 300/0/300v. 80 m/a 21 /- |
| H.S.3. | Input 200/250v. Output 350/0/350v. 80 m/a 21 /- |
| H.S.2X. | Input 200/250v. Output 250/0/250v. 100 m/a 23 j- |
| H.S.30X | Input 200/250v. Output 300/0/300v. 100 m/a 23/- |
| H.S.3X. | Input 200/250v. Output 350/0/350v. 100 m/a 23/- |
| | rouded— |
| F.S.2. | Input 200/250v. Output 250/0/250v. 80 m/a 23 /- |
| F.S.30. | Input 200/250v. Output 300/0/300v. 80 m/a 23/- |
| F.S.3. | Input 200/250v. Output 350/0/350v. 80 m/a 23 /- |
| F.S.2X. | Input 200/250v. Output 250/0/250v. 100 m/a 25/9 |
| | Input 200/250V. Output 250/0/250V. 100 m/a 25/9 |
| F.S.3UA. | Input 200/250v. Output 300/0/300v. 100 m/a 25/9 |
| F.S.3X. | input 200/250v. Output 350/0/350v. 100 m/a 25/9 |
| All : | above have 6.3-4-0v at 4 amps. 5-4-0v at 2 amps. |
| F.S.43. | Input 200/250v. Output 425/0/425v. 200 m/a 6.3v 4 amps C.T.6.3v 4 amps C.T.5v 3 amps 51/- |
| | 6.3v 4 amps C.1.6.3v 4 amps C.1.5v 3 amps 31/- |
| H.S.6, | Input 200/250v. Output 250/0/250v. 80 m/a |
| | 6.3v 6 amps C.T.5v 3 amps, Half-shrouded 29/3 |
| | For Receiver R1355. |
| framed, | Flying Leads— |
| F.30X. | Flying Leads— Input 200/250v. Output 300/0/300v. 80 m/a, 6,3v 7 amps, 5v 2 amps 31/9 |
| | 6.3v 7 amps. 5v 2 amps 31/9 |
| HS 150. | input 200/250v. Output 350/0/350v. 150 m/s |
| | 6.3v 3 amps C.T. 5v 3 amps. Half-shrouded 30 /9 |
| FS 120. | Input 200/250v, Output 350/0/350v, 120 m/a, |
| | 6.3v 2 amps C,T. 6.3v 2 amps C.T. 5v 3 |
| , . | amps Fully shrouded 33 / |
| F\$150. | input 200/250v. Output 350/0/350v. 150 m/a, |
| | 6.3v 2 amps C.T. 6.3v 2 amps C.T. 5v 3 |
| | amps Fully shrouded 34/9 |
| | FILAMENT TRANSFORMERS |
| F.5. | Input 200/250v. 6.3v at 10 amps or 5v at 10 |
| | 10 |

FILAMENT TRANSFORMERS
Input 200/250v. 6.3v at 10 amps or 5v at 10
amp. or 10v at 5 amp. or 12.6v at 5 amp.
Framed Flying Leads
Input 200/250v. 0-2-4-5-6.3v at
2 amps
Input 200/250v. 0-2-4-5-6.3v at
4 amps
1 amps

OUR 17th YEAR MONEY SAVING OFFERS



f.U.6.

£.29.

37 /9

Clamped flying leads

G.E.C. Ex-Govt.
RECEIVER.

M.R. series. 10 valves.
1 Det. 19, 1 L63, 1 H63,
2 RCA 954 (value of valves.
1 Det. 19, 1 L63, 1 H63,
2 RCA 954 (value of valves.
2 RCA 954 (value of valves.
3 RCA 954 (value of valves.
3 RCA 954 (value of valves.
4 RCA 954 (value of valves.
5 RCA 954 (va

H. P. RADIO SERVICES LTD.

Britain's Leading Radio Mail Order House

55 COUNTY ROAD, LIVERPOOL 4.

Tel. Aintree 1445 Est. 1935

SMALL ADVERTISEMENTS TRADE—continued

SITUATIONS VACANT

A IR TRAINERS LTD., Bicester Road, Aylesbury, require Engineers, Junior Engineers and Assistants in their Electronics Laboratory for Design and Development work on Servo Systems, Power Supplies, AF and FR Amplifiers, and similar rower suppnes, Ar and FK Ampliners, and similar equipment. Applicants who should be able to use the usual electrical test equipment and who have had experience with Services Radio or Radar, are invited to send details of age, education, experience and salary required to The Personnel Manager, or telephone Aylesbury 922 for an appointment.

READERS' ADVERTISEMENTS

3d. per word, min. charge 5/-, payable with order. Box numbers 1/6 extra. Replies to Box Numbers should be addressed to The Short Wave Magazine, 55 Victoria Street, S.W.1.

WANTED. AR88 in perfect condition, or Eddy-stone 680, must be as new. Please write price and details. Hillel, 57 Ashstead Road, Clapton, E.5.

HK2576⁻² required to purchase, or part to G3BCW, 4 Estcourt St., Devizes, Wilts. (Tel. 378).

T ansmitter wanted— Q Max B/40 or other make of compact design, in perfect condition. Please state power output and fullest details. All replies answered. Write Box: 1031.

SALE. Ten 813's, twelve HK5A's, six 832's, new, 43. each. Six 866's. Four 803's, 12/6 each. TH100 85/-. Reasonable offers considered where quantity required. Box No: 1045.

G3HVO offers £15 for BC221. Selling bandspread 10 metres, £15. BC342 receiver, 2RF, Xtal filter, internal 115v. pack with auto to 230v, £20. R9'er, ten metres, £6K5, 25f. UMI Modulation Transformer 30f.- 150-watt ten-metre transmitter 6V6-6L6 p/p TZ40, with heater transformer, no HT, £6. RME DB20 preselector, AC., 1.7-30 Mcs. £10/10. Cossor 3332 4in. 'scope FB internal power supply, time base etc, £10 TU5B 80/40m VFO, as QST, £2/10f.- 1181 gear less valves, modulator, £5. Mod. power supply £4. PA Unit (2m) £2. Control unit, £2. Will exchange new Empire portable typewriter for BC221, also want 2 metre parts. 5 Highwood Road, Parkstone, Dorset. (Carriage extra). offers £15 for BC221. Selling extra).

THE amazing VRL receiver. 19 valves, 1.5-29 mc, 10/100/1000 ke crystal calibrator, NL, crystal filter, loudspeaker, etc. £30, 47 Lindsworth Road, Birmingham 30.

FOR SALE. Radio-Gram. Solid Walnut 4ft. 4in. FOR SALE. Radio-Gram. Solid Walnut 4ft. 4in. 2ft. 3in. × 3ft. 1in. comprising: Unit 1, RF unit, 3 stages: Unit 2, power supplies for RF Unit: Unit 3, power amplifier 2-pp/5-400's working in Class A driven by 164V: Unit 4, power supplies for amplifier: Unit 5, Short wave converter. Essential circuits are metered. Separate cabinet contains 12ins. "Hi-Fi" mains energised speaker. Accessories—Shaftesbury bio-transverse mike, Garrard auto-thanger, Rothamel pick-up, separate cutting head and blanks for home recording, electric baking oven for blanks, spare valves and vast quantity of radio spares. Cost about £300—accept £80. Apply, 6 Gordon Road, Beckenham. Kent. (Phone. Bec. 2934. After 6 o'clock p.m.). After 6 o'clock p.m.).

SMALL ADVERTISEMENTS READERS'—continued

SALE. Vitavox K/12/10 speaker, £4/10)-. former for push-pull PX25, 6L6's etc, secondaries to 15 ohms, £2/10/-. Gardiner's mains transformer, 280v. 120 mA, 4V6a twice, 4v2a, £2/5/-. Pair 815's, £2/5/- each. All excellent, as new, post free. SAE details, G3ESV, Upholland College, Wigan,

SALE. S27, as new, alignment perfect, offers round £35. Wanted. SX28 or AR88. Panadaptor. Any condition, cheap. Box No. 1034.

BULLETINS wanted to complete collection: July 1925 to June 1926, August 1926 and February 1928. Also complete volumes of QQT for 1927 and back, and of CQ for 1945, 1946 and/or 1947. Also QCC P5 Xtals, any frequency Top Band. G31DG, 95 Ramsden Road, London, S.W.12.

WANTED BC221, mains operated. Box: 1036.

WANTED: Post-war American transmitter-to pay good price. Box: 1035.

QTR Selling. 150 watt Rig, Thermador transformers, 10 valve SS Super, VFO, Offers? parts sold separately S.A.E. GM2FJT, 35 Dumbarton Road, Stirling.

WANTED. ET4336 filament transformer, 2.5v twice, 10v. all with cT. Also TU61, Radio Constructor Vol 2. No. 3, Vol 1. No. 3.4, Write G3DQT 42 Berrylands Road, Surbiton, Surrey.

WANTED by amateur, communication receiver, good condition internally and externally, price reasonable, Lech. 141 Bradford Road, Bolton, Lanes.

WANTED R1392A. VHF Receiver for 144 mc, also Field Strength Meter 1-95-A, preferably unmodified. Good price if good condition. For Sale: SX28, best offer over 445. recently recondition and aligned. Box No. 1037.

358X-9-1000 metres, Xtal filter. Handbook. Nice condition, £15. Transmitter, 150-watt, complete £5. 16 Coniston Road, Reddish. Stockport.

OFFERS wanted. HRO Senior, seven coils, four bandspread. Goodman's 12in. loudspeaker, Pair new PX4 and 832. Parker, Bungalow. Pitt Place, Great Baddow, Chelmsford.

AVT-15 RCA Tx for lightweight aircraft, 2.5-6.7 mc., Xtal-controlled, internal 12v vibrator supply, antenna relay, meter and loading circuit, complete with valves, plugs T-17 microphone, spare vib. transformer, booklet, no xtals, £5. Hallicrafter S38 AC/DC post-war communication Rx, 110 or 230v, manual, £16. APS-radar remote indicator and amplifier in carton with CRT, amplifier tubes, shockmount, unmodified, £5. RF head for SCR720, (10 cm. AI radar), with two 726 Klystrons and pre-amp tubes, unmodified, £5. BC929 indicator (SCR 729) with 3BPI CRT and 7 valves, less antenna switching motor, circuit supplies, BUJ29 Indicator (SCK 729) with 3BF1 CR1 and 7 valves, less antenna switching motor, circuit supplies, using 6X5, 2X2, 6G6, 6SN7, 6H6, £3. APS-13 420 mc. Tx/Rx with 17 valves, dynamotor, manual, unmodified, brand new in original packing. Modification article OST May '48 Offers over £10. Wanted 6SR7, 6SF7, BC348 Case. Box No. 1038.

WANTED B2 transceiver in good condition, details to G3IDR, 300. Signals Unit, R.A.F. Ahlhorn, c/o B.A.O.R. 25 (In U.K. during March).

TO HAMS & DEALERS **WE WANT TO BUY**

AMERICAN SURPLUS EQUIPMENT OF EVERY KIND

FOR RADIO HAM SHACK-**NEW YORK'S LEADING DEALERS**

RECEIVERS · TRANSMITTERS TEST SETS · SIGNAL GENS. EVERYTHING ELECTRONIC

We are interested in any quantity, from one upwards.

'Phone us immediately, transfer charge

SOLE AGENTS IN GT. BRITAIN

ALTHAM RADIO CO BRAZENNOSE ST **MANCHESTER 2** Tel: DEAnsgate 5387

dm AR 15

YOU CAN RELY ON US FOR BRAND NEW, CLEAN COMPETITIVE COMPONENTS. VALVE MANUALS. BRIMAR, OSRAM, MULLARD, 5/- each.

VALVES

FILAMENT TRANSFORMERS Finished in green crackle and of very small dimensions 210/240v to 6.3v at 1.5a. 8/6; 210/240v to 6.3v 3a 12/6. SELENIUM RECTIFIERS

RMI, 4/6. RM2, 5/-. RM3, 6/-. EHT50, 22/6. EHT45, 20/6. 12v. 5m/a meter rectifiers, 1/- each. WX6, 20/6. 12v. 5m/a meter rectifiers, 1/- each. WX63, new midget type 3/5. 36EHT 100, 27/10. I m/a meter rectifier Westinghouse, 11/4. LT51 12v. 1/4 amps. Westinghouse | 7/6.

SPEAKER TRANSFORMERS

Elstone 8 Ratio, 7/6; midget mains pentode, 4/-; super midget for personals to match 3S4, DL92, 5/-. TWIN-GANGS

.0005mfd New, Complete with slow-motion drive and drum, rubber mounting, standard size, 10/6. YAXLEY

6 pole, 3 way 4/6. 4 pole, 3 way 3/6.

Don't forget some postage, chaps.

RADIO SERVICING CO. Dept. M/O, 444 Wandsworth Road, Clapham, MACaulay 4155

CATALOGUE No. 10 available 2½d. stamp

GUARANTEED VALVE BARGAINS

HK257B, 60/-; 815, 30/-; 3A5, 616, 20/-; 1616, X78, 68A6, N78, U78, CCH35, FCZA, KT41, 884, 6BG6G. 15/-; 64, 6KB, 1248, 12K7, 12Q7, 35L6, 35Z5, T92, 6Q7, 12/6; 6AG5, 6SN7, 6E5, X66, EL35, 10/-; 807, 801A, 763, CT1C, VRISO/30, H63, PEN25, 8/6; IL4, 3A4, 3Q4, NIB, ILC6, 6K7, KTW61, 7/6; ILNS, ILH4, 3D6, 6C4, 6N7, 12A6, EL32, 6/6; 6AC7, 615, 6C5, L63, S130, VU111, 5/-; ATPA, 4/-; A180, Soiled but guaranteed working, TTII, EF36, three for 10/- post free.

PHOTO ELECTRIC CELLS type GS16, 25/-. CATHODE RAY TUBES type VCR139A, 25/-. MULTI RATIO OUTPUT TRANSFORMERS, 5/-. HEAVY DUTY P.M. SPEAKERS, 62ins., 11/6.

Please include 9d. postage on orders under £1.

ELECTRAD RADIO

69 HIGH STREET, BELFAST, N.I.

Band pass couplers for T.V.I. proof Tx (see R.S.G.B. "Bulletin" for January and February) for 3.5-7-14-21-& 28 mcgs. Complete with links and slugs, and wound on polystyrene formers base mounting. Only 7/6 per pair Post Paid. Complete set of 5 pairs, 35/-

PANDA RADIO CO. 58, SCHOOL LANE, ROCHDALE

TELEPHONE 47861

G4GZ's BARGAINS

VALVES II IRS, 1T4, ISS, 3S4, 8012, 9/6. 5Z4M, 2A3, VR150/30, 6AG5, 10/6. OZ4A, 617G, 6F8G, 615M, 6C5GT, 7/6. 6AG7M, 6SL7GT, 6SN7GT, 6S17M, 12SQ7GT, 1622, KT66, 2D21, 5U4G, 12/6, 6AKS/CK5654, 616, 17/6, 810, 813, 70/-. 866A. 22/6, 829, 65/-. 6C4, 6N7GT, 6156T, 6/6. IN22, 954, 955, 956, 2X2, 5/-

CERAMIC SWITCHES: 2p 6pos; 4p 2w; 5/-ea. 6p 2w, 6/-. IKw TX type 3p 2w. 7/6.

DOUBLE CIRCUIT PO TYPE JACK PLUGS AND SOCKETS: 2/6 pr. 24/- doz. £7/10/0 per 100. RESISTORS: ±w ins. 1K, ±w ins. 4.7K, 470K, 1 w, non ins. 2.2K, 1.5K, £1 per 100, £7/10/0 per 1,000.

VARIABLE CONDENSERS: Midget 100pf cer. ins. 3/-, Twin gang, 0002 mfd per sect. .05in. vane spacing (1500v) 7/6. Air spaced trimmers cer. ins. 25pfd 12/- doz, 50pfd 15/- doz, 75pfd. 15/- doz.

MAINS TRANS: input 230v, 220, 260, 300v 80m/a (HW) 5v 5 amps output 11/- ea. Bridge metal rects 12v 1 amp. 10/6 ea.

NEW BO XED MC Meters 3½in, rd. fl. mtg. 0-30m/a, 0-500m/a, 0-15v AC (MI cal at 50cps) 2in, sq. 0-200m/a, 2in, rd. 0-500 microamps (scaled 0-10V) all 12/6 ea.

MICA BYPASS. 002mfd 5Kv wkg. 2/- ea. 5 for 7/6. USEFUL TOOLS, compr. set 5 Allen keys 1/16 in. 1/8in. 1 DE 9in. Box spanner 4x6BA, 1 set Terry's 2, 4,6 BA, 5/- set. Set 7 Socket spanners 0-6BA with wrench, 5/9 set. TX chassis with 500K/cs xtal, many components, 10/6. CABLE, 5 core colour coded 1/- yd. 7 core ditto 1/4 yd. single screened 9d. yd. twin. 1/-, triple 1/3. 80 ohm twin feeder 9d. yd. All goods despatched per return of post, 1952 Wireless World Dirty EPES with average and reserved.

World Diary FREE with every order over £2.

J. T. ANGLIN 160, CLEETHORPE ROAD.

Grimsby, Lincs. Tel: 56315.

SMALL ADVERTISEMENTS READERS'-continued

TVI proofed exciter for 144 mc, can be used as complete low powered Tx or exciter for full powered final, £5/10/- with xtal. Grid dip meter using 6]6, covering 1—13 mc. complete with coils, fully calibrated, £4/10/-. R1155, new, fully modified, internal power pack new front panel, separate AF and RF gain, noise limiter and output stage, £14/10/-. D. Thomas, 6 Coronation Road., Tethury Glos Tetbury, Glos.

TEN Valve, 1.7—7.5 mc, N.L., speaker, etc. revalved, spares, £14. 10-metre converter, £1. 3FP7 CRT, 10/-. G3EQM, Standard Motor Co., London, N.W.10.

S UPER-PRO, 450 kc/20 mc, power pack for 110/230 AC, good condition, £25. Or exchange for AR77. Also BC342N, £15. Prefer buyer collect if possible Ingram, 49 Lime Tree Avenue, Broadway, Worcester-

BC221 frequency meter, fitted lab built stabilized power pack, New and unused. £25. Sixty copies Short Wave Magazine, 24 copies QST, all mint. Offers? G5KA, 30, Albemarle Crescent, Scarborough, Yorks.

A mateur changing QTH, disposing QRO equipment American amateur Tx (not Govt. surplus) 150 watt 10, 15, 20, 40, 80m band switched and aerial switched, Collins coupler, with built-in oscilloscope, complete working. RCA transmitter ET4336K, latest model, complete master oscillator, crystal multiplier, absolutely as brand new. Hallicrafters SX28 receiver, as new. 1131 modulator less valves. Collins TCS receiver. Bell-Howell 16mm sound projector, model 156V, good condition, little used, reasonable offer accepted any item. Box No. 1039.

HAMMARLUND Comet Pro Rx, £10. R103 Rx, £4. 18ft. Lattice tower with beam motor mounted, £10. 117 Fairview Road, Cheltenham.

VALVES price each 2/811 £1, 6/35T 15/-, 2/TZ40 V 15/-, 1/837 15/-, 12PT15, 6/-; at 5/- 2-RK34. 2-KT8, 2-10, 7-6K7, 2X66, 2BL63, 26N6, 3-6G5; at 4/- 2 VR53, 2VR57, 8 EF50, EF54, 4-9001. 7-9003, 3-9002. The lot £20. Jackson U.S.A. Electronic GP meter (similar AVO), 12.5md DC input, 4.5 m² AC, all ranges to 1000, £20 new, or offers 7 4m./100 mA meter, £2. AVO Model D, £5, needs slight repair. 3 Cottington Close, Kingsclere.

RME 550kc to 32 mc, 6 bands. Details on request £28 near offer? Q5'er BC453 converted for BC348, £2/10/-. RF26 for Ten, 30/e. ZB2, brand new, 30/-. G3ELZ, 58 Peaksfield Avenue, Grimsby.

BC348 230v AC, £16. Eddystone 358 230v push pull, 8 watts, £5. 39 Kingsbury Road, Birmingham 24.

AR88D good condition, buyer collects, £40. CCC Xtals 3545, 3613, 7072kc, 17/6. each. G4NB, 4 Seneschall Road, Coventry.

EXCHANGE new 6J6, for 522 driver and modulation transformers. Xtals etc. for sale. S.A.E. list. G3EJR, 40 The Oval, Mirehouse, Whitehaven, Cumberland.

BC312N for sale good condition recently realigned, converted AC mains, £12. B50 Rx, 550 Kc to 23 mc, needs realigning good condition, less p/pack, £5. Radiovision 10/20 metre converter with p/pack, perfect condition & converted for exchange for HRO Senior, plus cash. Box No. 1040 for sale good condition recently

SMALL ADVERTISEMENTS READERS'—continued

SALE. Self-Contained Table-Top Tx Phone/CW 50w 1.5 to 17 mc, instruction manual, £21. Eddystone 358x receiver 9 to 2000 Metres instruction manual, £20. Universal Avominor, £5/10/-. Wanted B2 Tx/Rx. G2DFH, Pendennis, St. Erth, Cornwall.

A VO Minor Universal, £5/10/-. Phileo Car Radio, L/M bands, push-pull output. 6 volts. £14. Triplett valve tester 1213, covers B7G, £9. Aliperfect. Offers considered. 27 Highbury Avenue, Salisbury. (Sal.: 4305).

SALE—S.27 FM/AM Receiver. Good condition, realigned and tested, handbook. Offers over £20, or S.A.E. for details to Box No. 1041.

SALE AR77. 540 kc -31 mc, £25. Elm Tree; Bridge Street, Mansfield.

SELLING up. Canadian VRL Rx, £20 or offer. Other good gear and parts. Buyer collect. Woodhead, 199 Dobcroft Road. Sheffield 11.

WANTED by ham—National HRO receiver. Good price offered for good condition, G2AOW, 32 Endell Street, London, W.C.2.

BC939A or BC729 Antenna Tuning Units Wanted. Highest prices paid. State condition. Box No. 1033.

FOR SALE. HT4B (BC610) 2 to 30 mg complete with ATU, speech amplifier, crystals, etc. As new. Best offer over £225. Trans. 1154, £5. 1190, £17. Buyer collects. Box No. 1042.

CRT's and etc lots. S.A.E. for lists. Taylor, 74 Gresham Road, Staines, Middlesex.

HRO and 20 metre amateur bands. Rowan, 343 Merville Garden Village, Belfast, N. Ireland.

WANTED—HRO in "mint condition" complete with power pack, coils and speaker. Re-aligned or "improved" receiver of no interest. Write full details and price, Box: 1043.

SALE—UM1 Transformer; Elstone transformer 450-0-450, 5v 3A, 6v 4A, 6v 5A; ball mike; Quartz crystals, 7009, 7080 kc Meters, 0--5, 0-50, 0-150, 0-200 mA Offers to B. Cutter, Spinney Cottage, Melbury Abbas, Shaftesbury, Dorset.

MARCONI TNS2 transmitter, Type 8 power pack, 1000v 500 mA, 300v, less valves. 60 feet aerial mast, telescopic sections. Offers? Pratt, Hoyland Vicarage, Barnsley.

WANTED, AR88D in good condition, with spares if possible, Top price paid. F. S. Lee, 34 New North Road, Exeter.

NEWLY licensed amateur requires CR100 or similar communications receiver. 600 Trader service sheets available 2/- each. G3HHZ, 12 Kemble, Glos.

FOR SALE 1155 Rx in working order, all valves except KTW62. This Rx is rough but not damaged. Ideal for spares. Price £4 carriage paid. G. Sourbutt's, 25 Mellor Street, Burslem, Stokeon-Trent.

FOR SALE. Hallicrafter S2OR. New Rd Baby fe-luxe amplifier and pre-amplifier as new. £25 or offer? Owner going abroad. (Phone Forest Hill 4717) evenings before 7 o'clock.

Short Wave Magazine, Volume IX

PMG CERTIFICATE

Prepare now for next exam.

Take our special POSTAL COURSE. Many former students testify that our tuition was invaluable in ensuring their success in previous examinations

Full details in FREE BROCHURE from E.M.I. INSTITUTES, Dept. 14
Postal Division

43 Grove Park Road, Chiswick, London, W.4. Phone CHIswick 4417 1.32

Amateur enthusiasts should send for free catalogue and literature—stamp for postage THE INCOMPARABLE

GLOBE-KING

SINGLE VALVE S.W. RECEIVER

- WORLD-WIDE RANGE 11-100 METRES
- CRYSTAL-CLEAR NOISE-FREE RECEPTION
- ELECTRICAL BAND-SPREAD TUNING
 EXTREMELY LOW RUNNING COSTS
- KITS OR READY-BUILT SETS FROM 27/6

Direct from Makers. Home and Overseas Sales

JOHNSONS (RADIO)
46 FRIAR STREET, WORCESTER

BRASS, COPPER, BRONZE, ALUMINIUM. LIGHT ALLOYS

IN ROD, BAR, SHEET, TUBE, STRIP, WIRE

3000 STANDARD STOCK SIZES

H. ROLLET & CO., LTD.

6. CHESHAM PLACE, LONDON S.W.I. SLOane 3463

36, Rosebery Ave., London E.C.I. Works:
Kirkby Trading Estate,
Liverpool

"No Quantity too Small"

FURNISHINGS

for your

STAND

at the forthcoming

EXHIBITION

consult

CHARLES COOK'S

Furnishing Stores Ltd
71 HAMMERSMITH ROAD, LONDON, W.14
Opposite Olympia. Tel. FULham 0084.

ALUMINIUM CHASSIS

18 S.WG, with folded, fitted and riveted ends.

| 8in. x | 6in. x | 2\in. | 5/10 | Each |
|---------|---------|-------|------|------|
| | 6in. x | | 6/7 | ,, |
| 12in. x | 6in. x | 2√in. | 6/11 | ** |
| | 8in. x | | 7 /8 | ,, |
| | 8in. x | | 8/6 | ,. |
| | 10in. x | | 9/5 | |
| | IOin. x | | 10/6 | |

Postage and Packing 1/-

Metal Work to Order Trade Supplied.

BURN ENGINEERING

PRODUCE EXCHANGE BUILDINGS, 8, VICTORIA STREET, LIVERPOOL, 2.

RADIO G200 ANNOUNCES

VALVES: 6K8gt, X61, 607g, 607gt, 6SQ7, 617, X76, 6SN7, EK32, B36, 12SN7, 6B8, KT66, 6L6, EBC33, 3Q5, 3B7/1291, 12K7gt, 6B6, 6K5t, 11/6, 6AC7, 6AB7, 6C4, 6F6G, 6K6gt, 617G, 12A6, Pen46, KT41, 2A3, 6B4, 6U5G, Y63, 5Y3, 5Z4G, 5V4G, 6SG7, 6X5gt, 35Z4, 35L6gt, 50L6, 35Z4gt, 35L6gt, 50L6, 6SC7, 8L5gt, 16Get, TTII, VT501, 6C5, 615gt, 6K7gt, 65K7gt, 6SK7, 6N7g, 6SH7, 12C8, 12SC7, 12SF7, 12SKT, K76, K763, K733C, EF22, EF54, EC52, EF36, 954, 956, 7S7, 7B7, 7H7, 7R7, 7/6, W77, N37, DH77, D77, Z77, N78, X78, X79, IR5, ISS, 1T4, 3S4, 3A4, 9/6.

TRADE & OVERSEAS ENQUIRIES INVITED. ARTHUR HOILE

55 UNION STREET, MAIDSTONE, KENT. Phone: 2812

ADCOLA (Regd. Trade Mark)
SOLDERING INSTRUMENTS



Reg. Design No. 860302 British, U.S. and Foreign Patents

Supplied for all volt ranges from 6/7v-230/250v. Meets every requirement for radio assembly, maintenriects every requirement for radio assembly, maintenance, telecommunications, etc. High Temperature.

Guick Heating, Low Consumption, Light Weight

3/16" Dia. Bit Standard Model

1/4" Dia. Bit Standard Model

3/16" Dia. Detachable Bit Type

Sole Manufacturers: ADCOLA PRODUCTS LTD

General Offices and Works: Cranmer Court, Clapham High Street, London, S.W.4.

-EASIBINDERS

for THE "SHORT WAVE MAGAZINE"

Bind your issues in the Easibinder. By a simple operation the journals are inserted with a steel wire, and at once become a neatly bound volume for the Bookshelf.

The Easibinder is bound in green cloth, and gold-blocked with title and year on the spine. It will hold 12 issues. (One volume).

PRICE 11/9 (Post Paid)

A Binder can be sent on approval if requested. Whereful please state the Vol. No. to be blocked. When

EASIBIND LTD

84 NEWMAN STREET, LONDON, W.I.

SMALL ADVERTISEMENTS READERS'-continued

HALLICRAFTERS SN28-A. 0.55—42 mc. Excellent condition, handbook. Will exchange for AR88-D. Must be in good condition, S-meter, handbook essential. Or would sell. No dealers. Box No. 1032.

A DVERTISER, active amateur, with some capital, seeks working partner, with view to starting retail radio business. Write in confidence to Box: 1044.

A MATEUR requires general-coverage or UHF communication receiver in very good condition. Jones, 23 Norman House. Wyvil Estate, London, S.W.8.

HALLICRAFTERS 536 or similar wanted, new condition essential. Mason. 21 Compton Place, Carpenders Park, Nr. Watford.

EXCELLENT HRO with h/s coils, amateur bands, not war surplus model, £32 cost double. Eddy-stone 1000/1000 kc calibrator, as new, £5. VFO 80/40/20 bandswitched in receiver type cabinet with own power pack, stabilized, £12. Wanted BC221. own power pack, stabilized, £12. Wanted BC221. G2ZD, The Moorings. Hastings Road, Bexhill. (Tel. 1796.).



Tape & Wire Recording

Write for the latest price list of the following RECORD, PLAYBACK & ERASE HEADS. THE NEW TAMSA HEAD RANGE ARE NOW AVAILABLE RECORD PLAYBACK AMPLIFIERS OSCILLATOR COILS AND UNITS

WIRE TAPE E.M.I. On standard G.E.C. SCOTCH BOY ½, ½, and I hr. Spools. 5in, 7in, 11in, Spools. Constructor's Envelopes. Books on Tape Recording



Dept. MRIO, 74 Great Hampton Street, HOCKLEY, BIRMINGHAM, 18

PRE-SELECTORS

Give your receiver two extra tuned RF stages and boost those weak signals. You can greatly improve the signal to noise ratio of your receiver and really copy that weak DX. Here are details of three standard Pre-Selectors which will revolutionise your listening and you'll wonder how you managed without one before.

TYPE PS3: 10-30mcs in two bands, third position of switch cuts HT and puts aerial straight through to RX. With built in power pack, two tuned RF stages, chassis and panel finished black crackle, RF gain and aerial crimmer. Complete with valves and ready for use £6/3/3.

TYPE PS4: As above but without built in power pack £4/10/3.

TYPE P57: 1.7-30mcs in three bands, built in power pack, housed in cabinet, calibrated dial, RF gain, Aerial Trimmer, Fourth position of switch cuts out unit £9/12/6. Special units built to specification.

Radiocraft Ltd., 25 Beardell St., Upper Norwood, GIPsy Hill 5585 S.E.19.

Books for immediate Delivery

| | Price Post | | Price Post |
|--|----------------|--|-----------------|
| ADIO HANDBOOK (11th Edition) | Free | HINTS AND KINKS | Free |
| the standard work on practical and heoretical aspects of all radio com- nunication, both amateur and com- | | Useful collection of technical ideas and practical workshop data, with plenty of | |
| nercial. ADIO HANDBOOK (12th Edition) | 26/2 | diagrams, written up in shortened form. Latest edition of a recommended A.R.R.L. publication. | 11/5 |
| Detailed constructional information on a yealth of radio communication equip- | | WORLD RADIO HANDBOOK | 11/2 |
| nent: all brand-new equipment, none om prior editions. ADIO HANDBOOK (13th Edition) | 25/11 | Revised and enlarged to include the Copenhagen Wavelength allocation and giving essential information covering the World's Broadcasting Stations. | |
| he 13th is a large volume of more than 00 pages, covering in 28 chapters the | | World Radio Handbook is recommended by such authorities and organisations as | |
| undamental Principles; the Generation f RF Energy; Modulation, including FM nd SSB; Transmitter Design, Con- | | UNO I.R.U. and UNESCO. 1952 Edn. RADIO AMATEUR CALL BOOK | 9 /- |
| ruction and Adjustment; Aerials, in ve separate chapters discussing Theory, | | is a large volume of 400 pages, published four times a year: Spring, Summer, | |
| onstruction, Matching and Feeding, Pirective Arrays of every type, and | | Autumn and Winter. The callsign lists and addresses are under constant revision and each issue is right up-to-date with | |
| HF and UHF designs; BCl and TVI, to hich some 24 pages are devoted, | | hundreds of new callsigns and changes of address. Single copy post free | |
| urther information on many other ubjects. NTENNA MANUAL | 49/6 | or for any two issues to choice or for a year of four quarterly issues, | 36 /- |
| esign and Construction of Aerials of very kind for Radio Amateurs, Engineers | | delivered on publication HAMS INTERPRETER | 64/- |
| nd Technicians. Aerials for all bands, with many tables and diagrams. 300 ages, cloth covers. | | This booklet gives lists of selected words and phrases used in Amateur Radio in | |
| .R.R.L. HANDBOOK | 27/11 | English, French, Spanish, Italian, German, Swedish, and Finnish. Compiled by | 5 /- |
| he latest Edition of the A.R.R.L.'s andard manual on Amateur Radio, nown throughout the world. Revised | | OH2SQ. SURPLUS CONVERSION MANUAL | 3 /- |
| nd brought up to 1952 and, covering heory, Design, Construction and | | Giving much detailed practical informa- tion on the adaptation of a wide range | |
| ractice. An essential buy for every mateur. Orders now being taken for | / | of American surplus items. Well illustrated with circuit diagrams, drawings | |
| elivery Feb./March. OST WAR COMMUNICATION RECEIVER MANUAL | 30 / | and photographs. In two vols. Vol. I | 21/ |
| ives essential data on a wide range of | | WORLD RADIO VALVE HANDBOOK Gives the Pedia Forinces and Pedia | |
| nodern American ground, air and com- nunications type receivers. Well Justrated. | 28/5 | Gives the Radio Engineer and Radio Technician at a glance the correct answer to any practical question concerned with | |
| OW TO LISTEN TO THE | / - | receiving and amplifying valves of any make. | 11/10 |
| ontaining information suitable for eginners, for it deals with the mechanism | | ANTENNA HANDBOOK Latest edition of the A,R,R,L,'s own | , |
| short wave propagation, gives advice how to use the short wave bands, and | | publication on Aerial Theory and installation. Written to be of practical | |
| oplains how to prepare a log-book and by to write up a report, using the opropriate international abbreviations. | 1/11 | value to amateurs and engineers engaged on the design of all types of receiving and transmitting aerials. | 11/7 |
| MAGAZINES | BY | SUBSCRIPTION | 11/1 |
| ONE | YEAR | ONE | YEAR |
| udio Engineering adio and Tele. News | 29 /- 36 /- | F.M. and Television Electronics | 32 /- 160 /- |
| ST | 36/- | Popular Science | 32 /- |
| Q adio Electronics | 29 /- 33 /- | Proc. I.R.E RCA Review | 152 /- |
| opular Mechanics | 32 /- | Tele-Tech | 40 /- |
| adio Electronic Engineering | 56/- 24/- | Television | 48 /- |
| ervice | / | Television Engineering | 32 /- |

GAGE & POLLARD, 55 Victoria St., London, S.W.1

Suppliers of Technical Books and Publications to Schools, Universities, British and Colonial Government Departments.

Telephone: ABBEY 5034

PANDA presents a NEW

ONE MODEL to suffice for all TV Areas!

Hi - Power Lo - Pass Filter

- 85 D.B. attenuation at 40 Mcs.
- Solid brass box, solder sealed throughout.
- Wide spaced variable condensers.
- Heavy gauge wire used for coils.
- Fitted with Belling Lee, or Pye co-ax connectors.

PANDA RADIO CO., 58, School Lane, Rochdale Panda, Rochdale

£3.17.6

This Month's Bargains G7AK G9AK

COMPLETE NOISE LIMITERS: Wired on a small sub-chassis with 6H6 type valve, boxed, with circuit and instructions. Only 5/- post free. TRANSMITTING TUBES: Type 807, 10/-each; 813, new and boxed £3/10/0 each; 3629 (8298), £4/10/0 each; 866A, 17/6 each, Few only. HEAVY DUTY L.F. CHOKES, Fully Potted: 30 H. 100 mA. 150 ohms (weight 14lb.), Price 13/6. 20 H. 126 mA. 100 ohms (weight 14lb.), Price 15/6. 30 H. 150 mA. 150 ohms (weight 18lb.) Price 17/6. All carriage paid. Eire 5/- extra. 20 H. 120 mA. unshrouded chokes, new goods. Price 15/9. Packing and postage, 1/6. HEAVY DUTY POTS: 500 ohms only. Toroidal type by P. X. Fox, worth 15/-. Our Price 3/6 each.

MORSE PRACTICE SETS, with double-action buzzer, output for phones, excellent key. Requires COMPLETE NOISE LIMITERS: Wired on

MORSE PRACTICE SETS, with double-action buzzer, output for phones, excellent key. Requires only 4½ V. battery. As new. 7/6, postage and packing 1/-.
THROAT MIKES: Dual unit, 4/- each. Post 6d. TWIN FEEDER: 300 ohm Heavy Twin Ribbon Feeder 5d. per yard. Standard K25 300 ohm. Twin Ribbon Feeder 9d. per yard. K24, 150 ohm 9d. per yard. Co-ax. Cable ½in. dia. 70 ohm 8d. Per yard; ½in. dia. 1/3 per yard. Post on above feeder and cable 1/6, any length.

HEADPHONES. DLR.2., B.A. type L.R. 9/6 per pair, postage and packing 1/-.

TANNOY POWER MIKES: Few only, 7/6

each. Post I/-.

AMERICAN Single Button Carbon Breast Mikes with aluminium diaphragm. Beautiful job. Only 5/- each. Packing and postage, 1/-.

R.F. CHOKES*: Pie wound, 2.5 mH., 100 mA., receiver type, 5. each, or 7/6 per doz.; 250 mA., transmitter type. 1/- each, 10/- per doz.
PARMEKO H.D. SHROUDED CHOKES.

8H or 250ma., weight IIIbs. Beautiful job. Only 16/6 each, postage and packing 1/6.

METERS: 2½in. Flush Mounting M.C. 100 mA., 500 mA., and 20 mA., 12/6 each. 2in. Flush M.C. 500 µA., 10/-; 5 mA., 7/6; and 0.5 A. Thermo, 5/-. Special offer 2½in. Flush 0-1 mA. Rectifier Meter, scaled 0-10 V., 22/6 each. Few only.

TEST PRODS for Test Meters, Red and Black, 4/6 Pair.

CRYSTAL DIODES, 3/9 each. GERMANIUM DIODES, 5/6 each.

"AVO " MULTIPLIERS : 4,800 V. for Model 40, 5/- each, postage and packing 9d.

Carriage paid on all orders over £1 except where stated, Please include small amount for orders under £1
PLEASE PRINT YOUR NAME & ADDRESS

CHAS. H. YOUNG, G2AK

All Callers to 110 Dale End, Birmingham CENTRAL 1635 Mail Orders to 102 Holloway Head, Birmingham MIDLAND 3254

Printed by The Courier Printing Co., Ltd., Tunbridge Wells, for the Proprietors and Publishers, The Short Wave Magazine, Ltd., 55 Victoria Street, London, S.W.1. The Short Wave Magazine is obtainable abroad through the following: Continental Publishers & Distributors, Ltd.; William Dawson & Son. Ltd.; Australia and New Zealand—Gordon: & Gotch. Ltd.; America—International News Company. 131 Varick Street, New York. Registered for transmission to Canada and Newfoundland by Magazine Post. February, 1952.