# SHORT-WAVE Magazine

VOL. XX

APRIL, 1962

**NUMBER 2** 

# the best there is and you can build it yourself with Hallikits

Build your own station, using the finest equipment available — at a price you can afford. Hallicrafters, the name to remember for top quality S/W equipment, now present their latest transmitter (H.T.40) and receiver (SXI40) in KIT FORM. You can cut down expense and build yourself equipment to be proud of.

# SPECIAL OFFER - £20 REDUCTION

IF HALLIKIT TRANSMITTER AND RECEIVER ARE ORDERED TOGETHER—FEBRUARY AND MARCH ONLY.



# H.T.40K TRANSMITTER

A handsome instrument giving excellent CW and AM performance. 75 watts D.C. output T.V.I. filtered. Fully band-switched for the 80, 40, 20, 15 and 10 metre amateur bands Valve line up. 6DQ5PA; 6CX8 crystal OSc., and driver; 12AX7 Speech amp.; 6DE7 modulator; silicon H.T. rectifiers. Kit price £43 (Fully wired and tested £52).



# SX.140K RECEIVER

Specially designed for operation with the H.T.40 this receiver covers the amateur bands from 80-10 metres and the American 6 metre band.

### Features

High sensitivity: sharp selectivity; complete with R.F. stage, S-metre, aerial trimmer and crystal calibrator, tuning ratio 25:1. Kit price £50 (Fully wired and tested £56 10s.).



# S-108

An inexpensive unit which incorporates the features normally found in larger models. Included in the S-108 are a temperature compensated oscillator and bandspread calibration for 10, 15, 20, 40, and 80 metre Amateur Bands.

### Feature

Slide rule bandspread calibrated on 10, 15, 20, 40 and 80 metre amateur bands. One R.F., two I.F., and separate bandspread tuning condenser. Temperature compensated oscillator and built-in speaker.

Frequency coverage: Broadcast Band 540 - 1500 Kc plus three S/W Bands 1550 Kc - 34 mc

Price £70

HIRE PURCHASE TERMS AVAILABLE

SCOTT'S

James Scott (Electricity Service Centres) Ltd 175 St. Vincent Street, Glasgow C.2 Tel: City 3181

# WHITAKER G3SJ

Court Road - Newton Ferrers - SOUTH DEVON

Telephone 320 **Newton Ferrers** 

(A.R.B. APPROVED)

Precision crystals of all types in a wide variety of bases covering the complete range 50 kc/s to 18 mc/s in fundamental frequencies. All are made to extremely fine tolerances and frequency adjustment can be given up to .005%. Plated electrodes of gold, silver, or aluminium with wired in spot welded contacts are available. Quotations can be given for any type of cut, or mode of oscillation, including a complete range of filters with zero temperature co-efficient over a sensibly wide temperature range.

# Special Offer :

400 crystals in the range 7100 to 7150 kc/s inclusive. Brand new and unused post-war production. Specification: BT cuts, zero temperature co-efficient, gold plated electrodes, wired into FT 241 type holders with standard 🖫 pin spacing. Accurately calibrated. Better than average activity, EPR is better than 14 K. Ohms at 30 pf. input capacity. Price 18/- each, post free. All fully guaranteed and unrepeatable at today's prices. The offer applies only to the range mentioned above, all frequencies between 7100 and 7150 kc/s available.

# **VHF ENTHUSIASTS**

No more chains of doublers! A complete new range of crystals for DIRECT output up to 74 mc/s when using only a simple RF pentode oscillator such as Z77, EF80, etc., full details of this range on request.



P.C.R. COMMUNICATION RECEIVERS. P.C.R. COMMUNICATION RECEIVERS. 6 valves. Frequency coverage on three bands:—850–2,000m., 190–550m., 6–18 mc/s. Super slow motion drive. Aerial trimmer, volume and tone controls. Output for 3 ohm speaker or phones. Available as follows:—AS NEW WITH BUILT-IN SPEAKER, £6/19/6, carriage 10/- extra on all models. All models can be supplied with a built-in power unit for operation on 200/250 volts A.C. at an additional cost of 39/6 or alternatively the original plug-in A.C., mains power units are available at 35/-extra.

COLLINS TCS RECEIVERS. 3 wavebands covering 1.5 to 12 mc/s. 7 valves, R.F. and 2 1.F. stages, B.F.O., etc. Power requirements: 250v. H.T. and 12v. L.T. Supplied brand new with circuit, 46/19/6 + 10/6 carriage.

PARMEKO TABLE TOP TRANSFORMERS. Primary 230 volts. Secondary 620-0-620 volts, 250Ma tapped 550 and 375 volts, 5 volt 3 amp, 5 volt 3 amp, New, boxed, 45/- each, carriage 5/-.

CLASS D WAVEMETERS, MARK II. Frequency coverage 1,900-4,000 kc/s. Complete with crystal, valves, spare vibrator, headset and instruction manual. 6 volt D.C. operation. Brand new, 59/6, carriage 3/6.

MINE DETECTORS, No. 4A. Will detect all types of metal. Supplied complete and tested with instructions, 39/6 each. Carriage 10/-. Batteries

FIELD TELEPHONES, TYPE F. Ideal for all intercom systems. Two line connection. Supplied fully tested and complete with batteries and wooden carrying case, £4/19/6 per pair. P/P 5/a.

UNIVERSAL AVOMETERS. All models are offered in first class condition throughout, fully tested and checked, guaranteed perfect and are supplied with instructions, leads and batteries.

MODEL "D"—34 RANGE £8/19/6 MODEL "7"—50 RANGE £1/10/0 MODEL "8"—20,000</br>
NODEL "8"—20,000</br>
NOBL "8"—20,000</br>
Registered post 5/- extra on all models.

HETERODYNE FREQUENCY METER D. No. 2. Frequency coverage | 2-19.2 mc/s. Operation | 12 volts D.C. or 230 volt A.C. Supplied complete with calibration charts, crystal, valves, leads and some spares, \$6/19/6 each, carriage | 0/-BRAND NEW | 100 MICROAMP METERS. Standard 2½" flush panel mounting. Calibrated 0-100 microamp, 42/6 each. P/P 1/3.

20 microamp, 42/6 each. P/P 1/3.

R.C.A. AR88D RECEIVERS. Frequency coverage, 550 kc/s. to 32 mc/s. on 6 bands. Special features include: variable selectivity, crystal, mechanical bandspread, B.F.O., noise limiter, tone control, etc. Operation for 10-200-250 volt A.C. Output for phones or loudspeaker. Supplied in perfect working order, fully checked, 435 each. Carriage 30/-.

G.E.C. SELECTEST MULTI-RANGE TEST-METERS. 1,000-/volt A.C./D.C. 37 ranges. Fitted with automatic cut out. Supplied in perfect order complete with batteries and leads, £9/19/6 each. Registered post 5/- extra.

P.C.R.3 COMMUNICATION RECEIVERS Frequency coverage, medium wave and 2-7 and 7-22 mc/s. O/P for 3 ohms. Supplied in as new condition, fully tested, 8 gas. each, carr. 10/-. If required with built-in 200/250v, A.C. power pack add 39/6.

AR.88 L.F. RECEIVERS. World famous receiver offered in first class condition, fully reconditioned. Frequency coverage 75 kc/s. to 550 kc/s, and 1.5 mc/s, to 30 mc/s. Operation 110-200-250 volts A.C. Price £32/10/0 each, carriage 30/-.

AR.88D SPARES. Complete wavechange switch assembly complete with screens, new and boxed, 17/6 each. P/P 2/6. New and boxed, 1st I.F. transformers, 3/6 each. P/P 9d.

R206 MARK II RECEIVERS. 6 wavebands, 550 kc/s-30 mc/s. Two speed drive, B.F.O. noise limiter variable bandspread etc. Output for IO, I50 or 600 ohms. Power requirements 250 volts H.T. and 6'3 volts L.T. As new, fully tested. £15 each, carriage £2.

C.R.100 SPARES KITS. Contains 15 valves, resistor and condenser packs, pots, output transformer, etc. All new and boxed, 59/6 each. P/P 3/6,

COLLARO STUDIO TAPE TRANSCRIPTORS. Latest model, three speeds, 12, 32 and 74. Supplied brand new guaranteed with instructions and 7" spare spool. Price 10 gns. P/P 3/6.

NATIONAL H.R.O. RECEIVERS. Senior model, table mounting. Supplied with complete set of 9 coils covering 50 kc/s. to 30 mc/s. Supplied in first class condition, fully re-conditioned, 21 gns each, carriage 10/-. Power units to operate on 200-250 volts A,C., extra 59/6



# Available from stock

Post Free

A GUIDE TO AMATEUR RADIO 5s. 0d.	edistribution
AMATEUR RADIO HANDBOOK (new Publication by R.S.G.B.), 550 pp	36s. 6d.
ANTENNA HANDBOOK (Published by A.R.R.L.) (9th Edition)	19s. 0d.
(9th Edition) A COURSE IN RADIO FUNDAMENTALS (4th Edition).	10s. 6d.
(4th Ealtion) AUTOMOBILE ELECTRICAL EQUIPMENT BASIC MATHEMATICS FOR RADIO AND FLECTRONICS	31s Od.
	18s. 3d.
RETTER SHORT WAVE RECEPTION	24s. 6d. 24s. 0d. 5s. 0d.
CALL BOOK (G's only) CHART OF INTERNATIONAL FREQUENCY	
ALLOCATIONS — GENEVA, 1960 (Official), 10Kc-40Gc, 51" × 34", wall mounting	8s. 3d.
COMMAND SETS (Published by CQ.) Information on conversion of many Command	
Information on conversion of many Command Transmitters and Receivers	12s. 6d. 16s. 9d.
DXERAMA (3rd Edition)	16s. 0d. 17s. 3d.
GUIDE TO BROADCASTING STATIONS	3s. 10d.
(13th Edition) pp. 112	
HINTS AND KINKS, Vol. 6	11s. 0d.
(4th Edition). HINTS AND KINKS, Vol. 6. HOW TO BECOME A RADIO AMATEUR★ HOW TO IMPROVE YOUR SHORT WAVE	5s. 0d.
RECEPTION. HOW TO LISTEN TO THE WORLD, 1962 HOW TO GET THE BEST OUT OF YOUR	14s. 9d. 12s. 6d.
TAPE RECORDER	9s. 1d.
LEARNING MORSELEARNING THE RADIO TELEGRAPH CODE	1s. 9d. 4s. 6d.
LOG ROOKS Spiral bound (Published by	7s. 6d.
A.R.R.L.)  MOBILE HANDBOOK (Published by CQ)  (2nd Edition)	24s. 0d
(2nd Edition)	23s. 0d. 32s. 0d
NEW SIDEBAND HANDBOOK (Published by	
CQ, latest issue)	25s. 6d 23s. 6d
OPERATING AN AMATEUR RADIOSTATION (Published by A.R.R.L.)★	2s. 8d
QUAD ANTENNAS	3s. 0d. 23s. 0d.
RADIO AMATEURS' EXAMINATION	4s. 0d
MANUAL	5s. 6d. 18s. 9d.
RADIO DATA CHARTSRADIO DESIGNERS HANDBOOK (4th Edition)	11s. 3d
1,498 pp. (F. Langford Smith)	57s. 6d.
HANDBOOK (7th Edition, by Wireless World).  RADIO INTERFERENCE SUPPRESSION	57s. 3d 11s. 3d
RADIO VALVE DATA (New Edition now available,	6s. 6d
4,800 types listed)	8s. 6d
SCATTER PROPAGATION THEORY AND PRACTICE (H. W. Sams)	25s. 0d
PRACTICE (H. W. Sams). SHORT WAVE RECEIVERS For The Beginner SHORT WAVE AND THE IONOSPHERE.	6s. 6d 11s. 9d
AMATEUR (A.R.R.L.)	14s. 6d
STEREO HANDBOOK	11s. 4d 21s. 0d
SURPLUS HANDBOOK (See p. 420, Oct. '61)	24s. 0d
Volume 1 (3rd Edition)	24s. 0d 24s. 0d
Volume 2	13e 6d
THE OSCILLOSCOPE	18s. 6d
HANDBOOK (Built I ubilitations) (New Eutiton)	3s. 10d
Trubusnea by Gernsback)	23s. 0d
TRANSISTOR THEORY AND PRACTICE (Published by World Radio Handbook)TRANSISTOR TECHNIQUES (Gernsback)	9s. 6d
TRANSISTOR TECHNIQUES (Gernsback) VHF HANDBOOK (Orr W6SAI) VHF FOR THE RADIO AMATEUR (CQ)	12s, 6d 24s, 0d
WORLD RADIO HANDBOOK, 1962 Edition,	28s. 0d
228 pages(  Not strictly applicable under U.K., conditi	19s. Od

# **Latest Issues**

RADIO HANDBOOK (15th Edition)
Published by Editors & Engineers, W6-U.S.A. 800 pages, durable binding

Price 68s. 6d. post free, from stock

# RADIO AMATEUR CALL BOOK

The CALL BOOK is published in two parts: American Section only, at 45s. post free; Foreign (non-American) Section at 27s. post free. Both Editions appear quarterly and include latest callsign/address listings for all countries, with much DX data. The only complete directory to the radio amateur stations of the world

American Section, Spring Edition 45s.; Foreign (non-American) Section, Winter Edition, 27s. available now The two together at 65s. post free

# THE

# RADIO AMATEUR'S HANI

1962 EDITION - 740 pages fully indexed Published by the American Radio Relay League Price: Standard Binding 37s. 6d., post free Bound in Buckram, de luxe, 47s. 6d., post free Buckram 1961 Edition (few only) Reduced to 35s. post free

# DX ZONE MAP Latest Revision

(Great Circle, centred U.K.) Linen Backed (de luxe) 11s. 9d. post free

# AMATEUR RADIO MAP OF WORLD

(Mercator Projection) Much DX Information — In Colour, 8s. 6d. post free — Second Edition

# **WORLD SHORT WAVE RADIO MAP**

(General SWL and BC coverage, with handbook)
8s. 6d. post free

MAGAZINES BY SUBSCRIPT	ION
•	One Year,
73 MAGAZINE	30s. 0d.
AUDIO	40s. 0d.
*CO. RADIO AMATEUR'S JOURNAL	44s. 0d.
ELECTRONICS (Trade only)	
QST, ARRL	48s. 0d.
HIGH FIDELITY	58s. 0d.
ELECTRONICS WORLD	50S. Va.
	40 01
(formerly "Radio and Television News")	48s. 0d.
RADIO ELECTRONICS	52s. 0d.
"ELECTRONIC TECHNICIAN!" (Trade only).	65s, 0d.
TELEVISION	55s. 0d.
*Binders for CQ 30s. 0d.	
Post free, ordinary mail only	

Subscription Service for all American Radio and Technical Periodicals

# SHORT WAVE MAGAZINE

**Publications Department** 55 VICTORIA STREET, LONDON, S.W.1 ABBEY 5341

# SEE and HEAR



# the imaginatively designed

# MOSLEY CM-1 reco

First low priced receiver with double conversion and crystal controlled first oscillator.

First receiver with 5 dual-purpose valves of one type and 4 semi-conductor diodes which perform all functions usually requiring 12 or more valve sections.

 First low priced receiver with selectivity, sensitivity and stability that equals receivers selling for \$100.00 or more higher.

# FEATURES and PERFORMANCE:

Diode detector for a.m. and product detector for s.s.b. and c.w.

Calibration every 5 kc. WWV reception at 15 Mc.

Selectivity: 2.5 kc. at -6 db. Automatic noise limiter.

Sensitivity: ½ microvolt for 10 db. signal-to-noise

ratio on ten metres.

Stability: Less than 500 cycles drift after one-minute warm-up.

Less than 200 cycles change for 10% line voltage change.

Image and i.f. rejection: 35 db. minimum.

Power consumption: 33 watts. (230 volts a.c., 50 to 60 c.p.s.)

Rear chassis accessory facilities: Transmitter relay terminals, accessory power socket, external speaker/ VOX terminals.

Write for complete descriptive brochure and the name of the dealer handling the CM-1 in your area.

Net Price £86. (All crystals included).





# New! MOSLEY 160 METRE CONVERTER Model CV-160

Converts the 160 metre band, 1750-2000 kc. for reception on most 80 metre band receivers. Transistorized, crystal controlled, printed circuit and self powered.

Designed to attach directly to rear of the Mosley CM-1 and adaptable to most other receivers.

Net Price £7, 10, 0.

"Worlds Leading Manufacturer of Amateur Radio Aerials"

# CRYSTALS & COMPONENTS LTD.

# (Dept. S.W.3) 2 & 4 EARLHAM STREET, CAMBRIDGE CIRCUS, LONDON, W.C.2.

Tel.: TEM 1189.

A few minutes walk from Leicester Square or Tottenham Court Road Underground Stations

MAINS TRANSFORMER BARGAINS



# "GUN FIRE" MAINS TIME SWITCHES

Type (3) Mains driven time switches by first rate manufacturer, 200-250v. 50c. 10 amp. contacts, 62/6. Can be supplied with up to three makes " and three breaks, " every 24 hours. Supplied with one set of contacts. Extra contacts 4/- pr. Type (4) asabove but with 20 amp. contacts. Price 69/6. P.P. 2/6.

# SILICON RECTIFIERS

Miniature silicon power diodes at new prices. Made by one of England's greatest manufacturers. Type (1) 400 P.I.V. 250mA D.C. output. Price 3/6. Type (4) 1,000 P.I.V. 0,45 amp. Price 8/6.

### **MODULATOR UNITS**

Type (I) Ex the 1985/1986 Aircraft T/X 7 watts class B output. Crystal or low impedance input Output matches TT 15. Complete with valves, 10/-, P.P. 3/-.

### I.F. AMPLIFIER STRIPS

Three stage I.F. Amplifier strips ex the T.R. 1985/1986 series transmitters. Frequency 9.72 Mc/s. Widely used as an F.M.I.F. amplifier, etc. Price complete with valves, 10/- each. P.P. 3/6.

# R/X UNIT TYPE R.114

An excellent basis for a 2 Metre Converter. See February Short Wove Mogazine. Complete with valves and Jones plug and sockets. Price 15/- post paid. Extras if required — Crystals 5/-. I.F. Trans., as specified (unconverted), 2/6 P.P. 2/6.


# TYPE 46 TRANSCEIVERS

The best bargain for many years. These fine Walkie Talkies are now available in new condition, complete with all accessories at a give-away price. Three channel crystal controlled T/X and R/X, supplied complete with one pair crystals, coil box, leads and plugs, valves, headset with throat mike. I watt output, Coverage 6.7-7.3 Mc/s. band. Requires only 150v, 12v. and 3v. dry battery. Range over 10 miles. Full instructions and circuit supplied. These units have been "demobbed" by removal of the "Send/Receive" switch. A replacement switch with fitting instructions is supplied. We offer this fine unit with all accessories as listed above at the ridiculous price of 30/- or two for 57/6. P.P. 6/6 each set. Batteries are available at 24/- per set.

Type (26) input 230v., output 250v. 60mA (H.W.) and 80v. at 0.1 amp., 5/-. P.P. 2/-. Type (350/120) 350.0-350v. 120mA 6.3v. 34 amp. 5v. at 2 amp., 16/6. P.P. 3/6. Type (5K) 350-0-350v. 350 ma 5v. 3 amp. tapped at 4v. 2v. 2 amp. 10 kV. ins. 20v. 1 amp. 7.5v. 1 amp. 5kV. 5 mA. Price 25/-. P.P. 6/-. Type (6V4A) 6.3v. 4 amp. Price 8/-. P.P. 2/-. 250.0-250 60 mA 6.3v. 4 amp. Price 9/6. P.P. 2/-.

### I.F. TRANSFORMERS

Good quality iron-cored 465 Kc/s. Type (I) size  $l_{\pm}^{\perp}$  in.  $\times$  I in.  $\times$   $2_{\frac{1}{2}}$  in. Price 2/6.



### **OUTPUT TRANSFORMERS**

Single ended 3,000 ohm primary 5 ohm secondary, Price 3/6 P.P. 1/9
Push-Pull. 5,000 ohm to 3 ohm. Price 4/- P.P. 1/9
Push-Pull. 7,500 ohm primary, 3 ohm secondary, Price 12/6 P.P. 2/6
"Collins" Potted. 7,500 ohm primary, 500 ohm secondary, 2.5 watts. Price 12/6 P.P. 2/6

### **CRYSTALS**

It is virtually impossible to advertise our complete range of crystals. We have now compiled a new list of current stocks. Please send S.A.E. for lists by return post.

### SUB MINIATURE V.H.F. VALVES

Type CV 468 (EC70) 6.3v. 175v. 750m/w at 500 Mc/s. Wire end triode type CV467 (EF70) 6.3v. GM 4/5 mA/V. Wire end tetrode CV4501 (Ruggedized EF73) 6.3v. 100v. GM 5 mA/V. Any of the above (your choice) three for 10/-.

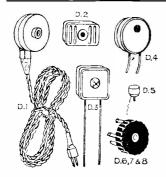


# 50 MICROAMP METERS

Made by Sangamo Weston. Brand new type S.145 Size:  $3\times2\frac{1}{2}$  in., 850 ohms resistance. Four scales operated by lever "Set Zero," "0.3," "0.300," Easily coupled to rotary range switch by cord or lever. A gift at 20/ $_{-}$  P.P. 1/6.

# " VENNER"

14 day clockwork time switches. One make and one break every 24 hours. Complete with key, I amp contacts. Price 22 /6. P.P. 2/6.



# MINIATURE COMPONENTS Please quote reference No.

	MAGNETIC EARPIECE MAGNETIC MICROPHONE	100 ohm 300 ohm	5/6 5/-
D.3	CRYSTAL MICROPHONE		3 /
D.4	MAGNETIC MICROPHONE	700 ohm	3/6
D.5	8.5 K POTENTIOMETER		2/-
D.6	3 Way Switch		1/6
D.7	I Meg. POT.		1/6
D.8	20K POT. with switch		1/9

# TRANSISTORS: MULLARD

OC 44 7/6 OC 75 5/-OC 45 6/6 OC 81d 6/-OC 71 4/6 OC 81 6/or matched pr. 13/6

Sub. Miniature OC 622 5/-

Goltop power transistors √30/10 PD 3 amp, 7/6. NKT 452 (OC 26), 9/6

# TRANSISTOR EQUIVALENTS

OC 44, OC 71, OC 72, 3/6 each



# BARGAINS IN ELECTROLYTIC CONDENSERS

40 mfd. 250v. 1/6 1 mfd. 15v. 1/9 50 mfd. 150v. 1/6 2 mfd. 15v. 1/9 20+20 mfd. 150v. 2/- 5 mfd. 15v. 1/9 40+40 mfd. 150v. 3/- 10 mfd. 15v. 1/9 50 mfd. 25v. 3/- 16 mfd. 15v. 1/9 50 mfd. 25v. 2/6 50 mfd. 30v. 1/9

### BC 610 TUNING UNITS

These compact units (size 9 x 4 x 2 in.) were used as plu-in tuning boxes with the BC610 TX. They contain miniature variable condensers of 140 pf and 100 pf, a standard size S0 pf ditto. A 1½ in. dia. 0-100 graduated knob/dia AD.P.D.T. toggle switch and several other components. Coverage is 5–6.35 of 6.35–8 Mc/s. Price 6/6 each. P.P. 3/-

### A.P.N.I. RADIO ALTIMETER

Transmitter unit, includes two 995 Acorns and Transducer, as used in Wireless World Wobbulator. Price 6/6. P.P. 2/3.

AUDIO AMP (ex above) includes 2-12SH7 and one 12SJ7, 5/-. P.P. 2/6.

# TERMS OF BUSINESS

CASH WITH ORDER. Handling charge of 1/6 on all orders under 20/- where P.P. is not otherwise stated.

# INDEX TO ADVERTISERS

		r	AGE
Anglin			104
Avo, Ltd			57
Brookes Crystals		cove	er iii
Crystals & Compone	nts, L	td.	60
Daystrom		cove	er iv
Easibind, Ltd			112
G3HSC (Morse Rec	ords)	•••	112
G.W.M. Radio			109
Halson Radio Servi	ces, L	td.	108
Harris, P			110
Henry's			104
Home Radio			111
James Scott & Co., L	.td. f	ront c	over
K.W. Electronics			62
Minimitter		cove	er iii
Mosley Electronics	•••		59
National Radio			109
Norman Birkett, L	td.		111
Organs & Electron	ics		107
Peter Seymour			108
Rollet			112
Short Wave (Hull)	Ltd.		107
Small Advertisemen	nts	105	-112
Smith & Co. (Radio	) Ltd	. co	ver ii
Southern Radio			106
Southern Radio &	Elec.		112
S.W.M. Publication	ns		58
Tiger Radio, Ltd.		•	106
Whitaker		co	ver ii
Withers			110
Young		cov	er iii

# SHORT WAVE MAGAZINE

Vol. XX **APRIL**, 1962 No. 222 CONTENTS Page 63 **Editorial** 64 Two-Metre Transmitter Circuits ... 70 Stabilised Low-Voltage DC Supply, by B. J. P. Howlett (G3JAM) 73 Full Anode Modulation on the DX-40U, by J. Mahan (GM3OTF) 74 Pocket Fault Finder, by J. Ballinger (G3NAJ) 76 Mobile Rally Programme 78 DX Commentary, by L. H. Thomas, M.B.E. (G6QB) ... 85 RTTY Topics, by W. M. Brennan (G3CQE) 88 Aerial Hints, Tips and Ideas, Part III, by The Old Timer 92 VHF Bands, by A. J. Devon ... ... 97 Amateur Microwave Equipment, Part III, by D. Clift (G3BAK) 100 New QTH's... 101 The Month with The Clubs - From Reports ... 103 League Contest for Clubs — Rules Managing Editor: AUSTIN FORSYTH, O.B.E. (G6FO)

Advertisement Manager: M. GREENWOOD

Published on the first Friday of each month at 55 Victoria Street, London, S.W.I. Telephone: Abbey 5341/2

Annual Subscription: Home and Overseas 36s. (\$5.25 U.S.) post paid

# © Short Wave Magazine Ltd.

# **AUTHORS' MSS**

Articles submitted for Editorial consideration must be typed doublespaced with wide margins on one side only of quarto or foolscap sheets, with diagrams shown separately. Photographs should be clearly identified on the back. Payment is made for all material used, and it is a condition of acceptance that full copyright passes to the Short Wave Magazine, Ltd., on publication.

# THE DRAKE 2B RECEIVER

(new from U.S.A. with a very high reputation)



Price: Receiver complete with crystal calibrator and "Q" Multiplier/Speaker Unit, £138 (Units available separately)



CDR ROTATORS (USA)
AND CONTROL UNIT
Rotator handles a 150 lb. load with ease. Fits
tubing  $\frac{\pi}{4}$ " to 2" dia. Weighs only 10 lbs.
Weather proof. Instantaneously reversible.
input 220/240v. A.C. Price: Rotator and
Table Indicator.

PLEASE NOTE.

These Rotators are especially made for KW and do not require a mains stepdown transformer.

# K.W. QUALITY EQUIPMENT\*

\* KW "VICEROY" S.S.B. TRANSMITTER 180 watts P.E.P., full vox, 10-80 metres. Send for details.

★ THE KW500 LINEAR AMPLIFIER

500 watt P.E.P. input, grounded grid P.A. Suitable for being driven by the KW "Viceroy" or similar transmitter. Including 1750 volt H.T. supply. £87.10.0 plus carriage

Other KW equipment usually available from stock:-

- Other KW equipment usually available from swock:—

  KW VANGUARD. 50 watt Transmitter. A.M. and C.W.

  KW VICTOR. 120 watt Transmitter. A.M. and C.W.

  KW VALIANT. Mobile and fixed station. Tx.

  KW 160. "Topband" Tx. High level mod and BK C.W.

  "KW Match" SWR Meter. Low and high Pass Filters. Microphones. Dow-Key Relays, etc.

WE CAN NOW GIVE PROMPT DELIVERY ON THE K.W. "VICEROY" S.S.B. TRANSMITTER MKII AND MKIII—ALSO ON "VANGUARDS," "VALIANTS" AND "VICTORS."

Main Distributors for

# HAMMARLUND

your NEW Communications Receiver

# · hallicrafters · DRAKE-GELOSO-MOSI



latest HQI45X, HQI70 and HQI80 in stock

THE KW "VICEROY" S.S.B. EXCITER

Very SUITABLE FOR DRIVING THE P.A. of your A.M. transmitter. It is not difficult to change your Class "C" stage to a linear. Similar in appearance to the KW "Viceroy" but with self-contained power supply. 8 watts Input sufficient to drive Linear 6146's, TT21's, 4/125A, etc. Low impedance output. Full VOX control and anti-trip. £90.0.0 plus carriage

We stock :-

Make sure you buy a new Receiver that is "peaked to perfection." Our engineers

take a pride in adjusting all imported Receivers to meet

manufacturers' specification.

MOSLEY. Beams and Vertical. K.W. TRAP DIPOLES.

B & W PHASE-SHIFT NETWORKS £2.15.0. McCOY 9 Mc/s S.S.B. FILTERS £16.10.0.

FERRITE BEADS for the 5 Band Aerial described in the December 1961 "Bulletin" 50 for 19/6, 100 for 39/-.

Most available on easy terms.

EASY TERMS AVAILABLE

IMPORTERS OF U.S.A. EQUIPMENT

TRADE IN YOUR RECEIVER FOR A NEW ONE !

# K.W. ELECTRONICS LTD., VANGUARD WORKS

I HEATH STREET, DARTFORD, KENT.

Cables: KAYDUBLEW - Dartford.

Tel. Dartford 25574

We believe we have the largest turnover of imported amateur receivers in the U.K. Our stocks are always changing, therefore you can be

changing, therefore you can be assured that you get the latest production model.



# EDITORIAL

As the seasons change, so the focus of the average enthusiast changes in relation to his hobby. With the summer coming, there is the prospect of portable work once more. For many, this means field days on the HF bands or trips round the mobile rallies; for others, it is VHF operation from some particularly advantageous location; and for some it may be a lone trip by car, by bicycle or even by "public transport," and then on foot to a quiet spot for a little DX under conditions very different from those at the home location.

Whatever the objective or the gear to be used, everybody who wants to have first-hand experience of all aspects of Amateur Radio activity should spend at least one season working under "portable conditions." There is much to be learnt from the operation of building up simple gear with low-consumption battery valves or transistors, and taking it away on holiday. At the other end of the scale is the portable expert with a hot VHF converter, battery-operated receiver and transmitter, and knock-down beam aerial system — all capable of being transported to a distant mountain-top for a week-end's camping.

Radio in some form or other can be an accompaniment on any holiday, and if it means that "special gear" has to be provided to enable one to keep in touch with what is happening on the bands, so much the better! The point is that there is so much useful experience to be gained from all such activities.

Portable operation is something we would recommend all readers to try for themselves—and now is the time to be thinking about it.

Austin Fobile

# Two-Metre Transmitter Circuits

PROVEN DESIGNS, WITH

ALL ESSENTIAL DETAILS

THE merit of the circuits discussed here is 1 that they can be relied upon to work well and to give entirely satisfactory results. Within the scope of this article—which is intended for those with an active interest in VHF and some constructional experience—it is not possible to give detailed information as to construction in each case. The point is that with the values stated, and a good "low-loss layout," i.e. all usual precautions taken as to short leads and screening, with the circuit elements following the diagram sequences, the PA should produce RF on two metres on the first tune-through. How much there will be, and how well the transmitter behaves, will depend upon how carefully the constructional work has been done.

It should also be noted that these circuits—which are for guidance and information as much as anything—can be used in pieces. That is to say, in the circuit of Fig. 1, the section V1-V3 can be looked upon as a complete exciter unit, to drive other types of PA, or an 832/832 combination tripling to 70 centimetres. Similarly, in the circuit of Fig. 2, V1-V2 comprise a standard CO/buffer unit to give output up to 72 mc, which could be used to drive a 5763 doubling to 144 mc, followed by, say, an 832 PA, for a low-power two-metre transmitter, perhaps running eventually to a Mullard QV1-150A (all-same 4X150A) for full power.

At Fig. 3 is the basic circuit for a medium-power two-metre RF amplifier, which will work well with all the valves specified (though, of course, with different HT/DC input and drive requirements) and with only slight variations in coil values, to compensate for differing valve inter-electrode capacities; usually, these can be corrected by squeezing in or spacing out turns, or separation. Probably, the best choice for this PA would be the Mullard QQVO6-40A, but the 829B (3E29) goes well in it, too. (See Fig. 3, p.68.)

# Some General Points

In the circuit of Fig. 1, the PA stage V4 should be arranged so that its grid side is totally screened from the tank circuit—this can best be done by mounting the PA so that the upper part of the valve envelope and its anode connections project into one end of a box, like a trough, in which are mounted C18, L8, L9 and C19, with the Ae. output socket.

Similarly, in the Fig. 2 layout, valves and circuits operating at the same frequency should be well screened from one another—this is, indeed, one of the basic principles of VHF

construction technique.

Turning to Fig. 3, the grid side of the valve should be wholly enclosed in a screening box, with only the glass envelope and its anode connectors protruding—from these connectors the output circuit C4, L4, L5, C5, C6, RFC can be built up, in such a way that no part of the grid side is "visible" to this tank section.

The capacities marked Cn in Fig. 3 are, of course, neutralising condensers; for most of the PA valve types mentioned, only a very small capacity is required, and is obtained simply by taking a short length of stiff wire from each grid and "showing" it to the opposite plate, alongside the valve envelope; the adjustment is so to dispose the wires, by bending, that with normal HT and bias on the PA, but no drive, there is no sign of self-oscillation. squiggers or take-off as C1 and C4 are varied against each other; similarly, with HT off but drive on, there should be no flicks in a grid current meter as C4 is swung through resonance. All the valves specified are sufficiently docile to allow this adjustment to be made quite accurately, provided the grid side is properly screened.

As regards PA tank circuit construction: In Figs. 1 and 2 the "long-lines" method is used, the circuit elements simply being laid out in parallel along a length of about 8 ins., suitably supported as necessary by stand-off insulators. In the case of Fig. 2, however, the tank is made in a manner (due to G3CGQ) more economical of space, by folding it to form a coiled Lecher line, as in Fig. 4, p.67. In practice, this has been found to give excellent results.

# Modulation

A modulator for a two-metre PA is required to give plenty of audio—the ratio is of the order of 70w. minimum audio power available for 100w. DC carrier input. Undermodulated carriers are a common phenomenon on two

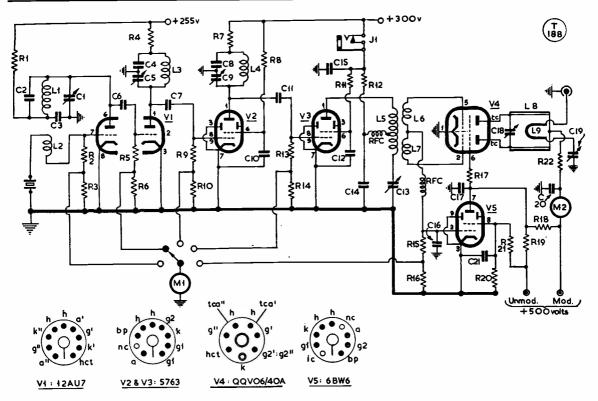


Fig. 1. General arrangement of an effective two-metre transmitter running about 90 watts input. V1-V3 is the exciter section, giving plenty of drive at 144 mc for the PA, the grid circuit of which is made self-resonant; that is to say, L6/L7 are tightly coupled into L5, which is tuned, and the inductance value of L6/L7 is adjusted (by squeezing in or opening out the turns) until enough grid current is shown at the operating frequency. In this circuit, the QQVO6-40A could be pushed to 100 watts input by coupling L9 to get 200 mA at resonance tune.

# COIL DATA

 12 turns 20g. enam., ½-in. dia., 5/8-in. long.
 5 turns similar to L1 spaced approximately L1 1.2 1/8-in. from L1. L3 — 10 turns 20g. enam.,  $\frac{1}{2}$ -in. dia.,  $\frac{1}{2}$ -in. long. — 4 turns 18g., silver plated, ½-in. dia., ½-in. long. — 4 turns 16g., silver plated, 5/8-in. dia., 7/16-in. long with 2-in. leads. L4 1.5 L6, L7 — 2 turns each, 16g., silver plated, wound in one piece with 5/8-in. gap; turn spacing approximately 3/16-in. T.8 - Parallel line  $7\frac{3}{4}$ -ins. long, 3/8-in. dia. 1-in. c-to-c spacing. Leads to PA anodes 2-ins. long, 3/8-in. wide phosphor bronze strip. L9 - Hairpin, 1/8-in. dia. wire, 7/8-in. c-to-c spacing, 2-ins. long.

metres, and are an irritation and an annoyance to a great many people attempting to resolve them. Very often this is due to "having to keep the gain down to avoid RF feedback," this in turn being because the speechamplifier is not properly screened; for comfortable working with full audio power, the modulator unit as a whole should be well

# Table of Values

Fig. 1. Circuit design for Two-Metre Transmitter

	20 μμF variable		33,000 ohms, $\frac{1}{2}$ -w.
C5, C9,		R18 =	20,000 ohms (two
C13 =	2-10 μμF variable		10,000 ohm 10-
C2 =	47 uuF silver mica		watt in series)
C3, C4,	• •	R19 =	60,000 ohms (four
C8, C10,			15,000 ohm 1-
C12, C14,			watt in series)
C15, C16,		R20 =	22,000 ohms, 10
	.001 μF ceramic		watt
C17, C21	500v.	R21 =	33,000 ohms, 10
C6 ==	22 μμF ceramic		watt
	68 μμF ceramic	R 22 ==	12 ohms, ½-w.
	Two circular metal		Approx. 20 ins.
C10 —	discs, 13-in. dia.		26 SWG enam.,
	screw thread adj.		close wound
C20 -	.001 µF 1500v.		3-in. dia.
C20	ceramic	II ==	Insulated key jack,
R1, R3,	ceranne	• • • •	closed circuit
R4, R6,		M1 =	0-5 mA meter
R10, R14,			0-250 mA meter
	470 ohms, ½-w.		Brimar 12AU7
	100,000 ohms, ½-w.		Brimar 5763
			Mullard QQV06-
	180 ohms, ‡-w.	V4 =	40A
	12,000 ohms, ½w.	376	
$\mathbf{R9}, \mathbf{R13} =$	75,000 ohms, $\frac{1}{2}$ -w.	V3 ==	Brimar 6BW6

screened, and all external leads by-passed; it is also very important to run PA and modulator from separate power supplies; where possible or convenient, it is likewise a good

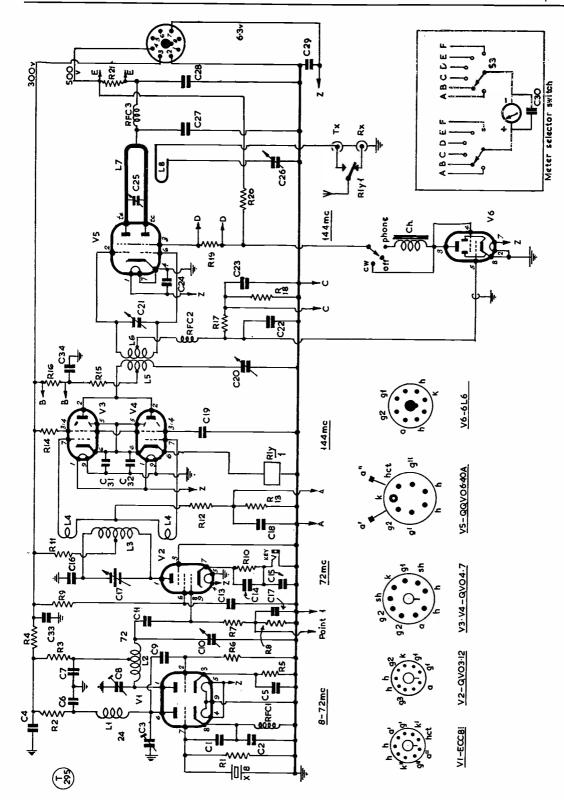


Fig. 2. Another two-metre transmitter circuit, in which the PA grid circuit is tuned; C25 should be shown as a split-stator condenser. To an original design by G3CGQ, the relay in the driver cathode circuit operates the Ae. change-over contacts. The series choke Ch. in the anode of V6 is to give speech correction when on phone.

COIL DATA

— For 144 mc: Aerial loop, 8-in. of 14g, enamelled, bent U-shape to 4-in. separation, closely coupled to L7 — see sketch Fig. 4.

87

# Table of Values

Fig. 2. Two-Metre Transmitter	For 24 mc: 17 turns 24g. enam., close spaced on 3/8-in. diameter former.	L2 — For 72 mc: 10 turns 14g. enamelled, ½-in. diameter, centre tapped and self supporting.	L3 — For 72 mc: 8 turns 14g, enamelled, 7/8-in. diameter, centre tapped and self supporting.	L4 — For 72 mc: 5 turns 14g. 14-in. diameter, split 2½ turns each side of L3.	Ls — For 144 mc; 4 turns 14g. enamelled, 7/8-in. diameter, centre tapped.	L6 — For 144 mc; 2 turns 14g. enamelled, 7/8-in. diameter, closely coupled to L5.	L7 — For 144 mc: 14½-in. of 3/16-in. soft drawn conner tube, bent II-shape to ½-in, spearation.	coiled to 14-in. diameter, to form coiled Lecher line—see sketch Fig. 4.
	ī						_	
nitter	R14 = 33,000 ohms, 2w. R15 = 1,500 ohms, 1w. R16,R19,	R21 = Meter shunts $(see \ text)$ R17 = 30,000 ohms, 1w.	K18 $=$ 200 onms R20 $=$ 30,000 ohms, 10w. Ch $=$ 10 Hy, 50 mA DEC1 $=$ 2 4 mH DE chole	RFC2, RFC3 = 20in. 20g. enam	Xtal = 8 mc, freq. to Zone Plan	V1 = ECC81, Mullard V2 = 5763 or QV03-12, Mullard	$V_3$ , $V_4 = QV04-7$ , Mullard $V_5 = QQV06-40A$ , Mullard lard	$V6 = 6\overline{V6} \text{ or } 6L6$
Fig. 2. Another Practical Two-Metre Transmitter	C21 = 8 $\mu\mu$ F trimmer C22, C23 = .001 $\mu$ F min., Hunts W99	C24 = 5 $C26 = 6$	C27,	<u>3</u> 8	R2, R3 = 1,000 ohms R4 = 3,000 ohms R5 = 330 ohms	R6 = 82,000 ohms R7 = 10,000 ohms R8 = 200 ohms	R9 = 22,000 ohms R10, R11 = 1,000 ohms R12 = 8 200 ohms	R13 = 500 ohms
Fig. 2	C1, C2, $C9 = 82 \mu F$ , ceramic C3, C8,	C4, C3, C4, C3, C3, = .005 $\mu$ F trimmer C3, = .005 $\mu$ F, mica,	C5, C6, $C7 = .001 \mu_{\text{F}}$ min.,	C11 = 30 $\mu\mu$ F C12, C13, C14 = 001 $\mu$ F mix	C14, C13 = .001 $\mu$ r IIIII., Hunts W99  C16 = $5 \mu \mu$ F  C17 C35 = $15 \pm 15 \mu$ R solit	C18. C19 = .001 $\mu$ F min.	Hunts W99 $C20 = 20 \mu \mu F \text{ var., Eddy-}$	ped to 4 fixed and 3 moving plates

(Note: Relay is single-pole with coil DC resistance of 500 ohms, acting as bias resistor in V3. V4 cathodes. Operates as aerial change over, and is mounted closely adjacent to L8).

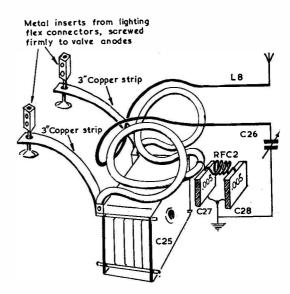


Fig. 4. Arrangement of coiled Lecher line tank circuit for the PA shown in Fig. 2. Considerable space is saved by adopting this configuration.

idea to separate the speech amplifier and modulator, driving the latter through lowimpedance line, coupling being by two output transformers connected back-to-back.

Since a valve like the QQVO6-40A can be run at a 120w. DC input, it follows that about 80w. of audio should be available actually on the output side of the modulating transformer. The best way to obtain adequate audio is to use, not 807's, but a pair of KT88's which, driven by a single KT66, will give up to 150w. of audio-see circuitry and discussion in the March and May, 1958, issues of SHORT WAVE MAGAZINE. In Class-AB1, with only 560v. on the anodes, a pair of KT88's will give 100w. of audio.

However, for DC carrier inputs of 60-70 watts, which are usual with an 829B or 3E29 as a two-metre PA, the modulator circuit of Fig. 5 will do well, as it gives about 45w. audio output with the 807's in AB1; it was designed as modulator for the circuit of Fig. 2, with which it interconnects. It may, of course, be used as a modulator with any other transmitter by ignoring the switching immediately to the right of T2, C9, C10.

# **Essential Precaution**

One final point—when messing about with two-metre PA's of the type discussed here, make sure that at all times you have some sort of load on. Valves such as VHF tetrodes simply must he handled gently in the electrical

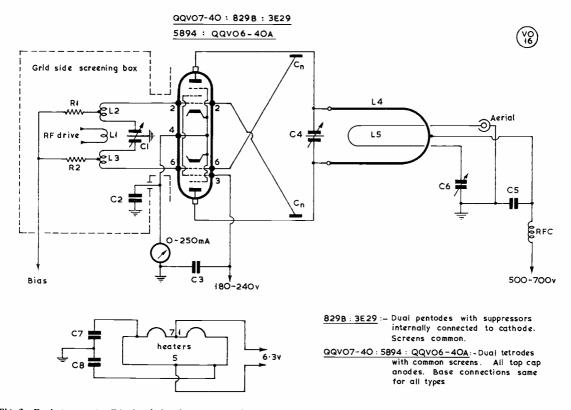


Fig. 3. Basic two-metre PA circuit for the valves specified — and see text. Using a QQVO6-40A, with 600v. on the plate and 200v. screen HT, the drive should be adjusted to give a grid current of around 15 mA against a fixed bias of about —20v. (or —75v. total bias, taking R1, R2 into account). With correct loading, the tank circuit will dip at about 200 mA, and at this input of 120 watts, a 100w. lamp should light up brilliantly. For this PA, the driver stage could be an 832, following the V1-V3 section of Fig. 1.

# Table of Values

# Fig. 3. Two-Metre RF Amplifier

C1 = 25 + 25 
$$\mu\mu$$
F  
C2, C3,  
C5 = .001  $\mu$ F  
C4 = 6 + 6  $\mu\mu$ F per section, well spaced

C6 = 20-25  $\mu\mu$ F  
C7, C8 = 500  $\mu\mu$ F  
Cn = see text  
R1, R2 = 7000 ohms, 1w.

L1 — Single turn 16g. enam., ½-in. diameter, between L2, L3.

L2, L3 — Each 4 turns 16g. enam., ½-in. diameter, separated by ½-in., for placing L1, and centre-tapped.

Total length of 15-ins. ¼-in. soft drawn copper tubing, silver plated, folded U-shape, with arms 5/8-in., centre-to-centre. Ends connected to valve anodes by 1¼-in. lengths flexible copper strip (or coax braid).

L5 — 8-in. length 14g. enam., folded U-shape, with

arms set to  $\frac{3}{4}$ -in. separation.

RFC — 20-ins. of 18g. enam. close-wound on a pencil and sprung off. sense; the tank circuit should never be brought to resonance in the unloaded condition. A nonresonant length of coax plugged into the Ae. socket on the transmitter, with a lamp-holder at the other end, will enable you to put in lamps rated from 25 to 100 watts, and is as simple a way as any to provide a load while at the same time enabling you to see what is happening as the tuning-up procedure goes on. For one thing, you will find that the positioning of the hair-pin pick-up loop with respect to the tank section proper can be very critical, especially at the higher inputs; for another, an adjustment by which minimum dip under load almost coincides with maximum plate current off-resonance may be found to be giving maximum RF output as seen on the lamp load; and thirdly, the adjustment for

Newsagents anywhere in the world can get Short Wave Magazine through the usual trade channels

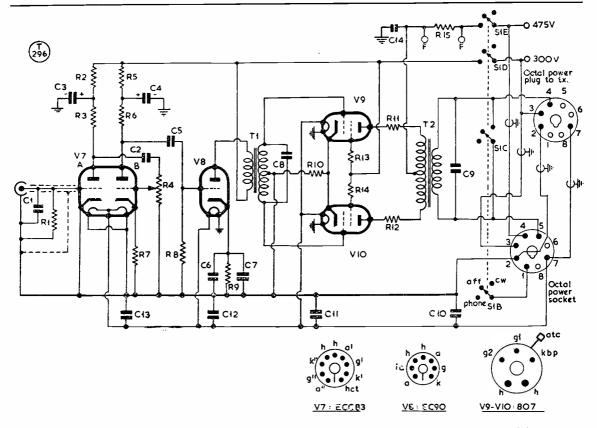


Fig. 5. Circuit layout for a 45-watt modulator, originally designed for the transmitter circuit of Fig. 2, with which it interconnects. For use with any other transmitter, either ignore, or modify suitably, the wiring beyond T2. As explained in the text, on VHF it is found better to work to a 7:10 ratio of available modulating power (watts) to DC carrier input (watts), rather than the 1:2 ratio recommended for AM phone operation on the HF bands.

Note: The phone connection at SIB should be to HT—.

# Table of Values

Fig. 5. Modulator for 45 watts of audio

```
C1 = 16

2, C5 = .0

C3 = 3'

C4 = !

C6 =

C9 =

C7, C10,

C11, C12,

C13
                     100 μμΓ
                                                           R8 = 1 \text{ megohm}
                   100 μμF

.005 μF

32 μF, 250v. elect.

16 μF, 250v. elect.

25 μF, 25v.

500 μμF, 1000v.

.005 μF, 1000v.

.002 μF, 1000v.
                                                                     1,000 ohms
                                                           R9 ==
                                                         R10 =
                                                                     250 ohms
                                                  R11, R12 =
                                                                     20 ohms
                                                  R13, R14 =
                                                                     100 ohms
                                                         R15 =
                                                                     Meter shunt
                                                           T1
                                                                     Driver xformer
                                                                       (mod. xformer
                                                                       ex-SCR522)
                      001 μF
Hunts W99
                                      min.,
                                                                     Mod.
                                                                                  xformer,
                                                                       Woden UM2
                    2 megohms
47,000 ohms
                                                                     6-pole,
                                                                                      3-way
   R2
R3, R6
                =
                    100,000 ohms
                                                                       Yaxley type
                        megohm
                                                                     ECC83
                    potentiometer
15,000 ohms
                                                           V8 = EC90
                                                  V9, V10 = 807's
                = 1,500 \text{ ohms}
```

maximum lamp indication may not be the correct setting for maximum RF into the aerial, as shown by a remote-reading field strength meter, or RF radiation indicator. Since it is RF into the aerial that is one of the important factors in establishing the efficiency of the installation as a whole, it follows that time taken in setting up the PA correctly is well worth while.

And having got maximum RF into the aerial, there should be enough audio power available to modulate it fully, without having to cut down on carrier level if reports of inadequate modulation are received.

# CAREFUL ABOUT LAPSED LICENCES

We still hear from readers who, having let their licences lapse temporarily, find that to get a call-sign again (even their own old one "reserved" with the G.P.O.) they have to pass both examinations, no matter if they do hold what look like exempting qualifications. A case in point is a GM who was licensed in 1947 and then let his permit lapse in 1958 on becoming a commercial marine radio officer. Though he holds the 1st Class PMG and two higher City & Guilds certificates, he must still take the R.A.E. and Morse test (and pass them!) to get his amateur call-sign back again. For their own reasons, the G.P.O. will not budge on this issue—so the moral is, keep your licence going, which means not only "reserving" the call-sign but also paying the full fee.

# STABILISED LOW-VOLTAGE DC SUPPLY

FOR TRANSISTOR APPARATUS,
AND USING TRANSISTORS
THROUGHOUT

# B. J. P. HOWLETT (G3JAM)

The "stiffest" power supply in everyday use is the lead-acid accumulator, the word "stiff" being used to indicate very low internal resistance. The public mains supply is also stiff in the same way, but when transformed to a different pressure and rectified, the internal resistance of the components used to accomplish this can cause the final result to fall far short of the accumulator in terms of "stiffness." For units taking a variable current, such as Class-B audio amplifiers, any voltage-sensitive device, VFO's, electronic voltmeters, television waveform units, counter chains, digital voltmeters, wavemeters and frequency meters—to name only a few—very stable power supplies are not only desirable, they are essential. In this article an account is given of the processes involved in developing a lowvoltage power supply for all kinds of transistor apparatus. Its uses are manifold and it can itself be taken as a calibration standard.—Editor.

UNTIL recently the writer knew very little about the design of electronically-controlled power packs using transistors, and imagined the process to be similar to that for valve types. However, it was decided to begin at the beginning, just as if such devices had never existed. and to see where the path led.

The basic principle involved is to employ a transistor or valve as a "valve" in the hydraulic sense of the word. To do this, one must first have a standard value of pressure, in this case electrical pressure—a battery or its equivalent, in fact. The simplest way to connect these two devices together as a control unit is shown in Fig. 1. Here we have a PNP transistor arranged so that the input, which must be at somewhat higher voltage than the desired

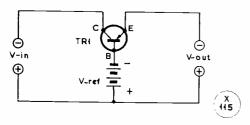


Fig. 1. Simplest stabiliser circuit. V-out will always be slightly less than V-ref, and V-in must at all times be greater than V-out by 3-4 volts at least.

output voltage, is applied to the collector, and the battery reference voltage to the base. The emitter will take up a potential substantially the same as the base.

On drawing current from the emitter, its potential begins to fall. However, the fall causes a (smaller) current to flow to the base from the battery, which enables the transistor to restore most of the lost voltage on its emitter. In other words, the transistor "opens up." The base current is smaller than the output current because, in this sense, the transistor is a current amplifier. In a practical case, an OC72 would have to draw 1 mA of base current from the battery to allow 50 mA to flow from the emitter, and the output voltage would drop slightly, but not as much as the input in many cases.

With this arrangement, one is tied to standard battery voltages only and, to gain freedom to change the output voltage at will, a second transistor is added (TR2 in Fig. 2). Here TR1 is the emitter follower, as before, but now the base is being fed from TR2, itself arranged as an amplifier of the reference voltage. The battery voltage is combined with a portion of the output, selected as a potentiometer, and applied to the base of TR2. If this causes TR2 to run a changed value of current, the resultant change of collector voltage (and hence the base voltage of TR1) will occur in such a direction as to reverse the action so as to produce equilibrium with V-out slightly higher than V-ref., plus whatever portion of the output was selected on the potentiometer. Minimum voltage occurs with the slider near the "top." With the slider at the bottom, V-out = V-in, and there is no control at all.

To produce the aforementioned 1 mA in the base of TR1, we may be pushing only 100 microamps. into the base of TR2 (which could be an OC71) at maximum load. This would represent a great improvement from the battery point of view, were it not for the fact that the battery is now being charged slowly! This may produce undesirable long-term variations which somewhat offset the greater sensitivity of the arrangement. The variable voltage might well outweigh this consideration.

To obtain greater power handling capabilities, a "current amplifier" can be tacked on (see Fig. 3). Here a suitable type for  $\frac{1}{2}$ -amp. or so would be the

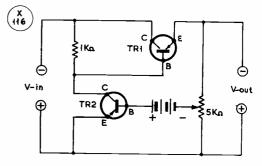


Fig. 2. Improved arrangement to obtain variable voltage and tighter control. A 4½-volt battery enables all voltages from V-in down to 5 volts to be obtained.

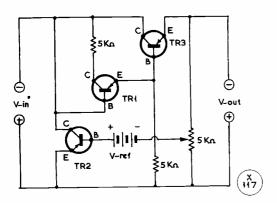


Fig. 3. Adding a current amplifier TR3 reduces the loading on TR2 and results in improved stability. About half-an-ohm of internal resistance is exhibited with one current amplifier, and a fifth of an ohm with two in cascade.

Mullard OC26 or similar. Alternatively, on the load originally considered of 50 mA only, the battery current would become smaller still, each current amplifier which is introduced increasing the control ratio. Extra current amplifiers are added for one or other of these two reasons, and it is not uncommon to see three or four in high-grade supplies.

Once the current in TR2 has been reduced to a fraction of a milliamp. in this way, we might consider rearranging this part of the circuit, including the battery in series with the emitter of TR2, taking the base to the slider of the control potentiometer direct (Fig. 4). The reason for making this change is so that a Zener diode can be introduced instead of a battery. Paradoxically, extra current must now be bled into the Zener diode (which has been described by one writer as a "low voltage neon") to swamp variations in the current of TR2; about 25 mA would be suitable.

However, both TR2 and the Zener diode are being supplied from the unstabilised part of the power pack, and small potential variations will occur even across a Zener diode.

It is at this point that professional designers begin to diverge. Some choose to build-in a second auxiliary stabilised supply just to feed the reference Zener diode in the knowledge that this auxiliary pack will be on constant load and can therefore be made quite cheaply. However, in a number of small packs built by the writer (in his professional capacity) a certain amount of artifice is employed to steady-up the reference voltage without recourse to a separate supply.

# **Practical Case**

The maximum current required in this case was 300 mA to supply ordinary transistor radio receivers. Accordingly, the mains transformer is no bigger than 6.5 volts at 1 amp. and places a limit on the output straight away. The rectifiers are silicon ½-amp. type (though germanium ones are just as suitable). Referring to Fig. 5, it will be seen that these are arranged in a voltage doubler with two high capacity

electrolytic capacitors (No! there are not too many noughts) of 12v. DC rating. These particular condensers are very small (the Hunts is 2 ins. by 1 in. dia. and the Daly is  $1\frac{3}{4}$  ins. x 1 in.) but appear to be as yet in short supply.

In the previous diagrams the circuit notation was kept the same to illustrate corresponding functions. In Fig. 5, we have returned to normal. It should be noted that the functions of TR3, 4, 5, and 6 have been explained, and it is now TR1 and TR2 which are new. TR1 amplifies and inverts any voltage across the 15-ohm resistor in series with the earthy end of the Zener diode. TR2 is an emitter follower supplying the Zener diode, and its base is direct-coupled to Consequently, TR1 and TR2 are solely employed in maintaining constant current through, and hence constant potential across, the Zener diode, despite considerable variations in the unstabilised supply. However, even when all this has been done, the pack still exhibits some positive internal resistance, albeit only a fraction of an ohm.

It seems absurd that, to include resistance in the output circuit, one can reduce the apparent output resistance. But such is the case; R6 (1/10th of an ohm approx.) is in series with the "earthy" output, and the lower end of the Zener diode network is taken to the load side of it. As current is drawn from the unit (and if the value of R6 is just right), a voltage will build up across R6 which "jacks-up" the Zener diode and the whole power pack voltage by just the right amount to counteract any slight residual internal resistance it may exhibit without it. The capacitor C3 (50  $\mu$ F) reduces hum and the possibility of self-oscillation.

It is hoped that enough information has been given in this article to enable readers to alter or modify the power pack to suit individual needs quickly and accurately—and put in some fuses!

In general, the OC35 transistor is able to give a great deal more current than that required by the writer: if an unlimited source of power were available (for instance, from a large battery charger) and currents up to the maximum from the OC35 (several amps.) were to be drawn, it would first be necessary to ensure that its own base drive transistor is large enough to give this. Under these circumstances, it would be safest to leave the present circuit exactly as

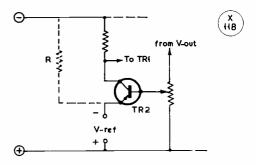


Fig. 4. Having reduced the current through TR2, the V-ref can be re-positioned and/or a zener diode used instead of a battery. With a zener diode, R should be about 300 ohms.

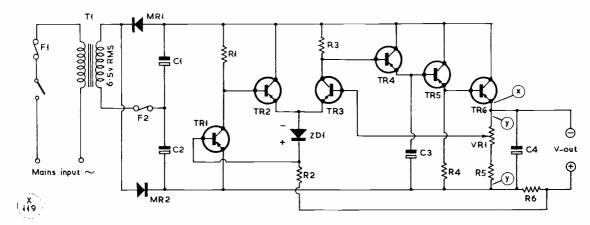


Fig. 5. Circuit complete of the stabilised DC power supply unit described by G3JAM, and intended for low-voltage transistorised equipment for which a constant terminal voltage is necessary over a wide current range. Output control is by VRI, and the unit as shown will give up to 400 mA or so at any voltage between about 6 and 12 volts. The development of this circuit, several models of which have been built for professional laboratory work, is discussed in the text.

it is, but to add another OC35 after the one shown, connected in the same way, so as to make the unit a four-current amplifier job. Large heat transfer capabilities would be needed up to a square foot or so, dependent on mounting position. The makers' data sheets should be obtained before running near maximum ratings.

The pack shown in Fig. 5 will give 400 mA at 6 volts, up to 250 mA at 12 volts, current limitation being the rectifier arrangement. The off-load rectified voltage before stabilisation is about 20 volts, sinking to 13 volts at 300 mA. This is why stabilisation can only be obtained within a certain range of voltages and currents. The output voltage is arranged to remain absolutely constant within the ranges given.

### Some Special Applications

It sometimes happens, as in the writer's case, that the power supply is going to be subjected to frequent short-circuit loads, either in the course of testing unproved apparatus or during sessions of circuit design and development.

In many cases, where a certain amount of internal resistance can be tolerated by the load, it is sufficient to feed it through a small lamp. If a short occurs, the lamp lights as a warning, the fuse stays in and the voltage falls to nothing across the load. In other cases, where the protection which this practice affords is needed, often the lack of stability of the voltage after the lamp causes undesirable side effects, actual oscillation or, at least, falsifies results.

However, there is a way round this. It is to place the lamp in series with the emitter of TR6. Now the lamp is inside the control loop, and any voltage lost across it is made good by the circuit. It does have to be a higher voltage lamp, because, under s/c conditions, the pack attempts to make good the deficiency across the output, and pumps the output of TR6 up to the full value of 15 volts or so.

Sometimes the situation arises where the pack is supplying a unit 'way down the other end of the

# Table of Values

Fig. 5. Circuit of the Stabilised DC Supply

	ig. 5. Circuit of the	Stabinsed DC	Suppry
C1, C2 =	2,500 μF, 12v. DC, Hunts MEF	F2 = MR1.	750 mA, DC fuse
	106T or Daly W3 68/2		Mullard OA210 (many suitable
C3 = C4 =	50 μF, 12v. DC 350 μF, 12v. DC		types for other ratings)
<b>R</b> 1 =	12,000 ohms, \(\frac{1}{4}\)-w.,	ZD1 =	4.7-5.7v. Zener diode, Mullard
R2 =	15 ohms, ¼-w.,		OAZ200 or 201, for V min=6
R3 =	27,000 ohms, ½-w.,	TR1,	volts
R4 =	4,700 ohms, ½-w.,	2, 3, 4 =	Mullard OC84 preferred, but
R5 =	3,900° ohms, ½-w.,		OC81, OC81D, OC78, OC78D,
R6 =	see text		OC72, OC71
VR1 =	5,000 ohms, linear	mp f	suitable
T1 =	track 6.5 Volt 1 Amp.,		As for TR1-4, but OC71 too small
	heater trans- former	<b>TR6</b> ⇒	Mullard OC35, or OC16, 19,
F1 =	250 mA, mains fuse		26, etc.

(Other makers' equivalents or near-equivalents available for TR1-TR6)

garden—a field strength meter, for instance. A volts drop occurs on the cable, undoing all the good work in the unit. There are two answers to this situation: The first is to raise R6 slightly so as to overcompensate the supply for the terminals, but keeping a constant voltage at the load. The other way—the better way, in the writer's opinion—is to break the leads to the control potentiometer at Y, and take its connections to the remote load via separate wires. The main feed cable then comes inside the control loop just as the lamp did earlier, and the volts should remain constant across the remote load. Overcompensation will be exhibited by the local terminals.

These special uses are only two of the ways in which an electronically-controlled power supply can give you the results you could never have obtained, even from an accumulator.

For Readers' Small Advertisements
—see pp. 105-112

# FULL ANODE MODULATION ON THE DX-40U

SIMPLE CONVERSION TO PLATE-AND-SCREEN CONTROL BY EXTERNAL SWITCHING

# J. MAHAN (GM30TF)

QUITE a number of amateurs may have considered the possibility of converting their Heathkit DX-40U to plate-and-screen modulation but, being unwilling to embark on a major internal alteration, have more or less abandoned the idea.

Described here is a method adopted by the author which gives the advantage of alternative plate-and-screen or controlled carrier modulation by the operation of a single switch and—what is most important—leaves the transmitter in its original form internally.

A separate modulator giving about 25 watts of audio is, of course, required, together with its own power supplies; a modulator HT line giving 400v. seems to be ample to plate-and-screen modulate the 6146 PA in the DX-40U.

The modification is to remove the small inspection cover on the rear of the transmitter and, from sheet aluminium, fabricate another to carry a 5-pole double-throw switch which, incidentally, must be capable of standing up to the voltages involved.

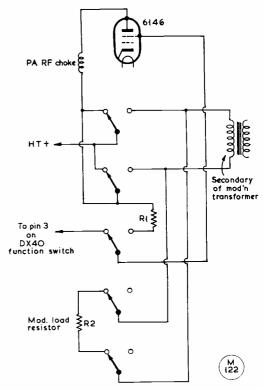
This switch is used to change from controlled carrier to plate-and-screen or vice versa; connections to the switch are as shown in the diagram herewith.

The only alterations to the DX-40U itself are to remove the connection from the cold end of the RF choke feeding the anode of the 6146 and extend another connection to the appropriate tags, as shown in diagram. Next. at pin 3 of the 6146 base, the existing screen feed is removed and extended to the switch and another lead is soldered to the screen pin and back to the switch, as shown. This completes alterations to the transmitter, and it will be seen that no boats are burnt.

# Resistor Values

The value of resistor R1 switched into the screen circuit would be as normal for a 6146 plate-and-screen modulated, and the resistor R2 shunting the secondary of the modulation transformer in controlled-carrier position is merely to prevent high voltages being developed across the secondary of the transformer should power be left on in the modulator when the change-over switch is in the normal-operation position.

To bring the wiring under the chassis to the switch, one of the crystal holders fitted in the space behind the inspection plate can be removed and wires brought



Illustrating the DX-40U modification devised by GM3OTF, for full plate-and-screen modulation of the 6146 PA. The 5-pole c/o switch is mounted on the rear chassis drop of the transmitter, and the merit of the arrangement is that no serious internal disturbance of the DX-40U itself is called for, controlled-carrier operation still being possible. Here, the external control switch is shown in the off-AM phone position. The function switch on the Tx is set to "CW" for AM phone.

up through the hole thus left. A screened two-core cable is taken from the change-over switch to the modulator.

Finally, it is wise not to exceed a loading of 95 mA on the plate current meter when plate-and-screen modulating, so as to keep within the 6146 rating.

# SUSPECTS APPREHENDED

With reference to the note on p.44 of the March issue of Short Wave Magazine, relating to the theft of equipment from K.W. Electronics, we are informed that arrests were made, a committal in custody was ordered by the local magistrates, and the case was to have been heard at the Quarter Sessions in Canterbury on April 2.

# NEW POSTAL-MATCH STYLE CLUB CONTEST

On p.103 of this issue of the *Magazine* appear details of a new sort of contest we have devised for active Clubs with a station of their own on the HF bands. All hon, secretaries and members of Club committees are asked to bring this idea up for discussion and, if they operate a Club station, to send in a score for the first round.

# POCKET FAULT FINDER

TRANSISTOR CIRCUIT TESTER

# J. BALLINGER (G3NAJ)

ONE of the most useful aids to rapid fault finding is the multi-vibrator signal injector, with its rich harmonic output, from audio through to radio frequencies. The writer has, for a number of years, used such a unit based on two SP61 valves, and became fired with the idea of building a transistorised version which would be perfectly safe to use on transistorised apparatus.

The first attempt, built into an aluminium tube (which had held a Christmas cigar!) proved to have so much spare space that it was decided to build another version inside a Drydex "Pentorch." This has proved so popular and effective that it is difficult to keep it in one's own pocket.

With the circuit values specified, harmonics up to 5 mc are produced at good strength, with sufficient power on the fundamental to drive a loudspeaker when connected across the output transformer primary winding.

Other transistors may be used, of course, some producing higher frequency outputs—page 256 of the Mullard *Transistor Reference Manual* gives circuit values for the OC71, OC41 and OC200 transistors. which can be used in this assembly with the same three-volt supply.

### Construction

The case of the Pentorch—a standard Drydex product obtainable at any electrical supply shop or cycle dealer's—requires only one modification, the substitution of a probe for the bulb. With the bulb removed, a 4BA bolt is fed into the plastic nose, and secured with a nut on the outer side. The pocket clip acts as an on/off switch, and this is retained to switch the battery of the multi-vibrator.

The isolating condenser fits snugly into the clips which formerly held the bulb, first forming the connecting wires into small coils and fixing them with a blob of solder to act as contact buttons. If the condenser has no insulating sleeve, a turn or two of tape will be required to insulate the outer case from the clips.

The battery is, unfortunately, of the type with a negative outer case, and must be adapted to contact the spring in the base of the torch with its centre positive pole. The easiest way to do this is to solder a piece of wire approximately  $\frac{3}{8}$  in. long across the brass cap, supporting it with a cardboard washer to prevent the spring from pressing it into contact with the outer case and so shorting the battery.

The formers must now be made, two of "A" and one of "B"—see photograph and Fig. 2. These are cut from any insulating sheet of suitable thickness, and can be roughed-out with side cutters and finished to size with a file. It is advisable at this stage to ensure that the formers are a free fit in the narrowest part of the torch case.

The resistors should now be threaded, one wire of each into each "A" former, pulling the resistor bodies flush to the former faces to form a neat cage. Make sure that the resistors are placed alternately around the cage, and that the emitter holes are in line. The wires at one end are shortened about  $\frac{1}{4}$  in, and bent over into the centre of the disc, being fixed with a blob of solder to form a contact button.


Next, the transistors must be soldered into position. with very short leads. Much has been written about the use of heat shunts when performing this operation, but the writer prefers to rely on the use of quick localised heat from a very hot iron. One of the units as described here is in working order in spite of the fact that the emitter lead fractured flush with the transistor base and was soldered back into position!

The transistors are fixed into position so that the spacing between the transistor body and the resistor stubs is such that the broadest parts of the two transistor bodies do not lie together.

The emitter leads are looped back across the filed notch in the former, and this loop must be strained out a fraction so as to contact the sides of the torch case very lightly, to make the positive connection.

The condensers are assembled into the former "B." The connecting wires are looped into a ring and blobbed with solder to form yet another contact button—see Fig. 2.

The battery is fed case uppermost into the pentorch, followed by the multi-vibrator assembly (the end formed by the resistor cage first). When the cap is screwed on, the isolating capacitor C3 should lightly compress the torch spring—if not a shorter or longer isolating condenser can be fitted to compensate. The spring will take up errors of  $\frac{3}{8}$  in. or so, so no difficulty should be experienced; as a guide, the multi-vibrator assembly should be approximately the same overall length as the battery.



The transistorised pen-torch pocket tester devised and described by G3NAJ; from this photograph, and the accompanying exploded view, the general construction and assembly can be followed. The text explains some uses to which a tester of this kind can be put.

# Using the Fault Finder

The constructor will discover many uses for this little instrument. The following examples will show the principle involved:

Dead superhet receiver: Touch the grid of the output valve with the probe; an audio signal will be heard from the speaker if all is in order. If not, check HT and heater; if these are OK, the fault must lie in the output valve or the associated components. To check speaker and o/p transformer, switch off set and apply tester output across the primary. If o/p stage is in order, proceed to apply the probe to the grids of the remaining valves, working from the AF amplifier back to the front end of the receiver. As the receiver is faulty, somewhere along the line there will be no response from the speaker, and the fault will lie between the last stage at which a obtained response was the "dead" grid. Now apply the probe to the anode of the

valve; if a response is obtained, the fault is in the valve itself or its associated components; if not, then the coupling between that valve and the following one should be investigated.

Transistor Receivers: Fault-trace exactly as before,

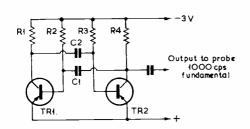
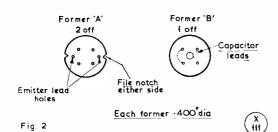


Fig. 1



At Fig. 1 is the circuit of the 1000-cycle oscillator, which is inherently rich in harmonics—see text. At Fig. 2 is the detail for preparing the mounting formers. Values are: Cl. C2, C3, 01 µF, miniature type; Rl, R4, IK; R2, R3, 22K; TR1, TR2, BTH 3-volt "greenspot"; Drydex pen-torch; 1½-volt battery, Ever-Ready type D22. (Note that the output capacity in Fig. 1 should be marked C3.)



This view of the pen-torch tester in its component parts shows the assembly on the formers sketched with the circuit diagram. It should be noted that in this photograph the battery is shown wrong way round—it should be negative (case) end to resistor contact button.

using the base connections instead of the grids, and the collectors instead of the anodes. Care must be taken in this case to differentiate between the clear response obtained during the application of the probe to the transistors and the faint note which will be apparent whenever any part of the receiver is touched. This should not be a problem, but earthing the probe case to the chassis would eliminate the effect if thought worth while.

Tape Recorder fails to record: Insert plug in appropriate socket (the input may be grounded when the plug is withdrawn), switch controls to "record" and apply probe to input. If record-level indicator shows a response, microphone or lead is at fault. If there is no response, remove recorder from case, switch on and replace plug, then follow the input from the plug and around the circuit, applying the probe at each joint. When a response is obtained, the fault obviously lies between the last two points checked.

# CHAIRMAN, NATIONAL JOINT COUNCIL, CIVIL AIR TRANSPORT

Mr. G. R. Scott-Farnie, C.B.E. (G5FI), Managing Director of International Aeradio Limited, has been appointed Chairman of the National Joint Council for Civil Air Transport for the coming year. Mr. Scott-Farnie has, for the past year, been Chairman of the employers' side and also vice-chairman of the Council.

International Aeradio Limited installs, operates and maintains aeronautical telecommunications, navigational aids, and air traffic control services at numerous airports along the world's air routes and is closely linked to the air transport industry.

# MOBILE RALLY PROGRAMME

The up-to-date list of Mobile Rally events published here shows that there is quite a good selection of fixtures, fairly well dispersed in date and location—though clashes are always unfortunate.

Starting the 1962 season is the ever-popular Trentham Gardens affair, known as the North Midlands Mobile Rally and organised by the Midlands Amateur Radio Society in co-operation with the Stoke-on-Trent Amateur Radio Society; first-class programme has been arranged. including an exhibition, closed-circuit ATV, prize draw, separate parking sections (and, of course, talk-in) for LF and VHF band mobiles, ample general parking space, good catering facilities, and uncrowded cover in the event of wet weather. The date is April 29, opening from 10.0 a.m., and for those who have not been there before, the site is off the A.34, between Stone and Newcastle-under-Lyme, Staffs., and there is a small admission charge.

Following is the full Mobile Rally fixture list, as at present notified:

April 29: North Midlands Mobile Rally, Trentham Gardens.

May 6: Thanet Radio Society Third Annual Mobile Rally, at Cliffsend, Ramsgate, on cliff-top overlooking Pegwell Bay (A.256). Described as "an ideal spot for a family outing to the sea." Talk-in will be by G3DOE/A on Top Band, and by G3BAC/A on two metres. Further information from: R. A. Bastow, G3BAC, 31 Canterbury Road East, Ramsgate, Kent.

May 20: Hunstanton bucket-and-spade Rally and mobile D/F contest.

June 17: West of England Mobile Rally at Longleat, nr. Frome, Wilts. Competitions and talk-in on LF/VHF.

June 24: Mobile Rally at U.S. Air Base, Barford St. John, Oxon., organised by Amateur Radio Mobile Society.



"... A little less capacity, perhaps, moddom ..."

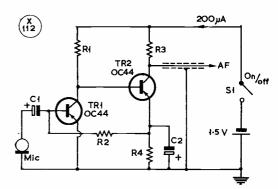


Fig. 1. Circuit of the transistor speech amplifier used by G3OYX for his mobile Tx described in the March "Short Wave Magazine"—see note below, with values.

June 24: Yorkshire Coast Mobile Rally, Spa Royal Hall, Bridlington, East Yorkshire (new event organised by Bridlington and District Radio Society).

July 8: North-Eastern Mobile Rally at Bents Park Recreation Ground, South Shields (S.S. & District A.R.C.).

July 14: Southern Counties Mobile Rally, on Southampton Common. (Note that this is a Saturday.)

July 15: Harlow Mobile Rally, Harlow New Town.July 15: Mobile Rally organised by Chiltern Amateur Radio Club at West Wycombe Estate, near High Wycombe, Bucks.

August 29: Annual Rally, Derby & District Amateur Radio Society, Rykneld Schools, Derby.

September 16: Annual Lincoln Hamfest and Mobile Rally, organised by Lincoln Short Wave Club.

This makes it a total of a dozen rallies scheduled so far for this season. As there are probably a few more being organised, we should like to have the dates as soon as possible for publication in this space, deadline for May being April 13.

## Transistorised Speech Amplifier

On p.18 of our March issue was shown the circuit of a transistor-cum-valve Top Band transmitter, capable of radiating a well-modulated 10w. carrier. In his article, G3OYX suggested two possible microphone connections — either moving coil through a transistor amplifier, or carbon type direct.

In Fig. 1 above is the circuit of the little transistor job. which could be built into a small torch case (complete with microphone) and gives a gain of about 46 dB. The transistors TR1, TR2 are both OC44; C1, C2 are 8  $\mu$ F; R1 is 12K; R2, 68K; R3, 6.8K; and R4, 3.9K. The battery is a 1½-volt cell, load 200  $\mu$ A, and the point marked AF connects to "mic." in the circuit on p.18, March.

The carbon microphone connection, shown at Fig. 2, is a very simple one; the 2:1 step-up transformer T can be a transistor interstage type and the resistor R 100-150 ohms as a wirewound potentio-

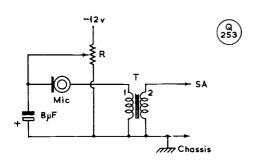


Fig. 2. Connection for a carbon microphone into the speech amplifier section of the G3OYX/M transistorised Top Band transmitter — see text and p. 18 March.

meter, for setting the correct polarising voltage and acting as a gain control. In this arrangement, the point SA goes direct to the "mic" connection in the original circuit.

### What About Ten?

Even if most people start up, and appear to continue, on Top Band for their mobile experience, there is no reason why other bands should not be tried—not so much 80 or 40m., because of the QRM level. nor 20 and 15m., because of the difficulty there would usually be in getting U.K. contacts. The next band up is 10 metres, and is just about ideal for short-haul contacts under normal conditions, with world-wide DX possible when 28 mc opens. The great attraction of Ten for /M working is that the perfect aerial condition can be easily contrived—a \frac{1}{2}-wave ground plane. This is given by no more than an 8 ft. dural rod fitted through insulation to the rear bumper, and fed by coax at the junction.

Under good propagation conditions on ten metres (admittedly not very frequent just at present) extraordinary DX has been worked with  $\frac{1}{4}$ -wave rods.

Of course, two metres also offers a very fruitful field for mobile operation, and there is excellent commercial equipment available for the purpose; indeed, after 160 metres, the band most populated by mobiles is two metres.

# ANOTHER MAN'S NIGHT OUT

Inspired (if that is the right word) by the G3LSD picture on p.663 of the February issue of Short Wave Magazine, G3TR sent us the photograph herewith. He is careful to explain that he does not always come on the air in full evening dress; the occasion in view was the start of the CQ 160-metre World Wide DX Contest, at 0200 GMT on February 24, when G3TR and his XYL had just got home from an energetic session of competitive ball-room dancing. Anyway, that's his story, and here's the picture to prove it. G3TR is operated by John Critchley Graham, at The Willows, Church Road, Lowfield Heath, Crawley, Sussex, and he is a well-known and very active member of the Crawley Amateur Radio Club.

# PRICE OF CERAMIC TRANSFILTERS

With reference to the article "Ceramic Transfilters in Transistor Circuits," in the November, 1961, issue of Short Wave Magazine, we are informed that the price of single items in the TF-series is 22s. 6d. each, and of the TO-series, 27s. 6d. Full details can be obtained from: The Brush Crystal Co., Ltd., Hyde, Southampton.

# HEATHKIT CREDIT TERMS

All Heathkit gear as advertised can be obtained on the basis of a short term credit sale agreement or deferred payment plan, of which some examples are as follows: Mohican Receiver, deposit £7 18s., with nine monthly payments of £3 13s., making a total of £40 15s. against the cash price of £38 15s.; the DX-100U Transmitter works out at £17 3s. down, £7 12s, monthly, a total of £85 11s, against £81 10s. cash; the Oscilloscope, 5-in., is £7 4s. down and £3 10s, monthly, total £38 14s., cash price £36 10s. The limit of credit is nine months, and charges include free delivery in the U.K. Heathkit gear is designed and intended for the home-constructor, who can build first-class equipment at a very reasonable cost. Full details can be obtained on application to: Daystrom, Ltd., Dept. SW4, Gloucester. Ask for the new catalogue and price list.

# USKA — CHANGE OF ADDRESS

Every now and again, the Secretary of U.S.K.A. (the Swiss amateur organisation) changes, and when this happens he takes not only the office, but also the HB QSL bureau, with him. It is now HB9NL, Buron/LU, Switzerland, and that is quite sufficient.



G3TR assures us that he's not always dressed like this when working the DX shown by those very nice cards.

# COMMENTARY

G3PBO

# L. H. THOMAS, M.B.E. (G6QB)

ALL bands have been giving a good account of themselves during the past month, and the general level of conditions has been far higher than most of us dared to hope. The sunspot cycle may be declining, but there is, as yet, little or no sign of depression among the DX-chasers. Ten comes to life fairly frequently, even to the extent of East-West openings; Fifteen is still in many ways the best DX band of all (for those who like a little peace and quiet now and then); Twenty is hopping with all sorts of things for about sixteen hours a day.

Then, on what we lump together as "LF Bands," we have an apparently inexhaustible supply of DX on Forty and Eighty—if you can hear it!-and Top Band has sprung more surprises acquired more of an international flavour this year than it has ever done before.

What more could anyone ask for? Well, plenty . . . and first of all a filtering out of all the weirdies that clutter up our bands without (apparently) serving any useful purpose to anyone. Disembodied bits of jammers float about Twenty (Fifteen is much clearer of them these days); pirate broadcasters and their parasites (the jammers again) make a mess of the pathetic little slice that is left of Forty; jingle-bells and creepy-crawlies beset Eighty to such a degree that one really has to search for amateur signals in among them; and Top Band has its problems, too-such as keeping out of the way of the coastal stations that pop up at every 7 kc throughout the band; dodging the over-modulated fish-fone; and

# CALLS HEARD, WORKED and QSL'd

reading some of the incredibly weak DX signals that compete with the incredibly noisy stuff in the foreground.

With all these natural hazards (or are they unnatural?) most amateur operators seem to be able to cope, and even to remain reasonably cheerful. Let us not add to them by introducing clottery of our own to make things more difficult. In particular, we are thinking of the fatuous display of inept operating that showed up on One-Sixty during the CO Worldwide Contest. The W's and VE's were coming through well. but for some strange reason a whole rash of G's appeared, calling them on their own frequencies. Of course, they had no success. but most of the regulars, who know the ropes by now, packed it in and went off to bed in disgust.

On all bands one notices, more and more, how bad the standard of listening has become. One hears a G station in the middle of a QSO with a nice piece of DX. and up comes another G, right on the DX, calling CQ DX himself. This means that he will probably not work the DX station, or even

hear him; and, in addition to ruining a perfectly good QSO, he has merely wasted his own time and effort in putting out a perfectly pointless call - wrong frequency, wrong time.

So-an appeal for more listening and less calling . . . not on behalf of someone or other who wants to work DX. but for the benefit of everyone, most of all those who waste their own efforts. We could do with a lot less "CQ DX" and a lot more listening, culminating in a successful call to a DX station who has probably been putting out fruitless calls himself.

With that little grouse out of the way, on to the activity reports, more numerous than ever this month . . .

# DX-Peditions — Future

The following are currently in the news: -Baja Nuevo and Serrana HKØAA should be on for five days, starting April 27, and KS4BF around May 3; this one will be operated by a bunch of W's, with HK1QQ and the HK gang, and promises to be really well organised.

Aldabra Islands: The W4BPD expedition will be leaving the States during March and making first for the Seychelles (VQ9). The VQ7 operation, from the Aldabras, should last for fourteen days at the latter end of April; QSL's to W4ECI. St. Pierre: An FP8 (call letters not yet known) should appear during the first week in May, operated by K7AEJ.

Gilbert & Ellice Islands: Mike of G3JFF will be returning to VR1M in April. in fact he hoped to open on April 1; he will not be doing another trip to YJ1MA. Tahiti: Danny Weil has been operating FO8AN from Tahiti, since moving across from the Marquesas (the latter were not recognised by ARRL for DXCC credit). His next stop is planned to be either Flint or Vostok Island -600 miles N. by W. of Tahiti. under British administration, with U.S. claim. They might count . . . and from these islands a trip may be made to Starbuck or Malden Island, roughly halfway between the previous two and Christmas Island (they all come in the group known as the Line Islands—and it you have a good atlas you will find plenty more!)

# DX-Peditions - Past

Angus of 5N2AMS did indeed manage his Gabon trip, whence he made over 500 contacts signing 5N2AMS/TR8... VP2VI put the British Virgin Is. on the air (activated by VP9's and W2YTH)... VP5BP did the same for the Cayman Is., with VE3CJ in the operating position.

VP1JH (British Honduras) and KV4CM (U.S. Virgin Is.) were two more successful Caribbean sorties during March; the latter may still be on when you read this.

Several new ones (not expeditions) have cropped up and may or may not be there permanently. Among them we list YA1AN, said to have started up recently; FB8WW (Crozet), who is very elusive; and EP2BK, who did much good work from Iran on all bands including One-Sixty, but is probably QRT by now.

Reg Tibbetts of W6ITH is now really well installed in his home on St. Martin Is., whence he signs FS7RT, mostly on SSB. He says he uses the highest frequency band that happens to be open at the time; he is the first and only station in FS7-land, and also runs (occasionally) PJ2MC from the Dutch half. Sint Maarten. PJ2ME also operates from there, but CW only. The other outlet for Reg is Anguilla. where he signs VPØRT. This call has been gueried from time to time, but he explains that when he obtained operating permission he suggested that a more exclusive call than a VP2 would be a nice thing, and the Governor duly gave permission for the VPØ prefix -- on to which Reg tagged his initials.

### New Prefixes

The following Central African countries have been allotted new or changed prefixes since the List of Countries was published in our January issue. and these amendments should be made, if you wish to keep your list strictly up to date:

Cameroons
(listed as FE8) — TJ
Dahomey
(listed as TD8)—TY2
Upper Volta
(listed as TV8)—XT2
Togo (not listed) — 5V

Though our list was correct at the time of preparing for publication, there are constant amendments, and there will be more yet.

## DX Gossip

VK3AHO has permission to go to FW8 during May and June, but hasn't yet got a licence . . . MP4TAO operates MP4QBA from Qatar, and will be on SSB as soon as his KWM-2 arrives . . . AC4NC was worked or heard by several W's during February and March; no confirmation yet . . . UB5FG plans a three-week stay in each of these districts: UM8, UI8, UH8 and UJ8.

TL8AB closed down in February, but TL8AE is still there, though not very active. TL8AC will be back later in the year... Gus Browning, W4BPD, has been allotted the call VK2SI and has permission to operate from Cocos, VK9. Christmas Island turned out to be impossible and there is

" not much hope" for Willis Island

TA2BK is said to be the only licensed amateur in Turkey; he is now on one year's military service and inactive, but hopes to be on with QRO when he returns . . . ZS6PC was due to be signing /ZS8 during March . . . VR4CV is on and operates during 0700-1000 GMT daily.

VU2NR's proposed expedition to AC3 and AC5 was finally killed off by a letter from New Delhi saying "no go"... so it seems there will be no hope for W4BPD in those parts.

### Ten Metres

The 28 mc band has opened up far more frequently than one would have expected, from the predictions. The path from the U.K. to Africa has been extremely good at times. Reports from the States show the same state of affairs—the W's have been working not only South Americans, but also many African countries and even New Zealand.

# L F BANDS TABLE, (Countries Worked)

(Countries Worker)			
Station	1.8 mc	3.5 mc	7 mc
G3FPQ	23	100	137
G3IGW	23	51	97
G2YS	20	75	94
G3NFV	16	25	27
GW3CBY	15	35	52
G2DC	12	101	142
G3NYQ	11	28	31
G3NNO	10	23	24
G4JA	10	43	58
G3FXB	9	78	152
G3JWZ	9	52	62
G2BLA	9	39	73
G3NYA	9	26	32
G3IDG	9	16	22
G3DRN	9	13	42
G3NPB	9	8	21
G3HZL	8	44	81
G3PEK	8	19	30
G3PDM	8	10	23
G30QK	7	5	23
G2DHV	5	25	35

This Table derives from Countries Worked. To become 5-Band Table — see p.84. G3NOF (Yeovil) says that the W's are often very strong around 1700 GMT, mostly from the 4th and 5th districts. Apart from these areas, he worked VP6PV and PZ1BN (both AM). G3NWT raised ZD6RM and ZS6XP.

G2FUU (Waltham Abbey) found much the same, including CX2DT and YV3BW worked. But the best list of stuff comes from an SWL . . . Ian Stewart (New Barnet) offers the following, and the times should help you: CR6CA (1155), CR6BY (1635), CX2CO (1725), HC4CD (1645), KG4AO (1735), KP4BCA (1645), KZ5AQ (1722), VP6PV (1648), XE1CT (1735), ZC4SS (1345), ZD6HK (1015), W's (1600-1800) and ZS's (0930 and 1630). All these were on AM; VQ2AT was heard on SSB at 1400.

# Fifteen Metres

For those who would just as soon have a good ragchew with some W's as chase the rare DX through thick and thin (mostly thick!) there is no doubt that 21 mc is the best band. The W's reach fantastic strengths during the afternoons and early evenings; sometimes the West Coast is there in force. SSB on 21 mc has increased enormously, and the strengths are usually higher than on 14 mc.

G3NWT (Sandiacre) remarks that VS4RS has had a fabulous signal at times and has been working G's "by the shoal." G3NWT raised him, as well as CR6BX, 5H3PBD, ZD6RM and 6HK, VQ4GT. 5N2JKO and a bunch of ZS's; but he has had "a sea of troubles" with the rig, in addition to gale damage to his Quad. Finally, he mentions that ZS9G and ZS4PB/9 have both been active on the band.

G2FUU sends a long list of AM QSO's, from which we select EP2BK and 2AR, 5H3PBD, 5N2FEL, and 2DMS, H18JMS, TN8AD, YN6HH, HK3LX and 3AAU, OX3KM, YS1JM, VP2LS, HC2BC, CO8RA, ZE, ZL, ZS and such. 5N2FEL was worked seven times in fourteen days.

G3NOF lists HC2RM, PJ3AD, PZ1BN, TT8AL, VP4LG and 9DL, XE1JP, ZL's, 5N2AMS, 2NFS, and 9G1CC—all AM; on

February 26 he found the band open to South America until midnight.

G2DC (Ringwood) thinks that really good Spring conditions are in the offing, and has worked W's and VE's as late as 2200 already. No new ones, but the best contacts (on CW) were CE3RG, CR4AD, VP3MC, 4LG, 8GQ, 9BO, VS1FE, VS9OC (Masireh Is.), VS9MB, VU2XN, 5H3HD and 3HZ, 6W8BQ, VK2-7, ZL1-4, W1-Ø and VE1-8.

G3LPS (Blackburn), also on CW, raised 6W8DF, VS9AAC and 9MB, 5N2LKZ, 2RSB and 2JKO, 5H3HZ, VP8GQ. VO8BM. KZ5TD and VQ4's. G3JOC (Norwich) worked both CW and AM on 15 metres; the former brought him HK1QQ, JZ2CMD, 8AMF and ØSU, MP4BBE, PY2BQL and VS9AAC. The AM 8AMF list includes several JA's, HK1ZU, KR6MF, MP4's, PZ1BE, SV1AT. UL7AW, VS1KF, VS4RS, VU2BK, ZE's, ZL's, VS9ARC. ZS's, 5H3PBD, 5N2FEL and 2JKO, 9M2AD and 9U5PD. His operating times for netting this lot were 0730-0830, and 1330-1415 GMT.

# Twenty Metres

It still seems that most AM work is on Fifteen; much of the phone DX reported on Twenty is on SSB, and there's no shortage of it. Starting with that mode, then, we have MP4BBW's list, from which we select FK8AC, OA4DI

and 4EA. CX2AX, HC1FG. KX6AE, K3CJM/KG6. WG6AKU, VQ1DR, 9M2CR, 9Q5AF, HV1CN, DU1GF, VP2DA, XW8AS, K6CQV/KS6, VK3AHJ/9, KC4USR, TU2AK, HS1W, VK9BM, HH2P, AP2AD, CR9AH, OA4J, VP1WS, VP2GAC, and ZS6PC/ZS8. Ian comments: " No early morning operations this month; in other words, all of the above DX is possible from Europe during the day." (One would like to think that it was! latitude makes some difference?)

G3PEK (Stockport) raised ZL2UW, who was on SSB, by calling him on CW with 10 watts; this cheered him up somewhat... G3NOF, on AM, collected EA8DM, UA2KAA, ZE, ZS and 5T5AD. SSB fetched in CR7CI, CX2CO, HH2P, VE4XO, VP1WS and 2GAC, XW8AS, YV5BC, ZE, ZS, 5H3GC and 9G1CY.

GM3JDR (Sutherland) has just completed one year's operation on SSB, to the tune of 175 countries in 38 Zones (19 and 23 missing). This month's bag included CN8's, CR7, EP2AT, HH2P, HS1X, KL7, KR6, LA1LG/P, MP4TAO, PJ2AA, PZ1BJ, SM5ZS/ZC6. TU2AK, VK, VP1WS, VP2AB. VU2NR, XW8AS, ZE. ZS. ZS6PC/ZS8, 5H3HH, 9M2FX and 2GA. He has just built a new receiver - hitherto all the good work has been on a "barelymodified " HRO.

Back to CW, with a list from G3LPS: KH6BLX, 6W8DD,



"... tell him he's solid copy . . ."

EL4YL, VP8GQ, K2BBY/KL7, 6W8DF, 5 R 8 A G, HK7BE, VP6RG and 7NQ, ZD9AD, VK6RU, VR2EA, 5H3HZ and 5N2JKO. ZD9AD, who popped up on 14090 kc, said he was "part of the expedition to Tristan da Cunha."

G2DC, also swinging the key, collected CO3NR, JA's, VP3MC, VP5MJ, VP6RJ, VP8GQ, VR2EA, VU2MI, all districts W, VE, VK and ZL, UM8, UAØ and 5H3GC.

# Forty Metres

We will skip all the usual remarks about the state of the band, QRM-wise . . . everyone knows what it's like by now. Suffice it to say that some marvellous DX is around at the most unexpected times.

On CW, G3LPS contacted YV5BLA, KP4DJ, VP9BO, PY7TJ, VP8AI and 8GQ, 5N2LKZ, VK's, ZL's, ZBI and ZC4. G3PEK wasn't able to work them because of QRP, but he was amazed at the South Americans he heard at 0300 one Sunday morning—CX6CB, CE, LU, YV and innumerable PY's, with no W's coming through at all.


G2DC lost the top two feet of his ground-plane, and had to make it up at the bottom end; but he managed to raise VS4RS for a new one, and others included MP4BBE, VP8GQ, VE1-3, W's, VK's, ZL's, 5N2JKO and 2LKZ.

SWL Bethune (East Barnet) covered the band on SSB and logged VP1WS (0815), OA4NO (0610), ZL1AIX (0730), ZS1JA (2120), VE7YY (0540) and many VK's, with VK3HG at 0840 the strongest (S8). CW loggings were VE8RX, 5N2JKO and JA3AIS.

### Eighty Metres

This is turning out to be an incredible band, especially on SSB. and much of the DX takes place relatively early in the evening. Many of those known to be working it regularly have not written in—they look on it as quite commonplace these days! But even they were surprised when VK3BM broke through one evening on 3795 kc SSB, around 2000 GMT.

A recent recruit to Eighty SSB was MP4BBW, and although his



ZC4TX is the club station of the boys at Episkopi, Cyprus, where they run a Minimitter on 10-15-20-40 metres, with a variety of dipoles. About 130 countries have been worked, mainly on CW, since the Club was established in June, 1961. On the left is ZC4TX, and his backer-up is GM3OXK.

aerial consisted of the two-metre beam with the bottom end of the coax shorted, he worked G's, F's, DL, UB5, LA, SM, PA, GI, OZ and the like—to say nothing of VK3BM, 3AHO, 5A3TQ, EP2AT, 4X4's. OY7ML and many other nice ones. He had a frustrating morning calling, but not working VE1CN, YV5AGD and YV5AEC—all S6. When he gets a good aerial . . . !

G2DC holds up the CW end and comments that the chief difficulty is "finding a hole." However, he must have found one, as he worked all W districts except the 7th, VE1-3, VO and UM8KAA.

The SWL's are playing their part on this band, too. selected as being of special interest are as follows: Graham Knight (Aberdeen) heard a four-continent QSO (0740-0810) between XE1CV. VE3BWY, ZL's and G3DO, and one evening there was another good multi-way with SVØWT, CN8FU, VE3BQL/SU, 3V8CA and G's. All this, of course, on SSB. SWL Knight sends a terrific list of VE's heard (the best was VE7ZM. logged at 0820), to say nothing of W's and ZL's. Other outstanding DX for Eighty SSB was HC1AGI, HK4EB. KP4AWH. TG9AD. VP9DL, PZ1AX and UL7JA.

Richard Limebear (London, N.21) logged ZK1BS, KZ5LC, OX3AI, VE7XM and VP1WS; and David Hayes (London, N.3) collected MP4BBW, ZL4OD, ZL1AIX, 5H3GC, EP2AT and a

lot of the more usual stuff (all this on a 15-foot wire and an RME-70 "not in good shape").

# Top Band DX — Wonderful!

Extreme compression is the order of the day here, since the Top-Band mail is equal in volume to that for all the other bands together! The wonderful DX conditions and the CQ Worldwide Contest are responsible for this.

First, the Contest (February 24-25). Conditions were excellent and some high scores were put up, but, as already mentioned, there was some dreadful clottery in the early morning of the 25th, when the W's were coming in well, and many G stations just turned it in. Highest score heard of comes from K8HBR (152 QSO's, score 12,792). VE2AYY made the same number of contacts and scored 11,760.

G3CHN (Kingsbridge) made about 6800 points, working W, VE, VO, EL4A, UB5WF, HB9T and ZC4PB. G3OLN worked eight countries and scored 3280; G31GW worked fourteen countries but doesn't mention a figure. GM3PBA heard sixteen countries. G3PDM (Durham) worked six countries for a score of 1100.

G5JU (Birmingham) reported that "absolute bedlam" prevented him from making a single W contact; despite this, he knocked up 140 QSO's and scored 4188. G3PU (Weymouth) heard VO1FB, WØVEH / VP9, HR3HH and FP8BX, but couldn't work a single W (same reason!)

VO1FB says he did very well, starting at midnight with a VE, then raising GW3JI (0055), G6BO and on to FP8BX, WØVEH/VP9, EI9J and G's, GD's, GI's, GM's with W's and VE's filling the gaps in between. But his biggest surprise was the emergence of EP2BK at 2200 on February 24, followed by UB5WF. Next day a violent blizzard and 100 m.p.h. winds removed his mast! (He will operate from FP8BD again in September, then back to G-land and G3LMD.)

So much for the Contest. Other DX results on 160m. are equally good, with, first, the news that SWL Richard Limebear (London, N.21) heard ZL3RB working HC1AGI at 0720 on February 28. And G3PPU (Basingstoke) reports that on March 10 he heard HB9T call CQ and then reply to ZL3RB, to whom he gave a 229 report. ZL3RB is, of course, well known as a Top Band DX'er from his record-breaking QSO's with G6GM and G6CJ in earlier 160-metre DX seasons.

W1BB's bulletins show that many new stations have come up on the band, such as VP2VL, SVØWZ, EP2BK, FP8BX, VO1's, VP9's, OX3CB, VE3BQL/SU, VP8GQ and HC1AGI. Stew adds that ZL1AH is now known to be very interested. From his news, also, it appears that February 25 was the best opening of the season. From our own 'chasers come the following snippets . . .

GM3PBA: Identified XE2A calling WØNWX, during Contest ... G31GW: Between February 10 and 25 worked ZC4PB. VE3BQL/SU, VE1ZZ, VO1FB 1DX, EP2BK, FP8BX, UB5WF, VEIJX, W1FRR and 1PPN . . . G300T: Worked FP8BX, VO1FB, UB5WF, EP2BK, VEIJX, WIBB and IPPN . . Heard, among others, HR3HH, WØVEH/VP9, VP8GO and a massive list of W's . . . G3PEK: Worked VE1ZZ, UB5WF, W1PPN. Heard EL4A.

G3ORD: Worked OX3CB (February 18, 0340) . . . G3OIT: Worked VE1ZZ, W1PPN and 2FYT, CN8PZ, and heard HC1AGI, UB5WF, HR3HH and VP8GQ . . . G3FPQ: Worked

EP2BK and EL4A on CW, and had SSB to AM contacts with VE3BQL/SU and W1PPN . . . G3PU: Worked W1BB, 1PPN, 2EQS, 2FYT, 2GGL, 2IU, 2UWD, 8GJY, K8HBR/8, W8NSF, 8WQV, VE2AYY, VE3ABG—all March 4.

G5JU: Worked VE1ZZ, FP8BX, VO1FB and VE1JX...
G3ORH: Worked UB5WF and ZC4PB (February 25, 0300)...
SWL Limebear: Logged ZL3RB, HC1AGI, VE3BQL/SU, UB5WF, UO5AA and numerous W/VE stations.

# Top Band — Normal Usage

After all that DX, the normal goings-on seem a bit tame! However. a few points are worth comment. G3PDH is 2nd R/O in the M.V. British Sportsman, and gets about a bit. From Oslo he heard G3PDM, 3OIT, 3KVG, 3DHE, 3PKC, 3IGW, 3KP, GW3MOP. GI6TK and UA3AWD; Gibraltar he logged EP2BK (2335 on February 24); north of Algiers he heard G5LP calling CQ at 1550 (note the time) as well as several OK's calling and working G's. He promises a report from the Persian Gulf in due course.

GM3KLA (Haroldswick) is right at the northern end of the Shetlands and is very good DX for most G's. From London he is almost exactly the same distance as Prague (650 miles)! He is on several nights a week, 2230 onwards.

Expeditions: The Simon Langton Boys' School, Canterbury, will be hiking with a portable in Caernarvonshire over Easter, the gear being split up between the party and including 250 feet of wire. Look for them signing GW3OSL/A, April 12-17, 2000-2200 GMT. They would like a few QSO's "in return for humping the gear over some of the roughest terrain in the U.K."

G3LIG (Canterbury) and G3FUN (Faversham) will be operating from Golspie (Sutherland) from April 24 until May 1. All bands, CW, but Top Band every night at 2000-2300.

Other news in brief: G6QN of short aerial fame (score 98/98) is starting again, "just for fun"...

GM3NHQ says that five, including himself, are active on 160m. from Clackmannan . . . G3NNF has worked 31 counties on SSB and is setting himself the goal of an SSB WABC.

G3OXI heard OK1ADX calling a DM, but didn't hear whether he raised him (a G sat on the frequency!) G3OXI's log shows 600 QSO's on Top Band, excluding contests.

# The Overseas Mail

VK3SR is ex-G6KP (of London, S.E., and a pre-war operator of very long standing). He should be on the air by now and hopes to meet old U.K. friends. VK6AJ (Perth) finds conditions improving there-he worked his first W's for many months, and they said he was their first VK for many months, too. He remarks that at certain times of the year the 14 mc band is choked with W's, and it's morning with them, most of them getting ready to rush off to work. They all want a contact, but there are always some who prattle on about weather, family, ailments, ambitions and the lot . . . so VK6AJ would like to see a semiofficial Q signal meaning "I want to give rubber-stamp QSO's for the time being." He thinks it is selfish to ragchew when there are

# TOP BAND LADDER

From January 1, 1962
(G30-- and G3P-- stations only)

(Goo- una Gor stations only)				
Station	Counties	Countries		
G3PDM	53	6		
G3PGN	52	10		
G3PLQ	50	7		
GM3PBA	49	8		
G3OLN G3PEK G3PPP	47 47 47	8 8 5		
G3OXI	45	6		
G3ORH	44	10		
G3OQT	39	14		
G3PRM	37	7		
GW3PHH	32	7		
G3PPU	31	6		
<b>G3PHO</b>	30	8		
G3PJD	18	3		
G3OHL	15	2		

New Claims for this Table may be made at any time. Confirmations not required.

obviously many others waiting on the frequency; but on the only occasion when he was rude, the other station apologised so nicely that he "felt a perfect crumb" and will never do it again! How about "QKS" (for "keep short") and its companion "QKO" (meaning "please keep off"—for unwanted breakers)?

5A5TY (R.A.F. Idris) has been operating from Tripoli for a month or so, and hopes to be on Top Band with AM and SSB one day. On all other bands he will be mainly SSB. He says that 5A5TR (ex-YA1IW) has returned to the States, but may show up from HK-land. No QSL cards yet at 5A5TY, but as soon as they arrive he will get busy.

Whyte of VE3BWY (Ham Toronto) comments that manners seem to be breaking down on the bands, as tempers wax hotter. Comments of "shut up," "lid," "nut" and so on appear when there is a pile-up, and we are approaching jungle warfare! But Ham, with his second op. Bob, has been on 3795 kc SSB working Europe, with some fine QSO's. including one with G5ZT/M and another with F7BD/M, both in motion. VE3BWY now has a "summer location" whence he will be signing VE3EWY later in the year.

# Top People

The current DXCC list shows that KV4AA is now the Top Person, with 318 countries worked and confirmed! Bracketed second, with 317, are W3JNN, 2AGW, 8JIN, 4DQH, 3GHD, 2HUQ and PY2CK. The latter has the same score on Phone Only, which puts him at the top of that list. Highest-scoring G's in the list (Phone and CW) are G4CP (310) and G2PL (309). Other high scorers outside the U.S.A. are CE3AG (312), LU6DJX (310). 4X4DK (309), CX2CO (309) and ZL1HY (308). Anyone below 308 does not even qualify for the Roll of Honour these days!

# **Population**

From the latest Call Book (Winter 1961/62) we gather that the FCC have issued 11,245 new U.S. licences since the autumn

edition was published; the corresponding increase in the rest of the world amounts to 2,371. And the present amateur population of the U.S.A. is 237,000, with "over 100,000" spread over the remainder of the Globe. Here is a possible explanation for the congestion on certain bands, at certain times . . . !

# Our Heading Photograph (p.78)

Since July 1961, when he was licensed, G3PBO (R. F. Collins, 15 Rochdale Road, London, E.17) has made about 700 QSO's, on all bands 10-160m., CW and AM phone. The Tx is a 100w. job, consisting of a Geloso VFO driving a TT21 PA, modulated by a pair of KT88's. For Top Band the transmitter is a separate 807-PA outfit, with its own modulator and built-in power supplies. The station Rx is an HRO with miniaturised front-end, and B/S coil packs. Aerials include ZL Special. a 10m, dipole, and a 135 ft. wire fed through an ATU. Much constructional work is in hand and the station is well equipped with test gear, tools and bench facilities.

# Miscellany

G6TC (Wolverhampton) is back with us after a long absence, and now operates CW and AM (he was previously a CW man entirely). He is even on Top Band again after 13 years' absence; he thinks that conditions are similar to those of 1950-51, and that we probably have two years to go before we reach the lowest point of the cycle.

G3LCK (Canterbury) writes that he helps to run G3OSL at Simon Langton Boys' School in the same city, whence they have plenty of fun, mostly on 14 mc and infrequently on 7 and 3.5 mc.

GM3IAA (Inverness) sends a long letter dealing with both his present and past activities. He has been going through his log for VS2AA (1946)—unfortunately, his VS1AA and VS2AF logs were lost during the war—and he agrees entirely with last month's Editorial on the subject of *Records*. Some of the old calls worked make one's mouth water. Nowadays he wonders why it is so difficult for GM's



When Mal Geddes, ZE3JO, Box 2462, Salisbury, Southern Rhodesia, sent us this, his comment was simply: "It proves that I can never again be accused of keying with my left foot (QLF)." He will have the sincere sympathy of many in the U.K., having been well known as G2SO in the early post-war period before emigrating to Rhodesia.

to get across to W/VE on Top Band. After several months of fruitless attempts, he finally made it with W1BB and W1PPN in March.

Any doubts about HB4FD are settled by GM3NFR (Glasgow), who forwards a card from him and explains that the HB4 call is used from military locations by amateurs doing their compulsory military service . . . See any issue Call Book, over HB listing.

G3PLQ (Salisbury) has three pirates using his call. Two of them are on Top Band and Eighty, and the third on 14 and 21 mc. SWL friends in Salisbury have confirmed this activity—any help would be welcomed.

# More DX Shorts

G2DC says that Danny Weil (FO8AN) has been running special skeds for European contacts on 14195 kc SSB (1600 GMT), but with very little success... FW8AJ and BY1PK have both been active, 14 mc CW, 0930 and 1400 GMT





G3OSH is operated by Arthur Haines, at The Laurels, Roping Path, Yeovil, Somerset. The SSB side of the station (left), consists of a Drake 2B receiver and K.W. Viceroy Mk.III, auxiliary items including an F/S meter, ATU, crystal calibrator and a home-built Top Band Tx. On the right (featured with G3OSH himself) are a home-built NBFM transmitter for 20-40-80 metres and an Eddystone 840A receiver. Aerials include a Minibeam, various doublets and a long-wire for the LF bands. G3OSH first became interested in "wireless" (as we knew it then) in 1922, obtained an artificial aerial licence in 1929, and the present callsign in 1960. He says he is "Essentially a communicator, ready to work all and sundry on any band, and is naive enough to enjoy QSL'ing."

MP4BBW thinks that some genuine CR10 activity is really coming, this time with a Portuguese Naval radio man; frequencies 14048 and 21087 kc with a DX-40U . . . Also look for ZS6PC/ZS9 at Easter.

VK3AHO has been assigned the call FW8AS for Wallis Island, and the dates quoted are March 25 for "about two weeks"—so this may not be too late . . . ZD9AD has been worked or heard by several W's, 14035 and 14085 kc CW around 1900 . . .

The I.R.T.S. intend to repeat their DX-pedition to the Isle of Aran, dates for this year being June 9-11. The call, as before, will be EIØAB, so the WPXhunters should be in full cry. Operation, all bands from Eighty to Ten, and also Two Metres. The transmitters comprise a DX-100U. a Globe Scout and a Viceroy: receivers " a collection of modified HRO's"; aerials, Mosley TA-33 Jr and a couple of dipoles. Ten EI operators and a GI, together with SWL's and an official photographer, will complete the party.

EI6X tells us that the cost of the trip is only £3 per head, including the boat trip to Inishmore (15 miles each way) and all food and accommodation on the island, which seems wonderful value—but it will not be all holiday for the gang. Present intention is to start up at 1600 on June 9 and to QRT at 1200 on June 11: QSL via EI6X.

# Late Flashes

G3GGS (Chorley) forwards news from VP8GQ, who still has not managed to work a G station on Top Band, although he identified G6GM and GD3UB last month. He puts in a very consistent signal on 7, 14 and 21 mc, and worked Europeans on 3.5 mc during February, but rarely heard the U.K. G3GGS also says that ZD9AD is with the Royal Society expedition to Tristan da Cunha; he was worked on 14082 kc around 1930, fading out after about 40 minutes. They will have left the island before you read this

Activity from San Marino was promised by I1SVZ/M1 and I1PGM/M1, during the SSB Contest (March 24-25) . . . The Millennium SP Contest will run from 2000 GMT, April 7, to the same time on April 8 (CW) and a week later (Phone). Normal rules, serial numbers, call "CQ Mil"; two points for all QSO's with SP stations, one for others; usual multiplier (countries worked) except that the SP districts, 1-9, will count as separate countries. Logs to PZK, Box 320, Warsaw 10, not later than July 1.

# The Tables

As the originally proposed 14-21 mc Marathon Table attracted hardly any entries, and it was decided not to pursue it, we are left with no ladder covering the HF bands at all. So it is now

possible to do as many correspondents have requested—reinstate a **Five-Band Table.** This will be a replacement for the present LF Bands Table, to which we will simply add two more bands—14 and 21 mc. Note, therefore, that the five bands concerned will be 1.8 mc to 21 mc. The 28 mc band is not a prolific source of DX just at present, and many of the newcomers have never had a chance to use it properly, so we feel that it should be left out of the picture for the time being.

Entries next month, please, for a Five-Band Table as described above, with six columns: countries worked (all-time) on each band, and in the last column total countries worked—not the sum of the other columns. We will do the sorting out and give a different band precedence each month, so that you always have the chance of heading the list by making a good score on one band.

And so to the sign-off, with thanks and acknowledgments to all our correspondents and to DX Magazine (W4KVX), the DX-er (NCDXC), the Western Radio Amateur, the WGDXC bulletin, and numerous other sources of small snippets. Don't forget your entries for the new Five-Band Table, and let us have everything by the deadline, first post on Friday, April 13. Address it all, as usual, to "DX Commentary," Short Wave Magazine, 55 Victoria Street, London, S.W.1. 73, BCNU.

# RTTY Topics

T/P NEWS BROADCAST
INAUGURATED—

INTERESTING BOOK REVIEW—
DESCRIBING THE BIAS METER,
FOR BETTER PRINTING—
ON4's ON 80m. RTTY

# W. M. BRENNAN (G3CQE)

RTTY seems to be gaining more adherents daily, and this is particularly noticeable on the usual 80-metre frequency on Sunday mornings, when at times it seems there is not a clear channel anywhere near the normal spot that is not already occupied by two or more RTTY stations in QSO. Recently, one operator was heard to complain (on CW) that he could not "Find anywhere to park his mark." There were too many other QSO's going on on RTTY. This is surely a sign of the times and perhaps the opening of the case for narrower shift techniques!

Belgium has just joined in the 80m. fray, too, as on March 11 both ON4HW and ON4UN made their appearance on the band for the first time, at the same time and at a peak operating time for G stations. The result was some fine QSO's and a nice orderly queue of stations waiting to exchange a few bauds with the newcomers.

Both ON4 stations are using Creed Model 7B machines, and the U.S.A. "Twin City" TU. ON4UN has a phasing-type SSB Tx with AFSK keying, running 75 watts input; the aerial is half-wave for 80m. ON4HW's Tx runs an input of 150 watts and the aerial is a ½-wave on 80m.; on 15 metres he has collected ZS1FD and K3GIF and is therefore halfway towards WAC already!

On the same day that Belgium appeared on RTTY, another European country made RTTY history. This time it was Holland. PAØAA, the Hq. station of V.E.R.O.N., broadcast a news bulletin for amateurs on RTTY. This station has for some time been active on amateur T/P, and V.E.R.O.N.which is the Dutch National Association-have now extended their normal news bulletin service (usually transmitted on CW in Dutch and English) to include a special bulletin in English for RTTY operators. These broadcasts will take place every Sunday at 1330 GMT on 3625 kc, using the 50-baud speed. There is also a transmission on 145.14 mc, and plans are in hand to extend the RTTY bulletin to 20 metres, where the 45.5-baud speed will be used. Complete tape equipment has been obtained for PAØAA by the Dutch Army Authorities. The first bulletin came over without a single error, a fine start to a very welcome service to RTTY amateurs. PAØYZ is the radio T/P operator at PAØAA, and reports on the reception of these transmissions on RTTY are welcomed by him; he would also like to receive news items of RTTY interest for inclusion in the bulletin; the QTH is P. Van Weerlee, PAØYZ, Diefsteeg 17, Leiden, Holland. All concerned in this Dutch enterprise are to be congratulated.

### New RTTY Handbook

The RTTY handbook by W2NSD and W2JTP was published in 1957 and was, until quite recently, the only such publication in the amateur field. Unfortunately, it has been out of print for the last two years or so and there were few copies available in Europe. Those who have tried to obtain a copy of this book and failed will be pleased to hear that a new version of it has just been published as one of the well-known CQ Technical Series and appropriately entitled The New RTTY Handbook. The subject matter has been completely revised and brought right up to date, and so such things as semiconductors have found their way into many of the circuits.

The book runs to some 191 pages, eight chapters, commencing with a brief history of amateur RTTY development in the U.S.A. From this it is interesting to note that RTTY activity there commenced in late 1946, nearly 16 years ago. Chapter II deals with



Not only is WØNFA (Chester Franz, 1 Finlay Road, Kirkwood 22, Missouri), a keen fisherman, but he was also the winner of the 1961 RTTY Sweepstakes Contest. His printer is a Teletype Model 28, and the TU is described as an Electrocomm FSC-250, evidently a commercial unit marketed in the U.S. WØNFA also has some Collins equipment.

basic principles and machines, some thirty pages being devoted to wiring diagrams and pictures of all the various types of Teletype machines. Although of general interest, these pages are of little practical use to owners of Creed machines. Owners of certain Lorenz models will, however, find that their machines have quite a lot in common with some of those described.

The rest of the book is of considerable value to anyone interested in RTTY. A full chapter is devoted to receiving equipment and contains complete details of various types of TU's (RTTY converters), ranging from IF to transistorised audio types; there are also details of the system known as "Autostart," whereby an RTTY station can be set up for the unattended reception of messages from other stations at prearranged times throughout the day. This system is normally used on VHF. Another chapter discusses transmitting equipment such as valve and transistorised types of Audio Freq. Shift-Keying oscillators, FSK keyers, and a heterodyne FSK exciter. Other sections deal with the setting up of an RTTY station, and operating it.

Perhaps the most interesting part of all for those already on RTTY is that which describes the various accessories for amateur T/P operating. These include such items as CR tuning indicators, AFC circuits (one using only semiconductors), bandpass input filters, bandpass channel filters, a very ingenious notch filter for rejecting interfering heterodynes that fall into the TU passband, and a transistorised tuning fork AF standard for producing the two usual audio freqs. of 2125 and 2975 c/s from a 425-cycle tuning fork. A section containing references to various publications of interest to RTTY operators completes this welcome addition to the field of Amateur Radio literature.

At 32s. post free, the price is a little high, but this is the sort of book that is constantly referred to, a fact that is often really brought to light when it is out on loan to one of the locals! It can be obtained through the Publications Dept., Short Wave Magazine, Ltd., from stock.

# Useful Piece of Test Gear

A fault which is often apparent on amateur RTTY transmissions is "bias distortion." This is the term given to a signal in which the duration of the mark pulse is lengthened and the space pulse shortened, or vice versa. A signal in which the mark pulse is longer than normal and the space correspondingly shorter, is said to possess a "marking bias"; the opposite case is a "spacing bias." This form of distortion is usually due to incorrectly adjusted T/P sending contacts or to a badly-set polar relay which may be part of the keying circuit between the T/P contacts and the Tx. Bias can also be introduced at the receiving end, too, again by incorrectly adjusted polar relays (this time in the TU) or even by faulty operation of the T/P electromagnet. At best, the effect of bias is to reduce the overall distortion margin of the T/P-to-T/P link -at worst, it will cause misprinting.

It is possible for a spacing bias produced (for example) by the T/P sending contacts to be cancelled-

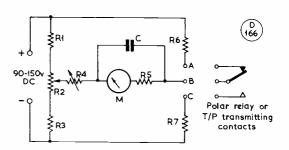


Fig. 1. The bias meter described by G3CQE is suitable for checking 'printer or polar relay contacts—see text. Values are: R1, R2, R3, R5, 10K; R4, 5K; R6, R7, 15K. The size for C and scaling of the meter are discussed in the article.

out by an equal, and opposite bias introduced by a relay in the T/P receiving circuit. Such correction is, of course, fortuitous, and will only hold good for that particular circuit. This fact is mentioned only to show that to adjust the transmitting contacts until good copy is obtained on local loop does not necessarily mean that the adjustment is correct.

Illustrated here at Fig. 1 is the circuit of a simple device that can be used to help in the adjustment of T/P or auto-Tx contacts or polar relays. It is usually referred to as a "Bias Meter." Briefly, the circuit is a modified Wheatstone bridge, the meter associated with it being a heavily damped centre-zero milliameter. When the terminals A, B and C are connected to the mark, centre tongue and space contacts (respectively) of a T/P, and a series of characters sent on the keyboard, the meter deflection will be proportional to the mark/space ratio of the characters transmitted. For example, if the moving centre tongue is in contact with each of the fixed contacts for 50% of the time, the average voltage on the tongue would be 50% of the total voltage across the bridge, thus giving a balance of the bridge and a reading of zero on the meter. This point on the meter scale could therefore be labelled 50% mark or 50% space, or even 1:1 mark/space ratio. If, on the other hand, the tongue was permanently in contact with the space contact, the meter would read full-scale deflection in one direction, i.e., 100% space or zero mark. On the other contact, of course, the meter deflection would be full scale in the opposite direction, 100% mark. The percentage mark and space of any RTTY character can be easily calculated and compared with the reading obtained on the meter. Any discrepancy indicates a bias, and adjustments can be made accordingly. Several different RTTY characters have the same mark/space ratio but, of course, a different mark/space sequence. Certain characters are, however, more suitable than others of the same mark/ space ratio for purposes of these tests. This is because they have fewer transitions from space to mark and so give a smoother deflection on the meter. The letter "T" is one of these, and the complete sequence for this is five pulses, each 20 millisecs of space followed by one 20 millisecs of mark, and a further 30 millisecs of mark (the stop pulse). The percentage of mark is, therefore:

$$\frac{50}{100 + 50} \times 100 \,(\%) = 33.3\% \text{ mark.}$$

Other suitable characters are: "O," 47% mark; "M," 60% mark; and "V," 77% mark. These are sufficient to give a good check but, as a matter of interest, the two old favourites of RTTY test sequences, R and Y, are 47% and 60% mark respectively.

# Points to Watch

When using this method of checking bias, it is important that the character repetition be carried out at maximum transmitting speed, i.e., no pauses between the characters. This is because during a rest period the T/P sends a mark signal, and this, added to the required character, will show up as a false mark bias on the meter. The easiest way to send a single character repetition at maximum signal speed is to lift the transmitting cam pawl abutment and, at the same time, press the required key on the keyboard. The pawl abutment normally trips the transmitting cam pawls at the end of the transmission of one character and, by temporarily disabling this action, the T/P will continue to send the character selected. Most RTTY amateurs are familiar with this trick and will therefore know that if, under these conditions, no key on the keyboard is depressed, the T/P will send the "letters" signal continuously.

In order to check a polar relay, its contacts must be connected in the same manner as were those of the T/P, and the relay operating coils connected to some suitable signal source of known mark/space ratio. A convenient source is a 50-cycle supply derived from a transformer; for example, a 6·3-volt heater winding is sufficient to operate a Carpenter 5C9 polar relay with its two 1685-ohm coils in parallel. The waveform applied will be approximately a sine wave, the mark/space ratio therefore 1:1. and so, for correct adjustment, the meter should indicate 50% mark.

The contacts of an auto-Tx are connected up in the same manner as those of the teleprinter. A series of punched tapes with the required characters on them is used to produce the required signals for the test. Since the auto-Tx normally transmits at maximum signal speed, there are no complications in this direction.

A word about the bias meter circuit: The indicating meter used by the writer was originally one of the 30-0-30 mA type often encountered in T/P line circuits. An investigation into the "innards" revealed a sizable shunt; on removing this, the basic movement of the meter was found to be 1.5-0-1.5 mA. However, any meter in the range 500-0-500 microamps. to, say, 5-0-5 mA should be suitable. The resistance values of the bridge network can always be altered in proportion. The important point is that the meter should be very heavily damped. The value of the condenser C is best found by experiment, since much depends upon the meter with which it is associated. If the capacity is too high, the meter deflection will be slow to reach its final value; if too low a value is

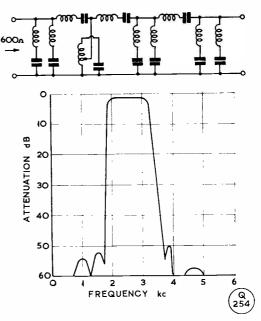


Fig. 2. In the February "RTTY Topics," on p. 649, mention was made of the A.T.M. Band-Pass Filter, type AP6682, available on the surplus market and very suitable for incorporation in TU's. The circuit and response curve of this filter are shown here.

used, the pointer on the meter will tend to "hunt." The capacity should be between 4 and 50  $\mu$ F, with a working voltage of 24 volts AC or more. The DC supply to the bridge can be derived from a 90-volt battery or from a small stabilised supply in the region of 105 to 150 volts. One of the miniature type of mains transformers can be used to build such a supply, and the 6.3v. winding can be wired-up to a polar relay base, so that relays can be plugged-in for test.

To set up the meter initially, the terminals A, B and C are strapped to complete the bridge and the potentiometer R2 set to give a null reading (mid-scale) on the meter. Then, with terminals A and B connected, R4 is adjusted to give full-scale deflection. Connecting B and C should give full-scale deflection in the opposite direction. If not, check the values of R6 and R7.

A bias meter will amply repay the amateur T/P operator for the time spent in constructing it. It is particularly handy to have around the shack when the printing starts to go wrong, since it can quickly eliminate items of equipment that are often suspected to be causing the trouble.

That is all till we meet again in the June issue—GL with the printing meanwhile.

RTTY operators and all interested in the subject are invited to write in for this feature, the next appearance of which is in the June, 1962 issue. Photographs of RTTY stations are also welcome, and those used are paid for on appearance.

# Aerial Hints, Tips and Ideas

Based on the experience of

THE OLD TIMER

Part III

Dealing mainly with the technique of feeding aerials, such as doublets and Zepps, which require twin feeder lines. The last two articles in this series appeared in our December 1961 and February 1962 issues.—Editor.

THE simple ATU described in Part II of this series (Fig. 3 on p.645. February SHORT WAVE MAGAZINE) is particularly suited to the job of matching a transmitter to a single-ended aerial, whether specially cut to some length or just a "piece of wire." However, given such an ATU, one can also deal efficiently with the many types of aerial requiring the use of tuned feeders, and it is mostly with the problems of tuned feeders that it is proposed to deal this time.

Let's clear away some fundamental errors to start with. An untuned feeder (for instance, a coax line feeding a dipole) is supposed to match the aerial at one end, and the transmitter output at the other. Hence, it carries little or no standing-wave and does not require tuning or fiddling in any way. If it is a perfect match at both ends (72 ohms at the centre of a correctly-cut dipole at the right height, and 72-ohm output from the transmitter) there will be no standing-wave — no radiation, no loss of power: a happy state indeed. But this state of affairs can only be achieved with a given rig and a given aerial for one part of one band. And that's that. If the aerial is cut for (say) either the HF end or the LF end of Twenty, then there will be a mismatch at the other end. Hence the habit (if you work both SSB and CW) of cutting a dipole for about the centre of the band (say 14200 kc), in which case it will be pretty efficient at both ends.

But what of a *doublet*—the same piece of wire hung aloft, but fed with open-wire feeder? Well, if your feeder is of (say) 600-ohm line and exactly half a wavelength long (electrically) you will still be able to match it at the bottom end from a 72-ohm source. Although the feeder is not tuned, it is possible for it to be nearly a perfect match at each end in these circumstances. This is because a length of feeder energised at one end and connected to a radiator at the other will offer the same impedance at successive distances of half a wavelength. (Consider the voltage and current distribution and you will at once see why.)

Thus, if you feed a dipole, cut for any band, with

600-ohm line, provided that the line is a half-wavelength long or an exact multiple of half a wavelength, you can feed the bottom end at 72 ohms and get away with it. For any other length the impedance will be some figure between 72 ohms and quite a high value, but you can still match into it by using an ATU. The two sides of the feeder are connected to the points occupied by the aerial and earth in Fig. 3, p.645, February.

# Feeder Length

Now, of course, one cannot lay down fixed rules for length of feeder alone, because every alteration of conditions at the aerial end will have its effect. Imagine you are feeding a length of wire cut for Twenty—say 33 ft. 6 in. If your feeder is either 33 ft. 6 in. or 67 ft. long, you will have low impedance (72 ohms) at the bottom end. But there's no reason why you should not use the same wire on Fifteen or Ten metres. On Ten, the simpler case, you will now have two dipoles in phase, and the feeder will be voltage-feeding them at their inner ends. Thus, the impedance at that point will be high—and so will the impedance at the bottom end, since the feeder will still be a definite number of half waves. Cut roughly

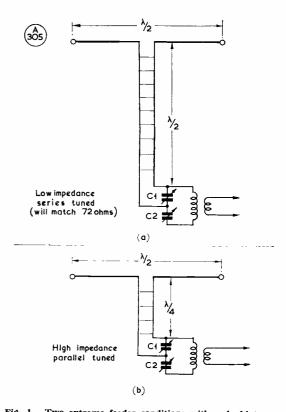


Fig. 1. Two extreme feeder conditions with a doublet are shown. In (a), the impedance at the bottom would probably match directly to 72 ohms; however, if the ATU is used, it should be series tuned, with Cl at minimum. In case (b), the impedance will be high, necessitating parallel tuning on Cl with C2 shorted out—Fig. 3, p. 645, February issue.

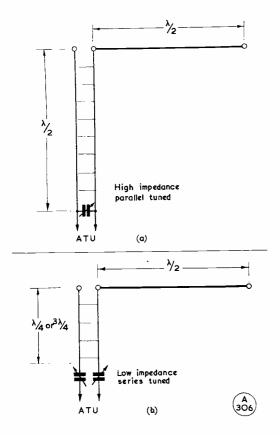


Fig. 2. Feeding the same length or wire as in Fig. 1, but Zepp-fashion, reverses the conditions. The example with the ½-wave feeder now requires parallel tuning, and the quarterwave (or any odd number of quarter-waves) will give the low impedance which necessitates series tuning.

8 ft. off it, though (approximately a quarter-wave at Ten Metres) and you will have a *low* impedance down at the bottom. To find what the feeder will look like to the transmitter at the bottom end, all you want to know is the total length of feeder *plus* the length of one leg of the aerial. This was dealt with in a general way in Part I of this series (pp.517-519, December 1961 issue), and you will find there the necessary tables for planning a condition that will give you convenient feed impedances for more than one band.

With a doublet, so long as it is symmetrical about the centre, the *length of the top does not matter*—except for the choice of the direction in which you want maximum radiation. If you want an aerial for all bands from Eighty to Ten, perhaps you plan to put up a 136-ft. wire, centre fed, and then find that your garden is only 120 ft. long. Don't worry—put up 120 feet. The missing wire at the centre of the aerial merely becomes part of the feeder now, and apart from a small loss of efficiency on Eighty (which no-one's S-meter will record!) you are just as well off as if your garden had been the magic length.

### The Zepp Configuration

This is one reason for preferring the doublet to other kinds of wires—when it is possible to instal one. If your shack is at one extreme end of the plot, rather than near the centre, you will probably think in terms of a Zepp. But in that case don't get any fancy ideas that the exact length won't matter! With a Zepp you can only compensate for incorrect length by making the feeders some arbitrary length which you will have to calculate, or find out by trial and error. If the top is correct for the frequencies that you want to use, then feeder length won't matter, and the feeders will show a reasonable balance. If the top length is too short, then part of the "live feeder" will have to act as part of the aerial, and the "dead feeder" will have to be that much shorter. If the top is too long, then part of it will be acting as feeder, and the "dead feeder" ought to be carried along parallel with it for that distance. In short, a doublet is not critical as to length, but a Zepp is. (Did someone mention a "double extended Zepp"? Well, look again, and you'll find that it's nothing but a doublet, anyway . . . the term "Zepp" implies an end-fed arrangement using open-wire feeder, and nothing else). Figs. 1 and 2 show the reversal of conditions that takes place as between a Doublet and a Zepp.

Consider what a Zepp really consists of (Fig. 3) and you will realise how it works. The one shown has feeders a quarter-wave long, implying an extra half-wave of aerial folded back on itself—but if it is of a different length, the tuned circuit from which it is fed automatically makes the necessary compensation. The example shown would, of course, be fed at low impedance.

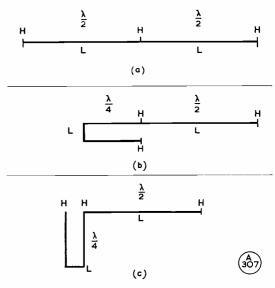


Fig. 3. Evolution of a "Zepp" aerial from a full wavelength of wire. The high- and low-impedance points are marked H and L. In practice, the feeders will not usually be an exact quarterwave, but irregularities will be taken up by the tuned circuit to which they are connected.

Further tips about Zepps: Don't instal two thermo-ammeters in the feeders and spend sleepless nights trying to get the currents exactly equal. You never will—except, if you're very lucky, on one particular frequency. It doesn't matter all that much if there is a slight unbalance between them. After all, one of them does hitch on to the end of an aerial, while the other gropes hopelessly for the sky! So true balance is hardly possible and, even if attained at the bottom, is probably not there at the top.

Don't, if you can possibly avoid it, try to work a Zepp with feeders exactly a half-wave (or multiple thereof) in length. This gives the most awkward condition—very high impedance at the bottom end, necessitating parallel tuning, and as often as not you will find that the thing works just the same when you remove the "dead feeder" from the picture altogether, running as an end-fed long wire, a half wavelength longer than you meant it to be! This is what could give you a sleepless night!

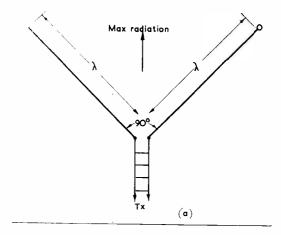
# Contriving a Vee-Beam

The transition from a doublet to a Vee-beam is very simple, and it may well happen that if your shack is at the apex of a plot which forms a fairly broad triangle, your best bet is to use two poles at the far end. In other words, put up that Zepp you thought you were fated to, anyway, but add a second wire, connecting it to the "dead feeder" and supporting it on another pole, and you have a Vee-beam, of sorts. If the legs are symmetrical, it is simply a particular form of doublet, as far as feed problems are concerned.

The true Vee, giving a high gain in two directions only, is a pretty long affair before the dB's begin to mount up—and the angle between the two wires must be correct. The theory of a Vee is that the main lobes radiated by each wire may be made to coincide in the direction down the centre of the thing. Thus, for two legs, each one wavelength long (radiating at 54° to the plane of the wire) the apex angle should be 108°, although in practice 90° seems even better in this case. If the legs are each two wavelengths long, the main lobe will be roughly 36° off the wire, and the apex angle must be 72°. And so on—the longer the legs, the more acute the angle and the higher the gain.

Now, it is obvious that you can't get the angle and the lengths exactly right for more than one band—but don't let that deter you. Even if the angle is wrong, your maximum radiation will still be down the line bisecting the angle of the Vee. There won't be so much of it, true, but this will also imply that there will be more radiation in certain other directions, which might even be a good thing, for few of us can afford to put up an aerial which is only going to be useful in one particular direction.

As an example of what can be worth while: If you are fortunate enough to have a garden about 135 ft. long and reasonably wide at the bottom end, but are disappointed because you can't get up a half-wave for Top Band, consider putting up two lengths of 135 (or 132) feet inclined to each other at



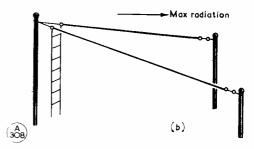


Fig. 4. The conventional Vee-beam, as shown at (a), is about the smallest effective example of this type. As the length of the legs is increased, so the optimum angle between them will narrow. The gain with legs one wavelength long is only slight, and this size of aerial may almost be regarded as a centre-fed long wire; however, maximum radiation will be in the direction shown instead of in the plane of either wire. The tilted Vee at (b) will give greater gain in the direction of the tilt and, of course, less in the opposite direction.

whatever angle the circumstances force on you. Feed them at the apex with 600-ohm line, and you will have a bent (in most cases *very* bent!) half-wave for One-Sixty... but you will also have an aerial which will assume true Vee characteristics and possibly go like a bomb on Forty, Twenty or Fifteen, according to the acuteness of the apex angle.

# Splitting the Vee

Furthermore, you can tune the legs separately against earth or counterpoise to give different directional properties on different bands. Those who are left aghast at the thought of anyone having so much space may consider the whole thing divided by two! Two 67-ft. lengths at right-angles to each other make an extremely useful aerial; and so do even two 33-ft. lengths, assuming you don't want to work on Eighty or Top Band.

In short, if you feel you would like a doublet of some kind, but your shack is not well placed in the centre of the plot, give up the idea of running two halves in a straight line and experiment with two legs at whatever angle you can manage. The thing will still be symmetrical if you can keep the heights

more or less equal, and will present no tuning difficulties.

Even if the thought of three poles is considered a serious disadvantage, don't worry. I know of someone who does it with only one! The apex, in his case, is at about forty feet, held up by a pole on the roof of the house. The other ends are anchored to the fence on either side of his garden, at the far end, the actual length of "live" wire being such that the remote ends of the aerial are still some 20 feet high, despite anchorages which are only about six feet off the ground. A "tilted Vee" of this type will give increased radiation out in the direction of the tilt, at the expense, of course, of the radiation on the reciprocal.

If it seems to you that this discussion has made the assumption that you have a fair amount of space available, you are right. Loading coils and other methods of getting a quart into a pint pot have not yet been considered—these will follow in due course; but before we even get to that subject. let a hint be dropped that there are better ways of simulating a long wire than the use of loading coils . . . and it is some of these that will be dealt with in the next instalment.

#### NEW I.E.E. SECRETARY


One of the most important and influential jobs in the world of electrical engineering is that of General Secretary of the Institution of Electrical Engineers—particularly as the I.E.E. also covers radio communication and electronics. The new General Secretary appointed is Dr. G. F. Gainsborough. B.Sc., Ph.D., M.I.E.E., at present an Asst. Secretary at the Ministry of Aviation, who is also a barrister of Gray's Inn. He will take over from the present secretary, Mr. W. K. Brasher, towards the end of the year.

### INTERESTING AERIAL TUNING DEVICE

In modern high-speed aircraft it is essential to preserve the aerodynamic shape, without any bumps or excrescences, such as aerials; it is also necessary that aircraft should be able to communicate by radio and, in the case of long-distance types (both civil and military), there is a requirement for transmission on the HF bands. The aerodynamic problem is overcome by the use of a notch let into the aircraft structure, the aerodynamic shape being preserved by the use of dielectric material. This notch is then tunable to the required frequency by means of an ATU. A new aerial tuning unit for this purpose, introduced by Marconi's Wireless Telegraph Co., Ltd., gives a tuning range of approximately 2-25 mc for HF notch aerial systems, with an SWR of not more than 1.3:1 within notch inductance limits of 1.1 - 1.3 μH, and has a mean power rating of 200w. The tuning of the ATU itself is automatic and the notch aerial is kept matched in to the transmitter at whatever radiating frequency is required within the tuning range; the ATU will readjust itself to a frequency change in less than 10 seconds.

#### RUSSIAN "WINDOW" ON BERLIN

When it was announced that, on March 10, the Russians extended their skirmishing tactics round Berlin to the discharge of what was described as "chaff designed to confuse air control radar," what they were using was, in fact, what was known as window during Hitler's War. The method was simplicity itself, and the effect quite devastating. Having determined the frequency of the radar or radars it was required to jam or confuse, metallised strips, half-wave at that frequency, were made up into loose bundles. These were discharged by aircraft flying over the German defences, the result being that the radars received a multiplicity and a confusion of false echoes, which made it almost impossible to track individual aircraft. Towards the end of the War, there were considerable refinements of the technique, and many purely engineering problems were involved in the design, manufacture, packaging, and discharge of the metallic strips, as well as in the tactical use of window, not only to conceal and defend aircraft, but just as successfully to simulate air attacks, and even ships for decoy purposes. In fact, a great edifice of operational effort and research. with big issues at stake, was built up on that fundamental radio conception—a dipole resonant at the required frequency.



Many transistors are ruined by not having the proper tool for soldering them into circuit. A heat sink is essential, and Antex, Ltd. manufacturers of soldering irons, have placed on the market an automatic grip which holds itself on the work while soldering is heing done.

SINCE our last appearance, there has been very little in the way of "give" on the VHF bands. Conditions have been poor generally, with perhaps a slight lift during March 16-18, and in the main the picture is of rather desultory activity—with, however, new stations coming on constantly, even if the established VHF types have been spending more time on the bench than on the air.

But, by the time you read this, the VHF season will be starting to unfold, and from now until about mid-October we can expect such exciting events as widespread tropospheric openings, with the whole of Northern Europe workable: sporadic-E occurrences. when real VHF/EDX like I, OE, YO and YU will appear, as "targets of fleeting opportunity"; and there will be the occasional auroral manifestations, when almost anything can happen (and remember that SSB phone can be used under Ar conditions, but not AM). And don't forget that any two of them can happen at once!

The only thing we cannot tell you is just when these things are going to come off. If you are a watcher of Band I/TV-or, better still, a listener on Band II/FMyou can almost always get a clue to the development of EDX conditions, because either the sound and/or vision channels become heavily QRM'd, or all sorts of unexpected EU stations can be tuned in. Under these conditions, the BBC starts putting out cagey squibs to the effect that all this deviation from the norm is not their fault, but is due to anomalous propagation conditions over which they have no control. Then is the time to get cracking on two metres.

For real EDX working, sporadic-E (a densely ionised reflecting patch or cloud at low level) is the best condition—but the manifestation is very erratic, does not usually last more than a couple of hours, is unpredictable at long notice, and naturally demands that there should be stations available to take advantage of the effect. The most likely time for spor-E to occur is during the couple of hours around noon-and, in the odd way of things in Amateur Radio, is

WHH BANDS

A. J. DEVON

Conditions Remain Dull—
Report on Oscar—
VHFCC Elections, and
Coming Events—

Notes, News and The Tables-

always discovered only on a Sunday morning: the reason being, of course, that it is only on Sundays that there are VHF stations operating, all over Europe, to make contacts possible. The G3GOP/YU1CW two-metre contact of May last year is a perfect example of how spor-E works out in practice.

Of course, all these manifestations—good tropo conditions, Ar openings, and spor-E chances—do not occur only at week-ends! During the summer months, they happen at all sorts of times, but usually there is no one on to know about them.

#### March Contest

This was another good example of how things work out in practice! Held during March 3-4, the contest fell into a real slough of despond. The weather was awful, with frost and snow over most of the country, and the barometer dropped right back to the low 29's. There were few portables out compared with a normal occasion, and the end of it all was that the operators who made the scores were those near or in the active areas, e.g. London and Home Counties.

Some of the scores being mentioned during the last hour or so

were: G3GHI, Kenley, Sv., 132: G3PBV, Wolverton, Bucks., 68; G2HIF, Wantage, Berks., G5MA, Gt. Bookham, Sy., 107; G3NNG, Harwell, Berks., 77; G5UM, Knebworth, Herts., 54; G3IAS, Warlingham, Sy., 112; and a particularly smooth, wellmodulated transmission from the direction of Upminster, Essex, turned out to be G4DC, making his contact No. 131 at 1845. Note that these "scores" mentioned are not points-totals, but stations worked-from which it can be deduced that there was a very fair level of activity, but everyone was fighting the conditions. Several northerly stations had over a hundred QSO's, but there was very little contact between north and south. Though conditions appeared to improve a little in the afternoon. one of the best GDX QSO's was G5MA/G3ILD, Co. Durham, made during the morning; this was on CW, and it was noticeable that quite a number of people were using the key, in desperation rather than hope!

#### Oscar Story

Last month's comment duly produced an answer, from several quarters, and here we are able to

# 70 CENTIMETRES COUNTIES WORKED SINCE SEPTEMBER 1, 1961

Starting Figure, 4
From Home QTH Only

Worked	Station
18	G3KEQ
16	G2FNW
14	G3KPT
12	G3HAZ, G3NNG
11	G2CIW
10	G3JHM/A
9	G3LHA
8	G5UM
7	G3HWR
6	GW3ATM
4	G5QA

This Annual Counties Worked Table is reckoned from September 1st, 1961 and will close on August 31st, 1962. All operators who work four or more Counties on the 70-centimetre (430 mc) band are eligible for entry. Counties should be claimed as they accrue, and otherwise the rules are as for the Two-Metre Annual Table

show the temperature graph. finalised from the more than 4,000 received by observations Project Oscar people at Sunnyvale, Calif. This temperature curve is of the package itself, i.e. of the container as launched into orbit, and the kink in the graph is regarded as most mysterious - at any rate, at the moment of writing, expert opinion is baffled. There can be no question of a "mistake" having been made, as this change of temperature, indicated by the hi-rate, is confirmed by the very large number of reports received.

Oscar II is due shortly, and will be a replica of the Oscar I operation-but when "shortly" actually is, it is impossible to say, because the blasting-off of rockets carrying this or that package is subject to security control. While it is most unlikely that we shall get advance information in time for publication, it seems that Oscar II should go off before the end of May. There will probably be a certain amount of newspaper and BBC coverage, so all we can do is to advise you to watch and listen. The frequency, 145.00 mc nominal, and the signalling procedure will be exactly as before. For those interested, the basic task will be to log date, time, signal level and the number of "hi's" counted off in 10 secs.

Reports, covering one or more passes, can be sent to us; or to G2UJ (QTHR); or to: Project Oscar, P.O. Box 183, Sunnyvale, California, U.S.A. In any event, all reporting is correlated by the Sunnyvale boys, and, as we are in airmail contact, readers can send their reports in to us for onward transmission, as this would enable us to comment and, perhaps, draw a few conclusions, in "VHF Bands."

#### VHFCC Elections

It is back in December that the last were reported, and since then the following VHF Century Club Certificates have been issued: No. 317, to Josef Cincura, OK1BVN, of Ceske Budejovice, whose 100 cards include DJ/DL, DM, HG, OE, OZ, SM and SP, as well as 75 OK's.

R. G. Holland, G3BPE, Bexley, Kent, gets Certificate No. 318, his lot being mainly G's, with a few near-EU's. G3BPE runs a QQV03-20A at 32w. in the PA, his receiver is an ECC84 cascode with a nuvistor pre-amp., tuning 28-30 mc on a Minimitter MR-44/II, and the beam is a 4-ele Yagi.

VHFCC Certificate No. 319 goes to Erwin Falk, DL6WA. Bad/Nauheim, all whose cards are DJ/DL/DM. No. 320 is awarded to Bretislav Slavicek, OK2BBS, Olomouc, who likewise shows no U.K. contacts, but several SP's, and OE3SE.

E. M. Davies, GW2HIY, Holyhead, Anglesey, gains Certificate No. 321, his cards including DJ/DL, OK, ON, OZ and PA, as well as GI and GM. The Tx runs 90w. to a QQV06-40A, and the beam is a slot-fed 6/6. GW2HIY says that he has worked about 220 different stations since starting up in 1958, the hardest part of the job being collecting the cards!

Finally, in this batch, VHF Century Club Certificate No. 322 is entered for W. B. Capstick, G3JYP, Appleby, Westmorland, who is rare DX to so many VHF operators. Having started with a pair of 5763's, and then to two 6146's, in the PA, he now has a QQV06-40A running about 90w.. the receiver being a CC converter with a nuvistor pre-amp.. into an

Eddystone S.504 as main Rx. The beam is a slot-fed 6/6 at 45 ft., and the total of different stations worked is well over 140.

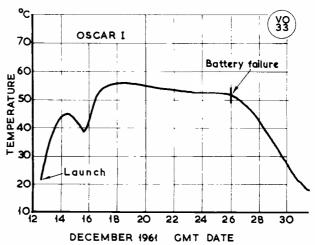
#### Special Events to Come

The annual Scottish VHF convention will be held on Saturday. April 28, at the Brabloch Hotel. Paisley, Renfrewshire; tickets and arrangements for accommodation through: L. F. Benzies, GM3DDE, 83 Hillview Road, Corstorphine, Edinburgh, 12. Any further information from W. C. Bradford, GM3DIQ (QTHR). This Scottish meeting is always a very good show, and well worth the trip, even if only for the excuse of a week-end in Glasgow!

The EI boys will be running EIØAB, at Kilronan on Inishmore off the Galway coast, during June 9-11, using an 8/8 J-Beam and two-metre gear to be provided by GI3KYP; they will be equipped for CW and phone working.

#### Some 4-Metre News

We are glad to be able to record that there is a distinct improvement in the level of 4-metre activity, and every month there are more stations getting themselves organised. G3HWR (London, N.W.3), with G5FK (Wembley), is on every Wednesday evening, running 18w. to a



The temperature-variation curve obtained after all the Oscar observations had been smoothed out. The drop between December 14 and 16, followed by the steep rise over the next two days, is at present inexplicable. For the next eight days the temperature remained fairly constant, and after the battery failure observations became erratic and unreliable. It is now intended that Oscar II should be launched some time before the end of May, to follow out the same programme as Oscar I. It will be interesting to see how the temperature curves compare.

42

41

G2HOP.

G2CZS (282), G2FQP, G3JAM (481), G3PBV

G3IER, G6CI (220)

G3DO,

Station

Worked

#### TWO METRES

#### ALL-TIME COUNTIES WORKED LIST

LIST			
Starting Figure, 14		40	EI2A, G2BHN (159), G3CGQ, G3FUR, G5MR (366), G8KL
From Home QTH Only		39	G2IQ, G3GBO (434), G3LTF, G3OSS, G3VM, G8IL (325), GC2FZC
Wosked	Station	38	G3APY, G3CKQ, G3HTY, G3OHD, G8VN (190)
82	G5YV	37	G3FNW, G2FZU (180),
81	G6NB		G3DLU, G3MAX, G5UM (808), G8DR (482), GC3EBK
80	EI2W, G3CCH	36	(260) G2DCI (155). G3CXD.
77	G5MA		G2DCI (155), G3CXD, G3DLU*, G3IIT, G3JHM/A, G3OBD, G6CB (312), G8IP
74	G3KEQ	35	
72	G2CIW (373), G6XM		G3FYY (235), G3HCU (224), G3IOE, G4LX, G5TN, GI3ONF
71	GM3EGW (310)	34	G3AEP, G3HWR (506), G8IC
70	G3HBW	33	G3FIJ (392), G3HHY (125),
69	G3EHY		G3ICO, G4JJ/A
68	G3BA, G3BLP (967), G3BW, G3GHO	32	G3HIL, G3OBB, G8QY,
66	G2OI (585), G3IUD (302), G3KPT*, G5BD	31	G3HXO, G3KPT (180), G5RP
65	G6XA (333)	30	G2AHY, G3FRY, G3GOP (208), G3GVF (129), G3IRA, G3KEF (110), G5NF,
63	G2FJR (542), G3FAN (1,000)		G8NM, GW8UH
61	G2HIF, G3HAZ, G6RH	29	G2CVV, G3AGS, G3AKU, GM3LDU
60	G3DMU, G3IOO, G3JWQ (548)	28	G3ITF, G8DL, GM3BDA
<b>5</b> 9	G4SA, G8VZ	27	G3CVO (231), G3DAH, G3ISA (160), G3JGY,
58	G5DS (827), G8OU		G3LTF/A, G6GR, GI3GQB, GW3GWA
57	G3DKF, G8SB G3WW (770)	26	G2BRR, G3CFR (125), G3MED, G3NNK, G3SM (211), G3YH,
55	G2HDZ (495), G5BM, GW5MQ	25	G4MR (189)
53	G2AJ (519), G3LHA (387), G4CI		G3JHM, G3JMA, G3JXN (220), G5SK, G6PJ
52	G2NH, G3FZL, G6XX, GM3DIQ, GW2ADZ	24	G3FD, G3FEX (226), G3FXG, G3FXR
51	G5ML	23	G2DHV, G3BDQ, G3CWW (260), G3HSD (168), G3OPR (144), G5PY, G8VN (125)*
50 49	G3ABA, G3GSE (518), G3NAQ G3CO (467)	22	G2DRA, G3AGR (135), G3ASG (150), G3BPM, G5AM
48	G3AYC, G3FIH, G3LAR, G6TA (487), GW3ATM	21	G2AOL (110), G3DVQ, G3IWJ, G6XY
47	G3JYP, G5WP	20	G3EYV
46	G3MTI (242), G4HT (476),	19	G2HDR, G3GCX, G5LQ (176)
	G5BY, $G6YU$ G4H1 (476),	18	G3DBP, GC2CNC
45	G2AHP (647), G2DVD (362), G2XC, G3BJQ, G3GFD,	17	G3EGG, G3MHD (195)
	G2XC, G3BJQ, G3GFD, G3MPS, G5JU, G6GN, GW3MFY	16	G3FRE, G3MLS, F3XY (200)
44	G3BK, G3DVK (282), G3LTN,	15	G3IWA
	G3NBQ (218), G8DA	14	G3CYY
43	G2DDD, G2FCL (322), G3BNC, G3COJ, G3DLU*, G3GSO, G3HWJ, G3KHA (262), G3KQF, G3KQF, G3WH, G3NNG, G3OJY, G3WS, G4RO, G5DF	Two Mer	gures in brackets after call are of different stations worked on tres; starting figure for this ion, 100 stations worked. QSL not required to verify for entry

classification, 100 stations worked. USL cards ore not required to verify for entry into this Table. On working I4C or more, a list showing stations and counties should be sent, and thereafter added to as more counties accrue.

\* New QTH

DET-19, the receiver feeding into a BC-342 as tunable IF section; for "continuous monitoring for locals," the receiver can be used with a broad-band IF amplifier covering the full 200 kc of the band. So far this season, G3HWR has worked five 4-metre counties, with 8C for the all-time in this category. The figures for G5FK are 12C all-time, and 5C for this vear.

G5JU (Birmingham) is changing to a bi-square, and mentions G3CCM as a new station heard: Jerry has got into 11 counties on 4 metres, and is one of the regular Sunday-morning operators on the band.

From Banwell, Som., Louis, G3EHY, remarks: "There are many new additions to this somewhat exclusive band of enquiringminded VHF enthusiasts" - he mentions Sunday morning, March 18, as a good session for him, when G3OHH (Macclesfield). G5PW (Leeds) and G8DT (Cheltenham) were worked. G3EHY has knocked off 24C so far, runs a regular schedule with GI3HXV, and is on 70 mc every Sunday, 0930-1230 clock time, irrespective of conditions.

We are getting near the point at which it will be feasible to start a 4-metre annual counties ladderso will all interested please let us have their latest scores and, all being well, the first entry will be shown next time.

## Notes on Seventycems

The new annual table shows healthy progress, and there were several new claims for this month. G3NNG (A.E.R.E., Harwell) mentions GB3GEC as a very consistent 430 mc signal up there, averaging RST-569; but few London stations are heard. G3KEQ (Sanderstead, Sy.) says that recently he has been spending most of his time on 70 cm., "where there is growing interest and population." G3KEQ himself is on 432.58 mc, running 30w. to a QQV03-20A PA, a beam consisting of four stacked skeleton slots with reflectors, and an A.2521 g.g.t. RF pre-amp. into the G3BKQ-type converter, as originally described in SHORT WAVE MAGAZINE. On March 16, he had

QSO's with five Midlands stations, and has also worked G3IOO (Oswestry) and G3KZV (Oxford)—so evidently the 430 mc gear at G3KEQ is going pretty well. And he is now in the hot-seat in the Annual.

G3LTF (Galleywood, Essex) has gone real QRO on 70 cm. with a 4X250B in the PA. running just the 150w., into a 72-ele stack, his frequency being 432-98 mc. This an altogether "gainy" set-up, and G3LTF should be making himself heard on the 430 mc band

# TWO METRES COUNTIES WORKED SINCE SEPTEMBER 1, 1961 Starting Figure, 14 From Home QTH Only

Station
G2CIW, G5MA
G3BA, G3NNG
G3KPT, G3LTF
G2AXI, G8VZ
EI2A, G3BNL
G3OJY
G3PBV
G3CO
G5DW
G3JYP
G3FUR, GI3ONF
G2BHN
G5QA
GW3MFY
G3GSO, G5DS, GW3ATM
G3JWQ
G3HWR, G8VN
G3ICO, G3OBD, G5UM
G3FIJ, G3OSA

This Annual Counties Worked Table opened on September 1st, 1961, and will close on August 31st, 1962. All operators who work 14 or more Counties on Two Metres are eligible for entry in the Table. QSL cards or other proofs are not required when making claims. The first claim should be a list of counties with the stations worked for them. Thereafter, counties may be claimed as they accrue. Note: While new claims can be made at any time in the period from now to end-June 1962, all operators are asked to send in amended scores as often as possible, in order to keep the Table running up-to-date. After June 30, 1962 (with two months still to run to the end of the 12-month season), only amended scores from those already standing in the Table at that date will be accepted, unless they are new claims from operators licensed weef, June 1962.

in no ordinary fashion. And just to keep himself occupied, he has got a DET-22 tripling to 23 cm.. to be followed by a 2C39 PA.

G3HWR is able to claim a footing in the annual table, with 7C worked, including G3MPS for Hants, G2CIW (Birmingham) made several over-100-mile contacts during March 16-18.

#### Two-Metre Round-up

As a comment on conditions. G3EHY points out that since starting their sked in August last, he and EI2A have had more than 150 two-metre QSO's; contact has been maintained, almost always on phone, all through the winter months, and this 5-night-a-week marathon has very rarely failedthe path distance is about 220 miles. The January gales brought down the three-band beam system at Banwell, and Louis was forced to revert to an indoor 5-ele Yagi to keep his two-metre skeds going; even on this, EI2A remained workable and, in fact, GI3GXP was also worked on the indoor system.

GM3DIQ (Kilbarchan) has just completed a ten-transistor two-metre converter. using Brush transfilters (see November, 1961, SHORT WAVE MAGAZINE) and Mullard AFZ12 transistors; it is a CC job, with a NF of about 5 dB—which seems fair enough with transistors. This Rx is intended for /M working and, to go with it, Clarke has a transmitter running 20w. and using Brimar 7558's.

G3BA (Sutton Coldfield) puts in a claim for the Annual, with 50C worked so far this year, and G3NNG is on the same rung. G2CIW reports things as quiet during the period, though one evening during March, EI2W was heard testing with an S9+ signal, but could not be raised.

From Keyworth, Notts., G3BNL is able to claim 39C for the Annual, with some good GDX recorded, including EI, GI and GC. G3OHC (Birmingham) mentions having worked "105 stations in 26 hours"—this was during the March contest. Harold, G5YV (Leeds) puts us right on his 19 countries worked on two metres—which, of course, puts him in the

# SEVENTY CENTIMETRES ALL-TIME COUNTIES WORKED Starting Figure, 4

Worked	Station
37	G2XV
30	G3KEQ, G6NF
28	G3HAZ, G3HBW, G3JMA, G3NNG
27	G3JWQ, G5YV
26	G2CIW, GW2ADZ
25	G3KPT, G3LHA
23	G3BKQ, G6NB
21	G3IOO
20	G3LTF
17	G3JHM/A, G3MPS
16	G2DDD, G3MED
15	G2OI, G4RO
14	G2HDZ, G3FAN, G3LQR
13	G3BA, G6XA
12	G5BD
11	G3AYC, G5UM
10	G3IRW
9	G5DS, GW3ATM
8	G3HWR
7	G2HDY, G3JHM
6	G3KHA, G3WW, G5QA
5	G3FUL, G3IRA, G3IUD, G3JHM, G5ML
4	G3JGY

On working four Counties or more on the 70-Centimetre band, a list showing stations and counties should be sent in for this Table, and thereafter new counties worked notified as they accrue

upper bracket for the Countries Worked table. G3XC (St. Columb, Cornwall) reports that two-metre activity is on the increase down there, with about six stations either equipped or building for the band.

#### The Tabular Matter

With the exception of the "Firsts" list (which takes up a lot of room), A.J.D. has managed to talk the Ed. into allowing enough space for all the current tables to be shown this time. In total, a large number of movements is recorded. and we hope everybody is in the right niche. The Two-Metre All-Time, though it only appears infrequently, is kept up-to-date as claims are received.

The general intention is to run the Annuals—to which it is hoped to add a 4-metre panel—every month; the all-time tables as opportunity offers; and Countries Worked as the movements demand. Likewise, the "Firsts" table, which is always interesting for reference, will appear the next time we can make the space for it. And note the one showing you which zone you should be in!

It is also probable that the barograph trace will be restored, as there have been a fair number of requests for it; however, we would still like opinions on this—and if you've forgotten what it was about, have a look back to the issues of last year ending November, 1961.

#### **Incidental Information**

After a certain amount of research, we have found that one of the VHF channels the Russians

# TWO METRES COUNTRIES WORKED

Starting Figure, 8

- 20 G3HBW (DL, EI, F, G, GC, GD, GI, GM, GW, HB, LA, LX, OE, OH, OK, ON, OZ, PA, SM, SP)
- 19 G5YV (DL, EI, F, G, GC, GD, GI, GM, GW, HB, LA, LX, OE, OK, ON, OZ, PA, SM, SP)
- 19 G3CCH (DL, EI, F, G, GC, GD, GI, GM, GW, HB, LA, OE, OH, OK, ON, OZ, PA, SM, SP)
- 18 G3LTF, G6NB (DL. EI, F, G, GC, GD, GI, GM, GW, HB, LA, LX, OK, ON, OZ, PA, SM, SP), ON4BZ
- 16 G3GHO, G3KEQ, G5MA, G6RH, G6XM, PAØFB
- 15 G2XV, G3AYC, G3FZL, G4MW, GM3EGW
- 14 G2CIW, G2FJR, G2HDZ, G3BLP, G3FAN, G3HAZ, G3IOO, G3JWO, G3KPT, G3WS, G5BD, G6L1, G8OU, OK2VCG
- 13 G2HIF, G3BA, G3CO, G3DKF, G3DMU, G3DVK, G3GPT, G3NNG, G5DS, G6XX, G8VZ
- 12 EI2W, F8MX, G3EHY, G3GFD, G3GHI, G3JAM, G3OBD, G3PBV, G3WW, G5CP, G5ML, G8DR, GW2HIY
- 11 G2AJ, G2CZS, G3ABA, G3BDQ, G3GSQ, G3JZN, *G3KUH*, G3LHA, G4RO, G4SA, GSUD, G6XA, OKIVR
- 10 GZAHP, GZAXI, GZFQP, GZHOP, G3BK, G3BNC, G3DLU, G3GSE, G3KQF, G3LAR, G3MED, G5MR, G5TN, G8IC, GC2FZC, GW3ATM, GW5MQ
- 9 G2DVD, G2FCL, G3FIJ, G3FUR, G3IUD, G3LTN, G4LX, G8GP, GC3EBK, GM3DIQ
- GOSEDD, GARC, GAAEP, GAAGS, GABOC, GAEKX, GAGBO, GAHVJ, GAJHM/A, GASHA, GAMPS, GAOHD, GAVM, GSBM, GSBM

are fond of using for spacecraft control is 143.63 mc; this is brought in mainly for "local" working—that is to say, when the vehicle is within VHF range of USSR territory. As for some of the passes it would also be in U.K. range, it would be worth trying on this frequency when a big shot is announced. (Other frequencies are 9.019 and 20.006 mc, all these being pilot talking channels.)

Also in the space communicacontext, the tion Americans announced on March 12 that they are going to carry out another "needles" experiment—it will be remembered that the first test was abortive, because the bundles of dipoles failed to disperse in the manner expected. The idea is to form a reflecting belt round the earth, with the dipoles resonant at a frequency near 8000 mc. The radio astronomers are very angry about this, contending that it could cause serious interference their researches. Americans reject this argument, on the ground mainly that the density will not be enough to have much effect on frequencies off the fundamental, while the belt itself will be so narrow (about 5 miles wide, by 25 miles deep) as only to be within the aperture of a radio telescope for a comparatively short time.

When the first British satellite goes up (named Ionosphere Satellite S-51, or U.K. No. 1) on an American rocket, later this year, the control and operating frequencies will be in the band 136-137 mc. This is one of the internationally agreed bands for radio astronomical research.

At Jodrell Bank, they have been busy with Venus, making distance measurements by radar reflection, to get a new and more accurate value for the solar parallax, the fundamental unit of distance in astronomy. There are now three values - British, American and Russian—for the Sun's distance from the earth, respectively 92.956, 92.9555 and 92.868 million miles. It seems that it is impossible to reconcile these figures without much more information from the Russians.

The Telstar operation - space

# BRITISH ISLES TWO-METRE ZONE PLAN

Revision, March 1959.

Zone A: 144.0 to Cornwall, Devon, Som-144.1 mc. erset.

Zone B: 144.1 to Berks., Dorset, Hants., Wiltshire, Channel Islands.

Zone C: 144.25 to 144.5 mc. Brecknock, Cardigan, Gloucester, Glam., Gloucester, Hereford, Monmouth, Pembroke, Radnor, Worcester.

Zone D: 144.5 to Kent, Surrey, Sussex. 144.7 mc.

Zone E: 144.7 to Bedford, Buckingham, Fssex, Herts., London, Middlesex

Zone F: 145.1 to Cambridge, Hunts., 145.3 mc. Leicester, Norfolk, Northampton, Oxford, Rutland, Suffolk, Warwick.

Zone G: 145.3 to 145.5 mc. Anglesey, Caernarvon, Cheshire, Denbigh, Flint, Merioneth, Montgomery, Shropshire, Stafford.

Zone H: 145.5 to Derby, Lancs., Lincoln, Nottingham, Yorkshire.

Zone J: 145.8 to 146.0 mc. All Scotland, Northern Ireland, Isle of Man, Cumberland, Durham, Northumberland, West-

morland.

satellite relay—is now nearing the stage at which tests might be commenced. The Telstar equipment will consist essentially of a transponder operating on 4170 mc, i.e., it will re-transmit signals (speech and, horror of horrors, American TV) on command from the ground on the U.S. side. Reception will be at Goonhilly.

Cornwall, on an 85-ft. dish now

Ιf

completion.

American signals come in all right, the process will be reversed, and we will be treated (on the ordinary Band I BBC) to some such delectable item as a face-to-face actuality discussion between politicians, across the Atlantic. In such ways are the great achieve-

ments of science prostituted.

#### To Conclude ---

nearing

On a happier note: Let us revert to our own channels of communication and modes of propagation, and look forward to the season's EDX/GDX openings. For the next issue, the closing date is Wednesday, April 18, with everything addressed: A. J. Devon, "VHF Bands," Short Wave Magazine, 55 Victoria Street, London, S.W.1. Have a good Easter, go carefully, and join us again on May 4. 73 de A.J.D.

# AMATEUR MICROWAVE EQUIPMENT

ACTION OF 3 dB COUPLER—POWER RELATIONSHIPS—CONCLUSION

#### Part III

#### D. CLIFT (G3BAK)

The previous parts of this article were published in our February and March issues. The object has been to deal in a general way with the practicalities of amateur two-way communication on the centimetric bands, so that those who wish to explore this field will know in what direction to extend their reading, and what experimental work to undertake. The firm of W. H. Sanders (Electronics), Ltd., Gunnels Wood Road, Stevenage, Herts., are manufacturers of centimetric apparatus. and also publish at 10s. 6d. a very useful practical manual entitled "Experimental Microwaves," the scope of which is well expressed by its title.—Editor.

THE waveguide pieces necessary are simple and, except that the sizes get larger as we come down in frequency, are basically the same. The circuit diagram on p.42 of the March issue shows how the waveguide bits are connected up, and the photographs indicate representative assemblies for 5,600 and 10,000 mc. arranged so as to show the variations in components which may take place, whilst retaining the same basic method of operation. The essential difference between the units described, and previous ones used, is in the application of the 3 dB coupler. This offers the amateur a system which can be made with the simplest of tools, can be "tuned" so that it works, as opposed to methods which require the use of test gear (often not available) or on "cut-and-try" methods, and can even be made without the use of flanges. (The latter is not really as big an advantage

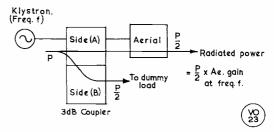


Fig. 4(A). Action of the 3 dB coupler during transmission
— and see text.

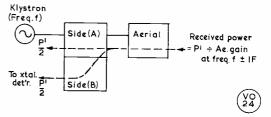


Fig. 4(B). This shows how the 3 dB coupler works on reception.

as it may appear, since often the bits are required separate for other jobs.)

As used in the systems shown, the operation of the 3 dB coupler is as follows:

Fig. 4 (a) shows the action when considered as a transmitting device. The power output of the klystron (P) is split into two halves, the used half passing through side (A) and on to the aerial. The unused half passes into side (B) and on to a dissipative load, i.e. we use only one half of the available klystron power, P/2.

Fig. 4 (b) shows the reverse action taking place when an incoming signal enters the aerial. This signal (P¹) also splits into two halves and, in this case, the used one passes through into side (B) and to the crystal detector. The unused half passes through side (A) and is either dissipated in, or reflected from, the klystron mount, *i.e.* we use only half of the incoming signal power, P¹/2.

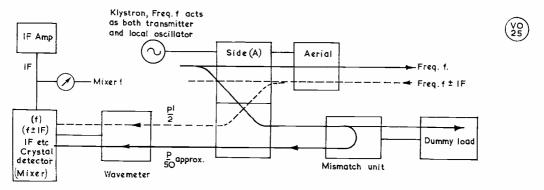


Fig. 4 (C). The combined action of Fig. 4(A) and Fig. 4(B), showing the function of the "3 dB coupler." It is this that simplifies the problem of two-way microwave working, in that it gives transmit-receive separation while using the same aerial (or horn) — see Fig. 3, p.42, March. This coupler can be made for any band within the amateur microwave range.

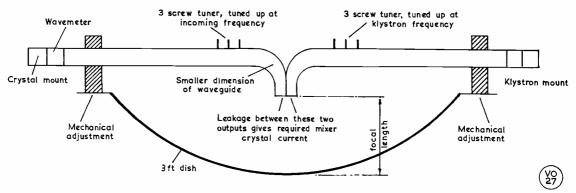


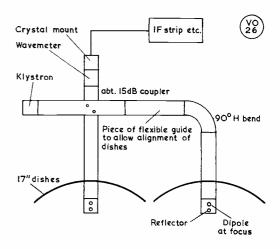
Fig. 5. The single 3 ft. dish system is advocated by G3BAK because it gives easy setting up, both mechanically and radio-wise. As over a long distance microwave path accurate aiming is involved, this is o viously easier to achieve with one dish rather than with two.


In exposed locations, wind pressures can distort the aiming of the dish.

Fig 4 (c) shows the action in practice when both these events take place simultaneously. This diagram brings in the additional elements added to the system to make it practical. Interposed between the coupler (side B) and the load is a mis-matching unit, consisting simply of one or two 6 BA screws which can be made to protrude into the guide. By means of this, a small amount of the power P/2 in side (B) is reflected and feeds back into the crystal, to produce the necessary amount of DC current for mixing to take place. A wavemeter is also interposed between the coupler and the crystal and, at resonance, takes a small amount of the power passing towards the crystal and produces a dip in the indicated current. This indication is, of course, the klystron frequency.

The nett result is that there is a total loss of 6 dB

Fig. 5(A). It is possible, in amateur microwave working, to use a twin-dish system, as shown here. In this case, the dishes are 17 ins. in diameter and a directional coupler is incorporated.





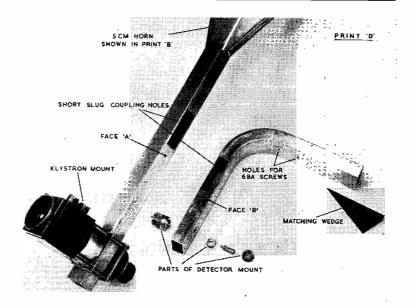
Some microwave transmitting aerials. The horn for the 12 cm band (2400 mc) is to the dimensions of WG8 (see Table I, p.657, February) and gives a gain of 17 dB; it is made from thin tin-plate. The 5 cm band horn fits waveguide WG14 and shows a gain of 21 dB. Similarly, the 3 cm horn, made in brass to fit a WG16 section, has a gain of 22 dB. The 3 cm paraboloid is a surplus item with a homemade feed and shows a gain of 31 dB on the 10,000 mc band. The Q-band double coupler (by W. H. Sanders, Ltd., Stevenage, who can supply all these parts) is used as a reflectometer for tuning-up purposes. The small X-band horn and the TS36 horn are ex-Govt. surplus and are for 3 cm.

 $(2 \times 3 \text{ dB})$  compared with, say, the twin-aerial system. The advantage, however, in this respect is that we can now use one larger dish, and get back the 6 dB lost, At G3BAK, this is, in fact, done by changing from a 17 in. to a 3 ft. dish, which is still far easier to set up and handle than two of the smaller ones. Other important advantages are that the klystron is now looking into a good load all the time (provided that the aerial is matched, of course), and this results in easier tuning and better modulation.

The layout of the two-dish system is Fig. 5 (a), and that of a single dish (even higher gain) system is shown in Fig. 5. The latter has been dropped temporarily, since it requires access at each side of the dish. as opposed to the single entry 3 dB coupler system.

The photographs show the general arrangement of the parts in a 3 cm. (10,000 mc) and a 5 cm. (6,000 mc) set-up. The Riblet

(6,000 mc) set-up. The Riblet hybrid junction (the 3 dB coupler type described above) is shown before assembly, and the hole in the thin side of the waveguide should be made 0.66 of the waveguide wavelength in all cases. In the 5,600 mc model, the length of the cut-out is 2.12 inches. Care should be taken during assembly to align the two waveguides carefully, and also to prevent excess solder forming blobs inside the tube. All the components of the 3 cm. assembly have been



A 5-centimetre amateur band assembly before coupling up, where faces "A" and "B" join together. The klystron and crystal mounts are ex-Govt, salvage (TS35 X-band Test Set), and the klystron probe depth is variable. The bend is not essential and was only included to shorten the distance from the coupling hole to the horn.

home-made, and have worked quite well. The commercial components shown in the assembly [by permission of W. H. Sanders (Electronics) Ltd.] give a much smaller assembly than the home-made ones and, hence, can be shown in greater detail.

The variation in the size of the components for the different frequency bands is well illustrated in the photographs, which also give details of the various components.



On the left, the new (American) National NC-155, an amateur-band double conversion superhet with full spreading over the bands 80-6 metres (3.5 to 50 mc); variable IF selectivity from 0.6-5.0 kc; a sensitivity claimed to be better than 1 µV for a 10 dB signal-noise ratio; and what is described as "planetary 60:1 tuning," For SSB reception, there is a separate product detector, sideband AGC, and a BFO calibrated for USB/LSB. Other features are band-edge calibration, automatic noise limiter and an edge-reading S-meter which follows on all reception modes. The receiver on the right is the National NC-105, a general-coverage design in the same category, having a frequency range of 550 kc to 30 mc in four bands. It also has a Q-multiplier, a product detector and a series gate type noise limiter. Calibration charts are supplied for the amateur and broadcast short-wave bands.

# NEW QTH's

This space is available for the publication of the addresses of all holders of new U.K. callsigns, as issued, or changes of address of transmitten already licensed. All addresses published here are reprinted in the U.K. section of the "RADIO AMATEUR CALL BOOK" in preparation. QTH's are inserted as they are received, up to the limit of the space allowance each month. Please write clearly and address on a separate slip to QTH Section.

- G3DKJ, P. Edwards, Northside, Hightown Road, Ringwood, Hants. (Re-issue.) (Tel.: Ringwood 243.)
- **GW3ITD,** M. R. Davies, 5 Hill-field Place, Parcllyn. Aberporth, Cards.
- G30WR, I. A. Brown, 21 Beechcroft Road, Grantham, Lincs.
- **G30XJ,** Cadets Amateur Radio Society, R.A.F. Technical College, Henlow, Beds.
- G3PJD, T. A. Doncaster, 30 Compton Drive, Grimsby, Lincs.
- G3PMZ, Amateur Radio Club. Royal Signals (T.A.), Signal House, Score Lane, Liverpool, 16.
- G3PNB, E. G. Mason, 154 White Lion Road, Amersham, Bucks.
- G3PPQ, N. MacKinnon, 13 Newington Road, Ramsgate, Kent.
- G3PPU, P. J. Smith, The Cottage, Little London, Basingstoke, Hants.
- **G3PQM**, M. Thorp. 1 Coppins Road, Clacton-on-Sea, Essex.
- G3PRI/T, D. Quigley, 142 Belle Vue Road, Cowes, Isle of Wight.
- G3PRM, J. Forsyth, 11 Church Street, Alvaston, Derby.
- G3PRW, J. C. Dolan, 108 Bodley Road, New Malden, Surrey. (Tel.: MALden 4281.)
- **G3PSA**, J. M. Bowman. Apple Trees, Swaffham Bulbeck, Cambridge.
- GM3PSP, A. J. Masson, 20a Merchiston Park, Edinburgh, 10. (Tel.: FOU 5617.)
- G3PTA, F. F. Pullin, 15 Longway, Barrow-in-Furness, Lancs.
- G3PTN, Z. Chowaniec, 3 Toronto Place, Leeds 7, Yorkshire.
- G3PTO, J. A. Reynolds, 2 Ashfield Road, Wobaston Estate, Fordhouses, Wolverhampton, Staffs.
- G3PTQ, T. J. Chapman, 25 Desmond Avenue. Cherry Hinton, Cambridge.

- G3PTS, G. M. Holt, 21 Manor Road, Eastwood, Notts.
- G3PTU, D. J. Long, 11 Wetherby Road. Acomb, York.
- G3PTV, D. Critchlow, 63 Gattison Lane, Rossington, Doncaster, Yorkshire.
- G3PUA, C. W. Timmins, 4 Tarnway Avenue, Thornton Cleveleys, Blackpool, Lancs.
- G3PUI, J. C. Pellatt, 14 Broom Mead, Bexleyheath, Kent. (Tel.: Crayford 22077.)
- G3PUQ, N. Semmens, 5 Treruffe Terrace, Redruth, Cornwall.
- G3PUX, I. S. Champion, Mill Bungalow, Wisborough Green, Billingshurst. Sussex. (Tel.: Wisborough Green 322.)
- G3PVA, P. J. King, 10 Holne Chase, Morden, Surrey.
- **G3PVI,** D. J. Gibbs. Orchard Way, Steyning, Sussex. (*Tel.: Steyning* 2287.)
- G3PVJ, H. D. Coltman, 301 Micklefield Road, High Wycombe, Bucks.
- **G3PVN**, C. J. Holladay, Maryland, Spicer Road. Exeter, Devon.

#### CHANGE OF ADDRESS

- **G2DWN,** S. Hibbert. 112 Bramhall Lane, Davenport, Stockport, Cheshire. (*Tel.: STE 6325.*)
- GM3BST, J. B. Tuke (ex-G3BST), Felsberg, Fetler Road, Bridgeof-Weir, Renfrewshire.
- G3BX, C. J. Sanders, Twineham Grange, nr. Bolney, Sussex. (Tel.: Bolney 394.)
- G3GWI, N. Spivey, 80 Melton Avenue, Clifton, York.
- **G3IDR,** R. D. Raby, 35 Caldbeck Drive, Woodley, Berkshire.
- G3IGJ, G. T. Brown, 16 Wingfield Road, Trowbridge, Wilts.
- G3IOE, A. H. Edgar, 10 Western Avenue, West Denton, Newcastle-on-Tyne, 5.

- G3JYA, E. A. Smith. No. 265 W.O.M.Qs., R.A.F. Station, Marham, Kings Lynn, Norfolk.
- G3LQX, M. A. Nicolaides (ex-ZC4MM), c/o Signals Office, R.A.F. Station, St. Mawgan, Newquay, Cornwall.
- G3LYK/A, W. McLardy, c/o Officers' Mess, R.A.F. Station, Waddington, Lincoln.
- G3MEJ, P. J. Tew, 60 Fieldend Road, London, S.W.16.
- G3MGI, D. Binns, 80 Gipton Wood Road, Leeds 8, Yorkshire.
- G3MWZ, P. Casling, 31 Fiskerton Road, Cherry Willingham, Lincoln. (Tel.: Reepham 243.)
- GM3MXN, T. Sorbie, 60 Mabel Street, Motherwell, Lanarkshire.
- G3MXZ, R. Wesson, 58 Rochester Road, Linthorpe, Middlesbrough, Yorkshire.
- G3NNP, M. L. Luff, Imperial College Field Station, Silwood Park, Sunninghill, Ascot, Berks.
- G3NRW, A. I. H. Wade, 20 Upper Pines, Woodmansterne, Banstead, Surrey.
- G3NSY, F. J. Hall, 2 Ashford Drive, Sedgley, Dudley, Worcs.
- G30AZ, J. Akehurst (ex-DL2VM/ 5A4TZ | DL2BC | GW30AZ), 1 Stevens Cottage, Bridge Street, Ipplepen, Newton Abbot, S. Devon.
- G30CX, J. Boulter (ex-GW30CX), 175 West Drive, Cleveleys, Blackpool, Lancs.
- G30GY, S. H. Andrews, 16 Latham Road, Blackrod, Chorley, Lancs.
- G30UF, D. A. Evans, 80 Argyle Road, Ealing, London, W.13.
- G30UL, University of Liverpool Amateur Radio Society, c/o 2 Bedford Street North, Liverpool, 7. (Tel.: ROYal 4744.)
- G3PQF, D. H. Dell, 40 Field Way, Aldershot, Hants.

Mention Short Wave Magazine when writing to Advertisers

— It helps you, helps them and helps us

# THE MONTH WITH THE CLUBS

# By "Club Secretary"

(Deadline for May Issue: April 13)

(Address all reports for this feature to "Club Secretary")

EVER since the echoes of the last MCC died down, we have been receiving requests and suggestions from Clubs for more competitive events designed to keep Club stations on their toes. These have been carefully considered, always with the feeling that it would be impossible to organise another full scale Contest on the lines of MCC, since most week-ends throughout the year are occupied by at least one event of some kind.

Accordingly, it has now been decided to run a kind of "League Table" for Clubs by initiating a small, short-duration competitive event every month. This monthly "task" will be set well in advance, and the points-scoring system clearly set out. Clubs will then be able to send in their claimed scores with the usual report each month, and we will publish a Table or Ladder showing the monthly competition result, and a running total, throughout the year.

The whole idea is to provide a standing monthly competition for Club stations operated by members, which can be entered either regularly each month, or whenever desired. Those who are familiar with what are known as postal matches in other forms of interclub competition, e.g., small-bore rifle shooting, will see the analogy. Logs will not be required—simply a signed statement that all has been above-board.

These events will be for Club stations only (not members' private stations) and will accordingly be set on weekdays, since many Clubs do not have access to their clubrooms at week-ends. The first event is scheduled for the latter part of April and the first ladder will appear in the June issue. Details of the April event appear in the panel on p.103, from which it will be seen that clubs, for their convenience, may choose whichever one of three dates suits them best. Total operation—three hours; but of course clubs may (if they find it possible to do so) operate on all three days and choose the best log for entry. A new event will be announced each month, always for about a fortnight after current publication date, which gives time to prepare and to get the log in by the following deadline date.

Burnham-on-Sea hold their monthly meeting on April 10, when G5DW will talk on Two Metres; this will be at 8 p.m. in the Crown Hotel. Bury met the Eccles Club for an inter-Club Quiz during March; plans are now on hand for them to run an R.A.E. Course, and Morse lessons are already under way at the home of one of their members.

Cannock Chase meet on the first Thursday of the month at the White Lion Inn, Bridgtown, 7.30 p.m.; their annual dinner will be in April (date not yet announced). A social evening will be held in the Clubroom on April 12.

The last two **Cornish** meetings were held at Falmouth and at Redruth; subjects covered included Erection of Aerial Masts and G3OCB's SSB transmitteer; their AGM will be at the Ambulance Hall, Redruth, on April 4.

Exeter, at recent meetings, had a talk and demonstration on G2FCl's Top Band Transmitter/Receiver and his VHF receiver; and an SWL evening. The March meeting took the form of "Ask Me Another"—a competitive event between the Torquay and Exeter clubs; April 3 was booked for a talk on Tape Recorders.

Greenford report that they have a "young and healthy look," with an average of 18 being maintained (but they don't say whether they mean age or numbers!). New calls within the Club are G3PJQ, 3POZ, 3PSC and 3PRU; meetings are at Room 1, Greenford Community Centre, Oldfield Lane, on alternate Fridays at 8 p.m. On April 13 there is a Junk Sale, and on the 27th a Construction Contest.

Grimsby meet fortnightly at the Abbey (RAFA), Abbey Drive West, next dates being April 12 and 26; they held their Annual Dinner on March 22 at Darley's Hotel, Cleethorpes. Halifax will hear about Surplus Conversions from G3MAX on April 17, and at the following meeting, May 8, G5YV will talk on "Life on Two Metres."

Harrow meet on April 13 for a talk on Transistor Applications; on the 27th a member's rig will be dissected in a "spontaneous discussion on members' shacks." May 11 is the date for a Junk Sale; alternative dates are Practical Evenings, and R.A.E. and Morse instruction are provided every week; a comprehensive kit of tools is now available for members' use on their own equipment on the Practical Evenings.

## NEW CONTEST EVENT FOR CLUBS

Starting this month, a new Club competition is inaugurated, shorn of all complication and devised to give Club stations an interesting operational exercise every month. See discussion on this page and rules for Round 1 on p.103.

# Names and Addresses of Club Secretaries reporting in this issue

ACTON, BRENTFORD & CHISWICK: W. G. Dyer, G3GEH, 188 Gunnersbury Avenue, London, W.3. A.R.M.S.: N. A. S. Fitch, G3FPK, 79 Murchison Road London E.10.

A.W.R.A.R.S.: Maj. D. W. J. Haylock, G3ADZ, 3 Norris Gardens, Grange Estate, Havant, Hants.

BARNSLEY: P. Carbutt, G2AFV, 19 Warner Road, Barnsley.

BRADFORD: M. Powell, G3NNO, 28 Gledhow Avenue, Roundhay, Leeds 8.
BURNHAM-ON-SEA: M. Lillington, G3JFY, 19 St. Mary's RAUMHAM-ON-SEA: M. Lillington, G3JFY, 19 St. Mary's Road, Burnham-on-Sea. BURY:F. Stocks, G3IVG, 5 Waingate, Rawtenstall, Rossendale, CANNOCK CHASE: N. H. Hyde, G3PJM, 91 Pelsall Lane, Rushall, Walsall.
CHILTERN: J. W. Woods, G3OQC, 40 Woodcock Avenue, Naphill, High Wycombe.
CORNISH: W. J. Gilbert, 7 Poltair Road, Penryn.
CRAWLEY: R. G. B. Vaughan, G3FRV, 9 Hawkins Road, Tilgate, Crawley.
CRYSTAL PALACE: G. M. C. Stone, G3FZL, 10 Liphook Crescent, London, S.E.23.
DORKING: J. Greenwell, G3AEZ, Wigmore Lodge, Beare Green, Dorking.
EAST KENT: D. Williams, G3MDO, Seletar, New House Lane, Canterbury.
EXETER: S. Line, 46 Roseland Crescent, Heavilree, Exeter, FLINTSHIRE: H. T. Jones, GW3NQP, Bedwyn, Queens Walk, Rhyl.

REFENEGRED E. Grav. G3CPS, LH. Payenger, Park, Pond. GREENFORD: E. Gray, G3CPS, 111 Ravenor Park Road, Greenford. G. Glaries, 130 Hainton Avenue, Grimsby. HALIFAX: G. Sunter, 24 Booth Fold, Luddenden Foot, Halifax. HARROW: A. C. Butcher, 95 Norval Road, North Wembley. HASTINGS: W. E. Thompson, G3MQT, 8 Coventry Road, St. Leonards-on-Sea.

HULL: D. Cocking, G3OMO, 24 Skirbeck Road, Gillshill Road, Hull. I.R.T.S.: T. O'Connor, E19U, 280 Collins Avenue, Whitehall, Dublin.

LIVERPOOL UNIVERSITY: K. Taylor, G3NNW, Liverpool University A.R.S., 2 Bedford Street, Liverpool 7.

MANCHESTER: A. B. Langfield, 2 Rowland Street, Moston, Manchester 10.

MIDLAND: C. J. Haycock, 29a Wellington Road, Birmingham 20.
MITCHAM: M. Pharaoh, G3LCH, 1 Madeira Road, Mitcham.

Robinson, G3MDW, Candy Cabin, NORTHERN HEIGHTS: A. Robinson, G3MDW, Candy Cabin, Ogden, Halifax.
NORTH KENT: B. J. Reynolds, G3ONR, 49 Station Road, NORTH NOTTS: E. N. Badger, G3OZN, 20 Tennyson Drive, Worksop.
NOTTINGHAM: T. Kirk, G3OMK, 33 Sunnydale Road,
Bakersfield, Nottingham.
PETERBOROUGH: D. Byrne, G3KPO, Jersey House, Eye, Peterborough.
PLYMOUTH: R. Hooper, 2 Chestnut Road, Peverell, Plymouth.
PURLEY: E. R. Honeywood, G3GKF, 105 Whytecliffe Road, Purley.
I.B.C.: W. E. Harris, G3DPH, 4 Glanville Place, Kesgrave, R.A.I.B.C RIGATE: F. D. Thom, G3NKT, 12 Willow Road, Redhill. RHONDDA VALLEY: A. Chapman, Royal Hotel, Trealaw, Rhondda.
ROTHERHAM: S. J. Scarbrough, 25 Crawshaw Avenue, Sheffield 8.

SILVERTHORN: K. Marley, G3EIO, 17 Lucton Avenue, Buckhurst Hill, Essex.

SLADE: C. N. Smart, 100 Woolmore Road, Birmingham 23.

SOUTH BIRMINGHAM: T. W. Legg, Flat 3, 80 Alcester Road, SOUTH BIRMINGHAM: 1. W. Legg, Flat 3, 50 Alecsici Road, Birmingham 13.

SOUTHGATE: R. W. Howe, G3PLB, 162 Victoria Road, London, N.22.

SOUTH HANTS: G. J. Meikle, G3NIM, 34 Victoria Road, N. M. Legg, Flat 3, 50 Alecsici Road, 162 Plants 162 P Netley Abbey SOUTH MANCHESTER: M. Barnsley, G3HZM, 11 Cemetery SOUTH MANCHESTER: M. Barnsiey, G3HZM, 11 Cemetery Road, Denton, Manchester.
SURREY (CROYDON): S. A. Morley, G3FWR, 22 Old Farleigh Road, Selsdon, South Croydon.
SUTTON & CHEAM: F. J. Harris, G2BOF, 143 Collingwood Road, Sutton.
THAMES VALLEY: K. A. H. Rogers, G3AIU, 21 Links Road, TORBAY: Mrs. G. Western, G3NQD, 118 Salisbury Avenue, Barton, Torquay.

WIRAL: A. Seed, G3FOO, 31 Withert Avenue, Bebington.
WOLVERHAMPTON: J. Rickwood, 738 Stafford Road,
Fordhouses, Wolverhampton.

YORK: N. Spivey, G3GWI, 80 Melton Avenue, Clifton, York.

Hastings report consistently good attendances, and their fortnightly meetings are programmed for some months ahead; on April 10 G3MME will talk about Electricity Distribution, and on April 24 G6QB will present "Radio Miscellany." Hull recently held their AGM and re-elected their chairman and treasurer; G3OMO is the new secretary (see panel for QTH). They meet on the second and last Tuesdays at the Royal Oak Hotel, Ferensway, and the April 10 meeting will cover Workshop Practice.

Liverpool University have obtained some equipment and are now active (Ten metres to One-Sixty) with about a dozen operators available; the hon. secretary would be pleased to hear from his "opposite numbers" in other Universities and Technical Colleges. Recent activities have included visits to Granada TV and the Dock Radar installations, talks on RTTY, Two Metres and Colour TV.

Manchester will meet on April 11 (Practical Night), 18th (Morse and R.A.E.) and 25th (Lecture, subject unknown). They have arranged a trip to Lake Windermere and Morecambe for Sunday, May 20, when they hope to operate from the coaches, signing G3HOX/M, and also to have G3HOX/P on from Westmorland, using kite aerials on Top Band. Details of this trip from the hon. secretary.

Northern Heights have recently heard a talk by G6BX on his Interlaken holiday, and one by G3GJV on his mobile activities; on May 2 they are visiting Leeds and Bradford Airport, and on May 16 G3OGV will be discussing Converters for Two and Four. A visit will be paid to Holme Moss TV station on May 30. North Kent will be addressed on "Getting Mobile," by members of the A.R.M.S., on April 12; they meet again on the 26th (to be arranged) and May 10 is the date for their AGM. Peterborough, for their March meeting, visited the local automatic telephone exchange.

Purley are holding a Junk Sale on April 6 and a ragchew session on the 20th, both at the Railwayman's Hall, Whytecliffe Road; visitors welcome, and asked to note that access is by the side entrance. Rotherham have recently met for their AGM and for a lecture by G3GJF on the G2DAF Receiver; a full programme has been arranged for the coming season, including a Beginner's Course, Morse classes and many interesting lectures.

Slade will be hearing about Aerials from G3HHD

#### CLUB PUBLICATIONS RECEIVED

We acknowledge, with thanks, receipt of the following Club Publications: A.R.M.S. (Mobile News, February); South Birmingham (QSP, February); I.R.T.S. (IRTS News, February); Wolverhampton (Newsletter, March); Southgate (Newsletter, March); Reigate (Newsletter, February); Purley (Splatter, March); Hastings (Natter-Net Notes, March); North Kent (Newsletter, February and March); Mitcham (Newsletter, February); Midland (News Letter, February) Grystal Palace (Newsletter, February and March); A.W.R.A.R.S. (Broadcast, Winter 1961/62); R.A.I.B.C. (Radial, March); South Hants (QUA, March); Nottingham (News Letter, February)March); Surrey (SRCC News, March); Wirral (News Letter, Vol. 15, No. 4); Enfield (Newsletter, No. 9, Vol. 13); and I.H.H.A. (Newsletter, January).

on April 6, and April 20 is the date for their Evening D/F Contest. Sutton and Cheam recently held their annual construction contest and the Annual Dinner.

Wolverhampton have a Ragchew on April 9; on the 23rd (Easter Monday) there will be no meeting. Then on the 29th they are much taken up with the Trentham Gardens Mobile Rally. Southampton will meet on April 14 (7 p.m.) in the lecture theatre of Lanchester Building, Southampton University, for a talk on SSB by G3HLW. Their D/F Hunt has been provisionally fixed for May 20—further details next month. Attendances have been good, but more members and visitors will always be welcome.

Rhondda Valley held their Annual Dinner in March despite conditions which included a blizzard and the disruption caused by the smallpox outbreak. However, it turned out to be a cheerful and successful night.

York are now meeting fortnightly at their Hq. in Fetter Lane; intervening weeks there will be meetings when the Club Tx is on the air, CW practice will be held, and technical or topical discussions will be harranged. Formal nights for April are the 12th and 26th, the former possibly taking the form of a visit to the local Electricity Works.

Midland meet on April 17 for a lecture-demonstration (by IBM) on Electronic Data Processing. This will be at Norfolk House, Birmingham Ringway. Normal meetings are on the first Thursday and third Tuesday, at the Midland Institute.

Reigate held a very successful Annual Dinner, attended by thirty-nine members, wives and visitors, including a large party from Crawley, continuing a close association between the two Clubs. On April 14 G6QB will be talking on Forty Years of Amateur Radio—at The Tower, Redhill, 7.30 p.m.

Crystal Palace held their AGM and elected G3BCM chairman, G2LW treasurer and G3FZL secretary. Tuesday meetings are discontinued, in view of the possibility of finding a more suitable meeting place, but the usual meeting on the third Saturday at Windermere House Annexe, Westow Street, Crystal Palace (8 p.m.) will be continued until June. On April 21 they will be holding the second round of the Quiz Contest.

Silverthorn meet at 8 p.m. on the first and third

# "LEAGUE TABLE" CONTEST FOR CLUBS Round 1—April 24, 25, 26

#### RULES

- Club stations located in Clubrooms or Headquarters premises may compete, but not members' private stations.
- 2. The event will take place between the hours of 1800 and 2100 GMT on the three days April 24, 25 and 26, but an entry for scoring is restricted to any one of these days.
- 3. Operation for Round 1 will be on 14 and 21 mc, CW or Phone, the object being to make contacts *outside Europe* with as many Zones and Countries as possible. No country or Zone within Europe will count for points.
- 4. Scoring will be on the basis of one point for each country or prefix area worked and five points for each Zone worked. Only one station in each country or prefix area will count for scoring purposes. The Zones are as defined in the DX Zone Map, obtainable from our Publications Department.
- 5. No detailed logs need be submitted, but we require, for each monthly event, a claim showing (a) Stations worked; (b) Frequency Band; (c) Phone or CW; (d) Points scored for each country and Zone, with total. Claimed score to be submitted at same time as Club report—by May 11 for June issue.
- 6. This claim must be accompanied by a declaration, signed by two members of the Club committee, to this effect: "We hereby certify that our Club station G.... was operated in accordance with the licence conditions at all times, and that this list is a true record of stations worked."

NOTE: The claim may be submitted for any one of the days April 24, 25 or 26, between the times of 1800 and 2100 GMT. The day chosen must be indicated.



Fridays, at the South Chingford Community Centre. On the second Friday members form a Top Band net, during which the unlicensed members of the Club divide themselves up among the seven transmitting members' shacks.

Thames Valley will be meeting on April 7 to hear G5WP give a talk on a subject of his own choice.

Taken at a recent meeting in the club-room of the Reigate Amateur Transmitting Society, when the hon. treasurer, G3KAX, was prising their subs. out of G3BBR, G3NKS (pipe), G3PNA, and SWL's Seaman and Eldridge. Reigate is one of the more active local groups in the London area, and they publish their own monthly news-sheet, "Feedback."

On May 2, G4ZU will be talking to them about his FB5 Multiband aerial, and this meeting will be at Thames Valley's headquarters, but combined with other local clubs.

Torbay held their annual Dinner and Prizegiving in March at the Abbey Lawn Hotel, with the Corporation's publicity officer as guest of honour. The April meeting is their AGM. All meetings on the second Saturday, YMCA, Castle Road, Torquay.

Crawley report a very successful Annual Dinner on February 24, with 46 members and friends, including a large party from the Reigate club, assembled at The Apple Tree. On April 25 G2UJ will be discussing "Project Oscar."

The first meeting and official founding of a new club at Hounslow will take place on April 9 at Flat 3, 270 Twickenham Road, Isleworth, at 7.30 p.m. All interested amateurs, SWL's, YL's and XYL's are invited to attend, and refreshments will be available next door at The Jolly Gardeners. Those who propose to turn up are asked to contact G3PJG (12 Downs View, Isleworth, or ISL 5727).

Nottingham report a fair level of activity, and now publish a news letter. Recent events have included a visit to the Derby Club's junk sale, a Film Show and their AGM; see panel for new secretary's QTH.

Barnsley are looking for a QTH for a permanent club station. Meanwhile, at the King George Hotel, Peel Street, they will meet on April 13 for an Open Night and on the 27th for a lecture by G6LZ on VFO/CO mixers.

North Notts are taking part in the Worksop

#### CLUB NEWS IN BRIEF

Bradford: April 10 and 25, at 66 Little Horton Lane. 7.30 p.m. April 11 and 25, at Room No. 4, 119 Green Derby:

Lane, Derby,
April 10, Informal Meeting at Wheatsheaf:
April 24, Demonstration (G3LHC) at
Star and Garter.
April 27, at Standard Hotel, Harcourt
Street, Dublin.
May 8, AGM at the Civil of Society Dorking:

I.R.T.S.:

Plymouth:

May 8, AGM, at the Guild of Social Service, New Marlborough House. April 19, Film Show; May 17, SSB Lecture by G5BJ, at Friends' Institute, 220 Moseley Road, Birmingham 12. South Birmingham:

Acton, Brentford and Chiswick:

April 17, at AEU Club, 66 High Road, Chiswick, 7.30 p.m. Last Thursday of month, at British Legion Hall, St. Mary Street, High Wycombe. April 30, Film Show at the Railway Hotel, Prestatyn Chiltern: Flintshire .

Prestatyn. Wirral . April 18, Lecture by local TA Unit (Sigs): May 2, Constructional Techniques, by G2AMV and G3CSG.

Rotary Club Exhibition, at the Bentinck School, Worksop, April 26-May 2. An HF-band station and a separate Top Band outfit will be signing GB3RCW on Phone and CW. Recent lectures, on TVI Suppression, Mobile Operating and the 888A receiver have all

been well attended.

South Manchester meet on April 6 (Simple Transmitters and Modulation, by G3HZM), April 13 (SSB Techniques, by G3GRO) and April 27 (Junk Sale). On May 4 there will be an Open Night, with the Club Tx, G3FVA, on 160 and 80 metres.

Surrey (Croydon) met on March 13 for a Mullard lecture on Practical Applications of Transmitting Valves; April 10 is the date for their 21st AGM.

# **G4GZ's BARGAINS**

VALVES: EA50, EF50, I /6. 6H6M, EB34, 6K7G, 2/-, 2X2, 6B8G, I2SC7M, EF36, EF50(S), 2 /6. 6AL5, 6AM6, ARPI2, AR8, EAC91, EB91, EF91, EL32, TT11, VP23, Z77, 3/-, I.4, 6C4, 6J6, EF39, 3 /6. 6AC7M, 6SN7GT, 1626, 1629, DC70, DF73, DL70, 4/-, 6AK5, 6J76, 6ST7M, I2A6M, I2K7G, I2Q7G, I2SJ7M, 35Z4G, 959, EBC33, 5/-, 3Q4, 6BH6, 6BJ6, 6F6M, 6K8G, 6SJ7M, 6SL7GT, 6X4, 5/6. 1S5, RS, 6AU6, 6BA6, 6/-, 12AU7, 12AT7, 80, KT33C, ECC81, ECC82, PY80, 6/6. 12AT6, 616G, 6V6G, 12AU6, 12BE6, 12CBM, 42, GT1C, PCF82, PY83, VR150/30, 7/6, 2A3, 6AQ5, 6BW6, 6L7M, 12SQ7M, ECC84, EBF80, 8/6, 3A5, 6K8M, 6L6M, PCC85, 9/-, 50L6GT, EM80, 5R4GY, 6Q7GT, EL84, 9/6. 12K8M, DET24, EABC80, EC80, GZ32, VLS631, 10/-, 5763, 446A, ECH42, 10/6, 805, 3E29 (829B) 25/-, 4E27 (HK257B) 40/-. (HK257B) 40/-

Post/packing 6d. per valve. Free over £3.

SPECIAL OFFER for VHF men. EC80 (GGT 12 m/a pv.) original cartons, 3 for 20/- (P/P 1/6); 446A, 3 for 20/- (P/P 1/6); EF91, 6AM6 17/6 doz. (P/P 2/6).

AR88 Ceramic tube trimmers, 4 for 6/-. Smoothing chokes (10H 100 m/a), 3 for 21/-.

POTTED U.S.A. XFMRS. 230v. input; 32, 34, 36v. 2A O/P.,

MC METERS:  $3\frac{1}{4}$ " rd.fl.  $(2\frac{1}{2}$ " dial) 0–500 m/a, 0–30 m/a, 0–15v. AC (Ml. cal. at 50cps), 16/6.  $2\frac{1}{4}$ " rd.fl. (2" dial) 0–1 m/a, 22/6. 2" rd.fl. 0–500  $\mu$ A, 17/6. 0–30 m/a (5 m/a basic), 10/6.  $2\frac{1}{4}$ " rd. plug-in, 0–1500v. electrostatic, 19/6. 0–250  $\mu$ A, 22/6.

ET4336 TRANS. 190-250v. input. 10v., 10A, CT, 2½v. 10A CT twice, 35/-. B9A moulded v/hldrs. with screens, 11/6 doz. Micalex ditto, 13/6 doz. Pyranol 10mfd. 2Kv. oil-filled, 27/6. 25 PFD AIR SPACED CER. TRIMMERS, 3 for 5/-, 17/- doz. BSR MONARDECKS. New boxed, £6/10/-

All above except valves carr. paid U.K. mainland. SAE enquiries.

also EDDYSTONE RECEIVERS — FERROGRAPH TAPE RECORDERS — LEAK — QUAD — GARRARD — WHARFEDALE — GOODMANS, ETC. HI-FI EQUIP. MENT. FINEST SELECTION IN THE COUNTY.

#### JUHN ANGLIN

385, CLEETHORPE ROAD, GRIMSBY, LINCS. Tel. 56315

# **R208 COMMUNICATIONS RECEIVER**

FOR FIXED STATION OR MOBILE USE



- ★ 10 to 60 mc/s. (5-30 metres) in three switched wavebands
- $\bigstar$  6 valve superhet circuit with RF stage and 2 mc/s. IF
- ★ Built-in speaker BFO slow vernier tuning

A versatile communications receiver for the reception of C.W., M.C.W. or R.T. Operates from either 100-250 volts A.C. supply or 6 volt battery for mobile use. Separate RF/AF gain controls. Built-in speaker; phone, line and muting sockets. Audio output to 2 watts. Housed in a steel cabinet 23 x 17½ x 12½ inches. Weight 80 lbs.

In absolute new condition with full handbook

£11.19.6

Carriage 15/-

HENRY'S RADIO LTD.

5, HARROW ROAD, LONDON, W.2.

PADdington 1008/9.

Our specialities :

Valves and Tubes. Transistor Devices, Quartz Crystals, Components.

#### **SMALL ADVERTISEMENTS**

(" SITUATIONS " AND "TRADE")

9d. per word, minimum charge 12/-. No series discount: all charges payable with order. Insertions of radio interest only accepted. Add 25% for Bold Face (Heavy Type). No responsibility accepted for errors. Replies to Box Numbers should be addressed to The Short Wave Magazine, 55 Victoria Street, S.W.1.

#### SITUATIONS VACANT

A IR MINISTRY have vacancies for CIVILIAN RADIO TECHNICIANS at R.A.F. Sealand, Cheshire, and R.A.F. Carlisle, R.E.U., Henlow, Beds., for the servicing, repair, modification and testing of air and ground radio and radar equipment. Commencing salary (according to age) £630-£810 p.a.; max. salary £930 p.a. A limited number of houses may be available for renting at West Kirby, some 15 miles from Sealand.—Apply to Air Ministry, C.E.3h, Princes House, Kingsway, London, W.C.2, or any Employment Exchange, quoting City O/N 2427.

#### TRADE

GO ONE BETTER. Have your cabinets, panels, etc., stove-enamelled and lettered to your own or original specification. — For by-return quotations, contact: The Universal Productions (Enamellers) Ltd., 22 Aston Road North, Birmingham, 6. (Tel. Aston Cross 2987.)

WANTED FOR CASH: Good clean communication receivers and SSB equipment. Please state price. — Short Wave (Hull) Radio, 30/32 Princes Avenue, Hull. (Tel. 18953.)

QSL's and Logs by Minerva. The best there are.— Samples from Minerva Press, 2 New Road, Brentwood, Essex.

OSL CARDS AND LOG BOOKS, G.P.O. APPROVED. CHEAPEST, BEST. PROMPT DELIVERY. SAMPLES. — ATKINSON BROS., PRINTERS, LOOE, CORNWALL.

WEBB'S LOG BOOK for recording signals heard and worked; 112 pages  $9\frac{3}{4}$  in. x 8 in., approved format, semi-stiff covers. Excellent value; 6s. 1d. post free, or callers 5s. 4d.—Webb's Radio, 14 Soho Street, London, W.1.

OSL CARDS: Buff, blue, pink, green. 100, 14s. 6d.; 250, 23s.; 500, 40s.; 1,000, 75s.—Samples (s.a.e.): Reilly, Panxworth, Norwich, 56.Z.

RADIO AMATEUR COURSE.—A postal course for those wishing to take the Amateur Examination. A sound basic training in radio communication. Very reasonable terms. Send for brochure.—Premier School of Radio, 3 Kerry Crescent, Calne, Wiltshire.

#### READERS' ADVERTISEMENTS

3d. per word, min. charge 5/-, payable with order. Please write clearly, using full punctuation and recognised abbreviations. No responsibility accepted for transcription errors. Box Numbers 1/6 extra. Replies to Box Numbers should be addressed to The Short Wave Magazine, 55 Victoria Street, S.W.1.

FOR SALE: Eddystone 888A Rx, first-class condition, £80 o.n.o.?—Hattersley, Hill Top, Gallery Lane, Holymoorside, Chesterfield, Derbys. (Tel. 6040 after 6 p.m.).

A RC-5 Receiver, 100-150 mc, £4; Collaro Mk, III tape deck, £6. WANTED: Collins ART 13 xmitter and 52 receiver.—Brown, Pendref, Caersws, Montg., Wales.

MINIBEAM, BC-614 speech amp. with auto-transformer, Top Band PA and modulator, with p/pack; all in TU case. VFO with p/pack. Two S.T.C. moving-coil mics., Acos 36 xtal mic., B4 Tx modified, speech amp. and modulator. Offers all or separately.—G3BRJ, Trefaes, Westella Road, Yelverton, Devon.

13 813's (new), 25s. each; six 5763's, 5s. each. Dowkey T/R switch, 50s. Electronic Devices Model 3 El-Bug, £6 (cost over £11). 4X150 (new), 45s.—Box No. 2591, Short Wave Magazine, Ltd., 55 Victoria Street, London, S.W.1.

SALE: HRO-MX, good appearance, four coils covering all amateur bands; two HRO 6-volt power units, suitable 230v. AC power unit, £9 the lot. Hallicrafter 5/10, £4. All complete and working, but some attention necessary; carriage extra.—G5WW, Dovecote, Hunts Hill, Naphill, High Wycombe, Bucks.

PANDA EXPLORER, £50; Taylor valve-tester 45A, £6; unused Eimac 4X150, £11 pair; S.T.C., £8 pair. Carr. extra.—Box No. 2592, Short Wave Magazine, Ltd., 55 Victoria Street, London, S.W.1.

FOR SALE: BC-342N, S-meter, p/pack, £15 o.n.o.? HRO, all miniature valves, product detector for SSB, p/pack, £23 o.n.o.?—G3NFV, QTHR (Ashtead 2546).

POR SALE: HRO Senior Receiver, fitted with new miniature valves and modernised; requires realignment; reasonable offer? Transformer primary, 0-240 volts, secondaries 0-480 volts, 275-0-275 volts, 6·3 volts 2 amps., 6·3 volts 1 amp., 2·5 volts 10 amp.; ideal table-top transmitter; 28s. Transformer, ex-Admiralty, primary 0-230 volts, secondaries 500-0-500, tapped 350-0-350 volts 200 mA, 4 volts 4 amps., 4 volts 3 amps., 20s. Valves (new), U.S.A. manufacture, 616, 6AL5, 6AS6, 1s. 6d. each. Lighthouse-type 2C46, 2s. 6d. Postage extra.—Box No. 2593, Short Wave Magazine, Ltd., 55 Victoria Street, London, S.W.1.

OMMUNICATOR 2-metre Mobile Tx/Rx with transistor power unit; cost £90; few hours' use only; will accept £65. WANTED: American VHF Converter, Type AM913/TRC, 100/225 mc, in good condition.—Box No. 2594. Short Wave Magazine, Ltd., 55 Victoria Street, London, S.W.1.

MINIMITTER Mercury, like new, £49. HRO-5T (see February Short Wave Magazine), £20. 1 kW auto transformer, £3. HRO coils, 15s. each. Class-D Wavemeter, 230/250v.. £3. Commercial Top Band transceiver, transistorised PSU, £25. Labgear 2m. converter, £3. Commercial Sideswiper, £2. Multi-match modulation transformer, 200w., £3. RF 26-27 Units, 10s. each. "Valiant" Kit including Top Band, assembled, RF section wired and tested, modulator needs wiring; first £30 secures. Buyer collect or pay carriage; s.a.e., please. — Box No. 2595. Short Wave Magazine, Ltd., 55 Victoria Street, London, S.W.1.

WANTED: Geloso or Minimitter converter, firstclass condition; also 2-metre converter with PSU, suitable for AR88D.—Offers to: V. Williams, 84 Conway Road, Colwyn Bay, N. Wales.

# Tiger Service For You

## VHF TRANSMITTERS AND CONVERTERS

TR 2M Transmitter - 100 watts input, 144-146 Mc/s., crystal controlled: 80 guineas

2 metre Nuvistor Converter: £11.10.0

6BQ7A Converter: £9.5.0

## **HF TRANSMITTERS**

TIGLET — 10 watts input, 160 to 80 metres: Transmitter £24.0.0 PSU £12.10.0

TIGRESS - 50 watts input, 10 - 80 metres: 57gns.

TR 150X — 150 watts input, 10-80 metres: £105

TR 200X — 200 watts input, 10-80 metres: £170

Antenna Couplers, SWR Meters, Low-pass Filters, Band Edge Markers, etc.

Send S.A.E. to:-

# TIGER RADIO Ltd

SHOWROOM: 36A, KIMBERLEY ROAD, 116, KIMBERLEY ROAD, SOUTHBOURNE. BOURNEMOUTH. HANTS. Telephone: Bournemouth 48792

# Southern Radio's Wireless Bargains

# SOUTHERN RADIO SUPPLY LTD

II LITTLE NEWPORT ST., LONDON, W.C.2. GER 6653

SMALL ADVERTISEMENTS, READERS—continued

SELLING: Good HRO, Q5'er, PSU, manual, outputs 3/3000 ohms. 10 coils. B/Spread 80/20, HRO steel coil cabinet, muting relay, professionally aligned, spare dial, xtal, valves, PSU, £26. B2 Rx/ Augneti, spare dial, xial, valves, PSU, £20. B2 KX/PSU 6/250v., W/Band 80-metre RF stage, power output stage, no BFO, new valves, £5 10s. Signal Generator/Heterodyne Meter, 8-15, 140-250 mc, attenuator, xtal calibrator, 115v., £5. Delivered West Country, Midlands, S. Wales. — Call/phone weekends: G3NET, 91 Lower Bristol Road, Westonsuper-Mare Somerset (W-S-M 2779) super-Mare, Somerset. (W-S-M 2579.)

FOR SALE: AR88D, £40 o.n.o.? Or would exchange for Brenell Mark 5 Tape Deck.—L. Carrier, 47 Green Street, Eastbourne, Sussex.

SALE: Hallicrafters Receiver S-38C, 540 kc-32 mc, 110 volts, £17 10s. o.n.o.?—Alderton, 18 Lyndhurst Road, Coulsdon, Surrey.

WANTED: Marconi CR-150 Receiver; also scrap set for spares.—Price and details to: Joslin, 13 Talbot Road. Skegness, Lincs. (All letters answered.)

WINDSOR Meter 88A, £10. Four-gang 318 μμF, matching set "Stabqoils," 100 kc-30 mc IFT's, crystals, RFC, £10. Eddystone Bug Key, £3. Eddystone 898 S/M Drive, £2 10s. Q.C.C. 10x 1 mc crystal, £2. Transformers, valves, books; details sent.—Box No. 2596, Short Wave Magazine, Ltd., 55 Victoria Street London S.W.1 Victoria Street, London, S.W.1.

TRANSMITTER, pair 6146, Geloso VFO, PSU, £10 o.n.o.? FB QRO ATU, includes SWR relays, variable coil, etc., £3 10s. Two Wave-meters, Type C, fair condition, 1340/7510 kc, £3 each. Large commercial 'scope, untested, £6 10s.—G3LST, 31 Ingrave Road, Brentwood, Essex.

A MATEUR selling out: Complete station, 25w., all band, AM/CW, comprising R.107, £9; xtal conv., £2; modified TCS-12 Tx, £7; PSU, £3. Air tests; delivery 25m.—G3NRK, The Rectory, Sanderstead, Surrey. (Sanderstead 1366.)

MARCONI 390G Signal Generator for sale; excellent condition, with packing case, manual and calibration charts, as new; offers? Or would exchange for Top or all-band transmitter, or tape recorder.—O. Cairns, 35 Meadow Road, Sutton, Surrey.

PANDA CUB, 10-160m.. 25w. phone, 40w. CW. excellent condition, £30 o.n.o.? (carriage extra). (Surrey.) Owner going Hi-Fi and needs cash.—Box No. 2597, Short Wave Magazine, Ltd., 55 Victoria Street, London, S.W.1.

FFERS invited for American Pierson KE-93 Mobile Receiver, for disposal due enforced Mobile Receiver, for disposal due enforced abandonment of mobile plans; 12-valve double super (xtal 2nd osc.), amateur bands 10 to 160 metres, plus MW/BC; specially imported last year, cost £95; virtually unused, in original packing with manual, speaker, spare valves; beautifully made, very small. Jason "Monitor" Tuner Unit for VHF/BC, plus BBC and ITV Sound; factory-built and aligned, with power-pack, very neat; £10 (cost £22). Labgear lowpass filter, E.5034 (OK 150 watts), 42s. (cost £6).—Box No. 2598. Short Wave Magazine, Ltd., 55 Victoria Street, London, S.W.1. Victoria Street, London, S.W.1.

MOHICAN Communications Receiver for sale, mint condition; factory-tested and aligned; £35 cash.—J. C. Rhind, ZS5RM, 157 Cromwell Road. London, S.W.5.

SMALL ADVERTISEMENTS, READERS-continued

HEATHKIT Xmitter DX-40U and VF1U VFO. FB condition, £24.—(Phone Nottingham 76133), Merriman, 556 Berridge Road, West, Nottingham.

FOR SALE: Labgear LG.50 Tx, little used, excellent condition, £30. Present owner is restricted to 160m. at new QTH (Government establishment).—Box No. 2599, Short Wave Magazine, Ltd., 55 Victoria Street, London, S.W.1.

SALE: Heathkit Mohican with batteries and manual, first-class condition, £35, inc. postage.—Farrar, Photo Section, R.A.F. Waddington, Lines.

EDDYSTONE 840A, perfect condition, as new, £32 10s. Also R.107, little used, £8 10s.—Bumstead, 89 Udimore Road, Rye, Sussex. (Tel.: Rye 2342.)

R<sub>•</sub> 1132 RECEIVER, converted to cover 77 to 96 mc, modified 3-ohm output, guaranteed excellent FM reception; price £7, carriage paid. Also 12 Set, full working order, £10.—Wuille, 82 Nutley Crescent, Worthing, Sussex.

BC-348Q, internal power pack, modified front end, £9 or haggle; prefer buyer inspects; North London area. — Box No. 2600, Short Wave Magazine, Ltd., 55 Victoria Street, London, S.W.1.

PCR3, as-new condition, fitted with internal power pack and separate loudspeaker, £10 (no offers); buyer arranges delivery.—J. Allen, 9 Shere Avenue, Cheam, Surrey.

EDDYSTONE 888A; recent makers' overhaul; immaculate condition; S-meter. Eddystone speaker; money-back guarantee. Offers over £70. Buyer collects.—Rev. S. Smith. St. Mary's, Bathgate, West Lothian.

BK CABINET with Philips (8) dual-cone speaker, £8. R/C Bridge, £4. 40w. Phone Tx. Geloso VFO, 6146 PA; extensively TVI filtered. internal LPF. professional cabinet, with external modulator and power pack; £20 (all carriage paid).—Box No. 2601, Short Wave Magazine, Ltd., 55 Victoria Street, London, S.W.I.

FOR SALE: Professionally-built table-top Tx, 150 watts CW/Phone, fully metered and TVI-proofed; RF line-up Geloso 4/101 VFO (QV04-7), 5B/Z54M Buffer. 2/6146 PA; modulator 2/807 Class-B zero bias, Woden mod. transformer. and speech clipping; power requirements, 6-3 volts, 300 volts, 500-750 volts; little used, owner gone Sideband; price £38 10s. (carriage extra). Monimatch (reflected power indicator) 1 m/c meter, £3.—P. Champion, 7 Leonard Road, Streatham Vale, London, S.W.16. (Pollards 4508.)

800 A, perfect order, 18 months old only, matching speaker. Inspection invited. Buyer collects. £90.—Meaden. 38 Oakhill, Surbiton, Surrey.

WANTED: 10/15/20m. 3-element beam. Quad, rotator, indicator, mast or tower.—Specification and price to: G3NMH, Horncastle Road, Louth, Lines.

RADIATION MONITORS, utility Geiger counter, as currently advertised, complete with batteries, crystal earpiece and handbook giving basic Nuclear theory. Ideal for prospecting or experiments. This was bought four months ago and is in perfect and new order; cost £12 15s.; will accept £8.—Phone Burgh-Heath (Surrey) 3578.

# SHORT WAVE (HULL) RADIO

GSGX		s.	
NATIONAL NC 190X. 540 kc/s. to 30 mc/s.— General coverage, bandspread on Amateur Bands and on Broadcast Bands. Selectivity 5 kc/s. A.M., 3 kc/s. SSB, 600 cycles CW. Bandspread dial selector. "S" meter. 110 and 240v. A.C. mains	113	4	<b>а</b> . О
NATIONAL HRO "SIXTY." 1.7 to 30 mc/s.	185	0	0
HALLICRAFTERS SXIII. Selectable sidebands — notch filter — " S " meter	128	0	0
HALLICRAFTERS SX140. 80, 40, 20, 15, 10 and 6 HALLICRAFTERS SX101A. 80, 40, 20, 15 and 10.	56		0
Used demonstration only EDDYSTONE 770R. 19 to 165 mc/s	150 185	0	0
EDDYSTONE 840C. 550 to 30 mc/s HRO's with coils and P.S.U from	58 25	0	0
L.G. 300. RF section only	30 12	0	0
BIRDCAGE AERIAL. 20 and 15 LABGEAR 28 mc. BISQUARE	7	o	0
GELOSO/KW. Amateur Band Converter with P.S.U	14	10	0
MOSLEY CMI. 80, 40, 20, 15, 10. Crystal Control front end. Selectivity 2.5 kc/s. Noise Limiter — "S" meter. 240v. A.C. mains	86	0	0
GEC. BRT 400. 90 kc/s. to 33 mc/s. Excellent condition	75	0	0
EDDYSTONE 840C. Few months old — As new — 500 kc/s. to 30 mc/s	46	0	0
THE R.S.G.B. AMATEUR RADIO HAND-	1	14	0
Carriage extra on all the above ite	ms.		

30-32 PRINCES AVENUE, HULL

Telephone 18953

# SSB - AM - CW

NEW & FULLY RECONDITIONED TRANSMITTERS & RECEIVERS

Cost includes insurance and freight to you

# TRANSMITTERS—Power output, Reconditioned CENTRAL ELECTRONICS:

20A/458 VFO — 160–15M : 20W, SSB, CW — 7W, AM \$189 20A/458 VFO — 160–10M : 20W, SSB, CW — 7W, AM \$209 E. F. JOHNSON : Invader — 80–10M ; 100W, SSB, CW — 25W, AM ... \$590 HAMMARLUND : HX 500 — 80–10M ; 100W, SSB, CW — 25W, AM ... \$676 HALLICRAFTERS : HT 37 — 80–10M; 70–100W, SSB, CW — 17–25W, AM ... \$685 COLLINS : 3251 80–10M; 100W, SSB, CW ... ... ... \$733 KWM2 80–10M; 100W, SSB, CW ... ... ... \$733 KWM2 80–10M; 100W, SSB, CW ... ... ... \$1860

RECEIVERS – Reconditioned				
HALLICRAFTERS :		COLLINS:		
SX 101A 80-10M	\$435	75A4 160-10M		\$599
5X III 80-10M	\$279	75SI 80-10M		\$493
SX 115 80-10M	\$560	75S3 80-10M		\$637
HAMMARLUND:		DRAKE:		
HQ 170 — 160-6M	\$353	2B — 80-10M	•••	\$262

WORLD WIDE

WRITE W9ADN

# **ORGANS & ELECTRONICS**

P.O. Box 117, Lockport, Illinois, U.S.A.

## 3F1F.

# MOBILE ANTENNA

## **160 to 10 METRES**

For Amateurs and Short Wave listeners wishing to go Mobile without looking like a "Flag pole."

Four years actual preparation have produced this most efficient yet unobtrusive whip.

Mounting is recommended on the front off side wing of the car, as the basic antenna is in appearance a normal chrome telescopic whip.

All that is necessary to go on the band desired, is to unscrew the whip, screw in the appropriate coil, replace the telescopic top and away you go.

Resonating is achieved by means of the telescopic top to any part of the band for which a coil is inserted.

Matching straight into Pi-tank, or Link.

As "Top Band" is favourite with Mobileers the 3F1F Mobile Antenna is supplied complete with instructions for 160 metres. Any other coils supplied to order.

Price with 160 coil complete £6 10 0
Optional extra coils £2 10 0

All loading coils are fully weather-proofed

Telephone: Blackpool 62740

# Halson Radio Services Ltd.

Dover Road, Blackpool

# PETER SEYMOUR

## COMMUNICATION EQUIPMENT SPECIALISTS

R.C.A. AR88LF. 75-560 Kc. and 1.5-30 Mc. 240 A.C. input R.C.A. BCI147A. 1.5-30 Mc. similar line up to AR88 240 A.C. HALLICRAFTERS S77. 540 Kc44 Mc. 240 A.C. Built-	25	Ö	Ö
HALLICRAFTERS S95. 152-173 Mc 240 A C Fire Police	20	0	0
MINIMITTER MC8. 8 Band converter 15 Mg IF output	20	0	0
covers 1.7-26 Mc., general coverage and 80-10 Mtrs. Bandspread 240 A.C. BC453 Q FIVER 190-550 Kc. 85 Kc. 1.F.		0	0
EDDYSTONE SA40. 1.8-30 Mc. 200/250 A.C. with electrical B/spread R209 MINIATURE MOBILE RECEIVER. 1-20 Mc. 12	25		0
volt input COLLINS T.C.S. Grade A as new, few only left (P/P 10/-)	15		0
HEATHKIT "MOHICAN " transistor. Communications	25 25	10	0
HEATHKIT DX 100 U. As new 1.8-30 Mc 240 A C input	40	0	0
HEATHKIT balun. 80-10 Mtrs	65 4	Õ	0
G.E.C. VALVE VOLTMETER. 5 ranges, 1.5-150v.	70 10	0	0
volts to 600 ohms unbalanced	75	0	0
PANDA PRI20V. First class condition. 80-10, 120W, A3: 150W, A1. Large quantity of Panda spares for all models, including:—	65	0	0
AR88D manuals at	!	10	0
HALLICRAFTERS S38E. 540 Kc30 Mc. 110 A.C./D.C. or 240 A.C	20	0	0

HIRE PURCHASE TERMS ON ALL EQUIPMENT OVER £35 20% deposit balance 12/18/24 months.

CALLERS WELCOME, EXPORTERS WORLDWIDE, TRADE INS.

We always require good, used equipment. State your price.

410 BEVERLEY ROAD, HULL, YORKSHIRE

Tel. Hull 41938 (9-5). 41166 after hours.

SMALL ADVERTISEMENTS, READERS-continued

FOR SALE: Sender 53 Transmitter, Phone/CW. 250 watt, £60. Transmitter/Receiver, No. 9 Set, mobile for 160/80m. CW/MCW/Phone, pi-output, £15. Receiver, Eddystone 358X comp. 100%, £15; also CR-100, Eddystone S.640. — G3ORF, Failte. Beare Green, Dorking, Surrey.

FOR SALE: KW-160, Series II, Transmitter, as new, hardly used, for quick sale, £20.—G3PGL. 305 Lordship Lane, Tottenham, London, N.17. (Phone: TOT 8243.)

COLLINS 32V3 or B & W 5100-B Transmitter wanted.—Price and particulars to: Box No. 2602, Short Wave Magazine, Ltd., 55 Victoria Street. London, S.W.1.

WANTED: Geloso or KW Tx for /A QTH.—Write, giving details and price, to: G3LMX.

Burlish Crossing, Stourport-on-Severn, Worcs.

POR SALE: New and unused valves: QQV06-40A's, 17s. 6d.; 829B's, 10s.; TT15's, 7s. 6d.; 5763's, 5s.; 6L6M's, 3s.—Box No. 2603, Short Wave Magazine, Ltd., 55 Victoria Street, London, S.W.1.

MINIMITTER Table-top Tx, 120 watts, AM/CW. factory-built, excellent condition; delivery considered; £45.—G3EIX. 6 Mildmays, Danbury. Chelmsford, Essex (Tel.: Dunbury 720.)

BOLEX H16 Ciné Camera, three lenses in turret; exchange for good commercial amateur gear.—G3COI, 43 Mount Road, Penn, Wolverhampton.

SALE: Tape Recorder, Simon SP4 automatic; 2 speeds,  $3\frac{1}{4}$  and  $7\frac{1}{2}$  i.p.s., all facilities—in particular. reversing at end of track—high/low impedance mike input, 7in. spools, etc., £45. Also Stuzzi Magnette transistor portable Tape Recorder, £35.—Box No. 2604. Short Wave Magazine, Ltd., 55 Victoria Street. London, S.W.1.

FOR SALE: HRO Senior, 9 coils, PSU, £15 complete; delivered free, London area.—Box No. 2605, Short Wave Magazine, Ltd., 55 Victoria Street. London, S.W.1.

FOR SALE: "Griffin-Andec" GDO, 1·8-210 mc. self-contained and portable with batteries, mint condition, £7 10s. o.n.o.?—Box No. 2606, Short Wave Magazine, Ltd., 55 Victoria Street, London, S.W.1.

FOR SALE: 150-watt Minimitter transmitter, TV low-pass filter, Dow key, aerial change-over, 6-volt AC; K.W. Trap Aerial with 90ft. coax feeder. 48-ft. mast, galvanized steel tube, screwed sections. steel guy lines with anchors and turn buckles. BRT-400D G.E.C. Receiver. Price £150. — Write Connor, Barjissiyah, Maudlyn Park, Steyning, Sussex. or phone Steyning 3025.

SALE: SX18, £12; BC-453, £4; MW Command Rx, £4 10s.; R107 front end, £1; R1132A and p/pack, £3; ARR5, 27-144 mc, £20. WANTED: QQV02-6, QQV03-20, QQV06-40, model engineer's lathe.—43 Brompton Road, Northallerton, Yorks.

SALE: 19 Set, book, power pack, amplifier. speaker and whip; MCR1, 4 coils, power pack and phones; AR77E, needs attention; "Higgins Ultralite" double gent.'s tandem and accessories. Consider exchange of tandem for good communications Rx. — Offers to: A. J. White, 35 Wakehurst Drive, Southgate, Crawley, Sussex. (All letters answered.)

SMALL ADVERTISEMENTS, READERS-continued

WANTED: Army 12 Set, also handbook for same; will buy, or offer two Rx's in exchange; also 829's and 832's.—Box No. 2607, Short Wave Magazine, Ltd., 55 Victoria Street, London, S.W.1.

WANTED: Hallicrafters S20R or similar size Receiver.—Mahan, 28 Bayview Road, Stranraer, Scotland.

WANTED: 2-metre mobile rig Tx and/or Rx and/or transistor PSU.—Offers, with details and price, to: G3OHC, 24 Wood Green Road, Winson Green, Birmingham, 18.

SALE: 70w./10w. Transmitter, 10m.-160m. Phone/ CW table-topper, in AR88 cabinet (similar K.W. Vanguard) instant (manual) break-in, £25 o.n.o.?— G3LCS, 35 The Crescent, Haversham, Wolverton, Bucks.

CASCODE two-metre converter, with built-in power supply, IF 15·3-17·3 mc, £8.—Jeapes, 165 Cambridge Road, Great Shelford, Cambridge.

HRO SENIOR, rack mounting, rebuilt front end (5 miniatures), 6 coils (4 B/S), PSU, spkr., handbook, a hot Rx, £25 or offer?—G3RB, 12 Atkinson Terrace, Benwell, Newcastle-on-Tyne, 4.

70 CM gear urgently required; good price paid for equipment in top shape. Also TW-2 mobile transmitter.—Box No. 2608, Short Wave Magazine, Ltd., 55 Victoria Street, London, S.W.1.

WANTED: R.C.A., Eddystone, Bendix or similar Rx. FOR SALE: CR-100, fitted ANL, £18 (buyer collects).—Fletcher, 38 Long Reach Road, Chesterton, Cambridge.

AR 88LF, very good condition, £32; delivered 30 miles. Rectifiers: Type 46, 250v. AC input, 6·3v. DC 13A, 220v. DC 100 mA output; Type 45, 250v. AC input, 1200v. DC 200 mA output; £6 10s. each. Motor generator, 6v. DC input, 350v. DC 100 mA output, 17s. 6d. Nine-inch 6·3v. heater TV tube, £1. Ten-inch PM speaker (new), 25s. Eight-inch energised speaker, 12s. 6d. L.M. & S. coil pack (new), 25s. Two 100  $\mu\mu$ F 4·5 kV variable Tx condensers, 10s. each. Two hundred valves, all types, cheap. A 10ft. dinghy with 1½-h.p. outboard motor, £50 o.n.o.? S.A.E. with inquiries. WANTED: Set of 85 kc IF transformers from BC-453.—Chambers, 46 Ware Road, Hoddesdon, Herts. (Phone 3449).

WANTED: HRO, less coils and valves, for rebuild only. Would collect 40 miles of London.—Write, stating price, to: G3NUV, 59 High Street, Bushey, Herts.

AR 88D, brand-new, mint and unused, complete in RCA transit case with S-meter, manual, trimming tools, inspection labels, etc., £56. Brand-new Withers TW-2 Tx, nuvistor converter with matching mains supply and control unit for both; few hours' use only at /A QTH; excellent performance; £43 complete. SX-28, very good and original condition, complete with manual, £30 o.n.o.? All plus carriage, or collect Lancs. area. WANTED: Hallicrafters 5-10 Rx, Simpson 1-166 and 260 multimeters, QQV03-20A, QQV06-40A, FT243-8 mc xtals; details and prices, please.—Box No. 2609, Short Wave Magazine, Ltd., 55 Victoria Street, London, S.W.1.

EXCHANGE Brenell MK5 Recorder for K.W. Valiant (must be in good condition), or sell £30.—Please write to: Green, The Cottage, 21 Watford Road, Northwood, Middlesex.

# NATIONAL RADIO

				£	s.	d.
CR100				17	10	0
AR88D				<b>37</b>	10	0
AR88LF			•••	35	0	0
CR150 and	P/pack			30	0	0
Vortexion Ta			r WVA	80	0	0
HRO Rx	·		•••	12	10	0
Power Pack			•••	3	10	0
Coils		•••	•••	- 1	10	0
R.107				13	0	0
BRT 400				<b>75</b>	0	0
Tiger 60	•••	• • •		47	10	0
Tiger 150				85	0	0
Avo Valve 7	<b>Tester</b>		•••	4	10	0
BC221			•••	15	0	0
Post Office r	elays,	variou	ıs (each)		5	6

Please add 10s. towards packing and sending

NOTE NEW ADDRESS

6 SHIRLEY ROAD, SOUTHAMPTON

Telephone 21640

# G. W. M. RADIO LTD

RECEIVERS MARCONI CR300. 15 kc/s. to 25 mc/s. 230v. A.C. Power pack built in, good working order, £15, carriage £1.

COSSOR 339 Oscilloscopes, good working order, £12, carriage

BAROMETERS, approximately 6" diameter, Brass case, wall mounting, calibrated in Millibars, 35/-, post 5/-.

AUDIO OSCILLATORS B.S.R. type LO50, £10, carriage 15/RESISTORS. 100k ½ watt box of 6, 6d.; 1 meg ½ watt box of 6,
6d.; 10k ½ watt box of 3, 3d. Postage under 12, 1/- — over free.
HEADPHONES DLR type, 6/6, post 1/6.

TIME SWITCHES. 14 day, 5 amp contacts as removed from street lamps, good working order, complete with new key, 15/-, post 2/6. These have "Quick Make-Break" contacts and are suitable for D.C. or A.C. up to 250 volts.

CAPACITORS, paper, 4uf. 600v., 1/6, post 1/-, 6 or more free. METAL RECTIFIERS. 100 m/a, 200 volts, 1/6, post 6d.

AMPLIFIER, type N24, 230 A.C., 4 watts output at 600 ohms, output transformer easily changed, 35/-, carriage 10/-.

CLOCKS. Ex-Navy, wall mounting, good quality 8-day movement, overhauled, guaranteed 12 months. Black case, £4/10/-, Brass, £5/10/-, post 5/-.

MAINS TRANSFORMERS. Tapped primary. Outputs, 6.3v. la. three times, 5v. 2a, 290-0-290v. 80 m/a., 15/-, post 2/6. Also 250-0-250v. 80 m/a, 5v. 2a., 6.3v. 4.5a., 17/6, post 2/6.

3" PYREX RIBBED AERIAL INSULATORS, 1/6, post 1/- up to 6, over free.

**TELEPHONES.** Sound Powered. No batteries needed. Tested and in good working order, **35** /-, post 5/-.

All equipment offered is complete but not tested unless otherwise stated. Carriage charges are for Mainland only.

Terms: Cash with order. Early closing Wednesday.

40-42 PORTLAND RD., WORTHING, SUSSEX

DYNATRON MODERN TRANSMITTER CABINETS. 4ft. high, rounded corners, fitted for 19" panels, £6 (30)-). Chrome Rack panel handles, 4", 1/-; 6", 1/6; 1/8", 2/-; all (1/-). A-1413 SPEECH AMPLIFIERS. 230v. A.C. with valves, 50/- (15/-). COMPLETE AMERICAN PHONE PATCH UNIT, with mains amplifier, handset, ringer keys, do meter and controls, transmitter and receiver remotely operated over 2-wire line, £6/10/- (15/-). TRANSMITTING VARIABLE CONDENSERS by Johnson, Cardwell & Cyldon 4000v. spacing, 3500 p.f., 21/6 (3/6); 1000 p.f., 17/6 (2/6); 2000v. spacing, 7, 40, 60 or 100 p.f. or 2 x 2.5 or 2 x 40 p.f. all 7/6 each (2/-). WODEN H.T. POWER SUPPLY UNITS in table cabinets 24 x 14 x 10 wt. 1 cwt. input 200/250v. Output 1500v. 500 m/a. fully smoothed, including 4—RG1/240 Rectifiers, £11 (30)-). Savage, as above but 24" x 19" x 15", £10/10/- (30/-). WODEN E.H.T. TRANSFORMERS, 200/250v. to 4800v. 1 amp. 12" x 9" x 9", £9 (20)-). Pocket Dosemeters, 25/-(1/-). LIGHTWEIGHT HOLLOW WOOD AERIAL POLES, 4" MICRO/AMMETERS, 1st Grade 0/25 (calibrated 0/125), 22/6 (2/6). Miniature 1;" dia, flush 0/1 m/a calibrated 30 divisions 0/60, 30/- (1/6). Miniature 1;" dia, flush 0/1 m/a calibrated 30 divisions 0/60, 30/- (1/6). Miniature 1;" dia, flush 0/1 m/a calibrated 30 divisions 0/60, 30/- (1/6). Miniature 1;" dia, flush 0/1 m/a calibrated 30 divisions 0/60, 30/- (1/6). Miniature 1;" dia, flush 0/1 m/a calibrated 30 divisions 0/60, 30/- (1/6). Miniature 1;" dia, flush 0/1 m/a calibrated 30 divisions 0/60, 30/- (1/6). Miniature 1; dia, flush 0/1 m/a calibrated 30 divisions 0/60, 30/- (1/6). Miniature 1; dia, flush 0/1 m/a calibrated 30 divisions 0/60, 30/- (1/6). Miniature 1; dia, flush 0/1 m/a calibrated 30 divisions 0/60, 30/- (1/6). AM-16/AIC AMERICAN AMPLIFIERS with 4 valves and dynamotor for 28v.; 5 wats output, 25/- (5/-). 24v IA SMOOTH D.C. SUPPLY, comprising transformer, metal rectifier, choke, condenser input 200/250v. A.C. the four 27/6 (3/6).

40 PAGE LIST OF OVER 1,000 ITEMS IN STOCK AVAILABLE — KEEP ONE BY YOU

AUDIO TRANSFORMERS, Bendix, R.C.A. or G.E.C. Mike, 7/6 (1/6). Interstage, 7/6 (1/6). ET-4336 Driver, 15/- (3/6), 85 watts. Woden, 40/- (7/6); 200 watts, G.E.C. 65/- (7/6). P.O. RACKS, 5t. high 19in. wide, 55/- (10/-). RECTIFIER SETS, 200/250. A.C. to 110v. 750 m/a or 50v. I A in metal cabinets, 59/6 each (7/6). CHOKES, high quality guaranteed, plus 50% continuous rated 11H. 270 m/a, 15/- (3/6); 20H. 400 m/a, 29/- (5/-). MORSE KEYS, British enclosed, 7/6 (2/6).

We have large quantities of "bits and pieces" we cannot list—and invite your enquiries—we can probably help—every one answered

Amounts in brackets are carriage England and Wales.


## P. HARRIS

**ORGANFORD** 

DORSET

# TW MEANS V.H.F.

MANUFACTERERS OF V.H.F. EQUIPMENT FOR THE RADIO AMATEUR AND INDUSTRY



THIS NEAT TABLE TOP STATION CONSISTS OF THE NUVISTOR CONVERTER, TW-2 and P.S.U.

● TW-2 I0w. TX complete with mod	23 gns.
TW Nuvistor Converter     with built-in P.S.U	II gns. £I5
TW Mains Supply Control Unit with Coaxial Relay	l3 gns.
• TW Nuvistor Preamplifier plus P.S.U	6 gns.
● TW 2 Metre V.F.O. 72 mc/s	£27
• TW Halo Aerial (easily mounted)	£2/17/6

★ We are V.H.F. specialists and our aim is to supply the amateur — Fixed or Mobile — with compact and efficient equipment of unparalleled workmanship and presentation.

For full details write to:-

# T. WITHERS (Electronics)

15b GILBERT STREET, ENFIELD, MIDDX.
G3HGE Tel. Waltham Cross 26633 G3HGE

SMALL ADVERTISEMENTS, READERS-continued

TEST EQUIPMENT for sale. new condition: Taylor Electronic Test Meter 171A, £20. Taylor Valve Tester 45C, £20. Telequipment pattern Gene WG/44, £32. Cossor Telecheck 1322, £16. 2\frac{1}{2}in. Oscilloscope E.M.I. 2300, £20.—H. A. Stubbs, 20 Longfellow Road, Coventry.

EDDYSTONE 358 with PSU and 5 coils, excellent condition, £10. Buyer collects/or part carriage.—
T. Smith, 2 Morris Cottages, Ladymead, Guildford. Surrey.

SALE: Eddystone S.750 with matching S-meter. immaculate condition, £45. 80w. Tx, Geloso plus TT21 PA, with high-level mod. EL37's, UM2, etc.. with all power supplies, £35. Mohican Receiver (professionally constructed), £30. Taylor Sig. Gen.. 100 kc-160 mc, new condition, but requires mains transformer, £5. Prefer buyer collects.—GM3OBC. Star, Markinch, Fife.

R. 107 Receiver, good condition, with manual and phones, £10. R.208, mint condition, with manual, £9. ZC1, Mk. I, converted Top Band, with crystal mike, £9. "Radio City" test meter, £2 10s. BC-454 3-6 mc Command Rx, £3. Manuals for 19. R.107 and 21 Sets, 5s. each. — Hardcastle, Rigton Grange, East Keswick, Nr. Leeds. (Tel.: Rollingham Bridge 78.)

POR SALE: K.W. "Valiant" Transmitter, excellent condition, with notes, circuit, etc., £25. Eddystone S.640 receiver, good condition, with S-meter, circuit and manual, £19.—Box No. 2610. Short Wave Magazine, Ltd., 55 Victoria Street. London, S.W.1.

CR-300, £6; CR-150, £12; R.1475, £6. Tx No. 9, 2-5 mc, 813 final, £6; Tx 5AH, 1·5-13 mc, with AC supply, £12. All good cond.; buyer must inspect.—Austin, 75 Snowden Avenue, Long Lane. Hillingdon, Middx.

NATIONAL 1-10 Receiver, complete, 27 mc-300 mc. £16 10s. HRO dial, 50s.; crystal filter, 20s.; power unit, 50s. B.T.H. F/S Meter, 250 mc-850 mc. £5. CR-300, £8 10s. U.S.A.F. receiver, 160m.-3,000m., 10 gns. Hallicrafters receivers: S.27CA. S-36A. S-37; s.a.e. — Wright, 4a Nepal Avenue. Atherton, Manchester. (Tel. 991.)

TRANSMITTER for sale: Author's prototype Bulletin, July 1960, 120w. Al, 14-21-28 mc. crystal mixer VFO, keyed, QQV06-40A PA, excellent performance and condition, price £20; or £25 with PSU for quick sale.—Gearing, 21 Rastell Avenue. London, S.W.2.

SALE: 1958 ARRL Handbook, 10s.; ARRL Antenna Book, 7s. 6d.; Beam Antenna Handbook. 12s.; 90 copies Short Wave Magazine; 20 CQ's: 140 QST's; 32 Bulletins. — Offers to: Young, 1 Rugby Avenue, Neath, Glamorgan.

HRO SENIOR, PSU, 7 coils (3 b/s), spkr., N/Wim. V/Reg., S-meter, manual, £22 o.n.o.?—Gardner, 5 Wellington Street, Southbank, Middlesbrough. Yorks.

S.S.: Poverty-stricken beginner requires HRO 40m. b/s coil; cheap 5-6 band Ph./CW Tx.—R. Newton, Burton Manor, Neston, Wirral, Cheshire.

SALE: Eddystone S.640, good condition, £18 o.n.o.? Buyer collects. — Bacon, 48 Elizabeth Road, Moseley, Birmingham, 13. (Phone South 3663.)

SMALL ADVERTISEMENTS, READERS-continued

120-WATT CW Tx, all bands, £12. Heavy-duty bridge rectifier power unit, uses 4 x 5Z3's, £5. Woden UM3, £3 10s. Pair 5B/252M's, £1. 3E29 (829B) with base, £1. Buyer collect heavy items.—Lawn, 20 Croft Road, Godalming, Surrey. (Callers after 5.30 and week-ends.)

RECEIVER RAX-1, 7-27 mc, unmodified, fully valved, less dynamotor, £8 o.n.o.? Scrap Q-Fiver, all coils, 15s. Beam rotation gear, drive motor, compass unit, 30s. 85 kc IFT's, 12s. 6d. set. HV rects. CV187/V19, GL446, 15s. each. 813's, 30s.; 829B's, 35s.—G3JMJ, 37 Eastern Avenue, Reading, Berks.

MINIMITTER FB5 aerial, double stack array, as new, £7.—Templer, Parsonage House, Woodbury, Nr. Exeter, Devon. (Woodbury 364.)

WANTED: 750 and 600v. 200 mA power packs, or transformers; and 3-6 mc Command Rx.-G3OXD, P.O. Box 3, Oldbury, Birmingham.

R.A.E. Course, mint condition, £5.
ED: Radio-telephone, Hallicrafters SALE: R.A. WANTED: HT-11, Collins TCS or similar, with or without DC power unit.—Box No. 2612, Short Wave Magazine, Ltd., 55 Victoria Street, London, S.W.1.

FOR SALE: R.109 receiver, 1.8-8.5 mc; also 6v. battery (Oldham's), bought specially for same; both in good working order, 9 months old; £8 10s.— Fraser, 189 Market Street, Tottington, Bury, Lancs.

R<sub>•</sub> 208, excellent condition, with manual and two-valve pre-amplifier, £10 o.n.o.? — Craggs, 57 Priorswood Road, Taunton, Somerset. (Phone 81253, evenings.)

SALE: Mosley 2-element Tribander and cowl gill rotor, £12.—G3NQX, 1 Gib Lane, Hoghton, Nr. Preston, Lancs.

SALE OR EXCHANGE TW2 and matching mains PSU, as new; TW nuvistor converter, 24-26 mc IF, built-in PSU. WANTED: Mobile or Eddystone Rx.—Box No. 2613, Short Wave Magazine, Ltd., 55 Victoria Street, London, S.W.1.

WANTED, for Bradford G.S. Radio Club: Labgear wide-band multiplier; pay £2.—Gregson, 64 Harbour Road, Bradford, 6, Yorks.

HOKES, 2/250 mA 10 Henry, 18s.; 2/225 mA 5 CHOKES, 2/250 IIIA 10 IIII 10 former 400/0/400 115 mA + 330 at 10 mA, 5v. 2A + 5v. 3A, 230v. Pri, 25s. Pot meter, precision, 9K, w/w, 3 ins. by 2 ins. deep, continuous rotation, lab. style, by Colvern, 20s. Motor, 1-h.p., 230v. AC, offers? All except motor, post paid. — G3MHM, 168 Bordesley Green, Small Heath, Birmingham, 9.

FOR SALE: AR88D, with manual; good condition, £35.—The Vale, South Road, Horndean, Portsmouth, Hants.

FOR SALE: Q-Fiver, 6v., perfect working order; Command Tx, 4-5.3 mc, less valves; 3/813's; Class-D Wavemeter, perfect, unmodified; Blaupunkt. 6v. car radio, complete, fully tunable, over MW and VHF (FM) band. The lot, £20. No offers.—G3NJM, 12 Rawlinson Road, Catterick Camp, Yorks.

WO-METRE mobile Transmitter-Receiver, with TWO-METRE modile transmitter-receiver, with AC and rotary power units, £35. Offers considered.—Fenton, Niarbyl, Gay Bowers, Danbury, Chelmsford (Danbury 518).

# HOME RADIO OF MITCHAM FOR YOUR NEW EDDYSTONE "940"



Price £125

Carriage paid U.K. (Overseas shipping arranged)

MIT 3282

### WE ALSO STOCK

Heathkit DX40 Transmitters Heathkit DX100 Transmitters Heathkit V.F.O. and G.D.U. Mosley Beams and Aerials, etc. KW Electronics Transmitters

Dept. S. 187 London Road, Mitcham, Surrey. Shop hours 9-6 p.m. (Weds. I p.m.)

THE THE SPOT SPOT DERBY

Tel. 41361 EDDYSTONE 840C. Latest Model. 458 New Latest Model. 433/18/- New HALLICRAFTERS SXIII. SSB/AM. 4120 New Losed. 425 EDDYSTONE 888A and Matching Speaker 490 Slightly Used HALLICRAFTERS SSBE. New condition. 422 Slightly Used MINIMITTER MR44 & Speaker. New cond. 424 Slightly Used MINIMITTER Bandspread Converters (2) £12/10/- each Used MINIMITTER TX & Control Unit (Mobile) £12/19/- Used TYPE 10. Calibrators. New, with spares. 44/12/6 No Guorontee CLASS D Wavemeter. No Guarantee. 44/10/- "Newish" EDDYSTONE 358 X. 9 coils and power unit. 515 Used CR100. Good working order. 421 Used 685 Good Condition CRIOO. Good working order. EDDYSTONE 680X EDDYSTONE S640 £85 Good Condition £25 Good Condition ALL RECEIVERS CALLERS ONLY. ALL DEMONSTRATED.

Part exchanges always welcome if unmodified.

BIRKETT'S BETTER BEAMS. 8 element Yagi. Wide spaced for 2 metres, 59 /- with 1" to 2½" ad ustable bracket. 5 element, 39 /6. Add on 3 element for fitting to 5 element, 19 /6. All plus 3/6 carriage. NYLON ROPE for Guys, etc., ½" circumference, 3d. per factor, 4d. ft., ½" circ., 6d. ft., ½" circ., 8d. ft. Tremendously strong Add P.P.

Add P.P.

VIBRATOR 12v. SUPPLIES. As used with PCR3 Radio. Mint condition with spare vibrator and leads, in original packing, unopened, 25/- each, 7/6 carr. Don't miss this real bargain offer.

AERIAL MAST KITS. NB48′, £15; NB36′, 12 gns.; NB24′, 7 gns. Alloy tubing, 1″, 1/6; ½″, 1/1; ½″, 11d.; ½″, 8d.; ½″, 6d. per foot. 14 feet x 2″ O/D Dural Masts, 63/9 each; 16 feet x 1″ O/D, 75/-. All plus carriage.

BAMBOO. Good stock, 8 feet x 1″ O/D, 3/- each; 12′ x 1½″, 6/6 each. Best quality, plus carriage.

JAP STICK MIKE. Black and chrome (xtal) beautifully designed with switch, neck cord, screw fitting for base. 100-8,000 c.p.s., 39/6 + 2/- P.P. Heavy base to match 12/6 + 1/6 P.P.

Most seods as advertised in precent issues of Short Wayse.

Most goods as advertised in recent issues of Short Wave Mogazine still available, BY RETURN SERVICE.

NORMAN BIRKETT LTD THE SPOT, 26 OSMASTON ROAD, DERBY SMALL ADVERTISEMENTS, READERS-continued

FOR SALE: Hallicrafters SX-28 receiver, first-class order, with cabinet resprayed, £30; nearest offer secures.—G3JJU, 43 Hinton Parva, Wimborne, Dorset.

2-METRE Equipment: Skeleton Slot 4/4, new in carton, 60s.; QQV06-40's, brand-new, sealed cartons, 47s. 6d. each; new S440B, with mains power pack, £9; T.1540, unmodified, £13 10s.; AR77, AR88LF manuals, 30s. each; all plus carriage.—Box No. 2611, Short Wave Magazine, Ltd., 55 Victoria Street, London, S.W.1.

COMPLETE Teleprinter rig. Creed page printer 7B, silence cover, two governors, GPO table fitted power units, "W2JAV" Terminal Unit, works from speaker sockets of Rx; audio tone keying unit plugs in mike socket of SSB Tx; also Type 44 perforator. Sell as complete outfit only; can be seen working; buyer must collect; £40.—G3BDH (Crescent 4139 after 8 p.m.).

FOR SALE: Genuine AR88 dB tuning meter, brand-new and boxed, 62s., inclusive of postage. Spares also available for AR88D/LF; send s.a.e. for list. Avominor Meter, DC volts, DC current and ohms ranges, brand-new, in leather case, 55s. WANTED: Manuals for AR88D and AR88LF, and also on other Receivers, etc.—A. J. Reynolds, 139 Waller Road, New Cross, London, S.E.14. (Telephone New Cross 1443 after 7.30 p.m.)

FOR SALE: Advance J2 signal generator, £30. Grundig TK5 tape recorder, £35. GEC crystal calibrator. RF chokes, etc.—Please send s.a.e. to: G3NFT, 45 Mincinglake Road, Stoke Hill, Exeter, Devon.

GI SELLING Bendix Standard 19-in. rack, 5 ft. x 23 ins. wide x 26 ins. deep overall; rear door; £5 (buyer collects).—McGladdery, Laurelbank, Newtownards, Co. Down, N. Ireland.

MINIMITTER MR44-II, 6 months old, £41.—Burns. Mews Lane, Kirkcudbright.

EDDYSTONE 680 Communications Receiver, excellent condition, panel finished in attractive hammertone. £25.—Please write to arrange inspection: R. Ives, 30 Blossom Waye, Heston, Middlesex.

SELLING UP: 90 miniature valves, £12 (will separate); coils, tubes, spares; s.a.e. for list. Don't hesitate; write for your needs now.—Box No. 2614, Short Wave Magazine, Ltd., 55 Victoria Street, London, S.W.1.

GIFT: Minimitter Tx, mike, LP filter, spare valves, mint condition. Offers over £35.—G8PO, Hill Head, Fareham, Hants.

WANTED: One CR-100 Receiver, good condition, BFO.—Full details and price to: R. Rowsell, 21 St. Peter's Road, Harborne, Birmingham, 17.

EDDYSTONE 680X 5-band Short-wave Rx, little used, speaker and manual, £75.—Box No. 2615, Short Wave Magazine, Ltd., 55 Victoria Street, London, S.W.1.

SALE: Hallicrafters S-38C Receiver, 550 kc-30 mc, with bandspread, £15 o.n.o.? — Box No. 2616, Short Wave Magazine, Ltd., 55 Victoria Street, London, S.W.1.

# SPECIAL AMATEUR LICENCE MORSE COURSE

COMPLETELY NEW METHOD takes all the drudgery out of learning Morse. Passes secured in all cases, even after previous failures.

By using SPECIALLY prepared recordings (3 speed L.P. player required) students learn automatically and without effort, perfect Morse in half the time required by any other method. Please S.A.E. for booklet. Tape/Disc/Tape Service also available.

G3HSC, 45 GREEN LANE, PURLEY, SURREY

# G2ACC offers you -

Aerial Material: 14 s.w.g. h/d enamelled copper wire, 5d. yd.; Coaxial cable: 72 ohm standard low loss, 9d. yd.; extra low loss, 1/7;d. yd.; 50 ohm lightweight 0·159 in. dia., 9d. yd.; heavy duty gin. dia., 2/9 yd. Balanced twin feeder: 72 ohm, 6d. yd.; 300 ohm, 9d. yd., 300 ohm lightweight, 6d. yd.; 300 ohm low loss tubular, 1/1 yd. Samples free. Pyrex glass insulator, 3 in. 1/6. Ceramic dipole insulator (for wire), 1/6d. Ceramic 6 in. feeder spreader, 9d. Transmitting Valves: QV06-20 (6146), 40/-; TT21, 33/9; 5763, 20/-; 5R4GY, 17/6. Postage extra on orders under f.3. Catalogue No. 12. 56 pages. Illustrated with over 2,000 new guaranteed items by leading makers. 9d. post free (refunded on first order). U.K. and H.M. Forces only.

# Southern Radio & Electrical Supplies

SO-RAD WORKS · REDLYNCH · SALISBURY · WILTS

Telephone: Downton 207

## EASIBINDERS

for 'The Short Wave Magazine'



Bind your issues in the Easibinder. By a simple operation the journals are inserted with a steel wire, and at once become a neatly bound volume for the Bookshelf. The Easibinder is bound in maroon cloth, and gold-blocked with title and year on the spine, it will hold 12 issues (one volume). Please state Vol. No. required for blocking.

PRICE 13/- (Post Paid)

Easibinders are also available for other Radio Magazines, viz. R.S.G.B. Bulletin (24 issues) 14/- (post paid). Wireless World (6 issues) 14/- (post paid). Radio Constructor (12 issues) 14/- (post paid).

EASIBIND LTD., 84 NEWMAN STREET, LONDON, W.I

# BRASS, COPPER, BRONZE, ALUMINIUM, LIGHT ALLOYS

IN ROD, BAR, SHEET, TUBE, STRIP, WIRE

3000 STANDARD STOCK SIZES

# H. ROLLET & Co. Ltd.

6, CHESHAM PLACE, LONDON, S.W.I.

BELgravia 4300

Works: 36 ROSEBERY AVENUE, LONDON, E.C.I.
Branches at LIVERPOOL, MANCHESTER, BIRMINGHAM, LEEDS
"No Quantity too Small"

# **EVERYTHING FOR** THE ENTHUSIAST

## AERIAL EQUIPMENT

TWIN FEEDER. 300 ohm twin ribbon feeder similar K25, 6d. per yard. K35B Telcon (round) 1/6 per yard. 750 ohm twin feeder 6d. per yard. Post on above feeders and cable, 1/6 any length.

**COPPER WIRE, 14G, H/D, 140 ft.,** 

17/-; 70 ft., 8/6, post and packing 2/-. Other lengths pro rata. RIBBED GLASS 3" AERIAL INSULATORS. 1/9 each, P. & P. 1/6 up to 12.

SHELL INSULATORS 2" 9d. each, P. & P. 2/- up to 12.

FEEDER SPREADERS. 6" Ceramic type F.S., 10d. each. Postage 1/6 up to 12

CERAMIC CENTRE PIECE for dipoles, Type AT, I /6 each. P. & P. I/-. 2 METRE BEAM, 5 element W.S. Yagi. Complete in box with 1" to 2½" masthead bracket. Price 49/-. P. & P. 3/6.

SUPER AERAXIAL, 70/80 ohm coax, 300 watt very low loss, 1/8 per yard. P. & P. 2/-.

# FOR THE DX ENTHUSIAST MOSLEY TRAP BEAMS

Vertical 3 Band V3 £7 10s. 3 Band 3EL Beam TA 33dr. £24 15s. Also the NEW Single Band Power

Beams. Send for details.

50 ohm, 300w. ½" coax Low loss, Ideal for Mosley and other beams, I/9 per yd. P. & P. 2/-.



## BAND CHECKER **MONITOR**

This new, sensitive, absorp-Inis new, sensitive, absorption wavemeter is fitted with a 0-500 microammeter and is also a most useful phone monitor. Covers 3.5-35 mc/s. in 3 switched tands.

A "MUST" 3 gns.

3 gns. AT ONLY

# FOR THE MOBILEER

#### ROTARY TRANSFORMERS

Miniature 12v. in 360v., 30 Ma or 310v., 70 Ma. 12/6 each or 22/- for two. P. & P. 2/-. 6v. in 250v., 125 Ma, only 17/6, P. & P. 3/-.

SHADED POLE MOTORS. 230v. or 110v. operation, ideal for fans, blowers or models. One only 12/6, P. & P. 2/- or pair 20/-, P. & P. 2/6.

TOUGH POLYTHENE LINE. Type MLI (100 lbs.) 2d. per yard or 12/6 for 100 yards. Type ML2 (220 lbs.) 4d. per yard, or 25/- per 100 yards, post free.

ABSORPTION WAVEMETERS. 3.00 to 35.00 Mc/s. in 3 Switched Bands. 3.5, 7, 14, 21 and 28 Mc/s. Ham Bands marked on scale. Complete with indicator bulb. A MUST for any Ham Shack. ONLY 22/6 EACH. Post free.

VARIABLE CONDENSERS. All brass with ceramic end plates and ball race bearings. 50pf, 5/9, 100-6/6, 160, 7/6, 240, 8/6 and 300pf, 9/6. Extension for ganging, P. & P. 1/-.

RACK MOUNTING PANELS: 19" x 5½", 7", 8½", or 10½", black crackle finish, 5/9, 6/6, 7/6, 9/-respectively. P. & P. 2/-.

AMERICAN 807 VALVES. Ex. W.D., 7/6 each or 4 for 25/-. P. & P.

GELOSO VFO UNITS, 4/102 with new dial and escutcheon. Outputs on 80, 40, 20, 15 and 10. For 2-807 or 6146 Tubes. Only £8 5 0. 3 valves to suit, 24/-. ALL POST FREE. MIKE CABLE. Ist Grade, 9d. yd. plus postage.

12-CORE SCREENED CABLE. 2/- yd.

10-CORE (5 PAIRS) SCREENED CABLE, I /8 yd. All wires, P. & P. 1/6.

No C.O.D. on orders under £1. Please print name and address.

# CHAS. H. YOUNG LTI

Dept. 'S,' 110 Dale End, Birmingham. CENTRAL 1635

# MINIMITTER

#### **AERIAL EQUIPMENT**

The most advanced designs in the World, for ALL Bands, 80 to 10 Metres

The "FB5" All-Band Ferrite Loaded Aerial 45. 0.0 Double-Bay Stack array (IODB, Gain) £9.10.0 The famous "MINIBEAM 10/15" G4ZU Beam £16. 0.0 The "X20" Compact 20-metre rotary by G4ZU ... £10. 0.0 Adapt. Kit to allow mounting X20 to Mini-£2. 0.0 The Minimitter 34ft. Telescopic Mast ... £10, 0.0 Complete Mobile Whip Aerials for 160-£6. 0.0 Ferrite Beads of correct type for the "FB5" Aerial ... ... ... 12 /6 per 50

#### RECEIVING EQUIPMENT

The MR44/11. Communications Receiver. Superb performance on A.M.-C.W.S.S.B. ... £65. 0.0 The famous Amateur Band Converters. 5
Bands. Fixed and Mobile ... ... £17. 0.0 The "MC8" All-band Converter. 8 Bands.

#### TRANSMITTING EQUIPMENT

The SB7MT S.S.B. Transmitter. 140 watts P.E.P. S.S.B.-C.W.-A.M.-P.M. ... £130. 0.0 The "MERCURY 200" A.M.-F.M. High Power Transmitter ... £110. 0.0 The "TOP 2-7" Compact Transmitter. 24 watts. 3 Bands. Complete in every detail... £28.10.0 The Minimitter Mobile Transmitter ... £16.10.0 Transistor Mobile Power Supply ... ... £11.11.0

For details of any of the above, please send S.A.E. to:-

#### THE MINIMITTER CO. LTD.

37 Dollis Hill Avenue, London, N.W.2. Tel. MAIda Vale 5588



# **BROOKES**

Crystals mean DEPENDABLE frequency control



Illustrated above is a Type SJ Crystal Unit from a range covering 3-20 mc/s and on the right is a Type SM Crystal Unit from a range covering 3-20 mc/s.

ALL Brookes Crystals are made to exacting standards and close tolerances. They are available with a variety of bases and in a wide range of frequencies. There is a Brookes Crystal to suit your purpose—let us have your enquiry now.



BROOKES CRYSTALS (1961) LTD. Suppliers to Ministry of Supply, Home Office, BBC. etc.

CORNHILL FACTORY, ILMINSTER, SOMERSET

Tel.: Ilminster 402

# A SELECTION FROM THE WORLD-FAMOUS

Easy-to-build kit-sets of highest quality at lower cost





DX-40U

"MOHICAN"

AMATEUR TRANSMITTER.

Model DX-40U. Compact and self-contained. From 80-10 m. Power input 75 w. CW., 60 w. peak, C.C. phone. Output 40 w. to aerial. Provision for V.F.O.

GENERAL COVERAGE

AMATEUR TRANSMITTER. Model DX-100U. Covers all amateur bands from 160-10 metres. 150 watts D.C. Input. contained including power supply, modulator and V.F.O. £81 10 0 £32 10 0



DX-100U

5in. OSCILLOSCOPE. Model O-12U. Has wideband amplifiers, essential for TV servicing, F.M. alignment, etc. Vertical freq. response 3 c/s. to over 5 Mc/s. without extra switching. T/B covers 10 c/s to 500 kc/s. in 5 ranges £36 10 0

GRID DIP METER. Model GD-IU. Continuous coverage 1.8 to 250 Mc/s. Self-contained. 5 plug-in coils supplied £10 9 6



TRANSISTORISED G.D. METER £10 8 6

THE

(illustration centre) £38-15 0 SIDEBAND ADAPTER, SINGLE Model SB-10U. May be used

and Short-wave listeners. Other features

whip antenna, tuning meter, and large slide-rule dial approximately 70 inches

include printed circuit boards, telescopic

with most A.M. transmitters. Less than 3 w. R.F. input power required for 10 w. output. Operation on 80, 40, 20, 15 and 10 m. bands on U.S.B., L.S.B. or D.S.B. £37 6 0

RECEIVER, MODEL GC-IU. In the forefront of design

with 4 piezo-electric transfilters, 10 transistors, variable tuned B.F.O. and Zener diode stabiliser. An excellent fully

transistorised general purpose receiver for both Amateur's

HI-FI 16W STEREO AMPLIFIER. Model S-88, 20 mV. basic sensitivity (4 mV. available, 7/6 extra).

Ganged controls. Stereo/Monaural gram., radio and tape recorder inputs. Push-button selection. Two-tone grey metal cab. £26 12 6 HI-FI F.M. TUNER. Tuning range 88-108 Mc/s. For your convenience this is available in two units sold separately as follows: Tuner Unit (#MT-4U) with 10.7 Mc/s. I.F. output (£3/5/- inc. P.T.). I.F. Amp. (FMA-4U) complete with cabinet and valves (£11/11/-). Total

AUDIO SIGNAL GENERATOR. Model AG-9U. 10 c/s to 100 kc/s, switch selected. Distortion less than 0.1%. 10 v. sine wave output metered in volts and dB's.

VALVE VOLTMETER. Model V-7A. Measures volts to 1,500 (D.C. and RMS) and 4,000 pk, to pk. Res. 0.1  $\Omega$  to 1,000 M  $\Omega$ . D.C. input imped. II M  $\Omega$ . Complete with test prods, leads and standardising £13 0 0

HI-FI SPEAKER SYSTEM. Model SSU-1. Ducted-port bass reflex cabinet "in the white." Twin speakers. (With legs £11/18/6) £10 17 6 speakers. (With legs £11/18/6) Ε10 1/1 CAPACITANCE METER. CM-IU. Direct-reading 4½ in. scale. Full-scale ranges, 0-100 μμΕ, 0-1,000 μμΕ, 0-0.01 μΕ Δ14 15 0 AUDIO WATTMETER. Model AW-IU. Up to 25 w. continuous, 50 w. intermittent £14 14 0 1 TABLESTOR PORT-

SHORT WAVE TRANSISTOR PORT-ABLE. Model RSW-I. Four bands (2 short, Trawler and Medium) £22 10 0 DUAL-WAVE TRANSISTOR PORT-ABLE. Model UXR-I. Medium and Long

R.F. PROBE. Model 309-CU. Extends the frequency range of our V-7A to 100 Mc/s. and enables useful voltage indication to be obtained up to 300 Mc/s.

AUDIO FAIR WEEK: April 26-29 See the whole range on show at THE GRAND HOTEL, Southampton Row, W.C.2



O-12U

S-88



GC-1U



EQUIPMENT CABINET

VAR. FREQ. OSCILLATOR VF-IU. Calibrated 160-10 m. Fund. outputs on 160 and 40 m. Ideal for our DX-40U and similar transmitters £11 2 0

TAPE RECORDING/PLAYBACK AMPLI-FIER. Thermometer type recording indicators, press-button speed compensation and input selection. Printed Circuit Board.

Mono. Model TA-IM £18 2 6 Stereo Model TA-IS £23 6 0

"COTSWOLD" "COTSWOLD" HI-FI SPEAKER S Acoustically designed enclosure "in the white 26in. x 23in. x 15 in., housing a 12in. bass speaker with 2in. speech coil, elliptical middle speaker and pressure unit to cover the full frequency range of 30-20,000 c/s. Complete with speakers, crossover unit, level control, etc. £21 19 0

6-W STEREO AMPLIFIER. Model S-33. 0.3% distortion at 2.5 w/chnl. Inputs for Radio (or Tape) and Gram., Stereo or Monaural £12 8 6

R.F. SIGNAL GENERATOR. Model RF-IU. Provides extended frequency coverage in 6 bands from 100 Kc/s. to 100 Mc/s. and up to 200 Mc/s. on all bands armonics. Up to 100 mV output on all bands

bands RESSEAP. BRIDGE. Model C-3U. Measures capacity 10 pF to 1,000  $\mu$ F., resistance 100  $\Omega$  to 5 M  $\Omega$  and power factor. 5-450 v. test voltages. With safety £8 6 £8

ELECTRONIC SWITCH. Model S-3U (Oscilloscope Trace Doubler). Enables a single beam oscilloscope to give simultaneous traces of two separate and independent signals. Switching rates approx. 150, 500, 1,500, 5,000 and /15,000 c/s. £10 15 6

HI-FI EQUIPMENT CABINETS. Range now available to suit all needs. From £11 5 6 to £17 18 6

23in. PORTABLE SERVICE 'SCOPE, OS-1. A compact, portable oscilloscope ideal for servic-A compact, portable oscilloscope ideal for servic-ing and general laboratory work. Overall size 5" x 8" x 14½" long, weight 10½ lb. Y amplifier sensitivity 10 mV/cm, bandwidth 10 c/s, 2.5 Mc/s. Time base 15 c/s—150 Kc/s. Uses printed circuit board and 2½" c.r.t. £19 10 0

All prices include free delivery U.K. Deferred terms available on orders over £10

Please send me FREE CATALOGUE (Yes/No) Full details of model(s)....

NAME. (BLOCK CAPITALS) ADDRESS ...

DAYSTROM LIMITED

DEPT. SW4, GLOUCESTER, ENGLAND

A member of the Daystrom Group, manufacturers of the

**WORLD'S LARGEST SELLING ELECTRONIC KITS**