

NER

FOR TR RADIO LIS

ICS SYNOP III Meteo-RTTY Plot System Grundig Yacht Boy 500 World Receiver

GRUNDIG

Plus Regular Features Covering

ISSN 0037 - 4261

£1.90

1994

Vpril

MEAPORY

Airband, Scanning, Junior Listeners, SSB Utility Listening, Propagation, Amateur Bands, Long, Medium & Short Waves, Satellite TV Reports, Weather Satellites and more.





The Lizard in the Field of Radio

> And A Look at Facsimile Reception

Build

A Computer Interface for CW Decoding

CAN IN ON THE ACT

VT-225 CIVIL/MILITARY AIRBAND



YUPITERU

MULTIBAND RECEN

.

5. 55

AUF

By cavering just Civil and Military Airband, receiver performance is optimised allowing reception of long distance signals. The set is easy to use and has excellent audio quality.

- Civil, Military & Marine Band +
- 108-142, 149.5-160, 222-391MHz
- AM & FM Modes +
- Fast Search *
- 100 Memory Channels *
- Signal Strength meter +
- Supplied with NiCads, Charger, Earphone, Belt Clip Optional Leatherette Case available
- Price: £249 *





Being dedicated to one specialist band has enabled Yupiteru to optimise the performance of this radio sensitivity is outstanding, enabling reception of long distance aircraft, inaudible on other scanners.


- 108-142MHz
- 30 memory channels ÷
- AM mode reception
- Signal meter +
 - Supplied with NiCads, Charger, Earphone, Belt Clip
- Optional Leatherette Case available +
- Price: £189 *



MVT-7100 WIDEBAND WITH SSB

The ultimate in Scanning Receivers - with true SSB reception using carrier insertion for effortless reception of both USB, LSB or CW. A rotary tune knob allows normal receiver tuning across the entire wideband frequency range. It's exceptional sensitivity and ease af use has made this the UK's number one scanning receiver.

- ★ 100kHz-1650MHz
- All mode reception
- AM/FM/WFM/USB/LSB/CW
- * Supplied with NiCads, Charger, Earphone, Belt Clip
- * Optional Leatherette Case available
 - Price: \$389



The exceptional receiver performance of this handheld has to be heard to be believed. It's ease of use and instant results with only minimum programming make it one of the best in it's class.

- Continuous coverage (100KHz 1300MHz) 🖈 Signal bar graph meter *
 - * Supplied with all accessories
 - * Price: £325
 - AM/FM/WFM modes Rotary or keypad frequency contral

200 memory channels

*

MVT-8000 BASE/MOBILE

This base version of the MVT-7000 incorporates all the facilities of the handheld in a stylish metal case. Again, it can be controlled by either direct keypad or rotary tuning knob. Easy read full function LCD display makes this model a dream to use, and produces stunning results on the air.

- 100KHz-1300MHz
- Direct keypad and rotary control
- 200 memory channels
- * Supplied with UK Mains Power Supply and Mobile Mount Bracket
- ★ The best base available! Price: £369

Available from your Local Dealer or Direct:

Order hotline (0705) 662145 or Fax (0705) 690626

YUPITERU FACTORY APPOINTED DISTRIBUTORS:

Nevac 189 London Road Portsmouth PO2 9AE North End

WARNING:- ALL OF THE ABOVE MODELS ARE PRODUCED BY YUPITERU FOR THE UK AND COME COMPLETE WITH ORIGINAL YUPITERU GLOSSY HANDBOOK IN ENGLISH, PLUS AN APPROVED 12V SCANMASTER UK CHARGER. MODELS PRODUCED FOR THE JAPANESE DOMESTIC MARKET DO NOT INCLUDE THESE AND HAVE CERTAIN FREQUENCY COVERAGE REMOVED.

- - AM/FM/WFM modes ÷

short wave magazine

VOL. 52 ISSUE 4 APRIL 1994

ON SALE MARCH 24 (Next issue on sale April 28)

EDITOR: Dick Ganderton, C. Eng., MIEE, G8VFH ASSISTANT EDITOR: ART EDITOR: Steve Hunt Layouts: Richard Gale

EDITORIAL

Arrowsmith Court, Station Approach, Broadstone, Dorset BH18 8PW Tel: (0202) 659910 FAX: (0202) 659950

BOOK SERVICE, SUBSCRIPTIONS, BACK ISSUES ETC. CREDIT CARD ORDERS: (0202) 659930 (Out-of-hours service by answering machine)

ADVERTISEMENT OFPARTMENT ADVERTISEMENT MANAGER Roger Hall G4TNT TEL: 071-731 6222 Cellphone: (0850) 382666 FAX: 071-384 1031

ADVERTISEMENT PRODUCTION (Broadstone) Lynn Smith (Sales) Ailsa Turbett (Production) TEL: (0202) 659920 FAX: (0202) 659950

© PW PUBLISHING LTD 1994

Copyright in all drawings, photographs and ardcles published in Short Wave Magazine is fully protected and reproduction or imitation in whole or in part is expressly forbidden. All reasonable precautions are taken by Short Wave Magazine to ensure that the advice and data given to our readers is reliable. We cannot however guarantee it and we cannot accept legal responsibility for it. Prices are those current as we go to press. Short Wave Magazine is published monthly for £22(UK) or \$45 (USA) per year by PVV Publishing Ltd., Arrowsmith Court, Station Approach, Broadstone, Dorset BH18 8PW. Second class postage paid at Middlesex, NJ. Postmaster. Send USA address changes to Short Wave Magazine, c/o Permit to post at Hackensack pending. The USPS (United States Postal Service) number for Short Wave Magazine is: 006696

Cover Subject

Grundig International supplied the impressive photograph of our review subject, the new Grundig Yacht Boy-500, World Receiver. The inset picture shows the Marconi Memorial at Poldhu Point on The Lizard.



DISCLAIMER. Some of the products offered for sale in advertisements in this magazine may have been obtained from abroad or from unauthorised sources. Short Wave Magazine advises readers contemplating mail order to enquire whether the products are suitable for use in the UK and have full after-sales back-up available The Publishers of Short Wave Magazine wish to point out, that it is the reponsibility of readers to ascertain the legality or otherwise of items offered for sale by advertisers in this magazine.

pw publishing ltd.

Features

16

26

38

The Lizard in the **Field of Radio Robert Whistler**

12 **Grundig YB-500** Reviewed Peter Shore

> Overload Interference Joseph J. Carr K4IPV

Computer-Receiver Interface for CW Decoding Gareth Jones GW4KJW

Facts On FAX! Mike Richards G4WNC

Breaking The Bands Tony Hopwood

ICS Synop III Data Plotting Software Review Mike Richards



Regular Columns



- 54 Airband
- 51 Amateur Bands Round-up
- 44 Bandscan Europe
- 69 **Book Service**
- 56 Decode
- 45 DXTV Round-up
- 4 Grassroots
- 58 Info in Orbit
- Index to Advertisers 76
- **Junior Listener** 5
- 2 Letters
- 23 Listen WIth Grandad
- 62 Long, Medium & Short

News

6

- 66 **Off The Record**
- 74 PCB Service
- 42 Propagation
- 4 Rallies
- 43 Satellite TV News
- 52 Scanning
- 2 Services
- 49 SSB Utility Listening
- 73 SWM Subscribers' Club
- 68 Trading Post

Good Listening

SWM SERVICES

Subscriptions

Subscriptions are available at £22 per annum to UK addresses, £25 in Europe and £27 overseas. Subscription copies are despatched by accelerated Surface Post outside Europe. Airmail rates for overseas subscriptions can be quoted on request. Joint subscriptions to both Short Wave Magazine and Practical Wireless are available at £39(UK) £42 (Europe) and £45 (rest of world).

Components for SWM Projects

In general all components used in constructing *SWM* projects are available from a variety of component suppliers. Where special, or difficult to obtain, components are specified, a supplier will be quoted in the article.

The printed circuit boards for SWM projects are available from the SWM PCB Service, Badger Boards, 87 Blackberry Lane, Four Oaks, Sutton Coldfield B74 4JF. Tel: 021-353 9326.

Back Numbers and Binders

Limited stocks of most issues of SWM for the past five years are available at £2.00 each including P&P to addresses at home and overseas (by surface mail).

Binders, each taking one volume are available for £5.50 plus £1 P&P for one binder, £2 P&P for two or more, UK or overseas. Please state the year and volume number for which the binder is required. Prices include VAT where appropriate.

Orders for back numbers, binders and items from our Book Service should be sent to: PW Publishing Ltd., FREEPOST, Post Sales Department, Arrowsmith Court, Station Approach, Broadstone Dorset BH18 8PW, with details of your credit card or a cheque or postal order payable to PW Publishing Ltd. Cheques with overseas orders must be drawn on a London Clearing Bank and in Sterling.

Credit card orders (Access, Mastercard, Eurocard or Visa) are also welcome by telephone to Broadstone (0202) 659930. An answering machine will accept your order out of office hours and during busy petiods in the office. You can also FAX an order, giving full details to Poole (0202) 659950.

editorial



A large number of you have returned completed Reader Survey forms and, although they have not yet been analysed, I have had a quick look at what you are saying. As a result, you will find that the the regular columns have been redesigned. Steve, my Art Editor, assures me that the amount of information that can be fitted in is exactly the same as before, so you are not loosing out. I hope that you find that the change is for the better.

Distribution Problems

I understand that there was a distribution problem with the March 94 issue of *SWM*. Although it was published on time, certain areas did not receive their normal supplies of the magazine. If you had problems getting your copy, please write and let me know. We can supply limited numbers of this issue from the Editorial Offices on receipt of £1.90 - but only if you live in the areas affected.

Of course, taking out a subscription not only prevents you missing out when this sort of thing happens, it also saves you money.

The Editorial Staff on all of our magazines pride themselves on getting the issues out on time. If you find that your newsagent cannot supply you with your copy of *SWM* on the fourth Thursday of the month, please do let me know. I need the name and address of the newsagent concerned, along with the explanation given by the newsagent, so that I can take it up with Seymour, our Distributors.

Dick Ganderton G8VFH

letters

IF YOU HAVE ANY POINTS OF VIEW THAT YOU WANT TO AIR PLEASE WRITE TO THE EDITOR. IF YOUR LETTER US PUBLISHED YOU WILL RECEIVE A £5 VOUCHER TO SPEND ON ANY SWM SERVICE

The Editor reserves the right to shorten any letters for publication but will try not to alter their sense. Letters must be original and not have been submitted to any other magazines. The views expressed in letters published in this magazine are not necessarily those of *Short Wave Magazine*.

Dear Sir

I'm not the most enthusiastic of letter writers, but your comments regarding the new AOR AR3030 receiver forces me to put pen to paper.

You say that "Every once in a while, a manufacturer produces something radically different and surprises us all."

It's comments like that, plus over enthusiastic reviews that actually stop manufacturers producing good general coverage h.f. receivers.

The only radical thing about the AR3030 is the use of 6kHz mechanical filter for a.m. The rest of it is pretty run of the mill.

I could never see the point in having memory banks and scanning on a h.f. RX. Why not put the cost of these into fitting a full set of good filters as standard. Paying for the optional filters plus the AR3030 along side the Drake R8E on the price and I know which I would rather have. When everything else produced in America is expensive, the R8E seems to be really good value.

I run a Yaesu FR101, but,

like the Kenwood 820, it is only partial coverage. After a five year lay off, I'm back on the bands and decided a few weeks ago it would be nice to find out what goes on the other bands and started shopping around.

I've read every word in the SWM and PW magazines, scanned every available catalogue, but the only RX that comes anywhere near the FR101 is the Lowe HF-225 Europa. The rest are just not worth considering.

Take the Yaesu FRG-100, voted RX of the year yet it hasn't even got synchronous a.m. detection. Someone is even fitting s.s.b. to the Icom R100 with a filter width of 6kHz! That's worse than the slagged off FRG-7!

Lowe Electronics seem to be the only manufacturer making an effort to produce a good basic RX, but even they could do better by getting rid of the gimmicks.

When will someone be brave enough to forget memory banks and scanning and fill as standard really useful aids, like passband tuning, variable i.f. filters, p.l.l. good sensitivity and dynamic range, built-in switchable preamp, etc., for around £700. I think AOR have missed out on a golden opportunity.

I am 59 years old and retired, but would be waiting for the showrooms to open to purchase such a RX. I would even give up smoking to pay for it!!

PS. What happened to the HPX Ladder?

P. Ford Gloucester

You cannot please everyone! Air testing a receiver must be just like road testing a car. Motorist will argue for hours over the relative merits and demerits of their own particular favourite make of car. What suits one driver will not suit another, even though they will all get you from A to B. I know what radios I like and what ones I do not like - but I will keep that information to myself. The HPX ladder was dropped to provide some of the space needed for all the developments that I felt were needed to turn SWM into a listeners' magazine. Editor.

Dear Sir

I have two reasons for writing to you. Firstly, I have been a radio enthusiast, on and off for many years, and within the last few years have returned to the fold, so to speak. In October of last year, I was very fortunate to hear an Amateur Radio station in the Sudan, Khartoum to be precise. His name is Ali and his callsign is ST2/G4OJW. He was QRP at 15W using an IC735 into a dipole.

I was very grateful to receive a response to the card and letter I sent to Ali and in return he asked me to make known in the UK the following information.

In his letter Ali states that for many decades there have been no legally licensed operators in the Sudan and after recent demonstrations that he gave to his authorities they are now prepared to issue formal licences. The first licensed station is a club with the callsign of STOK and all QSL cards should be sent to the following address:

PO Box 617 Khartoum Sudan

However, your readers may like to be aware that IRCs are not easy to exchange, though not impossible, and any QSL exchanges should be supported by an s.a.e. and preferably \$1 US or 2 IRCs. ST0K can be heard usually between 0800-1200Z in c.w. or 18.069, 21.002 or 24.895-905MHz and 28MHz when open every day except Friday. The club station uses 100 watts to a dipole, and for the record, I heard Ali on 14.06146MHz at 1957Z on 8th October 93. I hope that this information is useful to your readers.

Secondly, I have been following closely recently the 'Great Debate' on the need for Morse code for Amateur A class license holders. As a professionally trained Morse operator, I feel that very little advice has been given on how to succeed in training and passing the test.

In my view, nothing short of hard work will achieve the goal plus a positive approach to the subject. Whilst I was under training, lessons were at least five hours per day for three months, achieving

speeds of 20w.p.m. plus. I disagree with the old methods of learning characters at a very low speed and working up to the target speed. This leads to 'blocks' at certain speeds and can result in partial lack of confidence when these 'blocks' are encountered. I currently use a Datong Morse tutor to teach pupils. I find the ability of this super machine to send characters at speed but varying the space between characters ideal. This starts the pupil off with the sound of characters at the actual speed they are trying to achieve, whilst giving them breathing space to identify the characters. As a result, they are not hampered by learning a new speed every so often, and the gradual cutting down of time in between characters becomes unnoticeable.

I have had excellent results using this method with pupils achieving fairly good results with only a couple of hours practice per week. However, at the end of the day, its diligence and practice that makes perfect, the more time spent, the quicker you will achieve the desired result.

In conclusion, may I say that as someone who is presently doing self-study in preparation for the RAE, I wholeheartedly agree with Chris Carrington's comments. I could say that as a professional communications operator for over two decades, why should I have to sit and pass the RAE! This, of course, is not the attitude to take. If its worth having, it's worth studying for, and at the end of the day, if you have someone on the h.f. bands without a Morse qualification, then how could they deal with a distress situation in Morse code to identify someone who is causing harmful interference to their station with a Morse key!

I rest my case. Thank you for producing a high grade magazine. I wish you continued success with what is probably the best all round communications magazine on sale.

PS. Ali is not a member of the RSGB.

John Ireland G-20603 Buckinghamshire

letters

Recently I wrote requesting

Regenerative VHF Receiver.

Further to this I was

acquaintance with a little

more technical skill than

myself on Saturday who

decided to replace the

2N2646 transistor and

rewind the tiny radio

delight.

think.

looked over my circuit. We

frequency choke, and sure

life, to my amazement and

Connected to a dipole

enough the set sprang to

in the loft, it can receive

our local radio stations,

the 144MHz band and

Well worth the effort, I

interesting article and

enjoyable magazine,

thanks for a most

unmissablel

Warwickshire

donel Editor.

Dear Sir

get one!

early?

R. Galliers

London

have solved it.

M. Smith

Classic FM, a great deal of

interesting Airband traffic,

some other v.h.f. channels.

So, thanks for your

I am pleased that you like

the magazine and have

tried building one of our

simple projects. There is

feeling you get when your

creation springs to life and

plucks a signal out of the

air for the first time. Well

All is REVEALED! I now know

I see from the advert on

where it's all at in the

scanning world. Haydon

Communications and AOR

Page 17 of SWM, Dec 1993

spectrum that probably none

0.1 to 26Hz! I just can't wait to

Merry Christmas to all,

CUAGN on 3.5Hz QRP?!!!

Do AOR and Haydon know something that the rest of us don't, or has April 1st arrived

of us knew was very active:-

that the new AOR 3000A

covers a part of the radio

nothing quite like the

some help with a project

described in SWM June

and July 1991, the

Experimental Super-

fortunate to meet an

Dear Sir

Dear Sir

I have just read a most interesting article in the latest issue of *SWM* on building a valved airband receiver. Unfortunately, the article does not give pin numbers and unless your readers already have this information to hand, it is very unlikely that they will be able to obtain it.

It would be helpful therefore if you would publish the necessary information, or perhaps state where one may get such data. Without such information, the article fails to be of any use!

Although I am currently not an airband listener, I found this particular issue extremely interesting and the information therein well presented, keep up the good work!

I first subscribed to SWM when it had a blue cover and the office was in Victoria Street, London, it is still a good read! E. F. C. Owen

Surrey

I am pleased that readers have found constructional articles, such as this one, interesting. Unfortunately, some errors crept into the circuit diagram: The screen and control grids of V1 got mixed up, C30 should be connected between chassis and R23/26 junction, C15 should decouple the heater of V2 and R24 goes to HT+ not HT+ Stab. If you are contemplating building this project an s.a.e. to the Editorial Offices will get you a corrected copy of the circuit diagram with valve pin connections added. Editor.

Dear Sir

The BF254 transistor referred to by W. Calley of London in the March '94 'Airband' issue is listed in Electrovalue's 1993-4 catalogue Pg.101. Electrovalue's telephone number is (0784) 442253; Fax: (0784) 460320. **G. Morgan Oxon**

Dear Sir

Although I have been a regular radio listener since I left college, a few years ago, there are a few questions I would like to know if any of your readers could answer. Does anyone know if Air Canada or Canadian Airlines speak to their companies on h.f. at any stage during the flight while travelling westbound and if so, what are these frequencies, as I have never come across any. Also does anyone know what ACARS is, what airlines use it and what type of data is included in it? If anyone could answer these questions, I'd be most grateful.

Darren Heaney 14 Ashgrove Avenue Lurgan Co. Armagh

has been delayed due to the sack in which it was included being misdelivered to our Blue Peter Appeal depot.

grassroots

rallies

March 27: Bournemouth Radio Society are holding their 7th Annual Sale at Kinson Community Centre, Pelhams Park, Milhams Road, Kinson, Bournemouth. Doors open at 10am. Talk-in from G1BRS on S22. Amateur Radio and Computer Traders, clubs and specialised groups. Admission £1 including free raffie ticket. Ian C2BDV QTHR on (C202) 886887.

March 27: Pontefract & DARS are holding their 14th Annual Components Fair & Spring Rally at the Carleton Community Centre, Carleton, Pontefract. Doors open at 11am, 10.30 for disabled. Bring & Buy, traders, bookstall, licensed bar and refreshments, Morse tests, tombola, traders, car boot spaces available, admission by prize programme, three prizes plus special draw for the ladies. GONGE, QTHR on (0977) 677006.

April 3: Launceston Amateur Radio Club will be holding its 8th Amateur Radio Rally at Launceston College. Doors open at 10.30am, well known traders, ample parking, RSGB Morse tests on demand (bring two passport photographs). Ray GOIKC on (0409) 221624 or Rodney & Joy on (0566) 775167.

April 4: Centre of England Easter Radio, Satellite, Computer & Electronics Show is being held at the Sports Connexion Centre, Learnington Road, Ryton on Dunsmore, Coventry A45/A423. Doors open at 10.30am, admission £1.50, senior citizens, £1.00. Held in two large halls, over 80 traders, Bring & Buy, talk-in on \$22, bar and hot food all day, ample parking, Frank Martin G4UMF on (0952) 598173.

April 10: Swansea ARS are holding a Radio and Computer Rally at the Swansea Leisure Centre between 10:30 - 5p.m. Many traders, Bring & Buy, and h.f.y.h.f. demonstration stations. Refreshments all day. Entrance £1, children 5p. Roger Williams GW4HSH, Tel: (0792) 404422.

April 16: The Spring All Micro Show Radio Rally and Electronics Fair is being held at Bingley Hall, Staffordshire Showground, Weston Road, Stafford (A518 Stafford-Uttoxeter Road) AA signposted from Junction 14 on M6. Doors open 10am, adults £2 on day (advance tickets £1.50), children under 14 free. As usual we are supporting local charity stalls, free parking, licensed bar from 11am, refreshments, meals and a cafeteria. (0473) 272002.

April 17: Bury Radio Society will be holding a rally at the Castle Leisure Centre, Botron St. Bury. Doors open at 11am, 10.30am for disabled visitors. Bring & Buy, talk-in on S22, refreshments and bar available. Laurence on 061-762 9308 evenings.

April 17: The Cambridgeshire Repeater Rally Group will be held at the Philips Telecom - Catering Centre, St. Andrews Road, Chesterton, Cambridge. Doors open at 10.30am. There will be a Bring & Buy, trade stands and an auction. Darren Selter on (0223) 358985 extension 3265.

May 1: The BATC Rally, Sports Connexion, Coventry will be among the largest indoor radio events of 1994 - around 320 trading tables, flee market, outside TV displays etc. Mike Wooding G6IQM.

May 2: Dartmoor Radio Rally will be held at Yelverton Memorial Village Hall, Meavy Lane, Yelverton, Devon, Trade stands, Bring & Buy, refreshments etc. Parking, access for disabled, doors open 10.30, talk-in on S22. Ron on (0822) 852586.

May 2: Mid-Cheshire ARS Rally will be held at Civic Hall, Winsford, Cheshire. Doors open at 11am, (10.30am for disabled visitors). E1 entry and ample free car parking, full catering and bar plus Bring & Buy. Dave G4XUV on (0606) 77787.

If you're travelling long distances to rallies, it could be worth 'phoning the contact number to check all is well, before setting off.

AVON

RSGB City of Bristol Group: last Tuesdays, 7pm. New Friends Hall, Purdown, Bell Hill, Stapleton, Bristol BS16 1BG. March 29 - Cosmic Horizon, April 26 - Somerset range of kits. Dave. (0272) 672124.

Shirehampton ARC: Fridays. March 25 - Chat night, April 15 - Digital direction finding, 22nd - Chat night. Ron Ford G4GTD. (0272) 770504.

South Bristol ARC: Wednesdays. Whitchurch Folkhouse Assoc., Bridge Farm House, East Dundry Rd, Whitchurch. March 30 - How to build your own PC, April 6 - 40m activity evening, 13th - 1GHz exhibition, 20th -Radio controlled model boat exhibition, 27th - History of WD & HO Wills. For more information ring (0275) 834282 on a Wednesday evening.

BEDFORDSHIRE

Shefford & DARS: Thursdays, 8pm. Church Hall, Ampthill Road, Shefford, Bedfordshire. March 24 - Junk sale, 31st - Members activity night. Paul GIGSN. (0462) 700618

CENTRAL REGION

Stirling & DARS: Thursdays, 7.30pm. The Clubrooms, Bandeath Industrial Estate, Throsk, Nr. Stirling. March 31 -Video presentation on DXpedition. Brian Mulleady GM0KWL. (0324) 636235.

Dollar Academy ARC: The club meets most afternoons at the Academy after 3.30pm. Geoff Collier GM0LOD, Tait House, Academy Place, Dollar FK14 4.JF. (0259) 742126.

DEVON

Torbay ARS: Fridays, 7.30pm. ECC Social Club, Highweek, Newton Abbot. April 22 - Monthly meeting. Peter G4UTO. (0803) 864528.

ESSEX

Vange ARS: Thursdays 8pm, Barnstable Community Centre, Long Riding, Basildon, Essex. April 7 - Junk sale, 14th - Steam trains by Bob G7JJX. Doris. (0268) 552606.

FIFE

Dundee ARC: Tuesdays, 7pm. College of Further Education, Graham Street, Dundee. March 29 - Lecture, April 19 -Construction night, 26th - Lecture by Morse Enthusiasts Group Scotland (MEGS). GMAFSB, 30 Albert Crescent, Newport-on-Tay, Fife DD6 8DT.

Dunfermline & DARC: Thursdays, 7.30pm. The former RAF radio station, Outh Muir, located by the A823 Dunfermline to Crief Road, one mile from the Knockhill Racing Circuit. Wallace Shackleton GM0GNT. (0577) 864050.

GRAMPIAN REGION

Aberdeen ARS: Fridays, 8pm. Queen Mother House, Aberdeen. March 25 -Building the Yearling Part 2, April 1 -Junk sale. Gordon Stuart GM7PXW. (0224) 780591.

GREATER LONDON

Edgware & DRS: Thursdays, 8pm. Watling Community Centre, 145

Club Secretaries:

Send all details of your club's up-and-coming events to: Lorna Mower, Short Wave Magazine, Arrowsmith Court, Station Approach, Broadstone, Dorset BH18 BPW. Please tell us your County and keep the details as brief as possible.

Orange Hill Road, Burnt Oak. March 24 - Morse training evening, plus station on the air, April 14 - Computer PCs, 28th - Morse training evening plus station on the air. Rod Bishop. 081-204 1868.

Wimbledon & DARS: 2nd & last Fridays, 7,30pm. St Andrews Church Hall, Herbert Road SW19. March 25 -Top Band DF, April 8 - Book sale. 081-540 2180.

HEREFORD & WORCESTER

Bromsgrove ARS: 2nd & 4th Tuesdays. Lickey End Social Club, Alcester Road, Burcot, Bromsgrove. April 12 -Antenna construction - 2m DF, 26th -Technical Topics. Barry Taylor. (0527) 542266.

Droitwich Spa ARC: 1st Tuesdays, 8pm. Droitwich Community Hall. Many interesting evenings already booked. Jenny Read. (0905) 771571.

HERTFORDSHIRE

Hoddesdon RC: Alternate Thursdays, 8pm. Conservative Club, Rye Road, Hoddesdon. March 31 - Talk and demonstration on fast scan ATV by Adrian G00JY, April 14 - Inter-club dart match (no doubt Stevenage & Dist. ARC revenge), 28th - Talk by John Taylor and colleague from the Radiocommunications Agency Radio Investigation Service with video. John G70CI. (0920) 466639.

KENT

Hilderstone R\$: Fridays, 7.30pm. Hilderstone College, St. Peter's Road, Broadstairs, Kent CT10 2AQ. April 25 -Quiz. (0843) 869812.

Medway AR & TS: Fridays, 7.30pm. Tunbury Hall Catkin Close, Tunbury Avenue, Walderslade, Chatham. April 1 - Yes, really, it is a meeting night, 15th - Alistair Dunlop, 'Radar the heavy weight radio!' Gloria. (0634) 710023.

West Kent ARS: 1st and 3rd Fridays. The School Annex, Camden Road, Tunbridge Wells. April 15 - AGM. John Taylor G30HV. (0892) 664960.

LANCASHIRE

Preston ARS: Thursdays, 8pm. The Lonsdale Sports & Social Club, Fulwood Hall Lane, Fulwood, Preston. March. Eric Eastwood G1WCQ. (0772) 686708.

Rochdale & DARS: Mondays, 8pm. ' Cemetry Hotel, 470 Bury Road, Rochdale. April 18 - Talk 'Contests' by G3RTU. G70AI. (0706) 376204.

LINCOLN

Lincoln SW Club: Wednesdays, 8pm. City Engineer's Club, Waterside South, Lincoln. April 20 - Trip to Smith Clayton Forge. Pam G4STO. (0427) 788356.

MERSEYSIDE

Sefton ARC: Fortnightly meetings at The Liverpool Prison Officers Club. Details from G4KIN. 051-531 0991 or G8YPL, QTHR.

NORFOLK

Norfolk ARC: Wednesdays, 7.30pm. Formal meetings: University Arms, South Park Avenue, Norwich, Informal meetings: Hewett School, Hall Road, Norwich. March 30 (formal) - AGM, April 6 (informal) - Committee meeting, on air QRP, 13th (formal) - Basic digital electronics by Mike G4EOL, 20th (informal) - Night on air, construction QRP, Morse practice, 27th (formal) -Club quiz. Sheila Snelling G0KPW. (0603) 618810.

NOTTINGHAMSHIRE

Mansfield ARS: 2nd Mondays, 7.30pm. The Polish Catholic Club, off Windmill Lane, Woodhouse Road, Mansfield. April 11 - A talk by Gerald GONRA (Novice instructor) 'The Novice licence - A new dimension'. Mary GONZA. (0623) 755288.

OXFORD

Oxford & DARS: 2nd and 4th Wednesdays, 7.45pm. The North Oxford Grove House Club. Terry Hastings GOCFN. (0865) 863526.

SHROPSHIRE

Salop ARS: Thursdays, 8pm. Oak Hotel, Shrewsbury. March 24 - A second construction night, advice and discussion, leading to the under a fiver construction competition, 31st - A talk on Packet, April 4 - A talk on specialist antenna systems, 24th - Foxhunt, chase 1, followed by a bangers and mash supper, 28th - The under a fiver construction competition. Sheila Blumfield G0SST. (0743) 361935.

STRATHCLYDE

Milton of Campsie ARS: 2nd Wednesdays, 7.30pm. Milton of Campsie Community Hall. Alan Foulis GM7PGT. 041-779 1444.

SUFFOLK

Sudbury & DRA: 1st & 3rd Tuesdays, Wells Hall, Old School, Great Cornard, Five Bells Public House, Bures Road, Great Cornard. April 1 - Sudbury fun fair, 5th - Equipment/Junk sale, bring your items on the night, 19th - Natter and Noggin at 5 Bells Public House. Tony Harman GBLTY. (0787) 313212.

WARWICKSHIRE

Stratford-upon-Avon & DRS: 2nd & 4th Mondays, 7.30pm. Home Guard Club, Main Street, Tiddington, Stratfordupon-Avon. March 28 - AGM followed by 'Down memory lane', April 25 -Peter Chadwick G3RZP cables & s.w.r. etc. Mr A Beasley G0CXJ. (0608) 682495.

WILTSHIRE

Salisbury Radio & Electronic Society: Tuesdays, 7.30pm. 3rd Salisbury Sea Scout Hut, St Marks Avenue, Salisbury. March 27 - Bournemouth RS 7th annual sale, Kinson City Centre, 29th - HF operating - '8' licensees under supervision, April 5 - Talk 'Microwave Part 1' by Martin G80FA, 12th - Marconi Day planning, 19th -Construction evening and advice clinic, 23rd - Marconi Day International, 26th - Marconi Day debriefing. David Kennedy. (0722) 330971.

Trowbridge & DARC: 3rd Wednesday, 8pm. The Southwick Village Hall, Southwick, Trowbridge. April 6 - IBM computers, talk by S. Farthing, 20th -Social night. Ian GOGRI. (0225) 864698.

junior listener

Welcome to my first Junior Listener. After talks with the Editor, I have decided to extend the scope of Junior Listener to cover anyone who is a 'junior' in radio terms, whether 6, 66 or even older. Also I want to include basic information - so I'll be listing what you can expect to receive with your simple short wave radio and how to improve this. Then I'll look at using a more dedicated short wave radio. I also want to start looking at the listening clubs you can join and what they can do for you. If there's anything you would like discussed, or if you're involved with a listeners' club, please write and tell me all about it.

I'm aiming to clear the last of the letters sent to Jon. He's passed everything onto me and I hope to reply to you all when this copy is safely off. **Elaine Richards**

Jargon Busting

Following a letter to Jon from **Basil Parylo** I'm sure that many of you have, at some time, been confused by the way the radio spectrum seems to be divided up into broad bands and given names instead of frequencies. This month I'll attempt to tidy-up this area and briefly explain how they all fit together and why they're used. Let's start with a simple table showing how the band names align to frequencies.

Band Name

Very Low Frequency (v.l.f.) Low Frequency (l.f.) Medium Frequency (m.f.) High Frequency (h.f.) Very High Frequency (v.h.f.) Ultra High Frequency (u.h.f.) Super High Frequency (s.h.f.) Extra High Frequency (e.h.f.)

Frequency Range

3-30kHz 30-300kHz 300kHz-3MHz 3-30MHz 30-300MHz 300-3000MHz (3GHz) 3-30GHz all above 30GHz

Main Usage Maritime & navigation As v.l.f. plus broadcast Broadcast plus maritime Varied Broadcast plus various Commercial plus space Radar plus space

In addition to these band names you will find another set associated with what are known as microwave transmissions. Just to make this really confusion there are two different naming systems - USA and the European (NATO) system. For the European version, microwaves are the band of frequencies between 1 and 90GHz. The USA system on the other hand covers 0.4GHz through to 100GHz. Within each of these large bands are a number of smaller bands that are defined by band letters. Although you might expect the European system to prevail in this country, you will find the USA system in common use for domestic/amateur applications. Here's how the systems works.

Band	Frequency
L	0.4-1.5GHz
S	1.5-5.2GHz
С	3.7-6.2GHz
Х	5.2-10.9GHz
К	10.9-36GHz
Ku	11.7-12.7GHz
Q	36-46GHz
V	46-56GHz
Ŵ	56-100GHz
If you're	involved in satellite TV

DW Computer Programme



The English Service of Deutsche Welle has recently started broadcasting a new programme called *Headcrash*. It's aimed at all computer users between 14 and 41. *Headcrash* tries to be systemindependent and deals with MS-DOS, Apple and Amiga news. They also broadcast tips and tricks to try, hardware and software tests as well as news on Public Domain and Shareware programs.

Special

on Public Domain and Snareware programs. *Headcrash* is broadcast once a month in the Science and Technology slot. They even have regular quiz competitions with 'attractive prizes'. I'm not sure which Wednesday in the month it's broadcast, but you'll find it between 2000 and 2050UTC on 5.960 and 7.285MHz beamed to Europe.

If you're involved in satellite TV you will recognise the Ku band as the main band used

The British DX Club

The British DX Club was founded in 1974, calling itself the Twickenham DX Club. The name British DX Club was adopted in 1979 and,



apparently, they now have the largest UK-based membership of any DX club. The club specialises in all aspects of DXing on short wave, medium wave as well as the v.h.f. f.m. bands. The only requirement for joining is that you have an interest in DXing - age or experience doesn't matter. The BDXC are a non-profit making group

and is run by a Board and Editorial team - all are nonpaid volunteers. If you join the BDXC, they encourage you to attend meetings to debate issues relevant to the club. Also contributions to *Communication*, the monthly journal are welcome.

Communication is an A5 booklet of about 40 or so pages and is posted to all members. It's published around the first week of each month and because of a short schedule is kept up-to-date. It has several regular sections and these include (amongst others):

'QSL Report' where details of verifications received are given, tips on how to get the best cards and also pictures of some of the more unusual ones appear.

'Mailbox' is where members get to express their own views on all aspects of the hobby.

Guide to DX Programmes

is a comprehensive guide with times and frequencies of all main DX/media programmes. This regularly appears bimonthly.

'Logbooks' is a very large section of the booklet and is a record of the loggings sent in by members. It's split into several sub-sections, Tropical logbook, HF Logbook, Beyond the Horizon (f.m. and TV bands) and Medium Wave Logbook that also covers the long wave bands.

Now the crunch bit, how much does all the service cost? If you live in the UK or have a BFPO address then the annual subscription at the moment is £9, Eire members and those wishing to have *Communication* posted surface mail need to part with £11, it's £12 for European destinations sent airmail and, finally, the rest of the world costs £14. You can pay your subscription in an amazing number of ways: UK cheque or postal orders, sterling Eurocheque, International Money Order, Postal Giro Transfer (plus a £2 admin charge), Sterling Bank Draft, Bank notes (UK or Foreign), postage stamps (less than 50p each) or finally International **Reply Coupons!**

If you're interested, the address you need is: Dave Kenny, The Treasurer, British DX Club, 10 Hemdean Hill, Reading RG4 7SB.

That's it for this month, send your letters to: Junior Listener, PO Box 1863, Ringwood, Hants BH24 3XD.

news

New Drake Receiver

Nevada have just told us of the new Drake SW8 communications receiver. Claiming professional desktop performance in a reasonably priced portable package the new receiver gives full short wave coverage (500kHz to 30MHz), but with the addition of the v.h.f. airband and stereo broadcast band. Microprocessor controlled, of course, with a large liquid crystal display, 70 memories, dual mode clock timer a.m., f.m. and s.s.b. modes plus synchronous a.m. detection. This should be a popular receiver. SWM will, of course, review it as soon as we can get our hands on one. Nevada, 189 London Road, North End, Portsmouth PO2 9AE Tel: (0705)613900

Special Price Tandy PRO-44

Tandy dealers nationwide have available for a limited time stocks of the



Netset PRO-44 Scanner at a special price of £99.99.

The Netset PRO-44 is a 50 channel direct entry programmable scanner with features including a two second scan delay, memory back-up, lock-out function and monitor memory. Frequency coverage of the PRO-44 is 68 to 512MHz.

The normal price of the Netset PRO-44 is £149.99 but from March 21 to April 23 Tandy stores nationwide will be selling it for just £99.99.

Communications Catalogue

Waters & Stanton Electronics have recently published their Spring 1994 Radio Communications Catalogue.

The 64 page A4 sized catalogue is in its second edition and contains many of the most popular products from the Waters & Stanton range. It also includes helpful hints and tips for both short wave listeners and radio amateurs.

To obtain a copy of the *Radio Communications Catalogue* just send two first class stamps (UK customers, overseas

customers please send £2) together with your name and address to Waters & Stanton Electronics, 22 Main Road, Hockley, Essex SS5 4QS.

New AOR Hand-Held

By the time this issue of *SWM* hits the bookshelves the AOR AR8000 hand-held receiver should be available after its launch at the London Amateur Radio & Computer Show.

Derbyshire based AOR have been busy finalising the design of the AR8000 which has a frequency coverage of 100kHz to 2Hz, 1000 channels arranged in 20 banks of 50, as well as two new operating modes, 'Expert' and 'Newuser'. The Newuser mode is designed to restrict the number of ways the receiver is programmed, to make operation simplier for the less experienced operator. The idea behind the Expert mode is to permit access across the full range once the basics have been mastered.

At the time of going to press the AR8000 was so new that SWM had very few details on this new receiver. However, AOR (UK) Ltd., will be happy to give you more information (see 'Scanning' in this issue for additional comments on the AR8000).

AOR can be contacted at the Adam Bede High Tech Centre, Derby Road, Wirksworth, Derbyshire DE4 4BG. Tel: (0629) 825926.

ERA In Liquidation

Short Wave Magazine has recently been informed that Enterprise Radio Applications Limited have gone into voluntary liquidation. However, one of ERA's former employers Alan John Ryan has taken over the manufacture of the popular Microreader and other related products.

Alan is hoping to be able to continue operation from the existing ERA address. He asks potential customers to be patient if they have difficulty in getting through on the telephone or have to wait a while for their letters to be answered.

As soon as *SWM* receives more details we will pass them on to you through the News columns.

Operation Overlord

Ray G0EYM and Richard G0RNM together with Bedford and District ARC are planning to activate GB50OL (Overlord) to celebrate the 50th anniversary of Operation Overlord, the D-Day Landings.

It is proposed to activate GB50OL from June 3 to 7th 1994 from the control tower of the former RAF station of Little Staughton, which was the home of 'The Pathfinders'. Details of modes and frequencies will be available nearer the time.

For more information on Operation Overlord contact Ray GOEYM on (0234) 344506 or Richard on (0234) 781862.

New Microreader Distributor

Following the demise of Enterprise Radio Applications Ltd., Nevada Comunications of Portsmouth have been appointed distributors for the ERA Microreader.

Nevada are now able to supply from stock the new Mk IV version of the Microreader with software. For more details contact Nevada Communications, 189 London Road, North End, Portsmouth PO2 9AE. Tel: (0705) 662145.

Voice Of China

The latest edition of *Voice Of Free China* which is published by the Broadcasting Corporation of China has recently arrived in the *SWM* Editorial offices. *Voice Of Free China*

contains features published in English, French, Dutch, Spanish and Indonesian and is available on subscription for US\$4 or is free of charge

to listeners of Voice Of Free China broadcasts. For more information on how to obtain a copy write to Voice Of Free China, Broadcasting Corporation of China, PO Box 24-38, Taipei, Taiwan, Republic Of China.



BBC World Service News

Dr. Michael Williams of the BBC World Service has recently been appointed the Director of Information for the United Nations Protection Force in the former Yugoslavia.

Dr. Williams is the Editor of Dateline East Asia which is the BBC World Service's current affairs programme for East Asia. His new appointment will mean him taking a six months leave of absence from the BBC to take up his post in Zagreb.

While in Zagreb Dr. Williams will be responsible for the public information office, which supplies information to the international press and to the UN's internal information network.

The BBC's Albanian Service has a new deputy head. **Linda Crammond** recently took as deputy head from Gabriel Partos, a post she will hold for six months.

Linda has worked for the BBC World Service since 1978, during this time her jobs have included working as Senior Duty Editor in the BBC newsroom.



International Marconi Dav

The Cornish Amateur Radio Club will be celebrating what is perhaps the most important event in the Amateur Radio Calender on April 23 1994. International Marconi Day celebrates Marconi's achievements in wireless communications and for the first time ever an English station will be participating using only the Amateur Radio Satellite Service for working DX.

The callsign GB1IMD will be in operation for as long as possible during the 24 hour period commencing on April 23 at 0001UTC. John Heath G7HIA and Robert Turlington G8ATE who are members of AMSAT UK will be operating the station.

Operating details are expected to be: Main activity on AO-13 Mode B on a downlink frequency close to 145.930 u.s.b. Uplink 435MHz

using 40W into a 21-ele crossed Yagi. Downlink antenna will be a 5-ele crossed Yagi with a GaAsFET pre-amp mounted at the antenna. The station may also be active on Mode S using a 60cm dish with helical feed for the 2.4GHz downlink.

There will also be addtional operations via the Russian Satellite RS10 on a downlink frequency of 28,385. The uplink will be 145MHz using between 2 and 20W into a turnstile antenna. The downlink antenna will be a wire dipole for 28MHz. All Marconi Day transmissions will be made from locations with a Marconi connection wherever possible.

For more information contact John Heath, Chestnuts, Desford Lane, Kirkby Mallory, Leicestershire LE9 7QF or via packet radio @GB7SDC.#25.GBR.EU.

news

Grundig Ocean Boy

Grundig International Ltd. have launched a replacement for the Ocean Boy 330, the Ocean Boy 340. The Ocean Boy 340 is a compact portable radio



which covers f.m., m.w., l.w. and s.w. bands.

Features of the Ocean Boy 340 include p.I.I. frequency synthesiser tuning, automatic and manual station search, 20 memory facilities (five per band), built-in clock/timer and multi-function I.c. display. Power is supplied through battery or mains power (using an adapter which is not supplied) and the radio can be used with headphones if required.

The Ocean Boy 340 is available now for £42.99. Additional information can be obtained from Grundig International Ltd, Mill Road, Rugby, Warkwickshire

Radio and TV DX News

The Sri Lankan broadcaster ETV is now transmitting the BBC WSTV terrestrially from Kandy (Mt. Hantane) on ch.E33 (ETV-1) and Prime Sports (ex Star TV) on ch.E56 (ETV-2). The state owned TV service intends to reopen transmitters in Northern Sri Lanka by midsummer '94 from the repeater station at Kokavil (Madukanda) and Palali (Vavunia).

The transmitters had been put off the air by LTTE terrorists some years ago. There is 'great excitement' in the region with the high power u.h.f. satellite transmissions of ch.E54 Asianet (PAL) which allows cheap receivers to be used for this and the Russian Orbita 1 ch.E51 service (SECAM). NB. We hope to feature a cheap, cheerful but efficient circuit of the u.h.f. satellite receiver shortly courtesy Bandula Gunasekera.

The BBC have now successfully completed test transmissions of Digital Audio Broadcasting (DAB) across London at both u.h.f. and Band 3. The u.h.f. transmissions were on an unused Group A TV channel from Crystal Palace and relaying Radios 1-5.

Following on from this news the DTI have now confirmed the establishment of a Band 3 DAB band from 217-230MHz, which will allow many additional radio channels and the duplication of both a.m. and f.m. services to a new high quality band. It's possible that transmissions will be on the air before end 1995 and allow manufacturers to plan for domestic scale

factory production. The use of DAB in the Netherlands will be introduced between 1997-2000 and current thoughts are to use the 191-193MHz band.

With the announcement of upper Band 3 going to DAB there is to be a review into the use of the remaining parts of Band 3 (Sub bands 1, 2) following changes in ownership and use by public and private operators. National Band Three have recently bought three networks from Motorola and decisions will be made for new regional licences in London, Manchester and Birmingham.

The UK's Classic FM is going continental following the Netherlands awarding them a terrestrial frequency for providing a service comprising 60% classical and 40% jazz. Sports, financial and travel news will also be included in the programme package. Another terrestrial award was to a familiar name 'Radio Nordzee Nationalaal', brings back memories of 'Radio Nordzee International'! Rumania will now enjoy a daily German TV programme Heute on the TVR network as a satellite rebroadcast, and CNN has signed with Triada in Bulgaria to begin 17 hours of CNNI transmission daily across Sofia on ch.R41.

The Saxony (Eastern state of Germany) licensing authorities have revoked the RTL transmission licence due to a lack of a regional programme and refusing to transmit local programming made by MDR. There has been

more controversy with the State of Schleswig-Holstein awarding a terrestrial licence to the PRO 7 network, following a period of political resistance against the station.

The longest subsea fibre cable laid by UK firm COE supporting five colour video channels and a radar channel over 70km is now operational from a North Sea platform to mainland Norway. Lithuania is to cease using the SECAM colour standard by the year 2000 in favour of PAL. Sweden's national commercial TV channel TV4 will be running 24 hours a day by 1995 and is gaining viewing figures of 22-27% against public network SVT.

Belgium 50MHz amateur operators will continue to operate throughout 1994 with a review early 1995 as to a general release of the band, there still transmits ch.E2 TV in Antwerp. Germany meanwhile reckons to allocate 1000 permits during 1994 and again an early 1995 review will take place to decide the future of the amateur band. Germany, like France, is planning DAB tests in the 50MHz spectrum in the forthcoming 18 months.

In Czechoslovakia TV NOVA is now on air using the CT2 transmitter network. An identification logo 'CT1' or 'CT2' is carried in the top left hand corner of the screen. The former CT2 network is using the 6th in former OK3/CT3 network of transmitters, this will be supplemented this coming year with the following, all on air by November '94: Jesenik ch.R50 200kW erp; Brno ch.R46 20kW; Trutnov ch.R40 200kW; Plzen ch.R48 200kW; Jihlava ch.R42 100kW; Chomutov ch.R35 50kW and Hradec-Kralove ch.R57 200kW.

New Frequency Schedule

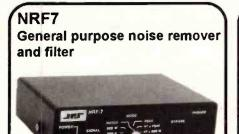
Radio New Zealand International's latest frequency shedule is as follows:

Frequency kHz	Time UTC	Comments
6035	1650-1849	Mon-Fri
11735	1850-2137	Daily
15115	2138-0758	Daily
9700	0759-1206	Daily
9700	1206-1307	Occasional use
9655	1307-1649	Occasional use

This frequency schedule is effective from March 19 - May 1 1994 at 1900UTC.



JPS Communications specialises in low cost *Digital Signal Processors* - the hi-tech way to filter out noise and heterodynes and what's more, they'll work with anything from your home-brewed short-wave receiver to the latest all-singing all-dancing receivers and scanners on any band you care to mention! Ideal for voice, Morse, RTTY and FAX. JPS make a whole family of DSP filters so there's something for everyone.



The NRF7 reduces atmospheric noise through dynamic peaking and removes multiple tones from voice signals. High performance voice filters and CW filters with selectable centre frequency

Just £279.00......Carriage £10.00

All JPS DSP filters work off receiver audio so there's no mods to be done to your rig - just plug into the speaker socket, hook up your headphones or an extension speaker and you are in business. NIR10 Noise / Interference reduction unit

The NIR10 allows reception of difficult to read signals. NIR mode helps to reduce or even eliminate heterodynes, white or ignition noise, RTTY interference and power line noise. PEAK function reduces white noise interference. NOTCH FILTER mode removes multiple heterodynes and acts in 3 milliseconds! BANDPASS mode has a continuously adjustable centre frequency

Just £399.00......Carriage £10.00

NTR1 Wide band noise and tone remover

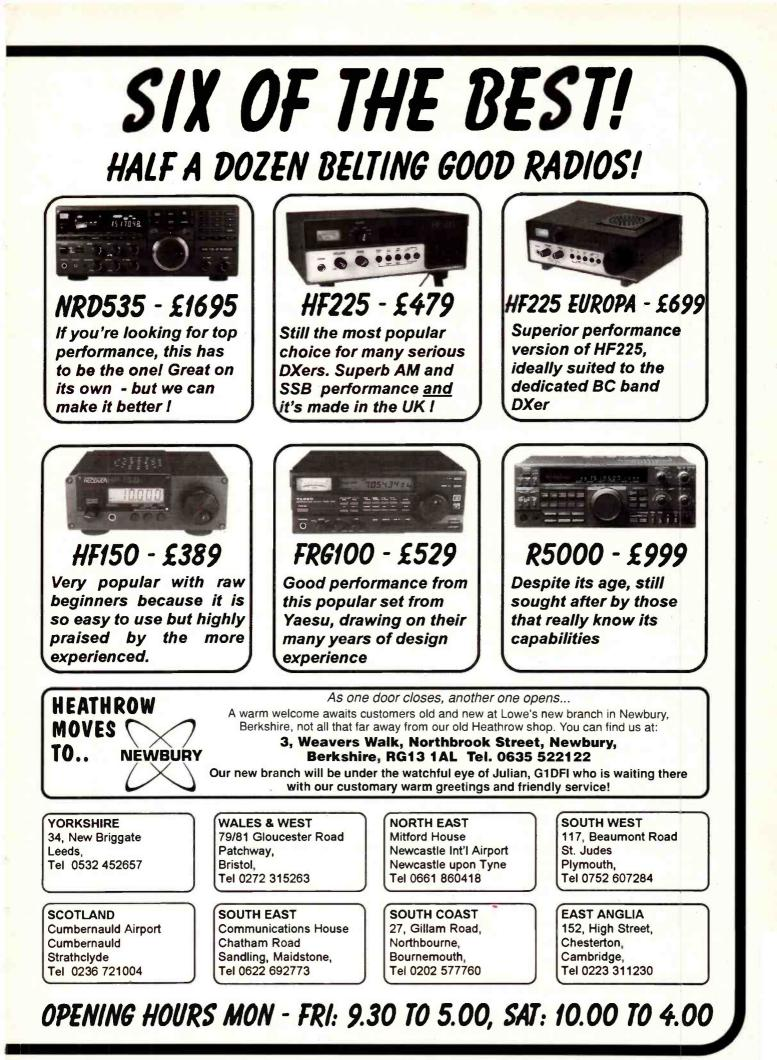
The NTR1 provides wideband operation for AM or FM reception and narrow band operation for SSB, CW or Data reception. State-of-the-art DSP rapidly removes multiple tones.

Just £199.00...... Carriage £10.00

All JPS DSP filters require a 12V power supply to run from the mains but it needs to be fairly beefy. Run it from your shack supply or from our dedicated 1 Amp PSU available at £29.95

Lowe Electronics Ltd. Chesterfield Road, Matlock, Derbyshire, DE4 5LE Tel 0629 580800 Fax 0629 580020

IF YOU WOULD LIKE MORE INFORMATION ABOUT THESE AND OTHER PRODUCTS, JUST SEND US FOUR FIRST-CLASS STAMPS AND REQUEST OUR "SHORTWAVE INFORMATION PACK" WE'LL ALSO SEND YOU A FREE COPY OF OUR FAMOUS LISTENER'S GUIDE!



Feature

The Lizard in the Field of Radio

oday) you can dial almost any country in the world and feel somewhat impatient if the call does not get through within a few seconds, thanks to the satellite network. But let us look back a bit and see where The Lizard fits into all this. We go to Cornwall, to Helston, the home of the Floral Dance, and proceed south to The Lizard. It was here that some very important milestones were laid along the path of long-distance radio communications over the past 90 years. From the hesitant beginnings in 1900 to today's worldwide high tech network of data, voice and television.

About 4km from Helston on the A3083, a turning on the right leads to Curry and on to Poldu Cove, an attractive cove with good parking and a sandy beach - and within easy walking distance to the site chosen in 1900 by Gualielmo Marconi for an important wireless station near Poldu Point. A steep cliff path passes the residential Poldu Hotel and on to the Marconi Memorial at Poldu Point. The memorial was erected in the 1950s by the Marconi Company to commemorate and identify the nearby site of the wireless station that was such an important milestone in the very early development of longdistance radio communication.

Marconi's objective in 1900 was to prove that it

The Lizard is not just the most southerly point of the British Isles. It has also played a major role in furthering the evolution of worldwide communications, as Robert Whistler recalls.

was possible to communicate across the Atlantic Ocean by wireless. Having established the transmitting station at Poldu, he and his team crossed the Atlantic by ship to Newfoundland where they set up a receiving station on the east coast near St John, some 3600km from Poldu. The equipment was, by today's standards, very rudimentary. A 'spark gap' transmitter connected to a long wire antenna at Poldu, while in Newfoundland the receiver was a 'Coherer Detector' (invented by a French engineer Edward Branley in 1896 and then the state of the art) and a similar antenna to that at Poldu.

On 12th December 1901 the Morse letter 'S' (...) was transmitted from the Poldu station and successfully received at the receiver site in Newfoundland. This was the first time that a wireless signal had ever been received over such a large distance and the success of this test was a breakthrough for longdistance communications. It was made possible in part by Marconi's decision to site the stations on the coast. The wide expanse of sea water between Poldu and St Johns minimised the loss of the weak wireless waves as they travelled across the earth's surface at the speed of light.

The mast base and anchors can still be seen in the field at Poldhu Point.

Another Milestone

Some years later, after wireless communication had been further developed using long wave and medium wave propagation over the earth's surface, the Lizard was again involved in another notable milestone in long-distance wireless (or radio as it is called today) paths.

The existence of 'ionised' layers above the earth at heights of up to 240km had been identified in the early 1920s by three physicists and one of them, Edward Appleton (later Sir Edward Appleton), had suggested in 1923 that using higher radio frequencies (or shorter waves) than the long and medium radio waves used at that time, some of these radio waves may 'bounce off' these ionised lavers and return to earth.

An experiment to investigate this was carried out in 1923 by Guglielmo Marconi from the same radio station at Poldu. To increase the power radiated from Poldu towards the ionised layers, he contacted Charles Franklin, an engineer who had experimented with the design of antennas (or aerials as they were then called). He designed a directional short wave antenna by positioning the antenna wires in such a way that the radiation would be directed forwards at a low angle. This antenna was installed,

between tall masts, at the Poldu site. Meanwhile Marconi sailed south in his yacht *Electtra* and successful communication was established between the Poldu station and the yacht while it was cruising in the South Atlantic at distances of up to 11200km away.

This was a remarkable achievement. The curvature of the earth is such that, if the radio signals are being bounced off the ionised layers at heights of up to 240km above the earth, the maximum distance that would be covered in one 'hop' would be approximately 3200km. The surface wave propagation used at long and medium wavelengths would not account for these results, particularly at the shorter wavelengths, because of the attenuation over the earth's surface.

To receive a radio signal at a distance of over 3200km meant, therefore, that there must have been more than one 'bounce' off the ionosphere. To travel 11200km, at least three and possibly four bounces must have occured, the radio signal being returned back to the inonsphere by reflection off the sea after each bounce (or hop) on the way. These important experiments proved that not only was single hop skywave propagation possible, but that multihop skywave radio paths could greatly extend the distances that could be

covered by short wave (now more commonly called high frequency or h.f.) radio paths. This led to worldwide radio communications using this skywave propagation. As in 1901, the sea played an important part in these relatively low-powered experiments, this time by acting as a low-loss reflector to return the radio waves back to the ionosphere.

Marconi Memorial

The Poldu station remained in commercial use until 1935 and the site is now preserved by the National Trust. Besides the Marconi Memorial, the concrete mast and anchor bases, together with the foundations of the station buildings, can be seen in a field kept ship-shape by sheep. However, that was not to be the end of The Lizard's involvement in making radio history.

Satellites

Another radio station was opened in the mid-1960s some 7km from the Poldu site. The Goonhilly Satellite Station hearalded another evolution in long-distance radio communications. The selection of Goonhilly had one thing in common with the Poldu site - a quiet electrical environment. But here the closeness of the sea was not of prime importance - minimum noise and a flat, hill-free site were the key requirements. The windswept Goonhilly Downs, presenting an area of some 25 square kilometres of gorse, grass and bracken, was an ideal site for the large parabolic dish antennas needed to communicate via satellite relay stations high in space. These operate at very much higher frequencies - with wavelengths measured in centimetres - than Marconi could ever have dreamed of when he first went to The Lizard. The success and growth of the Goonhilly Station is vividly illustrated by the array of the many parabolic dish antennas, which have today become a local landmark.

Unique

The Lizard Peninsular is unique in the field of radio. It has witnessed the major advances in long-distance radio communications from the early hesitant beginnings of radio communications to the first time across the Atlantic by radio. It established the feasibility of multi-hop skywave radio transmissions and now plays an active part in the international satellite network, providing the telephone, TV and data transmissions that today we take for granted.

The dish antennas at Goonhilly Satellite Station, viewed from the south.

GRUNDIG YACHT BOY 500 WORLD RECEIVER

Described in the Grundig catalogue as a small, handy world receiver, the Yacht Boy 500 sets a new standard in short wave radio styling at the very least. Peter Shore puts this new radio through its paces.

Grundig's Yacht Boy receivers have always provided budget short wave reception with portable sets designed for the holiday maker or occasional business traveller. Last summer, the company broke that tradition by launching the revolutionary YB 500 at the Funkausstellung, the Berlin consumer electronics fair. The receiver looks unlike any other set on the market at present, with vertical styling as opposed to the conventional horizontal looks of competing radios. Grundig called in top designers to come up with a set that looked different yet pleasing. The new receiver is built at the Grundig factory in Portugal in which the high quality Satellit range of short wave radios has been built for many years. Unpacking the set from the box I was struck, despite the radio's light weight, by the solidity of its construction. It feels well built - unsurprising as the Portuguese factory currently produces only a matter of a few hundred sets each week, with considerable amounts of work still carried out by hand.

Controls

The front panel has a large liquid crystal data monitor that displays the time even when the set is switched off. Beneath that is the main keypad, with numeric keys, band selectors, manual tuning buttons and memory and clear keys. Below that is the sliding volume control. Running up the right hand side is a line of buttons that control all the ancillary functions. The main on/off switch is at the top right of the front panel and this has a built-in lock to prevent accidental switch-on during travel. The loudspeaker grill takes up the remaining half of the front panel. On the left hand side panel are sockets to connect an external power source, headphones, a line to a tape recorder and a remote tape start. The whip antenna is hidden away in a recess on the right hand side of the receiver. Curiously its hinge is at the base of the set rather than the top. This means that if you sit the receiver flat on a tabletop, for example, or at 40° using the built-in stand, the antenna sticks up at the front and can hinder access to the controls.

Facilities

The YB 500 has inherited many of the facilities that its bigger brother, the Satellit 700, has. There is an integrated ROM (read only memory) table which has up to 16 frequencies of nine European international stations pre-programmed at the factory. Deutsche Welle, BBC World Service, Radio Austria International, Swiss Radio International, Radio Netherlands, Radio France, RAI, Radio Moscow and Radio Exterior de Espana are assigned to ROM pages 1 to 9. To call up Radio Netherlands, simply press the '0/ROM' button on the keypad, followed by button '5' and then 'MEMORY'. The first preprogrammed frequency is then tuned - in this case 5.955MHz - and the data monitor displays RNED HOL and 5 ROM to confirm the operation. To access the other preprogrammed frequencies for one particular station, repeated pressing of the button marked 'MON/ROM/AF' is all that is required. The frequency is displayed for about five seconds, and then the display reverts to the station name. The frequencies programmed into the ROM cannot be altered which is not too much of a problem for stations such as the BBC and Deutsche Welle, but I wonder whether it was really such a good idea to include Radio Moscow as many of the frequencies are not used by the station now, although the first channel of 5.905MHz does carry the German service at 1600UTC.

Memories

A further 40 frequencies can be programmed in by the user, and on short wave the receiving mode (a.m., u.s.b. or l.s.b.) is also stored automatically making it a useful feature for radio amateurs as well as broadcast listeners. In addition, individual alphanumeric titles can be assigned. So, if you store Radio Australia's frequency of 9.77MHz, you can also enter up to eight characters, such as AUSTRALI. If you select a frequency that is already stored, the set alerts you to that, displaying * MEMO n. Hold the STORE button for a second or two and any free memory positions are displayed on the data monitor, although if all 40 are occupied, * FULL will appear on the screen. Unlike the ROM table, user memories can be overwritten as and when you want to. Recalling memorised frequencies is simple: tap in the memory number, followed by MEMORY. Alternatively, you can scan all the stored frequencies by repeatedly pressing the MEMORY key. For rapid deletion of a stored frequency, call up the appropriate memory number and then hold the CLEAR key for several seconds. Confirmation of erasure comes when * FREE is shown on the screen.

Tuning

Manual tuning on all bands is done with the TUNE and TUNE - buttons. On short wave single pushes change the frequency in 1kHz steps, longer depression of the buttons changes the increment to 5kHz steps. Holding the button for a second or two starts the scanning function and the set will scan along the band in 5kHz steps, stopping on each frequency for about a second whether or not a station is audible. The scanning function only operates within the limits of a broadcast band: try to start scanning on 13.500MHz, for example, and the set skips automatically to 13.600MHz, the lower end of the 22m band. However, if you have tuned to a frequency in one of the amateur bands, the set will start to scan through that band





but this time in more helpful 1kHz steps. There is a fine tuning wheel on top of the right hand panel of the YB 500 that works on the short wave bands. On the f.m. band, automatic search mode is started by a long depression of the tuning buttons. The radio tunes in 100kHz steps, but will stop as soon as a signal is reached. Manual tuning steps, meanwhile, are 25kHz. On f.m., reception is automatically switched to RDS (Radio Data System) as soon as an RDS signal is detected. This provides the station name in the data monitor (eg BBC 3 FM or KISS 100). An additional feature, also found on the larger and more expensive Satellit 700, is RDS test mode. To activate this, key in "5 4 3 2 1" and then switch the set on. Then tune in an f.m. station transmitting RDS and the different segments of the station name will appear on the display in the order they are received. For example, on BBC Radio 3, the order is FM, then C 3 and finally BB. Press the 'LSB/USB' key once and the PI code and TP/TA flags appear. This might show as C203, and the TP/TA code might be 01 (as is the case on Radio 3 in London) which indicate that no traffic programme is being transmitted. Press the 'LSB/USB' key again and RDS error rates are displayed (eg 20 45). The first figure relates to the momentary error rate, in this case 20%, while the second shows the maximum error rate since the last RDS block synchronisation. A further depression of the 'LSB/USB' key and the PTY (programme type) code and M/S code is shown. The PTY code provides information on the type of programme (news, drama, current affairs etc) that is being transmitted. A final press of the 'LSB/USB' button and the RDS quality is displayed in a bar graph. The greater the number of segments shown, the higher the quality of the received RDS signal. It all sounds rather complicated, but it does provide a good way of testing individual RDS components and, rather interestingly, seeing how in this country commercial stations and the BBC compare in their use of RDS. (More information about RDS is available from the European Broadcasting Union in Geneva, or from BBC

Wood Lane, London W12 7TS). Grundig products have always boasted rather better sound quality than a number of their competitors and the YB 500 is no exception. The set offers stereo sound on f.m. via the headphones socket, and Grundig have made exceedingly novel use of the stereo amplifier to improve sound output on the built-in mono loudspeaker. A switch immediately above the two position tone control (high for music and low for speech) on the front panel labelled SOUND NORMAL/BOOST combines the output of the two stereo headphone amplifiers with that of the ordinary mono amplifier for the built-in speaker, increasing sound output from 1.5W to 3W music power. It makes a considerable difference to the audio level, without causing any noticeable distortion unless the volume control is cranked fully up.

Clock

Naturally there is a clock, with dual time facility, and this can also be programmed with two discrete on and off times. It is possible to ask the radio to come on automatically using the timer, or for a buzzer to be sounded or if you are a particularly sound sleeper both. If you want to make unattended recordings, perhaps to record Radio Netherlands' Media Network programme at 1155 on Thursday mornings, then all you have to do is tune in the appropriate frequency (in this case from the fifth page of the ROM table), set the on and off time, plug one end of a lead into the output switch jack and the other end into the remote start socket of your cassette player and it should do the rest automatically when the YB 500 switches on.

Performance

Being a conservative evaluator, I would say performance is not bad. Short wave sensitivity is good, with weaker signals received reasonably well. Selectivity is not bad either, although the filter on short wave might be a little too wide on some occasions to allow for really heavy DX work. The f.m. sensitivity is high and it is good to be able to check RDS quality which sometimes differs from the signal strength meter on the data monitor.

Pros and Cons

The set is extremely portable (with four AA batteries required), but the power adaptor supplied will certainly make a hole in your luggage allowance as it is about three times as heavy as the radio set itself, and rather bulky. It is attractively styled, and will look equally at home in a designer sitting room or on a poolside table in the Med. RDS means easy station identification on the f.m. band, and the preprogrammed ROM table saves having to carry round the schedules of the major European broadcasters. With 40 additional memory channels, everyone should be catered for. There is superb sound particularly when the Boost position is selected. Do make sure that it is plugged into the mains when using boost, though, or your batteries will very quickly be flattened. Average life for a set of alkaline batteries is around 20 hours. There is reasonable performance on f.m. and short

Specifications

wave, comparable with a majority of other sets in the same price range. The drawbacks I found included the curious positioning of the whip antenna. If only it was hinged at the top of the set instead of the bottom. And why was there no direct connector for an external antenna?

Conclusion

In conclusion, my impression is that this is a well thought out receiver that is well built and performs to a high standard. It is easy to operate even, I suspect, for the complete novice and so it can be recommended as a set for the traveller, or perhaps for someone who wants a portable radio around the home. I am sure that at the very least it will attract some admiring looks from people who will want to know what it is and what it does, and still be baffled when you explain! At £189.99 it is not a budget set, but does offer fair value for money. Thanks to Grundig International, Mill Road, Rugby, Warwickshire CV21 1PR for the loan of the test sample.

Frequency Coverage:	l.w. m.w. s.w. f.m.	160 - 353kHz 513 - 1611kHz 1.612 - 30.000MHz 87.5 - 108MHz		
Modes:	l.w. m.w. s.w. f.m.	a.m. a.m. u.s.b.; l.s.b.; a.m. mono; stereo; RDS		
Tuning:	PLL frequency synthesiser, auto search and manual tuning 16 factory pre-programmed (ROM) 40 user programmable Tone control and switchable Booster			
Memories:				
Audio:				
Audio Output:	1W (mains powered) 2W with 'Boost' (mains powered) 0.3W (battery powered) 1W with 'Boost' (battery powered)			
Antennas:	f.m. & s. m.w. & l.			
Sockets:	LINE OUT (mono 3.5mm jack) Headphones 32Ω - 2kΩ (stereo 3.5mm jack) Output switching (3.5mm jack) DC IN 9V (3.5mm coaxial)			
Timer:	24-hour quartz clock Two programmable switch-on & off times			
Power:	9V d.c. (external) 4 x 1.5V AA batteries (internal)			
Battery Life:	21h approx.			
Size:	113 x 186 x 41mm			
Weight:	560g (excl. batteries)			

Engineering Information, 201

Theory

OVERLOAD INTER

Almost everyone who spends a lot of time listening to radio receivers will encounter a strong local interfering signal from time to time. Joseph J. Carr K4IPV offers some advice on how to deal with this problem.

different types of

interference seen. Strong

co-channel interference is

from a transmitter on the

station that you want to listen to. The receiver will

tend to capture on the

same frequency as another

stronger signal, making the weaker signal inaudible.

The only practical cure for

this form of interference is

to use a highly directional

similar to Fig.1, that have

maximum reception occurs,

and two nulls in which nulls

occur. The maximum null is

on the order of -30dB for a

installed antenna, although

18 to 25dB is more likely in

practical antennas. A beam

antenna (e.g., Yagi, quad,

undirectional pattern in

which the main lobe is

opposite the main null.

null of the loop in the

direction of the offending

signal to be considerably

station, causing its received

The idea is to place the

phased array) has a

well designed, properly

two main lobes in which

bidirectional patterns,

Dipoles and loops have

antenna.

One of the differences between low priced and high priced, or at least high quality, short wave and monitor/scanner receivers is how they handle overload from strong local signals. These signals, which can come from a.m. and f.m. broadcast stations, amateur operators and land or mobile (police, taxicab and business radio) transmitters. Virtually everyone who spends a lot of time listening to radio receivers will encounter a strong local interfering signal from time to time.

The receiver specification that characterises this performance is the dynamic range. Unfortunately, neither dynamic range nor the price of the radio actually tells us every possible effect. However, low cost radio receivers (including some you might not see as particularly 'low cost' and those higher cost models with low dynamic range figures, are most likely to be affected by strong local signals. There are several

less than that of the desired Desired Interfering transmitter Maximum null Fig. 1.

station. Of course, the idea is to have the desired station in the deepest part of the null. In general, however, because the null is much sharper than the peak of the main beam, it is usually best to position the null on the interfering signal. The desired signal is not received as strong as it might otherwise be, but the signal-to-strength ratio is considerably better and the result is reception when before it was impossible.

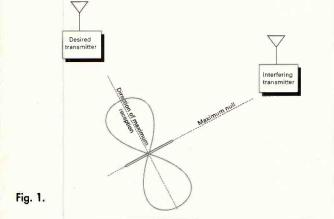
A related form of interference is near-cochannel, i.e., an interfering signal that is not on the exact frequency as the desired signal, but it is so close that it falls at least partially within the passband of the receiver. This type of interference is probably more common than straight co-channel interference because even co-channel transmitters often differ slightly in actual operating frequency. The output of the receiver may be a loud whistle caused by the two signals heterodyning together. The squeal or whistle represents the difference between the two signal frequencies. One solution to this problem is to use an audio notch filter at the output of the receiver audio selection. The best solution is to use a directional antenna to get rid of the offending signal.

Still a third form of interference is probably even more common than the two types mentioned above: basic overload. It can occur on channel or offchannel. This form of interference exists when a very strong local signal enters the antenna via the antenna transmission line. The problem comes from the fact that the input protection diodes and in the input r.f. amplifier (which is usually a transistor or integrated circuit) inside the receiver become heavily biased by the strong local signal.

Several different effects are seen. First, the receiver may become desensitised. The receiver r.f. amplifier may be biased so far up its curve that the gain is reduced considerably and normal signals are not able to be heard. The offending signal may or may not be audible in the receiver output, so don't take the absence of audible interfering signal as proof that no interference is taking place.

Another effect is the generation of harmonics of the offending signal (most likely) or other local signals. When the strong local signal is received in the radio front end, it may drive the r.f. amplifier or the protection diodes far enough into conduction that a non-linear situation is created. Under this condition the harmonics of the offending signal may show up on the receiver dial. It is fairly common in the bands that are under 7MHz, but above 1.6MHz, to hear a.m. broadcasting station harmonics. The actual harmonic output of the radio station's transmitter is quite low (our USA standard is -60dB or lower), but the receiver generates harmonics that are not normally present.

The harmonic generation phenomenon is often seen in v.h.f./u.h.f. television preamplifiers where there is a strong local v.h.f. station (for example, an f.m. broadcaster). I've even seen it create television interference (TVI). In one case, a amateur operator used a 1kW c.w. transmitter and its signal (which was legally clean of harmonics), generated a harmonic in a TV mast-mounted preamplifier. Unfortunately, the tuned antenna on the TV system re-radiated the harmonic to other nearby sets! It was strange to see a case where disconnecting a TV antenna preamplifier





eliminated interference from a local transmitter! But it happened in a local townhouse development in which each quadrangle of individual houses had its own common antenna and an MATV amplifier distribution system.

When the strong local signal is also the desired station, as it might be when using a sensitive short wave receiver in the broadcast band (and there is a nearby a.m. station you like). The strong local, but desired signal, might well be distorted beyond comfort, or may overlap several channels ('splatter' because of the non-linear effects of the signal on the r.f. amplifier.

Still another form of interference is the matter of intermodulation, i.e., when two signals (or their harmonics) mix in the nonlinear receive to manufacture other signals at different frequencies. The general case is that the new frequencies will be:

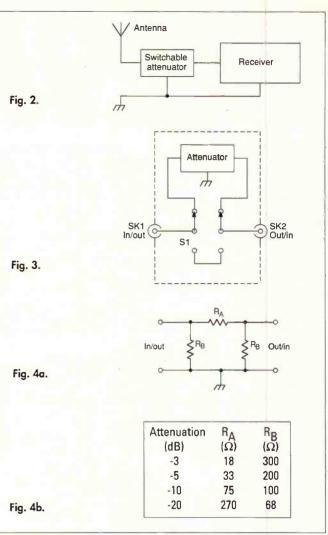
F new = mF1 + nF2 (1)

Where: m and n are integers (1, 2, 3, etc) and F1 and F2 are the two frequencies involved. This type of interference could easily occur where there are two or more local signals. There is a hill close to my home that local radio technicians and amateur operators refer to as 'intermod hill' because of the radio installations there: two f.m. broadcasters, an a.m. broadcaster (who shares a tower with one of the f.m. stations), a hospital security and paging system, scores of landmobile stations that hire antenna space on the broadcast towers and a telephone company microwave relay station.

I've sat outside of the hospital on intermod hill listening to my 144MHz band amateur radio receiver, monitoring telephone calls! The rig was tuned to 146.91MHz, but local interfering signal heterodyned a mobile telephone channel into the amateur band.

Years ago, when I was repairing biomedical electronic equipment for a living, we had a case where the nurses claimed that a patient's e.c.g. radio telemetry signals was appearing simultaneously on two channels of the central console oscilloscope. These radio signals were from 4mW v.h.f. telemetry transmitters attached to the patients to allow them mobility. It turned out to be true, although I was at first skeptical as I went to work at 3am to fix it! It seems that the nurses were using an f.m. broadcast radio receiver for entertainment throughout the long night shift. The local oscillator (I.o.) circuit inside the f.m. receiver was providing a local interfering signal to beat against some other, as yet unidentified, signal to the frequency shift Mr Jones onto Mr Smith's channel as well as his own. The radiated l.o. signal was picked up by a 400mm telemetry whip antenna that was sticking out of the ceiling tiles about 1.5m above the f.m, broadcast radio whip. The f.m. receiver's l.o. signal was then mixed with other signals to produce a different signal that happened to nearly coincide with the frequency of another telemetry channel. Retuning (then turning off) the f.m. radio receiver sent Mr Jones back to his own channel exclusively.

Most of the problems with local interference can be solved by one of the methods shown in the rest of this section. There are three approaches: attenuators, filters and antenna tuning units (a.t.u.).



Attenuator Approach

An attenuator is a circuit or component that has the effect of linearly reducing the level of a signal. In other words, it is the opposite of an amplifier; its output is less than its input. The attenuator is used when you want to listen to a very strong signal that is too strong for the receiver. It is also useful when listening to the signals because, although it cuts all signals down to the same amount, it is often the case that the strong signal is dropped below a critical threshold where the receiver can handle the signal successfully.

An attenuator is placed in the antenna transmission line between the antenna and the receiver's antenna input terminals. In general, it is better to place the attenuator close to the receiver in order to prevent pick up of the strong local signal by the imperfectly shielded transmission line between the attenuator and the receiver. A few inches is considered a good bet. The attenuator should contain a switch that allows it to be connected in or out of the circuit as demanded by the situation. Some car radios have this feature under the guise of a 'town/county' switch, while many short wave and monitor/scanner receivers call it the 'local/DX' switch. But if your radio lacks this switch, then one can be added externally.

The circuit for a switchable attenuator pad is shown in Fig. 3. The attenuator selected should have the required attenuation factor (6, 10 & 20dB are common values selected), and be designed for the standard 50Ω impedance used by r.f. systems. An attenuator designed for say, 600Ω audio work will not perform as advertised in r.f. work. The attenuator in Fig. 3 is connected to a double pole double throw (d.p.d.t.) switch. When the switch is in the position shown, the attenuator is placed in series with the signal line. ▶21

YUPITERU

As Yupiteru's authorised distributor here in the UK, buying from US is buying with confidence. We stock their full range including

accessories and spares and will, without hesitation match any genuine advertised Call us now - we guarantee you

won't be disappointed!

NEW YUPITERU - MVT-3100

A quality, low cost scanner offering Marine, PMR, UHF Military and 900MHz high VHF bands. Easy to use and programme with 100 memory channels. Supplied with a full range of accessories including UK Mains Charger and Easy Read Handbook. Price



SPECIAL £199

AOR SCANNERS AR2000

Still one of the most popular handheld scanners on the market. Simple to use and easy to programme. This model has outsold almost all the other models currently available!

- Continuous coverage from 500KHz to 1300MHZ
- 1000 memory channels
- Keypad or rotary control
- AM, FM, and WFM modes
- 5-995 search steps

• Full set of accessories £269 includes FREE desktop stand worth £19.95

AR3000A

A super wide band base/mobile all mode scanning receiver. Full coverage from 100KHz -

2036MHz with a host of features including RS232 Interface for computer control. USB, LSB, CW, AM, FM and WFM modes are catered for. Now available from stock at only £849 - save an incredible £50 off list price!

AR1500EX

Enhanced model for the UK with BFO for SSB reception and full coverage from 500KHz -1300MHz. AM, FM, WFM & SSB modes with full range of accessories included. ...available from stock at £349

NEW THIRD EDITION UK SCANNING DIRECTORY Now with spiral binder and even more

encies! This book is the last word for scanne enthusiasts - order yours now. Price: £16.95 plus £2.75 p&p

THE BEARCATS ARE BACK!

As well as their recently, introduced NEW

models, we now have from stock their Bearcat UBC200XLT Handheld which was (and still is) the easiest of all to programme and use. Look for our special re-introductory offer!

BEARCAT 200XLT

- A complete handheld scanner covering right up into the high 900MHz
- bands. Ideal – Airband PMR
- Amateur and Marine Bands • Complete with leatherette

case and charge SPECIAL OFFER £199

BEARCAT 65XLT

A very simply to use budget handheld, offering general VHF & UHF band coverage. 10 memory channels with 2 digital channel number display. An ideal beginners model!

- Freq. range:- 66-88, 137-174, 406-512MHz
- 3-way power supply -NiCads, Alkaline or 12V DC
- Full keypad entry with review mode
- Std. BNC antenna socket

AVAILABLE NOW £99.95

BEARCAT 890XLT

A new base - features:-• Freq. range:

- 29.956MHz
- 200 memories
- with auto store

BEARCAT 2500XLT A new handheld,

* 25-1.3 GHz * 400 memories + VFO control * Auto freq. sorting * Auto store

* Incl. charge £299 save £66 Price.....

JAPANESE LOW LOSS COAX

We stock a range of PL259, BNC & 'N' connectors for the above cable E CALL

BLACK JAGUAR BJ200 MKIV

- A new and completely re-vamped version of this popular scanner. Now
- using surface mount technology performance is better than ever. ★ 50-88, 26-30, 115-178, 200-280, 360-520 MHz
- ★ Selectable AM/FM
- ★ 16 memories IDEAL FOR: Civil/Military Airbands





DRAKE

Drake R8E - To own one of these receivers is a dream in itself - everything you could ever want in facilities and you could ever want in identities and performance is in the R8E. Drake are no newcomers to radio – they have been No.1 in the USA since 1943! Unlike other expensive receivers the Drake has

EVERYT

other expensive receivers the Drake has all its filters fitted as standard, therefore, there are no hidden extra costs. Its performance is truly staggering! With an excellent dynamic range coupled with superb filtering it takes a lot of beating! Multiple scan facilities, easy use 1 OOch. memory, all mode coverage and synchronous dectector for improved AM reception are just a few of its extensive range of facilities. ★ Twin VFO's ★ Selectable AGC ★ Passband Tuning ★ Timer Function ★ RS232 Interface ★ Builtin Pre-Amp ★ Dual Noise Blanker ★ Non-Volatile Memory ★ 100KHz - 30MHz Wide Coverage

Options

Options		
Matching Speaker	£49.95	-
PC Drive Software	£59 95	- AGE
Full W/Stop Manual	\$29.95	20992
VHF Convertor (Internal)	\$225.00	2.20

COMMTEL SCANNERS

COMMTEL 205 A superb

base/mobile scanner with



★ 400 channel mem. * Frequency coverage:- 25-512MHz,

760-1300MHz ★ Direct access up to 207,002 frequencies ★ Modes – AM, NFM, WFM ★ Audio squelch ★ Scan delay

★ Plus many other features... £344.00

COMMTEL 203

Easy to programme, covering all the popular bands up to 960MHz. Its double conversion

receiver provides excellent reception. * 200 channels * Frequency coverage: 68-88MHz, 118-174MHz, 380-512MHz, 806-960MHz ★ Scan delay ★ Lock out..... £199.00

COMMTEL 204 Top of the range with a triple conversion receiver Selectable AM/FM.

- ★ 200 channels mem. ★ Frequency coverage: 68-88MHz, 118-174MHz, 220-512MHz,806-999,99MHz
- ★ Selectable AM/FM
- * Scan delay ★ Search function

COMMTEL 102

A 3-band 10-channet scannet, A 10-channet scannet, coverage: 56-88MHz, 138-174MHz, 380-£99.95 A 3-band 10-channel scanner. ★ Frequency

ERA MICROREADER

For years the Microreader has been one of the most successful and widely used decoders in Britain. It

£249.95

allows reception of: CW, AMTOR, RTTY, SITOR. It even has a built-in tutor to help you learn and read CW. The new 4.2 Version gives even better performance and includes

free terminal software. Due to a special bulk purchase we can offer the Microreader Version 4.2 complete with leads, instructions, frequency listing and free terminal software at £189



USE YOUR CREDIT CARDS FOR SAME DAY DESPATCH

VISA











Fully adjustable both horizontally and vertically, this stand is suitable for most makes of Handheld Scanner



and Amateur Transceiver. It is supplied with a ready-wired fly lead from BNC plug to fixed SO239 socket. £19.95 +£2.75 p&p

STARTEK FREQUENCY COUNTERS

£199

£269

£289

NOW

61A

A range of advanced portable counters from the USA. All come complete with

telescopic antenna and UK power

supply

Price.

Model 1350

1 – 1300MHz

c/w telescopic antenna

and power supply

ATH-15 (1-1500MHz) ATH-30 (1-2800MHz)

ATH-50 (5Hz-2800MHz)

New Handheld Scanner Antenna

Model TSC 2601 improve reception on your handheld scanner with this high
 nanoned scanner with this high

 gain flexible antenna.

 Freq. RX 100-900MHz.

 Freq. TX 144MHz, 70cms

 (10W). Gain 1.5dB 430MHz.

 3.4dB 900MHz. Connection

 BNC. £14.95 + £1.75 P&P

HING FOR THE RADIO ENTHUSIAST **HUGE STOCKS - FAST DELIVERY - PERSONAL SERVICE**

TELEPHONE HOTLINE: (0705) 662145 FAX: (0705) 690626

NEW DRAKE SW8

Professional desktop performance in an affordable portable package, just 11" wide x 5.25" high and weighing a scant 10lbs. Now, for the first time, a radio that gives full short wave coverage plus VHF Airband and VHF Stereo FM. Microprocessor controlled with an easy to read large LCD display. Many top of the line features and technology, including 70 memories, a dual mode clock timer, and synchronous AM detector to reduce lading. The SWB runs on optional internal batteries or its supplied 240V AC adaptor. We expect demand for the Drake SW8 to outstrip initial supplies – to avoid disappointment call us now to reserve your model.



AOR AR3030

host of facilities

As part of our customer pledg

our first 10

onfide

yours now!

ANTENNA

both new and old.

we are able to offe

Be one of the first to own this new receiver

from AOR. Full short wave coverage with a

customers this excellent receiver delivered

next day (anywhere in the UK) FREE OF CHARGE. We will also give away with each receiver a copy of the Short Wave

equency Don't be Disappointed - Order

HARI SHORT WAVE RECEIVING

★ Fitted balun for optimum performance ★ Suitable for an iypes -★ Only 14 metres long £59.95 + £4.75 P&P ★ Suitable for all types of receiver

★ Professional construction
 ★ 1–30MHz frequency coverage

Worldwide reception

VIDEOS

1994

IMPROVE RECEPTION WITH **ADVANCED DSP NOISE FILTERS** FROM TIMEWAVE TECHNOLOGY INC

Advanced Filtering Technology


- ▼ Reduce noise and interference Adaptive noise filter for SSB and AM
- Eliminate heterodynes Automatic multiple tone noise filter
- Razor sharp linear phase FIR filters **DSP-9 NOISE FILTER**



Designed for the ham who wants CW and SSB, the easy-to-operate TW DSP-9 features selectable switching between 1.8, 2.4 and 3.1 KHz SSB filters, and between 100, 200 and 500 Hz CW filters £169



With 320 filter variations, the unique TW DSP 59 has filters for all operational modes the amateur may encounter including RTTY, SSTV, AMTOR, PACTOR, HF, Satellite, EME, SSB CW, AM and weak signal VHF.£299



★ Getting Started in Packet Radio Getting Started in Amateur Satellites



THIS MONTH'S BEST BUY

NEVADA MS1000 For a limited period only we are offering our own 1000 channel base/mobile scanner at a special reduced price of £269. Incorporating all the facilities of the AR2000 handheld but with:-Switchable audio squelch
 Tape recorder output socket Metal cased for improved EMC



capability • Auto signal operated tape recorder switching

As a general wide band scanning receiver, the MS1000 fits the bill from Radio Peking on Short Wave to High Band 900 MHz, this model comes with the lot! Order your NOW! - and save an incredible £30 off list price £269 (+£4.75 p&p)

RECEIVERS

ICOM 2 (100kHz-30MHz) £769.00 IC-R72 (100kHz-30MHz)... IC-R7100 (25-2000MHz). £1255.00 IC-R100 (500kHz-1.8GHz IC-R1 H/held scanner £565.00 £395.00 £895 Icom R71E Short Wave Receiver KENWOOD R-5000.(100kHz-30MHz). \$899.00 YAESU \$400 00 FRG-100 LOWE HF-225 Europa fully fitted.... HF-225 (30kHz- 30MHz)... £699 00 £479.00 £389.00 £199.95 HF-1.50 PR150 Pre Selector ROBERTS RC817 Multi band radio RC818 Multi band w/cass. £169.99 SONY SWZ £399 SW55 £269 £139 SW33 £179 £58 SW1E AN1 AN3 £58 AOR AR3030 New RX. £699 STEEPLETONE MBR8 Top of the range multi-band radio. Covers – LW, MW, Airband, Marine, Shortwave AM Direction Finder Antenna Mains/Battery Operation. signal/Battery Meter..! Price £89.95 STEEPLETONE MBR7 Multi-band Radio. This radio will appeal to both Aircraft Enthusiasts and the Marine Monitors. The multiband `jumba' radio has

almost everything you need to monitor these bands. LW MW, & SW plus the Marine and Aircroft Bands Good Storter \$76.40

SANGEAN ATS803A



wave listening. It features excellent sensitivity and filtering – couple this with easy push button

programming and direct BFO tuning for SSB, and it's no wonder it has become our most popular low cost receiver. Order

yours now and we will supply you, free of charge, a mains adapter worth £14.95

£129.95

TRADING POST

Sconning receivers	
AOR AR1000 hand-held, 1000 channels£185.0	
AOR AR2001-base unit	0
Fairmate HP2000 av. cond	0
Goodmans ATS 802 pocket S/W RX	0
III SY200 16ch deck model Choice 27	n
JIL SX200 16ch. desk model	ő
MS1000 shop-soiled 1000 mems	Ö
Pro 34 Handheld, average cond£120.00	0
Pro 46 10 chonnel handheld£140.0	
Pro 2005 base model, full cov£185.0	0
Pro 2021 base boxed	0
Sony IC-PRO 80 boxed	0
Yuniteru VI-225 overage cond \$175.0	ñ
Yupiteru VT-225 average cond	ŏ
Yupiteru MVT-8000 boxed	0
Shortwave receivers	
Kenwood R5000 c/w VHF+filters	0
Lowe HF225 sought after RX	0
Sangeon ATS-803A boxed, vgc	J
Yoesu FRG7 RX, choice of two	0
Yaesu FRG7700 + FRA7700	ő
Yaesu FRG8800 + ATU + Act. antenno	Ö
HF Transceivers	
Atlas 210 80m-10m mobile \$265 0	0
Drake TR7 + PS7 PSU/MS7 Spkr	0
Icom IC730 mobile HF TX	0
Icom IC765 Superb HF Bose	J
JSI ISS NF IX/KA ISUW FEF	0
Kenwood TS850 every ont/orces \$2325 0	ň
Kenwood TS850 every opt/acces	õ
Technic 5D HF, ideal 1st buy	0
Tokyo HT115 15m monobander£185.0	0
Yaesu FT One HF base TX	0
Yaesu FT747 HF gen cov vgc	0
Yaesu FT102 vgc	0
Yaesu \$1767GX HF inc 2m mod \$995.0	ő
Yaesu F1767GX HF inc 2m mod	0
Yaesu F1980 + SP980	0
Hand-helds	
CTE sender 145 2m hand-held and nicad£139.00	
Icom ICW-21E dual band	5
Kenpro KT44 70cms hond-held	0
Yaesy FT411 2m hand-held baxed £145.0	
Mobile Transceivers	
Kenwood TM741 Tri-band (2/70)	
Yaesu FT290 Mk1 2m m/mode)
Station Accessories / Microphones / Amer / Speakers	J
Vaesu F1726 70cms/2m/6m	n
1000 SP3 SDE0KEI \$45 U	
Kenwood RC10 Rem controller	0
Kenwood SP1 speaker	0
Kenwood SM230 + Pan Adap (SOB))
Kenwood TL922 HF amp, immac£1495.00)
Microwave modules 144/1005	J
Oscar 7/8 Wave 2m Antenna + mag	
P&7 934MHz Rose Antenno C45 Of	n
Tokyo ATU 200W with meter	0
Tokyo HL1K/6 6m high power amp£695.00	0
TM auto notch filter	
Tono 550 data term + monitor	
Vector 500 HF Amp. slight marks) n
Yoesu FC102 ATU, rare (SOB) \$2195.00	ñ
Yaesu FRV-7700 VHF converter	ő
Zetogi B300P Amp	
The above is only a representative list of the type of secondhand	
product we stock. Actual items change daily - please call for the	e
latest stock situation. We offer generous part-exchange - call ut	
now for a quotation.	
	_

PAY BY THREE POST-DATED CHEOUES

Simply divide the price into 3 equal payments. Write 3 cheques dated in consecutive months starting with today's date. Write your telephone number and cheque card number on the back of each cheque. Post them to us, enclosing your name and address and we will (subject to status), send your goods immediately. The hardest part is deciding what to buy!

SHOWROOMS:- 1A MUNSTER ROAD, PORTSMOUTH PO2 9BS MAIL ORDER:- 189 LONDON ROAD, PORTSMOUTH PO2 9AE

Price



station preset memory • Synchronous detector

circuit • PLL quartz-locked synthesiser circuit

digital/analogue tuning • 2-wdy scan tuning (memory, broadcast, define) • 2-position tone control • Direct metre band access • 4-event

programmable time • AM attenuator SSB

reception • External antenna far AM, FM and AIR

band • 288×159×52mm (w/h/d) 1.7kg. 2001

Fairmate HP2000 Nevada MS1000...

Alan (T145.

Yaesu FT26

Yaesu FT76.

Yaesu FT23R

Yaesu FT411

Yaesu FT811

Full Worldwide Guarantees from SONY! **CALL THE SONY SPECIALISTS** 071-637-0353/0590!! Mail Orders Welcome. 071-637-0590/0353 for the contract of the second

	ind • 288×159×52mm (w/h/d) 1./kg. 2001	Yaesu FT911		£464.95	ICF-PRO 80	£30
	SYSTEM-ICF-2001D with active antenna AN-1 in ne complete package.		R DRH	£399.95	CR-V21 world band receiver	£269
,		1				
SONY	SCANNER	ЛЭС	NN TP			7 F D G
	JUANNEN	D A		\mathbf{V}	NJUEIN	
F-SW7600£149.9	VIDITEDI		VIIDITE			
E149.9	5 YUPITERU AIR-POWER AT	YOUR FINGERTIPS		KU	AO	
NON Y	VT-125 II	£169.95	VT-150		AOR1500EX	£319.0
and a second	VT-125 II VT-225	£239.95	142-170MHz	01/0 0	AOR2800	£409.0
	MVT-7100 MVT-3100	£375.00	FM marine monitor		AOR2800 AOR2000	£279.9
	MVT-3100	£199.95	MVT-8000	.£349.9	5 AOR3000A	£859.9
	PANASONI	r				
	FANAJUNI	C40.05	ALINO	0	"BE	
ULTRA-COMPACT SHORTWAVE RADIO WITH PLL	RF-B10 World band receiver — pocket size RF-B65 S/pro multi band digital radio —	£07.7J	DJ-180E	£209.	05	
SYNTHESIZER CIRCUITRY /LW/MW/SW-reception + PLL synthesized circuitry + FM ster	memories preset	£189.95	DJ-SIE			FRS"
Continuous AM frequency coverage • 4 way tuning: 10 memo	rv KI-B45 Digital m/band radia	£127.73	DJ-G1	£329.		
esets, auto scan, manual tuning, 10 key direct tuning	• 071-637 0353/0590		DJ-F4E	£265.		Δ
ogrammable timer • Sleep function • Digital clock and alarn			DJ-580E Duci band	£434.	00 00 00 00 00 00 00 00 00 00 00 00 00	
D display with light function • Dual conversion system • 2 st	CCAMMEDC /TDANCCENTEDC	C. NOW	DR-599E Dual band 2m/70cm - 50 watt		WRD-100	89.95
ne control • Key protection • Record out socket • Supplied w		To Table	DR-130 2M 50W			2/ 05
reo earphones, shortwave guide and compact aerial wer: 2×AA size battery.	100 memories0nly £380.00	Property is a state	DJ X 1 with free nicod & charger	£299.	.95 WKA-100 Z	.34.73
F-SW30£89.9		IC-RI			A DECISION OF THE OWNER OWNER OF THE OWNER OF THE OWNER OF THE OWNER OF THE OWNER OWNER OWNER OF THE OWNER OWN	
C-3W30			New t	ull rc	ange anten	nas,
F-SW33£124.9	2 Law or C400.05	1000	hace she	liona	, ČB mobil	
N-1 ANTENNA£54.9			Dase sia	lions		es, erc
F-SW22£69.9		69	DADEDTC		DEFE	DC
	E4	29	ROBERTS		PHIL	IP3
	IC-29E£3 ICP-2E£2			£79.95	D2345	
aoka.	ICP-2GE £3	19 DD-29			Portable Radio LW/MW/FM/2	x SW • Fine
	E3	69 R737		£119.95	Tuning Control • Mains/battery su	pply£24.9
	ICW-21ET Dual Band£4 ICW-3230H£6	- 11 1.0		£21.95	D1875	
				£44.95	Compact 12-band Portable R LW/MW/FM/9 shortwave • La	adio •
	GRUNDIG SATELLIT 700 £349	R817		£149.95	Tuning LED indicator • Telescop	ic and ferrocentor
SONY ICF-SW55 "SUPERADIO"	SATELLIT 700			£179.95	aerial • DC supply connection	
World time zones • SSB	YACHT BOY 230	.95 P72751	oands – FM/MW/SW/LW/SW1-	£99.95	connection • Wrist strap	040.0
Full digital p/sets	YACHT ROY 500 £170	00 0747.01	shund	£97 95	Attractive pouch	£49.9
Multiband £749	YACHT BOY 205 £30	00 RF-M31	iny M/MW/LW	£59.95	All products are	subject to
Multiband £249 on	YACHT BOY 400 £100 YACHT BOY 205 £30 YACHT BOY 206 £37 CONCERT BOY 230 £35	.00 RC-35 M	M/MW/LW lono cassette radío	£56.95	a post & packi	
PLEASE MAKE ALL CHEQUES	PAYABLE TO ASK ELECTRONICS	AT 248-25	50 TOTTENHAM CO	URT RO		
	11 0 00 0 0	-			GOVT. AND LOCAL A	UTHORITY
A	II. N74 /	27	025		ORDERS ARE WEL	COME.
for your deal				10.000	TAX-FREE EXPO	RTI

Short Wave Magazine, April 1994

MAIL ORDER IMMEDIATE DESPATCH

FM stereo • Continuous AM frequency coverage • 4 way tuning: 10 memory presets, auto scan, manual tuning, 10 key

direct tuning • Sleep function • Digital clock • Programmable timer • 2 step tone control • Antenna input socket •

Headphone socket • Key protection • LCD display • Dual

conversion system • Supplied with compact antenna, stereo earphanes and AC power adaptor • Power: 4×AA size battery.

£249

£269 £269

£169

£269

£200

£269

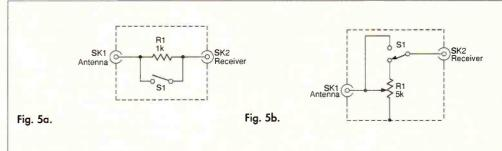
£305

£335

£464.95

ICF-AIR7

Overload Interference



➡17 But when the d.p.d.t. switch is placed in the opposite position, the signal line is shortened straight through from the input connector (J1) to output connector (J2). Note that the attenuator is built inside a screened box - no shield, no work

I've used the Mini Circuits AT-x and MAT-x devices for this application*. They are fixed attenuators designed for mounting on printed circuit boards, and match the 0.1in d.i.p. spacing commonly seen on boards for i.c. installation. Other attenuators are built inside a coaxial housing, and typically have a female BNC or SO-239 at either end. They provide a fixed attenuation (see label for amount). Readers who don't want to buy an attenuator may be interested in building their own. Fig. 4a shows the circuit for a resistive attenuator pad that will provide a fixed attenuation with 50 Ω unbalanced (i.e. coaxial) input and output impedances. Fig. 4b shows the values of Ra and Rb that give in close to the desired standard attenuation. Use 5%, or better, carbon composition or metal film quarter watt resistors for this circuit.

A crude method that is used on a lot of different receiver is the simple series resistor of Fig. 5a. In this type of attenuator circuit, a 'brute force' approach is taken: a resistor placed in series with the antenna signal line. A value of 300Ω to 5kΩ is typically used, depending on just how much attenuation is needed. A single pole single throw (s.p.s.t.) is used to short out the resistor when it is not used. This circuit is

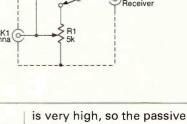
the basis for most 'town/county' or 'local/DX' switches in low-cost radio receivers.

An alternate form of 'brute force' attenuator is the variable type shown in Fig. 5b. In this circuit, a 5kΩ linear potentiometer is placed across the antenna terminals. The antenna is connected to the wiper, so the amount of signal applied to the receiver depends on the setting of the potentiometer. A single pole double throw (s.p.s.t.) switch is used to connect the potentiometer into and out of the circuit. At least one model of the Ramsev short wave receiver kit uses this type of circuit as a crude but reasonably effective 'r.f. gain' control.

Filter Approaches

The attenuator has its place, especially if attenuators matched to 50Ω are used. But the attenuator, no matter how good it is, is still a bit of a tacky method because it doesn't discriminate between unwanted and wanted signals. It is an equal opportunity hammer for all size nails. A more elegant approach is to use a selective filter that will remove signals in undesired bands, while passing signals within the desired band. A passive filter, made from inductive (L) and capacitive (C) elements may be what is needed. These LC filters come in four flavours: high pass, low pass, band pass and wavetraps.

There is no such thing as a passive filters that doesn't reduce the desired signal at least somewhat. This loss is called insertion loss. But the ratio of out-ofband loss to insertion loss



LC filter very definitely discriminates against undesired signals more than desired signals.

Fig. 6 shows the circuit for a simple high-pass filter that will discriminate against signals in the a.m. broadcast band because it has a 1.6MHz cut-off frequency. Strong a.m. signals can adversely effect both short wave receivers and monitor/scanner receivers (the latter especially in the low v.h.f. bands). Although not the best possible high-pass filter, the circuit of Fig. 6 uses easily obtained common parts and offers acceptable

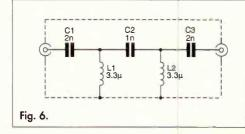
performance. The capacitors used in the filter of Fig. 6 are NPO disc ceramic units. While silvered mica capacitors are

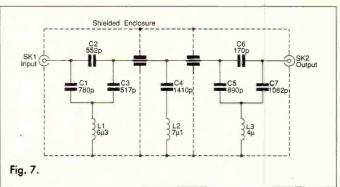
Associates type T-50-2 (red)***. Wind on 26 turns of 24 or 26s.w.g. enamelled wire to give 3.3µH.

As for all the circuits in this article, build the filter inside a screened box. The box should be either a die cast aluminium type or a sheet of metal type that has overlapping edges on the top portion. The type of box that lacks the overlapping edges is fine for low frequency projects, but give a false sense of security at r.f. frequencies.

A more sophisticated 1.6MHz high pass filter is shown in Fig. 7. This filter offers more attenuation of signals in the a.m. broadcast band than the other design. It provides -40dB of attenuation at 1.6MHz, and more at lower frequencies. This filter, like the other circuit, with match 50 Ω systems.

The odd-value capacitors are made by connecting, in parallel, two or more standard value capacitors. For example, the





also visible, they tend to be a bit more expensive than NPO disc ceramics in the values shown. The inductors can be universal slug tuned or fixed inductors such as Toko 332PN-3416VN (Cirkit part no. 35-50340 **). Alternatively. the coils can be wound on toroidal cores. such as the Amidon

780pF capacitor at C1 can be made by connecting 560pF and 220pF in parallel . These capacitors should be NPO disc ceramic or silvered mica units.

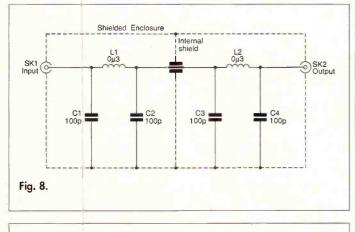
The coils can be either fixed or adjustable coils from a source such as Tokyo, or be wound on the same type of T-50-2 (red) toroidal coil form as used in

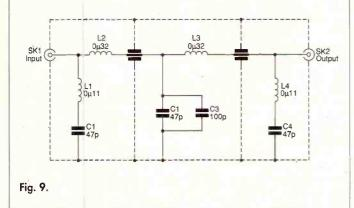
Overload Interference

Fig. 6. For the three coils, **Table 1** lists the number of turns required for each coil.

Each section of this filter is built inside its own screened enclosure. A screened box is used for the filter, divided into three screened compartments. A 10mm hole in each internal screen is used to pass the wire from one section to the next.

The internal screens, indeed the entire box if you're so inclined, can be





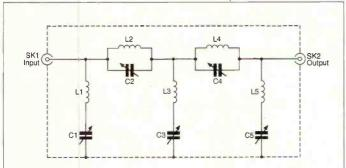
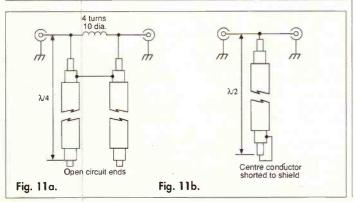


Fig.10.



constructed from hobby brass stock. Hobby shops, the kind that deal with model builders, often stock brass sheet in sizes from 6mm wide upwards, in thickness from those that act like gold foil to tank

Coil	Inductance (µH)	Turns
L1	6.3	36
L2	7.1	38
L3	4.0	8
Table		

armour - well, almost. They also typically stock angles, round tubing, square tubing and solid wire. Look near the balsa wood display in model shops, at least that's where the brass was in several that I've visited.

A low-pass filter is shown in Fig. 8. This filter is designed to pass signals below 32MHz, or so, and attenuate those above 32MHz. It will guard a high frequency short wave receiver from interference by signals in the v.h.f. region. If your receiver must operate near an TV or f.m. broadcast station, a landmobile or public service two-way transmitter, or a v.h.f. amateur radio operator, then this filter may well eliminate some of the problems that you can experience with those transmitters.

Like the other filter above, **Fig. 8**. is made from disc ceramic or silvered mica capacitors, and coils wound on T-50-2 (red) toroidal formers with 8 turns of 24 or 26s.w.g. enamelled wire. Alternatively, because of the frequency, you can also use the T-50-6 (yellow) forms, but then you must use 9 turns of wire.

A viable alternative for short wave listening is to buy a amateur radio lowpass filter for this application. Amateurs use these filters to prevent the harmonics (if any) from their h.f. rigs causing television interference. Normally, s.w.I.s don't like to use amateur filters because they are much larger, due to power handling considerations. But the 250 to 300W size low-pass filters will not overburden most receiver installations. Several companies make a.t.u.s for fixed and mobile operation that will work nicely for s.w.l. receivers.

A bandpass filter is shown in Fig. 9. This filter will pass signals between approximately 1.8 and 30MHz, while attenuating those below 1.8MHz and above 30MHz. It, therefore, combines the charms of the other filters discussed in this article. The capacitors are common values, and should be either NPO discs or silvered mica units. The coil specifications are similar to the above: L1 and L4 and 5 turns of 24 or 26s.w.g. enamelled wire on T-50-2 (red) toroidal formers, while L2 and L3 are 8 turns of the same wire on T-50-2 (red) formers.

A wavetrap is a special filter that takes out one frequency while passing all others. **Fig. 10** shows the basic wavetrap circuit. No values are given for the inductors and capacitors because these depend on the frequency being exorcised. The resonant frequency of each trap section (C1/L1, C2/L2, C3/L3, C4/L4 and C5/L5) is found from:

$$F = 1/(2\pi f \sqrt{LC})$$
 (2)

For the most common case, an a.m. station close to your home, try 365pF variable capacitors and 220 μ H inductors. Traps for the f.m. broadcast band are available at 75 Ω impedance - which should work well enough in 50 Ω circuits. It seems that f.m. stations occasionally wallop TV signals.

Fig. 11 shows two v.h.f./u.h.f. wavetrap circuits. The circuit of Fig. 11a is based on using a pair of quarter wave open circuited stubs tuned to the offending frequent, while the filter of Fig. 11b uses a half wave shorted stub to accomplish the same purpose. The physical length of coaxial cable is shorter than its electrical length by the velocity factor

(V), i.e., the percentage of the speed of light at which signals propagate in the cable. Typical values of V are 0.66 for regular polyethylene coaxial cable and 0.80 for polyfoam. Some Teflon cables are listed as V = 0.70. For the half wave case:

L = 14996V/F

L is in mm, F is in MHz.

(3)

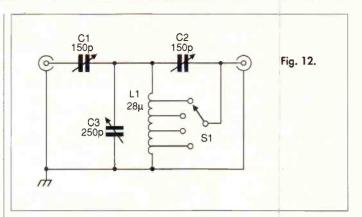
For the quarter wave stubs divide the value obtained from Equation (3) by two. Keep in mind that the quarter wave stubs (**Fig. 11a**) are open-circuit, while the half wave stubs (**Fig. 11b**) are short-circuit at the free end.

Antenna Tuning Units

Antenna tuners are used to match antenna to receiver and transmitters. Smart amateurs always use them in the h.f. bands for both matching and harmonic suppression. A typical 'line flattener' style circuit that is intended to match 50Ω to 50Ω systems is shown in **Fig. 12.** Many tuners on the market lack capacitor

C3, so are essentially highpass filters. These are not the best selection for many applications, but will do. In some cases, where C3 is used, capacitors C1 and C2 are mechanically ganged together on a common shaft. The inductor is either 18 or 28µH (use the larger if lower bands are to be covered), and is tapped at least at four positions to provide different bands. A good choice for the inductor is 45 turns or bare 14s.w.g. solid wire, spaced equally over 75mm of length on a 25mm air cored former. A suitable former is 1in pvc waste pipe. Note, however, that pvc pipe may not be suitable for transmitter a.t.u. coils, even at low power levels.

An alternative is to use a 250W fixed to mobile antenna tuner intended for amateur radio operation. Although designed to operate on the amateur bands, these units will usually accommodate the nearby short wave bands. Alternatively, they can be modified by adding fixed capacitors of a few picofarads across each variable capacitor, or by using different taps on the inductor.



Conclusion

Overload and interference problems can be annoying, damaging and are often dauntingly difficult to solve. But the listener who tries the solutions given here will achieve good results most of the time.


References

 Mini Circuits/Dale, Dale Electronics Ltd., Dale House, Wharf Road, Firmley Green, Camberley, Surrey GU16 6LF; (0252) 835094

** Cirkit, Park Lane, Broxbourne, Herts. EN10 7NQ Tel: (0992) 444111.

*** Amidon Associates, PO Box 956, Torrance, CA 90508, USA.

*** Ferromagnetics, PO Box 577, Mold, Clwyd CH7 1AH.





VISA & ACCESS MAIL ORDER. 24 Hour Answerphone. Open 6 Days a Week 9am-5.30pm Rail: Liverpool St./Hockley or District Line/Hornchurch



Project

COMPUTER-RECEIVER INTERFACE FOR CW DECODING

One of the most popular uses for home computers by short wave listeners seems to be the decoding of Morse code and RTTY transmissions and it's a task for which a computer is highly suitable providing you can find a way to connect it to your radio receiver. Gareth Jones GW4KJW offers this simple interface.

Home computers, be they humble Sinclair, mighty IBM, or anything between, are digital devices, internally, all of the address lines, data lines, RAM and ROM are busy communicating with each other in a stream of Ones and Zeros - ONs and OFFs -Digital. Morse code is a form of digital communication so you might be forgiven for thinking it's a simple matter of plugging a lead between your receiver and computer to transfer the Morse code signals received directly into it for decoding.

Life is seldom that straightforward. When you tune your receiver into a station transmitting Morse, with its b.f.o. or carrier insertion oscillator turned off, all you hear is a series of clicks as the carrier wave is turned on and off by the Morse key. Just hearing these clicks isn't much good, you have to hear the carrier or rather to hear the difference between short periods of carrier - 'dots' and longer periods of carrier - 'dashes'. Unless

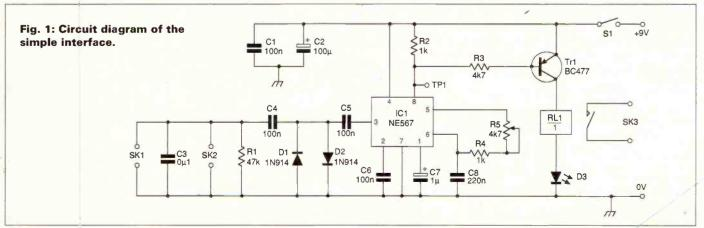
you're into walking on water, reading Morse just by listening to these clicks isn't practicable, you need the help of the audio tone produced by the hetrodyne effect of the b.f.o. on these periods of carrier.

So what's needed is a way to get the information conveyed by the length of these audio tones into the computer - forget the pattern for now, the software will handle that all the computer needs to know is if the signal it's receiving is longer, shorter or the same as the previous one.

The Circuit

The circuit for a simple interface to fit between the receiver and computer to achieve this is shown in **Fig. 1**. It's a tone-gate circuit based on the NE567 p.l.l. integrated circuit and is not particularly difficult to build. A suggested p.c.b. design is shown in **Fig. 2**, although you could build it on a piece of Veroboard if you wish. The component layout is also shown in **Fig.** 2. Capacitor C3 is optional, and may be connected across the headphone socket if required.

The unit is powered by a PP3, or similar, 9V battery, the battery drain being acceptably low. The audio signal from the receiver's output is applied, eventually, to the input (pin 3) of the NE567 p.l.l. chip. The resistance between pins 5 and 6 on this chip allows the pitch at which the tone-gate is activated to be varied so as to match the output pitch of the input signal. When this is matched, the tone-gate will switch the base of the BC477 transistor. The output from this transistor powers a small d.i.l. encapsulated relay which will operate in time with the audio tones on the input to the chip, the 'cold' side of the relay goes to deck via a small l.e.d., which flashes in time with the audio tones as the relay is powered. The output from the relay is used to 'key' a port or line on the computer. It is this switching between 'high' and 'low' states that the



computer program reads, decoding the received Morse signal.

Decoding

To get it all working turn on the computer and load a c.w. decoding program into the computer. Turn on the receiver and connect the interface. Now tune into a fairly strong Morse signal using a strongish station will help whilst you are getting used to the interface. You will find, after some practice, that the p.l.l. can cope with surprisingly weak signals and even sort out transmissions that are close together. As long as vou can hear a difference in pitch between two or more signals the p.l.l. can be tuned to distinguish one from the others. Tune the interface until the l.e.d. starts to flash in time with the audio, run the computer program and you should find that the Morse signal is decoded with the plain language displayed on the screen.

When the interface is connected to the receiver the receiver's internal loudspeaker may be muted, leaving no way to hear the received signal. For this reason an additional 3.5mm socket is provided on the interface box so that an external speaker or headphones may be attached.

RTTY

The interface may also be used, with reasonable success, to decode RTTY signals. In this case you will have to tune the interface (as before) to match either the 'Mark' or 'Space' tones you are receiving and match this with the configuration of the RTTY computer program. Purpose built RTTY terminal-units have two seperate tone dates one for each of the 'Mark' and 'Space' audio frequencies. When correctly adjusted the received RTTY signal should be decoded and displayed as was the cw.

Naturally the success you have will depend on the decoding program you are using. Good c.w. is decoded and displayed with few if any errors. Morse being sent automatically or from a keyboard is a pleasure to watch, handsent Morse is another thing though most

good c.w.-

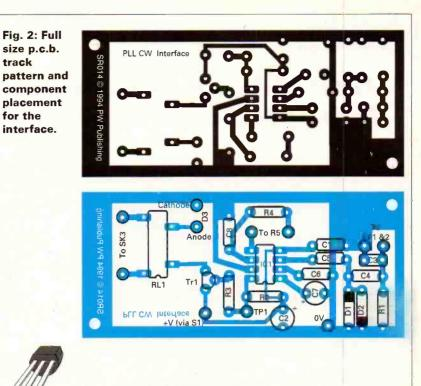
decoding

programs have

track

self-adjusting timing/tracking routines within them so you shouldn't have to worry about setting received speeds etc. The upper speed limit when receiving c.w. is about 120 w.p.m. this is dependant on the switching speed of the relay. For RTTY use this means you will be able to receive 45.5, 50 and 75 baud signals. The bits and pieces you need should cost you around a tenner - less if vou've got a good 'junkbox' in your shack. More, if you decide to put it into a proper case. But a suitable and very appropriate box is one of those flip-top clear plastics types that hold ten 3.5in computer disks, these can be unclipped into three pieces, if you are careful, for ease of drilling holes, etc. They are quite sturdy when re-assembled and as an added bonus are usually provided free when you buy ten new disks. (You can buy them 'empty' for around £1.50)

Apart from a plug and connecting lead to your receiver's external loudspeaker socket and the same for the port on your computer, there is nothing else to buy. You can build it in an evening Go on give it a try!



Pinout for the BC477 transistor.

You Will Need

Resistors Carbon Film (1/3W) 1kΩ 4.7kΩ 47kΩ	2 1 1	R2, 4 R3 R1
Potentiometers		
Linear		
4.7kΩ	1	R5
Capacitors Polyester		
0.1µF	4	C1, 4, 5, 6
0.22µF	1	C8
<i>Ceramic disc</i> 0.1µF	1	C3 (see text)
		(000 tont)
Electrolytic		
1μF 100μF	1	C7 C2
τοσμι	_	02
Semiconductors Diodes		
1N914	2	D1, 2
I.e.d.	1	D3
<i>Transistors</i> BC477	1	Tr1
<i>Integrated circuits</i> NE567	1	IC1

Miscellaneous

Relay s.p. d.i.l. 500 Ω coil; Jack sockets 3.5mm (3); Min. toggle switch, s.p.s.t.;

Printed circuit board (see text); Plastics case (see text); Knob; Battery connector PP3 type.





When the **AR3030** was first placed onto the drawing board about 15 months ago, the R&D team at AOR had the dream of producing a high quality DDS (Direct Digital Synthesizer) receiver with excellent filtering characteristics offered by the legendary *Collins mechanical filters. This dream has now come true, a feat rarely achieved by any manufacturer whether large or small. As a shortwave listener you too can enjoy the experience of this very special marriage of high technology and classical styling.

Most receivers employ ceramic filters, such filters offer good performance and reasonable cost. However the "best" kind of filter is the mechanical resonator filter, pioneered and still manufactured by the ***Collins** Division of Rockwell International. In contrast to ceramic filters, ***Collins** mechanical I.F. filters are more expensive and rarely used in any but the very top of the range and professional equipment.

Our aim here at AOR has been to produce a general coverage receiver using the *Collins 6kHz AM mechanical filter fitted as standard yet at an affordable price for most shortwave listeners around the World. We believe that only the very best receiver design deserves the *Collins mechanical filter, and feel our R&D team have succeeded with this goal. It is very easy to appreciate the true effectiveness of the *Collins AM mechanical filter on todays' crowded medium and shortwave bands especially in Europe after dark.

We also believe DDS is the best method available today to produce the cleanest signals, absolutely essential for high performance receive capability especially on crowded bands containing many strong signals. There are two other filters fitted as standard, these being 2.4kHz for SSB/FAX/CW and narrow AM/S.AM & 15kHz for NFM. Additional filter options include a *Collins 7 resonator mechanical 500Hz filter for narrow CW operation and a *Collins 8 resonator mechanical 2.5kHz filter for even better selectivity on SSB.

Our "Collins inside" logo and use of name has been fully approved by Collins Rockwell and we are proud of that fact. Our pride will be lifted even higher should other manufacturers be brave enough to follow our example in the near future.

The AR3030 boasts a wide frequency coverage from 30kHz to 30MHz and all mode reception 'as standard': AM, S.AM (synchronous), NFM, USB, LSB, CW & FAX with a minimum tuning step of 5Hz. Frequency stability and alignment is excellent featuring a temperature compensated crystal oscillator (TCXO) fitted as standard.

The AR3030 has a number of unique facilities to offer. In particular the BFO (Beat Frequency Oscillator) is switchable on USB/LSB/CW and FAX modes. During 'normal' operation the AR3030 uses true carrier re-insertion techniques for SSB

reception, this ensures ease of use and good audio quality. However should adjacent interference be encountered, the BFO may be switched On so that the main rotary tuning control can be used to tune away from interference and the BFO used to recover readable audio thus provide a simple but effective manual form of passband tuning.

Operation is from a nominal 13.8V DC input or from internally fitted dry batteries for short duration use to provide greatest flexibility while operating from a fixed or portable location. Two optional internally fitted VHF converters are also planned.

AR3030 all mode receiver with ***Collins** AM mechanical filter and TCXO, includes mains power supply

£699.00 inc UAT.

UK carriage free if ordered directly from AOR UK.



With the **AR3000A** (base-mobile receiver) your listening horizons are truly extended providing receive coverage from 100 kHz all the way up to 2036 MHz without any gaps in the range. The AR3000A offers the widest coverage on the market today with a high level of performance and versatility from long wave through shortwave, VHF and onward to the upper limits of UHF and SHF. Not only will the AR3000A cover this extremely wide range it will allow listening on any mode: NFM, WFM, AM, USB, LSB and CW. The AR3000A also features an RS232C port for computer control. **£949.00 inc VAT. (UK Carriage free)**

AORSC is a powerful DOS program for the IBM PC (and 100% compatible) computer, which allows you to control an AOR scanning receiver using a serial port (RS-232 interface) of the computer. £75.00 plus £2.00 P&P.

SEARCHLIGHT for *WINDOWS* should be available by the time this advert is published. There are many new facilities... send for the descriptive leaflet. Excellent on-screen help and around 50 pages of documentation. **Price 'expected' to be £99.00 plus £3.00 P&P**

ACEPAC3A is also available for the AR3000/A receivers. Features are similar to AORSC but ACEPAC3A has a more versatile spectrum graph type display. £139.00 plus £2.00 P&P

AOR (UK) Ltd.

Adam Bede High Tech Centre, Derby Road, Wirksworth, Derbys. DE4 4BG. Tel: 0629 - 825926 Fax: 0629 - 825927 AOR (UK) Ltd is a subsidiary of AOR Ltd Japan. All Trade Marks acknowledged. E&OE.

Please phone or send a large S.A.E. (36p) for full details. Fast mail order available for direct orders.



VISA

* Collins is a trade name of Rockwell International

Theory

FACTS ON FAX!

Of all the utility or data modes, facsimile or FAX is the one you can most easily impress your family and friends with. It is also one of the least understood. Mike Richards explains how the system works and the type of equipment needed to receive FAX pictures at home.

Early Beginnings

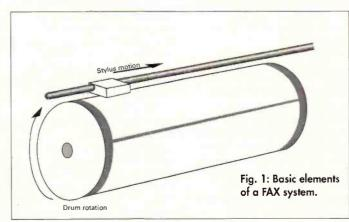
Like many areas of modern technology, the basic principles of a working system have been known for some considerable time. In the case of FAX systems, the first record came with a British patent that was registered back in 1843 by the Scottish inventor and clock maker Alexander Bain. Since that time there have been an amazing range of developments by most of the main communications manufacturers.

Perhaps the most unusual was a system produced by the WideCom Corporation of Ontario. They introduced a special wide-bodied FAX machine that could handle a document 0.6m wide by 61m long! The latest office FAX machines have now reached exceptional speed and quality standards such that they can transmit a page of A4 high quality text in a couple of seconds using BT's ISDN network.

I don't intend to try and cover all this ground here, instead I shall concentrate on the systems that can be received using a short wave receiver and suitable decoding system.

Basic Principles

At the heart of every FAX system is a basic operating principle that has changed very little over the years. The easiest way to explain this is to consider a very



Short Wave Magazine, April 1994

simple FAX system and see the role of each component. I've illustrated the main elements in **Fig. 1** so you will need to refer to that diagram.

Most FAX systems start with a revolving drum around which is wrapped the document to be sent. Running alongside this drum is a motorised stylus that's used to scan the document. The stylus can take many forms, but is essentially a light sensitive unit that can detect the differing shades of the document to be transmitted. For simple text documents of weather charts, this detector just has to be able to successfully detect black or white. When sending photographs, the detector has to be able to accurately interpret the varying shades of grey. The output from the stylus can take many forms, but is essentially an electrical signal of which the extremes represent black and white respectively. This signal is fed to the transmitter and broadcast using one of the standard systems that I'll cover later.

At the far end, the FAX receiver is identical to the transmitter, except that, the stylus has to be able to mark the sheet of blank paper that's wrapped around the drum. I know this all sounds very straightforward, but it's at this point we hit our first problem. If we are to receive a faithful reproduction of the original image, the receiver's drum speed and stylus must move at exactly the same rate as the transmitter.

We also need to think about what would happen if the sheet of paper at the receive end was smaller (or larger) than the transmitter. What is needed is a way of specifying the speed of the drum and the speed of the stylus. The drum speed is easy as we simple quote the speed in revolutions per minute r.p.m. The difficult bit is defining the stylus speed so that you can receive the image perfectly proportioned on any size sheet of paper.

Index of Co-operation

The answer is to use what has become known as the index of co-operation (IOC). The name is very appropriate as it describes the way in which the stylus movement must co-operate with the line length to reproduce a perfect replica of the original. This index is calculated as the length of each scanned line multiplied by the number of line per unit length divided by π .

The formula for this is: IOC = L (D/ π)

Where L is the scanning line length or drum circumference. D is the scan density or lines per unit length.

To better illustrate this, let's try a practical example. If we assume we are sending an A4 document that fits exactly around the circumference of the drum the length of each scanned line will be 210mm (width of A4 paper). Now let's assume the drum revolves twice every second, which is 120r.p.m. Next we need to know how many times the drum will turn as the stylus moves over the entire document. As I know the answer I'm trying to get, I've decided that the drum

Typical weather chart from RN Northwood.

will have turned through 2554 revolutions. We also know that a sheet of A4 paper is 297mm long, so we can now calculate the number of revolutions or scanning lines per millimetre. This calculation is simply the number of revs (2554) divided by the length of the paper (297mm) i.e. 2554/297 = 8.6 lines/mm

To turn this into an IOC we divide the number of lines per millimetre by π (8.6/3.142 = 2.74) and multiply the result by the length of each line (210mm).

The result being an IOC of $2.74 \times 210 = 575.4$. If you've already tried FAX reception you will recognise that this is very close to the most common IOC standard of 576.

Just to complete the picture, let's use the knowledge gained so far to work out the parameters of a FAX unit that will receive an image from our A4 FAX mechanism but print it on A5 210mm (long) x 148mm (wide). The drum speed of our smaller machine needs to stay at 120 r.p.m. but we need to use the IOC to work out the number of line per millimetre that the stylus must travel.

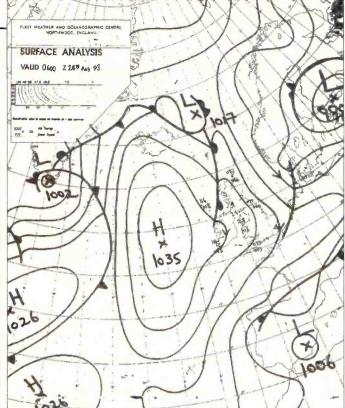
In this case we need to rearrange the formula so we can calculate the scan density. The new formula becomes: IOC/L x π . The final calculation then becomes 575.4/148 x 3.142 = 12.2 lines per millimetre. This is a logical result, as you would expect the stylus to move slower to cover an A5 sheet in the same time as the original took to cover an A4 sheet. If you're not too hot on maths, you don't have to worry about all this to receive FAX images as this is all taken care of in the decoding system. In practice, all you have to do is choose between the two standard IOCs of 288 or 576.

Transmission Systems

Now we have our raw FAX signal from the stylus, we need to consider how we could apply this to a radio transmitter to build a useful communications system. For an h.f. or l.f. transmitter the answer is remarkably simple as we can use the same technology as that used for RTTY i.e. frequency shift keying (f.s.k.) or frequency modulation (f.m.).

In basic terms, this is where the carrier frequency of the transmitter changes in synchronisation with the FAX or RTTY signal. In our case, the amount of change or shift is restricted to a relatively small 1 400Hz on h.f. and 1 150Hz on l.f. Receiving this type of transmission is also verv straightforward using a standard s.s.b. communications receiver. This shift is reproduced through the audio stages of the receiver as an audio tone that varies by the full 1400 or 1150Hz. It is this audio signal that's passed to the decoding system and used to produce the

received FAX image. The standards used for satellite FAX images is much the same as h.f., the prime difference being the modulation system. The use of simple f.s.k. is not possible because of an phenomena known as the Doppler effect. This effects the frequency of signals emanating or bouncing off a moving object (speed traps rely on this effect!). When trying to receive FAX images from a fast moving satellite the signal will suffer severe frequency changes as the satellite moves overhead and so changes from approaching the listener to rapidly receding. These frequency changes would cause havoc with the FAX image. The



answer lies in a change to amplitude modulation (a.m.). In this system the amplitude of an audio tone is changed in synchronisation with the changing FAX image.

Automatic Reception

If you've ever tried h.f. FAX reception, you will know that a typical weather chart can take up to 15 minutes to send.

From a commercial viewpoint, it's clearly not viable to have a radio operator standing by to monitor the reception of every image. What's needed is an automatic reception system that can identify the type of image being sent and synchronise the start and finish of that image. The system devised for this is known fairly obviously as Automatic Picture Transmission or APT. The key elements of this systems are a start tone, phasing signal and stop tone.

The start tone tells the receiving system the IOC to use and the current standards are 300Hz for IOC 576 and 675Hz for an IOC of 288. The 30 second phasing signal that follows consists of a full white signal interrupted at a specific rate by a black pulse. The interruption rate indicates the drum speed of the transmitter as follows: 1Hz = 60r.p.m., 1.5Hz = 90r.p.m., 2Hz = 120r.p.m. and 4Hz = 240r.p.m. The final element is the 450Hz stop tone that puts the FAX receiver back into standby mode. Providing the receive station has a suitably stable receiver, the APT system enables completely automatic reception over long periods of time.

Practical Systems

If you've followed me this far you're probably wondering how you can adapt your system to be able to tap into the fascinating world of FAX reception. Fortunately this is remarkably easy to do thanks to a wide interest in FAX over a number of years. The first decision to be made is whether you want to get involved in using a computer for your decoding.

If you do, you will find that there are decoding systems available for many of the more popular computers. You do need to be careful that the resolution given by the package is up to the standard you require. I would recommend that you either see the package working before you buy or \$35





Mr Jan Hasegawa, the Yaesu President, on a recent visit to my new super store in London.

Almost 16000 customers tell me we're getting it right. Not only offering a "super deal", but after-care in the unlikely event of something going wrong. The continuing silly prices offered by various so called competitors may attract your eye - we all like a bargain, but can you really afford to buy that new rig from anyone who just cannot afford to plough profit back into long-term customer care and a highly developed personal service! If you think you can take that risk, then do so, in the mean time we will carry on offering the "BEST PACKAGE DEAL" and our renowned "price promise". Speak to any of my sales team, (including me), and ask our advice on what we would recommend for your individual requirements. You'll be surprised at the response, you won't be sold anything until we're confident you've made the right choice and will be happy with your purchase, (if you're not, we will gladly change it). Then ... we'll quote you the best price! 73 Martin G4HKS

RECEIVERS

On special offer this month, this fantastic receiver is a must for

The latest receiver from Japan, the only set on sale today with

Buy on FREE FINANCE and pay over TWELVE MONTHS.

Only £99 deposit with 12 payments of £50.00. Total

The best selling receiver available tday. Offered at a best selling

Now even better value, the basic Icom still has that feel of quality

The only receiver with all filters fitted as standard. Computer

Deposit £450 and 18 payments of £250.00. ZERO APR.

Buiult in the U.K. to highest standards and now sold in most

Only £995.00 with FREE Mydel antena Tuner.

Only £799.00. Deposit from £99.00

Yaesu FRG-100

AOR 3030

"Collins Filters" inside FREE FREQUENCY GUIDE!

£699.00. ZERO APR.

Deposit from £199.00

Icom ICR72E

Drake R-8E

control is easy with this one.

Icom ICR-9000

Lowe HF-150

£995.00. Deposit from £195.00

price.

about it.

air

Kenwood R-5000

those taking the hobby seriously.

CAN

AR-1500EX

Now in the "EX" guise, the little AOR has proved to be the number one best seller for many stores. Complete with Flexi antenna, carry case, dry cell case and NiCads, Charger, even a Shortwave Antenna, the AR-1500EX with SSB is the obvious choice.

Deposit from only £39.00 Phone for todays best price!

MVT-7100

The alternative to the AR-1500EX, if you don't mind the extra for a carry case, flexi Antenna etc., then this is the one for you. Give me £49.00 now, then nothing for six months! Beats three cheques any day!

Icom ICR-1E

Still the smallest pocket scanner. If covert operation is the name of the game, then consider the R1E. Available at a very special price. Price: Eunbeatable!

Icom ICR-7100 -LESS THAN £13 P/W!

If you require constant receive from 25Mhz to 2Ghz, then it's going to cost you lodsa wonga. But the IC-7100 with or without our H.F. coverage is special and so is our offer.



Deposit only £395.00 with 18 payments of only £55.55. ZERO APR!.

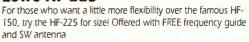
VT-125

For the serious Airband enthusiast. Leaves the "wide band' scanner brigade standing. Dedicated to Air only, this one really works!

Deposit only £29.00 then pay the balance of £160 in SIX MONTHS!!

VT-225 As per the VT-125 but with Millitary Air as well. Our best selling Airband scanner of 1993. Deposit £49.00 then pay the balance of

Lowe HF-225















7 081 566 1120 STOP PRESS....New Drake Swort nece



Supplied by us to the military and other government establishments, the R-9000 covers most of what's transmitted on





ADVICE & PRICE

AND MUCH MORE!

THE "Eavesdropper" from the USA

The ultimate in SHORT WAVE LISTENER ANTENNAS

Direct from the USA, the EAVESDROPPER is a fully developed multiband receiving antenna for the dedicated listener. Including 100ft of 72 ohm transmission line*50ft of 450-pound test nylon support rope*Automatic bandswitching by trap circuits*All connections soldered & enclosed in ultrasonically sealed, weather resistant trap covers*Heavy 14SWG hard drawn stranded wire*Zap Trapper Lightning Arrestor*Only 42ft long*Full 12 month warranty & built like no other wire antenna you've ever seen!

£89**.**95

The U.K. SCANNING DIRECTORY

Compiled by Interproducts and now in it's 3rd edition, this IS the definitive "bible" for the intrepid scanner enthusiast. Thousands of frequencies listed between 25 to 1213 mHz, order one today, before it's taken off sale again!

£16.95

Outdoor Scanning Antennas

Scanmaster Base (500kHz-1 500MHz)

New high quality wide band scanning antenna.

Scanmaster Mobile (25 - 1000MHz) High quality wideband mag-mount mobile.

\$29.95

239.95

Scanmaster Discone (25 - 1300MHz) Complete with stainless steel 'N' type connector, mounting pole, clamps, 8-ele with vertical whip.

249.00

Scanmaster Double Discone

100 - 1300MHz giving outstanding performance. Nearly 2.5dB gain over standard discone!

PR-150

The latest from John Wilson's stable, "Lowe Production" the new Preselector will work with any good Shortwave receiver. Once again it's on demo in the London showroom. Call today for your free info sheet.

2235.00

Datong FL3



With the collection of Audio & Digital Filters that seem to be swamping the market, there is always one that stands out during demonstration in our showroom - the proven Datong FL3. Like the antennas, the FL3 was originally manufactured for commercial use. Fortunately, the price embarreses its competitors and the performance is truly untouchable. Whether your Shortwave receiver is blessed with notch and width controls or not, (Lowe HF150/225 owners please note), try the FL3 from Datong. You'll wonder why you didn't buy one earlier!

If you're stuck for space and want the very best from your shortwave receiver, then try the **DATONG AD270** or the **AD370** weather proof version. Supplied with mains PSU, the overall length is only 2 metres and covers the entire 200kHz-30mHz band.

AD370 outdoor £79.95 AD270 indoor £59.95

ver Available NOW...Phone For Latest Details...

MyDEL TPA Tunable PreAmp Antenna

Housed in one neat unit, the MyDEL TPA is the latest innovation from the USA. Ever wished you could increase the input signal just a little bit when the going gets tough? MyDEL thought so, and for the first time, the TPA offers an effective ATU for short random wires together with a preamp, and as an alternative a telescopic whip for the occasional indoor short wave listening. Powered by one 9V PP3 type battery, it could be the answer to your tuner problems I deal for listeners who only have limited space for anterna systems.

£69.95 incl. VAT. (9V battery not supplied)

MyDEL ATU-1

A more conventional approach to resonating that length of wire or centre fed dipole for an antenna system is the NEW MyDEL ATU-1. Built in the U.K. to our own specification, the ATU-1 is housed in a strong metal case and employs two good quality tuning capacitors with a tapped coil in the standard "Pi" configuration. Almost identical to a similar Japanese model costing nearly 40% more, isn't it time you bought British?

£59.95 incl.VAT and patch lead to your radio.

Attention all Yupiteru MVT7100 & 7000 owners!

The new MyDEL SCAN-2513

Wide band scanner antenna

Ideal as a direct replacement to the telescopic antenna offered with the Yupiteru models, the NEW MyDEL SCAN-2513 flexi antenna covers 25 - 1300MHz. It's a far more convenient than the standard unit and a lot safer! Will suit any hand-held scanner.

£19.95 incl. VAT, plus £2.00 p&p.

THE UNIVERSAL RANGE OF DECODERS

M-400 £399.95 jncl. VAT. PSU extra at £19.95

M-1200

M-900 £529.95 incl. VAT PSU extra At £19.95

M-8000 £1279 incl. VAT. A 12" VGA HIGH RES COLOUR Monitor is available for only £179.95 incl. VAT



Always Available.. Second Hand Equipment with Guarantees and SUPER LOW FINANCE

And Here's The Proof

"Advice given was excellent - the delivery as promised. All this in Christmas week! -Wonderful!"

"The best advice was pushing me on to the FT990 - it's a cracker many thanks and it works like a dream come true."

"The standard of service on the repairs was excellent and I will use your company again."

"Helpful, polite and efficient, I am very satisfied with your service."

"Very pleasant and happy atmosphere + helpful. Not found very often nowadays."

"Good attentive service and quick despatch, was received 10.30 next morning."

"I've been SWLing for 39 years and never have I had better service from Chris Taylor in all those years, I will be back."

"Of my many world wide QSOs - the name "Martin Lynch" crops up many times, with nothing but highest praise."

"All equipment supplied is of excellent quality and value. I look forward to continued good relationship."

This is just a small selection of authentic comments from my satisfied and loyal customers.

MARTIN LYNCH GHIKS THE AMATEUR RADIO EXCHANGE CENTRE 140-142 NORTHFIELD AVENUE,

EALING, LONDON W13 95B 081 566 1120 Fax: 081 566 1207







Facts On FAX



Re-broadcast Meteosat image. Meteosat 5, 17 November 1993, 1245Z.

30 🗰

at least ask for sight of some sample images. If you don't have a local supplier you can visit, a trip to a radio rally is a good way to see and compare a number of different systems.

Generally the best results will be obtained from the more modern computer systems such as the IBM PC or Amiga. This improved performance is due to the superior graphics handling capabilities of modern computers. A look through the adverts in SWM will reveal a number of advertisers that can supply FAX systems. If you have an IBM PC or compatible you could take up my offer to supply a copy of JVFAX. This is an excellent decoding package that makes an ideal way to try out FAX reception (see my 'Decode' column for details).

If you want to keep away from using computers for FAX decoding, you will need to look out for a standalone FAX unit. There are several on the market and again the adverts in *SWM* should point you in the right direction. You will also find that most of the stand-alone units use a standard computer printer to show the received image. Whilst this usually provides a good quality image, you can use up a lot of paper whilst searching for a suitable signal.

My personal preference lies with the computer based systems as they enable extensive storage capacity and received images can be tidied-up after reception.

In addition to a good quality decoding system, you also need a decent receiver. The main qualities are fine tuning steps and good long term stability. This latter feature is especially important if you want to make the best of unattended automatic reception. When receiving h.f. FAX signals with a shift of 1400Hz you may be able to use a receiver with 100Hz Re-broadcast Metoesat image. Meteosat 5 Vis. 17 November 1993, 1300Z.

tuning steps, this is certainly not true when receiving the popular German weather stations on I.f. The 1150Hz shift means that you really need 10 or 15Hz steps to receive good quality re-transmitted weather photographs from METEOSAT.

Reception Problems

Because FAX is so different from the other utility modes there are some new problems you may have to tackle. The most common is that of multi-path reception of h.f. signals. A big word, but it just means that the signal arrives via more than one route. The effect on the received image is very similar to the ghosting that can sometimes occur on domestic televisions. Because the signal arrives via more than one path, the transmission distance and therefore transmission time is different. The end result varies depending on the severity of the multi-path signals.

In a mild case there may be just a second image displaced to the right of the original. In severe cases the image looks as though the ink has been badly

Abbreviations

smeared. One of the benefits of the long transmission times of a FAX image is that shorts bursts of interference generally have very little effect on the final image.

Those of you using computer based systems may find that the received image is skewed. This skewing is caused by errors in the computer's internal clock. Most computer decoding systems are able to correct this very easily and you should refer to the operating manual for more detail. One tip I can offer is to use the Rugby MSF standard frequency transmission on 60kHz to help align your computer. To use this, you just set your decoder to a drum speed of 120r.p.m. and tune to 60kHz. when properly tuned you should see a black stripe down one side of the screen with pulses leading out to the right. All you have to do is adjust the internal clock setting so that the black line remains parallel with the side of the screen.

I hope you have enjoyed this brief look at FAX, if you have any comments or questions, please drop me a line via the 'Decode' column.

work

a.m.	amplitude modulation
APT	Automatic Picture Transmissio
BT	British Telecomm
f.m.	frequency modulation
f.s.k.	frequency shift keying
FAX	facsimile
h.f.	high frequency
Hz	hertz
IOC	Index Of Co-operation
ISDN	Integrated Services Digital Net
kHz	kilohertz
l.f.	low frequency
m	metres
mm	millimetres

For the best in Shortwave Look to Lowe Production

Spring is Sprung, The Grass is Riz I wonder where my aerial is?

Probably lying on the ground

after the storms of the winter have passed by, and yes, I know it's a terrible rhyme, but out there our "WireMatch" aerials are being erected outside many a listener's home, and the letters are coming in to say how pleased people are with the performance of the system, and how effective it is in providing a low noise source for the cherished receiver inside.

More bunkum has been written and propagated (sorry, the pun disease is rampant in Spring) about aerials than almost any other subject under the sun, and more folk have parted with more money on useless bits of fibreglass and aluminium than one could possibly imagine. As they used to say in the early days of wireless:-

The number of stations you can hear will have a direct relationship to the amount of wire you see when you look out of the window', and it is still true that a good straight wire outside the house will give you the best results. Verticals? I'm not too keen because they often pick up more noise than signal: Active aerials? Only if you are compelled to use them by lack of space: The G5RV? Fine aerial if you are a radio amateur, but has no advantage over a random lump of wire for general listening. (and incidentally I too worked for the Marconi Company at the same time as Louis Varney, G5RV, and have great admiration for his work.)

If you are a keen listener to a wide range of frequencies, you cannot get a better aerial system than the "WireMatch".

If you want low noise performance you cannot get a better aerial system than the "WireMatch".

If you want a simple to erect, inconspicuous wire aerial, you cannot get a better aerial system than the "WireMatch".

If you want to know more about the "WireMatch", send two first class stamps and ask

for Info. Sheet No. 3

<i>"WireMatch"</i> system	£89
HF-150 receiver	
HF-225 receiver	.£479
HF-Europa	.£699
HF-235 receiver	£1116
PR-150 preselector	£235





Send 4 first class stamps to cover postage and we will send your FREE copy of "The Listener's Guide", our ever-popular aid to LF, MF and HF listening. Ask for my leaflets (No1) "ATU or Preselector", (No2) "What makes a Lowe receiver so good", and the new Happy Listening John Wilson (No3) "WireMatch Aerial" leaflet and we will include them in the pack.

Lowe Production Limited

Unit 23, Cromford Mill, Cromford, Derbyshire DE4 3RQ Tel: 0629 826287 Fax: 0629 826263

Feature

BREAKING THE BANDS

Today's allocations in the radio spectrum seem most confusing. Tony Hopwood puts forward some suggestions for sorting out the chaos.

It was an advert in *SWM* that made me think about writing this article. A handheld receiver with continuous frequency coverage from 100kHz to 1.2GHz. How sensible, how logical! Why should we put up with anything less? Thanks to the microchip, the days of fixed wavebands ruled by combinations of mechanical L, C and R are gone for good.

It's going to be tough to break the tuning habits of sixty years. All those ancient Broadcast Conventions going back to the days when the wireless warmed the living room and high frequency meant over three megacycles, sorry, megahertz! Thanks to those Conventions, ancient and modern, we have been conditioned into believing that the radio spectrum is iammed solid with transmitters duelling for the last kilohertz.

We were told that this was why the dear old 'Beeb' was evicted from its 200kHz slot, which it had kept warm since 1928, to make space for one or two extra long wave channels, then Radios Two and Three were banished from the medium wave and so on.

All unnecessary. Today's use of the radio spectrum is a bit like someone saying you may be able to see all the colours of the rainbow, but the only ones of any use are the green and blue, the others are out of order!

It's time to slaughter a few holy cows!

First for the chop is f.m. radio, especially the stereo variety.

What's wrong with f.m.?

It's supposed to better than a.m. because there is less interference from static and it can offer a wider audio bandwidth than a.m.

Hang on! For a start, what's static?

Static is interference, short for static electricity. It was a big problem in the sparks era of radio when very long waves were used with enormous antennas. In the 20s and 30s it became the popular name for the mains borne fizzes and crackles from tramcars, motors and switches and, very occasionally, lightning.

Static

These days there is very little static because things are better suppressed and signals are stronger. But anyway, as the frequency goes up, what static there is, virtually disappears. To emphasise the point, I have a wide band a.m. receiver that gives continuous coverage from 35 - 250MHz, and I can confirm that nearby lightening hardly registers above 50MHz.

And as for the audio bandwidth argument, that's a waste of airwaves - a.m. wins hands down. If you take the BBC standard f.m. signals channel, it has a deviation of ±75kHz for full modulation. The ration is one station per 100kHz. That's the entire a.m. long wave band for two and a half stations.

How does it work out if you put out a high fidelity a.m. stereo signal on v.h.f.? Say two adjacent channels, each amplitude modulated to 20kHz for left and right. If you allow 10kHz sound channel separation, you are still only going to need about 50kHz per station and much less if you start doing clever things with the sidebands or go digital. That means at least twice as many hi-fi disco rap channels between 88 and 108MHz!

How would wide band a.m. sound on v.h.f.? It was tried before the war when BBC TV radiated signals on Band 1 from Alexandra Palace. The trade press reckoned that a.m. TV sound was so good that many late 30s domestic radios sprouted an ultra short wave band so you could listen to TV sound and test card music on the ten shilling wireless licence!

So far we have doubled the number of channels in the 88-108MHz band where else can we find more spare ether? Try looking at the gaps on your radio dial. My 10-valve RGD (1950) has a good domestic radio frequency coverage: Long Wave 160 - 400kHz; spare 400 - 650kHz (at 9kHz channel that's another 27 channels!); Medium Wave 650kHz - 1.5MHz - jammed solid.

Not so the wide open spaces from 1.5 to 6MHz. Yes, I do know that there are some stations and amateur bands out there, but you will find most of that great chunk of ether is empty - if you've actually got a set that can tune it!

For a start, why not allocate 1.5 to 3MHz for a.m. local and community radio of less than 1kW e.r.p.? That would ease the medium wave logjam and better still revise the use of portable radios with internal ferrite rod antennas rather than the lethal f.m. kebbabers that nobody except the Beeb loves.

Round numbers suggest there could be another 160 channels between 1.5 and 3MHz, say 100 more if we leave space for h.f. amateurs and maritime users.

The same goes for the spectrum from 3 to 6MHz. Not much there either until

you crash into the 49 metre band ant-heap. Say another 200 spare channels if power is limited to 20kW.

The next bit, from 6 to 30MHz is well used and because you can get a long way on little power if conditions are right - so best left alone!

Above 30MHz it's back to wide open spaces, so how about some of the new a.m. stereo rigs to compete with Band 1 TV signals and existing East European users like that well known hot music station Gdansk?

There's no reason why some of the spectrum from 30MHz to the existing 88 -108MHz f.m. band shouldn't be allocated for broadcasting with parts re-zoned to protect Emergency Services and Air Traffic Control from adjacent channel splatter. There are enough spare channels to give licensed amateurs more channels as well.

Above 108MHz, there's certainly some tidying up needed. Here in the West Midlands, we have numerous licensed packet and business comms stations interfering with emergency services and aircraft. Why not ghetto the pulse code and RTTY traffic into an exclusive sector to clear a space for satellite weather signal downlinks, radio astronomy and other less pushy radio services?

Reorganising the radio spectrum is not going to happen overnight because there are international broadcast conventions involved and getting them changed will make the Maastricht negotiations look easy.

The important thing is that technology can now free radio from its ancient bands, but nothing will happen until radiophiles realise that pollution of some parts of the ether by congestion is every bit as antisocial as light pollution or acid rain.

Review

ICS SYNOP III DATA PLOTTING SOFTWARE

Have you ever wanted to generate your own custom weather charts? If so this latest version of the powerful ICS SYNOP, reviewed here by Mike Richards, could be just what you're looking for.

Whilst most utility software is used to decode a variety of transmission systems into a string of received text, this program for the IBM PC or compatible takes decoding to another level.

Those who have ventured into RTTY reception on the h.f. bands will no doubt have encountered the coded weather transmissions that comprise a seemingly endless stream of five digit number groups. One of the most popular European transmissions being Bracknell Met on 4.489MHz. These transmissions have been developed over a long period of time to provide a remarkably efficient way of communicating high volumes of weather data.

The information transmitted comprises detailed weather reports from a wide variety of weather stations that range from aircraft through ships at sea and dedicated landbased weather stations. In simple terms, SYNOP III takes this coded information and turns it into a more usable format. This could either be a list of reports or even a detailed weather map rather like those used by the TV

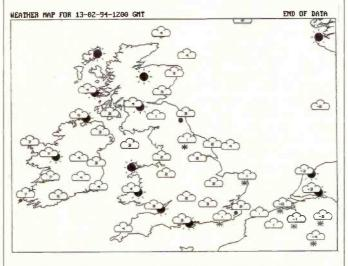
weather people. Having whetted your appetite, let's take a closer look at how ICS SYNOP III performs.

New Features

For those of you that already have an earlier version of SYNOP there are a number of interesting changes built-in to version III. Perhaps one of the most powerful is the ability to create customised maps. With this facility you can enter the latitude and longitude for the bottom left-hand corner of the screen and then adjust its height in whole degrees of latitude. Once the map has been defined you can name and save it for use with any of the data capture and display functions. There are an infinite range of uses for can take a few minutes with some computers. The addition of isolines was a very powerful enhancement that made the received information much easier to understand. You should find a copy of a sample chart with isobars illustrating this review.

Installation

Before getting too excited about using SYNOP III, you need to be sure that your computer has the hardware necessary to support the program's sophisticated features. The requirements are comparatively modest by today's standards needing just a PC/XT or 80286 processor or higher. The display adapter needs to be EGA or VGA and able to support 640 x 480 pixels



Typical pictorial plot from SYNOP III showing the 'cloud' pictures.

these maps.

Just to complete the picture, this new version includes the facility to plot isolines for both pressure and temperature. The computations for this are quite complex and took a few seconds to complete even on my 33MHz, 486 computer. The instructions warn that the calculations in 16 colours. SYNOP supports a number of standard printers including Epson 9- and 24-pin plus Hewlett Packard LaserJet, DeskJet and PaintJet systems.

Despite this good cover, I was surprised to find that an IBM Proprinter driver was not included as this ranks with Epson as one of the most popular emulations. However, the omission was not serious, as you could export all the screen images in the popular PCX format for printing via other graphics packages.

Connection to your h.f. receiver is done using a special DSD-3 demodulator that plugs into a spare serial port on your computer. This can be either COM1 or COM2 so you can still use other serial devices.

In addition to providing some demodulation electronics, the decoder also contained a hardware copy protection device. This prevented the software running properly if the demodulator was not in place. One rather odd point about this set-up was the inclusion of a LOCK I.e.d. and SHIFT slider switch on the demodulator. Whilst this was very neatly done, it's not very practical when you consider that most computer serial ports are tucked away at the back of the cabinet! In my case the problem was easily overcome as I use a four way switch box connected to my spare serial port plus a short length of ribbon cable to act as a gender changer. Using this system I was able to make the decoder easily accessible by resting it on top of the switch box.

The SYNOP software was supplied on a 3.5in disk with a simple batch file to handle installation to the target disk drive. Once installed, the program occupied 1.12Mb of disk space.

Good Manual

As synoptic weather reports are something of a black art to many utility listeners, a good manual is essential if the newcomer is to get the best from the software. The manual supplied with the review version was very well packaged in a hardback A5 ring file that also had provision for storing the master disk. The manual was very well structured and divided into some 23 sections. In addition to covering all the key operational features of the program there was a selection of reference material designed to help the operator interpret the received weather maps.

My only real criticism of the manual concerned the fly sheets that had been added to bring the program up to the latest version. Whilst the package was advertised as SYNOP III, there seemed to be an identity problem as the first sheet was titled - What's New in SYNOP v5.1! The confusion was continued in the first section where the header indicated version 3 while the text detailed the new features of version 2. None of this constituted a serious problem, it was just a little irritating.

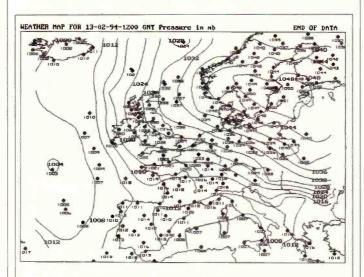
The details of the manual was supported by a very handy on-line help facility that could be accessed simply by pressing F1. This provided well thought out guidance on the currently selected operation. You could also get help on other areas of the program by accessing the help index. Once I had mastered the basic program operation, I found the on-line help was all I needed to cope with the vast majority of my requirements.

Operation

If you've never encountered Synoptic weather reports you're probably wondering just how all this fits together with your h.f. receiver!

¹Once you've installed the software and connected the interface to the audio output of your receiver you're ready to go. The first thing you need to do is gather some weather reports from a SYNOP station. Probably the best way to do this is to tune into Bracknell Met on 4.489MHz using u.s.b. To receive this station you need to set the bandwidth slider on the DSD-3 interface to WIDE. To get accurate results you also need to ensure the signal is properly tuned in.

With the SYNOP III package the correct tuning point is indicated by the LOCK I.e.d. on the interface or the illumination of a square block in the bottom automatic saving of received data in three hourly segments. This is important because it is common practice for weather readings to be taken at 0000, 0300, 0600, 0900, etc. The autodump ensures that all data from these groups is automatically saved to disk three minutes before the three hour point. This



SYNOP III plot with isobars and spot pressures.

right hand corner of the screen. In practice this proved to be a fairly crude tuning indicator and I found the best technique was to swing the receiver right through the band where the indicator lit and then back track to find the mid-point.

With the tuning point set you can move to the RTTY option using the neat drop down menu system. From this menu you can view the decoded RTTY live and set the appropriate baud rate. You can also disable the RTTY decoder to allow an existing RTTY decoder to feed SYNOP III. A typical example of this is if you already have a PK-232 or similar decoder, you can connect the ASCII output direct to the computer's COM 1 or COM 2 port and use the information to feed the SYNOP III program.

Automatic Reception

A particularly powerful facility is the AUTODUMP option. This provides means you can leave your receiver tuned to a Synoptic station for long periods of time without having to manually save the buffer every three hours. You can also review and print the RTTY buffer to examine the raw data in more detail.

With the receive function set-up and capturing data you can choose to plot the data as it arrives. To do this you first have to select the map you want to use. SYNOP III comes with a good selection of maps covering the North Atlantic and Europe. You can also choose to present the data in list form, which can be by country, station or aircraft. Next you have the option of choosing the features that you want displayed on the selected map. This determines which of the components of the SYNOP weather reports are displayed on the map. The range of available features is extremely good, covering from a straightforward pictorial map with cloud pictures, through to a plot of all data.

For those new to weather monitoring, the pictorial option gives a very easy to use display. I've included a sample to give you a better idea. However, my image does not do SYNOP III justice as the on-screen display makes very good use of colour to show the differing weather conditions.

If you want to review previously captured data you just have to change the data source from Live to File. Personally, I found the live display quite fascinating as new reports popped-up onto the display.

Display Options

Once your display of data is complete you have a number of options available to preserve the image. The simplest of these is to just hit the Print Screen key, which will give you a printout on your printer.

Alternatively, by pressing Control-X, the image is saved in the popular PCX graphic file format. The great advantage of this is that files in this format can be edited and printed using a wide range of commercial graphics programs. You can also take advantage of SYNOP III's slide show system to automatically display a number of previously stored PCX files. This is a very effective way to illustrate changes in weather systems.

Summary

Of all the weather related decoding systems around SYNOP III stands out as being the most powerful in terms of clarity of display. The wide choice in display formats means that it has strong appeal to both newcomers and the more experienced listener. SYNOP III currently costs £149.95 and is available from ICS Electronics Ltd., Unit V, Rudford Industrial Estate, Ford, Arundel, West Sussex BN18 OBD. Tel: (0903) 731101. My thanks to ICS for the loan of the review model



ATEUR RADIO DATA TRANSMISSI(ICS was the first company into amateur radio data transmission in the UK and we are now UK main

distributors for AEA, manufacturers of the world's finest range of multimode data controllers. Additional AEA and ICS products are also available. Free colour brochure on any product upon request.

Data Communication

OSP-2232	Dual Channel Multi-Mode DSP Modern	£899.95
OSP-1232	Single Channel Multi-Mode DSP Modern	£725.00
PK-900	Multi-Mode Terminal Unit	£499.95
PK-232MBX	Multi-Mode Terminal Unit	£385.00
PK-88	HF/VHF Packet Radio TNC	£159.95
PCB-88	PK-88 on a Plug In Card for IBM-PC	£169.95

Software Products for IBM-PC

Morse Kever

MM-3

ICS-FAX III	Facsimile/Navtex/RTTY/FEC/CW Software, Interface	£139.95
ICS-SYNOP III	SYNOP Data Plotting Software with Radio Interface	£149.95
ICS-SYNOP III/PK	SYNOP Data Plotting Software for AEA Multimode TNCs	£99.95
AEA-FAX	Wefax Software for PK-900	£69.95
Macratt/FAX	AEA Multimode TNC Driver Program for Apple Macintosh	£69.95
PAK-WIN	AEA Multimode TNC Windows Driver Program for IBM-PC	£89.95
PC-Pakratt II	AEA Multimode TNC DOS Driver Program for IBM-PC	£39.95
PC-Pakratt 88	AEA PK-88 DOS Driver Program for IBM-PC	£32.95

Advanced Morse Keyer/Trainer

Weather Satellite Receive Systems for IBM-PC

Met-2a	Complete Meteosat Receive System	£999.95
NOAA-2a	6 Channel NOAA Satellite option	£599.95
NOAA System	Complete NOAA Only System	£869.90

Antennas and Accessories

SWR-121	Graphic Antenna Performance analyser	£369.95
IsoLoop 10 - 30	10 -30MHz Loop Antenna	£339.95
IT-1	Automatic Antenna Tuner for ISO Loop 10 - 30	£269.95
HR-1	2 Metre Handheld Antenna	£17.95
HR-4	70 cm Handheld Antenna	£17.95
Isopole 144	2 metre Base Station Vertical Antenna	£59.95
Isopole 440	70 cm Base Station Vertical Antenna	£89.95

All prices include VAT at 17.5%. Post, Packing extra.

12 months warranty. Visitors by appointment.

NEW PRODUCTS FROM A.E.A. Inc.! PK-96 9600 Baud Packet Controller. KK-1 IBM-PC keyboard Keyer. Log Windows station control software. ST-1 Satellite Tracket. Phone for details and prices.

£189.95

Davis Weather Stations

Weather Wizard II-S

Weather Monitor I

7866 Weatherlink for Macintosl

Weatherlink for IBM-PC

8001 A Guide to Radio Facsimile Stations £19.95

Technical Manual for PK-232

8008 Using Radio Weather Facsimi

7400 Perception II 7415

7440

7862

Books

B004

7425 Weather Wizard II

£149.95

£149.95

£189.95

£369.95

£169.95

£169.95

£25.00

VISA



ICS Electronics Ltd. Unit V, Rudford Industrial Estate, Ford Arundel, West Sussex BN18 0BD Telephone: 0903 731101 Facsimile: 0903 731105

HOWES

Single Band Receiver

RECEIVER KITS

TRF3 Shortwave Broadcast TRF receiver for AM/SSB/CW, 5.7 to 12.8MHz. Complete electronics kit plus Hardware Pack: £41.40 Single Band SSB/CW for 80, 40, 20M amateur bands or 5.45MHz HF Air DcRx

Complete kit with HA80R Hardware Pack and DCS2 "S Meter": £57.70 DXR10 Three band 10,12 & 15M SSB/CW complete kit with HA10R Hardware Pack and DCS2 "S Meter": £64.30

The above items are also available with assembled PCB modules, and as basic electronics kits without the hardware.

ACCESS	SORY KITS - optional hardware packs also available	Kit	Assembled PCB
AP3	Automatic Speech Processor	£16.80	£24.90
DFD4	Add-on Digital Read-out for superhet radios	£49.90	£69.90
CTU30	ATU covers all HF bands + 6M for receiving or 30W TX	£39.90	£46.90
CTU150	ATU – all HF Bands up to 150W	£49.90	£57.90
ST2	Morse Side-tone or practice oscillator	£9.80	£15.90
XM1	Crystal Calibrator for frequency checking	£16.90	£22.90
TRANS	MITTER KITS - expandible into transceivers with matching receivers	iver and VFO	kits
CTX	40 or 80M Band versions very popular QRP TX	£15.50	£22.90
MTX20	20M 10W CW TX - work the World!	£29.90	£39.90
AT160	Dual Band 80 & 160M AM/DSB/CW .5 to 10W PEP	£39.90	£62.90
HTX10	10 & 15M SSB/CW Exciter (matching PA etc. available)	£49.90	£79.90
-			

AA2 150kHz to 30MHz ACTIVE ANTENNA

The HOWES AA2 is the active antenna for general coverage HF reception. Broad-band performance that does not tail off at the higher frequencies. The neat compact answer for those with limited space, holiday use, mobile operation etc. Two selectable gain settings, local or coax powering (12 to 14V). Good strong signal performance, IP3 + 38dBm. Easy to build, and much liked by customers! AA2 Kit: £8.90

Assembled PCB Module: £13.90



AA4 ACTIVE ANTENNA FOR SCANNERS

Covers 25 to 1300MHz. Broad-band performance in a neat, compact package. Just over 16 inches long - the answer to space/visibility problems for home or portable use. A low noise microwave IC gives good performance with a low parts count, making construction straightforward. Excellent performance in a small space AA4 Kit: £19.90 Assembled PCB Modules: £27.90

AB118 AIR-BAND ACTIVE ANTENNA

HOWES

Optimised for the VHF air-band, 118 to 137MHz. Excellent long range reception with omnidirectional coverage using an end-fed half-wave antenna element with low noise preamplifier, band-pass filter and switchable 10dB attenuator. Fits standard 1.5 inch plastic water pipe for easy weather-proof installation, or use it "naked" in the loft. Should transform your air-band reception if you are still using a general purpose antennal AB118 Kit: £18.80 Assembled PCB modules: £25.90





DUAL BANDWIDTH AF FILTER: £29.80

 Reduce noise and inteferencel • Sharp SSB/Speech filter with faster roll-off than IF crystal filters! • 300Hz bandwidth CW filter • Printed and punched front panel • All aluminium case Simply connects between radio and external 'speaker or 'phones - Suits all general coverage receivers and transceivers • Excellent receiver upgrade!

ASL5 Filter Kit (£15.90) + HA50R Hardware (£13.90) = £29.80

PLEASE ADD £1.50 P&P for kits or £4.00 P&P if ordering hardware.

HOWES KITS contain good quality printed circuit boards with screen printed parts locations, full, clear instructions and all board mounted components. Sales, and technical advice are available by phone during office hours. Please send a good size SAE for our new (and bigger) free catalogue and specific product data sheets. We have lots more kits in the range! Delivery is normally within seven days.

73 from Dave G4KQH, Technical Manager.



Propagation

- **((TT**his has been a most 'tiresome' period, activity has been very sparse," wrote **Ern Warwick**

(Plymouth) at the end of January. Ern summed up the general feeling among the 28MHz beacon watchers. At opposite ends of the UK, **Ian**

McDermid (Comrie) and Cmdr Henry Hatfield (Sevenoaks) found only the occasional beacon signal, but this is not unusual during the low part of the sunspot cycle. "The m.u.f. (maximum usable frequency) rarely above 23MHz up here", remarked lan on his log covering the period shown in Fig. 3. Nevertheless, the consistent monitoring of the 28MHz beacon signals is important because it tells us, at what time and in which direction a path was open through the upper regions of the ionosphere. Such information can then be compared with any auroral, magnetic and solar activity that occurred around the same time

Good Reading

Most of the post-war, co-ordinated observational work, by members of the amateur radio fraternity, dates back to the International Geophysical Year (IGY - 1 July 1957 to 31 December 1958). Although much more can be said about this work, there are two books that you may find of great help to better understand the value of regular observations on related subjects. One, published by Hodder and Stoughton in the 1960s, is Assault on the Unknown by Walter

Sullivan and the other, published by the RSGB in 1991, is *Radio Auroras* by Charlie Newton, ISBN 1-872309-03-8.

Solar

During December, **Ron** Livesey (Edinburgh), using a 2.5in refractor telescope and a 4.0in projection screen, located one active area on the sun's disc on most days, two on the 2nd and 4th and three on the 30th. From his observatory in Selsey, **Patrick Moore** kindly sent drawings of the groups of sunspots that he projected at 1150 on January 1, **Fig. 1** and at 1130 on the 2\$th,

Fig. 2.

Auroral

The auroral co-ordinator for the British Astronomical

Association, Ron Livesey, received reports of auroral 'glow' for the overnight period on December 9/10, 17/18 & 29/30, 'arc' on 7/8, 'rayed arc or band' on 7/8, 'active' on 2/3, 7/8 & 21/22 and 'corona' on 7/8 from

observers in North America, Canada and Scotland. In Portland, Ford White heard

the German beacon DKOWCY on 10.144MHz transmitting a weak auroral warning at 1000 on January 23 and Ern Warwick tells me that this beacon sends solar data once every five minutes.

Magnetic

The various types of magnetometer used by John Fletcher (Tuffley), Andy Hollis (Winsford), Tony Hopwood (Upton-on-Severn), Karl Lewis (Saltash), Ron Livesey, David Pettitt (Carlisle) and Tom Rackham (Goostrey) between them, recorded strong disturbances to the earth's magnetic field on December 1-3, 7, 8, 16, 19, 21, 23, 24 & 31.

Propagation Beacons

First, my thanks are due to **Gordon** Foote (Bristol), Cmdr Henry Hatfield, łan McDermid, **Ted Owen** (Maldon), Ern Warwick and Ford White, for their 28MHz beacon reports from which I compiled the chart in **Fig. 3**. Ern, Ford and Ted added the South



African beacon ZS1J to our list this time and Ford logged AB8Z and WJ9Z on the days indicated in Fig. 3.

Gordon has the opinion that the Cyprus beacon, 5B4CY continues to keep things 'afloat' and adds that OH9TEN was very loud and clear on [January] 24th and 25th. Both Ern and Ford reported very strong signals from EA3JA at 1735 on the 12th and Ford found the same for OH9TEN at 1205 on the 23rd. This sounds like a touch of winter Sporadic-E. At present, Gordon is using an active Diamond antenna on the apex of his roof and plans to erect a long-wire in due course. Fig. 1.

Band II

At anytime when you suspect that conditions are right for Sporadic-E, especially in June and July, then carefully tune through Band II, on a good domestic portable with its own rod antenna. and listen for a number of French, Italian and/or Spanish stations at both ends of the band. Also check for Eastern European or Russian television sound on 91.75MHz (Ch. R4) and 99.75MHz (Ch. R5) and the 'buzz' of the 'R5' vision pulses on 93.25MHz.

It's amazing how strong these signals can be and their reception means that an extensive Sporadic-E is in progress. Then is the time to check the strength of the signals from the 28MHz propagation beacons in Germany (DF0AAB, DF0THD, DK0TEN, DL0IGI), Italy (IY4M) and Spain (EA3JA).

Tropospheric

The variations in atmospheric pressure for the period December 26 to January 25 are shown in my 'Television' column elsewhere in this issue.

Fig. 3. 28MHz beacon chart.

	D	ece	mb	er											Ja	nua	iry			· -			-								
Beacon	26	27	28	29	30	31	1	2	3	4	5	6	7	8	9	10	11	12	13	14	15	16	17	18	19	20	21	22	23	24	25
AB8Z DF0AAB DL0IGI EA3JA	x	××			x	x x	×	×	x			x				x		x x	×	× ×		x	x					x			x
HG5GEW IK1PCB IY4M KA1NSV KB9DJA KD4EC	x	x x	x x	×			×		×		× × ×			x x				x										X X			x
KF4MS LA5TEN NX20 OH2TEN OH9TEN		x x		x		××	x	x		××	×	x			X	x		×		×	x		×	x	×				x		x
PI7BQC SK5TEN SV3AQR S55ZRS VK5WI	x	× × ×				x x	x x	x x	×	x		x	x	x	×		x	x			x	x	x x	x	x	x	x	x x			x
VK6RWA VK8VF WB4WOR WC8E WJ9Z		X		××××	x	x		X	x x x		x	x		××××			x	x													x
W3VD W9UXO YO2X ZS1J ZS1LA		×	x x x	x		x x x			x		×		x	x x	×			x	×	x x	x	x		x			××				x x x
ZS5VHF ZS6PW 5B4CY	x	x	x x	x	x x	x	x x	x x	x x	x x	x x	x x	x x	x x	x x	x x	× ××	x x	x x	x	X X X	x x	x x	x x	x x	x x	x	x x	x		x x

Satellite TV Ne The Latest from the Clarke Belt

t's always good to hear from readers and **John**

Hockenhull (Cheshire) has written to expand on

photographs in the January '94 column. (THE) Arthur C. Clarke shown in Fig. 4 was a live feed from his home in Sri Lanka to Hastings, UK in celebration of the 60th anniversary of the British Interplanetary Society apparently Arthur was secretary of the society in 1945 when he published his thoughts on satellite communication. The hook-up was sponsored by BT, Intelsat and Eutelsat and took place on 17 October 1993 from 1230-1330BST.

John details the signal path the uplink out of Sri Lanka was organised by the SRLC onto Intelsat 604 at 57°W in C Band. Downloading of the feed was at BT Madeley, UK and then up again onto Eutelsat I F5 at 21°E. In Hastings, a 2.4m transportable link dish was in use. The Fig. 3 'Sports 21' appeared on Eutelsat II F1 and is usually seen on France Telecom transponders. John says that this card is usually been followed with Spanish language feeds such as Spain's TV3, Canal Sur, etc.

And to another John - John Locker in the Wirral. After the delayed launch of Ariane V63 from Kourou January 20, the flight finally lifted off on January 24. John monitored Eutelsat I F5 21°E that carried the whole event with an English sound track, most others watch an Eastbound feed from Intelsat K 21°W that only had a Turkish language commentary. On board the rocket were two important satellites carrying considerable Ku band transponder loading, Eutelsat II F5 destined for 36°E to expand the Eutelsat Network into Central Russia, and the Turkish Turksat 1.

The whole launch was to be a PR fanfare for Ariene but as the rocket lifted off and into flight John noticed a change in the faces of the controllers. Though the upbeat commentary continued, at about nine minutes into the mission the launch track on monitor screens showed a dip and at 210km height Kourou lost acquisition of the launcher. Though problems were obvious the commentary still maintained 'everything is progressing normally' - eventually, of course, Charles Bigot, chairman of Arianspace spoke to the press and announced the loss of the rocket and load. For Turksat 1 the delay in an orbiting bird is temporary since Turksat 2 is onstream to launch later this year, Eutelsat however has a major problem since the loss will set back their expansion programme considerably. Their series II F6 will, of course, launch on schedule (subject to Arianspace delays following the rocket malfunction).

The mystery of the Ku Telecom band TV (signals seen from Canada/USA) that have been received from about 50°W have now been solved. Various theories suggested a rogue and drifting Telecom 1A satellite, another Intelsat at 50°W but research has now proven that Intelsat 513 at 53°W does have Telecom band transponders together with Intelsat 515 (18°W) - 514 failed on launch. The two active birds have three Telecom transponders at 12.54, 12.63 and 12.71GHz all vertical. Later series 6 Intelsats do not carry Telecom band transponders.

UK company Starbird was very active on Eut. II F3 at 16°E with their UKI84 unit. With Serbia having their own bizarre Winter Olympics - having been banned from the official Norwegian version - an odd 'coals to Newcastle' circuit was witnessed night of February 16 with a 'CBS Sarajevo to London + Norway' news item. The item featured the former Olympic stadium in Sarajevo but now filled with UN military armour! This was another Telecom feed at 12.53GHz vertical via Eut. II F3 at 16°E. The Telecom band on this satellite is well worth checking out as it's been much more active in recent weeks

Far from our winter snow (4in here in South Hampshire) to our Thailand reader Alan Smith. A SWM Ku band LNB has been fitted onto his dual band C/Ku feed though the main problem is locating any Ku signal in his area, TV signals generally are C Band in the Far East. Weak signals have though been sighted though to originate from the new Thaicom 1 bird at 78°E. Signals seen at about 125-127°E recently look as though Alan's seen the first C Band manifestations from the APStar 1 satellite. Lillehammer too has been sighted with Intelsat 66°E 'lit up like a Christmas tree with

two feeds from NHK in Norway and one from Paris, all feeds in C Band'!

Still in the warm and Bindu Padaki, Bangalore, India reports that Doordarshan has again re-organised her satelliteborn TV services, from the five original channels now down to three main services. On Insat 2B 93°E we have the national terrestrial channel - DD1; Metro Entertainment channel - DD2; a music, documentaries and information channel - DD3. Regional languages in some 10 dialects are carried on 4170, 3905 and 3825MHz. (NB Alan's SWM Ku Band LNB is not a Short Wave Magazine offering, it's one made by Swedish Microwave!)

As ever a very busy period and the above is just a snapshot of life in the Clarke Belt!

Orbital News

RTL-TV is changing to Smartcrypt encryption (Schlumberger) - another cut and rotate system but requiring two cards, one with the access code and the other with the algorithm coding. Cost is estimated at £100 with a threeyear 'free' access to RTL-TV programmes.

Red Hot Television, the well known, though intermittently seen, English language porn channel has dropped plans for a 'Gay' segment, though at the time of writing the station is off the air once more. Rumours suggest that it may return end February this time beamed up from Zagreb.

Finally the 'Class' cattle auctions are still being carried on satellite from around the UK markets. The livestock auctions have been recently carried on Eutelsat II F3 at 16°E using PAL and unscrambled. The auctions seem to be aired at no fixed time, having been monitored both mornings and afternoons. Check out 10.986GHz horizontal with audio carried 7.02MHz.

Fig. 6: John Locker shot this pile of \$100 bills, this being part of the loot from a Russian hijack attempt that failed. Seen via Gorizont at 14°W out of Moscow.



Fig. 1: Many sports feeds were carried mid-February from the Winter Olympics, this via Telecom in SECAM. (Keith Marriott, Notts)



Fig. 2: Intelsat K 21°W carried a live Michael Jackson statement over his recent problems. (John Locker, Liverpool)



Fig. 3: And a Happy New Year to you too!



Fig. 4: Another news feed from Nato HQ concerning the Yugoslav problems.



Fig. 5: CNN often feeds back to Atlanta news material both live and edited packages, check out Intelsat K.



Bandscan

Europe

will start this month's Bandscan here in Britain where, since the beginning of February, the BBC has been using the popular Astra satellite to carry all five domestic national radio channels, Radios 1, 2, 3, 4 and the revamped Radio 5 Live (what a ridiculous name for a radio station - as one columnist wrote, it could hardly be Radio 5 Dead).

The classical music station Radio 3 has gone on to transponder 34, UK Living TV, in stereo on the audio sub-carriers at 7.74 and 7.92MHz, and Radio 1 has moved to this transponder where it is also in stereo on the audio sub-carriers at 7.38 and 7.56MHz. Radio 2 is available on satellite for the first time, but in mono, on transponder 23, UK Gold TV, with the audio at 7.74MHz. Radio 4 is also on UK Gold at 7.56MHz and Radio 5 Live is at 7.92MHz. BBC World Service continues on UK Gold at 7.38MHz.

Whether the availability of Radio 1 on satellite will stem the flow of listeners away from the station following the shake up of schedules in the autumn is debatable. Maybe people on the Spanish Costas will be included in the audience figures in future.

With the release of the f.m. band between 104 and 108MHz to broadcasting in 1996, the UK's Radio Authority is now advertising for applicants to run three national commercial stations. It is likely that Richard Branson will want to try and secure one of the channels to move Virgin 1215 AM to the higher quality f.m. band and increase the station's audience share. Satellite owners can find the Virgin radio station on the Sky News TV channel on Astra and the audio sub-carriers at 7.38 and 7.56MHz.

Digital Audio Broadcasting - or DAB - is likely to go in to service in a number of European countries next summer including Britain, France, the Netherlands and parts of Scandinavia. Already receiver manufacturers are being wooed by broadcasters to ensure that sets are available, at least for cars initially, when services go live. I'll bring you news of developments in this exciting area as they occur.

The BBC World Service is currently going through a period of reorganisation on so-called regional lines. It seems that the BBC has divided the world into six separate regions, and will be tailoring programmes and schedules specifically for those areas. Will this mean the end of a global World Service broadcasting in English when you knew that wherever you happened to be on the planet, Dave Lee Travis would pop out from your radio set with *A Jolly Good Show* each Saturday at 0815UTC?

The European Scene

Over The Channel in France, Radio France International is working on plans to develop a separate French service for Europe, during the peak evening listening hours. This will be on the air for up to five hours every day, in addition to the 24 hour-aday French channel beamed worldwide.

Radio Netherlands is another station affected, or about to be affected, by a major reorganisation. It has been rumoured - although I have to say that I have been unable to get reliable confirmation - that even the English service has been under threat. A report on the station's future has been prepared and new senior management are working out the best way to take the broadcaster through into the next century. There is likely to be more emphasis on both Europe and the parts of developing world that have the largest audiences at present. Full details will be known during the Spring, details that you will find covered extensively in the pages of Short Wave Magazine. In the meantime, tune in to the Hilversum based station in English at 1130UTC each day on the relatively reliable 49m band channel of 5.955MHz.

Radio Vlaanderen International in Brussels is now on Astra. You can tune in to the FilmNet TV on Astra 1C at 10.92075GHz and the audio sub-carrier at 7.38MHz.

Unheard since late last summer has been Estonian Radio. In early February, though, the station appeared back on its old channel of 5.925MHz, with English at 2000UTC for half an hour, followed by Finnish and Swedish. There is also a half hour broadcast at 1600 UTC in Finnish, German and English.

Fellow Baltic state Lithuania seems to have settled, for the time being at least, on a schedule that includes English to Europe at 2000 on 9.71MHz, as well as 9.40MHz in lower side band, and 2230 on 9.71MHz. On Sunday and Monday, listeners in North America can tune to 7.15MHz at 0000 for a half-hour programme but Tuesday to Saturday there is just a five minute English news bulletin at this time, followed by 25 minutes of Lithuanian. The 7MHz transmission is beamed

New Services

from a site in Russia.

A new broadcaster in central Europe started transmissions over the Italian Radio Relay Service, IRRS, based in Milan. Short Wave Radio Switzerland will have two hour-long programmes each month at 1300UTC on the second and fourth Saturday on the regular IRRS frequency of 7.125MHz. The Swiss station is a project of a group of enthusiastic DXers who got together last year to found a nonprofit making association. The programmes appear to be of the type more usually heard on the 48m 'pirate' band on Sunday mornings, with the Voice of Basel one of the identifications being used.

It seems that by hiring time on IRRS, the Swiss DXers are circumventing the usual restrictions placed on small groups who want access to the airwaves. The owners of IRRS, Milan based Nexus- IBA, say they, "do not endorse the principle or right of free-radio producers to air via unregulated, unlicensed media, but intends to offer IRRS as a legal media and an excellent arena to be heard and judged for the value of their productions". In other words, I suppose, they don't really care. I wonder what other organisations whose programmes are aired on IRRS, including the United Nations, feel?

Radio Free Europe has started broadcasting a Balkan service in Serbo-Croatian to the former Yugoslavia. This is in addition to the service provided to the region by the Voice of America. The new programme stream began at the end of January, and eight staff, all veteran journalists from Serbia, Croatia and Bosnia, are putting together two hours of broadcasts every day. Tune in at 1800 and



A Radio Netherlands outside broadcast van on location; but will it be needed in the future?

2200 on 5.985, 7.115, 7.145, 9.695, 11.815 and 15.37MHz. RFE's new Balkan service is budgeted to cost US\$1.2 million each year, out of a current total budget for both RFE and Radio Liberty of US\$208 million. That will fall to an estimated \$75 million by October next year.

At the beginning of the year, a new station was formed in Germany - DeutschlandRadio. It was formed from three existing stations: DS-Kultur, a former East German station, RIAS Berlin (Radio in the American Sector) and part of Deutschlandfunk's operations. DLF now calls itself the news station of DeutschlandRadio. You can tune to the new station on the short wave frequency of 6.005MHz or on long wave on 177kHz.

Vatican Radio is moving to new delivery methods, concentrating resources on satellite delivery while closing down medium wave outlets. The transmitters in the Vatican City on 527 and 1611kHz have been dismantled, although it is thought that 1611kHz will be used in the future when a new transmitter and antenna are installed at the Santa Maria di Galeria transmitting site. The transmitter will beam towards the Balkans and the Middle East.

That is all I have room for this quarter. Do drop me a line if you learn anything interesting about the European broadcast scene, or want me to investigate something. All letters gratefully received at the *SWM* Editorial Offices in Broadstone. Until the July edition, good listening!

(IV Kound-up

y the time you read this, we should be seeing the first signs of the 1994 Sporadic-E season, a period when Band I (45 to 68MHz) is an attractive area for both the new and experienced DXer

Briefly, a Sporadic-E opening, caused by sudden changes in the 'E' region of the ionosphere, may last a few minutes or several hours. Such an event can deflect radio and television signals, between about 20 and 200MHz, over 1600km. This means that under extreme conditions, extraordinary DXing is possible in the 28, 50, 70 and 144MHz amateur bands, the broadcast bands between 68 and 106MHz and most television channels in Bands Land III

The most vulnerable frequencies to be affected, by even a mild disturbance, are around 50MHz where signals from Russia to Scandinavia are 'bounced' into most parts of the UK. For example, 625-line television transmitters in Czechoslovakia, Hungary and Russia use Chs. R1 and R2, Fig. 1, and such countries as Norway, Portugal and Spain are among those using Chs. E2, E3 and E4. This alone shows that Band I can be a TVDXer's heaven, especially during the peak months of June and July when 12 and 18 hour openings are possible. The upper and lower frequencies shown in Fig. 1 are for the vision and sound channels respectively. Signals at the beginning and shortly before the end of an opening are often subject to deep and sharp fading and this means from just above the receiver noise to ear-blasting.

If a disturbance creates a northerly path, with a modest dipole antenna you can expect to receive pictures from a variety of Norwegian regionals, identified on their testcards, on all the 'E' channels and possibly Iceland on 'E4'. If a change of path-direction occurs, pictures on the 'R' channels are seen. The fun

comes when the signals mix together and you may only catch a glimpse of a station's identity. That's when it helps to have a copy of the latest edition of World Radio TV Handbook by Billboard and Edition 3 of Guide To World-Wide Television Test Cards by Keith Hamer and Garry Smith, near to hand. Both titles are available from the Short Wave Magazine Book Service.

Identity

Experienced DXers like Bob Brooks (Great Sutton), George Garden (Edinburgh) and Simon Hamer (New Radnor) usually watch for 'local' adverts, logos above, or to one side of, news and weather captions and test-cards that usually carry some form of identity at the top such as ARD (Germany), BRT (Belgium), DR (Denmark) Canal+ (France), JRT (Yugoslavia), NED-1 (Holland), RAI (Italy), RTP (Portugal), RUV (Iceland), TVE (Spain), TVP (Poland), TVR (Romania) and YLE Finland.

Vision Pulses

Obviously, it's not practical to watch a screen full of receiver noise for long periods. However, there is another way that permits you to do other things while waiting for a Sporadic-E to develop. If you have a scanner, or a communications receiver, that covers the 50MHz region then set it to 48.25MHz and/or 49.75MHz and leave it running with the 'hiss' of the receiver noise just audible. At the first hint of a disturbance, random bursts of television synchronising pulses (a fluctuating 'buzzing') should be heard. When these get stronger and more prolonged, switch on the TV and see what's about

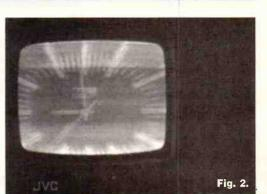
During the 1978 'season', my sync-pulse monitor (a Hallicrafters 'S36'), had been emitting background

noise, on Ch. R1, for most of the day, then suddenly, just before 1900BST, the room was filled with a deafening 'buzz' of sync. On went the TV and there was a clock Fig. 2, on the screen with CCCP behind the upper centre of the hands. It was showing 2059, three hours ahead of GMT. This was

followed at 2100 with their news-caption, Fig. 3, from the (then) USSR (now CIS). The event lasted for about 30 minutes, during which time I watched the bulk of their news. The pictures were rock solid because it was the only path open and no other stations using Ch. R1 appeared. Don't forget to set your scanner, or communications receiver. to one of the sound channels. For instance, it's possible to watch a programme on say Ch. E2 (48.25MHz) and hear the sound on another set tuned to 53.75MHz.

Satellite TV

In January, John Scott (Glasgow) received test-cards from Germany and Poland Fig. 4 and a weather report from the Middle East Broadcasting Centre (MBC), Fig. 5, via satellite. In Holland, Peter de Jona (Leiden) produced photographs from his archives of a German test-card, Fig. 6 and a programme caption from Turkey, Fig. 7, that he received, via Eutelsat II, F1 and F4 respectively, around the 21 December 1992. Peter tells me that 'Yerli Dizi' on Fig. 7 means 'Local Series'





Weather

"Very wet and stormy winter," wrote Simon Hamer early in February. How right you are Simon, in addition to the heavy rain falls toward the end of 1993, I recorded a further 6.33in of rain in January with more than 0.5in falling on days 2, 4-6, 10, 12 & 15 with lesser amounts on the 3rd, 9th, 11th, 13th, 19th, 23rd, 24th & 26-29th. However, this lot is only 0.73in up on the same period in 1993. Early morning frosts were seen on days 1, 8 & 18, light snow fell on the 6th & 17th and my relative humidity dial was over 80% on days 10, 12 & 22-24 The variations in atmospheric

Fíg. 4.

Fig. 5.



ig. 1.							
48.25	49.75	49.75	53.75	55.25	59.25	62.25	62.25
Ch.E2	Ch. E2a	Ch. R1	Ch. 1a	Ch. E3	Ch. R2	Ch. E4	Ch.I b
Belgium Germany Norway Portugal Spain Sweden Switzerland	Austria	Czech Hungary Poland Russia	Italy	Belgium Denmark Finland Germany Greece Iceland Norway Portugal Spain Sweden Switzerland	Czech Hungary Poland Romania Russia	Austria Denmark Finland Germany Iceland Nederland Norway Spain Sweden Switzerland Yugoslavia	Italy
53.75	55.25	56.25	59.25	60.75	65.75	67.75	67.75

DXTV continued

pressure from December 26 to January 25, shown in **Fig. 13**, were taken at noon and midnight from my own barograph.

Tropospheric

"What an obstinate start to the New Year," remarked Simon Hamer with his January log. The only stations that he found 'viewable' were Germany's MDR-1 on Ch. E6 in the v.h.f. Band III and a few in the u.h.f. band from Belgium, Denmark (TV2), Eire (RTE), France, Germany (ZDF) and Holland. Simon pointed out in his letter that DXTV is a hobby and requires patience.

SSTV

Referring to the slow-scan television spot 14.230MHz, **John Scott** (Glasgow) told me that, "the European stations come on mostly at regular times and again give many hours of enjoyable receiving". In January, John received captions from England, Finland **Fig. 8**, Germany **Fig. 9**, Spain, Sweden, Fig.10 showing the operator with his gear and one similar from a station in Switzerland.

"The advances in the computer related equipment is moving at a fast rate, regarding even the SSTV side of things, now I have found that colour pictures can be viewed using the computer and an audio interface," said John. He recently changed his computer base-unit to an Intertan DT-






Fig. 9.



Fig. 10.



Fig. 11.



286. He has a new Trident 1Mb RAM, 256 colours, graphics card via which he now displays full colour, high resolution, slow-scan pictures.

Photo CD


Last month I raised the subject of keeping DXTV photographs on a compact disc. These, like any other 35mm negative that is processed this way, can be reproduced, via a Kodak Photo CD player, on your TV screen or via a compatible CD-ROM drive fitted to your computer. The Panasonic 562 unit fitted in the 'spare' 5.25in drive bay on my Packard Bell can be seen in **Fig. 11**. The CD tray is motorised and opens by a touch of the 'eject' button, seen on the right of the unit in **Fig. 11**. After the disc is laid in the tray another touch on the front of the tray and the motor takes it back in.

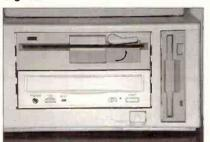
I agree with John, computer related equipment is moving at a very fast rate, you only have to look at any of the multitude of computer magazines to see that this is true. Most have a free 3.5in disc of software attached to the cover and, at present, *PC Home*, has a CD-ROM issue. No doubt, others will follow. One of their CDs is shown on my open drive-tray in **Fig. 12**.

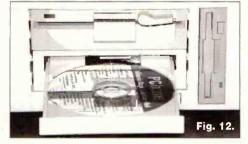
Kodak Leaflets

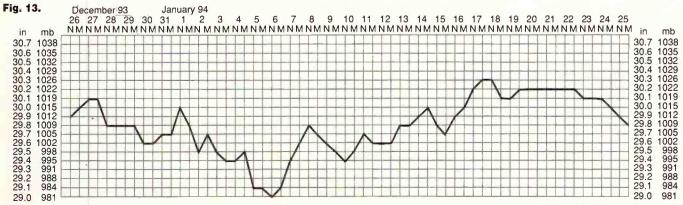
I obtained two Kodak leaflets, both called Your Photos On TV. One, A4 size, describes their three players, PCD 265, 865 and 5865 and the other, much smaller, explains the procedure, in simple terms, to transfer your negatives to Photo CD. "The resolution available with Kodak Photo CD technology far exceeds the capabilities of current TVs, so the picture will only get better as televisions continue to improve," says Kodak.

I saw one of their PCDs working through a TV and the pictures and the cropping, turning and zooming facilities on the player were very impressive. Obviously there is much more on this subject so, before you purchase either the computer or direct-to-TV system, talk to a good computer and/or Kodak dealer and do let me know how you get on.












WINTER 1993/94 CATALOG



The new enlarged **Catalogue is out now!**

- > New direct phone lines for prompt service
- ▶ 16 more pages
- £££'s worth of discount vouchers
- ➤ 100's new products
- ▶ 240 pages, 26 sections, over 4000 products
- > New section of entertainment and accessories including disco equipment, audio mixers, car amplifiers, crossovers, speakers and boosters
- Complete range of Velleman kits now stocked
- The latest scanning receivers and accessories
- New Ni-cad batteries and chargers
- > New range of telephone equipment and accessories
- Published December 1993
- > Available from most large newsagents or direct from Cirkit
- > Send for your copy today!





SSB Utility Listening HF Sideband

ollowing my appeal for more letters and logs, I am pleased to say that I have been snowed under with correspondence. Thank you to everyone who wrote. Your questions will be answered over the next few issues. I hope that I can count on your letters in the coming months. Your logs have also allowed me to continue with the Traffic Log.

ATC

٠

The Air Training Corps (ATC) is a national voluntary organisation aimed at encouraging a practical interest in aviation, adventure and sport. The UK is divided into Regions, each of which is responsible for a number of Wings. Each Wing covers a number of Counties, and are responsible for the ATC Squadrons and ATC Flights within those counties. There are nearly 1000 ATC Squadrons, and about 100 Flights. ATC cadets can take part in a vast selection of activities, including radio. Many ATC units have converted p.m.r. equipment used for v.h.f., but a number have the ability to use h.f. s.s.b. equipment. The radios are use to train cadets in radio-procedure, and they are also used for communication with other ATC units. The best time to hear these stations is during weekday evenings after 7pm or at weekends.

A number of frequencies have been identified, as a result of patient monitoring. Each frequency is assigned a channel number, which comprises a letter/ number combination.

A1	4.610MHz	B1	4.925MHz
A2	5.770MHz	B3	3.236MHz
A4	7.740MHz	B4	7.740MHz
A5	7.450MHz	B6	3.715MHz
A6	3.678MHz	B7	3.615MHz
A7	3.615MHz		
		C1	5.245MHz
		C2	5.770MHz
		C4	5.795MHz
		C6	3.752MHz

Callsigns used by the ATC are all five characters long and start with 'M', and consist of three letters followed by two numbers. As an example, the callsign 'MRV92' was used at the 1992 Royal Tournament in London, but other callsigns have been heard in the 'MSL..' and 'MVX..' ranges. Finding out exactly which ATC unit uses which callsign is almost impossible, I do not know of any publicly available listing of callsigns - but maybe somebody can help?

There is a similar organisation based upon the Royal Navy, known as the Sea Cadet Corps (SCC). I have been told that they also make use of

h.f. s.s.b., but I have been unable to find any of their frequencies - does anyone know of any?

Your Letters

Phillip Murphy from Eire listens regularly to the African ATC frequencies, including Algiers on 8.894MHz and Brazzaville on 8.903MHz. He says that the controllers and aircraft pass position reports as 'sectors', not geographical coordinates; he wants to know if there is any way of finding where each 'sector' is located. Unfortunately, Phillip did not list any of the 'sectors' in his letter, but I believe that the 'sectors' are actually VOR, DME or NDB reporting points, just like those in the UK and the rest of Europe. The only suggestion that I have for finding out exactly where these are located is to try to get hold of some old aircraft navigation charts for the area concerned. These may be available from British Airways; the 'Airband' column mentions the

address quite often, so check your back issues

Roderick McKenzie from Anglia mentions the usual 'mystery' station that many people still manage to mis-identify. This concerns the female voice on 6.745MHz that reads coded messages, and the unconfirmed HM Customs & Excise frequency of 6.746MHz. The two are not connected. The female voice is almost certainly associated with MOSSAD (the Israeli secret service), it has been 'd.f.ed' to Israel, while the slightly higher frequency has been regularly reported (but never confirmed) as the UK C&E. On the subject of the MOSSAD frequency, it operates at 45 minutes past each hour during the day; each transmission lasts for five minutes, and usually consists of the sequence 'C...I...O' or V...L...B' continually repeated. The number that follows the letters is thought to signify whether the 'message' is a real message or a dummy message.

that he heard on 11.176MHz. 'Barrel 25' was heard receiving weather details for 'L.I.R.P', and wants to know some more about what he heard. Well Lee, what you heard was a small part of a standard arrival message passed by a USAF aircraft: similar transmissions occur hundreds of times each day, mainly by military aircraft. The first part is where the aircraft talks with its destination airfield, and advises them of their arrival time and cargo or passenger load. The second part is where the aircraft talks with a Meteorological Office ('Metro') to find out the weather at their destination; for this, the Met Office need to know the destination and time; the time is always given as a Zulu time (UTC), and the destination is given as a four-letter code. A full list of these four-letter airfield codes can be found in the Klingenfuss Air & Meteo Codes Manual. In the example mentioned above, 'LIRP' is the airport at Pisa in Italy.

Lee Williams asks about a flight

Traffic LOQ (frequency in MHz, all u.s.b. unless indicated)

- 1.906 Marseilles Radio calling ship Lago IV.
- Douglas Lifeboat talking to Liverpool Coast guard, with the lifeboat passing their ETA for Douglas Harbour. Liverpool Coast guard referred to this as a 'new' frequency. 2.596
- 2,700 Cyprus Radio long-distance maritime service. Transmitting on 2.700MHz and listening on 2.182 & 4.079MHz.
- 2.702 GT working Coastal Control. GT said they were c/s GBBE -which is HMS Edinburgh (D97).
 - 4.645 VOLMET broadcast by TALLINN INFORMATION in English, at 0820Z.
 - Possible UN Yugoslavia blockade traffic. American stations 6HM, T0E, 7YL, R3D & 2BE, British stations MS, 4UC, W5H & E3Y, and Spanish/Italian stations Y6A & 8IY. Aircraft mentioned were 1VG, Talon 410 & Talon 711. 4.713
 - 4.739 RAF Neatishead ADRU working stations 4IV, 4DF & FOM, passing coded messages. RN Culdrose Ops calling Navy 803 (750 Sqdn Jetstream a/c). Culdrose reported that a dead bird was found on the runway after their take-off, and '803 should 'proceed with caution'. 4.775
 - 4.775 Fishery Protection vessel GUYY/HMS Orkney (P299) requesting a radio-check with RN Culdrose, but got no reply
 - Cape Radio working DoD Cape, Cape Osborne, King 01/02/03, USS McInerney (FFG-8) and CGC Legare (WMEC-912) preparing for the launch of Space Shuttle mission STS-61 in early December. The launch was delayed for 24 hours due to 5.180 bad weather.

24 hours later: DoD Cape talking to King 01 about imminent Space Shuttle launch. Cape asked '01 "in the event of a catastrophic breakdown of the vehicle, which direction do you intend to flee towards?", '01 said they would head 180 degrees. Just to prove that you can hear 'NASA' stuff' on h.f.

- 'Gulf Air' flight ops talking to an unidentified aircraft. 5.538
- An Air New Zealand flight working Portishead, with a phone patch to their company ops in Auckland. The aircraft was one hour out of Gatwick, going to Los Angeles, and reported trouble with three engines. The aircraft, a Boeing 747, returned 5.610 to Gatwick
- Air Force 1 working Shanwick, returning to the USA after visiting Europe. Position 49°N 15°W at 18.57 at FL 280, 48°N 20°W at 19.22 and 46°N 30°W next; Selcal check on AE-MP. 5.616
- Stavanger RCC calling Edinburgh RCC to wish them a 'happy new year'. 5.680
- 6.730 Broadway 20 working S1M. A new frequency for 'Grove Control', or have they moved from 6.719?
 - 6.749 German Air Force 6DI requesting weather for EDCG (Eggebek, N. Germany).
 - 8.171 RAFAIR 11M3 calling Portishead for a phone-patch. No reply from Portishead
 - HMS Sheffield with several crew phone-patches via BT Portishead. 8.240 is the 'ship' frequency, and is paired with the 'shore' frequency of 8.764MHz. 8.240
 - Norddeich Radio with traffic lists in English and German. 8.768
 - A LAN-Chile Beeing 707 on the ground at Seville with a phone-patch to Santiago, Chile via Stockholm, complaining about the delay in off-loading their cargo. 8.930
- 8.964 SAM 26000 working US State Dept. via Lajes GHFS. Not a 'Mystic Star' channel, just a discreet frequency used by Lajes. MacDill and Offutt GHFS's making 'all frequency calls' for "Ace 01". "Ace 01" was the delivery flight of the first of the USAF's new B-2A bomber from California to Missouri. 11.176
 - 11.397
 - 13.089
 - Sydney VOLMET reporting heavy smoke and flames during the bush-fires in early January. WOM/Miami Radio from Fort Lauderdale, Florida with weather forecast and navigation warnings for the Caribbean Italian radio ham IKOYGL well out of band! Probably thought he was on 14.291. 13.291
 - 19.800 (I.s.b.) 'Amiri 3' calling A7A211, reporting departure from Heathrow at 1405Z, estimating Doha, Qatar at 2025Z
 - 23.035 AlrForce 1, SAM 28000 and various other SAM aircraft, en-route from Moscow to Geneva.



BIRMINGHAM: (JUST OFF M5 MOTORWAY JUNCTION 2) - GORDON & JOHN - International House, 963 Wolverhampton Rd. Oldbury, West Midlands B69 4RJ. Tel: 021 552 0073 Fax: 021 552 0051. LONDON: PAUL - 11 Watford Way, Hendon, London NW4 3JL. Tel: 081 202 0073 Fax: 081 202 8873. HERNE BAY: - CHRIS - Unit 8, Herne Bay West Industrial Estate, Sea Street, Herne Bay, Kent CT6 8LD. Tel: 0227 741555 Fax: 0227 741742. OPENING TIMES: Tuesday to Friday: 09:00-17:00 & Saturday: 09:00-16:00. N.B. Herne Bay Store closes for lunch 1-2pm.

Amateur Bands Round-up

This time we start by trying to resolve the confusion in some readers' minds as to the relationship between an attenuator and an antenna tuning unit.

Any a.t.u. is essentially in the form of a tuned circuit, to transform whatever odd impedance the station antenna might offer it, into 50Ω pure resistive. In listening terms, to squeeze that bit of wire dry of signals! The tuned circuit aspect has the effect of reducing to some extent the amplitude of off-frequency signals the antenna picks up but which upset our operation. In a practical case a good a.t.u. will make hearable signals that previously were too weak to overcome the receiver's inherent noise

In a perfect receiver we wouldn't need an attenuator. Alas no receiver is immune to the effects of big signals spaced more or less away from the weaker one we want. Both the a.t.u. and the input to the receiver are low-Q circuits, simply because they have our 50Ω to damp them. Hence they are very broadband. Now, imagine a very big signal, several kilohertz away from ours, and big enough to drive the first mixer (usually) out of its normal operating conditions. The mixer is now totally non-linear, so every signal on the mixer input beats with every other signal; the result is noise as well as signals. The signal we wish to hear has been swamped by the noise arising.

Now our attenuator (or even r.f. gain control) comes into play. An attenuator is essentially not frequency conscious; a 20dB attenuator between the antenna terminals knocks everything down by 20dB. Hence if we gradually increase the attenuation we will eventually reduce the biggest unwanted signal to the point where it stops causing overload. Suddenly, the overload noise vanishes, and signals can be heard.

It's a compromise; obviously if your man is say 10dB above the noise of the receiver in the absence of overload, and you need 20dB to stop the mixer overload, hard luck, you've lost him anyway! On the other hand, lots of others will have poked up out of the noise, so on balance you win.

In an ideal world, we would have a perfect receiver of zero noise and immune to overload, coupled to a perfect antenna which would only respond to whatever signal you want to hear. With a practical receiver and practical antenna, both a.t.u. and attenuator are needed in order to get the best from the receiver.

It follows that, given only that the receiver is not out of kilter, to put a pre-amplifier between a.t.u and receiver can only reduce the ability of

the receiver to resist mixer overload, by exactly the gain of the pre-amp. If the receiver is out of kilter - mend it. End of sermon!

Letters

Welcome back Philip Ford, from Gloucester after an eight-year lay-off. In those distant days Philip used to chase the prefixes, and he has gone back to the sport again. However, he obviously has a copy of the old HPX Rules, as he asks about what to count, say, SV/P/WY3Y. When the rules were drawn up, such a call would have been WY3Y/SV/P, but the fashion has changed and many such calls now have the 'suffix' tacked on the front. The station is still WY3Y operating portable in Greece. The modern way is probably best insofar as you know straight away where the station is located. Philip doesn't say what he has up in the air, but he still sticks to his old FR101 receiver.

A first letter comes in from F. Lennon of Hyde, Cheshire, who has a Lowe HF150 coupled either to a G5RV in the loft or about ten metres of wire outside but lower than the G5RV. Behind the receiver there is a Datong filter. On Top Band, one evening, around 2100, he noted ON and OZ, while on 3.5MHz we see KO1P and W2HCR as early as around 2200, UTC of course. plus C3ILU, for Andorra, VO1PG, EA9KQ, 9K2MUP, KO4KS, 5B4OBA, N8ATQ, K1JJ, VO1MZ, and W0LVI in New Hampshire. Up to 7MHz where HV3SJ was logged, and on to 14MHz one morning for ZL3ZZZ, and VK7AZ in Hobart. 18MHz saw KO4AI and WORQW while 21MHz yielded VP2EY and W5QWP. Finally, a lunchtime spin round 28MHz gave ZC4ML and WP4WJJ for Puerto Rico, plus f.m. from 9H4AC and EA8/DJ3OS, both by slope-detection.

What, you may ask, the blazes is slope detection? Well now, if your i.f. has a suitable characteristic, a narrow-band f.m. signal, such as we amateurs use, can be resolved in the receiver's a.m. mode by careful tuning. The receiver i.f. has turned the f.m. into a.m. Obviously, not all receivers are equally good at this, nor all f.m. signals right for a particular receiver; but the recovered audio is usually good enough on a clear channel. Back in the old days of 405line Band 1 TV, narrow-band f.m. was a possible way to use 'phone in TV hours; the amount of deviation used would be adjusted when the guy at the other end told you what receiver he had - so much for an HRO, so much for an AR88D and so on

Logging Program

Matt Spencer of Redhill, it will be recalled, asked about this one, and here comes at least one answer. Keith Goodchild, who lives in the Tring area, mentions that he got an 'AM191 SWL LOG' program from Venus Electronics Shareware. Keith says he finds this program easy to work and easy to run.

Next we have Mark Borthwick from Hawick in the Scottish Borders. Mark says he now has a Trio R-1000, with which he heard, on 21MHz W1-2-3-4-5-9, YV5ENI, 7X2WAK, PY2HY, PT7YS, Z22JE, TI2CC, EC6QY, 5N7WFU, ZS6AMX, A43YY, ZB2JO, 7X2VZK, SV1BRL/P8, on IOTA EU 52, and a Portuguese special in CQ7GBI. on 18MHz W1 and W4, plus WB2CWO/MM in the Mediterranean, VO1NE VO1IA, and VO1XC, VE3YJ, 9X5DX, 4Z5DG, OD5ZZ, CO2QQ, 7Z2AB and VK6APH. Down on Twenty, Mark noted WZ1Y, K3KED, KQ4NW, WB4WUK, K9PPY, VY2RO, 4X6ES, CU2YA, and EA6ABM. At 7MHz the score was CX2TL, LU1FCJ, 9K2MU, and FM5FE, leaving us to note eightymetre catches by way of KC1PY, AK1N, WB1J, WB2EBS, W3KDD, W3MFW, N3BQW, WB4DBB, KD9EEV, W8TJQ, W8MMC, VE1PZ, VE2ZV, VE2HQ, VE3YJ, EA6WX, SV8CS, and JA6XMM.

Another new reporter is Steven Sawyer from Ashington in Northum-berland, who has built an MFJ8 100 kit receiver up and hooked it to a random wire antenna. On 3.5MHz he logged T94ON K4PJD, PA0VRN, T93M, HB9VW, and F5QM, while on 7MHz there were a string of Fs plus ER2OZ and GU2FRO. On 14MHz the receiver had to cope with LA1CI working G4VYX a few doors away, 9A1KDE, ZA1B, PA3CJQ, 4N7DW, ES2WX, LZ1KOZ, 5B4ES for a school club station, and F5JOE/ER1WW. For 21MHz there were TA1BY, W1JI, and LZ2RS. Finally, some specials and club stations: GB2HVS for Hartlepool Venture Scouts, and GB4CST for Oxford Scouts. GB0TOV was the Astronomy station Carhouse, and GB2SEG was the Scottish Expedition Group on the Isle of Mull. GB8SR was for 25 years of Solihull RS, and GXOWRS for William Roberts School, while GX4SKE was for a King Edward's School.

There is always a bumper list from Gerald Bramwell of Swinton; not only is he keen enough to put the hours in, but he listens also on c.w. and RTTY. On Top Band c.w. W4MYA was logged, along with sideband from HH7PV, VE1ZZ, K1PE, and RA9FMA. 3.5MHz yielded the r.t.t.y ofUZ9LWA and UX0KC, but c.w. was not used. Sideband showed W1-3-4-0, VE1-2-9, 9V1XQ, 9M2DM, EA8BYR, TL8MS, JH7SMJ, EY8MM, ZL4AB, VOs, WB3KBZ/VP9, UA0APA, 5N0MVE, 9K2MU, 5B4ADA, 5T5JC, EA8LS, D2SA, V85PB, EA9PY, SU2MT, VK5MS, TI4CF, HH7PV, TU5DX, TA2BK, 9M8DB,CN8HR, and UN7JHI. For 7MHz we see RTTY from EROQ and UR0HQ, plus an assortment of sideband, mainly S America and W Africa. On 14MHz the pile is enormous, so we must prune Téletype from 14 stations, mainly N American plus A22MN, and phone from worldwide, though we must express a doubt as to YI1EYT. On 18MHz c.w. comes back into play for K3PV, K8WSF, K5ESW, plus sideband from UX0ZZ, UX0FF, PJ8AD, 4X6DK, VE3SGU, EA8AMT, V47N, EA9JL, ZF1CQ, AP2JZB, 7X2BK, 7X2DG, EA8BYR, and shoals of N Americans. The story repeats on 21MHz though here the Teletype is much more prominent in the list, with 35 stations over N and S America, Africa and Asia, while on sideband CN8US, VP9KK, several ZSs, UX0ZZ, UX0FF, HZ1AB, 5N0MVE, ET3YU, and the usual N Americans. W1PXA came up on 24MHz c.w., and telephony from Ws, 9X5DX, ZD8M, YV5CMI, 4X1MO, V47N, 9G1SD, KP2AD, HT1T, V51P, TA2ZA, TA2PO, PYOFF, CT3FT and a shoal of W/VEs. There was even time to find pay-dirt on 28MHz s.s.b., where EA8AB and WP4LWN were noted.

IOTA Contest

The 24 hours, noon UTC to noon, July 30-31, are slated for the IOTA Contest. There is an s.w.l. section. Separate logs for each band, marked date, time, call of station heard, RST/serial number/IOTA reference sent, call of station being worked, multiplier claimed and QSO points claimed. Under 'callsign being worked' there must be at least two other callsigns before a call re-appears. Add the usual summary sheet and signed declaration. IOTA means 'Islands On the Air', so stations in places having an OTA reference will use that (mainland G/GW/GM is EU005, mainland GI/EI is EU015), while others will send a serial number. Each hearing of an IOTA island counts 15 points, others five points, own country or IOTA reference two points. The multiplier is the total of different IOTA references for each band on c.w., plus the same for sideband, so the total score is QSO points times multiplier points for each band added together. Entries, and check logs, to S. Knowles, G3UFY, 77Bensham Manor Road, Thornton Heath, Surrey CR7 7AF, postmarked before August 26.

Alan Gardner, PO Box 1000, Eastleigh, Hants SO5 5HB

Scanning

A s I first mentioned in the January column, AOR have been very busy finalising the design of their new hand-held. When I first mentioned the model I had only a few snippets of information regarding the features likely to be included in the final production version.

Well, by the time this issue of SWM hits the news-stands the new AR-8000 should have made its public debut at the Picketts Lock Amateur Radio Show in London. Just one look at the receiver specification is enough to tell me that AOR have come up with a winner. As well as features such as the 100kHz to 2GHz frequency coverage I previously mentioned, there are a whole host of other innovations that I'm sure will be appreciated by experienced users as well as those new to the hobby. Because of this AOR have designed the receiver to have two operating modes that they have termed 'Expert' or 'Newuser'

The 'Newuser' function restricts the number of ways in which the receiver can be programmed in order to simplify operation for less experienced operators. Once the basics have been learnt the 'Expert' mode can be enabled to permit access to the whole range of commands. It is hoped that this will help owners to work their way through all the features without becoming too bewildered by the choice of options available to them.

Alphanumeric Display

The most noticeable feature of the new model is the large alphanumeric dot matrix display. This indicates the status of the twin v.f.o.s that can be configured as primary and secondary receive frequencies as well as other information relating to operation such as mode and signal strength. In addition, comments can be added to memory contents if the unit has been programmed externally (more on this later). The memory and search groups are arranged in 20 banks of 50 giving 1000 channels that can be whisked through at speeds of up to 30 steps per second. Various modes can be selected including delay; audio; free; signal level or manual search/scan. Auto memory store during a search is also available to help you find those elusive signals as well as a novel 'Bandscope' function that produces a simple spectrum type display of band occupancy on the l.c.d. screen.

Serial Data Port

Memory information is stored in EEPROM, which should mean that the contents will remain intact even if the batteries are left discharged for a long period. Additionally, the ability to add password protection will also help to prevent anyone else

to prevent anyone else from examining or changing them.

If you want to exchange information with another AR-8000 owner, you can connect them together and 'clone' the contents from one to the other. This also offers the facility for computer control, although a small interface is required if you want to use your PC's RS232 comms port to upload and download memory contents.

The receiver comes supplied with NiCad batteries and a mains charger as well as a wideband helical whip antenna. This is required on most frequencies but an additional internal ferrite rod antenna gives exceptional performance on the long and medium wavebands. Short wave reception of s.s.b. amateur and utility stations is also enhanced by the inclusion of a good quality 2.4kHz i.f. filter and the availability of 50Hz tuning steps.

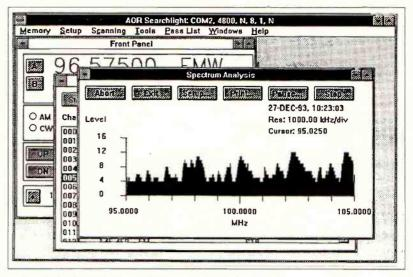
By now you must be thinking Great but how much does it cost? Well AOR are aiming to beat the price of their main competitors, so if you are thinking of buying a new model why not ask AOR for more information.

Shine A Light

Whilst we are on the subject of AOR products if you own an AR-3000 and run Windows on your PC then a new software package should be of interest to you. Called 'AOR Searchlight' the new

Called 'AOR Searchlight' the new program has been written by Simon Collings and is a logical development of 'AORSC' that was also produced by him. The software takes advantage of the Graphical User Interface provided by Windows and allows you to display several different screens at any time, as well as the ability to export data to other programmes by use of the clipboard facility.

The main purpose of the program is to enable the operator to receive, identify and log radio transmissions and to simplify the management of stored information and frequencies. You can create an unlimited number



Example of an AOR Searchlight screen display.

of disk based memory banks each of which can contain up to 400 individual frequencies. These can be up or downloaded to the receiver and moved around within the programme.

I found one of the best parts of the program to be the programmable search function. This permits unattended operation of the receiver and PC and saves literally hours of monitoring for new signals without having to remain within earshot of the radio. You simply set the software running and upon your return it has neatly logged all the signals detected within the search band and sorted them into order for you to examine at your leisure.

Digital Storage

But the best bit is yet to come. If you have a sound card fitted in your PC you are in for a real treat - the program can digitally record any signals detected during the search period. This really speeds up the process of identifying signals. As an example, I left the software running for a day whilst I was at work, when I checked the log in the evening I was able to identify the use of 150 different frequencies by playing back short snatches of speech stored during the day. It also allowed me to sort out which signals were genuine and not just bursts of noise or interference. I would estimate that prior to using the software such an exercise would probably have taken me several months to complete as I would have to use a cassette recorder to monitor just one frequency at a time

Once you have identified active channels you can also use the single frequency watch facility to produce occupancy statistics or alternatively use the spectrum analysis function to spot other active frequencies on adjacent channels. I had great fun using the software and found the Windows format made operation much more user friendly than the previous 'AORSC' package. The only slight disadvantage is that you need a fairly powerful PC to run the software. The minimum requirement is a 25MHz 386 machine with at least 4Mb of memory, a mouse, a free serial port, Windows 3.1 software and 2Mb of empty hard disk space.

If you want to use the audio recording function, and I think you will, you also need a multimedia compatible sound card such as Creative Labs 'Sound Blaster' and a lot of free disk space. This is because even at the lowest sampling rate each second of recording time uses up 8Kb of memory.

For further information on 'AOR Searchlight' or the new AR-8000 new hand-held receiver contact: - AOR (UK) Ltd, Adam Bede High Tech Centre, Derby Road, Wirksworth, Derbyshire DE4 4BG or Tel: (0629) 825926.

Rubber Ducks

I had an intriguing letter from **Peter** Lepino of Surrey who has been interested in radio for a number of years. During that period he has collected a number of helically wound antennas or 'Rubber Ducks' as they are commonly nicknamed. He wonders if there is an easy way of determining their operating frequencies.

Providing the construction of the antenna follows standard design techniques it should be possible to calculate the operating frequency from parameters such as the length and diameter of the coiled element, the total number of turns and the spacing between them.

This was detailed in an article written by Dr D.A. Tong (of Datong fame) in the July 1974 issue of the RSGB magazine *Radio Communication*. The article is titled 'The Normal Mode helical antenna' and contains design formulae and practical examples of helical antenna based on calculated values. However, it does take a fair amount of effort to work back through the examples before you can determine the operating frequency of an

existing design. This may not always

be 100% accurate as the

construction of the antenna and the type of material it is made from can alter the design frequency slightly.

Measured Values

Some time ago I acquired a box of helical antennas that were marked as operating at around 70MHz. Fortunately, I had access to some professional impedance measuring equipment and so was able to perform some experiments with them.

I set up one of the antennas to operate over a small ground plane made from a sheet of aluminium and connected the test gear to it. I then shortened the antenna a few turns at a time and made a note of the change in resonant frequency. The next step was to plot the results onto some graph paper, which luckily gave a smooth curve indicating that the values I had obtained were fairly consistent. By examining the graph I can now tell how many turns are needed if I want to modify one of the antennas to operate on a different frequency.

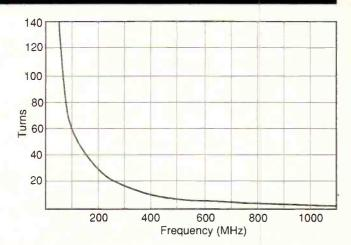
Most commercial helical antennas tend to be constructed in the same way utilising similar materials. Usually this is a copperplated steel spring with fairly widely spaced turns attached to some form of coaxial connector and covered in heat shrink sleeving. If this is the case, the graph will probably give a good indication of the operating frequency - but beware. A lot of the helical antennas supplied with Japanese equipment tend to use much more tightly spaced turns in order to make the antenna more flexible and this can change the results slightly.

My advice would be to use the graph as a rough guide and try to compare the performance of the antenna with that of a known one at frequencies above and below those obtained from the graph. This should give you an indication of the true centre frequency.

If you intend to use it for transmit as well as receive, a v.s.w.r. bridge will give you a more accurate result. Try transmitting on different frequencies to see if the antenna is of the correct length or if it needs adjusting slightly. The graph will help you judge how many turns need adding or removing to alter the resonant frequency. I hope this answers the question Peter and thank you for your letter.

Satellite Reception

A few readers have replied to my request for information on the subject of telephone links via geostationary communication satellites. As I originally thought, it would seem that many of these circuits now use



Graph showing Turns vs Frequency for typical helical antennas.

digital techniques such as Time Division Multiple Access to convey speech information.

This type of transmission cannot be demodulated by the method I described in the January column. However, after looking through some of the publications you suggested to me, there may be the possibility of Frequency Division Multiple Access transmissions being carried on satellites located at 21.5 and 34° West. These signals should be in the frequency band of 10.950 to 11.7GHz that is within the tuning range of most domestic satellite receive systems. Unfortunately at my location the western segment of the geostationary arc is obscured by nearby houses, so I haven't been able to confirm the presence of any likely transmissions - but I would be pleased to hear from anyone who has.

Until next month - Good Listening,





Godfrey Manning G4GLM, c/o The Godfrey Manning Aircraft Museum, 63 The Drive Edgware, Middlesex HA8 8PS

Airband

hristmas seems so long ago. It takes this long for me to print the results of the Christmas Quiz (see January 'Airband') because I have to allow a fair chance for overseas readers to get their entries in.

Yes, it was an Antonov An-26 (NATO codename 'Curl') and the following got it right: D.R. Benfield (Northampton), Darren Bruton (Birmingham), A. Clarke (Loughborough), Robert Golds (Copthorne), R. McKenzie (King's Lynn), Andrew Medcalf G1IPE (Pershore), R.L. Michelin (Cheltenham), Aidan Murphy EI5HW (Eire), Colin Nixon (Stornoway), Gordon Partridge G3RJD (Willenhall), Curtis Smith (Oldham), Graham Tanner (Harlington) and David Webb (Cheadle Hume). I'm disqualifying Steve Blanchard (Rugby) for hedging his bets and putting An-24 as an optional alternative - hard luck. Wrong answers were from L.J. Shaw (Basildon); the An-32 is similar but look more closely at the engines. Also, **H.T. Turner** (Plymouth) was wider off the mark with Fokker F.27; although similar in configuration, there are many differences in detail. Well, that was a record number of entrants!

With so many correct answers to choose from, I must narrow the field with some hard decisions. First, I am disqualifying all those who didn't conform to the postcard-sized entry requirement. This was imposed to prevent excessively long tie-break answers. Tough luck - but with so many correct responses, you've got to stick to the rules to stand a chance! The entry on the back of a picture postcard depicting a DC-3 is very nostalgic but I won't let my admiration for this aircraft bias my judgement - nice try. Some entrants gave extraneous information (one clever person, who'll doubtless get his own back when we next meet on the SWM stand at a rally, even told me which way the camera was pointing!). Again, very interesting, but I won't let this sway my decision as the information is gratuitous.

Of the nine acceptable entries, one has to be chosen by the tiebreak. I've selected that from D.R. Benfield as being the most practical and in keeping with the aims of this column. That is: more explanations of air traffic control procedures and how to interpret navigation charts. Now, here I need the help of you, the reader. I can't turn 'Airband' into a systematic textbook covering all aspects, but I can try to answer the problem that's troubling you currently. I need all of you to write in and tell me what aspects of air traffic control, etc. you are having difficulty with. Other (non-entrant) readers, such as **Terence Thomas** (Great Barr), also agree that they would find this helpful.

It's a hard life being a columnist. Only one entrant can win. I do hope that the rest of you will take the competition in the fun spirit in which it is intended, won't be too disappointed, and will continue to read - and participate in - 'Airband.' One gratifying outcome was the number of readers who are pleased with the column.

Future Ideas

All of your tie-break suggestions as to future ideas for this column have been looked at and many will appear in forthcoming issues. A popular one was a description of the types of airborne equipment and this was also requested by **Anton** Lillis (Medway) although he didn't enter the competition.

Readers' help is also needed to bring in information from distant parts and one request was about aviation in the CIS. I suspect this is a minority interest, but would include short extracts from any significant foreign experiences you send me.

Many suggestions are not practical for application to this column. In particular, readers wanted airshow reports, fleef lists, aircraft movements, and air show dates. Most of this can't be fitted into a short monthly column and my lead time is also too great (rarely does any submission appear in print less than six weeks later). So I'm going to recommend that this sort of information be obtained from specialist sources that devote themselves to nothing else.

Start by sending off for membership details from Air-Britain: write to **Barry Collman (1 Rose Cottages, 179 Penn Road, Hazlemere, Buckinghamshire HP15 7NE).** Local branches of Air-Britain might also be of interest. You can join Luton Branch by sending £6.50 (UK members) to **Dennis Russell (29 Barnfield Road, Harpenden, Hertfordshire AL5 5TH).** The Midlands also have their own branch, you can join by sending £15.00 to John Withers (7 Nailers Drive, Burntwood, Staffordshire WS7 0ES).

In all three cases, members receive detailed monthly magazines giving the sort of information



Jetstream 41 (41010) G-WAWR of Manx. (Christine Mlynek)

referred to above. Air-Britain publishes its *Airline Fleets* listing each year and when you see the size of it you'll realise why I can't print that sort of detail here. Remember to send a stamped/addressed envelope with

any enquiry. Here are some more practical ideas. How about a true or funny aviation story? Submit your

experiences for this one please! Details of oceanic tracks were asked for. Yes, I'll cover the basics but the actual tracks themselves change twice a day and won't appear here. Search and rescue is another topic.

I was a bit worried that some readers wanted news of frequency changes, etc. I've been giving this nearly every month in the 'Frequency and Operational News' feature in this column? Then, some requests are for information that may not be released. The CAA have made it clear that detailed frequency/location tie-ups for LATCC relay transmitters are a nogo area, but I'll be listing the locations only. Likewise, military topics can run into trouble, although requests for this sort of thing are in the minority.

All I can say is: if asking/mentioning about military/u.h.f. first make sure that the information is allowed in the public domain. Similar comments apply to stations heard/logged: I can't print these unless the submitter is authorised to both hear and also disclose the information. As to air-toair refuelling areas, I will at least be disclosing where they are.

This has been a revealing exercise, so thanks to all who took part. I'm sorry I can't provide everything you asked for, but I hope you'll see the reasons why this is and won't be disappointed if your particular aspect doesn't come up. Future suggestions are welcome at any time. Don't wait until next Christmas!

Frequency and Operational News

Let's look at what's new in the

January *GASIL* from the CAA. At Cardiff, Radar 120.05 is replaced by 124.1; at Luton, Radar 127.3 is replaced by 126.725; and at Norwich, Radar 118.475 is replaced by 128.325MHz. Pilots: you do remember to check all this in your NOTAMs, don't you? Readers with no direct access to NOTAMs could try asking nicely at their local flying club.

Sumburgh once had its own a.t.i.s. (125.85) but this has now ceased. The same information can be heard, though, over the SUM v.o.r. on 117.35MHz. Some readers query why they need to know beacon frequencies, and some manufacturers presume to offer airband receivers that omit the beacon segment (108-117.95MHz). Now you know one reason why beacons really do matter!

A new a.t.i.s. is reported on 128.225MHz at East Midlands by **Fred Clarke** (290C 17nm from the airport). Graham Tanner passes on unattributed Scottish information originally submitted to his 'SSB Utility' column: ScATCC 126.25 has been replaced by 125.675 and 124.04 by 133.675MHz. The replacements seem to be new allocations for that Centre. Bristol (Lulsgate) Airport had their Approach moved to 132.4 but now **George Nichols** (Bristol) expects this to change again to 120.6MHz.

A familiar sight in the south-east is G-HEMS. To an injured victim, this medical evacuation helicopter from the London Hospital is a welcome sight! Calling 'Mike Sierra' unless actually on task, in which case it calls 'Medevac,' the originally white Dauphin was resprayed fluorescent red/orange. This faded rapidly and now it has been repainted yellow. Ron Galliers (Islington) asks if Depcom, 122.95MHz, is available nationally for these operations (e.g. air-to-air or talk-back to the hospital). The official answer (see March 'Airband') is NO! Definite restrictions have been placed on this frequency to prevent interference and air-to-air is forbidden. Ron: you ask about a London frequency but I'm not sure if you mean Heathrow or Airways, could you write back and confirm?

Information Sources

Please note, as ever, that I am unable to reply directly to individual readers. Answers appear here for allto share. One of the commonest requests is for sources of frequency lists and charts. I've put the addresses of suppliers on my Airband Factsheet, which is yours for the asking if you simply send a stamped/addressed envelope to the Editorial Office in Broadstone. The Factsheet is a single A4 page. Newcomers such as **E. Hinchliffe** (King's Lynn) will find this especially useful.

More specialised documentation comes direct from the CAA, Printing and Publication Services, Greville House, 37 Gratton Road, Cheltenham, Gloucestershire GL50 2BN. Their latest (1994) Publications

Catalogue is now available, but you have to pay postage: £1.90 inland, £2.40 overseas. While you're at it, you might like to order item 0850: the complete set of 16 General Aviation Safety Sense Leaflets. Ordered with the catalogue, they won't cost you any extra.

Follow-Up

In February, I gave hints as to what you as a passenger can do if involved in an emergency. Contrary to the advice on some flight safety cards, I suggested that plug-type emergency exit hatches should be thrown clear through their aperture. Many airlines ask you to leave the hatch on the seat in the aircraft. The thinking behind this is that, when left on the seat, the hatch will impede egress and even cause injury. However, you need to be careful when throwing the hatch outwards, especially over the wing. Other passengers might be in your firing line, particularly if they've just popped out of the other, adjacent, over-wing exit. There's no hard and fast rule. Only you can judge correctly if you're the one on the spot at the time. Anyway, it's soon time to book those summer hols so let's be prepared but fly off to the sun knowing how unlikely an untoward incident really is.

The next three deadlines (for topical information) are April 15, May 13 and June 17. Replies always appear in this column and it is regretted that no direct correspondence is possible. All letters to 'Airband,' c/o The Godfrey Manning Aircraft Museum, 63 The Drive, Edgware, Middlesex HA8 8PS. Genuinely urgent information/enquiries: 081-958 5113 (before 21:30 local please).



Irish military Gazelle helicopter at Waterford. (Christine Mlynek)

Abbreviations

automatic terminal information service
Civil Aviation Authority
Douglas Commercial
General Aviation Safety Information Leaflet
London Air Traffic Control Centre
megahertz
North Atlantic Treaty Organisation
nautical miles
NOTice to AirMen (& AirWomen!)
Scottish Air Traffic Control Centre
single sideband
ultra high frequency
very high frequency omni-directional radio range





BMK-MULTY for IBM PC Amtor CW Fax Pactor RTTY SSTV Tuner From SWL to Novice to experienced Amateur Radio Operator Your selection of modes in one convenient integrated program. AMTOR: Fast reliable synchronising in ARQ or FEC, Sitor Navtex etc. PACTOR: The new high performance HF digital mode. RTTY & CW: Advanced digital autoprint responds to valid signals only. TUNER: Real time signal analysis display. SSTV/FAX Reception of B/W HF signals. Complete 7-mode system with matching modem £169 + £2 p&p. Individual priced from £15. PK-232 interface £39 + software. Atari ST/STE - Amtor, CW and RTTY available, Send SAE for full details.

Grosvenor Software (G4BMK) Tel: (0323) 893378 2 Beacon Close, Seaford East Sussex BN25 2JZ

Mike Richards G4WNC, PO Box 1863, Ringwood, Hants BH24 3XD

Decode All the Data Modes

As promised last month, I'm including a wide selection of readers stations as a way of helping newcomers see the type of equipment currently in use. Let's start with **Steve Walker** of Aylesbury who's sent me a very full description not only of his current setup but also most of his previous gear as well.

His serious listening began with a Yaesu FRG-7700 receiver and a Tono-550 decoder. Although this got him started, he soon became frustrated with the decode and started to look for something a little more sophisticated. After some detailed research he settled on an Info Tech M-6000, which was the predecessor of the Universal M-8000 system I reviewed last year. Next change was to upgrade the receiver to a new Icom IC-R71E, which worked very well in combination with the M-6000. With this very competent station Steve was still finding modes that were outside the decoding capabilities of the M-6000.

A search around the adverts at the time showed the Hoka Code-3 to be the next move. This also linked well with his desire to get himself a computer to help with his logging. By now, Steve was well and truly hooked and was looking to build the ultimate decoding station. He looked at a number of the top receivers available on the amateur market and decided that he wanted more. After talking to a professional radio engineer he was directed towards the Racal RA1792 receiver. This is a very stable commercial receiver with 1Hz tuning steps and filters from 300Hz through to 16kHz

He has now acquired two of these impressive receivers, both of which are fed by a 33m long wire antenna with a magnetic long wire balun. The final upgrade was to change to the Hoka Code-30 decoder which is professional equivalent of Code-3. So to summarise, his station now comprises: 2 x Racal RA1792 receiver, Code-30 decoder, IBM 486DX2 66MHz PC, HP Laserjet 4 printer and

Guy Denman's RTTY equipment.

the evergreen Datong FL3 audio filter. **Alex Tulloch** of Edinburgh is just getting started have recently received a copy of JVFAX. His station comprises a Lowe HF-225 receiver combined with a Datong FL-3 audio filter. The antenna is around 11m of wire and a home-made balun. Alex reports that the FL-3 'doesn't do much' I think he must be doing something wrong as the FL-3 is a very effective filter and is especially useful for utility work.

The trick is perhaps in the way it's set up. The best mode to use is CW(2) where the middle knob sets the centre of the pass band and the righthand know adjusts the bandwidth. To tune a utility signal, you start with the right-hand knob fully clockwise to give the widest bandwidth. Once you've found the correct tuning point according to your decoding system, you then slowly turn the right-hand knob to give the lowest error rate. One of the most common problems with new users is setting the bandwidth too narrow.

P.G. Tinkler of Nottingham has based his decoding around an IBM compatible PC using a 386 processor. The current software comprises the ICS FAX III and SYNOP III (see review in this issue) plus a recently received version of JVFAX. The receiver is a trusty Icom IC-R70 which is fed by both an active antenna and a long wire.

Laurance Jamieson from Shetland is an experienced listener who has comparatively recently become interested in utility monitoring. His favourite antenna is a random length wire fed to the receiver via a magnetic longwire balun. The receiver is the Lowe HF-225 with a Datong FL-2 adjustable audio filter. For decoding he uses a Ness 386DX 33MHz PC running PC HFFAX, JVFAX 5.2 and Hoka Code-3 v4.13. The set-up works very well and Laurance has been regularly receiving TORG 11

transmissions on 18.489MHz. Les Crossan is a regular contributor to the column and takes

Steve Walker's station.

great pride in customising received FAX charts. He does this by saving the FAX charts in GIF or PCX file format and then processing them using standard graphics packages such as CorelDraw.


One recent image had been enhanced to full colour and was really very impressive - perhaps it'll make the front cover one day! Les manages to achieve these excellent results using fairly modest receiving equipment. The receiver is a Sangean ATS-803A that is fed by a 10m long wire and a.t.u. The decoder is the Lowe Modemaster which runs on his 486DX33 PC with 8Mb RAM and Super VGA. Les did suffer a few problems with interference, but has found a neat, but perhaps unconventional, way to cure this. He cut the lead between the receiver and decoder, left the screen disconnected and inserted a low value resistor in the centre conductor.

Moving away from IBM PC based systems for a while, **Derek Brooks** of Bridgnorth has been listening for around thirty-five years and is currently using the Technical Software RX4 plus Commodore C64 computer. The receiver is a Yaesu FRG-8800 and is fed with a Datong active antenna.

Malcolm Jennings of Stoke-on-Trent has a Tatung-7602 working with an old Codemaster RTTY/c.w. decoder. This has provided good service over the years but he is now hoping to upgrade to a PC based system using JVFAX.

Whilst my mailbox seems to be dominated by readers using PC based decoding systems, I know there are many of you using selfcontained compact units such as the excellent Microreader from ERA or the

Guy Denman's Radio equipment in 1965.



Satellite Utilities

I'm still gathering data on this aspect of the hobby but **Peter Thompson** of Crewe has written with a few

snippets. Peter uses a satellite receive system much like my own from Aerial Techniques in Parkstone (look for their ad in *SWM*). This comprises a 900mm steerable dish, LNB and polariser plus the Echostar SR-50 receiver and an Alba positioner. Whilst searching around the satellites Peter has found the following potential utilities: Eutelsat II F1 13 E (10,987MHz vert)

Superchannel 7.75MHz fast but weak data signal.

Eutelsat II F1 13 E (11,163MHz vert) Worldnet 8MHz Morse code from US Information Agency? Eutelsat II F2 10 E (11,149MHz horiz)

TVE International 7.93MHz fast weak data.

Intelsat K 21.5W (11,532MHz vert) TV feed - 7.43MHz what sounded like fast Morse Code.

For any of you who'd like to try this but missed my earlier write-up, here's a quick resume of how to link your satellite receiver to your h.f. receiver.

First you need to locate the Baseband output on the rear of the satellite receiver. This can then be connected to the antenna socket of your receiver, preferably via a 10-20dB attenuator to prevent overload from strong signals. Once the connection is made, you just tune across the various satellite transponders using your satellite receiver and then use your h.f. receiver to tune between about 6MHz and 8MHz to search for utilities. If you only have a fixed dish set to the popular Astra satellite you probably won't find any utilities. For best results you really need to be able to steer your dish to the satellites that are used to carry international feeds. As soon as I've acquired sufficient data, I'll be putting together a full feature on how to receive and decode these signals.





1965 RTTY with a Creed 7B.

Experts Needed!

I know I spend a lot of time dealing with the basics of decoding, but now there's a chance for the experts to do some investigative work. Dr Martin Th A. van Duinen of Holland has a very advanced decoding system with a Hoka Code-30 and the latest Wavecom 4100. These decoders being driven by the impressive Icom IC-R9000 receiver. Whilst tuning around recently he came across an unusual multi-frequency signal on 12.101 and 14.397MHz at around 0950UTC. The format appears to be 1 x 10 + 2 x 11 tones. Can anyone out there provide any further details? Just to help with the analysis, I've included a spectrum analysis print from the Wavecom 4100.

Black Holes!

Robert Hall of Capetown, South Africa asks just what are all those indecipherable RTTY like signals that are found throughout the marine bands. I'm sure we've all been fooled by these signals at some time or other as they sound just like a standard RTTY signal.

If you're lucky enough to own a decoder with speed and shift analysis you will usually find these signals give a reading of 75 baud and 850Hz shift. As you can imagine, I've received many queries over the years and the answer given by those who should know is that these are NATO signals using a pseudo random code. The problem with this type of signal is that even if you are correctly tuned and decoding perfectly you will still only receive garbage because of the encryption! I'm afraid you just have to accept that they cannot be received. The only plus point is that if your decoder tells you the signal is 75 baud 850Hz shift you needn't waste any time trying to resolve it!

Pioneering RTTY

As I spend most of my time trying to get my hands on the latest equipment for review, I thought it might make a change to take a look back at the good old days! This idea was prompted by **Guy Denman** of Portsmouth who wrote with details of his early days of listening.

Although he now runs a sophisticated all mode station using Code-3 and a Yaesu FRG-100 receiver, things were quite different back in the early sixties. Guy started listening to RTTY in 1962 when some ex-

was required to convert the audio signal from the receiver in to ±80V to drive the printer magnet. The terminal unit in Guy's case was an ex-RAF AP66862 and his first printer was an ex-GPO Creed 3X. This printer produced the characters on

government equipment came up for

and a terminal unit. This terminal unit

sale. To build a station you had to have a stable receiver some form of printer

ponter produced the characters of tape using an ink roller. As time went by, Guy was able to upgrade to the popular Creed 7B teleprinter which gave a more conventional page of text on a continuous roll of paper. Although the Creeds were wonderful mechanical devices, they did make an awful lot of noise and the carriage return could move a table across the floor! To illustrate the type of station used in the sixties, Guy has sent me a couple of photos of his 1965 set-up.

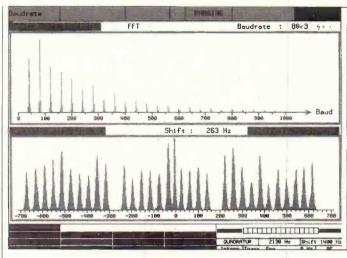
The 19in rack houses from top to bottom: Heathkit monitor scope, AP66863 p.s.u., AP66862 terminal unit, 80-0-80V p.s.u. for the printer and tuning scope. The table on the right carries two Creed 7B teleprinters. The second photograph shows the radio equipment in use at the time which was: KW Vanguard 3.5MHz to 28MHz a.m. and c.w. transmitter, Hallicrafters SX110 receiver and KW-160 10W a.m. transmitter for 1.8-2.0MHz. Just to complete the picture, I've also included sample prints from the Creed 3x tape printer and the 7B teleprinter.

Special Offers

I can offer a number of services that are designed to make life easier for the utility listener.

Perhaps one of the most popular is JVFAX v6.0. This software package for IBM PCs and compatibles gives access to the world of FAX and SSTV for very little outlay. For your copy, just send me a blank, formatted 3.5in disk (720Kb or 1.44Mb), sticky return address label and three first class stamps. Next in line comes the

Day Watson Beginners frequency list that has just been updated to version 1.94. I can also offer the latest Decode list of stations reported by regular readers. For either of these list just send three first or second class stamps and a sticky return address label to the address at the head of the column. I'm currently





THREE KOS DE G FUD FUD IN HALE CHESHIPE -/*

Sample print from Creed 3X printer.

working on a series factsheets, so watch this space for more information

If you recently sent for a copy of JVFAX and haven't had a reply, please contact me again. We've got a leftover disk after bashing through the lastest batch (about 40 copies of the program). This reminds me if you could possibly put your name and address on the disk - a sticky label is ideal - it will prevent this happening again. Mind you one lost disk in over 450 copies isn't that bad.

Frequency List

Now for this month's selection of frequencies as supplied by Decode

readers. As all the reports have been logged within the past few months they should be receivable by most. The only point to watch is that you should listen at around the times specified. This is because many stations, especially press broadcasts operate to a strict schedule. The list is totally dependant on contributions from readers, so please keep those letters coming. If you can supply the information in the same order as my list, e.g. freq, mode, speed, shift, etc. it makes life easier for me. Don't worry if your loggings don't contain any exotic stations - it's repeatability that's really needed.

0.518 FEC 100 170 G 848 Cullercoats (NAVTEX) 0.518 FEC 100 170 L 0148 Rogaland (NAVTEX) 0.518 FEC 100 170 J 1930 Stockholm (NAVTEX) 2.374 FAX 120 576 GYA 0300 RN Northwood 2.4601 ARQ625 100 170 UDH 1820 UDH RIGA Lithuania 2.5258 RTTY 100 400 - 1840 Ships telex 2.8211 RTTY 100 400 - 1840 Ships telex 2.8211 RTTY 50 400 - 0120 Prague Met 4.365 FAX 60 576 - 2105 Tashkent Met 5.234 RTTY 50 400 - 2320 TANUG Press 7.52 RTTY 75 400 - 0115 Xinhua Press 7.613 ARQ-E 72	Freq (MHz)	Mode	Speed	Shift	Çall	Time	Notes
	0.518 0.518 2.374 2.4601 2.5258 2.8211 3.196 4.365 5.234 6.4185 7.52 7.613 8.1224 8.165 10.634 16.806 11.270 14.405 13.399 11.139	FEC FAX ARQ625 RTTY RTTY FAX RTTY FAX RTTY ARQ RTTY ARQ-E TDM342 RTTY FEC RTTY ARQ RTTY ARQ RTTY ARQ RTTY RTTY	100 100 120 100 100 50 60 50 100 75 72 96 50 50 100 75 100 75 75	170 170 576 170 400 400 576 400 170 400 170 400 400 170 400 170 850 170 425 425	L J GYA UDH - DHN37 - - - - SYD - NMF - DFZG DFZG DFZG	0148 1930 0300 1820 1840 1925 0120 2105 2320 1950 2100 1610 1615 1440 1450 1525 1525	Rogaland (NAVTEX) Stockholm (NAVTEX) RN Northwood UDH RIGA Lithuania Ships telex Grengel Met Prague Met Tashkent Met TANJUG Press Harmburg Press Xinhua Press Marseille TNL Brazzaville Met Nairobi Air MAP Press Morocco Boston wx/tfc USAF/AWACS coded UN HCR MFA Belgrade news MFA Belgrade news


Lawrence Harris, 5 Burnham Park Road, Peverell, Plymouth, Devon PL3

Into In Orbit

Fig. 1: **METEOSAT** 4 from Roger Rav.

from Brian

Dudman.



t seems that everyone is wanting to learn about Kepler elements! Within one day of publication of the February SWM, disks started to arrive with requests for copies of the Kepler teaching program that I offered in that edition. Within five days I received forty requests, with more in each post. hope that everyone has enjoyed running it - I know I did. This month we have a unique opportunity to inform NOAA about what we want from their WXSATs! Read on

Current WXSATS

The new CIS WXSAT METEOR 3-6 spent the first few days of its life in an off-on state. Following the launch around 0025UTC on January 25, METEOR 3-6 came over my horizon at 1134UTC on the eastern side, transmitting good quality infra-red - typical reversedgrey-scale video, on 137.30MHz. It remained operational for at least 24 hours, but then apparently ceased transmissions. After a day's absence, I started to receive queries about a new signal, and found METEOR 3-6 was again transmitting, but in sunlight only so no overnight infra-red. After further spells of on-off operations, I failed to pick up any more signals until February 16. Its transmissions then showed an apparent fault with the infra-red - occasional missing sync bars.

I have seen variable early-orbit behaviour with previous CIS launches, but I had expected 3-6 to continue transmissions, noting that it was in full sunlight, so unlikely to suffer from power constraints. In addition, there was only one other METEOR operating - METEOR 2-21 on 137.85MHz, so the Commonwealth of Independent States is running low on active WXSATs

In early February, the signal from NOAA 9 was sounding distinctly different. Noise levels in the channels were affecting the data, so controllers de-activate the infra-red channels and switched on the cooler's heater. This vaporises (or outgasses) impurities. The process is continued for about nine davs

During outgassing, only one visible image is transmitted. The other frame is blank so the a.p.t. audio has a distinctly 'hollow' tone, normally associated with images of evening landscapes

METEOSAT-4

Severe image corruption of METEOSAT-4 data occurred around February 4 so the controllers made an immediate swap of all operations to METEOSAT-5. Because of manoeuvring, METEOSAT-5 was then at 2°W so administration messages warned of the possible need to adjust dishes temporarily while the satellite was moved eastwards. The impact on WEFAX users was minimal

This new situation may affect plans to replace METEOSAT-3, currently part of the American WXSAT system, pending launch of the next GOES

Pictures

Some of the pictures that I receive have been enhanced with artificial colour, and, in my view, are stunning! SWM is not yet able to print such pictures in their original colour, but I am including them where it is likely that they will reproduce well in black-and-white.

Roger Ray of Telford sent me a selection of which I have chosen a METEOSAT 4 whole-disc visible light image - see Fig. 1. Roger has used some software called Joinpix that allows adjacent METEOSAT images to be stitched together.

Brian Dudman sent a wholedisc METEOSAT-3 image, taken with his PDUS system - see Fig. 2. The large-scale storm activity near the west coast of America can be

Hilda and Jim Richardson of Fife use their 386SX for WXSAT operations and have sent me a selection of prints, Fig. 3 is a METEOR 3-4 image that illustrates the manner in which CIS WXSATs show greater sensitivity to snow and cloud spectral ranges than the NOAAs. With so much of Russia in northerly latitudes this seems to be a reasonable choice. The manner in which clouds stay within the area of the Gulf of Bothnia is seen in other regions - perhaps meteorologists can explain this effect?

Les Sherlock of Bridgnorth sent Fig. 4 - a NOAA evening picture taken using the JVFAX program. I hope to include notes on the WXSAT use of JVFAX version 6.0 next month

Non-IBM Computers

I get regular requests from correspondents wanting information



received.

on software for Commodore, BBC, Mac and other computers. One letter came from a reader in Solihull who has an Amiga 1200 being used to run an old satellite tracking program called SatTrack. He asks whether anyone knows of more recent Public Domain or Shareware programs for this machine? If anyone knows of WXSAT software for non-IBM computers I will be happy to pass on details.

For anyone contemplating purchasing a new computer for WXSAT operations, I would always recommend giving serious consideration to IBM-compatible computers. It is not a matter of these being (or not being) the best, because of the enormous range of software that is available.

Other Satellites

From my log of satellites heard near the 137MHz band, X3 (PROSPERO) remains active on 137.56MHz; the MIR cosmonauts are heard regularly on their voice communications frequency of 143.625MHz; MAGION 3 sometimes interferes with NOAAs 10 and 12 because it also uses 137.50MHz - though fortunately its orbit is so different that such interference is rare. TEMISAT transmits a powerful but intermittent signal on 137.72MHz.

Digital APT - the Future

I have received more than one call from concerned users and potential users of a.p.t. transmissions from the polar orbiters. They have heard that digital transmissions are around the corner and wonder whether expensive equipment is about to be rendered obsolete. In a word - no.

Proposals for the change-over from analogue (a.p.t.) to digital transmissions are currently scheduled for implementation in the year 2002. The lifetime of electronic boards, receiver components and computer parts is normally several years, so I personally would not be concerned about upgrading

The new digital service will be called Low Resolution Picture Transmission (I.r.p.t.), and there will be a period of overlap between the digital and analogue service. The change could be implemented earlier on the new European satellites. The transmissions will provide more information to users than the a.p.t. images currently

hardware for some years yet.

It is important to realise that despite the enormous strides made in electronic engineering, the a.p.t. format used by WXSATs has not materially changed since its inception over 30 years ago!

The National Oceanographic and Atmospheric Administration (NOAA) is now embarking on a process of consultation with a.p.t. users to identify those aspects of imagery which users wish to maintain. This is an exceptional opportunity in which readers of this column can participate. I am therefore summarising a fairly lengthy document to enable readers to take part.

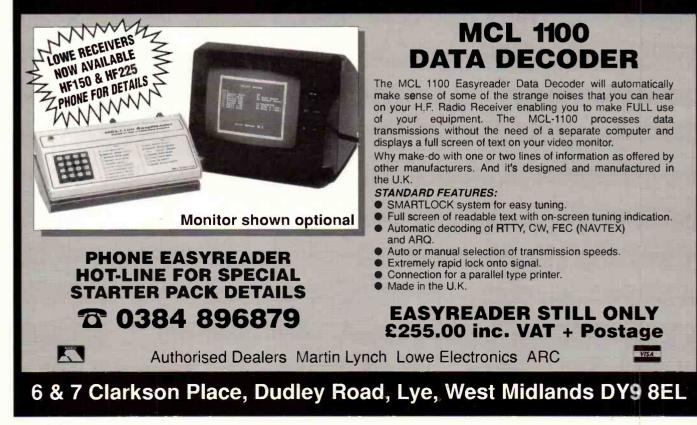
An Important Opportunity

You are invited to rate, on a scale of one to five, the importance that you attach to each of the following:

- 1: How important is it to obtain higher resolution (1-3km) images with constant resolution across the scan?
- 2: How important is it to obtain more channels in the l.r.p.t. data stream?
- 3: How important is it to obtain an increased number of channels and/or resolution by implementing a data compression scheme?
- 4: How important is it to have coverage below 25° elevation with acceptable signal-to-noise ratios, using non-steerable antennas?
- 5: How important is it to have data from other instruments? NOAA request that the above five items are ranked in importance,



MOMENTUM COMMUNICATIONS



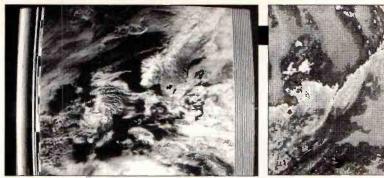


Fig. 3: METEOR 3-4 from Hilda and Jim Richardson.

e.g., perhaps you grade item four as five, down to perhaps item three ranking as one.

To help with an appreciation of the significance of these questions, I am including some edited notes provided by NOAA.

Question 1

The current resolution (the smallest distinguishable part) of a.p.t. images is 4km at nadir and grows to approximately 6.5km toward the limb (at the extreme scan angles).

Question 2

The number of different channels transmitted in the l.r.p.t. data stream will have a significant impact on the design of the transmission scheme. Current a.p.t. can transmit only two channels. Some examples of the types of products produced from each of the seven imagery channels are:

Channel 1 (0.6µm): clouds/aerosol/ surface, vegetation index.

Channel 2 (0.8µm): clouds/aerosol/ surface, vegetation index.

Channel 3 (1.5µm): clouds/aerosol/ snow/ice properties, vegetation stress

Channel 4 (3.7µm): surface temp, cloud properties, fire detection.

- Channel 5 (8.5µm): surface temp, desert mapping, cloud/aerosols. Channel 6 (11µm): surface temp,
- day/night clouds, water vapour. Channel 7 (12µm): surface temp,
- day/night clouds, water vapour. [note µm = micrometres]

The more channels transmitted, the greater the bandwidth required, and schemes such as data compression must be utilised.

Question 3

As has been discussed previously in this column, current a.p.t. imagery is a reduced resolution subset of the scene provided by the satellite's Advanced Very High Resolution Radiometer (AVHRR). The AVHRR has an Instantaneous Geometric Field of View (IGFOV) of 1.3 milliradians (0.074°), which provides a basic resolution of 1.1km directly below the satellite.

Because of the earth's curvature and the greater slant distance, the AVHRR's field-of-view increases considerably near the earth's edge. At a point 1400km from the satellite's ground track, the field-ofview has enlarged to an ellipse 2.2km by 5.9km. For a.p.t., every third scan of the AVHRR is used to produce an along-track resolution (line-to-line) of approximately 3.3km. In the cross-track direction (left-toright) some AVHRR picture elements are averaged over the scan to produce a roughly constant resolution across the picture. The a.p.t. resolution in the cross-track direction varies between 3.6 (below the satellite) to about 6km (at the extreme left and right sides).

Higher Resolution -Higher Cost

For l.r.p.t. it is possible to consider transmitting more picture elements, thus providing a greater resolution, so enabling the user to discern smaller features. Unfortunately, the amount of data to be transmitted increases with the square of the resolution; for example, a 2km resolution picture would require approximately 2.72 times more picture elements than the current 3.3km resolution scene.

Because the frequencies available for transmitting from the satellite are limited, this increased amount of data would necessitate that fewer spectral bands from the AVHRR could be transmitted at the same time.

As noted above, near the limb of the earth (left and right edges of the scan) the basic resolution of the AVHRR is limited, so that a significantly higher resolution could not actually be obtained over the entire area scanned. At least for the areas near the satellite's ground track, higher or lower resolutions than the 2 or 3.3km values

mentioned above are possible. Data compression techniques can increase the effective data volume dramatically (from 3 to 10 times) but will add slightly to the complexity of the receive system, (and therefore its cost,) and could add some noise to the individual picture elements, This additional noise could affect numerical uses for the data, but not pictorial (visual) applications.

Instrumentation

In addition, NOAA are providing us with an opportunity to give preferences for instrumentation data for possible inclusion in the l.r.p.t. data stream!

Question 5

Which of the following instrument data would you prefer to have included, if they could be transmitted in the l.r.p.t. data stream? Please rank the instruments in priority order 1-8 (with 1 being the highest in rating), according to your needs:



Fig. 4: NOAA from Les Sherlock,

AMSU-A	MHS	
HIRS/3	SBUV	
TOMS	SEM	
LEFI	DCS/ARGOS	

Background Information

In addition to the AVHRR imager data that will be provided in the I.r.p.t. downlink, data from all or some of the following instruments may be included in the data transmission.

Advanced Microwave Sounding Unit (AMSU-A): The AMSU-A is a 15-channel, total power microwave radiometer that measures scene radiances to permit the calculation of the vertical temperature profile from the earth's surface, to about 1 millibar pressure altitude.

Microwave Humidity Sounder (MHS): The MHS is a 5channel, total power microwave radiometer that measures scene radiances to permit, in conjunction with the AMSU-A data, calculation of atmospheric humidity profiles. High Resolution Infrared

Sounder/3 (HIRS/3): The HIRS/3 is a scanning instrument used to measure radiant energy emitted by the atmosphere in 19 infra-red spectrum channels. A 20th channel measures solar irradiance. The data acquired allows a profile of the earth's atmosphere to be generated to an altitude of about 40km.

Solar Backscatter **Ultraviolet Radiometer**

(SBUV): The SBUV, a nadir viewing instrument, measures the spectral radiance of the ultraviolet radiation backscattered from the earth, and the direct solar spectral radiance at 12 discrete wavelength bands. This provides measurement, on a global scale, of total ozone concentrations and the vertical distribution of ozone in the earth's atmosphere

Total Ozone Mapping System (TOMS): The TOMS, a scanning instrument, measures the earth albedo, i.e., the ratio of the ultraviolet radiation backscattered from the earth, to the direct solar spectral radiance, at six discrete wavelength bands. The instrument provides a two-dimensional map of the global total ozone distribution.

Space Environment Monitor (SEM): The SEM is a

multi-channel, charged particle spectrometer. It provides measurements indicative of the population of the earth's radiation belts, and of particle precipitation phenomena resulting from solar activity.

Local Electric Field Instrument (LEFI): The LEFI

measurements are used to determine the magnitudes of the directional components of the ambient electric field. The data will be used to do Joule heating analysis on the upper atmosphere, to study the connective drifts and flow patterns, to study the aurora, and to study the solar-terrestrial interaction

Platform Location & Data Collection System

(DCS/ARGOS): The DCS/ARGOS receives uplink data from remote, autonomous-data collection platforms. The DCS measures both the frequency and relative time of occurrence of each transmission, to determine platform position. Both the platform data and position are included in the spacecraft downlink data transmissions.

Summary

NOAA point out that inclusion of these instruments' data will affect the implementation of the imager data transmission. Information from users will assist in performing tradeoff analyses to determine which instruments are included in the I.r.p.t. downlink, and to lessen the impact on the imager data transmission.

Send your ratings to: Mary Hughes, APT/HRPT Coordinator.

NOAA/NESDIS/DCDB, E/SP21, **NOAA Science Center,** 5200 Auth Road, Room 806. Camp Springs, MD 20746, USA

The most economical method to use is probably an Aerogramme

Kepler Elements

I will send a print-out of the latest elements upon receiving an s.a.e. and extra stamp. All known weather satellites plus MIR can be included, together with their transmission frequencies if operating. This data originates from NASA.

l also maintain a massive datafile containing Kepler elements for over 200 satellites, not all being operational. A disk copy of this file is available by sending a cheque/postal order for £3, plus a disk with a self-addressed, stamped envelope. The costs of obtaining this data are not minimal; this is offered as a service to the readership of this column. On occasions many years ago, I was desperate to obtain Kepler elements when trying to identify satellites heard in the various bands

Frequencies

NOAAs 9, 11 a.p.t. on 137.62MHz; NOAAs 10, 12 on 137.50MHz; METEOR 2-21 on 137.85MHz; METEOR 3-5 or 3-6 on 137.30MHz and FENGYUN 1-3 monitor 137.06 & 137 80MHz

Timestep

PROsat II is used by most leading Weather Satellite enthusiasts. Lawrence Harris, Roger Ray and Brian Dudman are just a few who have come to rely on the vastly superior features of PROsat II. Features such as 1,000 frame full screen full colour animate, 3D. direct temperature readout and Windows export make Timestep products preferred by most users. All satellites are catered for including the awkward Japanese GMS and the very infrequent Soviet Okean series. All current SVGA cards are supported. NOAA images contain full resolution visible and infrared data in a stunning 2.4Mb file!

If you really are serious about Weather Satellites, phone or write us now for a colour catalogue and find out why the world's experts including Arthur C. Clarke use and recommend our equipment.



Advanced Weather Satellite users will by now have read about our new TRACK II prediction software. Full screen colour graphics and 6 simultaneous satellites are just some of the amazing features. For the ultimate in detail we offer HRPT digital systems with five 1.1km ground sensors, towns and rivers are clearly visible. For everyday use we also have the PDUS digital Meteosat system that takes 2.5km data every 30 minutes. Timestep PDUS colour animate is used several times a day by Anglia Television because of its very high resolution combined with spectacular colour. Forecasters will appreciate temperature calibrated 30 minute interval images.

A full range of separate Antennas, Preamplifiers, Cables, Receivers and accessories are held in stock.

Timestep

PO Box 2001 Newmarket CB8 8QA England Tel: 0440 820040 Fax: 0440 820281

JV FAX – HAMCOMM – PC HF FAX and PKTMON12

Demodulator for these popular programmes - connect to audio output and plug the 25 way connector into your PC then monitor Fax RTTY Morse and Packet at an AFFORDABLE Price

UK/Eire £16.99 inc VAT and P&P - Overseas £19.99. 25 way to 9 way Adaptor UK/Eire £3.00 inc. Overseas £5.00. Read Mike Richards' review in SWM DECODE March '94 TS440/R5000 family interface with free QB45 software to run on any PC. Supplied with ICs for radio. Fitted with 25 way cable to connect to PC and 6 pin plug to fit radio. UK/Eire £49.99 inc. Overseas £54.99. All products carry full money back guarantee.

Pervisell Ltd, 8 Temple End, High Wycombe, Bucks. HP13 5DR. Tel (0494) 443033 Fax (0494) 448236

THE VINTAGE WIRELESS BOOK LISTING Published approx every four months. List Number 8 available February. Containing 100s of out of print, old and collectable wireless and amateur radio books, manazines etc. Send six first class stamps for catalogue or £3.75 for next four issues

NEW BOOKS

JANES MILITARY COMMUNICATIONS 1989. 10th Edition. A vast volume (862 pages). Large format wraps, Contains descriptions, photographs and basic technical details of the world's military communications equipment. Brand new in carton. Published at £80. Special Offer £45 including postage U.K. Foreign postage extra.

RADAR DEVELOPMENT TO 1945. A remarkable work published for the I.E.E. edited by R. Burns. A hefty volume 12" x 8%". By former/present radar experts 528 pages. Progresses from the 1930's to 1945. Includes the various systems used by UK, Germany, Italy, Japan, USSR, USA and France. Compiled by professional historians containing many historical photographs, drawings and technical information hitherto inaccessible. The most authorative early radar book to date. Originally £69. Our price £39.95 including U.K postage. Foreign postage extra.

EARLY WIRELESS. By Anthony Cowstable. This excellent book retraces the historical development of the wireless set. Many early sets illustrated. Much information for the wireless historian. 167 pages. Laminated boards. Brand New. £8.50. p+p £2.25.

WANTED FOR CASH. Pre 1975 Amateur Radio and Wireless and T.V. books, magazines. Also valve communication receivers and domestic sets, working or not. Government surplus items and obsolete test equipment and valves.

> (Dept S) CHEVET SUPPLIES LTD. 157 Dickson Road, BLACKPOOL FY1 2EU Tel: (0253) 751858. Fax: (0253) 302979. Telephone orders accepted

ASSISTANT EDITOR ARE YOU ORGANISED? CAN YOU COPE IN A CRISIS? Britain's leading monthly magazine for the radio listener, Short Wave Magazine, is looking for an Assistant Editor. You will need to work to monthly deadlines that include feature writing, product and news reporting subbing freelance authors' work, answering readers' letters and generally keeping the magazine on an even keel, as well as organising the Editor!

An enthusiastic knowledge of radio, together with Apple Macintosh experience, would be advantageous.

If you think that this job is for you and can start yesterday, send your CV to

Dick Ganderton, PW Publishing Ltd., Arrowsmith Court, Station Approach, Broadstone, Dorset BH18 8PW. Tel: (0202) 659910. FAX: (0202) 659950 PW Publishing Ltd. is an equal opportunities employer.

Long, Medium and Short Waves

Musical signature tunes or other jingles are used by many short wave broadcasters to help listeners identify their station. They are often played just before the start of a broadcast. A useful aid to station identification can be made by recording them. If a gap is left between each recording it will be possible to add a verbal ident later.

Long Wave Reports

Note: I.w. & m.w. frequencies in kHz; s.w. in MHz; Time in UTC (= GMT). Unless stated, logs compiled in the four week period ending January 30. The RAI 10kW outlet in Caltanisseta,

The RAI 10kW outlet in Caltanisseta, Italy on 189kHz was heard by **Ted Bardy** in N.London at 2029UTC on January 9. At best, it was SINPO 23243. On January 11 he heard their time signal (pips) at 2100, followed by a news bulletin.

While checking the band on January 30, **Roy Merrall** (Dunstable) found that Atlantic 252 was inaudible at 0200. Instead he heard a broadcast in Russian! It peaked SIO243 and he suspected it was coming from Kazan (150kW). He confirmed this by listening to parallels on 234 and 4.055MHz.

Medium Wave Reports

An impressive list of m.w. transatlantic DX was complied during January by **Paul Logan** in Lisnaskea, Co.Fermanagh. Most were logged with his trusty Silver XF900 portable and a 1.5m square loop but he also used a new Yaesu FRG-8800 receiver plus r.w. antenna. Reception was between 2300 and 0200.

Four stations in the USA and two in Canada were logged by Ted Bardy on January 11. He used a large fixed loop (NW/SE) ahead of his NRD-535 receiver. CJYQ in St.John's on 930, often used by DXers as a guide to conditions, rated 33232 at 0210.

Good signals from CJYQ on 930 were also heard on January 16 by **Ron Damp** in E.Worthing. They rated 33333 at 0138. Later, he logged WSSH in Boston on 1510'as 32222 at 0213. Despite further checks, no other signals were heard.

Very favourable conditions were noticed by **Gerry Haynes** (Bushey Heath) on January 26. It was not only the number of stations but also the signal strengths hat amazed him. The first to reach him came from VOCM in St.John's, on 590 - it was 34222 at 0130 with the attenuator on his Kenwood R5000 set to -10dB!

While searching the band on January 30, Roy Merrall picked up the broadcasts from four stations, see chart. He says, "That practically doubled my usual transatlantic score!"

The sky wave signals from some N.Africa and Middle East stations also reached here after dark, see chart. Somewhat unusual daylight conditions were noticed by **George Millmore** in Wootton, IoW. Between 0900.& 1000 on

January 5 he logged 68 stations outside the UK! They included Sidi-Bennour, Morocco on 540, SIO211 at 0900 and Les Trembles, Algeria on 549, SIO222 at 0908.

Although Westdeutscher Rundfunk (WDR) have now left 1593, the promised closure of the Deutsche Welle (DW) outlets on 1269 and 1539 has not occurred. The English programmes from DW are carried by the Astra satellite. Vatican Radio was said to be leaving 1611, but several listeners have logged their signals.

Virgin Radio are now using an additional transmitter at Pirbright, Surrey on 1260kHz. **John Wells** (E.Grinstead) suspects it will make his reception of cochannel Brunel Radio quite difficult in future. He says the Midlands' outlet of Sunshine Radio, which is also on 1260, has always been a difficult catch for him.

Whilst visiting Broxbourne (Herts) and Cannock (Staffs), **Ross Lockley** logged some local radio outlets that he cannot hear at his home in Stirling -Spectrum R, London Taikback R, Capitol R, CD603 and Sunshine R. He says, "I was a little surprised to hear Max AM whilst in Cannock, as it's one of my locals up here. I couldn't hear County Sound 1521/1476 at either location, despite it being a very easy catch up here".

Short Wave Reports

Effects of solar flares resulted in a number of sudden ionospheric disturbances (s.i.d) in January. Most lasted only a short while, but a prolonged fade-out occurred on January 29.

Four broadcasters are still using the **25MHz (11m)** band to reach Africa. Reception there may be unreliable, but there were no reports confirming this. At times they were heard in the UK via back scatter and other modes. R.Norway Int, Cislo 25.730 (Norw 1300-1329) was 15241 at 1300 by **Eric Shaw** in Chester; R.Denmark via RNI 25.730 (Da 1330-1355) SIO242 at 1330 by **Kenneth Buck** in Edinburgh; RFI via Allouis 25.820 (Fr 0900-1555) 25232 at 0918 by **Harry Richards** in Barton-on-Humber; R.Nederlands via Flevo 25.970 (Du 1030-1125, Sun only) 45243 at 1030 by **Eddie McKeown** in Newry.

Propagation in the **21MHz** (13m) band has been more favourable. R.Australia's Asia signals often reached here in the morning: 21.595 from Carnarvon (Eng 0100-0900) was 24222 at 0851 in Bushey Heath; 21.725 from Darwin (Eng 0630-1100) 35553 at 1020 by David Edwardson in Wallsend.

Also heard here in the morning were UAE R, Abu Dhabi 21.735 (Ar to Eu 0800-1300) 45554 at 0820 by **John Parry** in Northwich and 21.605 (Eng to Eu 1030-1055) SIO455 at 1030 in Edinburgh; R.Japan via Moyabi 21.575 (Eng, Jap to Eu, M.East, Africa 0700-0900) 33333 at 0850 by **Robert Connolly** in Kilkeel; BBC via Limassol, 21.470 (Eng to E.Africa 0430-1615) 33333 at 0952 by **Bill Clark** in Rotherham and via Kranji 21.715 (Eng to SE.Asia 0900-1030) 24222 at 1023 in

Freq kHz	Station	Country	Power (kW)	Listener
153	Bechar	Algeria	1000	A,D*,Q*
153	Donebach	Germany	500	A,B,C,D*,E,F,G*,I,J*,L,N,O*,P*,Q,R,S,T*,U
153	Brasov	Romania	1200	D*,L*,P*
162	Allouis	France	2000	A,B,C,E,F,G*,J,L,N,O*,P*,Q,R,S,T*,U
171	Kaliningrad	Russia	1000	A,F,G*,L*,N,P*,Q*,U
171	Medi 1-Nador	Morocco	2000	F*,I*,Q*
177	Oranienburg	Germany	750	A,B,F,G*,I,L,N,O*,P*,Q*,U
183	Saarlouis	Germany	2000	A,B,C,E,F,G*,J,L,N,O*,P*,Q,R,S,T*,U
189	Caltanissetta	Italy	10	A*
189	Tbilisi	Georgia	500	P*
198	BBC Droitwich	UK	500	A,B,E,L,N,O,P*,R,S,T*,U
198	St.Petersburg	Russia	150	L*,P*
207	Munich	Germany	500	A,C,F*,G*,I*,J*,L,N,O*,P*,Q,R,S,U
216	RMC Roumoules	S.France	1400	A,E,G*,L,N,O*,P*,Q,R,S,T*,U
216	Oslo	Norway	200	F*,G,J*,L*,Q
225	Raszyn Resv TX	Poland	?	A,G,I*,J*,L*,N,O*,P*,Q,T*,U
234	Beidweiler	Luxembourg	2000	A,B,E,F*,G,L*,N,O*,P*,Q,R,S,T*,U
234	St.Petersburg	Russia	1000	L*,Q*
243	Kalundborg	Denmark	300	A,C,G,I*,J*,L*,N,O*,Q,R,T*,U
243	Alma-Ata	Kazakhstan	500	M*
252	Tipaza	Algeria	1500	B*,F*,J*,L*,N*,T*,U*
252	Atlantic 252	S.Ireland	500	A,B,C,E,H,I,J*,K,L,N,O,P*,Q,R,S,T,U
252	Kazan	Russia	150	M*
261	Burg	Germany	200	A,B,G,I*,N,O*,Q,T*,U
261	Taldom(Moscow)	Russia	2000	B*,F*,L,P*,Q*,R
270	Topolna	Slovak Rep.	1500	A,G,I*,J*,L,N,O*,P*,R,T*,U
279	Minsk	Belarus	500	A,B*,F*,G,L*,N*,O*,P*,Q*,R

Note: Entries marked * were logged during darkness. All other entries were logged during daylight or at dawn/dusk.

Listeners: A: Ted Bardy, N.London. B: Clive Boutell, Dovercourt. C: Vera Brindley, Woodhall Spa. D: Tim Bucknall, Congleton. E: Martin Dale, Stockport. F: John Eaton, Woking. G: Ron Galliers, Islington. H: Alec Griffths, Inverness. I: Simon Hockenhull, E.Bristol. J: Sheila Hughes, Morden. K: Ronald Kilgore, C.Londonderry.

Long Wave Chart

Barton-on-Humber; R.Vlaanderen Int, Belgium 21.815 (Eng to Africa 1000-1025) 45333 at 1011 by **Darren Beasley** in Bridgwater; R.Moscow Int 21.450 (Eng WS 0800-1300) 25443 at 1100 in Chester; BSKSA Riyadh, Saudi Arabia 21.670 (Ind to SE.Asia 1000-1200) 44444 at 1130 by **Rhoderick Iliman** in Oxted.

After mid-day, RFPI, Costa Rica 21.465 (u.s.b. + p.c. 1200-0000) was SIO342 at 1320 in Dunstable; HCJB, Quito 21.455 (Eng, u.s.b. + p.c.) SIO244 at 1520 by Phil Townsend in E.London; R.Portugal Int via Sines 21.515 (Eng to India, M.East 1530-1600) 35122 in Newry; BBC via Ascension Is 21.660 (Eng to Africa 0730-1745) 33333 at 1609 by Charles Beanland in Gibraltar; WYFR via Okeechobee 21.525 (Eng to Eu, Africa 1600-1700) SIO333 at 1625 by **Sid Morris** in Rowley Regis; also 21.500 (Eng to Eu, Africa 1700-1900) SIO212 at 1700 by **Tom Smyth** in Co.Fermanagh; R.Nederlands via Bonaire 21.515 (Eng to Africa 1730-1925) 35222 at 1740 by **Ronald** Kilgore in Co.Londonderry also 21.590 (Eng to Africa 1730-2025) 24342 at 1751 by **Tim Allison** in Middlesbrough; Monitor R.Int via WCSN 21.640 (Eng to S.Africa 1800-2000) 33333 at 1815 by Bernard Curtis in Stalbridge.

Two of R.Australia's **17MHz (16m)** Asia broadcasts have also been heard here quite well: 17.695 from Darwin (Eng to S.Asia 0700-0900) was 34233 at 0834 in Newry; 17.750 from Carnarvon (Eng to Asia 0700-0900) 44333 at 0850 in Bushey Heath.

Morning occupants of this band include AIR Delhi 17.387 (Ind to Indonesia 0845-0945) 33233 at 0850 by **Ron Galliers** in Islington; R.Japan via Yamata 17.360 (Eng to Oceania 0900-1000) 43333 at 0900 in Kilkeel; R.Tunisia Int via Sfax 17.500 (Ar 0700-1800) 34332 at 0920 in Oxted; Voice of Greece, Athens 17.525 (Gr, Eng to Aust 0850-0950, to Japan 1000-1050).

L: Eddie McKeown, Newry. M: Roy Morrall, Dunstable. N: George Millmore, Wootton, IoW. O: Sid Morris, Rowley Regis. P: John O'Halloran, Harrogate. O: Fred Pallant, Storrington. R: Martin Price, Shrewsbury. S: Tom Smyth, Co.Fernanagh. T: Andrew Stokes, Leicester. U: Phil Townsend, E.London.

SIO433 at 0948 in Rotherham; RFI via Issoudun 17.620 (Fr to M.East, Africa 0800-1230) 44444 at 1103 in Gibraltar; R.Pakistan, Islamabad 17.900 (Eng to Eu 1100-1120) 4444 at 1107 by **Vera Brindley** in Woodhall Spa.

Those noted in the afternoon were R.Tashkent, Uzbekistan 17.745 (Eng to Eu 1200-1228) 44433 in Stirling; HCJB Quito 17.490 (Eng, u.s.b.+ p.c.) SIO455 at 1230 in Edinburgh; BBC via Ascension Is 17.880 (Eng to Africa 1400-2030) 23322 at 1512 in E.Worthing; Africa No.1, Gabon 17.630 (Fr, Eng to W.Africa 0700-1600) 55555 at 1550 by **Chris Shorten** in Norwich; VOA via Morocco? 17.790 (Eng to Africa 1630-1730) 45334 at 1609 by **John Eaton** in Woking; WEWN, Birmingham 17.510 (Eng to Eu 1600-1700) 44333 at

1630 by **Sheila Hughes** in Morden. Later, RAI via Prato Smeralto 17.780 (It to USA 1830-1905) was 25333 at 1840 in Chester; HCJB Quito 17.790 (Eng to Eu 1900-2000) 45434 at 1930 by **Michael Griffin** in Ross-on-Wye; R.Nederlands via Bonaire, 17.605 (Eng to Africa 1930-2025) 45444 at 1935 in Bridgwater.

Good reception from many areas was noted in the **15MHz (19m)** band. R.Australia via Carnarvon on 15.170 (Eng, Chin, Cant to China, Korea 0900-1400) was a potent 44444 at 0925 in Kilkeel! Their signal to S.Asia on 15.565 (Eng 1100-1300) was 35543 at 1210 in Wallsend.

In the morning the BBC via Limassol 15.575 (Eng to M.East, India 0400-1500) was SIO333 at 0954 in Rotherham and via Antigua 15.220 (Eng to N/S.Am 1100-1400) 43333 at 1132 in Co.Londonderry; Israel R, Jerusalem 15.640 (Eng to Eu, USA 1100-1130) 55555 at 1100 by **Clare Pinder** in Appleby also 15.615 (Heb to Eur, USA 0400-2300) 55545 at 1115 by **Alec Griffiths** in Inverness; R.Norway Int, Oslo 15.160 (Norw to S.Am 1100-1200) 33333 at 1117 in Gibraltar; VOA via

Medium Wave Chart

Freq (kHz)	Station	Country	Power (kW)	Listener	Freq (kHz)	Station	Country	Power (kW)	Listener	Freq (kHz)	Station	Country	Power (kW)	Listener
520 531	Hof/Hurzburg (BR) Ain Beida	Germany Algeria	0.2 600	A*,C* J*,L*,U*	828 828	Hannover (NDR) Barcelona (SER)	Germany Spain	100/5 50	H*,0,S* U*	1197 1197	Vitoria (EI) Virgin via ?	Spain UK	5	J* A,C,M*,0*,Q,U,V
531 531	Torshavn Leipzlg	Faroe Is. Germany	100	H,U* A,C,J*,O,Q,R*,S*,U	837 837	Nancy COPE via ?	France Spain	200	C, H, O, Q*, S*, U* H*, J*, O, Q, U*	1197 1197	Cheltenham (V) Chesterton Fen (V)	UK UK	1 0.2	K
531	RNE5 via ?	Spain	?	F*.H.J*.0*.0	837	Kharkov	Ukraine	150	U* I*	1197	Wallasey (V)	UK	2	8* U
531 540	Beromunster Wavre	Switzerland Belgium	500 150/50	A.C.F.O.Q.R*,S*,U	846 846	Ostrava Rome	Czech. Rep. Italy	30 540	C,H*,J*,Q,R*,U*	1206	Bordeaux Wroclaw	France Poland	100 200	H*,0*,Q
540 540	Solt Sidi Bennour	Hungary Morocco	2000 600	H,J*,O*, S*,U* H*,Q,U*	855 855	Berlin RNE1 via ?	Germany Spain	100 ?	H*,0* H*,J*,0,Ω*,R*,S*,	1215 1215	COPE via ? Virgin via ?	Spain UK	?	0* C,F,I*,M*,N, Q,U ,V,W
540 549	Vitoria (EI) Les Trembles	Spain Algeria	10 600	J*,0* E*,J*,L*,0,S*,U*	864	Paris	France	300	U*,W* A,C,D,F,O,Q,U*	1215 1215	Droitwich (V) Lisnagarvey (V)	UK	105 16	R O ^e
549 549	Thurmau (DLF) St.Petersburg	Germany Russia	200 1000	A,C,D,F,H,O,Q,R*,S* J*,X*	864 873	Socuellamos (RNE1) Frankfurt (AFN)	Spain Germany	2 150	H*,J*,Ω* B*,C*,F*,H*,O*,	1224 1224	Vidin COPE via ?	Bulgaria Spain	500 ?	0*,W U*
558 558	Espoo Rostock (NDR)	Finland Germany	100 20	B* 0*.\$*	873	Zaragoza (SER)	Spain	20	Q*,R*,U* J*,0*,Q*,U*	1233 1233	Liege Nitra	Belgium Slovakia	5 40	Q°,U Q°
558	RNE5 via ?	Spain	? 100	J*,0*,0*,\$*,U* J*,L*,0*,0,\$*,U*,X*	882 882	CDPE via ? Washford (BBC)	Spain UK	? 100	H*,J*,0,Q*,U*,W* C,M*,0,Q,R,U*	1233 1242	Virgin via ? Marseille	UK France	? 150	A,M* 0*.U*
567 567	Berlin Tullamore (RTE1)	Germany Ireland (S)	500	C,D,F,G,H,J*,Q,R,	891	Algiers	Algeria	600/300	E*,H*,L*,D*,R*,U*	1242	Virgin via ?	UK	?	C*,K
567	RNE5 via ?	Spain	?	S*,U,W J*,Q*	891 900	Huisberg Milan	Netherlands Italy	20 600	C,0*,Q C,F*,H*,J*,0*,Q*,U	1251 1251	Marcali Huisberg	Hungary Netherlands	500 10	J*,0*,0*,U 0*,0
576 576	Muhlacker (SDR) Riga	Germany Latvia	500 500	A,H,Q,S* J*,U*	900 900	COPE via ? Qurayyat	Spain Saudi Arabia	? 1000	J*,0*,0*,0* 0*	1260 1260	SER via ? Virgin R, Pirbright	Spain UK	? ?	0°, Q * А,Ү
576 585	Barcelona (RNE5) Orf Wien	Spain Austria	50 600	A,H*,J*,0*,Q*,U* Q.U	909 909	Mallorca (RNE5) B'mans Pk (BBC2)	Spain UK	10 140	H*,J* C,Q,R,U,W	1269 1269	Neumunster (OLF) COPE via ?	Germany Spain	600 ?	C,F,H*,O,Q,R*,U,W J*
585 585	Paris (FIP) Madrid (RNE1)	France Spain	8 200	C,G,H,O*,O.S* A,C*,F*,G*,H*,J*,O*,	918 918	R.Ljubliana Madrid (R.Int)	Slovenia Spain	600/100 20	÷نا_0 J*,0*,0*,U*	1278 1278	Strasbourg Dublin/Cork (RTE2)	France Ireland (S)	300 10	U C*,H*,O,R,U
585	Dumfries (BBC Scot)	UK	2	Q,R*,S*,U*,W*	927 927	Wolvertem Velke Kostolany	Belgium Slovakia	300 40	A,C,H*,O,Q,R*,U	1287 1287	Melnik Lerida (SER)	Czech Rep. Spain	400 10	A,C,H*,J*,D*,Q*,U J*,Q*,U*
594	Frankfurt (HR)	Germany	1000/400	A,C,D,F,H*,O,Q,S*,U	936	Bremen	Germany	100	C, H*, D, Q*, U, W*	1296	Valencia (COPE)	Spain	10	H°,J°,O°,Q°
594 594	Ouida-1 Muge	Morocco Portugal	100 100	J*,Q* J*,X*	936 936	Venezia Agadir	Italy Morocco	20 600	0°]#	1296 1305	Orfordness (BBC) Marche	UK Belgium	500 10/5	C,G,O* U*,U*
594 603	Duba Sevilla (RNE5)	Saudi Arabia Spain	2000 50	U* H*,J*,Q*,S*	936 936	RNE5 via 7 Lvov	Spain Ukraine	? 500	H*,U* C*,U*	1305 1305	Rzeszow RNE5 via ?	Poland Spain	100 ?	Η*,0*,Q,U* J*,Q*,U*
603 612	Newcastle (BBC4) Athlone (RTE2)	UK Ireland (S)	2 100	0,W* A,F,G,I,K,Q,R,U,W	945 954	Toulouse Brno (Dobrochov)	France Czech Rep.	300 200	H,O*,Q,U* O*,U*	1314	Kvitsoy	Norway	1200	A,8°,C,F,G,H°,O,Q, R°,U,V,W
612 621	RNE1 via ? Wavre	Spain Belgium	10 80	H*,J*,0 A,C,G,H*,0,0,R*,S*,U	954 963	Madrid (CI) Sofia	Spain Bulgaria	20 150	H*,J°,0*,Q*,U* 0*	1314 1323	RNE5 via ? Shkoder	Spain Albania	? 15	J*,0* *0
621 621	RNE1 via ? Barcelona (OCR)	Spain Spain	10 50	J*,0*,0*	963 963	Pori Paris	Finland France	800 8	A,C,H*,K*,O*,Q,R*,U* Q*	1323 1332	Wachenbrunn (RMWS) Rome	Germany Italy	1000/150 300	A,G,H*,L,O*,U H*,J*,O*,Q,U*
630	Vigra	Norway	100 600	0,0°,5°,U°	972 972	Hamburg (NDR)	Germany	30 0 ?	A,C,F*,H*,O,Q J*,U*	1341 1341	Lakihegy	Hungary Ireland (N)	300 100	0*.U* C,F,H*,I*,K,Q,R,U,W
630 639	Tunis-Djedeida Praha (Liblice)	Tunisia Czech	1500	H*,0,0*,U*,X*	972	RNE1 via ? Nikolayev	Spain Ukraine	500	J*,U*	1341	Lisnagarvey (BBC) Tarrasa (SER)	Spain	2	J*,Q
639	RNE1 via ?	Spain	?	A,F*,H*,J*,O*,Q, R*,S*,U*	981 981	Alger Megara	Algeria Greece	600/300 200	H*,J*,Q*,R*,U J*	1350 1350	Nancy/Nice Cesvaine/Kuldiga	France Latvia	100 50	А, Н*,0, 0,R*,U*,W J*
648 648	RNE1 via ? Orfordness (BBC)	Spain UK	10 500	J*,U* C,G*,K,D,Q,R,U*	981 990	Coimbra Barlin	Portugal Germany	10 300		1359	Melilla Arganda (RNE-FS)	Morocco Spain	5	H*,U* J*,U*
657 657	Neubrandenburg (NDR) Napoli	Germany	250 120	0,0,U*	990 990	R.Bilbao(SER) Redmoss (BBC Scot)	Spain UK	10 1	H,J*,U* D*	1368 1377	Foxdale (Manx R) Lille	IOM France	20 300	C*,L*,O,Q*,R*,U,W* .C.G.H.J*,O,Q.R*,U,W
657 657	Madrid (RNE5) Wrexham (BBC Wales)	Spain	20	H*,J*,O*,Q F*,R,U*	999 999	Schwerin (RIAS) Madrid (COPE)	Germany	20 50	0* H*,J*,0*,U*,W*	1386 1395	KalinIngrad Lushnje (Tirana)	Russia Albania	500 1000	A,G,H*,K*,O*,Q,R*,U* H*,J*,D*,Q*,R*,U*
666	Bodensees dr (SWF)	UK Germany	300/180	H.J,O,Q,U*	1008	Las Palmas (SER)	Spain Gran Canaria	?	J*,0*	1395	Ufa	Russia	?	P*
666 666	R.Vilnius Lisboa	Lithuania Portugal	500 135	B*,C,J*,O* Ω*,U*	1008 1017	Flevo (Hilv-5) Rheinsender (SWF)	Holland Germany	400 600	A,C,O,Q,R*,U C,F*,H*,O,Q,R*	1404 1413	Brest Masirah Is (BBC)	France Oman	20 1500	F*,G,J*,O*,Q,R*,U* P*
666 675	Barcelona (COPE) Marseille	Spain France	10 600	J* <u>E* H* 0*,0,U*</u>	1017 1026	RNE5 via ? Graz-Dobl	Spain Austria	? 100	0°.Q°	1413 1413	RNE5 via 7 Pristina	Spain Yugoslavia	? 1000	\$0,0 ا با
675 684	Bodo Sevilla (RNE1)	Norway Spain	10 500	F* F*,H°,J°,0*,Ω*,S*,U*	1026 1035	SER via ? Tallinn	Spain Estonia	? 500	H,J*,U* Q*	1422 1440	Heusweiler (SR) Kyzylorda	Germany Kazakhstan	1200/600	С*,F*,G,H*,O,Q,R*,U J*
684 693	Beograd Berlin	Yugoslavia Germany	2000 250	H*,J*,O*,Q J*	1035 1035	Milan Lisbon (Prog 3)	Italy Portugal	50 120	0°.0°.0*	1440 1440	Marnach (RTL) Damman	Luxembourg Saudi Arabia	1200 1600	A,C,H*,O*,Q,R*,U,V,W O*,V*
693 693	Tortosa (RNE1) Droitwich (BBC5)	Spain UK	2 150	J* C.F.R.S*.U.W	1044 1044	Dresden Sebaa-Aioun	Germany Morocco	250 300	0*,0,0* H*	1449 1449	Berlin Squinzano	Germany Italy	5 50	0° Н°,Q°
702	Flensburg (NDR) Monte Carlo	Germany Monaco	5 300	A,O,Q*	1044	S.Sebastian (SER) Zarogoza (COPE)	Spain Spain	10 10	H,J*,O*,Q*,U* H*	1458 1467	Lushnje (Tirana) Monte Carlo (TWR)	Albania Monaco	500 1000/400	C*,U*
702	Presov	Slovak Rep.	400	H*	1053	Burghead (BBC1)	UK	20	W	1476	Wien-Bisamberg	Austria	600	H°,J°,0°,0°,0
702 711	Zamora (RNE1) Rennes 1	Spain France	10 300	J*,0*,Q*,U* A,C,H,K,0*,Q,R*,U*	1053 1053	Droitwich (BBC1) Postwick (BBC1)	UK UK	150 10	C.R.U* C	1485	Augsburg (AFN) Bournem'th (BBC1)	Germany UK	2	Q
711 711	Heidelberg Laayoune	Germany Morocco	5 600	H* H*,J*,Q*,U*	1062 1062	Kalundborg Cagliari	Denmark Italy	250 25	А,С,О,Q,U* Р*	1494 1494	Clermont-Ferrand St.Petersburg	France Russia	20 1000	G*,H,O*,Q,U* H*,J*,O*,Q*,U*
711 720	Murcia (COPE) Langenberg	Spain Germany	5 200	j∙ C	1062 1071	Diyabakir Brest	Turkey France	300 20	0*,0,U*	1503 1503	Stargard RNE5 via ?	Poland Spain	300 ?	I*,J*,O*,Q*,R*,U* G*,H*,J*,Q* A,B,F,G*,H*,L*,M*,
720 720	Lisnagarvey (BBC4) Norte	Ireland (N) Portugal	10 100	F,Q*,R,S*,U*,W J*,U*	1071 1071	Lille Riga	France Latvia	40 50	A,C,H,J*,U* Q*	1512	Wolvertem	Belgium	600	A,B,F,G*,H*,L*,M*, 0*,Q,R*,T*,U
720 720	Santa Cruz Lots Rd,Ldn (BBC4)	Tenerife UK	20 0.5	3* C.Q.U*	1071 1080	Bilbao (EI) Katowice	Spain Poland	5 1500	H*,J*,O* C,H*,O*,Q,U*	1521	Kosice (Cizatice) Duba	Slovakia Saudi Arabia	600 2000	J*,0*,Q*,U* U*
729	Cork (RTE1) RNE1 via ?	Ireland (S) Spain	10 7	0°,Q*,R,U B,G*,H*,J*,Q,S*,	1080	Toledo (OCR) SER via ?	Spain Spain	5	U*,0*,U*	1521	R.Manresa (SER) Vatican R	Spain Italy	2 150/450	J* F*,G*,H*,J*,M*,O*,
738	Paris		4	U",W* C,Q	1089	Weimar B'mans Pk (BBC1)	Germany	20 150	C,Q,R,U,W	1539	Mainflingen (DLF)	Germany	700	0*,U* H,O*,Q,R*,U*
738	Poznan	France Poland	300	Q*,W*	1098	Nitra (Jarok)	Slovakia	1500	C,H*,J*,0*,Q,U*	1539	Valladolid (SER)	Spain	5	F,G°,J*
738 747	Barcelona (RNE1) Flevo (Hilv2)	Spain Holland	500 400	F*,H*,J*,O*,Q,U* A,C,D,F*,H*,M*,O,	1098 1107	RNE5 via ? Batra	Spain Egypt	? 600	H,J*,O*,U* J*	1557 1566	Nice Mayak	France Russia	300	0°.U* 0*
747	Cadiz (RNE5)	Spain	10	R*,S*,U G*,J*,U*	1107 1107	AFN via ? RNE5 via ?	Germany Spain	10 ?	F,H*,O* H,J*,O*,Q*	1566 1566	Samen Sfax	Switzerland Tunisia	300 1200	H*,U* O*
756	Braunschweig (DLF) Lugoj	Germany Romania	800/200	A,C,D,F,H*,O,Q,R*,S* Q*	1107 1116	Wallasey (BBC1) Bari	UK Italy	0.5	U H*,U*	1575 1575	Genova SER via ?	Italy Spain	50 5	H*,J*,O*,Q*,U* H*,J*,U*
756 756	Bilbao (El) Redruth (BBC4)	Spain UK	5	J*,0* W*	1116 1125	Pontevedra (SER) La Louviere	Spain Belgium	5 20	J*,0* 0*,0	1584 1602	SER via ? SER via ?	Spain Spain	2	J*,Q*,U* J*,Q*,U*
765	Sottens	Switzerland	500 500	F,H,J*,L,O*,Q,U* J*	1125	Deanovec RNE5 via ?	Croatia	100	C* H*,0*,Q*	1602 1611	Vitoria(EI) Vatican R	Spain Italy	10 15	J*,U* J*,0*,P*
774	Abis Enniskillen (BBC4)	Egypt ireland (N)	1	0	1125	Vitoria (RNE5)	Spain	10	Hr,Ur,U* J* U	1	1	÷		•
774	Agadir RNE1 via ?	Morocco Spain	50 ?	J* Η,J°,0*,Ω*,U*	1125 1134	Llandrindod Wells Zadar	UK Croatia	1 600/1200			Entries marked * were log d during daylight or at daw		ness. All 0	uner entries were
774 783	Plymouth (BBC4) Burg	UK Germany	1 1000	S* H*,0,0,U*	1134 1134,	Sulaibiyah COPE via ?	Kuwait Spain	750 2	H,J*,O*,Q,U*	Listen				
783 792	Miramar (R.Porto) Limoges	Portugal France	100 300	J*.0*.0*.U* H,O,U	1143 1143	AFN via ? Stuttgart (AFN)	Germany Germany	1 10	U*	8: Leo	Bardy, N.London Barr, Sunderland.	O: Eddie	McKeown	
792 792	Lingen (NDR) Seville (SER)	Germany Spain	5 20	0°,0°,S* H*,J*,0°,0,S*,U*	1143 1143	Messina Bolshakovo (Mayak)	Italy Russia	6 150	0*	C: Cliv	e Boutell, Dover court . a Brindley, Woodhall Spa.	P: Roy M	errall, Oun	
801	Munchen-Ismaning	Germany	300	C,H,O,Q,U*	1143	COPE via ?	Spain	2	H,J*,Ω*,Ŭ* U*	E: Tim	Bucknall, Congleton.	R: Sid Mo	orris, Rowl	
801 810	RNE1 via ? Voru	Spain Estonia	5	H*,J*,O*,Q*,S*,U* Q*	1152	RNE5 via ? Strasbourg (Fint)	Spain France	10 200	H,0*,0*,U,W*	G: Jol	rtin Oale, Stockport. In Eaton, Woking.	T: Clare P	inder, App	keby.
810 810	Madrid (SER) Burghead (BBC)	Spain UK	20 100	H*,J*,L*,O*,Q* W	1161 1170	S.Sebastian (EI) Vila Real	Spain Portugal	50 10	H*,U* 0*	I: Ale	Galliers, N.London. Griffiths, Inverness.	V: Harry		Barton-on-Humber.
810 819	Westerglen (BBC) Batra	UK Egypt	100 450	C,F,K,L*,O,Q,R,U* J*,Q*	1179 1188	SER via ? Kuurne	Spain Belgium	?	H*,J*,0*,U,W A.H.O*,Q	K: Sin	ry Haynes, Bushey Heath. Ion Hockenhull, E.Bristol.	X: Phil To	wnsend, E	
819 819	Toulouse Warsaw	France Poland	50 300	0*,U* C*	1188 1197	Szolnok Munich (VOA)	Hungary Germany	135 300	J*,û* J≭,0*,V		ila Hughes, Morden. oderick Illman, Oxted.	¥: John V	Vells, East	Grinstead.
	the state of the s	1		1	1		-			1				

Local Radio Chart

Freq (kHz)	Station	ILR BBC	e.m.r.p (kW)	Listener	Freq (kHz)	Station	ILR BBC	e.m.r.p (kW)	Listener
58	Spectrum R	1	7.50	B,E,G,J*,K,N,D,P,R	1278	Bradford (Gt.Yks)	1	0.43	
85	R.Solway	B	2.00	M,P	1305	Barnsley (Gt.Yks)	1	0.15	D,G,F
03	Cheltenham(CD603)	1	?	E,G,H,L,N,O,P,R	1305	Red Dragon (Touch)	1	0.20	G,N,P,F
03	Invicta SG (Coast)	1	0.10	B,G,J*,K*,M*,N,P,R	1323	R.Bristol (Som.Snd)	В	0.63	G, P,F
30	R.Bedfordshire(3CR)	В	0.20	B,E,G,H,I*,K L,N,O,P,R	1323	Brighton (SCR)	1	0.50	B.G.I.N.F
30	R.Cornwall	В	2.00	N,Q*	1332	Hereward R.(WGMS)	1	0.60	B,G,K*,L*,P,F
57	R.Clwyd	В	2.00	B,G,M*,O,P,R	1332	Wiltshire Sound	В	0.30	G,M*,N,P*,F
66	DevonAir R	1.	0.34	G,N	1359	Essex R.(BreezeAM)	1	0.28	G,K*,F
66	R.York	В	0.80	G	1359	Mercia Snd(Xtra-AM)	1	0.27	G*,L,O,F
29	BBC Essex	B	0.20	B,C,G,K,N,P,R	1359	Red Dragon (Touch)	11	0.20	
38	Hereford/Worcester	B	0.037	G,O,P	1359	R.Solent	B	0.85	M**,P
56	R.Cumbria	В	1.00	G,M	1368	R.Lincolnshire	8	2.00	G,F
56	R.Maldwyn	1	0.63	G,H,O,P,R	1368	R.Sussex & Surrey	B	0.50	G,1,N,F
65	BBC Essex	В	0.50	B,C,G,K,M*,N,O,P,R	1368	Wiltshire Sound	В	0.10	G,N
74	R.Kent	B	0.70	B.G.K.N.R	1413	Sunrise R.	1	0.125	E.G.1*, N.F
74	R.Leeds	В	0.50	C,G	1431	Essex R.(Breeze AM)	1	0.35	B,G,L*,K*,M*,N,P,Q*,F
74	Gloucester (3CSG)	1	0.14	H,L,O,P	1431	R 210 (CI.Gold)	1	0.14	G,N,P,F
92	Chiltern (S.Gold)	1	0.27	B,G,K*,O*,P,R	1449	R.Peterboro/Cambs	В	0.15	B,M*,P,F
01	R.Oevon	В	2.00	G,H,M*,N,P,R	1458	R.Devon	В	2.00	N,F
28	Chiltern (S.Gold)	1	0.20	B,G,K,P*,R	1458	R.Newcastle	B	2.00	M
28	R.WM	В	0.20	K*,0,P	1458	Radio WM	В	5.00	0,6
28	2CR (CI.Gold)	1	0.27	B,N,R	1458	Sunrise R.	1	50.00	B,D*,G,K*,M*,F
37	R.Cumbria/Furness	в	1.50	G,M*,P	1476	County Sound	1	0.50	F*,G,I*,M*,N,P,F
37	R.Leicester	В	0.45	B,G,L*,N,O,P,R	1485	R.Humberside	В	1.00	A,G'
55	R.Devon	B	1.00	G,N_	1485	R.Merseyside	B	1.20	D.G.L.M*,O,P.O
55	R.Norfolk	В	1.50	B,C,G,R	1485	R.Sussex & Surrey	В	1.00	E,G,N,F
55	Sunshine R	1	0.15	G,L,O,P,R	1503	R.Stoke-on-Trent	В	1.00	D,G,M*,N,O,F
73	R.Norfolk	B	0.30	B,C,G,L,N,P,R	1521	Reigate (Cty Snd)	11	0.64	G,I*,P,F
36	Brunel R (Cl.Gold)	1	0.18	G,N,O*P,R	1530	Sheffield (Gt.Yks)	1	0.74	D,G,N
45	R.Trent (Gem AM)	1	0.20	B,D,G,L*,M*,D,P,R	_1530	REssex	B	0.15	E,G,N,P,F
54	DevonAir (Cl.Gld)	1	0.32	G,N,R	1530	R.Wyvern (WYVN)	1	0.52	F*,G,I,M*,N,O,F
54	R.Wyvern (WYVN)	1	0.16	G,O,P,R	1548	Capital R (Cap G)	1	97.50	G*,K*,N,P,F
90	WABC (Nice & Easy)	1	0.09	G,I,L*,O,P	1548	R.Bristol	B	5.00	L,M*,N,Q*
90	R.Aberdeen	В	1.00	G.M*	1548	Liverpool (City G)	1	4.40	P
90	R.Devon	B	1.00	G.N.	1548	B.Forth (Max AM)	1	2.20	L* M*
90	Hallam R.(Gt.Yks)	1	0.25	G	1557	Chiltern R.(Gold)	1	0.76	M*,0*
99	R.Solent	8	1.00	B,G,N,R	1557	Southampton (SCR)	1	0.50	G, L, N, P, F
99	R.Trent (Gem AM)	1	0.25	B,G,P,R	1557	R.Lancashire	B	0.25	F'
99	Red Rose (Gold)	F	0.80	M*,P	1557	Tendring (Mellow)	1	?	G*,J*,K,F
017	Beacon R (WABC)	1	0.70	D.G.L.O.P.R	1584	Kettering (KCBC)	1	0.04	G.N.F
026	Downtown R	1	1.70	۵	1584	R.Nottingham	В	1.00	D,F*,G,N,P
026	R.Cambridgeshire	в	0.50	B,G,H,I,K,L,R	1584	R.Shropshire	В	0.50	G*,0,F
026	R.Jersey	В	1.00	G,N,R	1584	R.Tay	1	0.21	G,P*,Q*
035	NorthSound R	1	0.78	B*,G,M*	1602	R.Kent	В	0.25	F*,G,K,M*,N,P,F
035	B.Kent	В	0.50	B,G K* P.R_				· · · · ·	
035	R.Sheffield	В	1.00	C,G	Note:	Entries marked * were lo	gged d	uring darkne	ss. All other entries were
035	West Sound R	1	0.32	M*	logge	d during daylight or at da	wn/dus	k.	
107	Moray Firth R	1	1.50	B*,G,M*					
116	R.Derby	в	1.20	B*,D,G,L,M*,O,P,R	Listen	ers:			
116	R.Guernsev	В	0.50	B*.G.N.R	A: Leo	Barr, Sunderland.			
152	BRMB (Xtra-AM)	1	3.00	L,0,P	B: Cliv	e Boutell, Dovercourt.			
152	LBC (L.Talkback R)	1	23.50	B,G,I*,K,N,R	C: Ver	a Brindley, Woodhall Spa	s.		
152	Piccadilly R(Gold)	10	1.50	D	D: Ma	rtin Dale, Stockport.			
152	R.Broadland	1	0.83	B,M*,R	E: Joh	n Eaton, Woking.			
61	Brunel R. (Cl.Gold)	1	0.16	G.P.R	F: Ale	Griffiths, Inverness.			
61	R.Bedfordshire(3CR)	B	0.10	B,G,K,P,R	G: Ger	ry Haynes, Bushey Heat	h.		
161	R.Sussex & Surrey	B	1.00	B,G,N,R		on Hockenhull, E.Bristol			
161	R.Tay	ī.	1.40	B*,M*,P,Q*		la Hughes, Morden.			
161	Humberside(Gt.Yks)	1	0.35	F*		derick Illman, Oxted.			
170	Hi Wycombe(1170AM)		?	G*,R		s Lockley, Broxbourne.			
170	Portsmouth (SCR)	1	0.12	G,N,R		s Lockley, Cannock.			
170	R.Orwell (SGR)	li	0.28	B,G		die McKeown, Newry.			
170	Signal R.(S.Gold)	1	0.20	D,G,L*,O,P		orge Millmore, Wootton,	loW		
242	Invicta Snd(Coast)	li	0.32	B,G,R		Morris, Rowley Regis.			
242	isle of Wight R.	i	0.50	G.N		rtin Price, Shrewsbury.			
251	Saxon R. (SGR)	1	0.76	B,G,K,P,R		Smyth, Co.Fermanagh.			
260	Brunel R (Cl.Gold)	i	1.60	ь,u,к,r,n М*		m Wells, East Grinstead.			
260	Sunrise R		0.29	B,G,N,O,R	11. 001	., rrens, sest ermstedu.			
260	Marcher Snd (Gold)	1	0.64	D,P,Q*					

Transatlantic DX Chart

Freq kHz	Station	Location	Time UTC	DXer	Freq kHz	Station	Location	Time UTC	DXer
		USA			940	CBM	Montreal, PQ		· E
770	WABC	New York, NY	-	E	1050	CHUM	Toronto, ON		E
850	WHDH	Boston, MA		E	1060	CJRP	Quebec, PQ		E
1010	WINS	New York, NY	0151	A,D,E	1140	CBI	Sydney, NS		E
1030	WBZ	Boston, MA	*	E	1375	RFO	St.Pierre/Miguelon	0206	D,E
1050	WEVD	New York, NY	0154	A,D,E	1380	CFDA	Victoriaville, PQ	+ 5	E
1090	WBAL	Baltimore, MD	0158	D,E,F	1380	CKPC	Brantford, DN	0236	A
1130	WBBR	New York	0234	A,D,E,F	1390	CHOO	Aiax, DN		E
1180	WHAM	Rochester, NY		E	1400	CBG	Gander,NF		E
1500	WTOP	Washington, DC	0100	E.E	1410	CIGO	Pt.Hawkesbury, NS	1.	E
1510	WSSH	Boston, MA	0240	A,B,D,E,F	1480	CHRD	Drummondville, PQ		E
1520	WWKB	Buffalo, NY	0210	D.E	1510	CJRS	Sherbrooke, PQ		E
1560	WOEW	New York		E					
							C.America & Caribbean.		
		Canada			800	TWR	Bonaire, Ned. Antilles.*	E	
560	CHVO	Carbonear, NF		E	1610	Caribbean Beacon	The Valley, Anguilla		E
580	CJFX	Antigonish, NS	•	E					
590	VOCM	St.John's, NF	0132	A,D,E			South America		
500	CBNA	St.Anthony, NF	*	E	780	YVMN R.Coro	Coro, Venezuela		E
520	CKCM	Grand Falls, NF		E	1470	R.Vibracion	Carupano, Venezuela		E
540	CBN	St.John's, NF		E	1500	R.Dos Mil (2000)	Cumana, Venezuela	*	E
650	CKGA	Gander,NF		E					
590	CBF	Montreal, PQ	0243	A	* Hear	d between 2300 and 02	200UTC		
710	CKVO	Clarenville, NF	0140	D,E					
720	CHTN	Charlottetown, PEI		E	DXers				
740	CHCM	Marystown, NF	0145	D,E		fed Bardy, N.London.			
/50	CBGY	Bonavista Bay, NF	+	E		Ron Damp, Worthing.			
910	CHRL	Roberval, PQ		E		Ron Galliers, Islington.			
920	CJCH	Halifax, NS		E	D152: 0	Gerry Haynes, Bushey	Heath.		
930	CFBC	St.John, NB	0149	C,D,E	E173: F	aul Logan, Lisnaskea.			
930	CJYO	St.John's, NF	0136	A,B,D,E,F	E177 - E	lov Merrall, Dunstable			

Philippines 15.410 (Chin to China 1100-1700) SIO322 at 1130 by **Philip Rambaut** in Macclesfield.

After mid-day, R.Austria Int via Moosbrunn 15.450 (Ger, Eng, Fr to Far East 1200-1500) was 33433 at 1230 in Ross-on-Wye; Israel R, Jerusalem 15.640 (Eng to Eu, USA 1400-1425) 55555 at 1408 in Norwich; AIR via ? 15.120 (Eng to SE.Asia 1330-1500) 43333 at 1409 in E.Worthing; RCI via Sines 15.325 (Eng to Eu, M.East, Africa 1430-1500) 33433 at 1430 in Chester; Voice of Greece, Athens 15.630 (Gr, Eng to M.East, E.Africa 1400-1450) 55444 at 1437 in Woodhall Spa; R.Moscow Int 15.345 (Eng WS 0830-1600) 44444 at 1430 in Morden; KTWR Agana, Guam 15.610 (Eng to S.Asia, India 1500-1700) 24222 at 1549 in Newry; R.Veritas Asia, Philippines 15.140 (Pil + Eng ident 1502-1530, also 1530-1600 Sat/Sun/Mon) 33344 at 1559 in Gibraltar; China R.Int via Mali 15.130 (Eng to E/S.Africa 1600-1657) 5333 at 1607 in Bushey Heath; Africa No.1 via Moyabi 15.475 (Fr to W.Africa 1600-1900) 35443 at 1620 in Woking.

35443 at 1620 in Woking. Later, WRNO, New Orleans 15.420 (Eng to E.USA, Eu 1600-2300) was 34433 at 1722 in Oxted; BBC via Ascension Is 15.400 (Eng to Africa 1500-2315) SIO334 at 1745 in E.London and via Skelton 15.070 (Eng to E.Eu, M.East 0600-2315) 25322 at 2305 by **Simon Hockenhull** in E.Bristol; Channel Africa, Johannesburg 15.240 (Eng to W.Africa 1600-1755) 34232 at 1748 in Middlesbrough; WWCR, Nashville 15.685 Eng to Eu 1100-0000) 33333 at 1820 in Stalbridge; RNB Brasilia, Brazil 15.265 (Eng, Ger to Eu 1800-2020) SIO343 at 1855 in Edinburgh; RAI Rome 15.340 (Ar to Nr East 1910-1930) 44333 at 1909 in Islington; RAE, Buenos Aires 15.345 (Eng, It, Fr, Ger to Eu, Africa 1800-2300) 34322 at 2015 in Bridgwater; VOA via Greenville 15.245 (Ar to N.Africa 1800-2200) 22231 at 2050 by **Peter Pollard** in Rugby; R.Havana Cuba 15.165 (Eng to Eu 2100-2200) 24432 at 2110 in Stirling.

Good reception from many areas was also noted in the **13MHz (22m)** band, R.Australia was logged on 13.605 from Darwin (Eng, Chin to Asia 0900-1400) as 35533 at 0924 in Wallsend and SIO444 at 1150 in Rowley Regis; also on 13.755 from Carnarvon (Kh, Eng to S.Asia 1230-1430) was 54344 at 1422 in Norwich. Also heard here were Monitor R.Int

Also heard here were Monitor R.Int via KHBI 13.615 (Eng to Oceania 0800-1000), 33222 at 0800 in Mordeh and via WCSN 13.770 (Eng [Fr Sun] to Africa 2000-2057) SIO444 at 2015 in Edinburgh; SRI via Sottens? 13.635 (Eng, Fr, Ger to F.East 1100-1230) 52433 at 1112 in Co.Londonderry; R.Bulgaria, Sofia 13.645 (Eng to USA, Aust 1130-1300) 32323 at 1256 by **Leo Barr** in Sunderland; WWCR, Nashville 13.845 (Eng to USA 1200-0100) 23333 at 1456 in E.Worthing; R.Nederlands via Flevo 13.700 (Eng to S.Asia 1330-1625) 33333 at 1600 in Rugby; WEWN, Birmingham 13.615 (Eng to USA 1600-1755) 44333 at 1743 in Bushey Heath; R.Austria Int via Moosbrunn 13.730 (Ger, Eng, Sp, Fr to S.Africa 1800-2200) 42222 at 1930 in Newry; DW via Sines 13.610 (Ger to Africa 1800-2000) 32222 at 1945 in Stalbridge; VOA via Selebi-Phikwe 13.710 (Eng to Africa 1600-2200) 45444 at 1946 in Woking; China R.Int via Fr.Guiana 13.685 (Sp to S.Am 0200-0255) 33333 at 0235 in Kilkeel.

Some broadcasts to Europe in this band come from R.Austria Int via Moosbrunn 13.730 (Ger, Eng, Fr, Sp 0400-1700) 45544 at 1230 in Ross-on-Wye; Croatian R, Zargreb 13.830 (Cr [Eng ???] 24hrs) 55555 at 1700 in Lisnaskea; UAE R.Dubai 13.675 (Eng 1600-1640) 54444 at 1635 in Barton-on-Humber; WHRI, South Bend, 13.760 (Eng 1700-0000) 33223 at 1730 in Islington; R.Kuwait via Kbad 13.620 (Eng 1800-2100) 45444 at 1900 in Bridgwater; RCI via Sackville 13.650 (Fr. Eng 2030-2230, also to M.East, Africa) 25332 at 2130 in Chester

Quite a number of the **11MHz (25m)** signals are meant for Europe They include R.Bulgaria Int, Sofia 11.720 (Eng 0500-0630 also to USA) 43443 at 0615 in Kilkeel; BBC via Limassol 11.780 (Eng 0600-0730) 44333 at 0640 by Robin Harvey in Bourne also via Skelton 12.095 (Eng 0400-2315) 44444 at 1102 in Co.Londonderry and 55555 at 1605 Gibraltar; R.Moscow Int 12.020 (Eng WS 0800-1300) heard at 1028 by In Gipfattar; R.Moscow Int 12:020 (Eng WS 0800-1300) nearo at 1028 by **Tim Bucknall** in Congleton; R.Prague, Czech Rep 11:990 (Eng 1130-1157) 54444 at 1130 in Morden; RCI via Sines 11:915 (Eng 1430-1500, also to M.East, Africa) 45444 at 1440 in Chester and via Sackville 11:945 (Eng, Fr 2130-2300, also to M.East, Africa) SIO333 at 2224 by **Julian Wood** in Elgin; Israel R, Jerusalem 11:587 (Eng 1800-1815, also to W.USA, W.Asia) SIO444 in E.London, 11:585 (Eng 2000-2030, also to NSA) 4444 at 2020 a lano to USA) 4444 at 2020 in E.Worthing and 11.675 (Eng 2230-2300, also to USA) SIO443 at 2240 in Rowley Regis; AIR via Bangalore 11.620 (Eng, Hi 1745-2230) 44333 at 1840 in Middlesbrough; R.Damascus, Syria 12.085 (Eng 2008-2108) 34332 at 2049 in Oxted; R.Japan via Moyabi 11.925 (Eng 2100-2155) 55355 at 2111 in Newry; VOFC Taiwan via

11.925 (Eng 2100-2155) 55355 at 2111 in Newry, VOPC nawari via Okeechobee 11.915 (Eng 2200-2300) 44344 at 2200 in Appleby. While beaming to other areas KTWR, Agana 11.805 (Eng to S.Pacific 0855-1000) was logged as 23332 at 0930 in Stirling; R.Tunisia Int via Sfax 11.550 (Ar to N.Africa? 0430-2300) SIO333 at 0941 in Rotherham; HCJB Quito 11.925 (Eng to Caribbean 1130-1600) SIO344 at 1235 in Edinburgh; R.Australia via Carnarvon 11.660 (Eng to S.Asia 1430-1800) 24292 at 145 in Jetise to seat 11.657 (Eng to Rotherham; 43433 at 1445 in Islington and 11.695 (Eng to Pacific 1430-2055) 32232 at 1704 in Norwich; R.Pakistan, Islamabad 11.570 (Eng to M.East 1600-1630) 35333 at 1607 in Barton-on-Humber; Voice of Mediterranean, Malta 11.925 (Eng. Ar to N.Africa 1400-1600) SIO333 at 1400 in Co.Fermanagh; BBC via Lesotho 11.940 (Eng to S.Africa 0700-1830) 34323 at 1729 in Woodhall Spa and via Ascension Is 11.750 (Eng to S.America 2200-0330) 24322 at 2350 in E.Bristol; R.New Zealand Int 11.735 (Eng to Pacific areas 1850-2137) 24222 at 1900 in Bushey Heath; Israel R, Jerusalem 11.675 (Eng to Russia, W.Asia 2000-2030) SIO322 at 2000 by **Francis Hearne** in N.Bristol; R.Nac da Amazonia, Brazil 11.780 (Port 0900-0200) 33333 at 2040 in Lisnaskea; R.Anhanguera, Brazil 11.830 (Port 0800-0300) 24212 ar 2340 in Bridgwater; RAE Buenos Aires 11.710 (Eng to USA 0200-0300) 43433 at 0210 in Ross-on-Wye.

R.New Zealand's 9MHz (31m) broadcast to Pacific areas on 9.700 (Eng 0659-1206 [includes relay of BBC WS *News Desk* 1100-1130]) was 22322 at 0855 in Sunderland, SIO233 at 1030 in Edinburgh, SIO111 at 1120 in Macclesfield and 25552 at 1203 in Wallsend, Later, the signal on 9.655 (Eng to Pacific 1650-1850) was SIO222 at 1655 in Rotherham. In contrast, R.Australia via Carnarvon on 9.510 (Eng, Chin to Asia 0900-1200) was logged as 44434 at 1145 by George Tebbitts in Penmaenmawr; also 9.770 (Eng to Asia 1430-1600) as 44444 at 1436 in E.Worthing,

E.Worthing. Also logged here were HCJB Quito 9.745 (Eng to S.Pacific 0715-1125) 43333 at 1049 in Co.Londonderry; Yemen R, Sana'a 9.780 (Ar to M.East 1000-2145 [Eng 2100-2135]) 44333 at 2107 by **P.Gordon Smith** in Kingston; RFI via Moyabi, 9.790 (Fr to Africa 2000-2300) 34444 at 2134 by **Fred Pallant** in Storrington; UAE R, Abu Dhabi 9.605 (Eng to NW.USA 2200-0000) 'very good' at 2215 by **G.Rowland** in Buckley; Voice of Turkey, Ankara 9.445 (Eng to USA 2300-0000) 55555 at 2300 in Appleby; R.Novas de Paz, Brazil 9.515 (Port 0900-0300), beard at 0100 in Lisnaskea heard at 0100 in Lisnaskea.

Broadcasts to Europe come from R.Vlaanderan Int, Belgium 9.925 (Eng [Fr Sun] 1000-1030) 44333 at 1000 in Morden; BBC via Limassol 9.660 (Eng 0700-1515) 23222 at 1021 in Barton-on-Humber; R.Jordan 9.660 (Eng 0700-1515) 23222 at 1021 n Barton-on-Humber; H.Jordan via Al Karanah 9.560 (Eng 1500-1730) 44444 at 1601 in Woodhall Spa; SNBC Ondurman 9.165 (Eng 1800-1900) 43443 at 1800 in Stirling; R.Portugal via Sines? 9.780 (Eng 1900-1930) 55434 at 1900 in Ross-on-Wye; Monitor R.Int via WSHB 9.355 (Eng 1900-2200) 44333 at 1930 in Oxted; VOA via Gloria, 9.700 (Eng 1700-2100) SIO444 at 2000 in N.Bristol; BSKSA Riyadh 9.870 (Ar 1800-2300) 33333 at 2035 in Rugby; R.Moscow Int 9.550 (Eng WS 1630-2300) heard at 2100 in Congleton; R. Nikosców Int 9.850 (Eng 2200-2300) neatá at 2100 in Octigletoin, R. Okraine Int 9.860 (Eng 2200-2300) 34343 at 2200 in Middlesbrough; R. Cairo via Abis 9.900 (Eng 2115-2245) 43343 at 2204 in Bourne; AIR via Delhi? 9.950 (Eng 2045-2230) 33332 at 2215 in Stalbridge. In the **7MHz (41m)** band WYFR via Okeechobee 7.355 (Eng to Eu

0600-0800) 34343 at 0723 in Bourne; WJCR, Upton 7.490 (Englis E.USA 2100-1000) 24322 at 0951 in Sunderland; WHRI, South Bend 7.315 (Eng to E.USA 2000-1300) SIO433 at 0959 in Macclesfield; R.Australia via Carnarvon 7.260 (Eng to S.Asia 1430-2100) 33433 at 1900 in E.Bristol; R.Moscow Int 7.205 (Eng WS 1900-2030) SIO444 at 1915 in N.Bristol; Voice of Israel, Jerusalem 7.465 (Eng to W.Eu, USA 2000-2030) 55555 at 2000 in Appleby; Monitor R.Int via WSHB 7.510 (Eng to Eu, E.USA 2100-2055) 4444 at 0414 at 0414 2255) 44444 at 2145 in Rugby; Voice of Nigeria, Ikorodu 7.255 (Ha to W.Africa 2200-2300) 22342 at 2200 in Storrington; AIR via Aligarh? 7.412 (Hi, Eng to Eu 1745-2230) 44434 at 2210 in Penmaenmawr; R.Ukraine (III), Ling to Eu 2200-2300) SIO554 at 2220 in Rowley Regis; R.Prague, Czech Rep 7.345 (Eng to USA 0000-0030) SIO333 at 0000 in

The **6MHz (49m)** logs included RTL via Junglinster 6.090 (Fr to Europe 24hrs) 44444 at 1020 in Rugby; R.Nederlands via Flevo 5.955 (Eng to Eu 1130-1325) 45544 at 1230 in Inverness; R.Australia via Carnarvon (Eng to S.Asia 1630-2100) 23332 at 1845 in E.Bristol; BBC via Antigua 5.975 (Eng to C.Am 2000-0430) 22332 at 2240 in Woking; WEWN, Birmingham 5.825 (Ger to Eu 2300-0000) 34323 at 2335 in Sunderland; R.Prague, Czech Rep 6.055 (Eng to USA 0000-0030) 55444 at 0015 in Penmaenmawr.

Tropical Bands Chart

3240 TWR Shona Swaziland 1945 L/L (Ad Granuco Columbia 2030 O.M.(Ad Star) Columbia 2030 C.M.(Ad Star) Columbia 2030 R.C.(Columbia) 2030 C.C.MALLO 4855 ART (Columbia) 2030 C.C.MALLO 2030 R.C.(Columbia) 2030 C.C.MALLO 2030 R.C.(Columbia) 2030 C.C.MALLO 2030	Freq MHz	Station	Country	UTC	DXer	Freq MHz	Station	Соынту	UTC	DXer
245 ABC technics Austain 190 (KAU 446 AHB comparise Data 211 M 205 INGS Severage Notes						4.835	RTM Bamako	Mali	2115	
2150 CSS Program MX Cred 2020 MM 4460 Atta Entitity insta 1033 2000 MM State Dista						4 840	Heilopojiano, Harbin	China	2215	
1255 Ribburson Brail 0021 AM 456 Rinkschultung Margen Margen <td></td> <td></td> <td></td> <td></td> <td></td> <td>4.840</td> <td></td> <td></td> <td>1638</td> <td></td>						4.840			1638	
12:00 CPS1, Beijng Dran 200 HK Sale Lumpur Makeya 185 BALK 12:00 FRAGE Mark Mercin Sale Filter Mark Mark 1200 Filter Mark Mercin CLU AL 1200 Filter Mark Mercin Filter Mark Mercin <td< td=""><td></td><td></td><td></td><td></td><td></td><td></td><td></td><td></td><td></td><td></td></td<>										
1228 R.J.C.B. Duis Equation DH 486 OPM Mountabetter Marines 220 ALLB 1238 AR.D. Duit ARAD 100 D.K.M.D.U. 488 File Marines Carrent 000 C.K.R.D. 1238 AR.D. Duit 105 M.K.M. 488 Carrent Carrent 000 C.K.R.D. 1238 AR.D. Duit 105 M.K.M. 488 Carrent Carrent 000 C.K.R.D. 1238 AR.D. Duit 100 D.K.M.G. 489 Carrent Carrent 000 C.K.M.D. 1239 R.D. Duit 100 D.K.M.M. 489 Carrent Data 000 D.K.M.D. 1230 R.D. Duit Carrent Data										
122 AFE 123 AFE 124 <td></td> <td></td> <td></td> <td></td> <td></td> <td></td> <td></td> <td></td> <td>2207</td> <td></td>									2207	
3/20 SAIC Grange Meyerton SAIres 1934 (M.S.) 488 Farce Charl 200 C.K.C.RU 3/20 SAIR Grange Meyerton SAIR 1939 M.M. 448 Carcel										C.M.R
2135 AR Bouwinf India 159 M 485 Carreel Commis 000 0.LMAR 2130 AR Luchow India 0100 0.LMAR 420 K. Concome Commis 020 0.LMAR 420 K. Concome Enclared 020 C. Concome 020 Concome <t< td=""><td></td><td></td><td></td><td></td><td></td><td></td><td></td><td></td><td></td><td>CHKORU</td></t<>										CHKORU
318 All Luckow Inia 010 0.K.M.Q. 4478 R.Prome. B.W.W.B. 2010 Banin 2213 C.U.M.Q.W. 3255 BB/L.V.B.Mazru Laonto 220 C.K.K.Q.W. 4378 R.Prome. Baukar 200 M.K.G. 200 Disa 200 Disa 200 Disa 201 H.K.S.B.W. Heiler Heiler Promotional State Promotional State <td></td> <td></td> <td></td> <td></td> <td></td> <td></td> <td>Caracol</td> <td>Colombia</td> <td>0030</td> <td>C,R</td>							Caracol	Colombia	0030	C,R
320 R.Prongeng M. Kara 1950 H 46.85 R.Praima, Ba Yata Baral COO M. Mara 320 AR Cohm Edits, and Coll. CLK.M.M. 4395 M. Bangdesh Bangketen 150 K.M. 320 AR Schule Status 4395 M. Bangdesh Bangketen 150 K.M. 320 AR Schule M.M. 4885 R.Dakaza Astrans Bangleten 150 K.M. 320 R.Dahada, Mergi N.G.G.M. 4885 R.Dakaza Astrans Bangleten 150 K.M. 4885 R.Dakaza Astrans Bangleten 150 K.M. 3207 R.Dahada S.G.S.G.M.R. 4895 Natures Dahada 150 K.M. 150<										
3255 BG / vi Missruu Laschin 200 CLKM LU 487 R Brugherh Ensider P 150 H 3258 All Kohns India 153 M 427 R Brugherh Ensider P 150 H 327 S.S. Byshow Month N.Came 158 M All Songer India 155 K 327 All Songer India 155 K MA 488 Charase Arrans Barged P 155 M 327 All Songer India 150 D.K.M.Q 488 Charase Arrans 156 M 3207 All Songer India 150 D.K.M.Q 488 Songer India 155 M 3335 TVM Songer Songer 150 D.K.M.Q 488 Songer India					U, K, M, C					
310 Riccore di Dierette Ecuator 2720 B. Caudor 2720 D. C. D. M. Garse 196 K. M. 488 R. Date de Para Brazil C. D. M. 1 317 R. S. Bajbands, Merid M. Garse 196 M. 488 R. Datera & Arman Brazil C. D. M. M. 2 317 A. M. Singer, M. 1 B. Garse 196 M. 4 R. B. C. D. M. 4 R. M. 4 R. D. M. 4				2020	C,I,K,M,Q,U	4.875	V. of Jinling	China	1530	Н
1270 SVAMEC I, Numba										
3/29 R. Subbands, Meroli M. K. Gurnes 190 M. J. 488 Clusters is and the second seco										
3200 R.Currari Gutamata 0150 D.H.J.M.Q. 4485 KE Nicob Karne 1850 M.D. 3315 A.R.Brogs Nameta Serial Lorde 201 C.D.J.J.M.X.X 4485 Riseria Maria Biol PLO Maria Biol Biol <t< td=""><td>3.276</td><td>R.S.Highlands, Mendi</td><td></td><td>1908</td><td>M</td><td>4.885</td><td>.R.Difusora Acreana</td><td>Brazil</td><td>0225</td><td>M</td></t<>	3.276	R.S.Highlands, Mendi		1908	M	4.885	.R.Difusora Acreana	Brazil	0225	M
313 Alf Bhogal India 000 D.G.K.Q. (4.8) Filt Prints vis Globol 000 D.G. 3135 SER Societ Surversion Surv										
1316 Substrate Stern Lone 211 C.D.M.J.W.X 485 R.Bare, Manass, Brazil Brazil, Bra										
335 TWR Swalined 025 LS 485 ARK Autorsong India 2020 FC unande, Dea Calable Contact Contact <td>3.316</td> <td>SLBS Goderich</td> <td>Sierra Leone</td> <td>2211</td> <td>C,D,H,J,M,U,X</td> <td>4.895</td> <td>R.Bare, Manaus</td> <td>Brazil</td> <td>0226</td> <td>M</td>	3.316	SLBS Goderich	Sierra Leone	2211	C,D,H,J,M,U,X	4.895	R.Bare, Manaus	Brazil	0226	M
315 PRI Farnate Indonesia 236 S. 485 Hanoil Ventam 1805 H. 3255 R. Kursteng India 1830 K.M.O. 4890 States R.C. Relaxes R.C. </td <td></td>										
330 R.Cumards, Doas Exuador 0155 D 4.885 Peastan BC Peastan B15 K.M. 3356 A.R.Kursey India 150 K.M. 430 A.R.K.Yojanna Dirad 150 K.M. 3356 R.R.Kursey Mdagazy Mdagazy 200 K.A.M. 3356 R.D.Frisher C.M.W.R. 4310 A.R.K.Yojanna Dirad 200 K.A.M. 3356 R.D.Frisher Guaran 2130 C.D.M.R.R. 4315 Seguedy Dirad 220 K.A.M. 3368 R.D.Frish Guarante 110 M 4515 Vice al.Krya Kerya Kerya <td></td>										
3296 R. Botswann [*] Gabronn [*] Gabronn [*] Gabronn [*] Gabronn [*] Common Co										K
3299 FfV Malagay Madagaser 1/4 LX 410 All Japar India 150 C, K, MA 3355 Relatio, La Jolin, La Jolin, La Jolin, La Jolin, K 4515 RAnhangara, Brazil, Laska, La Jolin, La Jolin, K All Standar, Karahangara, Brazil, Laska, La Jolin, La Jolin, K AL.0.0.2.1 B. 3365 GBCR, Z.; Garan Garan Caran Garan Caran Garan Caran Garan Caran										
335 Richeldé, La Julia Cuba 0130 D.R. 4910 R.Zambia Lugake Zambia Zambia <thzambia< th=""> <thzambia< th=""> Zambia</thzambia<></thzambia<>										
3265 GBR R-2 GBana 220 CLM.4PLR. 4915 PBS Gauge, Naming Dima 2220 ALC 0.51 3388 R.Allawo Maiawi Maiawi Namina Statu Statu Statu Statu Statu ALC 0.51 MLR.1V 3388 R.Malewi Maiawi Test Statu Statu Statu Statu Statu Statu Statu MLR.1V 3388 R.Malewing Pisto Statu Sta		R.Rebeide, La Julia	Cuba		D,R		R Zambia, Lusaka			H.K.M.U
U.Y.W 4915 GBC-LAcira Ghan 228 ALCOGL 3380 R.Malawi Malawi 1811 M 4915 Voice of Karya Karya 1853 DJM 3380 R.Malawi 1811 M 4915 Rubato Ecuador MALATV 3305 RHI Tarungkarang Indonesia 2255 RLM.00.0 1432 Rubatos Indonesia 2264 RLM.00.0 1265 RLM.00.0 1265 RLM.00.0 1260 Rubatos 1260 Ruba										
388 R. Choris Guartemale COD Constraint MLR, TV 3388 R. PG Caynene Guartan Costa R. R. Statu Ecuador C255 D 3388 R. PG Caynene Guartan Costa R. Statu Ecuador C255 D 3370 Vac du Ecuaterana Peru D155 D A. Statu Ecuation Ecuatio	3.505	000 11-2	Gilaria	2130						
328 RFIC Daynes Guian 053 R 4500 Euclady 0255 D 3280 Vicy de la Equarenzo Peru 0155 D 4505 RDifusor, Jaubaty Brail 0220 M 3210 Model Stroppere 2130 BKLMADQ 4507 RRI Jambi Indonesia 1520 M 3215 BSE Kranji Singapere 2130 KLMADQ 4507 RRI Jambi Indonesia 1520 M 3230 KGS Steul Korse 2255 H 4355 Vice of Karne Kranji 1515 D 3245 Mytecan Rado thay 2565 Rudings, Carnops Brasil 2015 D 3255 Mytecan Rado thay 2565 D All System Brasil 2010 D All System Brasil 2010 D All System D 1315 M 3255 Mytecan Rado thay System System System D					D					M.Q.R.T.V
3295 Rell Tajunglarang, Indonesia 2455 H 450 All Madras India 153 3300 Huluba'er, Helar Dina 225 M 4525 R.N.Loca, Jabata Brazil GZZ M 3300 Huluba'er, Helar Dina 225 M 4525 R.N.Loca, Jabata Brazil GZZ M 3300 Huluba'er, Helar Dina 1515 H 4350 Kurson, Jabata 1525 CL 3340 All Gonahur India 1540 H 4360 All Gonahur India 1525 D 3340 All Gonahur India 1542 L K 4500 Rutra, Campos Brazi 1623 D 1630 H.Loca K 1630 H.Loca 1630 H.Loca<										
3202 Vox de la Espanetaria Perra 0155 D 4.425 R.Dinsona, Taucharta Barall CC22 M 3315 BBD Kranji Singapore 2130 BK.LM.00.UV 4927 RNI Jannahi Indonesia 1563 MK 3330 KBS Steul Korea 2255 H 4355 Voite of Kenya Brazil 0246 D 3330 KBS Steul Korea 2255 H 4355 Voite of Kenya Brazil 0246 D 3440 AHG Gurahupur India 1512 H 4390 RAmathati India 1640 K 3556 Bekus Stethon England 2200 BL/LN/LX 4395 RMinager India 1610 K 3555 Morosizher A/A Atz, Kazaratatara 2000 LN/D.RYZ 4395 RAminager India 1610 K 3555 Morosizher A/A Atz, Kazaratatara 2000 LN/D.RYZ 4395 RAminager India India India										
315 BBC Kanji Singapee 210 BKLM0,0V 492 RHLambi Indicasia 1560 H 325 NS5 Novo Japa 1640 HM 4355 RDfLsonz.atati Brail 0240 D 330 KSS Seud Korea 2355 H 4355 Voite of Kerya Brail 1644 K 345 AH Gorahpur India 1542 L 4550 R.Martegera, Belem Brail 1646 K 3550 Bebuspest Hungart 166 S. 4370 PSS Kyniang Dina 1010 ML 3550 Bebuspest Hungart 166 S. 4370 PSS Kyniang Dina 1610 K 3550 Morsöhrerh AAzs, Kassarbart 2100 U.R 4.570 RAlunes, Kambal Dina 2010 ML 4375 PSS Kyniang Dina 1600 KA 3550 Morsöhrerh AAzs, Kassarbartar 2000 D.A. 4375 PSS Kyniang D.A.	3.870	Voz de la Esparanza	Paru				R.Difusora, Taubate	Brazil	0227	M
325 NSB Tokyo Japan 1640 H.M. 455 RUfnsora_atrai Dirai D24 D 3390 RSS Steul Korea 235 HE 4355 Vuice of Karyo Karyo Naga Naga <td< td=""><td></td><td></td><td></td><td></td><td></td><td></td><td></td><td></td><td></td><td></td></td<>										
3130 K8S Seoul Korea 2325 H 4355 Voice of Kerya 1825 C 3340 PRS Mukel Wuhan India 1542 I.K 4950 R.Marde de Dios Peru 2225 H 3340 ARI Gorahopur India 1542 I.K 4950 R.Marde de Dios Peru 2225 H 3340 Martea Radio Tati 2000 H.U.Q 4955 R.Marajara India 1000 M.U.Q 3550 Budopest Hungarr 1066 S. 4970 PRS Mining Ohno M.U.Q 3560 Markinskin Yr, A.A.K. Aszasthara 200 I.S. 75 R.J. Sale Paulo Brail 2021 M.M. 3560 Markinshi Murich W.Semany 1825 D.G. 975 R.J. Sale Paulo Brail 2036 C.M.A.M. 3580 Markinshi Murich W.Semany 1223 A.D.R.Y.Z 4930 PRS Anjang D. Dina 2206 C.M.A.M. 3580 Markinshi M.										ö
394 Vertica Radio taty 2550 ELJ.0.P.V.Z 4355 R.Cutrus, Campos Brazil 0.036 HJ.0. 3555 BBd.vis Sketon England 200 D.J.N.0.RVZ 4950 ARI Dehi India 1010 MJ.0.036 3555 Rudagesti Hungary 1665 S. 4970 PSS.Kniging China 1161 KM 3555 Rudagesti Hungary 1675 D.M.0. 4970 ARI transpar India 1100 K.M. 3555 Riburshi W.Gemany 1255 D.M.0.4 4970 Rutros, Caracs Veneturele 1210 D.M. 3507 ARF/RI, Munich W.Gemany 1262 A.D.R.Z 4980 PSS.Ring, Urungi China 1550 C.M.M. 3590 VDA Munich Germany 2205 L.N.R.Z 4980 PSS.Ring, Urungi China 1560 C.M.M.N. 3590 VDA Munich Germany 2205 L.N.R.Z 4980 RAStraing, Urungi China	3.930	KBS Seoul	Korea		H		Voice of Kenya	Kenya	1925	C
394 Vertica Radio taty 2550 ELJ.0.P.V.Z 4355 R.Cutrus, Campos Brazil 0.036 HJ.0. 3555 BBd.vis Sketon England 200 D.J.N.0.RVZ 4950 ARI Dehi India 1010 MJ.0.036 3555 Rudagesti Hungary 1665 S. 4970 PSS.Kniging China 1161 KM 3555 Rudagesti Hungary 1675 D.M.0. 4970 ARI transpar India 1100 K.M. 3555 Riburshi W.Gemany 1255 D.M.0.4 4970 Rutros, Caracs Veneturele 1210 D.M. 3507 ARF/RI, Munich W.Gemany 1262 A.D.R.Z 4980 PSS.Ring, Urungi China 1550 C.M.M. 3590 VDA Munich Germany 2205 L.N.R.Z 4980 PSS.Ring, Urungi China 1560 C.M.M.N. 3590 VDA Munich Germany 2205 L.N.R.Z 4980 RAStraing, Urungi China										K H
3590 Cinghai PBS, Xining China 2100 H, Q. 4,955 RM-registra, Belem Brazil 0000 H, Q. 3555 BK visions China 153 K, Margiatra, Belem Brazil 0000 H, Q. 3555 Rousbestriv, A Ata. Astanbara 2000 Q. M. Q. 4910 PREsturger China 153 K.M. 3560 Kinjano, PBS, Urumpi China 2050 D.M.Q. 4917 Rumbos, Carracas Venzuela 2031 M.M. 3595 BRS Station England 2020 R. 4915 PBS Strubne Dhaia 1850 Ch.M.B.M. 3595 China, Rin via S.N. Swatzerland 1840 DAZ 4980 Ecos cell Torbes Venania 1630 Ch.M.D.R. 3595 Drika, Z. Assis Barail 2206 C.M.D.R. 4980 Ecos cell Torbes Venania 1630 C.M.D.R. 3595 Drika, Z. Assis Ranial 2200 C.D.M.D. 2000										
3955 Budgaest Hungary 1005 S. 4970 PBS Xinjiang China 1613 KM 3950 Nyosobis rky AAta. Kashtstan 2010 D.M. 4970 ARtanagar India 1410 K 3960 RFF/Brits France 2559 A.D.R.Z 4975 PBS Fuzhou Dina 1633 KM 3975 BBC Skiston England 2202 R 4975 PBS Fuzhou Dina 2560 CM.D.R.V 3985 Drins, Rin via SBI Switzerland 1640 D.R.Z 4980 Februardi, Kampala Undia C.M.D.R.V 3985 Wina, Rin via SBI Switzerland 1640 D.R.Z 4980 Farai Cond C.D.M.D. 3985 Wina, Julch Germany 2250 D.R.Z 4980 Farai Cond L.D.M.D. 3985 Wina, Julch Germany 2250 D.R.Z 4980 Farai Cond L.D.M.D. 3985 Mina, S.Luru	3.950	Qinghai PBS, Xining	China	2100	H,Q	4.955	R.Marajoara, Belem	Brazil	0030	H,I,Q
3955 Navosibirsk rhy ANz. Kazakhtan 2100 Q.R. 4970 ARItanagar India Milo K 3950 Xinjiang PBS, Urungi China 2550 D. 4970 Ramobs Caracas Menzula 201 D. 3956 RF FRI, Munich With Trace 2559 AD.R.Z 4975 PS Lipbic Dubine Dina 1850 MM 3970 VA Minich Germany 2020 AD.O.R.Z 4980 PS Kinging, Urungi China 1000 C.M.I. May 3980 VA Minich Germany 2050 L.N.O.R 4980 PS Kinging Urungi China 1000 C.D.H.I.M.Q.K 3980 Shi Janasadi Oyaming BS, Urungi China 2050 Huana 1, Changaha China 2000 C.D.J.M.D. 3990 VA Jaulich Germany 2254 D.R.R 4990 RAncash Huaraz Peru 0200 C.D.J.M.D. 3990 Valanich Bertari Mongola 1100 M.G.S.S. Ninging Jana										
3900 Kinjiang PBS, Urumgi China 2550 D.M.Q. 4970 R Rumbos, Caracess Venzeulas D010 D.M.M. 3905 RFF Pris France 2559 A.D.R.Z 4975 PBS Fuzhou Drina Diso CMLDSU 3975 BBC Skinto England 2222 R 4975 PLandrak Kamaala Uganda 2006 C.M.D.SU 3985 China Rint via SRI Switzerfand 160 D.R.Z 4980 PBS Kinjiang, Urumgi China 150 C.M.J.M.G.K.W.S. 3985 China Rint via SRI Switzerfand 160 D.R.Z 4980 Harzai 160 C.M.J.M.G.K.W.S. 3985 Marang BS, Urumgi China 2250 D.R.R. 4980 RATE Samaala 2000 D.M.J.M.G.W.W.S. 3985 Marang BS, Urumgi China 2250 D.R.R. 4980 Ratenash Huaraz Peru 0220 D.M.J.M.R.W. 3985 Marang BS, Urumgi China 2255 C.J.M.M.R.W. 4980 Rate										
3955 BR Paris France 259 AD,RZ 4975 PBS Fuzhou Dina BS0 MM 3975 BBC Skotton England 202 R 4975 RUganda, Kampaia Dina 2050 CMD,RU 3985 Drina, Rinvis SB1 Switzerland 205 LND,R 4980 Forsi all Parania CD,LI,M D,RY 3985 Drina, Rinvis SB1 Switzerland 1600 D,RZ 4980 Farail Central Brazil 200 CD,LI,M D,RY 3985 Drina, Risping Indinesia 1528 M 4990 ARI Ext Sensitie India 000 D,RY 3985 Diva Sitta Germany 225 D,RZ 4990 ARI Ext Sensitie India 000 C,D,M,MD 3985 Diva Sitta Germany 225 D,RZ 4990 RAncesh, Huargz Peru 020 C,D,M,MD 3985 Diva Sitta Mina Sitta Minopola D,LR 4990 RAncesh, Huargz Diva C,D,L,MD Div	3.960	Xinjiang PBS, Urumqi	China ·	2050		4.970	R.Rumbos, Caracas	Venezuela	0210	
3375 BBC Sketton England 2202 R 4975 R Uganda, Kampala Uganda, Kampala 2005 CLM.0.RU 3980 VGA Munich Germany 2005 KLN Skinsing, Urungi China 1550 CLM. M. D.R.V 3985 SRI Barcail Central Barati Central Barati Central Pranta 1600 D.R.V 3980 DK via ulinch China 1550 M.M. 4995 R Barati Central 0000 C.D.H.M.D.R.V 3980 BBC via ulinch China 1536 M.M. 4990 Hansa I, Changsha Dina 0000 D.R.V 4005 RR PBS, Lhsa Indonesia 1544 H.J.M. 4990 R Ancash, Huaraz Peru 0200 D.U.R.V 4,980 RAccash, Huaraz Peru 0200 D.U.R.V. 4,980 RAccash, Huaraz Peru 0200 D.U.R.V. 4,980 K.A.D.R.V. 4,980 RAccash, Huaraz Peru 0200 D.U.R.V. 4,980 RAccash, Huaraz Peru 0200 D.V.										
3980 VDA Munich Germany 203 Ab.D.RYZ 4.480 PBS Xinjang, Urungi Dina 1550 C.H.K 3985 China Rinvi S.RI Switterland 1640 D.R.Z 4.490 Farail 2250 D.H.M 3980 Xinjang BS, Urungi China 2050 H.Q. 4.490 Human I, Changsha Dina 1430 Human I, Changsha Dina 1430 Human I, Changsha Dina Dina Human I, Changsha Dina Dina Link Human I, Changsha Dina Dina Dina Dina Dina Human I, Changsha Dina Dina Dina Dina Dina Dina Dina<										
Syste Sill Beromunster Switzerland 1840 D.R.Z 4.495 R.R.avil.Certral Barail 2250 D.H. 3990 Xinjang, BS, Urumgi China 1250 M.H. 4.990 Alle Ext.Service Initia 1030 H. 3995 DW via Julich Germany 1256 M.H. 4.990 Alle Ext.Service Initia 1000 C.D.J.M.D. 3995 DW via Julich Germany 2225 D.N.R.Z 4.990 RR Ext.Service Nigeria 2100 C.D.M.D. 4000 Rif Brading Infonesia 1544 H.I.M. 4.990 RAncash.Hueraz Peru 0220 D.Q.M. 4.200 Xinjiang, Urumgi China 2505 C.D.U.M.Q.R 5010 Garous Cameroon 1840 MK 4.735 K.B.Jungadang Indonesia 1710 L.S.O.Z.M.A.R 5010 Garous Cameroon 1840 MK 4.780 Yunnan PBS, Kumming China 2235 D.U.M.K 5022	3.980	VOA Munich	Germany	2203	A,D,O,R,Y,Z	4.980	PBS Xinjiang, Urumqi	China	1550	C,H,K
3990 Xinjang BS, Uzumqi China 2050 H.Q. 4990 Hena T, Changsha China 1430 H 3990 BBC via Limassol Orynus 1586 M 4990 RR Ext Service India 0000 Q.R.V 3990 BBC via Limassol Orynus 1536 M 4990 FRCN Legos Nigeria 2100 C, D.J.M.D. 4005 RRI Padang Indonesia 1544 H.M.M 4990 FRCN Legos Nigeria 2100 C, D.J.M.D. 4.081 Uran Batar 1 Mongolia 1610 M 5005 RAlegal, stammandu Nigaria 2055 J.K.U. 4.705 Xinjiang PS, Urumgi China 2305 C, D.K.M.Q.R 5010 R darangi Nigaria 2350 D.U.U. 4.755 REduc PG Fande Brazil 10050 H.K.M.D 5025 ABC Katherine Austrelia 2255 D.M.D. 4.760 Vinna PS, Kunming Dhine 2223 La Vixix Usaherine Austrelia </td <td></td>										
3950 BBC via Linassol Operation 1636 M 4990 AIR Ex Service India 0000 Q,Q,M,U 4005 RRI Padang Indonesia 1544 H,IM 4990 FRCN Legos Nigeria 2100 C,D,JM,D 4005 RRI Padang Indonesia 1544 H,IM 4990 RAcesh, Huaraz Peru 0220 D AR,TU 4200 Xinjiang PS, Jrungi China 0100 D 5005 RAcesh, Huaraz Peru 0220 D H/M 4705 Xinjiang, Drungi China 2300 C,D,M,M,QR 5010 Guangri 2, Nanning China 2365 H/M 4735 REdu CP Grande Brazil 0005 D,H 5020 La Voix du Sahel Niger a 1855 K.M.D 4750 Yunnan PS, Xunning Dhine 2323 H,K.M 5025 Rabelde, Habana Cuba 020 D.M.A 4700 Yunnan PS, Xunning Dhine 1510 L,K.M 502										
1005 RRI Padang Indonesia 1544 H.I.M 4.990 R.Ancash. Huaraz Paru 0.20 0.01 4.035 Xizang PBS, Lhasa Tibert 2334 D.Q.R 4.900 R.Ancash. Huaraz Paru 0220 D.Q. 4.200 Xinjiang PBS, Linungi China 2335 C.D.I.M.Q.R 5100 Raroua Cameroon 1840 M.M. 4.735 Xinjiang, Urungi China 2335 C.D.I.M.Q.R 5101 Guangri, Z.Nanning China 2345 H.K. 4.735 RRI Ujungpadang Indonesia 1510 H.K.M.D 5020 Rarakou Berin<		BBC via Limassol					AIR Ext. Service			
405 Xizang PBS, Ibasa Tibet 2334 D,Q.R. 4990 R.Ancash, Huaraz Peru 0220 Tibet 4.081 Ulan Batar 1 Mongolia 1610 M 5005 R.Nacional, Bata Eq.Guinea 2055 J.X.U 4.080 Xinjiang PS, Urunqi China 2335 C.D.J.M.Q.R 5010 R.Garoua Cameroon 1840 MK 4.700 ARAfghanistan, Kabul Afghanistan 1917 U 5025 ABC Katherine Australia 2356 D.U.M. 4.735 K.Ridu CP Frande Brazil 0005 D.H 5022 R.Parakou Benin 1956 B,C.D.H.M. 4.780 Yuman PBS, Kunning China 2232 H.K.M.D. 5025 R.Bedide, Hebana Cuba 0230 D.M. 4.780 Yuman PBS, Kunning China 2231 H.K.M.D. 5025 R.Bedide, Hebana Cuba 0230 D.M. 4.780 WR Svaziland C.J.K.M.Q.R 5025 R.J.M.R.Mapia <td></td> <td></td> <td></td> <td></td> <td></td> <td>4.990</td> <td>FRCN Lagos</td> <td>Nigeria</td> <td>2100</td> <td></td>						4.990	FRCN Lagos	Nigeria	2100	
4.200 Xinjiang PSS, Urumqi China 0110 D 5005 R.Napad, Kathmandu Napad, Kathmandu Napa						4.990	R.Ancash, Huaraz	Peru	0220	
1500 Kinjiang BS, Urumaj China 2335 C,D,J,M,Q,R 5010 Garoua Carroon 1840 M 4.735 Xinjiang, Urumaj China 2300 C,D,K,M,Q,R 5010 Guagyi 2, Nanning China 2345 H,X 4.736 R.Educ CP Grante Brazi 0005 D,H 5020 L2 Voix du Sahel Ninger 1855 K,M,D 4.756 R.Linuppadang Indonesiz 1510 H,K 5025 R.Parakou Benin 1958 B,C,D,H,M 4.760 ALW Monrovia Liberia 2131 C,J,KM,Q,R 5025 R.Rebelde, Habana Cuba 0230 D,M 4.770 FRCN Kaduna Nigeria 2117 C,FJ,M,Q,R/U 5025 R.Rabelde, Habana Cuba 0230 D,M,Q,R,U 4.770 FRCN Kaduna Nigeria 2117 C,FJ,M,Q,R/U 5035 R.Aparecida Brazil 0724 M 4.770 FRCN Kaduna Nigeria 2117 C,FJ,M,Q,R/U 5035										
4,735 Kinjang, Urumpi China 200 C.D,K,M,Q,R 5010 Guangxi 2, Nanning, China 2345 H,K 4,740 R.Afghanistan, Kabul Afghanistan 1917 U 5020 PSS-Jiangxi Nanchang, China 2350 D,LQ 4,755 R.Elu CP Grande Brazil 0005 O,H 5025 R.Parakou Benin 1956 K,MQ 4,760 Vinnen PSS,Kumming China 2232 H,KMO 5025 R.Parakou Benin 1958 B,C,D,H,M 4,760 Vinne Suzziand 2141 K,MU 5025 R.Parakou Benin 1958 B,CD,H,M 4,760 TVR Swaziand 2141 C,LJ,KM,Q,R 5025 R.Parakou, Kampale Uganda 1942 R 4,770 RKunial, Bolivar Vinezuela 2146 C.M. 5030 BBS Thimpu Bhutan 1354 K 4,770 RKunial, Bolivar Vinezuela 214 K,MU 5045 R.Paraetoia Brazil 0724 M 4,780 RTD Djbouti 2000 L <td></td>										
1755 REdu C P Grande Brazil 0005 D,H 5020 La Voix du Sahel Niger 1855 K,M,D 4755 RRI Ujungpadang Indonesia 1510 H,K 5025 ABC Katherine Austrelia 2355 D 4760 Vinnen PBS,Lumming China 2351 K,M,D 5025 R Parakou Berin 1968 B,C,D,H,M 4760 Vinne PBS,Lumming China 2131 C,J,K,M,Q,R 5025 R Naparada, Kampala Uganda 1942 R 4760 TWR Swaziland 2141 H,MU 5025 R Naparadia, Kampala Uganda 1942 R 4770 FRCM Kaduna Ningeria 2117 C,FJ,MQ,RU 5035 R Janecida Barazil 0724 M 4770 FRCM Kaduna Ningeria 2117 C,FJ,MQ,RU 5035 R Janecida Brazil 0724 M 4780 RTD Djbouti 201 U 5047 R Togo, Lome Togo 2200 C,D,M,Q,R,U 4785 Calain Porto Velho Arazi Stop, AIR Ai	4.735		China			5.010				H,K
4755 RII Ujungpadang Indonesia 1510 H.K 5025 ABC Katherine Austelia 2255 D 4760 AIR Pol Blair India 1651 K.M 5025 R.Parakou Benin 1956 8,C,D,H,M, 4760 AIR Port Blair India 1651 K.M 5025 R.Parakou Benin 1956 8,C,D,H,M, 4780 TVR Swaziand 2141 C,J,K,M,Q,R 5025 RUgenda, Kampale Uganda 1942 R 4770 TVR Swaziand 2146 C.M 5030 BBS Thimpu Bhutan 1354 K 4770 R.Mundial, Bolivar Venezuela 0211 K,MU 5045 R.Dutura do Para Brazil 0724 M 4780 RTD Djbouri 2001 U 5047 R.Togo, Lome Togo 2200 C,D,J.M,Q.R.U 4785 Calan Poto Velho Brazil 0720 M 5050 RTarasmia Tanzania Brazil										D,I,Q
4,760 Yunnan PBS, Kumming China 223 H,K.M.0 5.025 R.Parakou Benin 1956 B,C.D,H.M. 4,760 LVA Monrovia Liberia 1india 1651 K.M. 5.025 R.Parakou Benin 1956 B,C.D,H.M. 4,760 LVA Monrovia Liberia 2131 C.J.K.M.Q.R 5.025 R.Rebelde, Habana Cuba 0.20 D.M. 4,760 FIXM Swaziand 2141 H,M.U 5.025 R.Rabelde, Habana Cuba 0.20 D.M. 4,770 RCN Kaduna Nigeria 2117 C,F.J.M.Q.R.IU.Z 5.035 R.Bangui C.Africa 2200 C,D.J.M.Q.R.U 4,770 RTM Bamako Maii 2001 U 5.045 R.Clutura do Para Brazil 0.224 D.M.O. 4,780 RTD Dijbouti 2001 U 5.045 R.Clutura do Para Brazil 0.224 D.M.O. 4,780 ARTM Bamako Maii 2200 L.J.M.Q.R.U 5.055 RFO Cayenne(Matoury) Fr.Guiana 015 C.P.J.M.Q.R.U 4,7										
4,760 EUVA Monrovia Liberia 2131 C,J,K,M,Q,R 5025 R.Rebelde, Habana Cuba 9230 D,M 4,760 TWR Swaziland 2141 H,M,U 5025 R.Rebelde, Habana Uganda 1942 R 4,760 TWR Swaziland 2141 C,M 5025 R.Buganda, Kampala Uganda 1942 R 4,770 R.Mundial, Bolivar Venezuela 0219 M 5035 R.Bangui C.Africa 2200 C,D,J,M,Q,R,U 4,770 R.Monci, Libreville Gabon 2121 K,Mu 5045 R.Cutrura do Para Brazil 0224 D,M,Q,R,U 4,780 Rain Porto Velho Brazil 0200 LJKM,Q,R,U 5050 All Raizawi India 0120 D,M 4,785 Caiari Porto Velho Brazil 0200 D,K,M,Q,R,U 5050 All Raizawi India 0120 D,M 4,780 Alr Shillong India 1655 M 5055 RF0 Cayenne(Ma	4,760	Yunnan PBS, Kunming		2323	H,K,M,D					8,C,D,H,M,
4,760 TWR Swaziand 2141 H,MU 5,025 R Uganda, Kampala Uganda 1942 R 4,765 Brazzaville P.Rep.Congo 2146 C.M 5,003 BBS Thimpu Bhutan 1354 K 4,770 RFCN Kaduna Nigeria 2117 C,FJ.M.Q.R.UZ 5,035 R.Aparecide Brazil 0724 M 4,770 RFCN Kaduna Venezuela 0219 M 5,035 R.Bangui C.Africa 2200 C,D.J.M.Q.R.U. 4,780 RTM Bamako Mali 2001 U 5,047 R.Togo, Lome Togo 2200 C,D.J.M.Q.R.U. 4,785 Calan Porto Velho Brazi 0220 M 5,055 RF0 Cayenne(Matoury) Fr.Colana 0150 D.M.K.M.Q.R.U 4,780 ARS Inhiong India 1605 M 5,055 RF0 Cayenne(Matoury) Fr.Colana 015 C,D.H.K.M.Q.R.U 4,790 ARS Inhiong India 1604 M,K 5,057 F0 Cayenne(M						E DOF	D.D.L.H. Haber	0.44		0,0,0
4.765 Brazzaville P.Bp. Conjo 2145 C.M. 5.030 BBS Thimpu Bhutan 1354 K 4.770 FRCN Kaduna Nigeria 2117 C.FJ.M.Q.R.UZ 5.035 R.Aparecida Brazil 0724 M 4.770 R.Mundial, Bolivar Venezuela 0211 K.MU 5.035 R.Baparecida Brazil 0724 M 4.770 R.Mundial, Bolivar Venezuela Calinar Brazil 0724 M 4.780 RTD Dibout 2001 U 5.047 RTogo, Lome Togo 2200 C.J.J.M.Q.R.U.X 4.785 Zheigan PDSI, Hangzhou Brazil 0200 D 5.056 Em Jesus Gran Poder Ecuador 0235 M.R.O. 4.785 Zheigan PDSI, Hangzhou Diha 1020 D.M. 5.055 RFO Cayenne(Matouryl Fr.Guador 0210 D.M.R.U.R.M.Q.R.U.X 4.780 Azaf Kashmir R. Pakistan 0110 D.K.R 5.065 Stof Cayenne(Matouryl Fr.Guador										U,M R
4.770 R.Mundial, Bolivar Venezuela 0219 M 5.035 R.Bangui C.Africa 2200 C.D.J.M.Q.R.U 4.777 R.Gabon, Libreville Gabon 2121 K.M.U 5.045 R.Cutura do Para Brazil 0234 D.M.Q 4.780 RTM Bamako Mali 2000 U 5.045 R.Cutura do Para Brazil 0234 D.M.Q 4.785 Calan Porto Velho Brazil 0000 0 5.050 Alf Atrash final 010 D.M.M.R.V. 4.785 Calan Porto Velho Brazil 0000 0 5.050 Alf Atrash Tanzania 1330 M.P.Q.T 4.785 R.Tanzania Tanzania Tanzania 1arzania 1arzania <td>4.765</td> <td>Brazzaville</td> <td>P.Rep.Congo</td> <td>2146</td> <td>C.M</td> <td>5.030</td> <td>BBS Thimpu</td> <td>Bhutan</td> <td>1354</td> <td>K</td>	4.765	Brazzaville	P.Rep.Congo	2146	C.M	5.030	BBS Thimpu	Bhutan	1354	K
4.777 R Gabon, Librevilie Gabon 2121 K.M.U 5.045 R.Cultura do Para Brazil 0224 D.M.Q 4.780 RTID Dijboui 2001 U 5.047 R.Togo, Lome Togo 2000 C.D.M.Q.R.UX 4.783 RTIM Bamako Mali 2200 C.J.K.M.Q.R.UX 5.050 Em Jesus Gran Poder Eruador. 0225 M 4.785 Zheigan POSK, Hangzhou China 0220 C.J.K.M.Q.R.UX 5.050 R.Tarzania 1300 D.M. 4.785 Zheigan POSK, Hangzhou China 1655 M 5.050 R.Tarzania 1300 M.P.D. 4.790 AIR Kashmir R. Pakistan 0110 D.K.R 5.060 Sixt de Em Progreso. Ecuador 0225 M 4.790 R.Mannidia Peru 0220 M 5.065 Sito Carsol Bogata Colombia 0040 B.C.D.G.H.J.J. 4.790 TVR Manini Swaziand 1844 M.K 5.075 Caracol Bogata Co										COLMORI
4.780 RTD Djiboui 2001 U 5.047 RTago, Lome Togo 2200 C,J,M,Q,R,UX 4.783 RTM Bamako Mali 2200 C,J,K,M,Q,R,UX 5.050 Em Jesus Gran Poder Ecuador 0235 M 4.785 Caiari Porto Velho Brazil 0200 D 5.050 All Raizawi India 0120 0.M 4.785 Caiari Porto Velho Brazinia Tanzania 1854 M 5.052 SEC R-1 Singapore 2200 D,H.K.M., G.H.U. 4.780 All Shitiong India 1605 M 5.055 RF0 Cayenne(Matoury) Fr.Guiana 0015 C,D.K.M., G.H.U. 4.790 Alantinda Peru 0120 M 5.056 R.Candib, Bunia Zizzie 1835 H 4.790 Alantinda Swaziland 1844 M.K 5.075 Caracol Bogata Colombia 0040 B,C,D,G,H,LJ, 4.790 TWR Manzini Swaziland 1844 M,K 5.075									0234	D,M,Q
4785 Caiari Porto Velho Brazil 0200 0 5.050 ATR Aizawi India 0120 D.M. 4785 Zhejiang PBS,Hangzhou China 0220 M 5.050 R Tanzania Tanzania 1300 M.P.Q.T 4785 Tanzania Tanzania 1854 M 5.052 SBC R.1 Singapore 2200 D.H.I.K.M.,Q.L.U. 4790 Azd Kashmir R. Pakistan 0110 D,K.R 5.065 Sitd e Em Progreso. Ecuador 0225 D 4.790 Azdinantida Peru 0220 M 5.065 Riznein, Bunia Zaire 1835 D 4.790 Radiantida Peru 0220 M 5.065 Riznein, Bunia Zaire 1835 D Alkash DA S.057 Caracol Bogata Colombia 0040 B.C.D.G, H.J.J. 4.700 Ridantida Peru 0220 M S.057 Starkash DA S.125 Tanzania Taixash M.R.T.V <	4.780	RTD	Djibouti	2001	U	5.047	R.Togo, Lome	Togo	2200	C,D,I,M,Q,R,U,X
4.785 Zhejiang PBS,Hangzhou China 0220 M 5.050 RTanzania Tanzania 1303 M.PQ.T 4.785 R.Tanzania Tanzania 1854 M 5.050 SEC R-1 Singapore 2200 D.H.I.K.M.Q.R.U 4.780 AIR Shiloing India 1605 M 5.055 RFO Cayenne(Matoury) Fr.Guiana 0015 C.D.A.U.R.U 4.790 AXad Kashmir R. Pakistan 0110 D.K.R 5.056 R.Candip, Bunia Zaire 1825 H 4.790 TWR Manzini Swaziland 1844 M.K 5.057 Caracol Bogate Colombia 0040 B.C.O.G, H.I.J. 4.790 TWR Manzini Swaziland 1844 M.K 5.057 Caracol Bogate Colombia 0040 B.C.O.G, H.I.J. 4.790 TWR Amazonas Brazil 0940 H 5.125 Taiwan I Sce China 2320 D.M 4.800 RA Amazonas Brazil 0940 H S.125 Riki Schoola, Sumatra Indonesia 2345 V 4.800 RA Kredrebad				2200						DM
4.785 R.Tanzania Tanzania 1854 M 5.052 SBC R-1 Singapore 2200 D.H.K. M.Q.R.U 4.790 AIR Shilliong India 1605 M 5.055 RFO Cayenne(Matoury) Fr.Guiana 0015 C.D.H.Q. 4.790 Azad Kashmir R. Pakistan 0110 D.K.R 5.065 Sit de Em Progreso. Ecuador 0225 D 4.790 TXM Manzini Swazilani 1844 M.K 5.005 Caracil Bogata Colombia 0040 B.(D.O,G.H.J.J. 4.790 TXM Manzini Swazilani 1844 M.K 5.075 Caracol Bogata Colombia 0040 B.(D.O,G.H.J.J. 4.790 TXM Manzini Swazilani 1844 M.K 5.075 Caracol Bogata Colombia 0040 B.(D.O,G.H.J.J. 4.800 CRS 2 Beijing China 1228 K 5.131 RVis 200 D.M 5.163 CFS 2, Beijing Indonesia 2245 V 5.256 RRI Sibolga, Sumatra Indonesia					M					M,P,Q,T
1.790 Azad Kashmur R. Pakistan 010 D,K.R 5.060 Site de Em Progreso. Ecuador 0225 D 4.790 R.Antanida Peru 0220 M 5.066 R.Candip, Bunia Zaire 1805 H 4.790 TKR Manzini Swaziland 1844 M,K 5.066 R.Candip, Bunia Zaire 1805 Clombia 0040 B,LD,C,B,LLJ,L 4.00 B,LD,C,B,LLJ,L M,RTV 4.800 R.Nac Amazonas Brazil 0940 H 5.125 Taiwan 1 Sce China 2350 H 4.800 R.Nac Amazonas Brazil 1245 C,O,M 5.163 CFBS 2, Beijing China 2350 H,O 4.800 R.Nac Amazonas Brazil 2345 C,O,M 5.163 CFBS 2, Beijing China 2355 H,O 4.800 R.Nac Amazonas Brazil 2345 C,O,M 5.163 CFBS 2, Beijing China 2355 H,O 4.800 R.Nac Amazonas Brazil 2345 C,O,M 5.163 CFBS 2, Beijing China 2355	4.785	R.Tanzania	Tanzania	1854	М	5.052	SBC R-1	Singapore	2200	D.H.I.K.M.,Q.R.U
4.790 R.Atlantida Peru 0220 M 5.065 R.Candip, Bunia Zaire 1825 H 4.790 R.Varachina Swaziland 1844 MK 5.075 Caracol Bogata Colombia 0040 B,C,D,G,H,LJ, 4.795 La Voz felo S Carazo Bogata Colombia 0040 B,C,D,G,H,LJ, MR,TV 4.800 R.Pas Amazonas Brazil 0940 H 5.125 Taiwan 1 Sce China 2320 D,H 4.800 CPBS 2 Beijing China 1328 K 5.131 R Vis 2000 Bambamarce Peru 2220 D,H 4.800 R.Poular Cuenca Ecuador 0215 D,M 5.183 CPBS 2 Beijing China 2345 V,D 4.800 R.Poular Cuenca Barazil 2345 C,D,M S.256 RI Sibolga, Sumstra Indonesia 2355 H,O 4.810 R.San Martin Tara Peru 0110 D,R S.256 RI Sibolga, Sumstra Indonesia 2355 H,O 4.815 R.Nac,Tabatinga Brazil 0200 D,M B'tera D'tera: D'tera: D'tera: D'tera: D'tera: D'tera: D'tera: D'tera: D'tera: <td></td>										
4.790 TWR Manzini Swaziland 1844 M,K 5.075 Caracol Bogata Colombia 0040 B,C,D,G,H,LJ, 4.795 La Voz de los Caras Ecuador 0721 M MR,TV 4.800 R.Nac Amazonas Brazil 0940 H 5.125 Teirwan 1 Sce China 2320 D,H 4.800 R.Nac Amazonas Brazil 0940 H 5.125 Teirwan 1 Sce China 2320 D,H 4.800 R.Popular Cuenca Ecuador 0215 D,M 5.163 CPBS 2, Beijing China 2345 V 4.800 R.Nac Amazonas Brazil 2345 C,O.M S.163 CPBS 2, Beijing China 2345 V 4.810 R.San Martin Tara Peru 0110 D,R A. Tim Allison, Middlesborough. N: Simon Hockenhull, E.Bristol. 4.815 R.Bac. Tabatinga Brazil 0200 D,M B: Lee Barr, Sunderland. D: Sheila Hughes, Morden. 4.815 R.Bac. Tabatinga Brazil 0202 M C. Daren Beasley, Bridgwater. P. Ross Lockley, String. 4.815 R.Bac. Tabatinga Brazil 0202 C, D, M, QL E: Bernard Curtis, Stabnidige. R: Eddle McKeown, Newry.	4.790			0220	M	5.065			1835	ਸ
4800 RNac Amazonas Brazil 0940 H 5.125 Taiwan 1 Sce China 2350 H 4800 CPBS 2 Beijing China 1328 K 5.131 R/is 2000 Bambamarce Peru 2320 D.H 4800 ROpular Cuenca Ecuador D215 D.M 5.163 CPBS 2 Beijing China 2345 V D.H 4800 RApular Cuenca Brazil 2345 C,D.M 5.256 RI Sibolga, Sumstra Indonesia 2355 H,O 4810 R.San Martin Tara Peru 0110 D.R DXers: Indonesia 2355 H,O 4.810 R.San Martin Tara Brazil 0200 D.K B: Leo Barr, Sunderiand. D: Shaila Hughes, Morden. 4.815 R.Nac, Tabatinga Brazil 0200 D.K B: Leo Barr, Sunderiand. D: Shaila Hughes, Morden. 4.815 R.Nac, Tabatinga Brazil 0200 D.K B: Leo Barr, Sunderiand. D: Shaila Hughes, Morden. 4.815 China 1327 K D. Robert Connolly, Kilieel. D: Pastokow, Newry. E: Bernar						5.075	Caracol Bogata	Colombia	0040	B,C,D,G,H,I,J,
4.800 CPBS 2 Beijing China 1328 K 5.131 R Vis 2000 Bambamarce Peru 2320 D,H 4.800 R Popular Duenca Ecuador 0215 D,M 5.163 CPBS 2, Beijing China 2345 V 4.800 R Myderebad India 1640 K.M 5.163 CPBS 2, Beijing China 2345 V 4.800 AR Myderebad India 1640 K.M 5.163 CPBS 2, Beijing China 2345 V 4.800 AR Myderebad India 1640 K.M 5.163 CPBS 2, Beijing China 2355 H,O 4.810 ARD Meyerton S.Africe 1946 K.M A Tim Allison, Middlesborough. N: Simon Hockenhull, E.Bristol 4.815 R.Barijing China 1327 K Daren Beasley, Bridigwater. P: Ross Lockley, Sprling. 4.815 R.Bartina Dusgadougou 207 C,D.M.Q.U E: Bernard Curris, Stabridge. R: Eddle McKeown, Newry. 4.820 La						5 1 25	Taiwan 1 Sce	China	2350	
4,800 AIR Hyderabad India 1640 K,M 4,805 R.Nac.Amazonas Brazil 2345 C,D,M 4,806 S.A.Marin Tara Peru 0110 D,R 4,810 R.San Marin Tara Peru 0110 D,R 4,810 S.A.Marin Tara Peru 0110 D,R 4,810 R.San Marin Tara Brazil 0200 D,M 4,815 R.Nac,Tabatinga Brazil 0220 M 4,815 R.Nac,Tabatinga Brazil 0222 M C.Daren Beasley, Bridgwater. P: Ross Lockkey, String. 4,815 China 1327 K D. Robert Connolly, Kilkeel. D: Paul Logan, Lisnaskea. 4,815 China Rimt, Beijing China 1327 K D. Robert Connolly, Kilkeel. D: Paul Logan, Lisnaskea. 4,820 La Voz Evangelica Honduras 0000 C,M G. John Eaton, Woking. T: Sid Morris, Rowley Regis. 4,820 La Voz Evangelica Honduras 0000 C,M G. John Eaton, Woking. T: Sid Morris, Rowley Regis. 4,820 A.R Calcutta India 1539 H,KM H: Brevial Cawardson, Walsend. V: Roy Patrick, Derby. 4,830 R.Bangkok Thailand	4.800	CPBS 2 Beijing	China	1328	K	5.131	R.Vis 2000 Bambamarca	Peru	2320	D,H
4.805 R.Nac Amazonas Brazii 2245 C,D.M. 4.810 RABC Meyerton S.Africa 1946 K.M. A.Tim Allison, Middlesborough. N: Simon Hockenhull, E.Bristol. 4.810 SABC Meyerton S.Africa 1946 K.M. A.Tim Allison, Middlesborough. N: Simon Hockenhull, E.Bristol. 4.815 R.Nac, Tabatinga Brazil 0200 D.M. B: Leo Barr, Sunderland. D: Shail Hughes, Morden. 4.815 R.Nac, Tabatinga Brazil 0202 M. C. Daren Beasley, Bridgwater. P: Ross Lockley, Spring. 4.815 China R.Im, Beijing China 1327 K. D: Robert Connoly, Kilkeel. D: Pal Logan, Lisnaskee. 4.815 C.Horn V.Huila Angola 2152 M. F: Ron Damp, Worthing. R: Eddle McKeown, Newry. 4.820 La Voz Evangelica Honduras 0000 C.M. G: John Eaton, Woking. T: Sid Morris, Rowley Regis. 4.825 R.Canceo Nova Brazil 2356 C.M. H.Jim Rówards, Wigan. U: Fred Pallant, Storington. 4.826 R.Bangkok Thailand 1520 C.D,R,J.L. J: Ron Galliers, N.London. W: Peter Pallard, Rugby, 4.830 R.Bangkok Thailand 1520 C,D,H,JM.Q. K. P. Gordon Smith, K	4.800	R.Popular Cuenca				5.163	CPBS 2, Beijing	China		٧
4810 R.San Martin Tara Peru 010 D,R DXers: 4.810 SABC Meyerton S.Africa 1946 K.M A: Tim Allison, Middlesborough. N: Simon Hockenhull, E.Bristol 4.815 R.Dixora, Londrina Brazil 0200 D.M B: Leo Barr, Sunderland. D: Shaila Hughes, Morden. 4.815 R.Dixora, Londrina Brazil 0223 M C: Darren Beasley, Bridgwater. P: Ross Lockley, Sbrting. 4.815 R.Dir Y. Burkin Dusgadougou 2007 C,D.M,Q.U E: Bernard Curris, Stalbridge. R: Eddle McKerown, Newry, Newris, Stalbridge. R: Eddle McKerown, Newry, Regis, H.200 All, Dustable. 4.820 A.P. Clautta Angola 2152 M F: Ron Damp, Wonthing. S: Roy Merrall, Dunstable. 4.820 A.P. Clautta India 1539 H.K.M H. Jim Rdwards, Wigan. U: Fred Pallant, Storington. 4.825 R.Cancao Nova Brazil 2356 C.M H: Javid Ecwardson, Walsend. Y: Porty. 4.830 R.Bangkok Thailand 1520 L, D., G., Javid Ecwardson, Walsend. Y: Porty. 4.830 R.Bangkok Thailand 1520 LK Y: For Oronsmith, Kingston, Morey. Y: Tion Smyth, Co.Fermanegh.<						5.256	nni Siodiga, Sumatra	indonesia	2355	н,0
4.810 SABC Meyerton SAfrica 1946 K.M. A: Tim Allison, Middlesborough. N: Simon Hockenhull, EBristol. 4.815 R.Dirusora, Londrina Brazil 0200 D.M. B: Leo Barr, Sunderiand. D: Sheilal Hughes, Morden. 4.815 R.Nac, Tabatinga Brazil 0200 D.M. B: Leo Barr, Sunderiand. D: Sheilal Hughes, Morden. 4.815 R.Nac, Tabatinga Brazil 0223 M C: Darren Beasley, Bridgwater. P: Ross Lockley, String. 4.815 China RImt, Beijing China 1327 K D. Robert Connolly, Kliteel. C! Paul Logan, Lisnaskea. 4.815 Rdiff TV Burkina Dusgadougou 2207 C,D,M,Q.U E: Bernard Curtis, Stalbridge. R: Eddie McKeevm, Newry. 4.820 La Voz Evangelica Honduras 0000 C.M. G: John Eaton, Woking. T: Sid Morris, Rowley Regis. 4.820 La Voz Evangelica India 1539 H,K.M. H: Brevid Edwards, Wigan. U: Fred Pallant, Storington. 4.825 R.Cancen Nova Brazil 2356 C.M. I: Devid Edwards, Migan. <t< td=""><td>4.810</td><td>R.San Martin Tara</td><td>Peru</td><td>0110</td><td>D,R</td><td></td><td></td><td></td><td></td><td></td></t<>	4.810	R.San Martin Tara	Peru	0110	D,R					
4.815 R.Nac.Tabatinga Brazil 0223 M C: Darren Beasley, Bridgwater. P: Ross Lockley, Sbrting. 4.815 China R.Imt, Beijing China 1327 K D: Robert Connoly, Kilkedi. D: Paul Logan, Lisnaskea. 4.815 R.dift W Burkina Dusgadougou 2007 C,D.M.Q.U E: Bernard Curris, Stalbridge. R: Eddie McKeown, Newry, New	4.810	SABC Meyerton			K,M					
4.815 China R.Int, Beijing China 1327 K D: Robert Connolly, Kilkeel. Q: Paul Logan, Lisnaskea. 4.815 Rdiff TV Burkina Dusgadougou 2007 C,D,M,Q,U E: Bernard Curtis, Stalbridge. R: Eddie McKeown, Newry. 4.820 E: Prov. Huila Angola 2152 M F: Ron Damg, Wonthing. S: Roy Merrall, Dunstable. 4.820 La Voz Evangelica Honduras 0000 C.M G: John Eaton, Woking. T: Sid Morris, Rowley Regis. 4.820 AIR Calcutta India 1539 H,KM H. Jim Rdwards, Wigan. U: Fred Pallant, Storrington. 4.825 R.Cancea Nova Brazil 2356 C.M U: David Edwardson, Wallsend. V. Poy Patrick, Derby. 4.830 R.Bangkok Thailand 1520 H,K K. P. Gordon Smith, Kingston, Moray. X: Eric Shaw, Chester. 4.830 R.Bangkok Thailand 1520 H,K K. P. Bourne. Y. Tom Smyth, Co.Fernangeh.										
4.815 R diff TV Burkina Dusgadougou 2007 C,D,M,Q,U E: Bernard Curdis, Stalbridge. R: Eddie Mick.eown, Newry, 4.820 E.Prov.Huila Angola 2152 M F: Ron Damp, Wonthing. S: Roy Merrall, Dunstable. 4.820 Livo Evangelica Hondurss 0000 C.M F: Ron Damp, Wonthing. T: Sid Morris, Rowy Merrall, Dunstable. 4.820 AIR Calcutta India 1539 H,KM H: Jim Rdwards, Wigan. U: Fred Pallant, Storrington. 4.825 R.Cancon Nova Brazil 2356 C.M H: Jim Rdwards, Wigan. U: Fred Pallant, Storrington. 4.826 R.Botswana, Gaborone Botswana 2150 C.D,R.T J: Ron Galliers, N.London. W: Peter Pollard, Rugby, 4.830 R.Bargkok Thailand 1520 H,K K: P. Gordon Smith, Kingston, Moray. X: Eric Shaw, Chester. 4.830 R.Entria Venezuela 2330 C,D,H,IM.Q L: Robin Harvey, Bourne. Y: Tom Snyth, Co.Fernangeh.	4.815			1327	K	D: Rob	ert Connolly, Kilkeel.			
4.820 La Voz Evangelica Honduras 0000 C,M G. John Eaton, Woking, T. Sid Morris, Rowley Regis, 4.820 AIR Calcutta India 1539 H,KM H. Jim Rdwards, Wigan. Li: Fried Pallant, Storrington. 4.825 R. Cancea Nova Brazil 2356 C.M L: Devid Edwardson, Wallsend. V: Roy Patrick, Dorrington. 4.830 R.Bongkok Thailand 1520 C,D,R,J J: Ron Galliers, N.London. W: Peter Pollard, Rugby. 4.830 R.Bangkok Venezuela 2330 C,D,H,J,M,Q L: Robin Harvey, Bourne. Y: Tom Smyth, Co. Fernamagh,	4.815	R.diff TV Burkina				E: Ben	nard Curtis, Stalbridge.	R: Eddie	McKeon	wn, Newry.
4.820 AIR Calcutta India 1539 H,KM H. Jim Rdwards, Wigan. L: Fred Pallant, Storrington. 4.825 R. Cancea Nova Brazil 2356 C.M I: David Edwardson, Wallsend. V. Roy Patrick, Derby. 4.830 R.Botswana, Gaborone Botswana 2105 C,O.R.T J: Ron Galliers, N.London. W. Peter Pollard, Rugby. 4.830 R.Bangkok Thailand 1520 H,K K. P. Gordon Smith, Kingston, Moray. X: Eric Shaw, Chester. 4.830 R.Tachira Venezuela 2330 C,D.H,I,M,Q L: Robin Harvey, Bourne. Y. Tom Smyth, Co. Fermanagh.										
4.825 R.Cancao Nova Brazil 2356 C.M I: David Edwardson, Wellsend. V: Roy Patrick, Derby. 4.830 R.Botswana, Gaborone Botswana 2105 C,D,R,T J: Ron Galliers, N.London. W: Peter Pollard, Rugby. 4.830 R.Bangkok Thailand 1520 HK K: P. Gordon Smith, Kingston, Moray. X: Eric Shaw, Chester. 4.830 R.Brachira Venezuela 2330 C,D,H,I,M,Q L: Robin Harvey, Bourne. Y: Tom Smyth, Co.Fernanagh.	4.820	AIR Calcutta	India	1639	H,K,M	H: Jim	Rdwards, Wigan.			
4.830 R.Bangkok Thailand 1520 H,K K. P. Gordon Smith, Kingston, Moray. X: Eric Shaw, Chester. 4.830 R.Tachira Venezuela 2330 C,D,H,I,M,Q L: Robin Harvey, Bourne. Y. Tom Smyth, Co. Fermanagh.	4.825	R.Cancao Nova	Brazil	2356	C,M	I: Davi	d Edwardson, Wallsend.	V: Roy Pa	atrick, D	lerby.
4.830 R.Tachira Venezuela 2330 C,D,H,I,M,Q L: Robin Harvey, Bourne. Y: Tom Smyth, Co.Fermanagh.								W: Peter		
	4.830	R.Tachira		2330	C,D,H,I,M,Q	L: Rob	in Harvey, Bourne.	Y: Tom Sr	nyth, Co	.Fermanagh.
	4.835	R.Tezulutian, Coban	Guatemala	0110	D	M: Ge	rry Haynes, Bushey Heath.			

Off The Record

ello, this quarter we are taking a look at Restricted Service Broadcasting Licences, known as RSLs. These are available from the Radiocommunications Agency for periods of up to 28 days, usually to cover special occasions or events. The maximum e.r.p. is 25W on v.h.f. f.m. or 1W on medium wave. The licence, copyright and phonographic performance fees can amount to almost £4000. Also transmission facilities, station premises and studio equipment will need to be obtained. There are a number of recognised companies that can hire you virtually everything you need, which of course can add substantially to the overheads. Having got the gear, you need at least one qualified and capable person to install the equipment and to keep it running.

Whatever kind of programming you choose, programme presentation has to be as good as, and hopefully different to, competing stations. Advertisers will only be attracted to a station that has a confident and reliable sound and a professional business attitude. A programme manager and a band of proficient presenters, together with a news and public relations team will probably be required. Plus a commercial production department to organise the making of advertisements to clients specifications. Last, but not least, a business manager to organise initial funding, to establish an advertising sales team and to be responsible for insurance, safety and security. Using voluntary staff many RSL stations are able to cover their costs and show a reasonable profit.

Shepway Sound

Last December saw me reviving my DJ talents as a presenter with a local RSL Shepway Sound, who broadcast from a studio in Folkestone's town centre. This was a part of the local Christmas Festival to promote shopping and entertainment facilities during the run-up to Christmas. The station played a carefully planned wide range of pop music from the 50s to the present charts. The satellitedelivered Network News was provided on the hour followed by a local weather bulletin. Local traffic and travel, including reports from our own harbour were provided at quarter past and quarter to each hour. At the half hour, local news provided by both the Folkestone Herald newspaper and the radio station's own staff was a splendid example of successful cooperation in this field. Then followed an inshore waters forecast for the

benefit of ferry passengers and our local fishing fleet.

The audio output from the studio was fed to the transmitter site by a u.h.f. radio link. The receiver for this. together with the rented 25W transmitter and diesel generator, was located in an old WWII gun emplacement high above the town on the South Downs. An omnidirectional vertically-mounted antenna at this vantage point produced a first class signal in the target area plus reasonable reception in most of south-east Kent. The reaction from both listeners and local business people has been most positive, many asking, "When are you coming back?" Alas there are no provisions for any kind of extension to a Restricted Service Licence.

Offshore Radio

Mystery and intrigue appear to surround two American radio ships the MV Sarah and the MV Fury, the former was used by the pirate station RNI (Radio Newyork International). Broadcasts started on 23 July 1987 but within days the Federal Communications Commission had issued a Warning Citation and after this was ignored, raided the ship on July 28. Further transmissions were made on 14 October 1988, after the ships registration details had been changed.

Just three days later programmes finally stopped following a visit from the US Coast Guard in possession of an FCC Restraining Order. At this point it had been intended to register the ship with the Principality of Sealand, this self-made state is really an old wartime sea fort off Harwich in England, known as Roughs Tower. It is not recognised as a country and from 1 October 1987 became within the new extended territorial jurisdiction of the UK and therefore was not in a position to register international shipping.

international shipping. The key figure behind Radio Newyork International was Allan Weiner who has been involved in the construction an offshore short wave station for an American religious organisation. He and Brother R. Stair of Overcomer Ministries at Walterboro, South Carolina, were equipping a former trawler the MV Fury with four short wave broadcasting transmitters. All the radio equipment that had been aboard the Sarah was transferred to the Fury, except for the top section of the radio mast, which was damaged while being moved.

The Sarah, whose registered

The studio of Shepway Sound

name is *Lichfield* 1 was then sold to MGM Pictures for \$20 000 for a spectacular role in a film with the working title *Blown Away* that reflected the planned fate of the vessel. The superstructure was to have been reconstructed in timber with the big bang taking place on 21 August 1993. The scorched remains of the vessel were bought for \$15 000 by a salvage company.

On 19 January 1994 US federal agents raided the MV *Fury* while anchored in the Wando River, near Charleston, South Carolina. This followed an investigation by two field operations officials from the enforcement division of the FCC who claimed they had detected radio signals coming from the ship. A warrant was issued by a district judge for the seizure of all radio equipment aboard.

Using a hired barge with a crane the US Marshal's Service, the FCC and the Coast Guard took almost two days to remove the transmitters, reportedly valued at \$500 000. The owners of the equipment have a month to file a claim or it will be forfeited to the US Government. The Assistant US Attorney handling the case said ,"It was the governments intention to seize the property and not pursue legal charges against anyone".

The MV Peace that broadcast the programmes The Voice of Peace to Israel, ceased broadcasting on the 1 October 1993. The station's owner Abie Nathan was unable to find sufficient financial backing for his shipboard peace museum. The former Dutch coaster, originally named Rolf and launched in 1940, was scuttled on 29 November 1993 some 15km off the coast of Israel. Previously Abie had referred to the possibility of him sinking or setting fire to the vessel as some sort of symbolic gesture. He had spent many years attempting to bridge the gap between the Israeli Government and the PLO, and was once imprisoned for allegedly talking to the 'enemy'

Radio Caroline

Radio Caroline hopes to be on air over Easter to celebrate their 30th anniversary. They intend to use a medium wave RSL, however, with the usual 1W allocation they may have difficulty reaching any centre of population owing to the ships remote anchorage. The Department of Transport will not allow the vessel to move until it is completely seaworthy. At present the rudder will not operate! In exceptional circumstances, the



Radiocommunications Agency are able to issue licences for higher power, or for the use of a larger antenna than normally specified.

Collectors Corner

Kevin Reeks is a collector of old broadcasting equipment, particularly from the 1960s and 70s, if you have something suitable Kevin can be contacted at 67 Lancaster Drive, Lydney, Gloucestershire GL15 5SJ.

Talking about the 60s, **John** and **Jenny Knight** of Horizon Sales are looking for early Radio Caroline recordings. Of particular interest are broadcasts from the MV *Frederica* or the *Mi Amigo* from 1964 to 1968. Their address is 121 Monkton Street, Monkton, Ramsgate, Kent CT12 4JQ.

Bookworms will be pleased to know that *Pop Went the Pirates* by Keith Skues is available from the

publishers. Black Bear Press, King Hedges Road, Cambridge CB4 2PQ. There are 594 pages of text, 230 illustrations and biographies of some 200 pirate radio personalities, including a priceless picture of myself! The soft-back version is £14.99 plus postage, in case-bound hardback it's £24.99.

Sunday Morning Pirates

Rab O'Fokel using his Sony ICF SW-7600 in Sunderland has logged a large number of stations including Radio Barones, Weekend Music, Pamela, Orang Utan, FRS London, Chaos, Ozone, Emerald, Jolly Roger and Marabu. Free Radio Monitoring based at Halesowen West Midlands include in their report. Radio Piranha, Waves, Belgian Relay, Optimod, Diamond, East Coast Commercial, Lightning, Toekomst Music, Titanic, Safari and Kaleidoscope.

Darren Taplin of Brenchley in Kent using his Yaesu FRT-7700 tells us he has received many of the above plus Pandora, Amsterdam, Citadel, Lowland, and Xenon Transmitting Company. **Bob Marsh** of Bexleyheath, also in Kent, uses a JRC NRD-525 to log lots of stations including Live Wire, Caroline, Waves,

Merlin, Stella, FRS Holland and Radio Galaxy. Finally **David Williams** of

Southampton adds Reflex, Britain, Overflow and Transatlantic. I am happy to supply a complete list of pirate station activity based on our contributors' logs. My address is at the head of this page, please include two 1st class stamps to cover materials and return postage.



WIDEBAND SCANNER AMPLIFIERS

WIDEBAND SCANNER AMPLIFIERS GA-4 SERIES 20MH2-1.3GHz precision stripline construction for exceptional stability: 13dB gain at 1GHz with filter to reduce HF breakthrough problems. GA-4MN Inline Masthead Amplifier COMPLETE with stripline DC supply splitter unit, requires 12v DC at 30mA, N connectors £49.80. GA-4MS, as above, but PL/SO connectors £48.80. "Local use" versions, small die-cast box package, for 12v DC operation. GA-4B (BNC sockets): £35.75. GA-4S (SO239): £35.75. GA-4N (N sockets): £39.85. Mains adaptor for use with any of above preamps: £8.95.

SCANNER AERIAL FILTER

SCANNER AERIAL FILTER A specially designed tunable filter to be fitted in-line with the aerial feeder, reduces strong signal breakthrough over the range 85-175MHz, BNC connectors with High Pass Filter to reduce MW/SW breakthrough. 226.80. PORTABLE SCANNER AERIAL lightweight design using ribbon cable elements: rolls into a small bundle for ease of transport, hang from any convenient point, ideal for travelling, with 4m co-ax & BNC plug £15.95. VHF AIRBAND PREAMP 118-137MHz, 16dB gain, ready for use in die-cast box, BNC connectors. requires 9-15V DC £28.95

BNC connectors, requires 9-15V DC £28.95.

Write, phone or fax for lists. Regular lines, components and bargains for callers



World Radio TV Handbook Equipment Buyers Guide A companion volume to the perennial bestseller World Radio TV Handbook – WRTH – the WRTH EQUIPMENT BUYERS GUIDE builds on the many years of experience built into WRTH and the WWRTH authors and editors under the guidance of broadcaster Jonathan Marks, distil their expertise in personal tests on Shortwave receivers, antennas, pricing and performance, specifications of equipment and how to understand them, in-car equipment and used equipment. This is an important new book for radio corder isonal and activulate tand is how it around the investment builts how for radio professionals and enthuslasts and is built around the invaluable information that has appeared annually in WRTH since 1987. Also includes the WRTH Annual Industry Awards. £16.95 p&p £1.75 order code 421 BK

quides and names and addresses of satellite broadcasters, It will benefit potential satellite receiving equipment buyers, programme providers, cable headend operators, satellite equipment manufacturers and

Guide to Utility Stations 1994 - J. Klingenfuss

£16.95 p&p £1.75 order code 420 BK

Currier to Ortinity Stations 1994 – J. Kilngentruss 20,000 frequencies from 94kt to 30MHz, 4000 cali signs 50 MTTY press services on 250 frequencies in alphabetical and chronological order. Schadules of 80 meteo FAX stations on 300 frequencies, and of 150 meteo RTT stations on 450 frequencies. 960 abbreviations. NAVTEX, Q-code. Z-code. Phonetic alphabet and figure code SINP0/SINPTEMD code. Emission designations Classes of stations terms and definitions. AMS and MMS regulations and frequency allocations. 100 station addresses in 200 countries AMS MWARA/RDRAA/VOLMET erea world maps 540 pages. £30.00 p&p £2.50 order code 412 BK

To order phone our sales line on **0738 30707** or send your cheque or postal order. We accept Access, Visa or American Express

AXDON BOOKS SWF 32 Atholl Street, Perth PH1 5NP Write or phone for our FREE 1994 Radio Books Catalogue

TRADING POST

Fill in the order form in the March issue in BLOCK CAPITALS – up to a maximum of 30 words plus 12 words for your address – and send it, together with your payment of £3.00, to Trading Post, Short Wave Magazine, Arrowsmith Court, Station Approach, Broadstone, Dorset BH18 8PW. If you do not wish to cut your copy of SWM, or do not wish to use the order form provided, you must still send the cornerflash from the foot of this page, or your subscription number, as proof of purchase of the magazine. Advertisements from traders, or for equipment which it is illegal to possess, use or which cannot be licensed in the UK will not be accepted.

For Sale

AOR1500EX wide-range receiver a.m., f.m.(n), f.m.(w), and s.s.b., s.s. wire, NiCad, mains adapter, aerial, ear phone, cigar lighter, plug and manual, v.g.c., £200 o.n.o. Craig, London. Tel: 071-702 4569 evenings.

Audio filter ERA BP34 s.s.b. a.m., c.w., RTTY, excellent performance, boxed with manual and lead, mint condition, £60. Send registered or collect. Tel: London 071-700 1540 anytime.

Black Jaguar 200 Mklli hand-held scanner, v/u.h.f., 26-30, 60-88, 115-178, 210-260, 410-520, 16 memories, delay, look-out, priority, charger with instructions and boxed, less than three years old, E80. Tel: Somerset (0935) 72888.

Black Jaguar M-3, frequencies 26-29.995, 60-88, **115-178**, 210-260, **410-520 boxed with all accessories** with three antennas, excellent condition, £95. Tel: Essex 081-502 2340.

D-100 (De-luxe version) DXTV converter, £50. Labgear v.h.f. to u.h.f. up-converter, £30. P&P extra. 2 Craven Grove, Irvine KA11 1RY. Tel: (0294) 221842.

Datong AD370 active antenna, outdoor model, complete, new, £50. Globał AT-1000 a.t.u., new and boxed with manual, £55. Tel: Warwicks (0926) 54556.

Eddystone EC10 Mkll with mains and battery power packs, mint condition. Tel: Gwynedd (0286) 674042.

ERA Micro-reader MkII 4.1, £90. LCD ERA display, £90. FAX1 decodes RTTY, FAX, Navtex to printer, £100. FAXII decode computer system, RTTY, Navtex, FAX. Everything works, £50, all with operating instructions. A. Bell, Kent. Tel: (0959) 575113.

Icom IC-R7000 scanner, boxed with manual 25-2000MHz, v.g.c. buyer collects, £590. Tel: Lincs (0476) 72304.

Icom IC-R7100, mint condition, boxed, antenna and coax available, cost, £1400, for sale at, £800. Tel: Nr. Coventry (0676) 533274.

Icom R71E receiver with pre-amp and passband tuning, excellent condition, complete with box and instructions, £550. Tel: Cambridge (0223) 565613 after 8pm. ICS FAX1 weather map and decoder with all cables and manual, excellent condition, £185. Universal M400 decoder as new with manual, £310. G3KZU, Oxford. Tel: (0865) 63000.

JRC h.f. receiver NRD-535D, £950, mint, boxed with manuals etc., Built-in CLF-243 BWC, CMF 78 ECSS and CFL 232 i.f. filter. JRC ST3 headphones, £30. JRC speaker NVA 319, £100. AEA decoder PK232 MBX and PC program, £225. Doreen, Kent. Tel: 071-987 1240.

JRC NRD-525G extra filters fitted, one year old, very little used, boxed and as new, £550, carriage extra. Mr M. Wynn, 28 Court Place Gardens, Iffley, Oxford OX4 4EW. Tel: (0865) 770398.

JRC-NRD-535 h.f.

communications receiver, in excellent condition, boxed with full instructions and manual. NVA-319 external matching speaker with filters, also JRC communication headphones, open to offers. Steve, Northumberland (0670) 510695 after 6pm.

Kenwood R-1000 in new condition with manual and f.m. board (not fitted), £240. Codemaster CWR-610E RTTY/c.w. decoder, good condition, £60. BBC-B computer in v.g.c., plus cassette, games, £80. Tel: Hawick (0450) 370937.

Lowe HF-225 receiver, long wire, balun active antenna, power supply and keypad, £375 o.n.o. Tel: Warwick (0926) 401399.

Realistic PRO-2021 scanner, 200 channels/programmable a.m. & f.m., v.h.f. 66-88, 108-136, 138-174MHz, u.h.f. 380-512MHz, £110. Tel: Somerset (0460) 240837.

Saisho twin speaker radio cassette, good condition, £10. Sanyo Walkman-type tape recorder with earphones, not boxed, good condition, £20, carriage extra. Mr. Wynn, 28 Court Place Gardens, Iffley, Oxford. Tel: (0865) 770398.

Save £10001 NRD-535 with pbs and ecss worth, £1600; plus 486PC, v.g.a. etc., NRD software; CODE3; and DX1 antenna. Ultimate computerised shortwave utility station, offers around, £1700 excellent condition. Tel: Essex (0702) 347590 after 8pm. Scanmaster 2 scanner controller with connectors for AR3000, £125 or consider P/X with large IDE hard drive for PC. G4WJX, QTHR. Tel: (0782) 330613.

Silent Key Sale: Receivers: Lowe 0 -30MHz, £150, Roberts Radio, £45, a.t.u., £15, BRT 400 RX, HRO, Drake, Watkin & Johnson, Rycom (v.l.f.) APR-4Y. Cased Speakers For Eddystone, AR88, Realistic. Decoders (various) Microreader, Microwave Modules. Marconi B28/CR100, 17 Set, Various Spy transmitter receivers and books. Tel: Lancs (0942) 55948.

Sony 2001D in perfect condition with all accessories including mains supply, boxed, batteries included, £130, carriage extra. Mr M. Wynn, 28 Court Place Gardens, Iffley, Oxford OX4 4EW. Tel: (0865) 770398.

Sony ICF PR080 plus frequency converter, manual and soft case, £150. Wanted Signal R535 airband RX. Martin, Devon Tel: (0837) 87438 evenings.

Sony ICF-SW77 short wave and f.m. stereo portable receiver, as new, mint condition, boxed, £225 o.n.o. Bearcat BC-2000 XLT handheld scanner, excellent condition, £100. Tel: Herts (0582) 792543.

Sony SW77 superb, as new, used approx six hours only. Boxed with all accessories, bargain at, £275. John, Romford. Tel: (0708) 742662.

Sony SW77 worldband

receiver with f.m. stereo, mint condition, as new, £225. Uniden Bearcat 200XLT scanner, excellent condition, £100. Tel: Herts (0582) 792543.

Trio R2000 digital

communications receiver, 150kHz to 30MHz all-mode. VC10 v.h.f. board fitted, 118-174MHz, excellent condition with manual but no box, £425 o.n.o. Tel: Plymouth (0752) 351063.

Yaesu FRG7700 receiver, v.g.c., boxed and FRA-7700 pre-amp, £275 o.n.o. Discone aerial, £20. 15m heavy coaxial cable, £8. VHF/UHF 26MHz to 12GHz, frequency scanning guide, £5 (new, published 1993). Mike, Gwent. Tel: (0633) 856933.

Yaesu FT-101 h.f. rig, Icom IC2SE v.h.f., Yaesu FT-221 all-mode v.h.f. rig, various test gear for silent key. D. J. Plant, 15 Heathcombe Road, Bridgwater, Somerset. Tel: (0278) 423288.

Yupiteru MVT-7100, boxed, as new and includes case, manual and all accessories, virtually unused, in excellent condition, bargain at, £275. Tel: Sheffield (0742) 659405.

Yupiteru MVT-7100, purchased Feb '94, boxed with guarantee and all extras, including soft case, plus Skyscan mag mount mobile aerial, both mint, £350. Jim, South Yorks. Tel: (0709) 836224. Yupiteru VT225 airband

scanner, NiCads 12V power supply, not boxed, very little used, as new, £180, carriage extra. Mr M. Wynn, 28 Court Place Gardens, Iffley, Oxford OX4 4EW. Tel: (0865) 770398.

Exchange

I have new from Leicester Show an AR3000A, complete in original box etc., I am looking for equally new Lowe HF-225 'Europa' model. Check the current prices, it's a bargain offer. Peter, Norfolk. Tel: (0760) 720294.

Icom IC735 general coverage TX/RX SP7 speaker, SM8 desk mic, HM12 hand mic, all v.g.c., £600. Swap all above for NRD 525-535 or best receiver offered. Tel: Derby (0332) 372696.

MVT-7100 scanner for suitable lap-top computer, scanner complete with usual accessories. John, Essex. Tel: (0279) 731382 evenings.

Yaesu FT-ONE with Yaesu FTV 107R 2m transverter, want Yaesu FT-726 or similar 2m/70cms multi-mode base station. Tel: Burnham on Crouch (0621) 772418.

Yupiteru MVT6000 for PRO2005 or 2006, in mint condition. Tel: Sheffield (0742) 351005 anytime.

Wanted

Buy/copy of handbook for Panasonic RB48 com rec, all costs refunded. Tel: West Glamorgan (0792) 896902.

Eddystone receivers models EB35, EB36, EB37, EC10, EC10 MkII, 960, 358, 358X, EY11, 881, 889, pillow speaker etc, £10. Each offered for scrap sets, please telephone anytime! Peter Lepino, Surrey. Tel: (0374) 128170, FAX: (0372) 454381.

Good condition, second-hand radio scanners, any make and I will arrange carriage. Tel: Isle of Man (0624) 625039 answerphone.

Lowe HF-150 with or without associated equipment, must be in good condition, also Amstrad laptop 386/486 with colour screen. Tel: Plymouth (0752) 872174 most times.

SSB unit for Grundig Satellit 6000. Tel: Merseyside 051-648 3031.

Top prices paid for your German gear of WWII vintage. Looking for receivers, transmitters, accessories. Lissok, Rue M. Poedts 9, B-1160 Brussels, Belgium. Tel: 010-322 6737115.

Closing Date for Adverts: May 1994 Issue – 1 April 1994, June 1994 Issue – 1 May 1994.

Please use an order form from a previous issue as there was no room to squeeze it in this month. You must still send the corner flash from this page. Ed.





The books listed have been selected as being of special interest to our readers. They are supplied direct to your door. Some titles are overseas in origin.

TO ORDER:

PLEASE USE THE ORDER FORM AT THE END OF THIS SECTION.

LISTENING GUIDES

	I.J. Smith
	ANDBOOM
	edition vised and updated
- 27-	
April	3 To heads assess made do without 7 adda ferrar

AIR BAND RADIO HANDBOOK 4th Edition David J. Smith Extensively revised & updated (October 1992). Air band radio listening enables you to listen-in on the conversations between

aircraft and those on the ground who ancrait and those on the ground who control them, and is an increasingly popular and fascinating hobby. A new chapter on military air band has been added. The author, an air traffic controller, explains more about this listening hobby 190 pages. £7.99

THE COMPLETE SHORT WAVE LISTENER'S HANDBOOK 3RD EDITION

Hank Bennett, Harry Helms & David Hardy This book is a comprehensive guide to the basics of short wave listening. Everything you need to get started as an s.w.l. is explained in a clear and easily understood manner, Receivers, antennas, frequencies, propagation, Q-codes, etc. are all covered. 294 pages. £17.95.

DIAL SEARCH 1992/94

George Wilcox The listener's check list and guide to European radio broadcasting. Covers m.w., I.w., v.h.f. & s.w., including two special foldout maps. Also includes a full list of British stations, a select list of European stations, broadcasts in English and 'Making the Most of Your Portable'. 46 pages. £4.25

FLIGHT ROUTINGS 1993

Compiled by T.T. & S.J. Williams This guide was produced with the sole aim of assisting airband listeners to quickly find details of a flight, once they have identified an aircraft's callsign. Identifies the flights of airlines, schedule, charter, cargo and mail, to and from the UK and Eire and overflights between Europe and America. 122 pages. O/P

FERRELL'S CONFIDENTIAL FREQUENCY LIST 8th Edition Compiled by Geoff Halligey

Spirally bound, this easy-to-use reference book covers 1.6 - 28MHz in great depth, all modes and utility services, with new reverse frequency listing showing every known frequency against each callsign, who's using what frequency and mode, what's that callsign? These are some of the answers this book will help you find. 544 pages. £17.95

GUIDE TO FACSIMILE STATIONS 13th Edition Joerg Klingenfuss

The new edition of this super reference book covers the world's facsimile stations, their frequencies and methods of working. There is a section covering the equipment needed to receive FAXes over the radio. To give you an idea of what is available there are many pages of off-air received FAX pictures. 392 pages. £18.00

GUIDE TO UTILITY STATIONS 12th Edition Joera Klingenfuss

This book covers the complete short wave range from 3 to 30MHz together with the adjacent frequency bands from 0 to 150kHz and from 1.6 to 3MHz. It includes details on all types of utility stations including FAX and RTTY. There are 19549 entries in the frequency list and 3590 in the alphabetical callsign list plus press services and meteorological stations. Included are RTTY & FAX press and meteor schedules. There are 11800 changes since the 10th edition. 534 pages. £24.00

HF OCEANIC AIRBAND **COMMUNICATIONS** 4th Edition Bill Laver

HF aircraft channels by frequency and band, main ground radio stations, European R/T networks and North Atlantic control frequencies. 31 pages. £3.95

INTERNATIONAL RADIO STATIONS GUIDE BP255 Peter Shore

As in 'Broadcast Roundup', his column in PW, Peter Shore has laid this book out in world areas, providing the listener with a reference work designed to guide around the ever-more complex radio bands. There are sections covering English language transmissions, programmes for DXers and s.w.l.s. Along with sections on European medium wave and UK f.m. stations. 266 pages. £5.95

INTERNATIONAL VHF FM GUIDE

7th Edition Julian Baldwin G3UHK & Kris Partridge **G8AIIII**

This book gives concise details of repeaters & beacons world-wide plus coverage maps & further information on **UK** repeaters

70 pages. £2.85 MONITORING THE YUGOSLAV CONFLICT

Langley Pierce A guide to movitoring the Yugoslav radio transmissions of the UN, aircraft and shipping engaged in the civil war in the former Yugoslavia. 28 pages. £4.95

NEWNES SHORT WAVE LISTENING HAND BOOK Joe Pritchard G1110W

A technical guide for all short wave listeners. Covers construction and use of sets for the s.w.l. who wants to explore the bands up to 30MHz. Also covers the technical side of the hobby from simple electrical principles all the way to simple receivers.

276 pages. £15.95

POCKET GUIDE TO RTTY AND FAX STATIONS **Bill Laver**

A handy reference book listing RTTY and FAX stations, together with modes and other essential information. The listing is in ascending frequency order, from 1.6 to 26.8MHz.

57 pages. £3.95

RADIO LISTENERS GUIDE 1994

Clive Woodyear This is the third edition of this radio listener's guide. Simple-to-use maps and charts show the frequencies for radio stations in the UK. Organised so that the various station types are listed separately, the maps are useful for the travelling listener. Articles included in the guide discuss v.h.f aerials, RDS, the Radio Authority and developments from Blaupunkt 68 pages. £3.45

SHORT WAVE INTERNATIONAL FREQUENCY HANDBOOK

Formerly the Confidential Frequency List and re-published in April 93, this book covers 500kHz-30MHz. It contains duplex and channel lists, callsions, times and modes, broadcast listing and times. 192 pages. £9.95

UK SCANNING DIRECTORY

3rd Edition This spiral bound book lists over 12000 UK spot frequencies from 25MHz to 1.213GHz. Articles on scanning in the UK. 250 pages. £16.95

VHF/UHF SCANNING FREQUENCY GUIDE This book gives details of frequencies from 26MHz to 12GHz with no gaps and who uses what. Completely revised and enlarged (February 1993), there are chapters on equipment requirements as

well as antennas, the aeronautical bands. as well as the legal aspect of listening using a scanner. 156 pages. 0/P

WORLD RADIO TV HANDBOOK 1994

Country-by-country listing of I.w., m.w. & s.w. broadcast and TV stations. Receiver test reports, English language broadcasts. The s.w.l.'s 'bible'. £15.95.

SATELLITES

NEWNES GUIDE TO SATELLITE TV Derek Stephenson This book, the 2nd edition, is a hard bound volume, printed on high quality paper. The author is a stallite repair and installation engineer and the book covers all information needed by the installation engineer, the hobbyist and the service engineer to understand the theoretical and practical aspects of satellite reception with dish installation and how to trouble-shoot when picture quality is not up to anticipated reception. Mathematics has been kept to a minimum. minimum. 284 pages. O/P

SATELLITE BOOK - A Complete Guide to Satellite TV Theory and Practice

John Breeds This book deals almost exclusively with This book de als almost exclusively with television broadcast satellites and is a comprehensive collection of chapters or topics, each written by a expert in that field. It appears to be aimed at the professional satellite system installer, for whom it is invaluable, but it will be appreciated by a much wider audience - anyone interested in satellite technology. 280 pages. £30.00



SATELLITE EXPERIMENTER'S HANDBOOK 2nd

Edition Martin Davidoff K2UBC The book is divided into four main sections -History, Getting Started, Technical Topics and Appendices. It provides information on

spacecraft built by, and for, radio amateurs. In addition, it discusses weather, TV-broadcast and other satellites of interest to amateurs. 313 pages. £14.50

SATELLITE TELEVISION

A layman's guide Peter Pearson Pictures from space, that's what satellite television is all about. Orbiting satellites, 3500km high, receive TV signals from stations on the earth and re-transmit them back again. This book explains all you need to know the est un your own satellite TV. to know to set up your own satellite TV terminal at home, dish and accessories, cable and tuner. 73 pages. £1.00

SATELLITE TELEVISION INSTALLATION GUIDE

2nd Edition John Breeds

Junn Dreeds A practical guide to satellite television. Detailed guide-lines on installing and aligning dishes based on practical experience. 56 pages. £13.00

WEATHER SATELLITE HANDBOOK

WEATHER SAILLITE MANUBOUN 4th edition Dr Ralph E. Taggart WB8DQT This book explains all about weather satellites, how they work and how you can receive and decode their signals to provide the fascinating pictures of the world's weather. Plenty of circuit diagrams and satellite predicting programs. 192 pages. £14.50



Next day delivery service for orders received a.m., providing the required books are in stock. To take advantage of this be sure to enclose £3.75 P&P per order (no limit to number of books ordered). Service applies to UK mainland customers only.



AMATEUR RADIO

ALL ABOUT VHF AMATEUR RADIO W. I. Orr W6SAI

Written in non-technical language, this book provides information covering important aspects of v.h.f. radio and tells you where you can find additional data. If you have a scanner, you'll find a lot of interesting signals in the huge span of frequencies covered, 100-300MHz & 50, 420, 902 & 1250MHz bands. 163 pages. £9.50.

AMATEUR RADIO CALL BOOK (RSGB)

Latest Edition Over 60000 callsigns are listed including El stations. Now incorporates a 122-page section of useful information for amateur radio enthusiasts and a new novice callsign section. 444 pages. £9.50

ARRL HANDBOOK FOR RADIO AMATEURS 1994

This is the 70th edition of this handbook and contains the best information from previous issues. New for this edition is some information on feedback-loop design for power supplies, a new gel-cell charger project, updates on antenna systems and new coverage of baluns, propagation programs are compared and colour SSTV and telephone FAX machines are also covered. Finally there's a new section on 'for the workbench' with new projects for the reader to build. *1214 pages.* £18.95

ARRL OPERATING MANUAL

Another very useful ARRL book. Although written for the American amateur, this book will also be of use and interest to the UK amateur. Topics covered range from short wave listening through operating awards to repeaters, operating and satellites. 684 pages. £12.95

ARRL SATELLITE ANTHOLOGY

The best from the Amateur Satellite News column and articles out of 31 issues of QST have been gathered together in this book. The latest information on OSCARs 9 through 13 as well as the RS satellites is included. Operation on Phase 3 satellites (OSCAR 10 and 13) is covered in detail. 97 pages. £5.95



ARRL UHF/ MICROWAVE EXPERI-MENTER'S MANUAL Various Authors A truly excellent manual for the keen microwave enthusiast and for the budding 'microwaver With

contributions

from over 20 specialist authors. Chapters covering techniques, theory, projects, methods and mathematics. 446 pages. £14.50

FAULT FINDING

GETTING THE MOST FROM YOUR MULTIMETER BP239 R. A. Penfold

This book is primarily aimed at beginners, It covers both analogue and digital multimeters and their respective limitations. All kinds of testing is explained too. No previous knowledge is required or assumed. 102 pages. £2.95



HOW TO USE OSCILLOSCOPES & OTHER TEST EQUIPMENT RP267

R.A. Penfold Hints and ideas on how to use the test equipment you have, to check out, or fault find on electronic circuits. Many diagrams of

typical waveforms and circuits, including descriptions of what waveform to expect

COMPLETE DX'ER

Bob Locher This book covers equipment and operating techniques for the DX chaser, from beginner to advanced. Every significant aspect of DXing is covered, from learning how to really listen, how to snatch the rare ones out of the pile-ups and how to secure that elusive QSL card. 204 pages. £7.95

HINTS AND KINKS FOR THE RADIO AMATEUR

Edited by Charles L. Hutchinson and David Newkirk

A collection of practical ideas gleaned from the pages of *QST* magazine. Plenty of projects to build, hints and tips on interference, c.w. and operating and snippets of information from amateurs who've tried and tested the idea. 129 pages. £4.95

HOW TO PASS THE RADIO AMATEURS' EXAMINATION (RSGB) Clive Smith.G4FZH and George Benbow

The background to multiple choice exams and how to study for them with sample RAE paper for practice plus maths revision and how to study for the exam. The majority of this book is given to sample examination papers so that candidates can familiarise themselves with the examination and assess their ability. 88 pages. £6.95.

INTRODUCTION TO AMATEUR COMMUNICATIONS SATELLITES BP290 . A. Pickard This book describes several currently

available systems, their connection to an appropriate computer and how they can be operated with suitable software. The results of decoding signals containing such information as telemetry data and weather pictures are demonstrated. 102 pages. £3.95

INTRODUCTION TO AMATEUR RADIO BP257 I. D. Poole

This book gives the newcomer a comprehensive and easy to understand guide through amateur radio. Topics include operating procedures, jargon, propagation and setting up a station. 150 pages. £3.50

INTRODUCTION TO RADIO WAVE PROPAGATION BP293 J.G. Lee

How does the sun and sunspots affect the propagation of the radio waves which are the basis of our hobby? They affect the ionosphere, but differing frequencies are treated differently. Find out how to use charts to predict frequencies that will be the most profitable. What effect will noise have on the signal? Find out with this book. 116 pages. £3.95

INTRODUCTION TO VHE/UHE FOR RADIO AMATEURS BP281 I.D. Poole

An excellent book to go with the new Novice or full callsign. Nine chapters and an appendix deal with all aspects and frequencies from 50 to 1300MHz. Topics

with particular faults, or distortion in audio amplifiers. 104 pages. £3.50

MORE ADVANCED TEST EQUIPMENT CONSTRUCTION BP249 R.A. Penfold

A follow on from Test Equipment Construction (BP248) this book looks at digital methods of measuring resistance, voltage, current, capacitance and frequency. Also covered is testing semiconductors, along with test gear for general radio related topics. *102 pages.* £3.50

TROUBLESHOOTING WITH YOUR TRIGGERED-SWEEP OSCILLOSCOPE Robert L. Goodman

This book steers you through the various features - old and new - that scope reatures - old and new - that scope technology provides and is an invaluable guide to getting the best out of your scope. An overview of available scopes will help you choose the one that best suits your needs. Areas covered include spectrum analysis, test applications, multiple-trace displays, waveform analysis, triggering, magnified sweep displays, analogue and digital scopes, etc. 309 pages. £17.50,

MORE ADVANCED USES OF THE MULTIMETER BP265 R.A. Penfold

This book is primarily intended as a follow-

include propagation, descriptions of the bands, antennas, receivers, transmitters and a special chapter on scanners. 102 pages. £3.50

PASSPORT TO AMATEUR RADIO

Reprinted from *PW* 1931-1982 The famous series by GW3JGA, used by thousands of successful RAE candidates in their studies. Plus other useful articles for RAE students including emission codes, explanations of diodes, s.s.b, and decibels 87 pages. £1.50

PRACTICAL GUIDE TO PACKET OPERATION IN THE UK Mike Mansfield G6AWD

Introduces the concept of packet radio to the beginner. Problem areas are discussed and suggestions made for solutions to minimise them. Deals with the technical aspects of packet taking the reader through setting up and provides a comprehensive guide to essential reference material. 220 pages. £9.95



Schetgen Operating QRP is fun. The equipment is generally simple and easy to build, but often nerforms like more sophisticated commercial equipment. Some

QRP Field Day stations operate a full 27 hours on a car battery - it's the perfect equipment for emergency communication when the power fails. Extracts from QST and the ARRL Handbook 274 pages. £9.95

RADIO AMATEUR CALLBOOK INTERNATIONAL LISTINGS 1994 72nd Edition

The only publication listing licensed radio amateurs throughout the world. Also includes DXCC Countries list, standard time chart, beacon lists and much more. Over 1400 pages. £19.50

RAOIO AMATEUR CALLBOOK NORTH AMERICAN LISTINGS 1994 72nd Edition Listings of US amateurs (including Hawaii).

Also contains standard time chart, census of amateur licences of the world, world-wide QSL bureau, etc. Over 1400 pages. £19.50

RADIO AMATEUR'S QUESTIONS & ANSWER REFERENCE MANUAL. 4th Edition.

R. E. G. Petri G8CCJ

This book has been compiled especially for students of the City and Guilds of London Institute RAE. It is structured with carefully selected multiple choice questions, to progress with any recognised course of instruction, although is is not intended as a text book. 280 pages. £7.95

up to BP239, Getting the most from your Multi-meter. By using the techniques described in this book you can test and analyse the performance of a range of components with just a multi-meter (plus a very few inexpensive components in some cases). The simple add-ons described extend the capabilities of a multi-meter to make it even more useful. 96 pages. £2.95.

OSCILLOSCOPES, HOW TO USE THEM, HOW THEY WORK **3rd Edition**

lan Hickman

This book describes oscilloscopes ranging from basic to advanced models and the accessories to go with them. Oscilloscopes are essential tools for checking circuit operation and diagnosing faults, and an enormous range of models is available. 248 pages. £15.95

MORSE INTRODUCING MORSE. Collected Articles from PW 1982-1985 Ways of learning the Morse Code, followed by constructional details of a variety of keys including lambic, Triambic and an Electronic Bug with a 528-bit memory as well as a practice oscillator and Morse tutor. 48 pages. £1.25

SECRET OF LEARNING MORSE CODE. Mark Francis

Updates for the Novice Licence. Designed to make you proficient in Morse code in the shortest possible time, this book points out many of the pitfalls that beset the student. 84 pages, £4.95

RAE MANUAL RSGB

GLBenbow G3HB The latest edition of the standard aid to studying for the Radio Amateurs' Examination. Updated to cover the latest revisions to the syllabus. Takes the candidate step-by-step through the course. *127 pages.* £6.95.

BAF REVISION NOTES George Benbow G3HB

If you're studying for the Radio Amateur's Examination, this book could be useful. It's a summary of the salient points of the Radio Amateurs' Examination Manual, the standard textbook for the exam. It's A5 size and therefore can be carried with you wherever you go. Easy-to-read, it's divided into 13 chapters with topics like receivers, power supplies, measurements, operating procedures, licence conditions and a summary of the formulae all dealt with. 92 pages. £4.00

VHF/UHF DX BOOK

Edited Ian White G3SEK An all round source of inspiration for the v.h.f./u.h.f. enthusiast. Written by acknowledged experts this book covers just about everything you need to know about the technicalities of v.h.f./u.h.f. operating. 270 pages. £18.00

W1FB's DESIGN NOTEBOOK Doug DeMAW W1FB

This book is aimed at the non-technical amateur who wants to build simple projects and obtain a basic understanding of amateur electronics. Your workshop does not need to be equipped like an engineering lab to be successful as an experimenter. Don't let a lack of test equipment keep you from enjoying the thrills of experimentation 195 pages. £8.50

W1FB'S HELP FOR NEW HAMS

Doug DeMaw W1FB This book covers everything from getting acquainted with new equipment to constructing antennas, station layout, interference and operating problems to onthe-air conduct and procedures. 155 pages. £6.95

W1FB's QRP NOTEBOOK 2nd Edition. Doug De Maw W1FB The new improved and updated 2nd edition of this book, covers the introduction to QRP, construction methods, receivers and transmitters for QRP. This workshop-notebook style publication, which is packed with new designs for the keen QRP operator, also covers techniques, accessories and has a small technical reference section. 175 pages, £7.95

YOUR GATEWAY TO PACKET RADIO

Stan Horzepa WA1LOU What is packet radio good for and what uses What is packet ratio good hand wina tasks does it have for the 'average' amateur? What are protocols? where, why, when? Lots of the most asked questions are answered in this useful book. It included details of networking and space communications wire noch using packet. 278 pages. £8.95

TELEVISION

ATV COMPENDIUM Mike Wooding G6IQM

This book is for those interested in amateur television, particularly the home construction aspect. There isn't a 70cm section as the author felt this was covered in other books. Other fields such as 3cm TV, are covered in depth. A must for the practical ATV enthusiast. 104 pages. £3.00

GUIDE TO WORLD-WIDE TELEVISION TEST CARDS. Edition 3 Keith Hamer & Garry Smith

Completely revised and expanded, this is a very handy and useful reference book for the DXTV enthusiast. Over 200 photographs of Test Cards, logos, etc., world wide. 60 pages. £4,95



ARRL ELECTRONICS DATA BOOK

ARRL ELECTRONICS DATA BOUK Doug DeMaw WIFB Back by popular demand, completely revised and expanded, this is a handy reference book for the rf. designer, technician, amateur and experimenter. Topics include components and materials, inductors and transformers, networks & filters, digital basics and antennas and transmission lines. 260 name: 89 55 260 pages. £8.95

AUDIO

AUDIO Elements of Electronics - Book 6 BP111 F. A. Wilson This book studies sound and hearing, and examines the operation of microphones, loudspeakers, amplifiers, oscillators, and both disk and magnetic recording. Intended to give the reader a good understanding of the subject without getting involved in the more complicated theory and mathematics 308 pages. £3.95

BEGINNERS GUIDE TO MODERN ELECTRONIC COMPONENTS BP285. R.A. Penfold

This book covers a wide range of modern components. The basic functions of the components are described, but this is not a book on electronic theory and does not assume the reader has an in-depth knowledge of electronics. It is concerned with practicalities such as colour codes, deciphering code numbers and suitability. 166 pages. £3.95

EVERYDAY ELECTRONICS DATA BOOK

Mike Tooley BA Mike Tooley BA This book is an invaluable source of information of everyday relevance in the world of electronics. It contains not only world of electronics. It contains not only sections which deal with the essential theory of electronic circuits, but it also deals with a wide range of practical electronic applications. 250 pages. £8.95

FILTER HANDBOOK

FILTER HANDBOOK A Practical Design Guide Stefan Niewiadomski A practical book, describing the design process as applied to filters of all types. Includes practical examples and BASIC programs. Topics include passive and active filters, worked examples of filter design, switched capacitor and switched resistor filters and includes a comprehensive catalogue of pre-calculated tables. 195 pages. E30.00

AN INTRODUCTION TO THE ELECTROMAGNETIC WAVE BP315 F. A. Wilson This little book deals effectively with a

This little book deals effectively with a difficult abstract subject - the invisible electromagnetic wave. Aimed at the beginner, the book with its basic approach to electromagnetics, antennas, waves, propagation and constraints is a good

starting point, complete very simple but clear diagrams and the minimum of mather 122 pages. £4.95.

FROM ATOMS TO AMPERES BP254

F.A.Wilson Explains in simple terms the absolute fundamentals behind electricity and electronics. Topics include the use of SI units, gravity, magnetism, light, the electron, conduction in solids and electrical enerators 244 pages. £3.50

NEWNES PRACTICAL RF HANDBOOK lan Hickman

Ian Hickman This book provides an easy-to-read introduction to modern r.f. circuit design. It's aimed at those learning to design r.f. circuitry and users of r.f. equipment such as signal generators and sweepers, spectrum and network analysers. 320 pages. £16.95

PRACTICAL ELECTRONICS CALCULATIONS AND FORMULAE BP53. F.A. Wilson

Written as a workshop manual for the electronics enthusiast, there is a strong practical bias and higher mathematics have been avoided where possible. 249 pages. £3.95



waves, antenna matching, reflected po and antenna tuners. 323 pages. £14.50

SOLID STATE DESIGN FOR THE RADIO AMATEUR

AMATEUR Les Hayward W7ZOI & Doug DeMaw W1FB Back in print by popular demand! A revised and corrected edition of this useful and corrected entition of this useful reference book covering all aspects of solid-state design. Topics include transmitter design, power amplifiers and matching networks, receiver design, test equipment and portable gear. 256 pages. £10.95

TRANSMISSION LINE TRANSFORMERS Jerry Sevick W2FMI This is the second edition of this book, which covers a most intriguing and confusing area of the hobby. It should enable anyone with a modicum of skill to make a balun, etc. Topics include analysis, observentiation transformer parameters characterisation, transformer parameters, baluns, multimatch transformers and simpl test equipment. 270 pages. £13.50. rs and simple

COMPUTING

Book Parket Radio

Joe Kasser W3/G3ZCZ Joe, who has worked on packet radio for some time, is the author of the

BASIC PACKET BADIO

excellent Lan-Link computer program. So it comes as no surprise that it features in this book. Well suited to beginners and experts alike this

book is a mine of information. 364 pages. £19.95

INTRODUCTION TO COMPUTER COMMUNICATIONS (AN) BP177

R. A. Pendot Details of various types of modem and their applications, plus how to interconnect computers, modems and the telephone system. Also networking systems and RTTY. 72 pages. £2.95

NEWNES AMATEUR RADIO COMPUTING HAND BOOK

Joe Pritchard G1UQW

Joe Princhard & Luve Shows how radio amateurs and listeners can "listen' to signals by reading text on a computer screen. This book also covers the application of computers to radio 'housekeeping' such as log-

INTERFERENCE

INTERFERENCE HANDBOOK (USA) William R. Nelson WA6FQG

How to locate & cure r.f.i, for radio amateurs, CBers, TV & stereo owners, Types of interference covered are spark discharge, electrostatic, power line many 'cures' are suggested. 250 pages. £9.50

keeping, QSL cards, satellite predictions and antenna design as well as showing how to control a radio with a computer. 363 pages. £15.95

PCs MADE EASY. Second Edition

James L. Turley A friendly, comprehensive introduction to every personal computer - including Macs! This book is packed with valuable tips on every aspect of computer technology available today and will help you to get comfortable with your computer fast. 438 pages. £14.95

UPGRADE YOUR IBM COMPATIBLE AND SAVE A BUNDLE Second Edition

Second Edition Aubrey Pilgrim Aimed at the owners of the IBM compatible computer, this book provides a very straightforward and easy to read guide on upgrading. The author has adopted a friendly and informative style and the there are many excellent illustrations. Typically American in approach and style, the book provides much information and an excellent read. 245 pages. £16.95

RADIO

AIR & METEO CODE MANUAL 13th Editio

13th Edition. Joerg Klingenfuss Detailed descriptions of the World Meteorological Organisation Global Telecommunication System operating FAX and RTTY meteo stations, and its message format with decoding examples. Also detailed description of the Aeronautical Fixed Telecommunication Network amongst others. 356 pages - 1800 358 pages. £18.00

HIGH POWER WIRELESS EQUIPMENT

HIGH POWER WIRELESS EQUIPMENT Articles from Practical Electricity 1910-11 Edited by Henry Walter Young A reprint of interesting practical articles from the very early days of radio, when materials and methods described are from another era. Subjects covered ranges from aerials through detectors to things like Tesla and his wireless age. *99 pages*: £7.70

MARINE SSB OPERATION

J. Michael Gale How do you stay in touch when you sail off over the horizon and into the blue? What you need is a single sideband radio, a marine s.s.b. This book explains how the system works, how to choose and install your set and how to get the best out of it. There is also a chapter on amateur radio with the emphasis on the increasingly important maritime mobile nets. *96 pages*. £9.95

MARINE VHF OPERATION

J. Michael Gale A v.h.f. radiotelephone is essential equipment for A v.h.t. radiotelephone is essential equipment for any sea-going boat, but what can you do with it? Who can you call, and how do you make contact? Which channel do you use, and why? What is the procedure for calling another boat, calling the family through the telephone system, or making a distress call? This book will telf you. 47 pages f6 95 47 pages. £6.95.

PASSPORT TO WORLD BAND RADIO 1994

PASSPORT TO WORLD BAND RADIO 1994 This bock gives you the information to explore and enjoy the world of broadcast band listening. It includes features on different international radio stations, receiver reviews and advice as well as the hours and language of broadcast stations by frequency. The 'blue pages' provide a channel-to-channel guide to world band schedules. 416 pages. £14.50.

RADIOTELETYPE CODE MANUAL 12th Edition Joerg Klingenfuss This book gives detailed descriptions of the

This book gives detailed descriptions of the characteristics of telegraph transmission on short waves, with all commercial modulation types including voice frequency telegraphy and comprehensive information on all RTTY systems and c.w. alphabets. 96 pages. £11.00

SCANNERS 2 Peter Rouse GU1DKD

The companion to Scanners, this provides even The companion to Scanners, this provides even more information on the use of the v.h.f. and u.h.f. communications band and gives constructional details for accessories to improve the performance of scanning equipment. 261 pages. £10.95



SHORT WAVE COMMUNIC ATIONS Peter Rouse GU1DKD

Covers a very wide area and so provides an ideal introduction to the hobby of radio communications. International frequency listings for aviation, marine, military, space launches

space numeries, search and rescue, etc. Chapters on basic radio propagation, how to work your radio and what the controls do, antennas and band plans. 187 pages. £8.95

SHORT WAVE RADIO LISTENERS' HANDBOOK . Arthur Miller

Arthur Miller In easy-to-read, non-technical language, the author guides the reader through the mysteries of amateur, broadcast and CB transmissions. Topics cover equipment needed, identification of stations heard & the peculiarities of the various bands. 207 pages. £7.99

WORLDWIDE HE RADIO HANDBOOK

WORLDWID: HE KADIU MANUBUUK Martyn R. Cooke This book lists high frequencies used by aircraft and aeronautical ground stations. Divided into sections, Military, Civil, etc. The book should be easy to use. 124 pages. E6.95

WRTH EQUIPMENT BUYERS GUIDE 1993 Edition Willem Bos & Jonathan Marks

A complete and objective buyer's guide to the current short wave receiver market. For the novice and the experienced listener, this guide explains how to make sense of the specifications and select the right radio for your listening needs. listening needs. 270 pages. £15.95

1934 OFFICIAL SHORT WAVE BADIO MANUAL

1354 UPFICIAL SHUNT WAVE RADIO MANUAL Edited by Hugo Gernsback A fascinating reprint from a bygone age with a directory of all the 1934 s.w. receivers, servicing information, constructional projects, circuits and ideas on building vintage radio sets with modern parts. 260 pages. £11.60

CONSTRUCTION

CIRCUIT SOURCE BOOK 2 BP322 R. A. Penfold

R. A. Penfold This book, as its name implies, is a source book of circuits. The circuits provided are mostly of interest to the electronics enthusiast are are almost all based on integrated circuits. Topics covered include various oscillators, monostables, timers, digital and power supply circuits 214 pages. £4.95.

COIL DESIGN AND CONTRUCTION MANUAL **BP160** B.B. Babani

B.B. Babani Covering audio to r.f. frequencies, this book has designs for almost everything. Sections cover such topics as mains and audio output transformers, chokes and r.f. coiis. What is the required turns ratio? This book will show you how to find out. Text and tables. 106 pages. £2.50

HOW TO DESIGN AND MAKE YOUR OWN PCBs BP121 R. A. Penfold

The purpose of this book is to familiarise the reader with both simple and more sophisticated methods of producing p.c.b.s. The emphasis of the book is very much on the practical aspects of p.c.b. design and construction. 66 pages. £2.50

MORE ADVANCED POWER SUPPLY PROJECTS BP192 A. Penfold

R. A. Penfold The practical and theoretical aspects of the practice sourced in some detail. Topics include switched mode power supplies, regulators and computer controlled power supplies, etc. 92 pages. £2.95

PROJECTS FOR RADIO AMATEURS AND SWLS BP304 R. A. Penfold

is small book covers the construction and use of radio frequency and intermediate

frequency projects, and audio frequency projects. Under the first heading ideas projects. Under the first fielding (deas include a crystal calibrator, an antenna tuning unit, a wave trap, a b.f.o. and other useful projects. On the audio side projects include a bandpass filter, a by-pass switch, a c.w./RTTY decoder and many other practical ideas and suggestions for the home constructor. 92 pages. £3.95.

POWER SUPPLY PROJECTS BP76 R. A. Penfold

n. A. remoto This book gives a number of power supply designs including simple unstabilised types, fixed voltage regulated types and variable voltage stabilised designs. 89 pages. £2.50

SHORT WAVE SUPERHET RECEIVER CONSTRUCTION BP276

R.A. Penfold A general purpose receiver to build, from antenna to audio, described in understandable English. 80 pages. £2.95

TEST EQUIPMENT CONSTRUCTION

Its T EUDIPMENT CONSTRUCTION BP248. R. A. Penfold Oescribes, in detail, how to construct some simple and inexpensive, but extremely useful, pieces of test equipment. Stripboard layouts are provided for all designs, together with wing diagrams where appropriate, plus notes on their construction and use. 104 pages. £2.95

50 (FET) FIELD EFFECT TRANSISTOR PROJECTS BP39 F.G.Rayer

50 circuits for the s.w.l., radio amateur. 50 circuits for the s.wi., radio amateur, experimenter or audio enthusiast using f.e.t.s. Projects include r.f. amplifiers and converters, test equipment and receiver aid tuners, receivers, mixers and tone controls. 104 pages. £2.95 aids,

ANTENNAS (AERIALS)

AFRIAL PROJECTS RP105

Practical designs including active, loop and ferrite antennas plus accessory units. 96 pages. £2.50

ALL ABOUT VERTCAL ANTENNAS W. I. Orr W6SAI & S. D. Cowan W2LX

Covers the theory, design and construction operation of vertical antennas. How to use your tower as a vertical antenna and compact vertical designs for restricted locations. All about loading coils and a.t.u.s. 192 pages. £7.50

ANTENNA EXPERIMENTER'S GUIDE Peter Dodd G3LD0

Although written for radio amateurs, this book will be of Interest to anyone who enjoys experimenting with antennas. You only need a very basic knowledge of radio & electronics to get the most from this book. Chapters include details on measuring resonance, impedance, field strength and performance, mats and materials and experimental antennas. 200 pages. £8.90

ANTENNA IMPEDANCE MATCHING Wilfred N. Caron

Proper impedance matching of an antenna to a transmission line is of concern to antenna engineers and to every radio amateur. A properly matched antenna as the termination for a line minimises feedline losses. Power can be fed to such a line without the need for a matching network at the line input. There is no mystique involved in designing even the most complex multi-element networks for broadband coverage. 195 pages. £11.95

ARRL ANTENNA BOOK **16th Edition**

A station is only as effective as its antenna system. This book covers propagation, practical constructional details of almost every type of antenna, test equipment and formulas and programs for beam heading calculations 789 pages. £14.50

ARRL ANTENNA COMPENDIUM

Volume One Fascinating and hitherto unpublished material. Among the topics discussed are quads and loops, log periodic arrays, beam and multi-band antennas, verticals and reduced size antennas. 175 pages. £9.50

ARRL ANTENNA COMPENDIUM Volume Two

Because antennas are a topic of great interest among radio amateurs, ARRL HQ continues to receive many more papers on the subject than can possibly be published in *QST*. Those papers are collected in this volume. 208 pages. £9.50

ABRL ANTENNA COMPENDIUM Volume Three

Edited by Jerry Hall K1TD As the title suggests, this book is the third in the continuing series on practical antennas, theory and accessories produced by the ABBL. The book reflects the tremendous interest and activity in antenna work, and provides a further selection of antennas and related projects you can build. 236 pages. £9.50

REAM ANTENNA HANDROOK

W.1. Orr W6SAI & S. D. Cowan W2LX Design, construction, adjustment and installation of h.f. beam antennas. The information this book contains has been complied from the data obtained in experiments conducted by the authors, and from information provided by scientists and engineers working on commercial and military antenna ranges 268 pages. £7.50

G-ORP CLUB ANTENNA HANDBOOK Compiled and edited by P. Linsley G3PDL & T. Nicholson KA9WRI/GW0LN0.

This book is a collection of antenna and related circuits taken from Sprat, the G-QRP Club's journal. Although most of the circuits are aimed at the low-power fraternity, many of the interesting projects are also useful for general use. Not intended as a text book, but offers practical and proven circuits 155 pages. £5.00



HF ANTENNA COLLECTION (RSGB) Edited by Erwin David G4LQI This book contains a collection of useful, and interesting h.f. antenna articles, first published in the

RSGB's Radio Communication magazine, between 1968 and 1989, along with other useful information on ancillary topics such as feeders, tuners, baluns, testing and mechanics for the antenna builder. 233 pages. £9.50.

INTRODUCTION TO ANTENNA THEORY BP198 H. C. Wright

This book deals with the basic concepts relevant to receiving and transmitting antennas, with emphasis on the mechanics and minimal use of mathematics. Lots of diagrams help with the understanding of the subjects dealt with Chapters include information on efficiency, impedance, parasitic elements and a variety of different antennas. 86 pages. £2.95

PRACTICAL ANTENNA HANDBOOK Joseph J. Carr

As the name suggests, this book offers a practical quide at everything to do with antennas, from h.f. to microwaves. It also has sections on propagation, transmission lines, antenna fundamentals and a helpful introduction to radio broadcasting and communication. The book neatly balances a practical approach with the minimum of mathematics, good diagrams and a lively text. 437 pages. £21.95

RADIO AMATEUR ANTENNA HANDBOOK W. I. Orr W6SAI & S. D. Cowan W2LX

Yagi, Quad, Quagi and LPY beam antennas as well as vertical, horizontal and sloper antennas are covered in this useful book. How to judge the best location, DX antenna height, ground loss and radials 188 pages. £7.50

SIMPLE, LOW-COST WIRE ANTENNAS FOR RADIO AMATEURS W. I. Orr W6SAI & S. D. Cowan W2LX

Efficient antennas for Top Band to 2m, including 'invisible' antennas for difficult station locations. Clear explanations of resonance, radiation resistance, impedance, s.w.r., balanced and unbalanced antennas are also included. 1*88 pages.* £7.50

W1FB'S ANTENNA NOTEBOOK Doug DeMaw W1FB

This book provides lots of designs, in simple and easy to read terms, for simple wire and tubing antennas. All drawings are large and clear making construction much easier. There is no high-level mathematics in this book, just simple equations only when necessary to calculate the length of an antenna element or its matching section. 123 pages. £6.95

WIRES & WAVES Collected Antenna Articles from PW 1980 1984

Antenna and propagation theory, including NBS Yagi design data. Practical designs for antennas from medium waves to

microwaves, plus accessories such as a.t.u.s, s.w.r. and power meters and a noise bridge. Dealing with TVI is also covered. 160 pages. £3.00

VAGI ANTENNA

Lawson W2PV

This book is a

polished and

expanded

version of a

following on

series of articles

first published in Ham Radio

from a series of

DESIGN

Dr James. L



lectures by the author, who was well-known as the expert on Yagi design. Chapters include simple Yagi antennas, loop antennas, effect of ground, stacking and practical antenna design.

210 pages, £10.95

25 SIMPLE AMATEUR BAND AERIALS BP125 E. M. Noll

How to build 25 simple and inexpensive amateur band aerials, from a simple dipole through beam and triangle designs to a mini-rhombic. Dimensions for specific spot frequencies including the WARC bands are also given. 63 pages. £1.95

25 SIMPLE INDOOR AND WINDOW AERIALS BP136 E. M. Noll

Designs for people who live in flats or have no gardens, etc., giving surprisingly good results considering their limited dimensions. Information is also given on short wave bands, aerial directivity, time zones and dimensions. 50 pages. £1.75

25 SIMPLE SHORT WAVE BROADCAST BAND AERIALS BP132 E. M. Noll

Designs for 25 different short wave broadcast band aerials, from a simple dipole through helical designs to a multiband umbrella. Information is also given on short wave bands, aerial directivity, time zones and dimension tables that will help spot an aerial on a particular frequency. 63 Dages. £1.95

25 SIMPLE TROPICAL AND MW BAND **AERIALS BP145** F M Noll

Simple and inexpensive aerials for the broadcast bands from medium wave to 49m. Information is also given on band details, directivity, time zones and dimensions. 54 pages. £1.75

MAPS

RADIO AMATEUR'S MAP OF NORTH AMERICA (USA)

Shows radio amateur prefix boundaries, continental boundaries and zone

boundaries. 760 x 636mm. £3.50

OTH LOCATOR MAP OF EUROPE Traxel DK5PZ

Radio Map Service

This comprehensive map of the European callsign area has now been updated and enhanced. This well thought out, coloured map covers from N. Africa to Iceland and

BEGINNERS

ELECTRONICS SIMPLIFIED - CRYSTAL SET CONSTRUCTION BP92 F. A. Wilson


Especially written for those who wish to take part in basic radio building. All the sets in the book are old designs updated with modern components. It is designed for all ages upwards from the day when one can read intelligently and handle simple tools, 72 pages. £1.75

DATA REFERENCE

NEWNES AUDIO & HI-FI ENGINEER'S POCKET BOOK Vivian Capel

This is a concise collection of practical and relevant data for anyone working on sound systems. The topics covered include microphones, gramophones, CDs to name a

190 pages. Hardback £10.95



This is an invaluable compendium of facts, figures, circuits and data and is indispensable to the designer, student, service engineer and all those interested in computer and microprocessor systems.

255 pages. Hardback £12.9

POWER SELECTOR GUIDE BP235 J. C. J. Van de Ven

This guide has the information on all kinds of power devices in useful categories (other than the usual alpha numeric sort) such as voltage and power properties making selection of replacements easier 160 pages, £4.95

NEWNES ELECTRONICS ENGINEER'S POCKET BOOK 1st Edition

Keith Brindley

This fact-filled pocket book will prove useful for any electronics engineer. Its comprehensive coverage includes literally everything from electronic physics to abbreviations, information on integrated circuits, applications, component data, circuits and systems. In effect this book provides a very useful portable electronics reference source. 305 pages. £12.95

from Portugal in the west to Iran in the east. Folds to fit into the 145 x 240mm clear envelope 1080 x 680mm. 0/S

RADIO AMATEUR'S PREFIX MAP OF THE WORLD (USA)

Showing prefixes and countries, plus listings by order of country and of prefix. 1014 x 711mm. £3.50

NORTH ATLANTIC ROUTE CHART This is a five-colour chart designed for the use of ATC in monitoring transatlantic flights. Supplied folded. 740x520mm. £6.50

NEW SERVICE

Next day delivery service for orders received a.m., providing the required books are in stock. To take advantage of this be sure to enclose £3.75 P&P per order (no limit to number of books ordered). Service applies to UK mainland customers only.





Be sure of your copy of Short Wave Magazine every month and qualify for the Subscribers' Club as well. Special offers and discounts are normally available to members, including those abroad.

VEIDENTIA

This month Short Wave Magazine Subscribers' Club COMPTLE members can buy a copy of Ferrell's Confidential Frequency List 8th Edition and save £4.65.

Ferrell's Confidential Frequency List 8th Edition compiled by Geoff Halligey, is an essential book for the 'utilities' listener. Spirally bound to make it convenient to use on the desk, it offers complete coverage of the h.f. spectrum from 1.605 to 28.000MHz, with only broadcast, amateur bands and unidentifiable c.w. stations, using irregular or no callsigns at all, left out. A reverse frequency listing is also provided showing every known frequency against each callsign.

The normal price of *Ferrell's Confidential Frequency List 8th Edition* is £17.95 plus £1.00 P&P UK or £1.75 overseas surface mail. Subscribers' Club members, however, can buy a copy of the book for just £13.50 plus £1.00 P&P UK or £1.75 overseas surface mail. To order use the form alongside.

This offer closes on 6 May 1994.

ORDER FORM FOR ALL MAIL ORDER PURCHASES IN SHORT WAVE MAGAZINE

CREDIT CARD ORDERS TAKEN ON (0202) 659930 FAX ORDERS TAKEN ON (0202) 659950

Or please fill in the details ticking the relevent boxes, a photo copy will be acceptable to save you cutting your beloved copy!

To: PW Publishing Ltd., FREEPOST, Arrowsmith Court, Station Approach, Broadstone, Dorset BH18 8PW.

SUBSCRIPTIONS

SHORT WAVE MAGAZINE 1 YEAR Please start my subscription with ☐ £22.00 (UK)
 ☐ \$45* (USA)
 ☐ £25.00 (Europe)
 ☐ £27.00 (Rest of World)

SPECIAL JOINT SUBSCRIPTION WITH PRACTICAL WIRELESS 1 YEAR. □ £39.00 (UK) □ £42.00 (Europe) □ £45.00 (Rest of World) □ \$75* (USA) * \$ cheques only please.

....issue.

SUBS CLUB OFFER

□ Please send me....... Ferrell's Confidential Frequency List (Eighth Edition) @ £14.50 (UK) inc. P&P, £15.25 (overseas) inc. P&P.

My Subscriber Number is..... £

BINDERS

the

□ Please send me......SWM Binder(s) @ £5.50 each. £ Postal charges. £1 for one, £2 for two or more (UK). £

BOOKS

Please send me the following book/s,

Overseas: £1.75 for one, £3.50 for two or more.	£
Postal charges. JK: £1 for one, £2 for two or more.	£
	£
	£
	£

GRAND TOTAL

£

 PAYMENT DETAILS

 Name

 Address

 Address

 Postcode

 Telephone No.

 I enclose cheque/PO (Payable to PW Publishing Ltd) £

 Or

 Charge to my Access/Visa Card the amount of

 £

 Card No.

 Valid from

Books are normally despatched by return of post but please allow 26 days for delivery. Prices correct i time of going to press. Please note: all payments must be made in Sterling.

CREDIT CARD ORDERS TAKEN ON (0202) 659930 FAX ORDERS TAKEN ON (0202) 659950



WIRE ANTENNAS FOR H.F. OPERATORS

At last an Antenna book which really gets down to the nitty-gritty of how to make and tune the simplest Antennas to give outstanding performance. How to cope when space is short and how to erect your Antenna mast in a way which will defeat even the strongest



winds. 72 pages of invaluable practical Antenna know-how. A5 Book. By Brian Kendal G3GDU

Just \$5.95 inclusive. Order Code MP-243.

The above is just one of hundreds of Technical and Repair books we publish. From Valve Data to Video Recorders with everything else in between. We also have what is probably the largest range of Service Manuals available anywhere, for practically any Make, Model, Type or Age of equipment.

For your	FREE catalogue detailing our full
range of	Technical Books and Repair Guides
	complete the coupon below.

MAURITRON TECHNICAL SERVICES (1SWM243) 47A High Street, Chinnor, Oxon OX9 4DJ. Tel:- 0844-351694. Fax:- 0844 352554.

Please forward your latest catalogue for which I enclose 2 x 1st Class Stamps. NAME

ADDRESS

VISA

POSTCODE

GUIDE TO UTILITY STATIONS 1994

12th edition • 534 pages • £ 30 or DM 70

5000 new coastal and fixed station frequencies!

Our bestseller covers the complete frequency range between 0 and 30 MHz. We control the radio spectrum continuously by means of sophisticated operating methods and regular overseas monitoring missions (1993 for months in Alaska, Canada, Djibuti, Malaysia, Mauritius, Réunion and Singapore). The conflicts on the Balkan and in Africa and Asia are perfectly covered. We are the only non-governmental radio monitoring service applying latest technology such as the revolutionary new WAVECOM W4100 teleprinter systems decoder.

W4100 teleprinter systems decoaer. The frequency list now includes more than 20,000 entries. A new index covers 2,000 stations in country order with all frequencies for rapid access. Up-to-date schedules of weatherfax stations (the new one of Bracknell!) and teletype press agencies are listed both alphabetically and chronologically. Abbreviations, addresses, call signs, codes, definitions, explanations, frequency band plans, international regulations, modulation types, NAVTEX schedules, Q and Z codes, station classes, telex codes, etc. - this reference book lists everything. Thus, it is the ideal addition to the World Radio TV Handbook for the "special" stations on SW!

the World Hadio TV Handbook for the "special" stations on SW! Further publications available are *Guide to Facsimile Stations, Air and Meteo Code Manual* (13th editions) and *RTTY Code Manual* (12th edition). We have published our international radio books for 24 years. They are in daily use with equipment manufacturers, monitoring services, radio amateurs, SW listeners and telecom administrations worldwide. Please ask for our free catalogue, including recommendations from all over the world. For recent book reviews see e.g. the *Decode* sections in *SW Magazine* 6, 7, 9 and 10/93, and RSGB's *RadCom* 6/93. All manuals are published in the handy 17 × 24 cm format, and of course in English.

Do you want to get the *total information* immediately? For the special price of £ 110 / DM 270 (you save £ 23 / DM 55) you will receive all our manuals and supplements (altogether more than 1800 pages!) plus our new *Cassette Tape Recording of Modulation Types*.

Our prices include airmail postage within Europe and surface mail elsewhere. Payment can be by £ or DM cheque, cash, International Money Order, or postgiro (account Stuttgart 2093 75-709). We accept American Express, Eurocard, Mastercard and Visa credit cards. Dealer inquiries welcome - discount rates on request. Please fax or mail your order to S

> Klingenfuss Publications Hagenloher Str. 14 D-72070 Tuebingen Germany

Fax 01049 7071 600849 . Phone 01049 7071 62830



Why not pay us a visit and watch the aeroplanes at the same time. We have two shops, one on the first floor by Mag-Lev (have a free ride to BR station and back) and one in the Airport's Viewing Gallery (Viewing Gallery open everyday – Admission 50p).

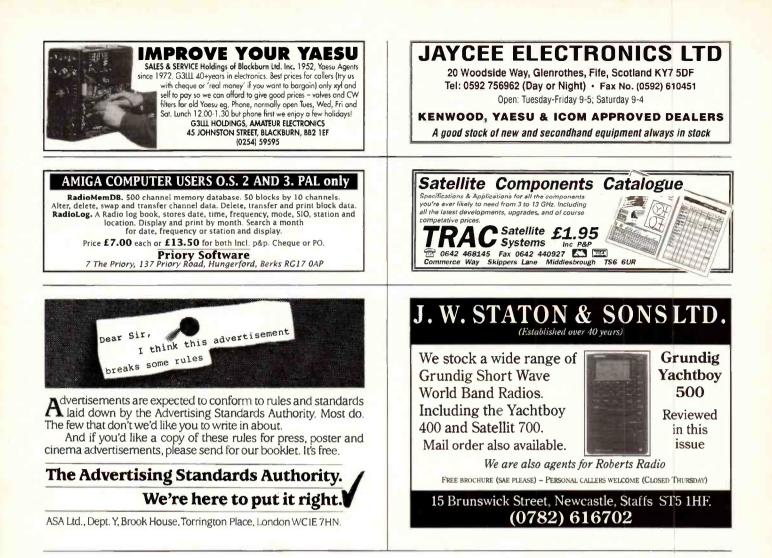
Airband Radios from £9.95 and Scanners from £190.00 plus a variable selection of good secondhand and part exchange models usually available.

We stock radios by Fairmate, Jupiter, Icom, Uniden, Steepletone, Texet etc., Models and Prices to suit you.

Come and see the finest range of books on Aircraft and associated subjects there is, by publishers such as Ian Allan, Airlife, Putnam, PSL, Haynes, MCP and many more. Air Maps, Frequency Charts, Books on ATC, even books on how to fly a Cessna or a Jumbo Jet, we stock 'em all. Books for the Student Pilot and PPL, Checklists, Flight Cases, current Topo Charts always in stock, Nav-Flight Computers and much more. We also stock aviation postcards, posters and badges (callers only). Can't visit? Then send £1 for our mail order catalogue or telephone us on:

021 782 2112 or Fax: 021 782 6423

We accept all major Credit Cards and Cheques with Bankers Card Number (up to £500 for Personal Callers with I.D.)





Short Wave Magazine, April 1994

HF FAX 6.0

RECEIVE and TRANSMIT weather charts, rebroadcast satellite pictures, amateur and press images.

230 Page manual with worldwide- fax frequency and schedule list, logether with built in program database. Supports Hercules, CGA. EGA. VGA and SVGA. Printer support for 9 pin, 24 pin, Inkjet and laserjet printers up to 14 linch carriage. Display in grey scale, blue grey and colour. All standard line rates and IOC supported. Automatic image capture scheduler with sync and start/stop tone recognition. Images maybe saved in GIF or PCX format.

Installation is simple, both the demodulator and modulator plug into the serial port of the PC and are powered by the computer.


Upgrade for existing PC HF FAX users £43.40 P&P £1.50 £116.33 inc VAT P&P £3.25 **Optional Transmit Modulator £59.80**

PC SST 'V 5.0 **RECEIVE and TRANSMIT Slow Scan TV Images**

Images can be received and transmitted in monchrome or colour. Support for ROBOT, SCOTTIE, MARTIN and AVT modes. Image resolution in VGA or SVGA up to 640x480x256. Received and transmitted images can be converted to .PCX or .GIF formats. Tuning oscilloscope, noise smoothing, saving to disk, printing and editing are some of its many features.

Upgrade for existing SWL, HF FAX and GOES users £64.92 P&P £1.50 £99.00 Inc VAT P&P £3.25

Optional Transmit Modulator £59.80



All items come complete with a comprehensive manual. tutorial audio cassette and demodulator. They will work on any PC compatible computer from 8088 to 486 and notebooks. The demodulator plugs into the serial port of the PC and requires audio from a radio receiver. Suitable dedicated receivers and aerials are also available.

Call today for full details and brochures

COMAR ELECTRONICS UNIT 3, MEDINA COURT ARCTIC ROAD, COWES, ISLE OF WIGHT, PO31 7XD Tel: 0983 200308 Fax: 0983 280402

PC GOES/WEFAX enables you to receive both FAX and SATELLITE images on your PC computer In FAX mode it will display weather charts, rebroadcast satellite images, press and amateur transmissions, in SATELLITE mode it will capture images from both METEOSAT and all Polar orbiting satellites. Some of its many advanced features are: Image resolution: 640.e800.e18 standard, 1280.e800.e256 with VGA and IMB EMS - Super VGA support - Display in black/white, monochrome grey scale, blue/grey - Colour or user programmable colour - supports all known FAX and satellite transmission modes - Start, stop, phasing tone recognition and turing reclinescore all statued and Icheriude ending on eRot conflict mages - interacting. oscilloscope • Latitude and longitude gridding on Polar orbiting Images • interactive thermal infra red analysis • Polar orbiting prediction program • Multiframe animation • Image brightness • Contrast • Reversal and rotation control.

WEFA

C GOES/

2(



3 0

PC SWL is a complete package allowing decoding of data sent over radio

This new version contains the following facilities: Fins new resolution contains the Diblowing activities. ATTV baudot 45, 50, 75 and 100, or user selectable rate • ASCII 75, 110, 150, and 300, or user selectable rate • FEC/ARQ including AMTOR/SITOR 75 and 100 baud • MORSE CODE with automatic or manual speed control • NAVTEX marine weather and navigational information • RAW HEX for manual decoding • Improved automatic signal analysis • Integrated shortwave station fog, to enable search, sort and store stations • New drop down menus, integration with PC HF FAX.

Upgrade for existing PC SWL users £43.40 p&p £1.50 £99 inc VAT p&p £3.25

Order PC SWL and PC HF FAX together for only £178 p&p £3.25

PC TECHNICAL SHAREWARE

The Public Domain Software Library Winscombe House, Beacon Road Crowborough, Sussex TN6 1UL Tel 0892 663298, Fax 0892 667473



AND MEDIUM WAVE FOR BCLs. Loops 21 inches square or thangle. No special skills required. Circuits, Parts Lists sources of supply assembly data. HIGH FREQUENCY LOOP 80 to 10 Metres £5. LONG AND MEDIUM WAVE LOOP FOR BCLs £3. LONG MEDIUM SHORT WAVE LOOP 1500 to 10 METRES FOR BCL SWL £3. SHORT WAVE ATU LOOP OR LONG WIRE £4. PRE AMP LW MW S WAVE £2. MW LOOP WITH PRE AMP ATU £3. PRE AMP FOR G2VF HF LOOP OR ATU £4. SHORT WAVE ATU BUILTIN PRE AMP FOR LOOP OR LONG WIRE £7. SAE details. DIY projects. Z Match ATU 80 to 10 metres £3 BFO £2. F. G. Rylands, 39 Parkside Avenue, Millbrook, Southampton SO1 9AF. Tel: (0703) 775064.

ELECTRONICS VALVES & SEMICONDUCTORS



COLOMOR (ELECTRONICS) LTD.

170 GOLDHAWK ROAD LONDON W12 8HJ

ADVERTISERS INDEX

Aerial Techniques	 .47
Alan Hooker	 .41
AOR (UK) Ltd	 .28
ARC Ltd	 .67
ASK Electronics	
Aviation Hobby Centre	
Axdon Books	
Chevet Books	
Cirkit	
CM Leisure	
Colomor	
Comar Electronics	 .76
Datong	
DG Antill	 .76
DRS Trading	
FG Rylands	 .76
Flightdeck	
Garex Electronics	
Grosvenor Software	 .55
Haydon Communications	

Holdings	75
Howes, CM	40
lcom	
ICS Electronics	
Interproducts	41
J & J Enterprises	55
J & P Electronics	
Javiation	
Jaycee	
Javtee Electronics	
Jaytee Electronics JW Staton	75
Klingenfuss	
Lee Electronics	
Link Electronics	59
Lowe Electromnics8, 9, 3	1.67.
	over iv
Lowe Electronics	50
Lowe Production	
Martin Lynch	
Mauritron	

Momentum Communications59	
Nevada CommunicationsCover	
ii,iii,18,19)
Pervisell Ltd61	
PhotAvia Press55	
Priory Software75	
Quantek Electronics74	
Radio Research	
Rapid Results College	
Simon Collings	
Skuriow Systems 52	
Skyview Systems	
SMC Ltd	
Solid State Electronics41	
SRP Trading	
Suredata50	
The Flying Shop59	
Timestep61	
Trac Satelitte Systems	
Waters & Stanton24,25	
Welland Communications53	

PUBLISHED on the fourth Thursday of each month by PW Publishing Ltd., Arrowsmith Court. Station Approach, Broadstone, Dorset BH18 8PW. Printed in England by Southernprint (Web Offset), Factory Road, Upton Industrial Estate, Poole, Dorset BH16 5SN. Tel: (0202) 622226. Distributed by Seymour, Windsor House, 1270 London Road, Norbury, London SW16 40H. Tel: 081-679 1899, Fax: 081-679 8907, Telex: 881245. Sole Agents for Australia and New Zealand – Gordon and Gotch (Asia) Ltd.; South Africa – Central News Agency Ltd. Subscriptions INLAND 522, EUROPE 525, OVERSEAS (by ASP) 527, payable to SHORT WAVE MAGAZINE, Subscription Department, PW Publishing Ltd., Arrowsmith Court, Station Approach, Broadstone, Dorset BH18 8PW. SHORT WAVE MAGAZINE is sold subject to the following conditions, namely that it shall not without the written consent of the publishers first having been given, be lent, re-sold, hired out or otherwise disposed of by way of Trade, or affixed to or as part of any publication or advertising, literary or pictorial matter whatsoever.

SCANMASTER



A high performance wideband antenna, offering gain over a conventional discone. Stainless steel construction with standard PL259 connector, mounting pole plus brackets. Superior performance on Air, Marine and PMR bands.

* 25-1300MHz

Ultra wideband TX capability



Complete 'ready to go' magnetic mount wideband antenna. Frequency range from 100 to 1000MHz, Fitted with coaxial cable and BNC plug.



A fully adjustable desk top stand for use with all hand-helds. Fitted coaxial fly lead with BNC and SO239 connectors.



R

Flexi Whip...£14.95 Higher gain wideband whip and transmit capability on 2m and 70cms.

Rubber Duck...£11.95 General purpose replacement antenna with fitted BNC type connector.



A quality wideband stainless steel discone with frequency range 25-1300MHz, Low loss 'N' type connector. Able to transmit on 2m and 70cms.



Mounts on air vent grills on a car dashboard to allow easy and safe operation of most hand-helds.

SCANMASTER BASE

Wideband discreet fibreglass vertical antenna. Frequency coverage 500kHz to 1500MHz. Transmits 2m and 70cms amateur bands. Complete with stainless steel mounting kit.

£39

Available from your local dealer or direct from **NEVADA COMMUNICATIONS** 189 LONDON ROAD, NORTH END, PORTSMOUTH P02 9AE

USE YOUR CREDIT CARD FOR SAME DAY DESPATCH ORDER HOTLINE: (0705) 662145 Fax: (0705) 690626



HF-Europa "Best DX receiver 1992" HF-150 "Most Innovative Receiver Design" HF-225 "Receiver of the Year"



All across the world, users and reviewers are singing the praises of the Lowe Short Wave receivers. You can join the happy band by calling in at any of our branches to try them out. Remember - you are buying direct from the manufacturer, and not some importer.

LOWE ELECTRONICS LTD. Chesterfield Road, Matlock, Derbyshire DE4 5LE Telephone 0629 580800 Fax 0629 580020

London 0753 545255 Vewcastle 0661 860418 Cumbernauld 0236 721004 Bristol 0272 315263 Cambridge 0223 311230 Bournemouth 0202 577760 Plymouth 0752 607284 Leeds 0532 452657