ANTENNA SPECIAL

EXPERIMENTAL LOOPSTICK FOR 14MHZ
THE LAYMAN'S GUIDE TO TRAP DIPOLES
MORE THAN SKY FROM YOUR DISH
THINGS TO DO WITH A REEL OF WIRE

Reviewed

SONY ICF-SW100E WORLDBAND RECEIVER

Girst UK Review

DRAKE SW8 PORTABLE SW RECEIVER





Plus Regular Features Covering

Airbarid, Scanning, Julitor Dischers, SSB Utility Listening, Propagation, Amasem Bands, Loug, Medium & Short Waves, Satellité TV Reposts Weather Satellités and more

SCAN IN ON THE ACTION with YUPITERU

VT-225 CIVIL/MILITARY AIRBAND



By covering just Civil and Military Airband, receiver perfarmance is optimised allowing reception of long distance signals. The set is easy to use ond has excellent audio quality.

- ★ Civil, Military & Marine Band
- ★ 108-142, 149.5-160, 222-391MHz
- AM & FM Modes
- ★ Fast Search
- ★ 100 Memory Channels
- * Signal Strength meter
- ★ Supplied with NiCads, Charger, Earphone, Belt Clip
 Optional Leatherette Case available
- Price: \$249

VT-125 CIVIL AIRBAND



Being dedicated to one specialist band has enabled Yupiteru to optimise the performance of this rodio sensitivity is outstanding, enabling reception of long distance aircraft, inaudible on other scanners.

- ★ 108-142MHz
- * 30 memory channels
- * AM mode reception
- ★ Signal meter
- ★ Supplied with NiCads, Charger, Earphone, Belt Clip
- * Optional Leatherette Case available
- ★ Price: £189



MVT-7100 WIDEBAND WITH SSB

The ultimate in Scanning Receivers - with true SSB reception using carrier insertion for effartless reception of both USB, LSB or CW. A rotary tune knob allows normal receiver tuning across the entire wideband frequency range. It's exceptional sensitivity and ease of use has made this the UK's number one scanning receiver.

- ★ 100kHz-1650MHz
- * All mode reception
- * AM/FM/WFM/USB/LSB/CW
- ★ Supplied with NiCads, Charger, Earphone, Belt Clip
- * Optional Leatherette Case available
- ★ Price: £389

MVT-7000 WIDEBAND

The exceptional receiver performance of this handheld has to be heard to be believed. It's ease of use and instant results with only minimum programming make it one of the best in it's class.

- ★ Continuous coverage (100KHz 1300MHz) ★ Signal bor graph meter
- ★ 200 memory chonnels
- * AM/FM/WFM modes
- Rotary or keypad frequency control
- ★ Signal bor graph meter
 ★ Supplied with all accessories
- ★ Price: £325

MVT-8000 BASE/MOBILE

This base version of the MYT-7000 incorporates all the focilities of the handheld in a stylish metal case. Again, it can be controlled by either direct keypad or rotary tuning knob. Easy read full function LCD display makes this model a dream to use, and produces stunning results on the air.

- ★ 100KHz-1300MHz
- ★ Direct keypad and rotary control
- * 200 memory channels
- ★ Supplied with UK Mains Power Supply and Mobile Mount Bracket
- ★ AM/FM/WFM modes
- * The best base available! Price: £369

Available from your Local Dealer or Direct:

Order hotline (0705) 662145 or Fax (0705) 690626

YUPITERU FACTORY APPOINTED DISTRIBUTORS:

Nevada Communications

189 London Road

North End

Portsmouth PO2 9AE

short wave magazine | -eatures

VOL. 52 ISSUE 5 MAY 1994

ON SALE APRIL 28 (Next issue on sale May 26)

EDITOR: Dick Ganderton, C. Eng., MIEE, G8VFH ASSISTANT EDITOR: Kevin Nice ART EDITOR: Steve Hunt Layouts: Richard Gale

Arrowsmith Court, Station Approach, Broadstone, Dorset BH18 8PW Tel: (0202) 659910 FAX: (0202) 659950

BOOK SERVICE, SUBSCRIPTIONS, BACK ISSUES ETC: CREDIT CARD ORDERS: (0202) 659930 (Out-of-hours service by answering machine)

ADVERTISEMENT DEPARTMENT ADVERTISEMENT MANAGER Roger Hall G4TNT

TEL: 071-731 6222 Cellphone: (0850) 382666 FAX: 071-384 1031

ADVERTISEMENT PRODUCTION (Broadstone) Lynn Smith (Sales) Ailsa Turbett (Production) TEL: (0202) 659920

@ PW PUBLISHING LTD. 1994.

FAX: (0202) 659950

Copyright in all drawings, photographs and articles published in Short Wave Magazine is fully protected and reproduction or imitation in whole or in part is expressly forbidden. All reasonable precautions are taken by Short Wave Magazine to ensure that the advice and data given to our readers is reliable. We cannot however quarantee it and we cannot accent lead a generalishing. however guarantee it and we cannot accept legal responsibility for it. Prices are those current as we go to press. Short Wave Magazine is published monthly for £22(UK) or \$45 (USA) per year by PW Publishing Ltd., Arrowsmith Court, Station Approach, Broadstone, Dorset BH18 8PW. Second class postage paid at Middlesex, NJ. Postmaster. Send USA address changes to Short Wave Magazine, c/o Permit to post at Hackensack pending. The USPS (United States Postal Service) number for Short Wave

Cover Subject

Drake's new portable short wave receiver has aroused considerable interest. Mike Richards has been looking at the first set to arrive in the UK.



Photo: Craig Dyball (7)

DISCLAIMER. Some of the products offered for sale in advertisements in this magazine may have been obtained from abroad or from unauthorised sources. Short Wave Magazine advises readers contemplating mail order to enquire whether the products are suitable for use in the UK and have full after-sales back-up available The Publishers of Short Wave Magazine wish to point out that it is the reponsibility of readers to ascertain the legality or otherwise of items offered for sale by advertisers in this magazine.

pw publishing ltd.

- **Drake SW8 Portable Communications Receiver Reviewed** Mike Richards G4WNC
- **Get Trapped** Ken Lee-Rand G3UXA
- An Experimental 14MHz Loopstick Antenna Richard Q Marris
- A Trio of Garex Three Mini Reviews Peter Hirons G1CEI
- What To Do With a Reel of Wire Mike Richards G4WNC
- **Getting More of the Sky From Your Dish** Ben Nock
- **Test Card C Generator Reviewed** Roger Bunney
- ICF-SW100E World Band Receiver Previewed Peter Shore
- Momentum MCL-1100 EasyReader Reviewed Mike Richards G4WNC

Regular Columns

- 60 Airband
- 52 Amateur Bands Round-up
- 58 Bandscan America
- 77 **Book Service**
- 68 Decode
- 55 **DXTV Round-up**
- 4 Grassroots
- 65 Info in Orbit
- 84 Index to Advertisers
- 5 Junior Listener
- Letters
- Long, Medium & Short
- 6.49 News
- 48 PCB Service
- Propagation
- 4 Rallies
- Satellite TV News



- 62 Scanning
- 2 Services
- SSB Utility Listening
- 83 SWM Subscribers' Club
- **Trading Post** 77
- Watching Brief

Good Listening

SWM SERVICES

Subscriptions

Subscriptions are available at £22 per annum to UK addresses, £25 in Europe and £27 overseas.
Subscription copies are despatched by accelerated Surface Post outside Europe. Airmail rates for overseas subscriptions can be quoted on request. Joint subscriptions to both Short Wave Magazine and Practical Wireless are available at £39(UK) £42 (Europe) and £45 (rest of world).

Components for SWM Projects

In general all components used in constructing SWM projects are available from a variety of component suppliers. Where special, or difficult to obtain, components are specified, a supplier will be quoted in the article.

The printed circuit boards for SWM projects are available from the SWM PCB Service, Badger Boards, 87 Blackberry Lane, Four Oaks, Sutton Coldfield B74 4JF. Tel: 021-353 9326.

Back Numbers and Binders

Limited stocks of most issues of SWM for the past five years are available at £2.00 each including P&P to addresses at home and overseas (by surface mail).

Binders, each taking one volume are available for £5.50 plus £1 P&P for one binder, £2 P&P for two or more, UK or overseas. Please state the year and volume number for which the binder is required. Prices include VAT where appropriate.

Orders for back numbers, binders and items from our Book Service should be sent to: PW Publishing Ltd., FREEPOST, Post Sales Department, Arrowsmith Court, Station Approach, Broadstone Dorset BH18 8PW, with details of your credit card or a cheque or postal order payable to PW Publishing Ltd. Cheques with overseas orders must be drawn on a London Clearing Bank and in Sterling.

Credit card orders (Access, Mastercard, Eurocard or Visa) are also welcome by telephone to Broadstone (0202) 659930. An answering machine will accept your order out of office hours and during busy periods in the office. You can also FAX an order, giving full details to Poole (0202) 659950.

editorial



Kevin has a background in electronics engineering and has been in the industry for the past ten years. He has recently returned to listening after a considerable absence. His listening station is currently minimal with amateur high frequency coverage only, but he assures me that he is busy with the soldering iron, so this should change soon.

So, please join me in welcoming Kevin to the magazine.

You should have noticed that last month there was no name

Hirons as Assistant Editor, who has left to make his fortune

alongside the Assistant Editor position on the Contents page. Well,

member of the Editorial Team, Kevin Nice. Kevin replaces Peter

the position has now been filled and I would like to introduce the new

The New Look

Thanks to all of you who have made favourable comment on the new look layout of SWM. The Art Department like to know that their efforts are appreciated by you, the readers. I have also had a sneak look at a few of the Reader Survey forms to see if I could detect any trends. It would seem that, by and large, the majority of you are happy with the magazine as it is, although, of course, when the result have been properly processed I could be proved wrong.

Dick Ganderton G8VFH

letters

IF YOU HAVE ANY POINTS OF VIEW THAT YOU WANT TO AIR PLEASE WRITE TO THE EDITOR. IF YOUR LETTER US PUBLISHED YOU WILL RECEIVE A £5 VOUCHER TO SPEND ON ANY *SWM* SERVICE

The Editor reserves the right to shorten any letters for publication but will try not to alter their sense. Letters must be original and not have been submitted to any other magazines. The views expressed in letters published in this magazine are not necessarily those of *Short Wave Magazine*.

Dear Sir

Regarding the article on the Signal R535 Air Band receiver in the March '94 SWM by Bob Sayers, which I found to be most interesting as I live near to the flight path to Manchester Airport, and use an R535.

My approach to the battery used in the R535, whilst it is different and easy to construct, has proved its worth costwise. I used the standard dry battery box, but fitted with NiCad AA batteries. The box is drilled for a 2.5mm plastics socket, which could also be used for 12V car use.

To charge these I used a simple circuit (from ARRL, I think). All parts are cheap to buy as a beginner, and easy to assemble

The dial lamp DL1 is used to limit the current. One with a rating of 60. 100mA is fine. The should to be the same as the charging source, say 12V.

The voltage regulator shown D2 - 18 is based on the fact that a forward biased diode will not conduct until 0.75V d.c. is applied.

By adding a suitable

number of diodes in series as shown, a voltage regulator for the maximum battery voltage can be built easily.

It will draw little current until the battery voltage reaches the set value during charge. Once that point is reached, the diodes start to conduct and so limit any further charge.

After the circuit is wired and checked, apply power (without a battery connected for charging). The bulb should light with less than full brilliance. Measure the voltage across regulator. It should be 3 - 8% above the rated battery voltage to be charged. Add or remove diodes from D2 - 18 to adjust Connect

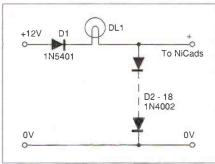
adjust. Connect
partially discharged
NiCad batteries - the
current should be
some 100mA (or the
bulb current). The
current will decrease
as charging time
increases and a value
of 5mA indicates a
fully charged
condition. No damage
will result if batteries
are left on charge

continuously.

I am pleased to see the R535 being still so highly thought of and agree that the receiver's computer port to change banks of memories has not really received the attention it so richly deserves. So many people use computers to control radios, (Icom R7000, Yaesu FRG-8800 & FRG-9600, etc.) but little is commented on the Lowe Electronics interface and software.

W. Atkinson Denton Manchester

Simple NiCad charger for Signal R535.



Short Wave Magazine, May 1994

Dear Sir

I am sure that I do not need to remind you or fellow readers of the importance of short wave radio, both as a hobby and a source of information, news, culture and much more besides. Amateur radio is also very important, no matter whether you are Class A, B or Novice. However, all this is under attack and some people do need a reminder, most of all the British Government and its radio authorities.

The levels of radio frequency noise are at an all time high and are on the increase. It is spreading like a bush fire to many areas where no problem existed before. The major sources are domestic and industrial. We are all aware of crowded bands and stations interfering with one another. Little can be done about this due to narrow bands. international conferences and so on. We are also aware of natural noise sources, all this is taken as the norm by all short wave listeners and radio amateurs.

However, radio frequency abuse from domestic and industrial equipment is unnecessary. It can be reduced to very low levels or eliminated. The radio authorities are perfectly happy to legislate against pirates, they are perfectly happy to enforce amateurs to restrict operations if domestic users are interfered with, but, when it comes to interference from domestic sources, they don't want to know.

The television set is in widespread use and the noise it radiates is appalling. Depending on the model, it's vile noise can be heard across the whole short wave spectrum, long and medium wave too are affected. Not only is there a constant rasping buzz, there can be white noise, certain burbling sounds, they can also be distorted loud sound carriers.

Due to one particular set in my area, I know what programmes they watch, a very loud distorted sound

Dear Sir

I have just moved my QTH to a farm and, in desperation, asked my brother (the farmer) if he had any long wire for an aerial for my HF150 receiver and AT1000 tuner. He suggested 25m of electric fence wire. This 'wet string' aerial has now survived two months of a Scottish winter and really works well!

I. Birse Aberdeenshire

carrier can be heard on 5995kHz. Add to this white noise from the same TV, which can peak at 10dB over 9 and heard all over the short wave spectrum as well as buzzing, you can imagine my problem. It doesn't end there, because these are loud bursts of noise. Pulses which appear regularly for a few months, then disappear. These pulses can be heard from long wave up to 2m. Various switch type clicks which can be heard constantly throughout the year knocking out my a.g.c. I've no idea where this interference comes from, but they are heard all over the Brentwood area and possibly beyond. I do not interfere with the pursuits of my local community. In fact, I mind my own business and keep myself to myself. I do not even indulge in the local malicious gossip. Why then, does the government allow manufactures to produce naff equipment which allows the community to interfere with

I am obviously not alone, there are many others with similar or worse problems. I know of two people who have given up short wave radio because interference is so grossly high in their areas. I am tired of manufacturers poor excuses. They claim that any screening or other measures taken to reduce or eliminate interference would add to production costs which would be passed onto the consumer considerably resulting raising retail prices, etc. What total and utter nonsense. Most of the manufacturers produce their equipment for sale all over the world. Some countries have legislation to quite a varied extent to reduce domestic and industrial interference to a minimum These manufacturers do screen equipment for some markets and their products are sold at considerably lower prices than in the UK, I am told that the United States is one such country, but do they protect the listener from television sets? I am not against television or those who watch it. As far as I am concerned people can watch television all day, it is the hardware that I object too, the people who design and build such crude equipment and the British Government who very stubbornly refuse to legislate against radio vandalism, It is not just TV sets either, there is a list longer than your arm, of devices I could mention. I don't know the situation in other countries around the world, but it would be interesting to find out, My reception is not, as yet, totally

letters

Dear Sir

I was most interested in Mr W. Caley's letter in the March 1994 SWM regarding his request for a stockist for the BF254 transistor. This transistor can easily be obtained from a firm called Grandata Ltd. Their address is KP House, Unit 15, Pop In Commercial Centre, Southway, Wembley, Middlesex HA9)HB. Tel: 081-900 2529.

They regularly advertise vast numbers of transistors and linear ICs in *Television* magazine. Incidentally, I built this reflex one transistor receiver myself and obtained two of these transistors and the OA91 diode from this firm, the price of which was under a pound, not counting the postage.

Perhaps it would be a good idea if this firm were to advertise some of their large stock of semi-conductors in Short Wave Magazine. I am sure a lot of would-be constructors would appreciate it. I didn't get very good results on short wave with this receiver, but after I adapted it to medium wave using an old Denco plug-in coil, it performed much better.

I was very interested in the Air Band edition this month. I am now monitoring all the various h.f. frequencies mentioned for what I can hear. I have a Sangean 803 type receiver which I can use for this.

B. Curtis G4UEY Stalbridge Dorset

obliterated but it is difficult in spite of a long wire fed via a coaxial cable and m.l.b.

Many methods have been tried to reduce or eliminate the problem, but nothing works. Instead, some people argue about Morse code or whether people should build or buy. Let's concentrate on the problem of interference. I am looking at the possibility of setting up some sort of ? group in this respect, more research needs to be done before I try this. If we don't pull together and get something done, there will soon be no short wave to argue about.

Save our short waves!
T. A. Smith
Brentwood
Essex

Dear Sir

Noise from discone antennas The noise caused by the radials vibrating in the wind can be a nuisance - see the divorce figures amongst scanner enthusiasts.

This can be remedied by fitting a short length (115mm approx.) of small bore, flexible rubber tube, similar to the type used for Calor Gas appliances, on to the end of each radial leaving about 75mm to dangle freely on the end. Any vibration of the radials is cancelled out by the 'wigglement' of the rubber tube.

This does not affect the performance of the antenna.

A. L. Heathcote GORAJ

Essex

Dear Sir

The excellent article by R.O. Ball on the 'Pacific Airband' will have persuaded many newcomers to the h.f. airband to 'have a go'.

I have found two things that are useful in finding when propagation conditions are good for the Pacific.

One is to monitor the Volmet stations in that area and a list of these is in *Short Wave Communications* by the late Peter Rouse.

The other way is to monitor WWVH, which is the Hawaii outlet for the well known WWV time and frequency standard broadcast. These two stations broadcast at the same time, carefully synchronised, but the WWV male announcer who speaks the exact time at one minute intervals from Fort Collins, Colorado is preceded by the female WWVH voice giving the announcement from Hawaii.

Therefore, on those occasions when you can hear the female voice, there is a path open to the Pacific. Remember that WWV/WWVH is on the air 24 hours a day, every day of the year.

P. A. Finn Dyfed

These Standard Time Stations are well worth monitoring to get an idea of reception conditions, as P.A. Finn suggests. The frequencies to try are 2.500, 5.000, 10.000 & 15.000MHz. Ed.

grassroots

Club Secretaries:

Send all details of your club's up-and-coming events to: Lorna Mower, Short Wave Magazine, Arrowsmith Court, Station Approach, Broadstone, Dorset BH18 8PW. Please tell us your County and keep the details as brief as possible.

rallies

May 1: The BATC Rally, Sports Connextion, Coventry will be among the largest indoor radio events of 1994 around 320 trading tables, flea market, outside TV displays etc. Mike Wooding G6IQM.

May 2: Dartmoor Radio Rally will be held at Yelverton Memorial Village Hall, Meavy Lane, Yelverton, Devon. Trade stands, Bring & Buy, refreshments etc. Parking, access for disabled, doors open 10.30, talk-in on \$22. Ron on (0822) 852586.

May 2: Mid-Cheshire ARS Rally will be held at Civic Hall, Winsford, Cheshire. Doors open at 11am, (10.30am for disabled visitors). £1 entry and ample free car parking, full catering and bar plus Bring & Buy. Dave G4XUV on (0606) 77787.

May 8: Midland Amateur Radio Society/Drayton Mobile Radio Rally is being held at Drayton Manor Park, Tamworth, Staffs (A4091). Doors open at 10.30sm, usual traders, flea market, car boot and club stands. Peter G6DRN on 021-443 1189.

May 8: The 10th Yeovil QRP Convention will be held at the Preston Centre, Yeovil, Somerset, Doors open 9am - 5pm, free car parking, Traders, QRP kits and components plus club Bring & Buy and QRP club stand. Natter area and refreshments. Peter G3CQR, QTHR on (0935) 813054.

May 15: The Mid-Ulster Amateur Radio Club Gl3VFW are holding their Parkanaur Rally at the Silverwood Hotel, Lurgan. Doors open at 12,00 noon. Proceeds in aid of The Stanley Eakins Memorial Fund.

May 22: The 37th Northern Mobile Rally will take place at the Flower Show Hall on the Great Yorkshire Show Ground, Harrogate, North Yorkshire. Mike GOMKK. (0423) 507653 evenings or GOMKK @ GB7CYM.

May 29: The 18th Annual East Suffolk Wireless Revival will be held at The Maidenhall Sports Centre, Stoke Park Drive, Ipswich, Suffolk. Attractions will include vintage radio display, Novice stall, RAIBC, BYLARA, RAYNET. Non-radio stalls and refreshments. Talk-in on S22. Bob Baal on (0394) 271257.

May 29: The Plymouth Radio and Electronics Fair will be held at Coombe Dean School, Charmhill Way, Elburton, Plymouth. Doors open 10.30am. Over 25 stalls selling electronic and computer and radio components, many second-hand bargains for the enthusiast. Free parking, Bring & Buy stand, club station on air, bookstall, hot and cold buffet and a grand raffle. Admission £1 at the door. (0752)

*June 12: The Elvaston Castle National Radio Rally will be held at the showground of the Elvaston Castle Country Park, situated five miles south east of Derby. This is the 25th Radio rally and should be the most spectacular to date. Keith Ellis G1ZLQ on (0332) 662896.

June 12: The Royal Navy Amateur Radio Society is holding its annual rally on the sports field HMS Collingwood, Fareham, Hants between 10am and 5pm on Sunday. This site, with its easy road access and good car parking, is a splendid successor to the previous venue. I rade stands, Bring & Buy, flea market, local repeater and radio clubs and also a large arts and crafts exhibition. A full range of entertainment for all the family along with refreshments. Talk in on 144 and 432MHz to guide visitors from the nearby M27 (leave at junction 11 and follow the A27 towards Fareham). Clive Kidd G3YTO on (0705) 3327621 daytime or (0329) 234143 evenings.

If you're travelling long distances to rallies, it could be worth 'phoning the contact number to check all is well, before setting off.

AVON

Shirehampton ARC: Fridays. April 29 - PCB techniques, May 6 - CW night - SARC contest simulator, 13th - HF NFD planning, 20th - Use of EI5DI software for NFD. Ron Ford G4GTD. (0272) 770504.

South Bristol ARC: Wednesdays. Whitchurch Folkhouse Assoc., Bridge Farm House, East Dundry Rd, Whitchurch. May 4 - 20m activity evening and committee meeting, 11th - Cellular radio, 18th - Simple computer programming....logging?, 25th - Working Lundy station. For more information ring (0275) 834282 on a Wednesday evening.

BEDFORDSHIRE

Shefford & DARS: Thursdays, 8pm. Church Hall, Ampthill Road, Shefford, Bedfordshire. May 5 - Cooperating, the making of wooden barrels, a talk by Brian Palfrey of Bury St Edmunds, 26th - Mobile DF hunt. Paul G1GSN (0462) 706618

BERKSHIRE

Maidenhead & DARC: 8pm, The Red Cross Hall, The Crescent, Maidenhead. May 5 -Static electricity, talk and demonstration by Paul Sallom G3BGL, 17th - Preparations for HF & VHF field days. Neil Savin G0SVN. (0628) 25952

DERBYSHIRE

Derby & DARS. Wednesdays, 7.30pm. 119
Green Lane, Derby, May 4 - Surplus sale, 11th
- AOR wideband receivers - illustrated talk by
Richard Hillier G4NAD, 18th - The CAIRO
system - a practical demonstration by Peter
Best G8CQH of Aston University, 25th
- Technical topics discussion. Mrs Hayley
Winfield, 2 Hilts Cottages, Crich, Matlock,
Derbyshire DE45DD. (0773) 856904.

DEVON

Torbay ARS: Fridays, 7.30pm. ECC Social Club, Highweek, Newton Abbot. May 20 - Second hand sale. Peter G4UTO. (0803) 864528.

DORSET

Dorset Police ARS: 1st and 3rd Thursday at Force HQ at 7.30pm. May 5 - RAE revision, 8th - Yeovil QRP convention, 9th - Radio Amateur Exam, 19th - Visit to the club by the staff of *Practical Wireless*. PC915 Richard Newton at Ferndown Police Station. (0202) 229351.

EAST SUSSEX

Hastings Electronics & RC: 3rd Wednesdays, 7,45pm. West Hill Community Centre, Croft Road, Hastings. May 18 - Talk by Dr. John Craig G3SGR entitled 'Images of Man'. G3YYF on (0424) 830454.

FIFE

Dundee ARC: Tuesdays, 7pm. College of Further Education, Graham Street, Dundee. May 3 - Construction night, 10th - Lecture by C. H. Matthews, Curator Museum of Communications, Bo'ness, 17th - Club awards evening, 24th - Construction night. GM4FSB, 30 Albert Crescent, Newport-on-Tay, Fife DD6 8DT.

Dunfermline & DARC: Thursdays, 7.30pm. The former RAF radio station, Outh Muir, located by the A823 Dunfermline to Crief Road, one mile from the Knockhill Racing Circuit. April 28 - The packet system, a SysOps perspective by Stuart GM1VBE, May 5 - Natter night, 12th - HF operating evening (an ideal time for Class B amateurs to gain some operating experience), 19th - Contest logging by computer, a demonstration of G3WGV and Super-Duper by Wallace GM0GNT, 26th - Junk sale. Wallace Shackleton GM0GNT (0577) 364050.

GRAMPIAN REGION

Aberdeen ARS: Fridays, 8pm. Queen Mother House, Aberdeen. April 29 - 'Wet String' Listening Competition, May 6 - Junk sale, 13th - Unlucky for some, 20th - Building the Yearling - Part 3. Gordon Stuart GM7PXW (1024) 780591

GREATER LONDON

Crystal Palace & DRC: 3rd Saturdays, 7.30pm. All Saints Church Parish Rooms, Beulah Hill, London SE19. May 21 - Fibre Optics by A. Ogden G6JZN. Wilf G3D SC on 081-699 5732 or Bob on (0737) 552170.

Edgware & DRS: Thursdays, 8pm. Watling Community Centre, 145 Orange Hill Road, Burnt Oak. April 28 - Morse training evening plus station on the air, May 12 - F. J. Camm -The man and his 'Comie'. Rod Bishop. 081-204 1868.

Wimbledon & DARS: 2nd & last Fridays, 7.30pm. St Andrews Church Hall, Herbert Road SW19. April 29 - The simple spectrum analyser by Bernard G8TB 081-540 2180.

HEREFORD & WORCESTER

Bromsgrove ARS: 2nd & 4th Tuesdays. Lickey End Social Club, Alcester Road, Burcot, Bromsgrove. May 10 - AGM, 24th - Night on air (HF). Barry Taylor. (0527) 542266.

Droitwich Spa ARC: 1st Tuesdays, 8pm. Droitwich Community Hall. Many interesting evenings already booked. Jenny Read. (0905) 71571

HERTFORDSHIRE

Hoddesdon RC: Alternate Thursdays, 8pm. Conservative Club, Rye Road, Hoddesdon. April 28 - Talk by John Taylor and colleague from the Radiocommunications Agency Radio Investigation Service with video, May 12 - Junk sale and natter night, 26th - A talk entitled 'Photography is my profession' by Rod of the Grafton ARC. John G7ÓCI (0920) 466639.

KENT

Medway AR & TS: Fridays, 7.30pm. Tunbury Hall Catkin Close, Tunbury Avenue, Walderslade, Chatham. May 6 - 'Satellite TV' by Colin Turner G3VTT, 20th - 'Air traffic control and airband radio' by Dave Lawrence G6HXR. Gloria. (0634) 710023.

LANCASHIRE

Preston ARS: Thursdays, 8pm. The Lonsdale Sports & Social Club, Fulwood Hall Lane, Fulwood, Preston. March. Eric Eastwood G1WCO. (0772) 686708.

Rochdale & DARS: Mondays, 8pm. Cemetry Hotel, 470 Bury Road, Rochdale. May 16 -Talk 'PMR Gear' by G3RTU. G70Al (0706) 376204.

LINCOLN

Lincoln SW Club: Wednesdays, 8pm. City Engineer's Club, Waterside South, Lincoln. May 11 - AGM, 18th - Japanese Morse by Norman Kendrick G3CSG, 25th - Trip to Guildhall. Pam G4STO (0427) 788356.

MERSEYSIDE

Sefton ARC: 1st & 3rd Thursdays at The Liverpool Prison Officers Club. Details from Phil Taylor G4KIN. 051-531 0991 or G8YPL, QTHR.

NORFOLK

Norfolk ARC: Wednesdays, 7.30pm. Formal meetings: University Arms, South Park Avenue, Norwich, Informal meetings: Hewett School, Hall Road, Norwich. May 4 - (Informal) Night on air, construction QRP, Morse practice, 11th - (formal) Simple frequency counter by Mike G4EOL, 18th - (Informal) Night on air, construction QRP, Morse practice, 25th - (formal) Final h.f. NFD briefing. Sheila Snelling G0KPW. (0603) 618810.

NORTHANTS

Kettering & DARS: Tuesdays, 7.30pm. The Electricity Board Sports & Social Club, Eskdaill St., Kettering, May 17 - A talk by the Radio Investigation Service. C. P. Bourne G4RPG (0536) 523230.

NOTTINGHAMSHIRE

Mansfield ARS: 2nd Mondays, 7.30pm. The Polish Catholic Club, off Windmill Lane, Woodhouse Road, Mansfield. May 9 - AGM. Mary GONZA. (0623) 755288.

OXFORD

Oxford & DARS: 2nd and 4th Wednesdays, 7.45pm. The North Oxford Grove House Club. Terry Hastings GOCFN. (0865) 863526.

SHROPSHIRE

Salop ARS: Thursdays, 8pm. Oak Hotel, Shrewsbury. April 28 - The under a fiver construction competition. April 28 - The under a five construction competition, May 5 - Natter night, 12th - The SARS radio junk sale, 19th - Foxhunt - chase 2, 26th - A talk by Dave Gourley GOM JY, the representative for the RSGB. Sheila Blumfield GOSST (0743) 361935.

SOMERSET

Yeovil ARC: Thursdays, 7.30pm. The Red Cross Centre, 72 Grove Avenue, Yeovil, May 5 - Discussion/Preparation for the QRP Covention on the 10th, 12th - Post-mortem on QRP Convention & Introduction to amateur radio for new members. This night is also enrolment night for RAE classes in preparation for the RAE in December, 19th - Negative resistance oscillators by G3MYM, 26th - Club station on air and committee meeting. Cedric White, QTHR (0258) 473845.

STRATHCLYDE

Milton of Campsie ARS: 2nd Wednesdays, 7.30pm. Milton of Campsie Community Hall. Alan Foulis GM7PGT. 041-779 1444.

SUFFOLK

Sudbury & DRA: 1st & 3rd Tuesdays, Wells Hall, Old School, Great Cornard, Five Bells Public House, Bures Road, Great Cornard. May 3 - Operating evening and talk by Tony G4ZVR - Magnetic loop aerials, 15th -Special event station - Kesgrave, 17th -Natter and Noggin. Tony Harman G8LTY (0787) 3132172

WARWICKSHIRE

Stratford-upon-Avon & DRS: 2nd & 4th Mondays, 7:30pm. Home Guard Club, Main Street, Tiddington, Stratford-upon-Avon. May 9 - Old Pye communications equipment by The Pyeman' from Bewdley, 23rd - 2m d.f. hunt. Mr A Beasley G0CXJ (0608) 682495.

WEST MIDLANDS

West Bromwich Central Radio Club: Sundays, 7.30pm (talks begin at 8pm). The Sandwell Hotel (upstairs function room), High Street, West Bromwich. May 15 - Talk by H. Nevett 'Just the tonic'. Ian Leitch. 021-561 2884 (home) or (0902) 353522 ext. 2093 (office).

WILTSHIRE

Salisbury Radio & Electronic Society: Tuesdays, 7.30pm. 3rd Salisbury Sea Scout Hut, St Marks Avenue, Salisbury. May 3-Talk 'Microwave, Part II' by G4LDR and G80FA, 10th - Talk 'Raynet' by Gordon G6ZHJ, 17th - HF operating evening, 24th -Construction and advice clinic. David Kennedy. (0722) 330971.

Trowbridge & DARC: 3rd Wednesday, 8pm. The Southwick Village Hall, Southwick, Trowbridge. May 4 - Amateur satellites, talk by G7AZP, 18th - Natter night. Ian GOGRI (0225) 864698.

Elaine Richards PO Box 1863, Ringwood, Hants BH24 3XD.

junior listener

Why Choose that Antenna?

What's the difference between a ferrite rod, telescopic, beam or active antenna and why would you use them?


Starting with the ferrite rod antenna, this is pretty well universally used in portable radios. To look at, these antennas take the form of a bar or rod of ferrite material around which is would

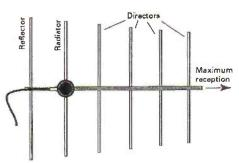
many turns of wire to make an inductor. One of the important properties of ferrite is that it is both an excellent magnetic material and a good insulator. It's the combination of these two properties that make it so useful for antenna systems.

Once the ferrite bar or rod inductor is combined with a capacitor to make a tuned circuit the result is a surprisingly sensitive and compact antenna system. Another feature of the ferrite antenna is that it has some very good directional properties. This means that it can be rotated by the listener to get the best signal. The only snag with ferrite antennas is that they are only really effective at frequencies below 2MHz, so they are generally restricted to long and medium wave use.

The telescopic antenna, on the other hand, is better suited to the reception of higher frequency signals. This is why you find that most multi-band short wave receivers have an internal ferrite antenna and an external telescopic whip. Although the telescopic antenna works reasonably well, it's no substitute for an external antenna. The main problem being that the antenna is far too short for the frequencies being received. Just to illustrate the point, the wavelength of an amateur signal on 14MHz is around 20 metres. To receive this effectively with a simple whip antenna you would need a system around 5 metres long hardly portable!

If you're short of space for antennas (like most of us), the next step up is to consider one of the many active antennas on the market. One of the





problems with using a short whip antenna, or any system that's much smaller than the wavelength of the signal you want, is that the antenna has a very high resistance. If you connect this high resistance antenna direct to the 50Ω input of your receiver you will shunt away most of the signal. The active antenna tackles this with some special electronic circuitry designed to provide a good match between the short antenna and your receiver. The end result is a very compact and sensitive system. But like all things in life, you don't get something for nothing! There are a number of drawbacks with active antennas, the most serious is usually intermodulation. This is a type of noise or distortion that's caused by the matching circuit being overloaded by strong signals. Not only does this cause problems in the active antenna itself, but also in your

Finally, the beam antenna is a rather specialised unit that's used by amateurs and commercial stations, rather than short wave listeners. As the name suggests, these antennas have a very directional response, rather like that of a torch beam. To create this effect, a beam antenna is made up from several components or elements that are spaced at precise intervals from the main element. The narrowness of the antenna's beam is determined primarily by the number of elements. Because of the physical problems in constructing full size beams, they are generally restricted to frequencies above 10MHz.

The Exploratory

The Exploratory is a 'hands-on' type museum in Bristol that has a very interesting approach to science and learning. Not only are you allowed to touch the exhibits, you are actively encouraged to take part and experiment. One of the sections is on Electricity and Magnetism. You can experiment with static electricity using a balloon, make your own electromagnet, see how electric motors work and experiment with magnets. Other sections include Light, Vortices, Structure, Mechanics, Colour, Hearing and Sound and Illusions. There are plenty of skilled helpers (or pilots) around to help with the experiments so you find the answers out for yourself.

The Exploratory is next to Temple Meads station in Bristol and it's open between 10am and 5pm each week (except Christmas week). For up-to-date information on times and prices you can call (0272) 225944.

All through the booklet on The Exploratory there are facts and questions - here's one for you. "The current flowing in a wire is measured in amperes. In a current of 0.5A (such as that flowing through the filament of a torch bulb) over 1 000 000 000 000 000 000 electrons are passing any point on the filament each second!"

Build-Your-Own

So, if you think you'd like to have a go at building your own antennas, where do you get the information from.

Well, there's several sources books and magazines mainly, but also from fellow members of the local radio club. If you decide to go for books, you may find your local library has them in stock, failing that you can always buy them from SWM.

Some of the easiest experiments can be found in the range of Babani books they are also some of the cheapest reference books too.

Aerial Projects BP105, 25
Simple Indoor & Window
Aerials BP136, 25 Simple Short
Wave Broadcast Band Aerials
BP132 and 25 Simple Tropical
& MW Band Aerials BP145 are
good books to start with. Their
prices range from £1.75 to
£2.50 and so represent quite
good value for money. Projects
such as loop antennas, dipoles
and helical antennas are all
reasonably cheap to
experiment with.

As for suppliers of the various bits, an amateur radio rally can often provide everything you need for your experiments. Failing that, the small adverts in the back of radio magazines will provide a long list of those who can supply all kinds of antenna bits and pieces.

If you have a go at some antenna experiments and you think the world at large would be interested in your story, drop me a line.

Good Advice

Basil Parylo has written with some advice for those thinking of buying a new scanner for the first time.

First telephone some of the companies that advertise in SWM. He found they were very helpful and pleased to give advice and views, even though he was just making a general enquiry.

Then you should try to have some sort of idea of what frequencies you want to listen to, for example is it h.f. or v.h.f., etc., and decide what you want your scanner to do

Another tip from Basil is to read the book *Scanners* by Peter Rouse. He found it to be written in layman's terms that any newcomer can understand. It also explains those annoying abbreviations - like a.m., s.s.b., RTTY, etc.

The trouble is, now that Basil has got his scanner he's got a whole load of new questions that need answering now. I'll see what I can do over the next couple of months.



news

New French SWL Club

A bulletin from a new French short wave listening club, the QSL Club De France, has recently landed on the news desk.

Franck Parisot QCF010,
Marketing Manager for the QSL
Club De France says that the
club is interested in all aspects of
radio and that the club bulletin,
Courrier is published every two
months in French. Also published
twice yearly is a guide to French
programmes on short wave called
Contact.

If you would like to become a member of the QSL Club De France you should send 72 Francs, 12\$, 16 IRCs (EEC) or 20 IRCs (rest of the world) to QSL Club De France, 40 Rue de Haguenau, 67700 Saverne, France.


South Midlands Break-In

Short Wave Magazine has received news of a late night break-in at the South Midlands Communications Head Quarters, Chandlers Ford, Eastleigh. The break-in occurred at the end of March and the following items were stolen.

Model No	Type	Serial No.
1 x MVT5000	Scanner	
1 x FT-26	144MHz hand-held	1G064794
1 x FT-76	430MHz hand-held	11080984
1 x FT-415	144MHz hand-held	1L061036
1 x FT-11R	144MHz hand-held	3K022304
1 x AR1500	AOR scanner	0015843
1 x 200XLT	Bearcat scanner	
25 x RL102	Rexon 144MHz H/H	033842/033880/033858
		033983/033846 (5 of each stolen)
36 x FT-530	Yaesu dual-band	3F160336/3F160309/3F160229/
		3F160328/3F160367/3F160307 (6 of
		each stolen)
1 x TH-28E	Kenwood 144MHz H/H	40900045
1 x TH-78E	Kenwood dual-band	40900453
2 x Airhandy RX KE30	000	
2 x Poky Toky		
1 x FT-411	Yaesu 144MHz hand-held	9N181221
4 x MVT7100	Yupiteru scanner	21101622/30800958 (2 of each
Alaa atalaa waa a wari	iety of NiCad batteries and charge	stolen)

Also stolen was a variety of NiCad batteries and chargers.

If anyone can offer any information to help recover any of the stolen goods they are asked to contact South Midlands Communications Ltd., S.M. House, School Close, Chandlers Ford Industrial Estate, Eastleigh, Hampshire SO5 3BY.
Tel: (0703) 255111.



New Books

The Short Wave Magazine Book Service has added two useful books to its lists. The first of these is the 1994 edition of the World Radio TV Handbook Satellite Broadcasting Guide for £15.95 plus £1 P&P (UK), £1.75 P&P (overseas).

The WRTH Satellite Broadcasting Guide contains details on satellite dishes, extensive tests of newly released satellite receiving equipment, and maps of worldwide satellite coverage areas. There are also names and addresses of major satellite operators and programme providers and a glossary of common satellite terminology.

If you own a satellite receiving system the WRTH Satellite Broadcasting Guide is a must for your bookshelf. Don't delay order you copy from the SWM Book Service today.

The second book is the VHF/UHF Scanning Frequency Guide which is now back in print. This popular 156 page book gives details of frequencies from 26MHz to 12GHz as well as information on equipment requirements and antennas. There are also chapters covering the legal aspects of

listening using a scanner.

The VHF/UHF Scanning Frequency Guide is available from the SWM Book Service for £9.95 plus £1 P&P (UK), £1.75 P&P (overseas).

United Kingdom Radio

The British DX Club has just published its 1994 edition of *Radio Stations In The United Kingdom.* The A5 sized booklet is now in its 12th edition and lists all British m.w. and f.m. radio stations, together with their location and transmitter power. To help with the identification of stations, each frequency is cross-referenced to show possible parallel channels.

Radio Stations In The UK also contains a reference section which gives the full postal address, telephone and FAX numbers

of each station. Also given is a summary of the various BBC and Radio Authority services, their future plans, Restricted Service Licences, advice on reception reports and RDS identifications. The publishers say that the aim of *Radio Stations In The UK* is to be the most accurate and comprehensive guide to British domestic radio for the DXer and local radio enthuisast.

To get your copy of Radio Stations In The UK just send £2.50 sterling/6 IRCs or 4US\$ to British DX Club, 54 Birkhall Road, Catford, London SE6 1TE. All cheques/money orders should be made in sterling and payable to British DX Club.



Dial-In Time

The BBC have recently sent SWM news of a newly introduced service called Dial-in Time. This new service has been designed to provide accurate time data that can be used for various purposes.

The BBC's time signals for broadcasting are developed from a highly accurate Time Standard maintained at Broadcasting House, London. The Time Standard service is now accessible via the telephone to anyone requiring an accurate time reference providing they have a suitable computer and a modem

The BBC Radio Time Standard is based on a pair of Global Positioning System receivers working in dual-redundant set-up, together with an MSF Receiver. The time data is accurate to within 500µs and is passed from the Time Standard to a pair of Leitch Clock System controllers which are connected to modems for access by callers.

The telephone numbers that are needed to access the service are (0891) 516880 for Co-ordinated Universal Time and (0891) 516888 for UK Time of Day. Calls are charged at 39 pence per minute cheap rate and 49 pence per minute at all other times.

For more information on the Dial-In Time Service contact BBC Engineering Information, White City, 201 Wood Lane, London W12 7TS. Tel: (0345) 010313 (from UK), +44 81 7525 04 0 (from overseas).

Radio And TVDX News

The Department of Trade and Industry (DTI) have confirmed the release of the final segment of Band 2 (105-108MHz) for radio broadcasting and applications from broadcasters will be invited later this year.

The right wing Afrikaner Volksfront (AVF) have drawn up defensive lines to protect Radio Pretoria, now transmitting on f.m., against government forces if any attempt is made to close them down. The AVF intend to install a series of f.m. repeaters (from R.Pretoria) across the Transvaal. This is in addition to AVF supported stations of Radio Koppies (Donkerhoek), Radio Vryheid (Bloemfontein) and a 3rd in the Orange Free State.

In Finland the YLE-TV1 transmits 24 hours a day either on programme or test card. The other TV networks YLE-TV2, TV3 and TV4 transmit test cards from 0900 local (Mon, Wed & Fri); Tues on selected transmitters only including Lahti, Turku and Tamapere;

no test card transmissions on other days.

The Dutch are now well into their first year of digital audio

broadcasting (DAB) tests operating from Haarlem (1kW in Band 3, ch.E7- 189.25MHz). Hilversum uses a 30W transmitter on the same frequency. Rotterdam is due on air with DAB shortly also on E7.

Philips meanwhile at Eindhoven have been using ch.E57 UHF for their DAB tests at 762.00MHz running 100W. Haarlem radiates the classical radio programme 'Radio 4' whereas Philips, when transmitting, run a straight CD to air.

The Bangladesh government is funding the opening of a 2nd TV channel to provide more educational and instructional programming. This is in addition to the construction of three regional production TV studios in the regions, currently all

programme making is completed in the capital, Dhaka.

There are possible changes in Russia with talk of reducing the four national TV networks to just one. The other networks will be

passed to commercial operation, leaving Ostankino-1 as the national state channel.

Robert Copeman has just formed Australia's first ever TV/FM DX correspondence group (ICDX) which will also publish a newsletter *Crossfire*. Basically an exchange of ideas and reception forum, Australian readers are invited to write to **Robert at 10 Cratloe Road, Mount Waverley, Victoria 3149.** Coverage will be limited to DX in the v.h.f./u.h.f. bands (**not** slow scan or satellite); f.m. radio and the 30-50MHz band.

In the Czech Republic 'TV NOVA' is now transmitting over the former CT-2 TV network. The CT-2 programme is now aired over the former CT-3/OK-3 network, a mainly low power network. To reestablish the CT-2 coverage the following transmitters will be opened this year.

Transmitter	Channel	Power	Month
		(kW)	
Brno	ch.R46	200kW	May.
Jesenik	ch.R50	200kW	Aug.
Plezn	ch.R48	200kW	Sep.
Chomotov	ch.R35	50kW	Sep.
Trutnov	ch.R40	200kW	Oct.
Jihlava	ch.R42	10kW	Oct.
Hradec-Kralove	ch.R57	200kW	Nov.

March 2 saw DX catch ZH-TV open at 1800 local on ch.E49 horizontal running 10kW e.r.p. from the 200 metre tower of the PTT at Rotterdam-Waalhaven omni-directional. March will only see a single day's programming per week, expanding later in the year. At other times the Noxema colour bar pattern will be shown. The station has been received in the south east UK.

The Palestinian TV station as previously reported on-air is still not operational due to disputes between Israel and Jordan over the possible siting of the studio, Israel wanting Jericho whereas the Palestinians favour Ramallah. The promised funds of £1 million still have not materialised from European sources.

Listening Contest

The White Rose Amateur Radio Society is running its Midsummer Set Listening

Period contest from 1800UTC on June 18 to 1800UTC on June 19. The contest is open to short wave listeners throughout the world and will be run in two sections,

THE WHITE ROSE AMATEUR RADIO SOCIETY

ORA: ZN13h

WAB: SE33

Club Call-Barry G3XEP G8LVD G8WNS G8ZWR

OSO WITH DATE GM1 MHZ 2 WAY RSY

Tnx/Pse QSL direct/via RSGB
or: PO Box 73, LEEDS, LS1 SAR, England

Opr/Mgr

s.s.b and c.w.

The idea of the contest is to log as many stations and countries as possible on each of the specified bands during the set listening times. The following bands and times will be used:

21MHz - 1800 - 2100UTC, 14MHz - 0600 - 0900UTC, 7MHz - 2100 - 2400UTC, 28MHz - 0900 - 1200UTC, 1.8MHz- 0000 - 0300UTC, 24MHz - 1200 - 1500UTC, 3.5MHz - 0300 - 0600UTC and 18MHz - 1500 - 1800UTC.

Scoring for the award will be one point for each station and one point for each country heard on each band. The final score will be the totals of each band added together. All log sheets to be submitted must have each band on separate sheets and the following columns should be displayed, Date, Time, Station Heard, Station begin worked, RS(T) at s.w.l. QTH.

If you wish to try and win an award in the White Rose Amateur Radio Society's Midsummer Set Listening Period contest then you should send your completed entry to the Contest Manager, Mr David A Whittaker, C/O The White **Rose Amateur Radio** Society, 57 Green Lane, Harrogate, North Yorkshire HG2 9IP Entries should be postmarked no later than July 18 1994.

National Channels Transmitter News

news

Short Wave Magazine has recently received details of the following changes to the BBC's national radio and television networks:

March 1 1994 - New BBC transmitter called **Ullapool**, situated 2km south east of the town centre carries these transmissions: Radio 1 - 97.9MHz, Radio 2 - 88.3MHz, Radio 3 - 90.5MHz, Radio 4 - 96.1MHz, Radio Scotland 92.7MHz, Radio nan Gaidheal 104.9MHz.

March 1 1994 - New Radio 1 f.m. transmitters at **Barnstaple**, Devon on 98.1MHz, **Isles of Scilly** on 98.4MHz, **Exeter (St. Thomas)**, Devon on 98.6MHz and **Fenham**, Tynę & Wear on 99.4MHz.

March 4 1994 - New television relay, called **Conlig**, situated 5km south of Bangor, NI (NGR 1J 503783) carries these transmissions: BBC1 N. Ireland - Ch39, BBC2 N. Ireland - Ch45, ITV Ulster - Ch49, C4 - Ch42. All vertically polarised.

March 16 1994 - New Radio 1 f.m. transmitter at **Madingley**, Cambridge on 98.5MHz.

March 17 1994 - New Radio 1 and Radio 4 Llanidloes transmitter is now open and provides a five channel service on the following frequencies: Radio Cymru on 92.5, Radio 1 on 97.7 MHz, Radio 2 on 88.1, Radio 3 on 90.3 and Radio 4 on 104.8 MHz. Polarisation is mixed.

March 25 1994 - New Radio 1 f.m. transmitters at **Hebden Bridge**, West Yorkshire on 98.0MHz, **Wharfedale**, 13km south west of Harrogate on 98.0MHz, **Stanton Moor**, Derbyshire on 99.4MHz.


More News on Page 49

Worked All Britain Awards

The Worked All Britain Awards (WAB) is celebrating its silver jubilee this year. The group and awards were devised in 1969 by the late John Morris G3ABG to promote interest in amateur radio in Britain.

To commemorate the 25th anniversary of WAB an appeal has been set up to raise £10 500 to provide a 'D' class lifeboat for the Royal National Lifeboat Institution. Funds for the appeal have already been raised from the sale of WAB books and awards and members have organised sponsorships for mobile runs, walks and other activities.

Special event stations and awards, such as the Lifeboat Award, have been active from various lifeboat stations and will continue until March 1995. To qualify for the award, ten stations must be worked on h.f or five stations on v.h.f. All applications should be made to the **Awards Manager G3UQT, QTHR** with a donation of £3. All WAB awards are available to s.w.l.s.



Lowe Electronics

EVERYTHING FOR SHORTWAVE

DSP NOISE REDUCTION PRODUCTS FROM JPS COMMUNICATIONS!

JPS Communications specialises in low cost *Digital Signal Processors* - the hi-tech way to filter out noise and heterodynes and what's more, they'll work with anything from your home-brewed short-wave receiver to the latest all-singing all-dancing receivers and scanners on any band you care to mention! Ideal for voice, Morse, RTTY and FAX.

NIR10 Noise / Interference reduction unit



The NIR10 allows reception of difficult to read signals. NIR mode helps to reduce or even eliminate heterodynes, white or ignition noise, RTTY interference and power line noise. PEAK function reduces white noise interference. NOTCH FILTER mode removes multiple heterodynes and acts in 3 milliseconds! BANDPASS mode has a continuously adjustable centre frequency

Just £399.00......Carriage £10.00

NTR1 Wide band noise and tone remover



The NTR1 provides wideband operation for AM or FM reception and narrow band operation for SSB, CW or Data reception. State-of-the-art DSP rapidly removes multiple tones.

Just £199.00...... Carriage £10.00

All JPS DSP filters require a 12V power supply to run from the mains but it needs to be fairly beefy. Run it from your shack supply or from our dedicated 1 Amp PSU available at £29.95

NEW! MODEMASTER2

Since its launch just a few months ago, Modemaster has fast become the standard software decoding package for the shortwave listener. Covering FAX, RTTY, Morse, NAVTEX and FEC, this will allow you to decode the majority of signals found on the shortwave bands today. With MODEMASTER 2 you have access to:

- Current and Forecast Weather Facsimile Maps.
- Weather Forecast Broadcasts in FEC, Morse, NAVTEX and RTTY formats.
- Cloud Cover Pictures.
- NAVTEX and Marine Navigation Warning Broadcasts.
- News Broadcasts and Press Photographs.
- Amateur Radio Transmissions

New features in Version 2 include a new map driven front end and ability to apply false colour to fax pictures - great value at the new lower price - it's now just £139.00!

Existing users can upgrade to Version 2 for just £49.00

Lowe Electronics Ltd.

Chesterfield Road, Matlock,
Derbyshire, DE4 5LE
Tel 0629 580800 Fax 0629 580020

IF YOU WOULD LIKE MORE
INFORMATION ABOUT THESE AND
OTHER PRODUCTS, JUST SEND US
FOUR FIRST-CLASS STAMPS AND
REQUEST OUR "SHORTWAVE
INFORMATION PACK" WE'LL ALSO
SEND YOU A FREE COPY OF OUR
FAMOUS LISTENER'S GUIDE!

SIX OF THE BEST!

HALF A DOZEN BELTING GOOD RADIOS!



AR3030 - £699

A new short wave receiver from AOR with many new features and the promise of more enhancements to come.



HF225 - £479

Still the most popular choice for many serious DXers. Superb AM and SSB performance and it's made in the UK!



HF225 EUROPA - £699

Superior performance version of HF225, ideally suited to the dedicated BC band DXer



HF150 - £389

Very popular with raw beginners because it is so easy to use but highly praised by the more experienced.



FRG100 - £529

Good performance from this popular set from Yaesu, drawing on their many years of design experience



R5000 - £999

Despite its age, still sought after by those that really know its capabilities

SHORTWAVE ACCESSORIES

Magnetic Longwire
Balun £39.95

NEW!
MLB Isolator £39.95

Magnetic Transfer
Antenna £149.95

DXONE
Active Antenna £289.00

T2FD Low noise
receiving antenna £169.95

receiving antenna £169.95
Kenwood HS6
Headphones £32.95
AT1000
Antenna Tuner £96.95

Datong AD370 Active antenna £79.95

DON'T FORGET TO USE YOUR PASSPORT TO VALUE CARD!

SCOTLAND Cumbernauld Airport Cumbernauld Strathclyde Tel 0236 721004

WALES & WEST 79/81 Gloucester Road Patchway, Bristol, Tel 0272 315263

SOUTH EAST Communications House Chatham Road Sandling, Maidstone, Tel 0622 692773 BERKSHIRE 3, Weaver's Walk, Northbrook Street, Newbury Tel 0635 522122


NORTH EAST Mitford House Newcastle Int'l Airport Newcastle upon Tyne Tel 0661 860418

SOUTH COAST 27, Gillam Road, Northbourne, Bournemouth, Tel 0202 577760 YORKSHIRE 34, New Briggate Leeds, Tel 0532 452657

SOUTH WEST 117, Beaumont Road St. Judes Plymouth, Tel 0752 257224

EAST ANGLIA 152, High Street, Chesterton, Cambridge, Tel 0223 311230

OPENING HOURS MON - FRI: 9.30 TO 5.00, SAT: 10.00 TO 4.00



A portable short wave receiver from Drake! This must be worth a closer look. Mike Richards takes the covers off the latest offering to arrive in the UK.

Large, easy-to-read display and front mounted speaker feature on this pleasing front panel.

rake have held a well respected position in the communications market for many years so a new receiver is always viewed with great interest. One of the great points about Drake is they're not afraid to break new ground when it comes to putting together a new product. The SW8 stays with that tradition and represents a unique combination of features and styling. As you have no doubt noticed from the photographs, the SW8 aligns with its RX8 big brother with its matt black colour scheme. In addition to the expected 500kHz to 30MHz coverage the SW8 included the broadcast f.m.

band and civil air band a.m. coverage from 118 through to 137MHz.

Drake have also recognised a gap in the market for a mid-range communication receiver that can operate portable and offer slightly more than plain h.f. coverage. To take full advantage of this the SW8 is supplied with a built-in whip antenna and battery compartment.

Clean Lines

One feature of the SW8's styling is the very clean lines and simple layout. I was particularly pleased to see that a good sized front facing speaker has been included. This represents a

great improvement over the all too common scenario where the speaker is tucked away on the top or bottom panel. The result being that most have to go out and buy an external speaker to get anything like a reasonable sound quality. The Drake's 70mm internal speaker performed extremely well and gave a surprisingly good bass response. I'm sure this was aided by the comparatively roomy case.


Like many modern receivers the SW8 employed a large l.c.d. unit to communicate with the operator. Not only did this carry frequency, memory and mode information but all the other functions such as attenuator, a.g.c.,

Portable Communications Receiver



RADIO WEATHER DATA SYSTEMS FOR IBM-PC COMPATIBLE COMPUTERS

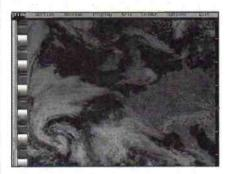
Whether it's up to the minute front positions from live satellite pictures, five day forecasts from the Meteorological super computers or simply plotting up to date observation from around the globe, ICS have the solution.



Met-2b

A complete, easy to use, system for receiving live weather pictures direct from the Meteosat geostationary satellite. A new picture of Europe every 30 minutes. Automatic full screen animation. Colour and 3D display. Zoom. Too many features to mention here. Dish antenna, receiver, software and all leads included. Nothing more to buy.

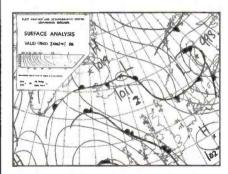
Met-2b: £999.95 - Carriage: £12.95



NOAA-2b

An extension to the Met-2b system, allowing direct reception from low earth orbiting satellites. Includes 6 channel scanning receiver, antenna, leads and software. Automatic read out of surface temperature at cursor position, orbit prediction software. "You are here" indicator etc. Greater image definition from lower level satellites.

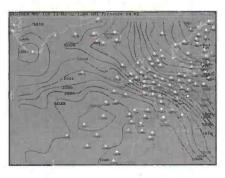
NOAA-2b: £599.95 - Carriage: £12.95



ICS-FAX III

The most successful computer program we've ever sold! Over 17,000 users worldwide. Compact surface mount interface connects directly to any SSB receiver. Covers Weather Facsimile, Navtex, FEC, RTTY and CW. Remote receiver control via optional interface. Really easy to use. Unique graphics map database of available stations. In use by many of the boats in the current Whitbread Round the World Race, including the current (at time of writing) leader, 'Tokio'.

ICS-Fax III: £149.95 - Carriage: £4.70



ICS-Synop III

A natural companion to ICS-Fax III. Whereas weather facsimile gives you historic and forecast weather information (up to 5 days ahead), ICS-Synop III plots <u>current</u> observation information real time from around the globe. Typically at 3 hour intervals. This latest version even plots Isobars and Isotherms automatically. Requires a good quality SSB receiver. Special versions for use with Kantronics KAM and AEA PK-232 available.

ICS-Synop III: £149.95 - Carriage: £4.70



Prices include VAT at 17.5%. Literature available on request. Open Monday to Friday, 9:00 to 12:30, 13:30 to 17:30

ICS Electronics Ltd.,

Unit V, Rudford Industrial Estate, Ford, Arundel, West Sussex BN18 0BD Telephone: 0903 731101 Facsimile: 0903 731105



S-meter, etc. were displayed here. The use of the single display unit makes life easier for the operator as you can concentrate your attention on just this area of the front panel.

To support portable operation a good sized (1.04m) telescopic antenna is supplied on the front panel. For base station operation the antenna fully retracts into the case but is easily extended and locked into place when operating portable.


The clean lines were completed by the full width carrying handle that doubled as a tilt stand for convenient viewing.

Simple Interfacing

One of the potential problems associated with

antenna. This was supplemented by two other connectors for handling wire antennas. The two options being for a 50 or 500Ω antenna impedance. The selection of internal or external antenna was made via a small slide switch, also on the rear panel. For v.h.f. broadcast and Air Band a single 300Ω wire antenna socket was supplied again with its own selection switch.

Power could be supplied either via the external socket on the rear panel or by fitting six D cells in the battery compartment on the underside of the receiver. As the review model was supplied with a mains supply, this was used for most of the review. If you like to make recordings from the radio or use data decoding equipment you will be pleased to hear that the SW8 featured both a



The Drake SW8 is constructed to the high standards we have come to expect from Drake.

socket on the side panel. An added bonus here was the built-in stereo decoder for broadcast f.m. reception a feature that is rarely seen on communications

receivers.

Multimode Reception

The SW8 is well set-up to receive a wide variety of transmissions types. For the broadcast enthusiast, both standard and synchronous a.m. modes are provided with selection via the

front panel push-buttons. The normal a.m. detector provided a very pleasant sound quality that could be tailored using the front panel tone control. Although the provision of a simple tone control seems to have fallen out of fashion over recent years, I found the system used in the SW8 to be very helpful. It was

great for taking the sharp edge of some of the short wave transmissions.

The provision of synchronous a.m. is starting to become a standard feature of modern receivers and a very welcome trend it is too. The implementation used in the SW8 featured automatic switching that enabled the mode to remain enabled whilst tuning around. Without automatic switching you are faced with very loud heterodynes as you tune between stations. The SW8's switching monitored the rotation of the main tuning knob and anything other than slow fine tuning caused the receiver to revert to normal a.m. until the tuning movement stopped. The timing and sensitivity of this automatic switching proved to just right and you could tune around whilst hardly noticing the switch. Like most synchronous systems you did have to be accurate with your tuning to avoid a very low growl from the speaker. In practice this was



The rear of the SW8 with the antenna socket.

receivers featuring a wide frequency coverage is coping with the different antenna systems that are needed. Drake have got this well covered on the SW8 as it features no less than four antenna connection points. For h.f. reception there was a standard SO-239 coaxial socket on the rear panel for use with an external

line output and external speaker socket. The line output had a nominal output of 300mV into $4.7 k\Omega$ while the external speaker output could supply 2W into a 4Ω load with a t.h.d. of 5%.

Headphone operation is essential for the keen DXer and this was supported with a standard 3.5mm stereo not difficult to achieve.

To add to the versatility of the a.m. modes there were three i.f. bandwidths available plus switchable a.g.c. response times. The three Muratra filters provided -6dB selectivities of 2.3, 4 and 6kHz respectively. The 6kHz unit was just about right for normal a.m. reception on a clear channel, but the facility to reduce down to 2.3kHz was extremely useful on the busier bands.

All of these facilities could be combined to provide controlled reception of signals suffering quite severe fading. In these circumstances you simply select synchronous a.m. reduce the i.f. bandwidth and set the a.g.c. response to fast. Final trimming can be done with the tone control. So, despite the apparently simple array of broadcast features they all worked well together to provide a very competent system.

Single side band reception is the main stay of the utility modes and the SW8 includes this along with simple upper and lower sideband switching. Reception of s.s.b. demands good quality filtering and the Drake is configured to automatically select the 2.3kHz filter when receiving s.s.b. This automatic setting of bandwidth with mode can be disabled and stored as a default at start-up if required. This is done by holding the BW button depressed whilst turning-on the power.

The s.s.b. audio quality from the SW8 was extremely clean without the unpleasant intermodulation problems associated with some systems. I tried the SW8 with a wide variety of stations ranging from

Shannon Volmet on 3.413MHz through to amateur transmissions on Top Band (1.8MHz). One of the unusual features of the SW8 was the 50Hz tuning steps which were rather coarser than normal for this type of receiver. Having said that, I didn't experience any problems when tuning s.s.b. signals. The only area where the 50Hz steps could be a problem would be when receiving the utility data modes.

To test this out I used the SW8 with a number of popular decoding systems and all coped fine even when receiving 170Hz shift RTTY signals. If you're into the more advanced modes you may find that some of the multi-tone systems, e.g. Piccolo, are difficult to resolve, but this will depend on the facilities included with your decoder. Many modern systems include software driven fine tuning that can compensate for coarse tuning steps on your receiver. Perhaps more important than fine tuning steps is the frequency stability. This is particularly true of FAX reception where the receiver may be required to stay within a few tens of hertz for extended periods. The Drake's performance in this area was tested by settingup on Northwood Met and checking for successful FAX reception over a period of several hours. The Drake stood this test with no problems at all.

The provision of air band reception was a very welcome extra as many short wave listeners have at least a passing interest in civil aviation. The tuning range of 118 to 137MHz covered the entire civil band and gave access to the bulk of airport traffic. Selecting the air band was

SPECIFICATIONS

Frequency Range: 500kHz-30MHz, 87-108MHz, 118-137MHz

Modes: a.m., u.s.b., l.s.b., sync a.m., f.m.

Sensitivity: s.s.b. <0.5µV, 0.5-30MHz

(10db S+N/N)
a.m. <2µV, 0.5-30MHz
(10dB S+N/N)
a.m. < 4µV, 118-137MHz

(10dB S+N/N) f.m. <4uV. 87-108MHz

f.m. <4µV, 87-108MHz (20dB S/N mono)

Stability: ±10p.p.m. 0 to 50°C

Accuracy: >±100Hz @ 25°C

Selectivity: s.s.b/a.m. -6dB

-60dB <12kHz -6dB 4kHz -60dB <9kHz -6dB 2.3kHz -60dB <5kHz

IF Frequency: s.s.b./a.m. 55.845MHz, 455kHz

f.m. 10.7MHz single conversion

Image Rejection: 0.5-30MHz >60dB 118-137MHz >60dB

87-108MHz >50dB

IF Rejection: 55.845MHz >80dB

455kHz >80dB

Dynamic Range: 0.5-30MHz >95dB @ 20kHz spacing

(s.s.b., 2.3kHz bandwidth)

6kHz

IP3-Intercept

Point: >+10dBm @ 20kHz spacing

>-20dBm @5kHz spacing (50Ω ant. no attenuator)

AGC Performance: Threshold 1.0µV

Attack Time: 1ms

Release Time: Slow 3s

Fast 300ms

Antenna Inputs: 0.5-30MHz SO-239 or 3 terminals

(50/500Ω)

87-108MHz 2 terminals

118-137MHz 300Ω balanced input

External Speaker: 2W into 4Ω @ less than 5% t.h.d.

Line Output: 300mV into 4.7kΩ

Headphone Jack: 3.5mm stereo/mono type

DC Power: 7-10V d.c. @ 1A or six internal D cells

Operating

Temperature: 0-50°C

Weight: 4.55kg

Size: 292 (w) x 133 (h) x 330mm (d)

done with a single button press which not only changed the frequency, but selected a.m. reception, the 6kHz filter and adjusted the tuning steps to 100Hz. Tuning across the band could then be done either with the rotary knob or better still by using the UP and DOWN buttons. Pressing these caused the frequency to change in 12.5kHz steps so providing alignment with the 50kHz channel spacing that's used throughout the air band. As with the other modes the audio quality was extremely good and was perhaps even more noticeable in contrast with the poor audio quality of many dual purpose scanners/air band receivers.

The range of receive modes is completed with the provision of broadcast f.m. As with air band, selection was via a single button press which set all the important parameters. Quality remained very good and I was particularly pleased to see that a stereo decoder was included for headphone reception. This greatly adds to the versatility of the SW8. To facilitate tuning around the v.h.f. band the tuning steps were automatically increased to 50kHz with the UP/DOWN buttons taking on a 100kHz step.

Tuning Options

The photographs show that the SW8 features a 40mm main tuning knob that is mounted to the right of the front panel. This knob has a serrated edge and an offset dimple for rapid frequency changes. In use the control has a very smooth damped feel that was just right for fine tuning. This was helped by the fact that the knob

was directly coupled to a digital position sensor so there was no backlash. In common with most modern synthesised receivers, tuning the SW8 was done in small frequency steps which changed according to the mode selected. The finest steps of 50Hz were used for s.s.b. reception with 100Hz for all the a.m. modes and 50kHz for broadcast f.m.

The main tuning control was supplemented by a pair of UP and DOWN buttons to provide a coarser frequency change well suited to moving within a pre-set band. The tuning steps available with these buttons were 9/10kHz on medium wave, 100kHz on short wave, 100kHz on broadcast f.m. and 12.5kHz on the air band.

To facilitate rapid frequency changes the SW8 keypad could be used for direct frequency entry. To do this you just pressed the F key tapped in the frequency in kHz and then pressed the . twice. This proved to be a very quick way of moving around the bands. However, I did hit a minor problem with the timing of the software controlling the keypad. Once you had pressed the F key you were only allowed three seconds between each keypress before the SW8 returned to normal operation. I found that this delay was not really long enough because it left no time for you to double check a frequency part way through entry. I'm sure this could be corrected with a minor software patch. This three second limit applied to many of the keypad facilities.

You could also use the SW8's keypad for direct selection of the short wave

Summary

As you can see from this review, the Drake SW8 is a little different to the run of the mill communications receiver. I thought the combination of short wave receiver with broadcast f.m. and air band was particularly attractive and will appeal to many. The overall feel of the receiver was very good and I was particularly impressed with the consistently good sound quality. Although the timing problem associated with the keypad operation was rather irritating, I'm sure the manufacturers will arrange an early fix to the software.

The Drake's strong points are its wide frequency range, excellent stability and good quality audio.

The Drake SW8 costs £599 and can be obtained from Nevada Communications, 189 London Road, North End, Portsmouth PO2 9AE Tel: (0705) 662145. My thanks to Nevada for the

broadcast bands. All that was required was two presses of the SW button and the band wavelength, e.g. SW SW 13 for the thirteen metre band.

Versatile Memories

Also in the SW8's array of features was a set of seventy user programmable memories. These memories were very easy to program and stored full operational data. In addition to the expected frequency, mode, bandwidth and a.g.c. settings the memories also stored the attenuator and synchronous a.m. To help make best use of the memories they were arranged in seven groups of ten. This organisation then linked directly with the scanning functions where you could choose to automatically scan through any one bank of memories. In practice, I found the scan a little tedious as the only option was to step through the memories with a five second pause on each one. You could speed this

process by using the memory skip to step over unwanted channels but it was still very slow.

Timer Functions

Just to complete the \$W8's range of facilities was a built-in clock and dual timer system. Each of the two timers could be set with separate on and off times so the system was very versatile. The only snag was that there was no remote socket for controlling a tape recorder. The timers were therefore limited to providing alarm facilities for the operator.

The dual clock was useful for storing local and UTC time with a simple toggle between the two. The only other limitation to the clock and timer facilities was their reliance on the main D-type batteries to keep things going when the mains supply was removed. Whilst this was fine if you do a lot of portable work, these batteries are a bit over the top for those that use the SW8 as a base station receiver.





Adam Bede High Tech Centre, Derby Road, Wirksworth, Derbys. DE4 4BG. ENGLAND

Following on from the success of AOR UK LTD which is now in its fourth year, a retail facility and display has been established to help cater for the needs of listeners whether they be interested in shortwave, VHF or UHF. The retail facility will operate under the title "World Radio Centre" and customers are invited to visit, phone or fax to discuss specific requirements and to view the latest in receiving equipment. Opening times are Mon-Fri 9.30 - 5.00, Sat 10.00 - 4.00.

The World Radio Centre will offer a range of products, of course the AOR range will be on display but other popular brands will be available including ICOM, DRAKE and YUPITERU. It will be possible to compare various makes and models side by side away from the hustle and bustle. Trade-in of certain models will be welcome and should quickly generate a good collection of tested, clean used equipment (please check suitability / availability before travelling).

Subject to availability we will be offering special packages including end of line and ex-demonstration equipment... please phone for a list or call in to have a chat. For those unable to visit, a fast next day mail order service is available. We accept VISA, ACCESS, MASTER, EURO and DELTA/CONNECT cards.

"World Radio Centre" is a retail division of AOR UK LTD. All equipment is genuine U.K. specification and procured from the official distributors so is fully supported. All specifications taken from manufacturers figures and all trade marks are acknowledged. E&OE.



The current full range of AOR products are available and on display including:

The New Classic AR3030 General Coverage Receiver 30 kHz ~ 30 MHz using DDS. All mode AM, S.AM, NFM, USB, LSB, CW & FAX. Fitted with the Collins 6 kHz AM mechanical filter as standard, also has Murata 2.4 kHz SSB and 15 kHz NFM filters. TCXO is also fitted as standard. Other options available. £699.00 inc VAT



(carriage free)

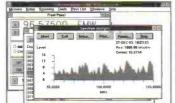
AR3000A Super wide band high performance base / mobile receiver. Frequency coverage is a stunning 100 kHz ~ 2036 MHz without gaps. All

mode reception AM, NFM, WFM, USB, LSB & CW. 400 memories and rapid scan of up to 50 increments per second.

AORSC is a powerful DOS program for the IBM PC (and 100% compatible) computer, which allows you to control an AR3000/A receiver using a serial port (RS-232 interface) of the computer. £75.00 plus £2.00 P&P.

SEARCHLIGHT for WINDOWS has now been released. It requires a fast PC running Windows with 4Mbytes of RAM. There are many new facilities... send for the descriptive leaflet or £3.00 for a working DEMO disk (DEMO operates for 10 minutes only per session). Excellent on-screen help and around 50 pages of documentation. £99.00 plus £3.00 P&P





ACEPAC3A is also available for the AR3000/A receivers. Features are similar to AORSC but ACEPAC3A has a more versatile spectrum graph type display. £139.00 plus £2.00 P&P

The popular AR2000 hand-held receiver is still available and very much in demand. Frequency coverage is 500 kHz ~ 1300 MHz (reduced sensitivity below 2 MHz). Modes are AM, NFM & WFM. 1000 memory channels with priority, scan, search etc. Supplied with a comprehensive set of accessories as standard.

The AR1500EX is the latest in the series and generally offers the features of the AR2000 but in a smaller case with the addition of a BFO for SSB reception. Also supplied with a comprehensive set of accessories as standard.

YUPITERU

Among those available will be the MVT-7100 multimode hand portable receiver 100 kHz ~ 1650 MHz with true carrier re-insertion. MVT-7000 hand-held receiver with 200 memories. Frequency coverage is 100 kHz ~ 1300 MHz without gaps. VT-125 civil airband hand held AM receiver 108 ~ 142 MHz with good sensitivity and 30 memory channels. VT-225 civil / military airband hand held AM/FM receiver 108~142, 149.5~160 & 222~391 MHz. Phone for package deals / prices.

On display will be the ICOM IC-R1 hand held receiver and the ICR7100 all mode base receiver with other models such as the IC-R72, IC-R9000 and IC-R100 plus accessories available to order.

Represented from the OSA with 05 and R8E and new SW-8 General Coverage receivers. Represented from the USA will be the Drake

As business further develops so other leading brand names will be added to those already on offer from the World Radio Centre

A limited number of ex-demonstration and end of line products are available:

AR1500E receiver - hand-held all mode 12 month warranty

£199.00 carriage £6.00

AR1500EX receiver - latest hand-held all mode 12 month warranty £269.00 carriage £6.00

AR2800 receiver - base / mobile all mode with BFO. Without inner box, NiCad or mobile mount. 12 month warranty £325.00 carriage £6.00 WA7000 wide band aerial - complete 12 month warranty

£99.00 carriage £6.00

WX-2000 wefax decoder / printer - fully working ex-demo but sold without warranty... requires 13.8V DC to operate

£199.00 carriage £6.00

AR280 2m synthesised transceiver 5 WATT - no UK tone burst but completely new, working and boxed but sold without warranty

£99.00 carriage £6.00

SERVICE FACILITY

Of course all new equipment carries a 12 month warranty. However, we can also offer out of warranty service and repair for most AOR products and some Fair Mate and Regency models too. If you have a faulty unit laying in a draw, why not give us a call... its repair may not be as expensive as you may think!! Call and ask for Andy

~ 825926





Fax: 0629 ~ 825927



Communications Centre (Photo Acoustics Ltd.)

TWO-WAY RADIO ● AMATEUR RADIO ● AUDIO VISUAL ● SALES & SERVICE 58 High Street, Newport Pagnell, Bucks MK16 8AQ. Tel: (0908) 610625 FAX: (0908) 216373

AOR AR3030 RECEIVER

KENWOOD R5000



Deposit only £99.00 with 12 payments of £50.00

Total: **£699.00** (Zero APR)



Deposit only £111.00 with 12 payments of £74.00

Total: **£999.00** (Zero APR)



MVT-7100

- AM, LSB, USB, NBFM, WBFM530KHz 1650MHz
- 1000 Memories
- 30 CH Per Second Scan
- 500 Search Pass Frequencies
- Signal Strength Meter Battery Save Function
 Tuning Dial
 4 AA Nicads Supplied

- AC PSU Supplied
 Cigar 12V Power Lead
 Telescopic Whip
- Priority FunctionUser Friendly

Keypad Illumination

Deposit only £41.00 with 6 payments of £58.00

Total: **£389.00** (Zero APR)

YAESU FRG100



(2 YEAR WARRANTY)



Deposit only £91.00 with 12 payments of £64.00

Total: **£859.00** (Zero APR)



Deposit only £41.00 with 6 payments of £58.00

Total: **£389.00** (Zero APR)

Building your own equipment adds an extra dimension to the enjoyment of shortwave listening! With HOWES KITS you also enjoy high technical standards that give your finished item great performance.

NEW! Higher Power ATU Kit

The HOWES CTU150 is designed for use with the popular 100W HF transceivers and covers 1.8 to 30MHz. It suits coax fed and long-wire antennas. The optional hardware pack is styled to match our other equipment and enables you to achieve a smart finish for your project



CTU150 Kit (£49.90) + **HA150R** hardware (£16.90) = £66.80



Deposit only £61.00

with 12 payments of £39.00

Total: £529.00 (Zero APR)

Crystal Frequency Marker for calibrating receivers and helping to meet amateur licence requirements. Voltage regulator, marker ident facility and harmonic rich output covering LF to UHF. A very handy piece of test equipment. XM1 kit plus HA11R hardware pack: £28.80

EASY TO BUILD RECEIVER KITS

Shortwave Broadcast TRF receiver. Great fun to build and use, educational too! As featured on BBC World Service "Waveguide" programme. AM/SSB/CW reception. Makes a great present for the junior op.

Complete electronics kit plus hardware pack: £41.40

DXR10 Three band (10, 12 & 15M) Amateur radio SSB & CW receiver. Matching transmitter kits available to enable expansion into transceiver. Complete receiver kit with HA10R hardware pack and DCS2 "S Meter": £64.30



RF3 + HA33R Hardware pack DXR10 + DCS2 Kits + HA10R Hardware



All our amateur band receivers can be expanded into transceivers by adding on the relevant transmitting kits. This enables you to build up a complete statlon in easy stages. There are other matching accessories for the receivers too. HOWES KITS offer choice and flexibility!

ST2 MORSE OSCILLATOR for code practice and transmitter side-tone. Nice sine-wave note. Operates from your key and by RF sensing. 1W audio output.

ST2 Kit (£9.80) + **HA12R** Hardware (£10.10) = £19.90 HOWES hardware packs include printed and punched front panels.

ACTIVE ANTENNAS AND PRE-AMPS

AA2 150kHz to 30MHz Broad-band Active Antenna Amplifier AA4 25 to 1300MHz Compact Active Antenna for scanners

AB118 118 to 137MHz Optimised VHF Air-band Antenna SPA4 4 to 1300MHz Receiver Pre-amplifier

Assembled £8.90 £13.90

£19.90 £27.90 £18.80 £25.90 £15.90 £22.90



CLEAN UP YOUR RECEPTION!

DUAL BANDWIDTH AF FILTER: £29.80

Reduce noise and interference! • Sharp SSB/Speech filter with faster roll-off than IF crystal filters! • 300Hz bandwidth CW filter • Printed and punched front panel • All aluminium case · Simply connects between radio and external 'speaker or 'phones · Suits all general coverage receivers and transceivers . Excellent receiver upgrade!

ASL5 Filter Kit (£15.90) + HA50R Hardware (£13.90) = £29.80

PLEASE ADD £2.50 P&P for kits or £4.00 P&P if ordering hardware.

HOWES KITS contain good quality printed circuit boards with screen printed parts locations, full, clear instructions and all board mounted components. Sales, constructional and technical advice are available by phone during office hours. Please send an SAE for our free catalogue and specific product data sheets. Delivery is normally within seven days.

AUTHORISED AGENTS FOR KENWOOD, ICOM, YAESU & ALINCO. FULL SERVICE FACILITIES AVAILABLE



Goods normally despatched within 24 hours. Please allow 7 banking days for cheque clearance. Prices correct at time of going to press - E&OE



GET TRAPPED

t is intended for those of us that live in suburbia on what was a standard plot 13.5m wide by 52m deep with the bricks and mortar located about one third of the way along the plot and are interested in the h.f. bands. If you live in a recently constructed property then it is unlikely that you will have a plot of this size because with the maximising of profits and the relaxation of building controls. Plots today may be about the same size width but are usually shorter, if you are unfortunate to live in one of these plots, don't despair, you can build a half size version of the antenna, if you are even more unfortunate and do not think you have any space to rig up a good antenna, read on, as it might jog the mind on how you can adapt the ideas to your own situation.

Entry Level

Most people are introduced to short wave listening today by means of the small low-cost transistor radio with a telescopic whip antenna, which opens up a whole new world that they have never heard before, their interest being held by the number and variety broadcasters. After a period of time, however, they realise that the set they own does not have the performance or the facilities they would like and after reading the words of wisdom in SWM they feel it is time to upgrade to a 'base' station.

The Upgrade

With the arrival of the upgrade there is one big snag. There is no telescopic whip antenna, the usual quick answer is to fix an odd length of wire around the room as a temporary measure, which in some cases becomes permanent until complaints from other occupants which is the first snag, the second is, most communication receivers have a low impedance input and connecting an odd length of wire, which is high impedance, the performance

from the new piece of hardware is only mediocre and the new owner wonders why he has parted with so much hard earned cash for so little, may as well have saved the cash and carried on using the old set. Do not worry, the answer is in a 'proper' antenna. After all, if you have spent that much cash on a professional receiver, why not a professional antenna?

The Professional Antenna

The easiest way, if you have plenty of cash, is to decide what bands you want to listen on and buy a ready made professional antenna and get it installed. But, if you are strapped for cash, as most of us are, there is a way out make your own. For the average DIY man it is easy and the cost of making your own antennas is small compared to the cost of a 'Ready Made', I made the antennas described out of my junk box!, true not everyone has a junk box as big as mine, but the cost is minimal and it is extremely interesting and rewarding, in fact it becomes rather addictive and adds a new dimension to the hobby.

Antenna design and construction is one of the few 'hands on' items open to the serious s.w.l. today. Some never progress beyond the telescopic whip or the odd bit of wire hung around the room. Others think that 'proper' antennas are far too complicated and/or expensive and best left alone. Nothing is further from the truth and if you follow this 'layman's guide' by Ken Lee-Rand G3UXA you will end up with an extremely good all round antenna, a lot of enjoyment and a warm sense of satisfaction of

all your own work.








Fig. 2: The component parts of the transmitting grade trap. The pair of holes on the centre line at each end are for anchoring the antenna wires.

History

No, not of antennas, but of how this article came to be written, as I am sure that my experience will be of interest to many s.w.l.s.

When I moved into my present shack it was in great need of repair and maintenance, having been neglected for 22 years. One of the first things I did was to erect a long wire from one of the chimney stacks to a mast at the bottom of the garden, so that in between the building activities I could have a little light relief. This




Fig. 3: The receiving grade trap is shown at the top.

brought an immediate complaint from a neighbour who did not like my 'pole' as he called it. Why is it that there is always someone who will complain? In my case it happened to a local magistrate. However, after a few words he saw my point of view - at least I think he did, as he hasn't complained since. This is the only snag I have ever come across in erecting antennas, so be prepared for a friendly persuasive chat.

I am fortunate in that the Lowe HF225 that I use has a high impedance input, so I was quite content with its performance for the limited time I had available. After the building works were finished and I was listening one weekend, I got fed up with the overpowering quantity and strength on the 14MHz amateur band of the east European and Asian stations calling "CQ -QSL", which I find contestrather boring, never having been a contest man. I know that this sort of activity drives a lot of people off the air, but those brave non-contestants who did come up were swamped and were extremely difficult to copy, I decided therefore that something had to be done. The main problem was that my antennas direction was 60 degrees, a long wire's directivity is the way it points, so the radiation pattern needed to be turned around 90°. As my garden roughly runs east-west, this meant going to a rotatable or a dipole of sorts, but what sort of dipole?

Decision Time

The requirement was for a wide band antenna - but as wide band antennas are a

compromise, what specific band of frequencies should it he tuned to? The answer is to pick out those bands of interest that have the weakest signals and you have your answer, in my case it was easy as the weakest signals are in the amateur bands. If your interest is in the broadcast bands, and amateur band antenna will perform reasonably well as most of these are adjacent if not spill over into the amateur bands and remember that amateurs use at the most, hundreds of watts, broadcasters use megawatts, so there is an enormous range in the signal strength received.

However, there is sufficient information given in this article to make up an antenna to your own requirements. It also had to be cheap, professional and unobtrusive to pacify the neighbours and planners. A wire dipole would fulfil these requirements.

Preliminary Tests

To test my thoughts I looked into the junk box and found a multiband dipole I made several years ago from 300Ω ribbon cut for 28, 21, 14, 7 & 3.5 MHz that at the time I did not much think of - but it would show me whether I could attenuate those signals from the east. It was fixed along the wooden garden fence parallel to the long wire but only 2m

high. Now, the HF225 has a low (coaxial) and high impedance input controlled by a slider switch and although it is not a good idea to run balanced to unbalanced, it was good enough for the test, and with the slider switch on the back of the case. I could switch over from one antenna to the other for instant comparisons. Needless to say all signals were down on the garden fence antenna but the overpowering eastern signals were down even more, checking on the broadcasters, some 10-15dB according to the meter, so a dipole was the answer. Now. what sort of dipole? It would be nice to cover Top Band to 28MHz, but using the well known formula; 468 over frequency, 1.6MHz, gives 90m a little difficult to accommodate in a garden only 52m long! So the most that I could hope for was 3.5 to 28MHz. An alternative would be to construct a fan antenna. This consists of quarter wave verticals for each band required, spread out in a fan shape. This antenna was rejected as it is non-directional, and direction was what I wanted. It needs a good earth, which means digging up the garden to bury wires - the feed point is low impedance, about 20Ω so, it would require a balun. Worst of all, it requires a lot of 'sky hooks' which would bring down the wrath of my neighbour. The cobweb antenna, which is two fans on their side, was rejected for much the same reason, although it is a directional dipole. The 300Ω ribbon multiband never impressed me, so why not make up a G5RV? This I did using feeders of 10.5m of 300 Ω ribbon and 72 Ω coaxial cable.

Now, if there has ever been a controversial antenna, the G5RV must come top of the league. You either like it or loathe it, and in my case the performance was disappointing. In my opinion to

get a G5RV working really well, it must have adequate height so that the tuned feeder falls vertically, is clear of all obstacles and should be of the open wire type terminated by a balanced a.t.u. If, like me, you can't meet these points, then I think you will be disappointed. I would like to have tried a 20m dipole feed with 10m of 600Ω open wire tuned feeders, but the physical layout prevented this. There now appeared only one multiband wire dipole left that would fit into my plot - the trap dipole. The good news was that it was unobtrusive. The bad news was that it needed traps and I had never constructed traps before. However, this was not so much of a problem as it seemed.

A Trap Antenna?

Trap antennas are not new, so why are they not more popular? Well, they are popular for multiband beams, that is the reason why they are multiband, most of which are purchased over the counter ready made. Where their use is rare is for long wire multiband dipoles, which seems to fall in the d.i.y. area. Not many people seem prepared to have a go at constructing traps, so what is a trap?

It is just a coil and capacitor forming a tuned circuit. The difficult part is in its construction and weather proof manufacture. The principal is to cut a dipole at the highest desired frequency, attach a trap of that frequency to each arm, add extensions for the next lowest frequency, attach another pair of traps and so on until you have covered the bands of your choice.

It should be mentioned that adding traps shortens the overall length of the antenna, so they have to be built up stage by stage, testing the resonant frequency at each stage.

Design Considerations

The first thing to understand is that antenna design is not an exact science in the same way as machining metal. If for instance you purchased a new crankshaft for an engine that

Antenna	5-band	4-band	
Length of each inner arm	10.15m	5.23m	
Length of each extension	6.77m	3.38m	
Trap required	7MHz	14MHz	
Total length	33.85m	17.23m	

was made hundreds of miles away, you would expect it to fit exactly. However, move an antenna a few metres away and things can change quite dramatically. So take all formulae, figures and polar diagrams you see as an indication and starting point nothing else. Every location is different, so prove by testing and adjusting yourself. There is one piece of radio folk law that is certain - the higher the better. Count the height from the nearest earthed object like trees and buildings. The average amateur will find that, because of the cost, it is impossible to obtain too much height. It was shown by DJ2NN that signals fall off very quickly below 10m and that the optimum height for DX on the h.f. bands was 23m. (SWM December 83. pp 530-532.)

The Amateur Band Antenna

For a five-band antenna covering 3.5 to 28MHz you will need a 34m run. For a fourband antenna covering 7 to 28MHz you will need a 17m run. If you haven't got that much space, use one arm of 9m against ground, but pay particular attention to making a good earth. It will perform better than a telescopic whip. The starting dimensions - and I say starting because you have to trim for optimum performance - are shown in Table 1.

Did you notice the good news? Instead of requiring ten traps for the 5-band and eight traps for the 4-band we only require two traps for each band. This is because the amateur bands are harmonically related. We now have to decide on the size of the coil and capacitor. The characteristic impedance of a long wire dipole is about 480Ω . However, if we make the traps 480Ω, the extensions are very short, so it is better to take half that value, 240 Ω , from this figure. You can calculate, or look up using a reactance and resonance chart, which is easier, the values of the L & C for any frequency you like. For 7MHz it is 5µH and 100pF, and for 14MHz it is 3µH and 55pF.

It is easier to tune the antenna by shortening the

antenna than to increase its length, so always make the wire slightly longer than the calculation indicates.

An Essential Accessory for Perfection

Before we get into the manufacture of the trap there us one piece of test equipment you will need - a dip oscillator. This is an oscillator with plug-in coils and an indicator to show when oscillation stops. The oscillation will stop when held close to a tuned circuit of the same frequency - hence 'dip', which refers to the meter needle's actions indicating that oscillation has ceased.

I made up the G3HBW design when it appeared in 1966 and it has served me well. However, if you do make it up, a word of warning - R1 the 68Ω feed back resistor is the most critical component. In my case it crept up to 72Ω over the years, causing the two most used ranges to oscillate only over half of their range. It was replaced with two high stability resistors in parallel giving 62Ω. Unfortunately this meant recalibration, but calibration is now a lot easier than it was if you have a digital read-out receiver. Check the receiver's calibration against a local known transmission and its accuracy is then sufficient for the hobbyist. If you do not have a copy of this circuit it can be found in the Radio Communication Handbook, 1977 edition in your local library, ask for 621.38415. I believe this book is now out of print. Whether you make, borrow, or buy one, you will need a dip oscillator to obtain maximum performance.

The Receiving Trap

The trap with its cover and rigged in Fig. 1, all the bits used in my construction were found in the junk box, there is no need to follow this design exactly, try to adapt what you have got. The chassis which acts as strain insulator is a piece of 1.6mm plain epoxy glass fibre board with eight holes drilled into it, four to take the antenna wire, two for

solder pins and two for lacing cord to hold the coil assembly in place. Size the holes to fit the items you use. The coil assembly was made from a 6.mm

dia.
compression moulded former
19.mm long. Close wind some
31s.w.g. (0.03mm) enamel wire
for most of its length to make
the 7MHz trap, about half for
the 14MHz trap.

Now for receiving, the characteristic impedance is not that critical and we can use this to our advantage. Just

remember that a high C and low L will give a long extension - a low C and high L will give a short extension. so you can tailor the length to the space you have got within reason, but if you can use the values given

above, do so. Solder a high grade capacitor such as a silvered mica or polystyrene type across the coil, screw in the core so that it is just level with the top of the former and then, with the dip oscillator set to the required frequency checked against your digital receiver, adjust the coil to give resonance by removing a few turns at a time. Remove the core, insert the rubber thread and then replace the core. Wind some electrical tape round the coil, solder and secure it to the board, check and adjust with the dip oscillator and coat with electrical varnish. The antenna wire is secured by passing it up through the board, down through the board and soldering it onto the solder pin as this method is not inductive.

If you use a 'round turn and half hitches' to secure your antenna wires, then the added inductance made must be shorted out by soldering. This also applies to the insulators at the ends. The most important thing to consider now is weather protection. A polythene bag would only last a few days. What I did and what has proved most successful against water and the salt sea spray was to use a piece of 25mm plastics waste



Fig. 4: End-on view of the transmitting grade trap. The capacitor is assembled either side of the chasis plate.

pipe. End plugs were made from an off-cut of plastics weather boarding and the whole lot sealed with BS5889 Type A silicone sealant. The result was neat, weather-proof and unobtrusive, as shown in Fig. 1. Living on the coast, I get more than my fair share of Force 10 gales and this method and the materials used have never failed

The Feeder

The feeder's sole purpose in life is to be transparent to the equipment and fool the equipment into believing that the antenna is connected directly to it and not some distance away. This, as you may have already guessed, is not easy and has led to tomes being published on the subject, so only a few words here.

A perfect dipole one quarter wave length above electrical earth in free space has an input impedance of 72Ω . In the real world it can range between 50Ω and 90Ω , depending upon height and location, and can be measured with an impedance bridge. In the multiband harmonically related dipole that is being described, the feed impedance also varies with the multiples of half wave lengths. A rough guide, in wave lengths is, one eighth 3Ω , a quarter 12 Ω , a half 72 Ω , three quarters $1k\Omega$, a full wave length $5k\Omega$, one quarter and a quarter 1kQ, one and a half 90Q. A 20m dipole is a quarter wave on 3.5, half wave on 7, full wave on 14, one and a half waves on 18 and two full waves on 28MHz.

A dipole is also a balanced system, i.e., the two arms are identical and therefore a

Continued on page 23

EVERY1

YUPITERU

As Yupiteru's authorised distributor here in the UK, buying from US is buying with confidence. We stock their full range including accessories and spares and will, without hesitation, match any genuine advertised

Call us now - we guarantee you won't be disappointed!

MVT-7100 530KHz-1650MHz all modes £	389
MVT-7000 AM, FM & WFM 200 memories £	
MVT-8000 Mobile, with PSU	369
MVT-225 Civil/Military Air Band, 100 mems . £	249
MVT-125 Civilian Air Band, 30 mems£	189

NEW YUPITERU - MVT-3100

A quality, low cast scanner offering Marine, PMR, UHF Military and 900MHz high VHF bands. Easy to use and programme with 100 memory channels. Supplied with a full range of accessories including UK Mains Charger and Easy Read Handbook



SPECIAL £199

AOR SCANNERS

AR2000

Still one of the most popular handheld scanners on the market. Simple to use and easy to programme. This model has outsold almost all the other models currently available!

- Continuous coverage from 500KHz to 1300MHZ
- 1000 memory channels Keypad or rotary control
- AM, FM, and WFM modes
- 5-995 search steps

• Full set of accessories includes FREE desktop stand worth £19.95

AR3000A

A super wide band base/mobile all mode scanning receiver. Full coverage from 100KHz -



2036MHz with a host of features including RS232 Interface for computer control. USB, LSB, CW, AM, FM and WFM modes are catered for. Now available from stock at only £849 - save an incredible £50 off list price!

AR1500EX

Enhanced model for the UK with BFO for SSB reception and full coverage from 500KHz 1300MHz. AM, FM, WFM & SSB modes with full range of accessories included. available from stock at £349

NEW THIRD EDITION UK SCANNING DIRECTORY

Now with spiral binder and even more equencies! This book is the last word for scannel enthusiasts - order yours now.

Price: £16.95 plus £2.75 p&p

THE BEARCATS ARE BACK!

As well as their recently introduced **NEW** models, we now have from stock their Bearcat UBC200XLT Handheld which was (and still is) the easiest of all to programme and use. Look for our special re-introductory offer!

BEARCAT 200XLT

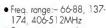
- A complete handheld scanner covering right up into the high 900MHz bands.
- Ideal Airband, PMR
- Amateur and Marine Bands Complete with leatherette

case and charger
SPECIAL OFFER £199



BEARCAT 65XLT

A very simply to use budget handheld, offering general VHF & UHF band coverage. 10 memory channels with 2 digital channel number display. As ideal beginners model! An ideal beginners model!



- 3-way power supply –
 NiCads, Alkaline or 12V DC
 Full keypad entry with review mode
- Std. BNC antenna socket
- Complete full range of accessories available
 AVAILABLE NOW £99.95

BEARCAT 890XLT

A new base - features:

- Fren range:-
- 29.956MHz
- 200 memories VHF control
- · Auto freq. control
- with auto store

• Complete with mains 12V suppl

AVAILABLE NOW £299

BEARCAT 2500XLT

A new handheld, features:-

- * 25-1.3 GHz * 400 memories * VFO control
- * Auto freq. sorting * Auto store Incl. charger

Price.....£299 save £66



JAPANESE LOW LOSS COAX

BLACK JAGUAR BJ200 MKIV

A new and completely re-vampe version of this papular scanner. Now using surface mount technology performance is better than ever

- ★ 50-88, 26-30, 115-178, 200-280, 360-520 MHz ★ Selectable AM/FM
- ★ 16 memories
- IDEAL FOR: Civil/Military Airbands

Now £199 - SAVE £40





Drake R8E – To own one of these receivers is a dream in itself – everything you could ever want in facilities and performance is in the R8E. Drake are no newcomers to radio – they have been No. 1 in the USA since 1943! Unlike

other expensive receivers the Drake has all its filters fitted as standard, therefore, there are no hidden extra costs, Its all its fillers fitted as standard, therefore, there are no hidden extra costs. Its performance is truly staggering! With an excellent dynamic range coupled with superb filtering it takes a lot of beating! Multiple scan facilities, easy use 100ch. memory, all mode coverage and synchronous dectector for improved AM reception are just a few of its extensive range of facilities.

★ Twin VFO's ★ Selectable AGC ★ Passband Tuning

★ Timer Function ★ RS232 Interface ★ Builtin Pre-Amp ★ Dual Noise Blanker

★ Non-Volatile Memory ★ 100KHz − 30MHz Wide Coverage

Options Matching Speaker
PC Drive Software
Full W/Stop Manual VHF Convertor (Internal).....

£59.95 £29.95 £225.00



COMMTEL SCANNERS

COMMTEL 205

A superb base/mobile scanner with easy-to-read front panel display/ control button.



- mem. ***** Frequency coverage: 25-512MHz, 760-1300MHz
- ★ Direct access up to 207,002 frequencies ★ Modes AM, NFM, WFM ★ Audio squelch ★ Scan delay
- * Plus many other features.

COMMTEL 203

Easy to programme, covering all the popular bands up to 960MHz. Its double conversion receiver provides excellent reception.

★ 200 chonnels ★ Frequency coverage: 68-88MHz. 118-174MHz., 380-512MHz.

- 806-960MHz £199.00
- ★ Scan delay ★ Lock out...

COMMTEL 204

Top of the range with a triple conversion receiver. Selectable AM/FM.

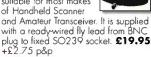
- ★ 200 channels mem. ★ Frequency coverage: 68-88MHz, 118-174MHz, 220-512MHz,806-999.99MHz
- ★ Selectable AM/FM
- ★ Scan delay
- ★ Search function

COMMTEL 102

COMMIE: 102
A 3-band 10-channel scanner. ★ Frequency coverage: 66-88MHz, 138-174MHz, 380-512MHz, 299.95

NEW SCANMASTER ADJUSTABLE DESK STAND

Fully adjustable both horizontally and vertically, this stand is suitable for most makes of Handheld Scanner and Amateur Transceiver. It is supplied



New Handheld Scanner Antenna Model TSC 2601

Improve reception on v handheld scanner with this high

gain flexible antenna.
Freq. RX 100-900MHz.
Freq. TX 144MHz, 70cms
[10W]. Gain 1.5dB 430MHz.
3.4dB 900MHz. Connection BNC. £14.95 + £1.75 P&F

STARTEK FREQUENCY COUNTERS

A range of advanced portable counters from the USA. All come complete with telescopic antenna and UK power supply

Model 1350

- 1 1300MHz
- c/w telescopic antenna and power supply

ATH-15 (1-1500MHz) ATH-30 (1-2800MHz)

ATH-50 (5Hz-2800MHz)



£289

ERA MICROREADER For years the Microreader has been one of the most successful and widely used decoders in Britain. It allows reception of: CW,

£249.95

AMTOR, RTTY, SITOR. It even has a built-in tutor to help you learn and read CW. The new 4.2 Version gives even better performance. Due to a special bulk

purchase we can offer the Microreader, Version 4.2 complete with leads, instructions, frequency listing at...



THE FASTEST MAIL ORDER COMPANY



USE YOUR CREDIT CARDS FOR SAME DAY DESPATCH

THING FOR THE RADIO ENTHUSIAS

HUGE STOCKS - FAST DELIVERY - PERSONAL SERVICE

TELEPHONE HOTLINE: (0705) 662145 FAX: (0705) 690626

NEW DRAKE SW8

Professional desktop performance in an affordable portable package, just 11" wide x 5.25" high and weighing a scant 10lbs. Now, for the first time, a radio that gives full short wave coverage plus VHF Airband and VHF Stereo FM. Microprocessor controlled with an easy to read large LCD display. Many top of the line features and technology, including 70 memories, a dual mode clock timer, and synchronous Addetector to reduce fading. The SW8 runs on optional internal batteries or its supplied 240V AC adaptor. We expect demand for the Drake SW8 to outstrip initial supplies to avoid disappointment call us now to reserve your model.



- Full short wave coverage (500kHz-30MHz)
- VHE Stereo EM (87-108MHz FM)
- VHF Airband (116-136MHz)
- AM/FM/SSB
- Mains or Battery (AC Adaptor incl.)

TIMEWAVE IIIIIII

NEW DIGITAL AUDIO FILTERS FROM TIMEWAVE TECHNOLOGY USA

Eliminates Heterodynes, reduce noise & interference, produce razor sharp audio! Both TW DSP filters feature third generation 16-bit processors for unmatched performance. Multiple filter combination provide simultaneous noise reduction, automatic search & elimination of heterodynes and QRM removal. FIR linear phase filters minimise ringing, prevent data errors and produce razor sharp audio.



TW DSP-9 CW/SSB FILTER Designed for the ham who wants CW and SSB.

New version 2 has better noise reduction AGC and tighter SSB filtering £189



TW DSP-59 plus MULTI-MODE FILTER Multiple automatic Notch filters designed for all mode operation including packet, Amtor, RTTY and the NEW G-TOR model £239 Upgrade your DSP-59 to the new Version 2

AOR AR3030

Be one of the first to own this new receiver from AOR. Full short wave coverage with a host of focilities

both new and old As part of our customer pledge we are able to offer our first 10



next day (anywhere in the UK) FREE OF CHARGE. We will also give away with each receiver a copy of the Short Wave

Confidential Frequency Guide.

Don't be Disappointed - Order yours now!

HARI SHORT WAVE RECEIVING ANTENNA

- * Professional construction
- -30MHz frequency coverage
- Worldwide reception
- ★ Fitted balun for optimum performance
- Suitable for all types of receiver

★ Suitable loi G..., ★ Only 14 metres long £59.95 + £4.75 P&P

VIDEOS

Three times Emmy Award winning producer, Richard Moseson NW2L, has lled out all the stops to create a series of interesting, informative and entertaining VHS videos on Amateur Radio backed by CQ Magazine USA

- ★ Getting Started in Ham Radio
- ★ Getting Started in Packet Radio ★ Getting Started in Amateur Satellites
- ★ Getting Started in DX'ing

All videos £19.95 eoch, plus £2.75 p&p. Running time approx. 50 mins.

THIS MONTH'S BEST BUY

£29.95

NEVADA MS1000 For a limited period only we are offering our own 1000 channel base/mobile scanner at a special reduced price of £269. Incorporating all the facilities of the AR2000 handheld but with:



capability • Auto signol operated tape recorder switching

As a general wide band scanning receiver, the MS 1000 fits the bill from **Radio**

Peking on Short Wave to High Bond 900 MHz, this model comes with the lot! Order your NOW! - and save an incredible £30 off list price

£269 (+£4.75 p&p)

RECEIVERS

100111	
IC-R72 (100kHz-30MHz)	£769.00
IC-R7100 (25-2000MHz)	£1255.00
IC-R100 (500kHz-1.8GHz	£565.00
IC-R1 H/held scanner	2395.00
Icom R71E Short Wave Receiver	£895

KENWOOD

R-5000 (100kHz-30MHz) 00000

HF-225 Europa fully fitted...... HF-225 (30kHz- 30MHz)..... HF-150 £389.00 PR 150 Pre Selector

\$499.00

ROBERTS

RC817 Multi band radio RC818 Multi band w/cass .

SONY

SW77																3	3	9	19
SW55				 												£	2	Ć	9
SW33																			
SWIE																			
AN1																			
AN3	 																£	5	8

AOR

AR3030 New RX. 2600

STEEPLETONE MBRS

Top of the range multi-band radio. Covers – LW, MW, Airband, Marine, Shortwave AM Direction Finder


Antenna, Mains/Battery Operation,

signal/Battery Meter.

CRO 05

STEEPLETONE MBR7

Multi-band Radio. Thi radio will appeal to both Aircraft Enthusiasts and the Marine Monitors. The multiband 'iumbo' radio has almost everything you ne



SANGEAN ATS803A

A full coverage Short Wave Receiver with AM, FM & SSB

reception. This model is an ideal choice for the newcomer to short wave listening. It



features excellent sensitivity and filtering couple this with easy push button programming and direct BFO tuning for SSB, and it's no wonder it has become our most popular low cost receiver. Order yours now and we will supply you, free of charge, a mains adapter worth £14.95

TRADING POST

Scanning receivers	
AOR AR2001 bose unit	2199.00
AOR AR3000 base scanner	£595.00
Bearcat &C50XL hand-held	
Bearcat 70XLT hand-held	00.992
Bearcat 175XL scanner	
Bearcat-590XLT desk top	£120.00
Black Jaguar BJ200	£125.00
Commtel 204 base scanner	£185.00
Fairmote HP200E average cond	
Goodmans ATS 802 packet S/W RX	
Icom IC-R1 hand-held, baxed (choice 2)	£295.00
JIM M-50 pre-amp	
Kenwood RZ1 mobile scanner	
MS1000 base scanner	2199.00
Pro 37 hand-held, average cond	2140.00
Pro 2005 base model, full cov	2185.00
Pro 2021 base scanner	
Pro 9200 base scanner	
Regency base scanner	
Sony Pro 80 hand-held scanner	£195.00
Sony Air 7 hand-held scanner	£185.00
Yoesu FRG9600 scanning RX	£365.00
Yupiteru VT-225 average cond	
Yupiteru MVT-6000 scanner	
Yupiteru MVT-7000 hond-held, boxed	
Yupiteru MVT-7100 shap soiled	£275.00
Charturan receiver	

Shortwave receivers	
Icom R71E c/w remote control	2650.00
icom R7000 c/w remote control	
Lowe HF225 sought after RX	£425.00
NRD 525, immoc cond boxed	
Sangean ATS-803A boxed	
Sony SW7600 Pocket RX with SSB	2105.00
Sony SW77 receiver	£275.00
Sony 2001 receiver	2120.00
Trio R1000 general cov receiver	£295.00
Yoesu FRG7 RX, choice of two	£225.00
Yoesu FRG7700 + FRA7700	£425.00
Yaesu FRG9600 choice of two	

HF Transceivers	
Drake TR7 + PS7 PSU/MS7 Spkr	
Icom IC701 + PSU, boxed, vvgc	£495.00
Icom IC730 mobile HF TX	£495.00
Icom IC737 ex-demo, as new	£1325.00
kom IC765 Superb HF Base	
JST 135 HF TX/RX 150W PEP	£775.00
Kenwood TS1205 + VF0120	£495.00
Kenwood TS830S vgc, baxed	
Technic 50 HF, ideal 1st buy	
Tokyo HT115 15m monabander	£185.00
Yaesu FT One HF base TX	
Yaesu FT102 vgc	£795.00
Yaesu FT747GX general coverage	£545.00
Yoesu FT902 HF. c/w FC902	00.993

Mobile Iransceivers	
Trio TS700S 2m 10w base m/mode	£445.00
Yoesu FT290 Mk1 2m m/mode (x3)	£275.00
Yoesu FT290 Mk1 2m, Mutek FE	£325.00

Station Accessories

Lapca desk top SW loops (pair)	
ERA Synoptic Decoder	0.022
Kenwood RC10 Rem controller	£149.0
TM outo notch filter	£39.9
Tokyo ATU 200W with meter	
Tono 550 data term + monitor	£245.0
Yaesu FC102 ATU, good cond	£175.0
Yoesu FC902 matching ATU	£165.0
·	

The above is only a representative list of the type of secondhand product we stock. Actual items change doily — please call for the latest stock situation. We offer generous part-exchange — call us now for a auotation.

PAY BY THREE POST-DATED CHEOUES

Simply divide the price into 3 equal payments. Write 3 cheques dated in consecutive months starting with today's date. Write your telephone number and cheque card number on the back of each cheque. Post them to us, enclosing your name and address and we will (subject to status), send your goods immediately. The hardest part is deciding what to buy!

SHOWROOMS:- 1A MUNSTER ROAD, PORTSMOUTH PO2 9BS

MAIL ORDER:- 189 LONDON ROAD, PORTSMOUTH PO2 9AE

HAYDON COMMUNICATIONS

SPRING CLEAROUT — You Not Us!!

DIG OUT YOUR OLD GEAR & PX FOR ONE OF THESE





ULTIMATE RECEIVER. £1199

FREE HEADPHONES & P&P

JRC NRD-535



* BUY *

£1695

INCLUDING **FREE ATU** AND P&P

YAESU FRG-100 SAVE W.R.T.V.



INCLUDING FREE ATU AND P&P

AOR AR 3030



INCLUDING FREE ATU AND P&P

SONY YES -we've

found a £269 Unbeaten few to date. more!

INCL'S:- The Famous "SYNCH.AM" P&P

GRUNDIG YB 400 2001D



EXCELLENT SW RX NRTV RECEIVER

E114.95 FREE P&P

GRUNDIG 500



Yacht Boy It's superb incl's s.s.b./

£100

£599

£499

Fine Tune + **RDS** £184.95 Free Del.

SAVE £40

SW-7600



Sony do it again! 0.1→30MHz + FM Stereo inc ssb

£149.95 £179.95

AOR AR-1500EX



0.5-1300MHz **UNBEATABLE VALUE** £299

FREE LONGWIRE

★ STAR BUY ★



ncl. FREE LONG WIRE, NICAD/CHGR & FREE DELIVERY

Total £379

AOR AR-2000



0.5-1300MHz INCL'S NICAD & SAVE CHARGER ETC

E269 FREE DELIVERY

Excellent

Portable

SW Receiver

FREE DELIVERY

ALINCO DJ-X1D



0.1-1300MHz INCL'S NICAD & CHARGER etc.

£349

FREE POST & **PACKING**

AOR AR-3000A



You won't miss out on those signals with this month's offer

£849 £849

VHF/UHF DISCONE + PP

FREE THIS MONTH:-

★ STAR★



PRO 2006 2.5 - 1300MHz £299

* BUY *

LIMITED STOCK

ATS-803A



£120.95 **£1**

Passport 7.W.B. Radio

DRAKE SW-8



0.1 - 30MHz + 88 - 138MHz (am & fm) FREE

INCLUDES ALL

NOW YOU CAN OWN A DRAKE

2ND HAND (SW & SCANNERS) PART EXCHANGE WELCOME

HF ACCS (NEW) 0.1 - 30MHz

AT-1200:- Miniature S.W. a.t.u (0.1 - 30MHz) £49.95 Free P&P

AN-1:- Indoor/outdoor active S.W. £59.95 Free P&P

FL-3:- Audio filter £144.95 Free P&P

10 - 1300MHz

Desktop (10-1300MHz) £44.95 Free P&P

scanner antenna (25-1300MHz) (6" long) £22.95

(25-1300MHz) £39.95

WE HAVE A LARGE RANGE OF 2ND HAND AT GOOD PRICES TOP PX DEALS GIVEN OR WE'LL SIMPLY BUY FOR CASH

SCANNER ACCS (NEW)

SKY SCAN II - Miniature

SSG:- Low profile on glass

SKY SCAN - Desktop 44.95

FREE P&P

3rd EDITION **UK Scanning** Directory

MAY MADNESS NETSET PRO-44 68-88, 108-174

380-512MHz DELIVERY £5 £149 E109

DELIVERY (UK MAINLAND) 24HR £10 / 48HR £7.50



NB: ALL PRICES INCLUDE VAT

★ Outside office hours 0850 586313 ★ Mail Order: Same Day Despatch ★

Sales/service:- (Phone/Fax) -081-951

132 High Street, Edgware, Middlesex HA8 7EL Close to Edgware underground station (Northern Line). Close to M1, M25, A406



★ FREE PARKING ★





★ OPEN:- ★
MON-SAT 10-6PM



balanced twin feeder should be used. If an unbalanced or coaxial feeder is used, the arm connected to the outer conductor carries less signal than the inner which is not good practice. For long wire antennas on the lower frequency amateur bands, connecting unbalanced feeder to a balanced antenna is of very little consequence, but the higher the frequency the greater the losses, For 24MHz and frequencies above the losses are considerable and it is far better to construct a dedicated dipole if optimum performance is required, a multiband dipole however will give a good account of itself.

It can now be clearly seen that multiband antennas and feeders are a very big compromise.

Rigging

Attach the feeder to the centre insulator and solder to the highest frequency arms with the traps, in my case this was 10.15m complete with the 7MHz traps. Attach fishing line cord to the other end of the traps and hoist the antenna into its operating position. This means what it says, not part way up if you intend to use it higher and not on different supports or in a different position. Solder a one turn loop onto the end of the feeder and with the dip oscillator check the resonant frequency, it should dip at the same frequency as the trap, but it is most unlikely that it will be correct first time. This means that you will have to adjust the length of the arms by lowering the antenna. Cut off small lengths at a time until it dips at the correct frequency. checked at its operating height. Now add the extension arms, 6.8m, hoist to operating height and check all the resonances, making a note of them. Adjust the extension arm length in the same way as before for the lowest frequency keeping an eye on all the resonances to obtain the best compromise of a resonance in each amateur band. Unsolder one turn loop from the feeder and solder on the connector to suit your receiver and you are ready to start listening.

Results

In a nut shell, results were, excellent. The receiver was left on the 18MHz amateur band and when switched on no signal was present. But on tuning the first station heard

was ZL2HBW! This struck me as being rather odd as I was not expecting anything like this. According to the published polar diagrams of dipoles it had a null in that direction and yet I had never heard a ZL on the long wire that was roughly in their direction. True he was using 400W into a rhombic, but as the time has gone on this signal has proved to be the strongest and most consistent signal from ZL/VK area, the one to beat, in fact, and incidentally the only one I have heard using a rhombic, which must be telling me something. Alas, I have no room for such a luxury.

I am glad to say that this good start was not a freak, VKs also being heard on 7MHz. The performance of this antenna has proved to be constantly amazing and I am very pleased with its performance, even on 28MHz where I expected poor results. This antenna has exceeded expectations. For instance, I never listen on 14MHz when the band is open because the noise on this band is the shortest way to a migraine headache I know. So I only listen when the band is flat, which has produced some amazing results. Like an F6 working a string of JAs, neither of which lifted my S meter needle off of the stop, but were R5. Where was that howling pack of DXers? Why were there no Gs calling? Is it the antenna? - the receiver - or a combination of the two? The overpowering signals from the east have been tamed, no complaints have been received from the neighbours so the original design specification has been met. The effort was very worth while and I can recommend it as a multiband general coverage antenna. It will never out-perform a dedicated monobander on any particular band - but that was not the design intention.

Traps for Transmitting

If you are expecting to obtain your transmitting licence in the future it would be beneficial to make up a pair of transmitting traps so that on receipt of the 'Ticket' you could plug in and be on air in seconds. There is no difference electrically, it is only a power difference between the receiving and transmitting 40m traps shown in Fig. 3.

The components are shown in **Fig. 4** and are made as described in the following text, referring to the construction of traps for 7MHz (40m).

Chassis

This is constructed from 1.6mm plain epoxy glass fibre board 127x64mm and is the largest component. Holes are required to secure the antenna wire, lead through pins, capacitor compression plates and coil securing. The spacing of the coil holes determines the inductance and is, therefore, fixed when the coil is designed. In the illustration shown the spacing is 4mm. One line should be drilled half a pitch out from the other to allow the coil to be 'screwed' in.

Capacitor Plates

The capacitor for a transmitting trap must be non-inductive and have a very high working voltage. Care must be exercised in its selection construction otherwise you could become a member of the illustrious Order of Trap Blowers. You can use a manufactured capacitor - if you do, make sure it is of the type used in a transmitting tank circuit - but it is easy to make your own.

These were constructed from 1.6mm double-sided copper-clad epoxy glass fibre board measuring 41x38mm. Two boards are required to give 100pF for the 40m trap with a margin 1.6mm wide all the way round as a flashover prevention, this margin is then trimmed to give the required capacitance. Samples of board tested varied between 20 and 25pF per square inch (645mm²) due no doubt to the dielectric constant varying with the mix, so check this capacity if you can. Make a lead out wire on either side using fine stranded cable, and solder to the copper plate by fanning out the strands so as not to form a large hump, which would prevent the individual capacitor plates coming togetherand reducing the final capacity.

Compression Plates

The compression plates are made from 1.6mm plain epoxy glass fibre board measuring 41 x 57mm. Four holes are required in each corner to take the clamping bolts.

The Coil

A coil is required with an inductance of 5µH. A 12 turn coil 50mm diameter wound at 4mm pitch will suffice, so wind

on 14 turns to allow for adjustment. I used single core house wiring cable because it is robust, has good insulation and weather protection and was readily available. Wind it on a former slightly smaller than the final size to allow for the spring in the wire.

Assembly

1: Insert the lead-through pins.

2: Assemble the capacitor in the following order, compression plate, capacitor plate, chassis, capacitor plate, compression plate, four securing nuts and bolts. Make sure that the conductive copper plates are in alternate order. Tack leads to the lead-through pins, check for 100pF and adjust the capacitance if necessary. Lock the nuts by your favourite method so that wind vibration does not loosen them and change the capacitance. Seal the capacitor with silicone rubber (bath tub caulk).

3: 'Screw' the coil into position, solder to the lead-through pins and check the resonance with a dip oscillator and adjust the frequency by adjusting the coil.

4: A completed trap is shown end-on in Fig 4.

Weather Proofing

Although this is usually the last thing to be considered it should be the first because it's important, dampness causes oxides to form which form diodes which in turn are a good source of TVI. So give it a good coat of varnish and encase it for primary protection. If you have used the sizes above primary protection can be given by the lower parts of plastics bottles, one each side, held together with waterproof tape in the middle. The waterproof tape used for securing cardboard boxes doesn't last long, so use the waterproof tape made for the building industry. Pierce the holes for the antenna wire with a sharp pointed tool, don't drill them. Piercing a hole pushes up the plastics material, helping to grip the wire. With the addition of some waterproof mastic this makes a waterproof joint that prevents the water running down the wire and filling up the trap!

An Experimental 14MHz Loopstick Antenna

Richard Q Marris has been conducting a long-term experimental programme into the design of ferrite rod antennas. This article explains the thinking behind one of his designs.

he Loopstick is an experimental ferrite loop antenna intended for receiving purposes only. Although designed for the 14MHz amateur band, it covers from 9.2 to 22MHz and works on all bands in that range. Main performance tests have been on 14 and 21MHz, where DX reception has been quite acceptable.

The heart of the antenna is a large diameter rod, made from a high-grade, nickel-zinc material. The actual material is type R61-050-750 from Amidon Associates, USA.

The circuit (**Fig. 1**) is simple, but has to be constructed with considerable care. It consists of L1, which is resonated by a 2-gang,

125pF per section, airspaced variable capacitor (C1 & 2). Polythene covered wire is used on L1 to obtain the necessary spacing between individual turns and between the turns and core without needing a coil former. The 14MHz band resonates with the plates of C1 & 2 approximately 50% enmeshed. Coupling coil L2 is wound over the centre of L1, using pvc. covered flex, and the coupling is adjusted by C3 (200pF). The unit is coupled to the RX input using about 750mm of RG58 coaxial feedline (50 Ω).

An r.f. pre-amplifier is necessary between antenna and RX, though at this QTH it has been possible to eliminate this with a 'souped up' RX on 14MHz. Commercial pre-amplifiers are readily available

complete, or in kit form, or can be fabricated from text book designs, adjustable r.f. gain is recommended on the amplifier.

When first using the antenna it may appear, on the better signals, that coupling capacitor C3 does not do very much. It should, however, always be adjusted on a very weak signal. Over coupling produces a 'double hump' effect, under coupling gives a noticeable signal strength reduction.

The regular figure-ofeight polar diagram could be expected to produce highly directional rotatable facilities to eliminate QRM/QRN. However the directional profile works well on many signals, but not so much on others, and in some cases not at all. It presumably depends on the signal angle of the arrival. So QRM is not eliminated/ reduced in all cases, as is the case with m.w. ferrite antennas. QRN elimination/reduction is very effective. In service the antenna should be located at least 600mm from any mains wiring, etc.

Ferrite rod C1 125p C2 125p Ferrite rod C2 125p Fig. 1: Circuit of the Loopstick.

Construction

The whole device is built onto a piece of copper-clad board 200 x 90mm with the copper on top (**Fig. 3**). The overall height being about 38mm.

The 190mm long x 13mm diameter ferrite rod is mounted on a wooden base, suspended by two plastics-coated Terry Clips,

Fig. 2. L1 consists of 61/2 close-wound turns of polythene insulated wire, Fig. 2. The wire used being the insulated centre conductor from RG58 coaxial feedline, i.e., braid and pvc outer removed. This wire is 'springy' when wound round a 13mm diameter rod, and the ends are secured to the ferrite rod with strong thread. After initial frequency range tests, Superglue is run along the junction of the turns. This glue is deadly and a pair of old kitchen rubber gloves should be used, otherwise you may end up with a ferrite rod secured to a couple of fingers!

L2 is a single dead centre turn of thin pvc covered flex, with the ends twisted as shown in **Fig. 2b.**Sufficient 'tails' should be left on L1 and L2 and cut back when soldered to C1 & 2 and C3, etc.

The layout used is shown in Figs. 3a & b, built onto a piece of single side copperclad board 200 x 90mm. No screws are used on this board. C1, 2 & 3 are soldered to the board. Firstly the variable capacitors are held in place with spots of Superglue, and their metal frameworks soldered to the copper clad board. Any trimmers on the variable capacitors should be carefully removed. The rod/coil assembly is also 'Superglued' to the board. The RG58 feedline to the RX is secured to the rod/coil assembly with cable clips, Fig. 3a. The leads from L1 to C1 & 2 should be straight

ELECTRONICS LTD

We also stock a range of books for frequency scanning

248 TOTTENHAM COURT ROAD, LONDON, W1P 9AD • Tel: 071-637-0353/0590 • Fax: 071-637-2690



YOUR SONY SPECIALIST

Full Worldwide Guarantees from SONY!

CALL THE SONY SPECIALISTS 071-637-0353/0590!!

Mail Orders Welcome. 071-637-0590/0353

Fast - Efficient - Convenient. To your doorstep!!

SONY ICF-2001D FULL KIT INCLUDING: AN1-£275

AWARD WINNERS 071-637-0353/0590

AN AWARD WINNING MASTERPIECE

Finest all-round pro-receiver in the business.

FW/LW/MW/AIR multi-band reception • 32 station preset memory • Synchronous detector circuit • PLL quartz-locked synthesiser circuit digital/analogue tuning • 2-way scan tuning (memory, broadcast, define) • 2-position tone control • Direct metre band access • 4-event programmable time • AM attenuator SSB reception • External antenna for AM, FM and AIR band • 288×159×52mm (w/h/d) 1.7kg. 2001 DSYSTEM-ICF-2001D with active antenna AN-1 in one complete package.

NEW ICF-SW77 Similar specification to 2001D but with jog-shuttle dial tuning for accuracy....£349



Alberts RV100	£189
Kenwood TH78E	
Fairmate HP2000	£269
Nevada MS1000	£269
Alan CT145	£169
Yaesu FI26	£269
Ygesu FT76	£299
Yaesu FT23R	£269
Yaesu FT411	
Yaesu FT811	£335
Yaesu FT911	£464.95
Yaesu FT212R	
Yaesu FT2400RH	

The UK Scanning Directory 3rd Edition....£16.95 Monitoring the World The International Guide to listening above 30MHz....£24.95 ICF-SW7600.£149.95



HIGH PERFORMANCE PORTABLE RECEIVER WITH PLL SYNTHESIZER CIRCUITRY AND CONTINUOUS AM FREQUENCY COVERAGE

LW/MW/FM/SW/SSB reception • PtL synthesized circuitry • FM stereo • Continuous AM frequency coverage • 4 way tuning: 10 memory presets, outo scan, manual tuning, 10 key direct tuning • Sleep function • Digital clock • Programmable timer • 2 step tone control • Antenna input socket • Headphone socket • Key protection • LCD display • Dual conversion system • Supplied with campact antenna, sterea earphones and AC power adaptor • Power: 4×AA size battery. ICF-AIR7 . £249 ICF-PRO 80 . £309 CR-V21 world band receiver -

SONY

ICF-SW7600	£149.95
ICF-SW1E	£149.95



ULTRA-COMPACT SHORTWAVE RADIO WITH PLL SYNTHESIZER CIRCUITRY

FM/LW/MW/SW reception • PLL synthesized circuitry • FM stereo • Continuous AM frequency coverage • 4 way tuning: 10 memory presets, outo scan, manual tuning, 10 key direct tuning • Programmable timer • Sleep function • Digital clock and alarm • LCD display with light function • Dual conversion system • 2 step tone control • Key protection • Record out socket • Supplied with stereo earphones, shortwave guide and compact aerial • Power: 2×AA size battery.

ICF-SW100S Kit	£239.95
ICF-SW30	£89.95
ICF-SW33	£119.95
AN-1 ANTENNA	£54.95
ICF-SW22	£69.95



SONY ICF-SW55 "SUPERADIO"

- World time zones SSB
- Full digital p/sets
- Multiband

£249 only

SCANNERS AND TRANSCEIVERS

YUPITERU AIR-POWER AT YOUR FINGERTIPS

VT-125 II	£169.95
VT-225	
MVT-7100	
MVT-3100	

PANASONIC

RF-B10 World band receiver — pocket size	£69.95
RF-B65 S/pro multi band digital radio — memories preset	£209.95
RE-B45 Digital m/hand radia	£139.95

071-637 0353/0590

ICOM

SCANNERS/TRANSCEIVERS

IC-IC 13-1300 MIZ	
100 memories Only	£374.95
ICP-2ET	£310.00
ICR-7100£	1299.00
ICW-2E	£429.95

FULL RANGE STOCKED

LOTT VALLOE STOCKED	The same of the same of
IC-21E	£269.00
ICW-21E	
IC-29E	£349.00
ICP-2E	£259.95
ICP-2GE	£304.95
IC-229E	
ICW-21ET Dual Band	
ICW-3230H	£675.00

GRUNDIG

SATELLIT 700	
YACHT BOY 222	
YACHT BOY 230	£65.95
YACHT BOY 500	£159.95
YACHT BOY 400	£100.00
YACHT BOY 205	£30.00
YACHT BOY 206	£37.00
CONCERT BOY 230	£35.95

YUPITERU

VT-150 142-170MHz FM marine monitor£169.95

MVT-8000 £349.95

ALINCO

DJ-180E	£209.95
DJ-SIE	£214.95
DJ-G1	£329.00
DJ-f4E	£265.00
DJ-580E Dual bond	£434.95
DR-599E Dual band 2m/70cm - 50 watt mobile	£679.00
DR-130 2M 50W	£349.00
DJ X 1 I with free micod & charger	£299.95

AOR

AOR1500EX	£314.95
AOR2800	£409.00
AOR2000	£274.95
AOR3000A	£859.95

"BEST SELLERS"

AIWA

WRD-100 £89.95 WRA-100 £34.95

New full range antennas, base stations, CB mobiles, etc

£59.95 £81.95

ROBERTS

R717	£69.95
R701	£79.95
RP-28	£84.95
R737	
RP-15	£21.95
R101	£44.95
R621	£59.95
R817	£159.95
RC818	£184.95
R808	£99.95
R7275 bands — FM/MW/SW/L	W/SW1-4.£79.95
R747 3 bands	£92.95

RF-M3 TinyRP-26 FM/MW/LW

RC-35 Mono cassette radio

PHILIPS

D2345
• Portable Radio • LW/MW/FM/2 x SW • Fine
Tuning Control • Mains/battery supply£24.95
D1875

• Compact 12-band Portable Radio • LW/MW/FM/9 shortwave • Large tuning control • Tuning LED indicator • Telescopic and ferroceptor

oerial • DC supply connection • Earphone connection • Wrist strap • Attractive pouch£49.95

All products are subject to a post & packing charge

PLEASE MAKE ALL CHEQUES PAYABLE TO ASK ELECTRONICS AT 248-250 TOTTENHAM COURT ROAD,LONDON W1P 9AD

For your deal call: 071-637-0353

GOVY. AND LOCAL AUTHORITY
ORDERS ARE WELCOME.
TAX-FREE EXPORT!

We aim to give the best prices on all major brands and we will endeavour to match any competitors genuine offer on Icom, Kenwood, AOR & Yaesu receivers

ROBERTS WORLD RADIOS

- * Multiband Stereo
- * 45 Memory Channels
- * ssb, c.w, a.m, f.m
- ★ Clock/Alarm
- ★ Sleep timer
- ★ Dual time display

R 808 £119 R 817 RC 818* £219

*built in cassette



KENWOOD R-5000

- ★ 100kHz-30MHz in 30 Bands
- * All mode
- ★ 100 Memory Channels
- ★ Dual IF Crystal filters & IF shift
- ★ 10Hz Step Dual Digital VFO's



SMC PRICE

COMING SOON)K AR 8000

An exciting new Handheld Scanner

- ★ 500kHz-30MHz
- ★ 1000 Memory Channels
- ★ All Modes including true ssb
- * ssb filter fitted
- * Alpha-numeric display
- Band scope facility

Yupiteru MVT-7100

Multimode scanning receiver. 530kHz - 1650MHz

incl's ssb Now only

Carriage C



ICOM RECEIVERS

Carriage D

HF Receiver AR-3030

- * am, s.am, fm, usb, lsb, cw, fax
- ★ Collins mechanical filters
- ★ Optional VHF converters
- ★ Adjustable B.F.O.

★ Mains power unit included



Optional filters SSB & CW £89 each









YAESU FRG-10

- ★ 50kHz 30MHz
- ★ s.s.b., c.w., a.m., f.m.*
- ★ 52 memory channels

SMC PRICE





Includes FREE PAIIC mains power unit list price £39

Carriage D

Special Offers subject to availability Carriage B=£5.00 C=£7.50 D=£12.50 E=£16.50

South Midlands Communications Ltd, S.M. House, School Close, Chandlers Ford Ind. Est., Eastleigh, Hants SO5 3BY Showroom + mail order 0703 251549 HQ showroom hours 9.30-5 weekdays 9-1pm Saturday

Service Department Direct Line Monday - Friday 9am - 5pm (0703) 254247

Personal callers and mail order welcome at all branches

HQ. Southampton (0703) 255111 **Leeds** (0532) 350606 **London** (ARE) (081) 9974476 Birmingham 021-327 1497 Axminster (0297) 34918 Chesterfield (0246) 453340

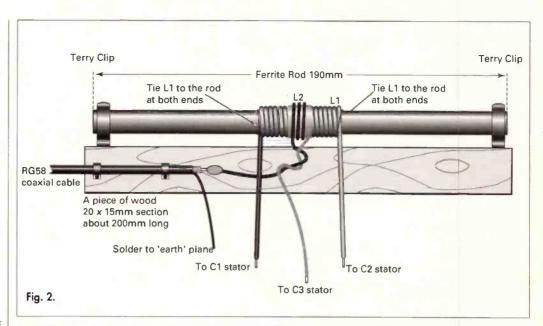
point to point.

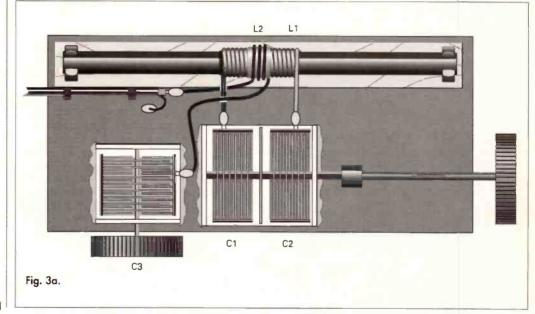
Arrangements had been made to fit an epicyclic slow-motion drive to C1 & 2 at the point shown in **Fig.**3a. In the event it got fitted to another experimental project, so a shaft and shaft coupler were fitted. This was found to be acceptable, though no doubt a slow-motion drive would be preferable.

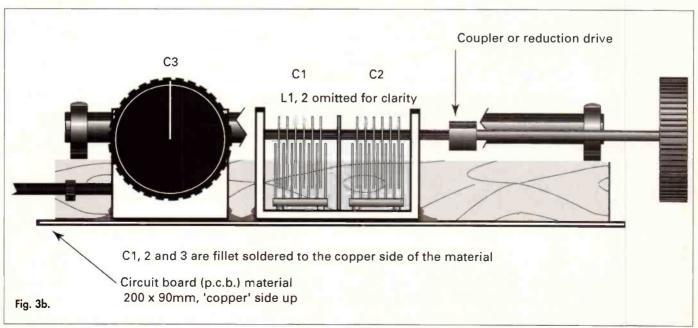
Testing

Testing is a simple matter of connecting the Loopstick to the RX input via a pre-amp, selecting the appropriate amateur band (10-14-18-21MHz) and bringing C1 & 2 to resonance, and adjusting C3 for maximum signal on a weak station. Of course a general coverage. RX will get 9.2 to 22MHz coverage.

This is an 'experimental' Loopstick. The word experiment is defined as 'something done to test a theory' among other definitions. The Loopstick was designed to test the theory that a ferrite loop antenna could be made to operate efficiently over a specified frequency range.







A Trio of Ga

Peter Hirons G1CEI investigates
three items from Garex
Electronics intended for the
Airband and scanner enthusiast,
but with potentially wider uses.

ost portable airband scanning receivers are more than adequate for the purpose for which they were designed, namely for carrying around in the vicinity of airfields and air shows while monitoring the 'traffic' on the airbands. In these areas signal strengths are fairly high, particularly from the control tower and the 'rubber duck' antenna usually attached is sufficient for the job, as well as being reasonably safe.

When used as home-based receivers then, if like me you live some distance from an active airport, the lack of sensitivity, particularly when used with the 'rubber duck' becomes apparent. Three items, either used singly or in combination, from Garex Electronics can help you get better results.

Revco Nomad Portable VHF/UHF Receiving Antenna

The Nomad is a passive portable antenna, of the well-known J-pole design, consisting of a length of ribbon cable attached to a matching unit fed by a 4 metre length of co-axial cable. The top of the ribbon cable was provided with two short lengths of cord in order to hang the antenna. For this review it was hung in the loft and the co-axial cable fed through a hole in the ceiling to the room below.

The literature supplied with the antenna gives no clue as to the frequency coverage, but measuring the length of the antenna elements would indicate a centre frequency somewhere near 180MHz. I tried the antenna with three different receivers: a Yupiteru VT-125 Airband Receiver, a Yaesu FT-209 144MHz amateur transceiver, and a converted p.m.r. radio covering some of the amateur 430MHz band.

Without the use of an extremely complex test range it is virtually impossible to measure accurately the gain figures of different antennas. All that is possible in normal circumstances is to tune to a signal from a fixed transmitter and compare signal strength readings. Those who read reviews of receivers will know how non-linear most S-meters are even on the most expensive, so all I can hope to give here is comparative results. In all cases a noticeable increase in signal strength was registered - at least one bar on the VT-125 display and 1 or 2 S-points for the FT-209. The 430MHz rig did not have an S-meter, but the background hiss increased on clear channels and reduced when a signal was present, indicating a reasonable gain.

Overall the antenna performed well on the frequencies used for the test, although it should be remembered that this design is primarily a single frequency antenna and performance will drop off as you tune away from this frequency. Although the feed cable length can be increased, the antenna is not suitable for extended outdoors use. For the serious scanner user, intending to monitor a wide spread of frequencies, a better (but much more expensive) investment would be one of the 'discone' type antennas.

The most important result of changing to a higher antenna was, for me, the reduction of computer 'hash' picked up by all of the receivers when my computer was switched on. This in itself would be sufficient justification for the purchase of one of these antennas.

This antenna is ideally suited to those who need to travel; the whole thing can be folded up and stowed in the corner of a bag or a pocket.

£15.95 including postage and packing.





Garex Tunable Aerial Filter

A receiver without a very selective front-end will suffer blocking when a strong signal, fairly close in frequency to the wanted signal, is also received. You will not be able to hear the interfering signal, but your receiver will appear

to become 'deaf'. Once the signal is inside the receiver there is nothing that can be done, however a suitably tuned filter can reduce the strength of the interfering signal without affecting

the wanted signal.

Inserting the Garex filter between the pre-amplifier and the receiver then adjusting the tuning until the interfering signal was at a minimum considerably reduced the problem.

The Garex filter provides a deep tunable notch which will considerably attenuate any signal at the tuned frequency. The range shown on the accompanying calibration chart is from 86 to 171MHz. If you suffer from breakthrough or blocking from anything in that range then this device could be of use to you, provided the signal to which you want to listen is not within about 10MHz of the interfering signal. So if you have a local Band II broadcast f.m. transmitter interfering with your airband receiver, local 144MHz amateur signals causing problems to your airband or broadcast reception or a local Police or p.m.r. signal interfering, this could be just what you need. It could also be used to reduce interference to the 144MHz amateur band from any of the sources already listed, but should not be used in a transmitter antenna feed line.

I have only one minor quibble with the filter - the box (80x60x40mm excluding feet, connectors and tuning knob) was not of metal. Potentially, the interfering signal could be picked up directly by the output of the filter, reducing its effectiveness. In most cases this will not be a problem.

£26.80 including postage and packing.

Garex VHF Airband Pre-amplifier

My first impression of this amplifier was of its minute size - a die-cast box a mere 50x37x30 mm (excluding connectors). Inside the box was what looked like a single transistor amplifier with tuned circuits on both the input and output.

The literature supplied with the pre-amplifier claims a gain of 16dB, which was exceeded across the full airband and some way outside.

This device was connected to a 12V supply and then connected to the VT-125 with the short lead and the ubiquitous 'rubber duck' antenna. The pre-amplifier brought some almost inaudible signals up to a comfortable listening level. Unfortunately the noise level was also raised to the point where the weakest of signals could still not be resolved. When used with the 'Nomad' antenna these very weak signals were just that bit stronger than the noise and the preamplifier was then able to amplify them to the point when they became audible.

Out of curiosity, I took the Nomad antenna, the preamplifier and the VT-125 to the top of Walbury Hill in Wiltshire - over 300m a.s.l. and well away from noise sources. A long bamboo pole provided the support for the antenna, the car battery provided the 12V supply. Using the scanner with its standard antenna many signals were heard - with the full set-up, all I can say is that the results were amazing! Unfortunately I forgot to take a scanning directory with me so I could not identify the source of some of the signals, but they were certainly coming from far and wide.

Pre-amplifiers can only amplify what they are fed with there is no substitute for a better antenna and any preamplifier is a compromise, particularly if you live in an electrically noisy environment. If you suffer from noise then try to get your antenna higher before using a preamplifier. If you still need to improve your signal then one of the active antennas, that is an antenna with an amplifier built-in, should provide a better signal-to-noise ratio.

I also suffered from another problem, more pronounced with the pre-amplifier in circuit but still present without. I run a packet radio station; I also live on a hill top and am in some demand as a digipeater. If you do not understand the significance of this then it is sufficient to say that my transmitter on 144.650MHz can suddenly burst into life without any action by me. The antenna for this is just a few feet away from the position chosen for the Nomad antenna resulting in an extremely strong signal only just outside the designed coverage of the VT-125 and considerable blocking resulted, particularly at the top end of the coverage. This provided an ideal test case for the third item for review. £28.95 including postage and packing.

Conclusion

Individually, all the items reviewed performed well and can be recommended. Together they provide a versatile receiving setup for airband or for someone wanting to listen on the 144MHz amateur band.

My thanks to Garex Electronics, Station Yard, South Brent, South Devon, TQ10 9AL.
Tel: (0364) 72770 for the loan of the review items and to Nevada Communications, 189 London Road, Portsmouth PO2 9AE. Tel: (0705) 662145 for the loan of the Yupiteru VT-125 used to carry out the tests.

What To Do With a Reel of Wire

Mike Richards gives some basic advice on how to build your own simple wire antennas.

Antenna wire element to the receiver

Rope or monofilament

Pulley

ne of the commonest questions raised by newcomers to short wave listening is what type of antenna should be used. The situation is not really helped by the mass of antenna books and advertising hype that. surrounds the selection of an appropriate antenna. Perhaps one of the great things about short wave antennas is that this is one of the few areas where the listener can freely experiment at very low cost. In this short feature I will attempt to straighten out a few common misconceptions and provide some ground rules to help you build your own

Active Antennas

Although I will be concentrating my efforts on simple wire systems, I ought to make mention of the active antenna. Many listeners become very confused about the merits of these antennas when compared with more conventional systems. The main reason for turning to an active antenna is a lack of space to erect a conventional antenna.

Whilst an active antenna can provide similar signal strengths to its larger cousins there can be a performance penalty in terms of overload from strong signals. This can cause all manner of spurious signals to appear on your receiver that can counteract any benefit from the good signal strength of the active unit. The basic principle of most active antennas centres around the matching of a very short antenna to the 50Ω impedance of your receiver.

This matching is usually performed by an electronic circuit hence the name active antenna. It is this electronic section that has the potential to generate the spurious signals. However, despite the potential problems, active antennas have an important role to play for many listeners. If you want some more information on active antennas, I can highly recommend the WRTH Equipment Buyers Guide, available from the SWM Book Service.

Basic Principles

When constructing simple wire antennas there are essentially two basic types - resonant and non-resonant. In order to understand the differences we first need to look at wavelength. This is very simply the distance between two consecutive crests of a radio wave and varies according to the frequency of the radio signal. Whilst you can't see or touch a radio wave, you can use the following simple formula to calculate its wavelength:

Wavelength (metres) = 300 x 106/frequency (Hz)

There's nothing like a few examples to illustrate the point, so here's the calculation for a couple of popular short wave bands.

For the 25MHz band

Wavelength = 300 x 106/25000000 = 12 metres

For the 7MHz band

Wavelength = 300 x 106/7000000 = 42.9 metres

Bearing in mind that a resonant antenna system generally needs to be at least a quarter of a wavelength long, it's not surprising that few listeners have room to erect these systems. The alternative for most is to use a simple non-

resonant antenna. Perhaps the most common of these is the random or long wire antenna.

Although more commonly known as the long wire, this is technically the wrong name, as a true long wire should be more than a wavelength long. The random wire is by far the easiest to erect as all you do is put as much wire as you can, as high as you can and as far away as possible from any sources of interference such as mains wiring, computers and TV antennas.

It's also very important to make sure you keep well away from any power lines. The wire should ideally run in a straight line but this is in no way essential and I know of many effective systems that bend themselves around the available space. For the simplest systems the feed to the receiver is nothing more than a continuation of the wire to the antenna socket. I recently set-up a simple, but effective, random wire in the loft of my bungalow following my recent house move.

The only problem with the simple downlead is the risk of interference as it enters the house and runs in close proximity to computers and TVs. One very effective way to overcome this problem is to use a magnetic long wire balun. This is a specialist unit that enables a random wire antenna to be fed by coaxial cable, thus taking advantage of its screening capabilities.

Resonant **Antennas**

Having learnt how to calculate the wavelength we can move on to learn how a resonant antenna system works. Perhaps the simplest way to do this is to

picture what happens when you pluck a quitar string! Yes! know this seems to have little to do with antennas but it does illustrate the principle.

When you pluck the string you will find that you can produce a single note, it doesn't matter how hard or soft vou hit the string, the

Bob weight note always stays the same. This note is in fact the resonant frequency of the string. You will also notice how even a very gentle touch of the string produces a marked vibration in the string. Another important point to note is that shortening the string produces a higher pitched note.

When dealing with antennas, the same effect is present but you can't see or feel it because we are dealing with radio waves. In these circumstances you can substitute your antenna wire for the guitar string and the shorter the wire the higher the resonant frequency. One of the great benefits of the resonant antenna is that, like the guitar string, it is particularly sensitive to signals at its resonant frequency. The disadvantage, of course, is that the only occurs at one frequency. You will therefore generally find



Pole, mast or even a tree

★Top Quality Motorised Systems and components ★ Aluminium High quality Dishes up to 1.8m

Below is a list of our Mail Order price offers to readers of SHORTWAVE magazine, please call us if you do not see what you want.

Horizon-Horizon 2" mount (up to 1.1m Dish)	£79.95
8/10/12" Actuator (Jaeger) super quality	£44.95
90cm Atuminium Offset dish + Potarmount	£74.99
110cm Aluminium Offset dish + Polarmount	£87.99
Precision 90cm P/Focus dish + Az/E1 mount	£59.95
QUATTROBANO 10.70 - 12.75 GHz LNB 0.8dB (11GHz) .	£159.95
Ultra Low Noise LNB (Cal-Amp 0.7dB max)	£79.00
Wide Band Ferrite Polariser (c120-WR75)	£18.95
Ferrite Feed/Polariser (Offset) High quality	£15.00

60cm Dish Pack (Black Mesh) 1.0dB LNB	£42.95
ALBA positioner (Digital Display)	£47.50
ALBA East/West driver (Simple and cheap)	£29.95
Nokia 1700 IRD (2GHz Tuner + Ferrite Pol.)	£195.00
Nokia 2202 MAC/Eurocrypt Receiver/Dec	.£399.00
Nokla 5152 Positioner (Matching 1700.2202)	£127.00
Echoshere 7700 IRD/Positioner (Top Quality)	£549.00
RTP Multiswitch (Sat IF + UHF) 4 output	£34.95
RTP Satseeker Installation Ald	£27.95

Ne always carry a large stock of 2nd hand receivers and dish packs at very low prices, ideal fo ATV enthusiasts. Discounts available for complete system purchases. All prices include VAT. Please add £7.50 p&p with your order, and allow 14 days delivery. Most items will reach you within 3 days. Cheque with order. Technical enquiries welcome.

DRS TRADING LTD Unit A Sprint Ind. Estate, Chertsey Road, Byfleet, Surrey KT14 7BD Tel/Fax: 0932 355527/355540

THE VINTAGE WIRELESS BOOK LISTING

NEW BOOKS

JANES MILITARY COMMUNICATIONS 1989. 10th Edition. A vast volume (862 pages). Large format wraps. Contains descriptions, photographs and basic technical details of the worlds military communications equipment. Brand new in carton. Published at £80. Special Offer £45 including postage U.K. Foreign postage extra.

RADAR DEVELOPMENT TO 1945. A remarkable work published for the I.E.E. edited by R. Burns. A hefty volume 12" x 8%". By former/present radar experts 528 pages. Progresses from the 1930's to 1945. Includes the various systems used by UK, Germany, Italy, Japan, USSR, USA and France. Compiled by professional historians containing many historical photographs, drawlings and technical information hitherto inaccessible. The most authorative early radar book to date. Originally £69. Our price £39.95 including U.K postage. Foreign postage extra.

EARLY WIRELESS. By Anthony Cowstable. This excellent book retraces the historical development of the wireless set. Many early sets illustrated. Much information for the wireless historian. 167 pages. Laminated boards. Brand New. £8.50. p+p £2.25.

WANTED FOR CASH. Pre 1975 Amateur Radio and Wireless and T.V. books, magazines. Also valve communication receivers and domestic sets, working or not. Government surplus items and obsolete test equipment and valves.



(Dept S) CHEVET SUPPLIES LTD. 157 Dickson Road, BLACKPOOL FY1 2EU
Tel: (0253) 751858. Fax: (0253) 302979. Telephone orders accepted.





THE NORTH'S PREMIER AVIATION STORE

- ☆ ALL types of Airband Radios Civil, Mil, HF ☆ ☆ Nav Charts ☆ Aerials ☆ Videos ☆ Books ☆ ☆ Display Models ☆ Telescopes/Binoculars ☆
 - For catalogue send 50p or 2 I.R.C. to Dept. SW5 192 Wilmslow Road., Heald Green, Cheadle, Cheshire SK8 3BH, - 3 miles from MAN Airport. Telephone: 061-499 9350 Fax: 061-499 9349

RUN BY ENTHUSIASTS, FOR ENTHUSIASTS

Open Monday to Saturday, 9:30 am to 5:30 pm Note: Closed Wednesdays



Previously Owned Computers

286 CPU (IBM compatible) Upgradeable 640Kb RAM • 30Mb Hard Drive 1.2 Mbyte 5.25 Floppy Drive • UK Keyboard • Colour Screen



Complete with:power leads, printer cable, 9-Pin Dot Matrix printer, FREE software package 'Office Manager' and First Time User manual.

386 PCs Laser Printers plus many more! Ring now for details **Gotechnic Ltd**

Tel: (44) 0932-770733 Fax: (44) 0932-788009

Many Radio Amateurs and SWLs are puzzled. Just what are all those strange signals you can hear but not identify on the Short Wave Bands? A few of them such as CW, RTTY, Packet and Amtor you'll know - but what about the many other signals?

HOKA ELECTRONICS HAVE THE ANSWER! There are some well-known CW/RTTY decoders with limited facilities and high prices, complete with expensive PROMS for upgrading etc., but then there is CODE3 from Hoka Electronics! It's up to you to make the choice - but it will be easy once you know more about Code3. Code3 works on any IBM-compatible computer with MS-DOS 2.0 or later and having at least 640K of RAM. The Code3 hardware includes a digital FSK Convertor unit with built-in 230V AC power supply and RS232 cable, ready to use. You'll also get the best software ever made to decode all kinds of data transmissions. Code3 is the most sophisticated decoder available and the best news of all is that it only costs £329!

- Morse Manual/Auto speed tollow. On screen WPM Indicator RTTY/Baudot/Murray/TA2/CCITT2 plus all bit inversions Sitor CCIR 625/476-4, ARQ, SBRS/CBRS FEC, NAVTEX etc AX25 packet with selective callsign monitoring, 300 Baud

- Facsimile, all RPM/IOC (up to 16 shades at 1024 x 768 pixels)
 Autospec Mks I and II with all known interleaves
 DUP-ARQ Artrac 125 Baud Simplex ARQ

- Twinplex 100 Baud F7BC Simplex ARQ
 ASCII CCITT 5, variable character lengths/parity
- ARQ6-90/98 200 Baud Simplex ARQ SI-ARQ/ARQ-S ARQ1000 simplex
- SWED-ARQ/ARQ-SWE CCIR 518 variant
- ARQ-E/ARQ1000 Ouplex ARQ-N - ARQ1000 Ouplex variant
- ARQ-E3 CCIR 519 variant
 POL-ARQ 100 baud Duplex ARQ
 TDM242/ARQ-M2/4-242 CCIR 242 with 1/2/4 channels
- TOM342/ARQ-M2/4 CCIR 342-2 with 1/2/4 channels
- FEC-A FEC100A/FEC101 FEC-S FEC1000 Simplex

- Sports Info. 300 Baud ASCII F7BC
 Hellscreiber Synch./Asynch.
 Sitor RAW (Normal Sitor but without synchronisation)
- ARQ6-70
 Baudot F7BBN
- SYNOP RTTY Decoder coming soon!

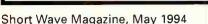
All the above modes are pre-set with the most commonly seen baudrate setting and number of channels which can be easily changed at will whilst decoding. Multichannel systems display ALL channels on screen at the same time. Split screen with one window continually displaying channel control signal status e.g. idle Alphas/Beta/RQs etc, along with all system parameter settings e.g. unshift on space, Shift on Space, multiple carriage returns inhibit, auto receiver drift compensation, printer on, system sub-mode. Any transmitted error correction information is used to minimise received errors. Baudot and Sitor both react correctly to third shift signals (e.g. Cryillic) to generate ungarbled text unlike some other decoders which get 'stuck' in figures mode!

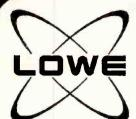
Six options are currently available extra to the above specification as follows: 1) Oscilloscope. Displays frequency against time. Split screen storage/real time. Great for tuning and analysis. £35. 2) Piccolo Mk 6. British multi-tone system that only we can decode with a PC! £65. 3) Ascii Storage – Save to disc any decoded ascii text for later processing. £35. 4) Coquelet – French multi-tone system, again only on offer from Hoka! £65. 5) 4 Special ARQ and FEC systems i.e.. TORG-10/11, ROU-FEC/RUM-FEC, HC-ARQ (ICRC) and HNG-FEC. £75. 6) Auto-classification – Why not let the PC tell YOU what the keying system is?! £65.

Please add £5 to the above prices for carriage by fully insured First Class Postal delivery (default method). Call or write for our comprehensive information leaflet - there is just not enough room here to tell you everything about Code3! Professional users - please ask about our new CODE30 DSP unit available now! (Piccolo down to -12dB S/N!!) Prices start from £1375.



Sole UK Retail Distributor, 36 Dallington Road, Eastbourne, East Sussex BN22 9EG. Tel/Fax: (0323) 507249 · Mobile: (0850) 545871





Lowe Electronics

AIRBAND & SCANNER SPECIALISTS

JUST A SMALL SELECTION OF OUR POPULAR SCANNERS. RECEIVERS AND ACCESSORIES -ALL THESE AND MORE IN EACH AND EVERY BRANCH



MVT7100 £389.00



£319.00



VT225 £269.00



SIGNAL R537S £79.95



WIN 108 £139.00



AR3000A £939.00

PASSPORT TO WORLD BAND RADIO 1994 ED. £12.95

WORLD RADIO AND TV HANDBOOK £18.95

UK SCANNING DIRECTORY £16.95



PR150 £235.00



THE ULTIMATE RECEIVER ? **WATKINS-JOHNSON** HF1000 £4995

Operationally the HF1000 has everything the dedicated listener is ever likely to need and is made easy to operate thanks to the use of DSP technology, an uncluttered control panel and large, easy to read displays. Full details are contained in a comprehensive datasheet and user review, which we'll be happy to provide on request.

Lowe Electronics Ltd

Chesterfield Road, Matlock Derbyshire, DE4 5LE Tel 0629 580800 Fax 0629 580020

Features:

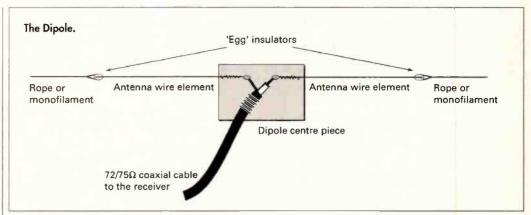
- * 5kHz to 30MHz in 1Hz steps
- * High dynamic range 110dB @ 300Hz bandwidth +30dBm 3rd order intercept typical
- * Digital filtering provides 58 IF bandwidths from 56Hz to 8.0kHz with exceptional shape factors
- * AM, FM, CW, USB, LSB, and ISB
- * Synchronous AM detection modes as standard
- * Fast, flexible scanning with 100 memory channels
- * Operator selectable RS232 or CSMA remote control
- * Internal switchable pre-amplifier and attenuator
- * Noise blanking and passband tuning
- * Tunable notch filter
- Fine tuning to 1Hz resolution

that resonant antennas are used for specialist reception needs.

So how do we build a resonant antenna? Well you can't just put up a wire of the appropriate length and expect it to work perfectly because we have to have a way of harnessing the signal captured by the antenna and passing it without loss to our receiver. In order to do this we have to connect what is known as a feeder. Let's therefore take a look at a practical system to see how it's done.

The Dipole

By far the most common type of resonant antenna is the half wave dipole, which is simply a length of wire cut to be a half wave long at the desired frequency. In a practical system the theoretical measurement for a half wavelength has to be reduced by 5% to compensate for the slower speed of a radio wave as it travels through the



wire. The connection to the receiver is made using 75Ω coaxial cable that connects to the mid-point of the antenna as shown in the diagram. An additional feature of the dipole is its ability to receive signals better from the side that from the ends. Although this may seem something of a mixed blessing, it can be very handy for minimising some types of interference.

Once you've built your simple dipole you can carry out a number of modifications to create a range of interesting effects. If you have a need to receive transmissions from a particular direction, you could try building a dipole where each leg is threequarters of a wavelength or more long with an angle of around 60° between the arms. This creates what is known as a V beam.

Practical Tips

Having decided to have a go and build your own antenna you need to make sure you select the best materials for the

job. As far as the antenna wire itself is goes the best choice is hard drawn copper wire. This gives a system that's both strong and inconspicuous.

When using this wire you will also need to ensure that the ends of the antenna are adequately insulated from the supporting ropes or wire. This type of wire and suitable 'egg-shell' insulators are readily available from most amateur radio suppliers. A second choice, and perhaps more manageable for the experimenter, is to use plastic coated multi-stranded cable. For my experiments I used a 100m reel of 16-strand 0.2mm cable that cost just £5.65 from Maplin. This is ideal for making 'invisible' antennas as it's very thin and light, but surprisingly strong. It's also available in a good range of colours

that can again help to camouflage the antenna. Because the wire is insulated you can usually get away without having to buy special insulators.

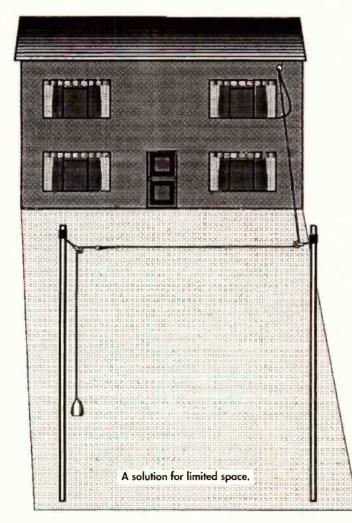
If you're using a tree to support your antenna I would recommend that you don't just tie the support rope directly to the tree. If you do you will probably find that your antenna will be damaged every time there are any high winds. What you need to do is provide some compensation for the inevitable movement of the tree. One of the simplest ways to do this is to pass the support rope through a pulley with a suitable weight at the bottom to maintain the tension. In this way you can ensure that the antenna tension stays about the same regardless of any movement in the tree.

Lightning Protection

If you're putting up an outside antenna it's also worth considering adding some lightening protection. This can be done either by fitting one of the many commercial systems, by making your own spark gap or just ensuring that the antenna lead is connected to a good earth when not being used. I know that the Editor remembers having a large 'knife' switch screwed to his bedroom window sill when he was a lad. This was used to earth the long wire antenna he used with his crystal sets. They are, I believe, still available.

I hope you've enjoyed reading this and it has started you thinking about trying your hand at antenna experimentation.

Good Luck!



Getting More of the Sky Fra

Despite the now almost natural presence of satellite dish antennas on most homes there is still a lot of misunderstanding and lack of knowledge when it comes to trying to receive anything other than 'SKY' programmes. Ben Nock answers one or two of the more usual questions and hopefully gives you the impetus to try and receive other signals.

Tuning in

Firstly, assuming one has the ubiquitous 600mm dish and 16-channel receiver, can one get anything else on this equipment? The answer is **yes**. The 'standard' installation uses what is termed an 'Off Set' focus dish with a fixed mount, i.e. it is fixed in both the direction it points East to West and the angle at which it looks up at the sky. The Off Set dish is in fact only a petal of a much larger dish, much like a flower's petal is only part of the whole flower. The LNB (Low Noise Block converter) is mounted at the focal point of the dish, usually below and clear of the signal path (Fig. 1a). The LNB collects the very, very high frequency radio waves from the satellite and converts them to a lower frequency which it feeds down the coaxial cable to the satellite receiver.

Dish types

The other most commonest form of dish is the 'Prime Focus' type. This is where the dish is a full bowl with the LNB mounted at the focus of the dish, i.e. the centre. But, as can be seen from Fig. 1b, the LNB and mounting struts do block a small amount of signal. The Prime Focus type of dish appears to have a bigger tilt backwards than the Off Set type. This is because the Off Set dish is, in fact, only the top half of the bigger dish.

Clarke Belt

To understand what is needed in receiving other satellites it must be understood that the satellites in the sky form an arc or band across the sky, ranging east to west through south. This band is termed the 'Clarke Belt', after Arthur C Clarke, who is credited with first thinking of the idea of fixed stationary satellites, that is, a satellite that appears to maintain the same position in the sky.

Moving the dish

Is it difficult to receive other satellites by moving the dish? Not really, but a few pointers are needed. Mounting a dish on a vertical pole and rotating it would not move the dish in the correct path. Fig. 2 shows, much exaggerated, that a dish mounted on a vertical pole and rotated would trace a path through the sky that would miss the satellites completely. To compensate, the dish has to be tilted back, or elevated, so that the sweep of the dish approaches that of the Clarke Belt. Even this, though, is not enough. Fig. 3 shows what the path of the dish looks like if the elevations are too high or too low. Added to this the path of an elevated dish still does not exactly match the Clarke Belt. To compensate for the differences a further adjustment in declination is required. These adjustments are provided in what is termed a Modified Polar Mount. Both the elevation and declination

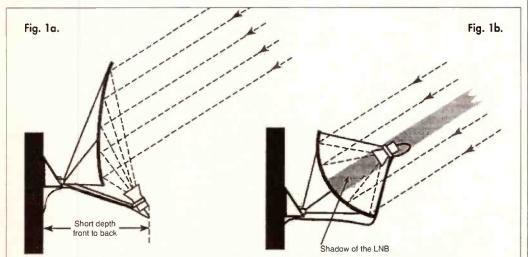
are dependent upon your location on the earth. The further north, the lower the elevation, the nearer the equator, the higher the elevation.

Using the Small Dish First

Assuming you want to experiment with your existing 600mm dish and fixed mount, more correctly termed an Az-El (Azimuth-elevation) mount, then one can simply slacken the bolts that hold it in the vertical and elevation planes (Not the bolts holding it to the wall!) so that the dish can move, albeit tightly, from left to right and up and down. If the dish is presently pointing to SKY then make some form of mark on the two moving surfaces so that you can return it after messing about - sorry, experimenting - with it.
A lot is made of the

A lot is made of the requirement of complicated equipment to align dishes correctly, and great fees are charged by installers. I have no equipment other than a compass and a good sense of direction and have experienced no difficulty whatsoever in getting a good picture from small and large dishes.

If we assume that the dish is pointing to SKY again, then by rotating the dish towards the right, that's going west, within a few degrees of movement you should see other pictures from one of the Eutelsat satellites. One of the many satellite magazines in the newsagents will list the many satellites and their channels. Pre-set the satellite receiver to one of the channels on a Eutelsat, say, and either move the TV so you can see it or have someone watching whilst you swing the dish. At some point you will get a picture. It may not be perfect because as you swing the dish east and west it has to nod up and down to follow the Clarke Belt. The main thing to remember is that the most southerly point is the one of highest elevation, it then falls off the further east or west you go. So going from SKY in an westerly direction the dish needs to tip back slightly until you are pointing directly south, then fall again.



m Your Dish

Geostationary satellite

Sweep of dish on vertical pole

Fig. 2.

So, having found another picture by moving west you can gently nod the dish back and forth until the best quality is obtained. With the dish loosened you can experiment by swinging the dish east and west. Using one of the charts in a satellite magazine you can look for other stations and languages to watch. If you want the comfort of playing whilst in your armchair then you will need a motorised dish with a modified polar mount, you can then swing the dish remotely and the mount will take care of the tracking for you.

Polar and **Declination Angles** for various latitudes throughout out the UK. Penzance 50°. London 51.5° Birmingham 52.5°, Manchester 53.5°, Newcastle Upon Tyne 55° Edinburgh 56°, Aberdeen 57°. Any other locations can be fairly well guessed at.

UK the following

table gives the

As can be seen from **Table 1**, the degrees are measured to rather accurate settings. In reality though, slight blemishes in the dish, the struts, etc., in the signal path, all mean that such accuracy is not really need, 55.12 can really be 55°.

Again it must be stressed that before any attempt to set these angles the base and vertical support should be horizontal and perpendicular respectively. This is the really important bit of the whole procedure. Any attempt to set the various angles with these two out of alignment is a waste of time.

Bigger Dishes

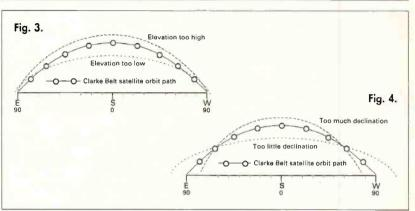
Setting up a free standing Prime Focus dish can be a wee bit more time consuming, but again does not require vast equipment outlays as some would suggest. The most important thing in this instance is that the base should be perfectly flat and horizontal and that the vertical mounting pole be just that, vertical in all planes. With those two surfaces correct the rest is easy. Fig. 5 shows the two important angles to be considered, the Polar Angle and the Declination Offset Angle. It must also be said that if you intend to buy and use a motorised dish, then a 1m or even bigger, 1.5 or 1.8m, is required to make it worthwhile.

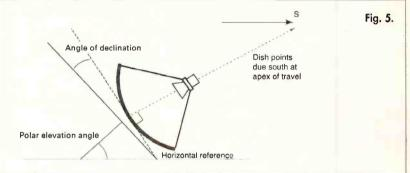
The Polar Angle is the axis around which the dish is rotated. The Declination Offset Angle compensates for the difference between the rotation and the path of the Clarke Belt. As stated before the various angles depend upon the user's position on the earth. Assuming somewhere in the

Alignment Method

Assuming the base is set as required then rotate the dish to point South. A magnetically corrected compass is a useful tool but a simple understanding of one's

Latitude	Polar Axis	Declination	
	Angle	Offset Angle	
50.0	50.65	6.66	
50.5	51.15	6.71	
51.0	51.65	6.75	
51.5	52.14	6.80	
52.0	52.64	6.84	
52.5	53.14	6.89	
53.0	53.63	6.93	
53.5	54.13	6.98	
54.0	54.63	7.02	
54.5	55.12	7.06	
55.0	55.62	7.10	
55.5	56.12	7.14	
56.0	56.61	7.19	
56.5	57.11	7.23	
57.0	57.60	7.27 Table 1	





geography is usually enough. If in doubt the local library should have an Ordnance Survey map for your area, you can use this for obtaining both south and the latitude of your location.

Having the latitude will give you the elevation angle, the dish should be pointed upwards by the required amount, a line vertically across the face of the dish is now pointing upwards towards the Polar axis. This is the axis around which the motor will pull or push the dish. The whole dish and rotator system is elevated to this new position.

There should now be an additional adjustment between the main rotator plate and the dish itself. This is used to set the Off Set Angle from the table, the dish should now be pointing slightly lower than it was.

A useful check is that there is a satellite, Intelsat 512, at 1°W. Tune your receiver to 11.016GHz H, nudge the dish a fraction west and look for TVN Norge. On anything less than a 1.5m dish it may be too weak to see, my 1.5m motorised dish and 0.8dB LNB gets a fair picture from it. From charts in the various mags move the dish to point to a satellite at

either end of the travel, east and west and check reception, the satellite looked for will depend upon your field of view, just how much of the east and west sky you can see from your location. Correctly aligned you should see your dish nodding up and down as you pan across the sky. Ensure that the coaxial feed cable does not rub or chaff on anything as the dish moves.

Experiment

Although the procedure for setting up a motorised dish is a little complicated there is nothing stopping one from simply experimenting with the smaller dish. Pictures from SKY and other satellites have even been received using a dustbin lid! Real rubbish TV! The nice thing about satellite antennas over those for either land based TV or amateur radio work is that they do not need to be high, so long as the antenna can 'see' the southern sky in a clear swing then several satellites could be received with ease. Go on, give it a try this summer, do some satellite TV DXing. Good hunting.

206835 Waters & Stanton Electronics

NRD-535 Short Wave Receiver Great £1349 Carriage £6




This receiver offers exceptional performance and is probably the ultimate sub-£2000 receiver. We like it a lot and have no hesitation in recommending it to the serious enthusiast. Features 100kHz - 30MHz. 200 memories, superb dynamic range, Variable Bandwidth 2.4 kHz - 500Hz, Notch Filter, RS-232 option, 1Hz step tuning, IF tuning, Noise Blanker, SSB CW AM FM, Squelch control, built-in 230V AC supply. Send for colour brochure.


VHF/UHF Scanning Frequency Guide

- * 26MHz 12GHz
- * Full Frequency Info.
- * Duplex Info
- * Masses of Data
- * 160 A4 pages!

£9.95 Carriage £2



Short Wave International Frequency Directory



Aerial Rotator

Suits 8 el 2m Yagi etc.

AR-300XL

VHF Rotator. £59.95!

"Best Value & Accurate!"

- * 500kHz 30MHz
- * SSB/CW/DATA/FAX
- * Military & Civil
- * Aviation & Marine * Call signs & times
- * Duplex and Channel Info.
- * Editorial & Review
- * Station details
- * 192 A4 pages!

Carriage £2

Datong FL-3 AF Filter



- * Auto Notch
- * LP & HP Filters
- * Bandwidth 100 1750Hz
- * 2 Watts Output
- * I2V Operation

Howes Audio Filter Kit £15.95 Case £13.95 extra



* CW 300Hz Bandwidth * SSB Low Pass filter Feed receiver audio into filter and hear the DX. Requires 12V DC

MFJ-956 Passive Preselector 150kHz - 30MHz £49.95 Carriage £2.50

This new item is designed to improve the front end of your receiver by greatly increasing its selectivity. Requires no power, just connect between aerial and receiver and adjust for maximum signal. You'll get less noise at night, rid yourself of image problems and hear a lot more! Matches all short wave receivers





DJ-X1D Scanner 200kHz - 1300MHz ALINCO AM - NFM - WFM

£349

"A real gem of a receiver -- fits easily into the pocket"

- * No gaps
- * 100 Memories
- * Battery Saver
- * Ni-cads & Charger
- * Fully programmable
- * Helical whip
- * LCD readout

Maplin £50 cash back. Pay £349 at any store between 1/3 and 30/4 and send recipt to us.





LED's Are Out!

No problem in daylight Lower battery consumption

1MHz - 2.8GHz

Handheld counter with new LCD readout that can sniff a handheld transceiver frequency up to 150ft away! Just switch on and read the frequency. 6 gate measurement periods, ultra accurate, ni-cad, charger and aerial included, display hold feature, ideal for scanner owners, service engineers etc.



LOWE HF-150 Receiver Short Wave 30kHz - 30MHz AM - SSB - CW



Inc. AC supply Great & Internal & Internal Battery Hod

Yupiteru With UK warranty cards

Plus the proper chargers!

MVT-7100

SSB-NFM-WFM-AM 530kHz - 1650MHz

12 Month Warranty

£389.95 Carriage £4.50

Factory direct supplies from Japan mean you get the latest model from us with our own service engineers to give you added reassurance. We introduced Yupiteru to the UK as the first appointed distributor. Nothing much has changed apart from our



A Latest Versions **MVT-7000**

> NFM-WFM-AM 100kHz - 1300MHz 12 Month Warranty

£329.95 Carriage £4.50

A great value receiver that covers the entire spectrum of HF, VHF and UHF. Its reliability and sensitivity are outstanding and at this special offer price you have an absolute bargain!

Ramsey Kits - USA

SA-7 RF Pre-Amp

100kHz - 1.3GHz Superb low noise performance with up to 20dB of gain. Ideal for perking up those older scanners and short wave receivers. Uses 2 design for ultra stability. Includes 12 page educational manual



AA-7 Active Aerial \$29.95

1.6MHz - 400MHz Carriage £2
A set-top active aerial kit that features dual

amplifiers to meet the differing needs of HF & V/UHF. You get a low noise MOSFET and a low noise MOSFET and a microwave bipolar device. Includes rf gain control, selector switch, and telescopic antenna. Needs 9V battery. Matching case CAA £14.95

AT-1000 **SWL ATU** £89.95 Carriage £4.50



MFJ-16010

Random Wire Tuner
An amazing little atu that
matches any length of wire,
perfectly to your receiver or
transceiver. 1.8 - 30MHz.
Peter Waters, G3OJV regularly uses one /P running QRP or 100 Watts!



MFJ-959B £109.95 Carr. £4.50 **HF Receiver Pre-selector**



Two for the price of one! You get a pre-selector to hot up your receiver plus an atu! Covers 1.6 - 30MHz. Requires 9 - 15V DC

Wideband Scanning Aerials

D-505.....£99.95
September 199.95 HX-7000 £20.95 HX-9000 £32.95 D-505 Mobile whip 1MHz - 1300MHz inc cigar lead junction box. whip 47cm BNC ZHW-000 100 - 950MHz

UK's Centre For Listeners

Annual Open Day

Sunday 22nd May, 10am - 5pm Hockley



* Free Food * Free Drink * Discounts * Bargains * End of Lines * Bring & Buy * 3 Floors Open!



MFJ Short Wave Regenerative ReceiverKit



AM/SSB/CW/RTTY Super Sensitive

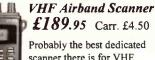
As reviewed in QST. Amazing value and sensitivity. Just 10ft of wire will bring in the DX and you can build it yourself. £71.95 Carr. £4.50

Ramsey AR-1 Airband Receiver Kit £29.95 Carr. £2


As reviewed in Maplin Magazine. You get everything you need to

build this receiver. Features squelch and loudspeaker output plus AGC and superhet circuit. All you need to add is a PP3 battery. Covers 108 - 136MHz AM

Yupiteru VT-125



scanner there is for VHF airband monitoring. Covers 108-142MHz AM with 30 memories and steps of 25, 50, 100, kHz. Ultra sensitive, we thoroughly recommend this



Sangean ATS-803A Short Wave Receiver

150kHz - 30MHz SSB, CW, AM. Runs from 6 x AA cells and gives digital frequency display to 1kHz. 10 memories, built-in clock and alarm make this ideal for those touch with the world



£128.95

24 Hour Clock New!

£24.95 Carr. £2.00 This new clock from MFJ gives you a true 24-hour readout with sweep second hand. Powered from an internal AA cell (not supplied) and measuring 26cm, it will grace the wall of any radio shack. Order: MFJ-105B

W9GR Digital Audio Filter



299.95

Reduces: * Static * Power Line Noise * Ignition Pulses * TV Time Base* Computer Hash The top seller in USA. Need we say more! There's a full review in our catalogue

MFJ-8400 2m Rx Kit £79.95 (£4.50)

Build this 2m FM monitor kit with dual IF's and built-in speaker. Also squelch control, slow motion vernier dial, Packet audio output and SO-239 socket. Runs off PP3 or ext. 12V





Sangean Ant-60 £14.95 Carr. £2

7 metre long extendable short wave antenna. Rolls up into "tape measure" case. Comes with 3.5mm jack and telescopic whip clip for portables without antenna sockets. Ideal for scanners.

Radio Communications
Catalogue

FREE!

Free! 1994 New Catalogue WATERS & STANTON

- * 64 Pages
- * Hundreds of Items
- * Photos & Ideas
- * Discount Vouchers
- * Fully Indexed
- * Technical Gen
- * New Products

Just send two first-class stamps

SONY ICF-SW55 £279



This top range portable gives you a complete station in a single package. On-board computer lets you store frequency and station name. You direct dial your frequency for high quality SSB or AM reception. Includes mains AC supply etc.

AOR <u>ABF-125</u>

Airband Receiver Filter

Dramatically cleans up spurious responses in any scanning receiver when operated between 118 - 137MHz

£24.50

Magnetic Longwire Balun



MLB £39.95 Carr. £2 100kHz - 30MHz, lets you feed your long wire receiving antenna with coax cable. Reduces noise and improves matching automatically.

Yaesu FRG-100 Receiver



On demonstration. Call in and hear it on a decent aerial. Let us give you a good PX on your old receiver or a cash deal. Phone today.

Tune in to Packet P-IBM Kit

£59.95! Carr. £2.00

Hand-held or Base Station Free Software! **...**



This Ramsey kit can be put together in an evening. Self powered from IBM computer RS-232 port. Just connect to scanner or transceiver audio output and watch the data appear on the screen. Also can be used to transmit Packet.

SAB-11 Airband Monitor

Special £14.95
Offer Carr. £2

Gives complete coverage of the VHF airband plus FM & AM broadcast bands. Powered from 4 x AA cells. This really is great value! Hurry as stocks limited.



Shop and Mail Order: 22 Main Road, Hockley, Essex. SS5 4QS. Tel: (0702) 206835/204965 FAX: 205843

Branch Shop: 12, North Street, Hornchurch, Essex. Tel: (07084) 44765 MAIL ORDER To Hockley - 24 Hour Answerphone and Fax. Open 6 Days 9am - 5.30pm

ACCESS

MOMENTUM COMMUNICATIONS



PHONE EASYREADER HOT-LINE FOR SPECIAL STARTER PACK DETAILS

70384 896879



The MCL 1100 Easyreader Data Decoder will automatically make sense of some of the strange noises that you can hear on your H.F. Radio Receiver enabling you to

make FULL use of your equipment. The MCL-1100 processes data transmissions without the need of a separate computer and displays a full screen of text on your video monitor.

Why make-do with one or two lines of information as offered by other manufacturers. And it's designed and manufactured in the U.K.

STANDARD FEATURES:

- SMARTLOCK system for easy tuning.
- Full screen of readable text with on-screen tuning indication.
- Automatic decoding of RTTY, CW, FEC (NAVTEX) and ARO
- Auto or manual selection of transmission speeds.
- Extremely rapid lock onto signal.
- Connection for a parallel type printer.
- Made in the U.K.

EASYREADER STILL ONLY £255.00 inc. VAT + Postage



Authorised Dealers Martin Lynch Lowe Electronics ARC



6 & 7 Clarkson Place, Dudley Road, Lye, West Midlands DY9 8EL

CD RECORDING OF MODULATION TYPES

71 emissions • 2½ hours • £ 43 or DM 100




This unequalled product is based on 25 years of experience in the radio monitoring and publishing field. Two standard audio compact discs include 71 different recordings with superior digital quality. These CDs allow rapid access to the typical sound of all conventional and exotic radio communication systems found nowadays on HF. Connect your audio CD player to state-of-the-art decoding hard- and software and practice tuning these professional teleprinter and radio paging systems for easy analysis and display. Synchronization is perfect as a result of digital recording techniques that prevent any play-back speed deviations. Registered airmail within Europe included! Major credit cards accepted - please fax or mail your order to ⊚

Klingenfuss Publications Hagenloher Str. 14 D-72070 Tuebingen Germany

Phone 01049 7071 62830 Fax 01049 7071 600849

NEW! TU3 Antenna Tuner



- ★ Ideal for receivers with a long wire Antenna on the H.F. bands, 1-30MHz.
- ★ Versatile! The touch of a switch gives any one of 3 different arrangements.
- ★ Quality case black with printed aluminium front & back facias. Measuring only 170-140-50mm.
- * Kit complete with ALL components and hardware including pre-punched case and panels.

Price £44 Plus £4.00 P & P

Ready made £54 Plus £4.00 P & P

Send SAE for Brochure or call Alan, G4DVW on 0602 382509

LAKE ELECTRONICS



7 MIDDLETON CLOSE, NUTHALL, NOTTINGHAM NG16 1BX



(Callers by appointment only)

Test Card C Generator

There is seemingly a great interest currently in the 'good old days' of 405-line, black and white TV and the chance to reproduce a 'real' vintage test card picture on your own equipment must be sheer bliss. Roger Bunney tried one out and was suitably impressed.

his Test Card C Generator from HS **Publications** produces not just any old Test Card C, but a digitally generated version, including the BBC identification. In fact it displays an identical version to that transmitted in 1948. The handout from HS suggests that the generator is an excellent service tool for checking linearity, convergence and grey scale alignment in modern televisions particularly now, with the complete lack of test cards transmitted on-air.

Intrigued

I was intrigued with this unit, having myself serviced TVs with a rental firm in the early 60s using Test Card C (off air!). Garry Smith kindly sent down a loan generator for this review and the results were impressive - if not a little sentimental!


It's a small unit, the black abs case measuring just 95(d) x 157(w) x 55mm (h) excluding the 3mm thick feet and weighs in at 270 grams. There are no controls, merely BNC video output and power supply input sockets. Power is provided from the supplied

240V a.c. mains to 9V d.c. regulated p.s.u., a 13A socket mounting type. Plug in the p.s.u., power up the generator and out comes the composite baseband video signal. The video output should be connected into the video input of a VCR or a TV receiver via the Scart or phono video in if available. There should then appear on your screen, once the TV/monitor is correctly tuned/adjusted, a pristine BBC Test Card C.

Digitally Generated

The test card is digitally generated from an onboard EPROM at 625 lines, not 405 lines as was the original card in the 1940s. The frequency response gratings on the generated card relate to 1.5; 2.25; 3; 3.75 and 4.5MHz. The photograph shows the test card using a Maplin video to u.h.f. modulator with the TV tuned to ch.36, the height is reduced showing the castellations around the border.

The HS Test Card Generator also includes a Teletext information page (100) with more details of this unit should a Teletext receiver be used to display



the generator output -Teletext was not around in 1948!

Impressive

Results were impressive and if you are into testcard viewing then act now. The BBC have only allowed a certain number of these generators, with their copyright Test Card C to be manufactured! The cost of the unit is £185, including UK postage, from HS Publications, 7 Epping Close, Mackworth Estate, Derby DE3 4FS. Tel: (0332) 513399.

ICF-SW100E W

It will slip into a pocket and yet bring you the world. It is the latest short wave receiver from Sony - the tiny ICF-SW100. Peter Shore has been taking a look at the newest set on the world band market, released in Britain just a few weeks ago.

inspiration, for once the lid is

open, it looks like a portable

f you thought that Sony were content to let the ICF-SW1 carry on as the world's smallest digital short wave receiver as it approached its seventh birthday, then you were wrong. This Spring saw the release of its successor, the ICF-SW100, so-called because, say Sony's marketing people, it is one hundred times better than the SW1. Without a revolutionary change in technology, it is unlikely that it could be a hundred times more sophisticated, but the new set does have more to offer.

Small!

The new receiver is small, little bigger than an audio cassette box. The whole unit is protected by a carrying case that is fixed on to the set rather like the case for a 35mm camera with a screw holding it in place. Undo the Velcro fastening, lift up the cover, and the radio is revealed: almost. In fact all you can see at this stage is the Sony logo, the set's name and a curious semicircular recess in the case.

Press a minuscule button on the front side of the set, and up flips the lid giving access to the control pad. It seems that the designers have taken the ever computer. On the now upright lid is the backlit liquid crystal display with a loudspeaker grill alongside. A digital clock 'ticks' away on the screen, while on the main body of the set are all the control buttons, including the number keypad and waveband selector.

A thin 11-section, 660mm

A thin 11-section, 660mm long whip antenna has been cleverly hidden away in the back of the set. It pulls out

easily and can be aligned in any orientation.

The SW100 has the f.m. band (with stereo through headphones as is the convention with most digital portable short wave receivers these days), long wave, medium wave and short wave and all the frequencies in between as all models sold in

Europe, with the exception of Italy, have continuous coverage from 150kHz to 30MHz.

increments up or down the band. Select single sideband on the set (s.s.b. is switchable between upper or lower sidebands) and the buttons switch to allow 1kHz step tuning on the outer two and 100Hz on the inner two.

You can also scan

You can also scan automatically up and down the bands: hold one of the outer buttons for a second and it will start to scan up or down in frequency, stopping on each signal for about three seconds.



Display

Switch on the receiver and the wave band is displayed on the l.c.d., together with the frequency. Then it is possible to tune manually using four buttons to the right of the keypad. On short wave the outer buttons change the frequencies in 5kHz steps while the inner two offer 1kHz

In addition you can go select a particular broadcast band by holding the AM BAND button down and pressing one of the tuning keys. A frequency at the lower end of each broadcast band is then tuned and the metre band is shown in the display.

As well as single sideband, the SW100 has synchronous detection, a feature that up until now has only been found on much larger portable sets. Synchronous detection is useful when listening to short wave broadcasts and there is



orldband Receiv

distortion and fading as the two sidebands carrying the programme's audio, fade at slightly different times. Select the detector and the set picks up just one of the two sidebands and you can choose which of the two gives best audio quality.

Memories

In common with all modern digital sets, there is a memory facility. Whereas the older SW1 had just ten memories, the SW100 has 50. Some have been programmed in the Sony factory with the main frequencies of the BBC World Service, Voice of America and Radio Japan. In all, 30 channels have been input. The memories have been put into ten separate pages of five frequencies each.

To call up a particular page, you simply press the PAGE FEED button and the page number is shown on the screen. The number of memories that have been stored in that page are also shown. To select, say, Radio Japan on page 8, press the page button until '8' shows. Alongside are the numbers 1 to 5 and by pressing the appropriate number on the keypad you can call up that individual memory. The display shows the station name at the same time, in this case 'R JAPAN'.

If you wish to store your own frequencies, simply find a vacant memory in a page, and a couple of key pushes later the frequency is stored, together with the reception mode: USB, LSB or SYNCH U or L. You can also assign an alphanumeric label to a memory which will be displayed every time you recall it.



The bottom of the ICF-SW100 carries a variety of information including a world time zone map. The telescopic antenna is shown in its intermediate position.

Universal Clock

The in-built clock can be set to UTC (GMT), and has key cities around the world already stored, from Bangkok to Anchorage. This means that wherever you travel to with the set, you can find out what time it is locally and with the difference from UTC always shown you need never miss a favourite programme. If you cannot find the particular place you are in, it is a simple job to reset the clock to your destination, with the city or country name displayed on the screen.

If a country is on daylight saving time, do not worry. Press the button labelled DST and the local time changes by an hour, and a sun and clock symbol appears on the display to remind you.

Naturally the clock serves as an alarm to switch the set on in the morning.

Flexible

miniature receiver like? It has not yet been put through its

paces on a test bench, but I have had the chance to play with it for a few days. It is easy to get the hang of operating it as it works much like any other digital receiver. Short wave reception seems to be fine with all the major broadcasters easily received and the synchronous detector works well. The addition of this facility, combined with switchable single sideband means that this new set is suitable not just for the broadcast listener but for

amateur reception too

Clearly, however, this radio is aimed at the regular traveller who wants to slip a pocketsized set into his or her luggage and be able to pick up news from home anywhere in the world. The batteries are claimed to last about 18 hours, provided they are alkaline. With stereo f.m. through the tiny headphones supplied with the set, the SW100 is probably the most flexible radio on the market in such a small package. In fact it is the smallest digital set available at the moment.

All this technology does not come cheap, though, as it will retail here in Britain at about £199. This probably represents good value, though, if you do travel a great deal and value your baggage allowance, for it weighs in at just 220g. One hundred times better than the SW1? Maybe not, but it certainly does give you more for your money!

SPECIFICATIONS

Frequency Range:

150kHz to 30MHz 76.0 to 108.0MHz AM: FM:

AM:

55.845MHz and 455kHz

FM:

10.7MHz

Connectors:

IF:

Stereo headphones (3.5 mm jack) (supplied) Line out (stereo 3.5 mm jack) External 3V d.c. power supply External antenna

(Sony compact antenna supplied)

Two AA size cells 3V d.c. from external adaptor (not supplied)

110 x 24 x 73 mm

Size:

Power:

220g including batteries

So what is this new

Weight:

AOR AR 8000 New! Fantastic! Amazing! 50% off! Buy 2 get 1 Free!!!!

It's so new, nobody knows what it looks like, what it costs, what it does, or when it will be

available! If AOR delivery on a new product is as fast as it usually is, then send me an open cheque dated for 1997! Even AOR UK don't know when it will arrive! Phone me today and I might be able to tell you more. Don't, however, hold your breath for a realistic delivery date.

He's gone mad again, ED.



MVT 7100 The worlds most favourite scanner is One Year Old today. Whilst the others are still catching up, send me a cheque for £49.00 and pay the balance over twelve months - interest free. Of course, if you'd rather wait until

AR 1500EX I remember when you had to wait almost six months to get your hands on this one - no more, they're in stock and excellent value.

AR 3000A it's too good to call a scanner, an all mode, 100kHz through to 2036MHz receiver with computer control for just £949.00? How much? What about £949 with £100 worth of MARTIN LYNCH GIFT VOUCHERS absolutely FREE!!

VT125 The no nonsense, simple to use Air Band handie. It only retails at £189.00 and it comes complete Give yourself a birthday present. Order one today and I'll pay the delivery charge. (U.K. only mind).

VT225 The same as its little brother, but this ones matured to enable you to listen to Military AIR Traffic as well a civil. Just a touch more green backs and I'm still throwing in FREE CARRIAGE and the very latest AIR BAND FREQUENCY GUIDE. Deposit your £269.00 with me today

Other "scanners" stocked: AR2000, ICR7100, PRO 2006, ICR1E, ICR9000 plus a massive selection of used examples. Send for your FREE LIST!

NEW Drake SW-8E

If you press your nose hard enough against my shop window, you'll spot it on the left. Unlike other well known manufactures, this NEW receiver from Drake was appounced last month and it's available this month! Just shows what you can do when you put your mind to it, (or keep your mouth shut until it actually exists! Anyway, back to the radio. It's built in the same factory as it's big cousin, the famous Drake R8E, covers around 150kHz to 30MHz and has AirBand and the FM music band. Including AM synchronous, full portable use, (employs internal batteries and telescopic whip), it's a great second receiver, or an ideal first time buy. Thinking of a Grundig Satelit 999000 mk877 perhaps a Sony SW33&1/3D? Look at the new Drake SW8E first. Then buy it. £599.00 buys one, with no cuddly toys or the odd £10 or £20 guid off.

AOR 3030 Out of the massive quantity ordered, I've so far had twelve. That leaves the same amount plus a few more still waiting it's very good. I actually had one to pla with November last year, and from what I remember, it was very good. If the men at AOR have worked overtime this month, I may have just a few more to play with...

FRG100 Now the new AM filters are installed, this one's taken off like a rocket! It's simple to use and makes the ideal step up the ladder to serious short wave listening and it's still only £499.00 from Mr Lynch.

Drake R8E My mark up on this one has been slashed to the bone, but because Mike Dev. is a nice bloke and the receiver is even nicer. I still rate this one at the top of the list. I've said this all before, but for those of you that are too mean to buy SWM every month, here goes.

ALL THE FILTERS ARE FITTED AS STANDARD. COMPUTER CONTROL IS EASY WITH THIS ONE. IT'S STILL ONLY £995.00. I WONT CHUCK IN CHEAP NASTY HEADPHONES or FREE DELIVERY but I will give you the expert service and attention this masterpiece deserves. I may just have the odd EX-Demo at lower prices too

HF 150 MAJOR PROBLEM REVEALED!!

SHOCK!! There is one major problem with the Lowe HF-150. I don't make it! Mr Wilson and his chums at Lowe Production do. I've asked him to let me in on the action and he said something to do with going to the bathroom. I didn't understand it either so I'm left to tell you this is still the very best £389 you could ever spend on a receiver. In fact it's the best £389 you could probably spend on anything, ever. If you want to get into ShortWave listening and would still rather afford to eat the occasional hot meal over the next six months, then buy one. Yes, I'm still offering it on £89.00 down and the rest over twelve months, INTEREST FREE.

HF 225 & HF 225 Europa The latter named after a rather tatty little sports car in the seventies, these two machines still set the standard in ShortWave receivers. With more flexibility than that of the HF150, the performance is still unmatched in the all important "Price per Pound" stakes. £479 & £699 respectively. Both available on FREE

R 5000 Like it or not, the R5000 is the oldest amongst the receivers but it still rates No. 2 in the best receiver sales group. It's well made, very reliable and holds its value. A brilliant receiver from a class leading company. It's still under a grand and I'll make it even easier to pay. this month only - How about EIGHTEEN PAYMENTS OF ONLY £44.44, with a deposit of just £199.00? Good eh?

Don't forget the hugemongous range of USED receivers available. From Drakes to Yaesu to Lowe to Kenwood, they start at a mere £249 and are available on my super low rate finance purchase plans. Phone for your FREE LIST!

NOISE REDUCTION FILTERS Not just one make, but the lot, on demo in one shop. No biased opinions - you choose for yourself. They ain't cheep, but technology never is. Yes they do work and after playing with all of them side by side, we all agree if you're using a receiver without one, then your brain is getting unnecessarily fried for no reason. Reduce the listeners noise fatigue instantly! Fit a DSP!! ÄEA PŘ-900 £549.95. AEA PK-232MBX £385.00. AEA PK-88 £169.95. Tiny 2 TŇC £139.00. KAM PHONE!!. KPC-3 £139.00. MFJ 1278 £339.95. Momentum MCL 1200 £229.00. ERA Microreader £189.00

MARTIN LYNCH **G4HKS**

THE AMATEUR RADIO EXCHANGE CENTRE

81-566 1120

...Wouldn't You Rather Buy From Martin Lynch! 140-142 NORTHFIELD AV



RECEIVER & SCANNER ACCESSORIES

The "Eavesdropper" From The USA The ultimate in SHORT WAVE LISTENER ANTENNAS

Direct from the USA, the EAVESDROPPER is a fully developed multiband receiving antenna for the dedicated listener. Including 100ft of 72 ohm transmission line*50ft of 450-pound test nylon support rope*Automatic bandswitching by trap circuits*All connections soldered & enclosed in ultrasonically sealed, weather resistant trap covers*Heavy 14SWG hard drawn stranded wire*Zap Trapper Lightning Arrestor*Only 42ft long*Full 12 month warranty & built like no other wire antenna you've ever seen! £39.95

The U.K. SCANNING DIRECTORY

Compiled by Interproducts and now in it's 3rd edition, this is the definitive "bible" for the intrepid scanner enthusiast. Thousands of frequencies listed between 25 to 1213MHz, order one today, before it's taken off sale again!

£16.95

Outdoor Scanning Antennas

Scanmaster Base (500kHz-1500MHz)

New high quality wide band scanning antenna.

339.95

Scanmaster Mobile (25 - 1000MHz)

High quality wideband mag-mount mobile.

£29.95

Scanmaster Discone (25 - 1300MHz)

Complete with stainless steel 'N' type connector, mounting pole. clamps, 8-ele with vertical whip.

£49.00

Scanmaster Double Discone

100 - 1300MHz giving outstanding performance. Nearly 2.5dB gain over standard discone!

£59.95

STOP PRESS

Introductory price of only £39.95

FRG-100 "SPRITE" SOFTWARE PROGRAMME

Specially designed for the new Yaesu FRG-100, the "Sprite" software allows full control of the receiver in a windows environment. Just look at these features:

- Sprite is a genuine windows programme Microsoft's Multiple Document Interface and Common User Access, for ease of use and a standard "look & feel"
- On line context sensitive help
- Unlimited number of disk based memory channels Upto 10 can be viewed on screen at once
- Front Panel Window. A simple to use window provides you with the ease of "keypad frequency entry" from your mouse

- Systems requirement: 386PC running at 25MHz or above

 4MB memory *Microsoft Mouse At least 2 R\$232 ports

 1MB free disk space

 Microsoft Windows V3.1 or higher

- **Printer optional**
- Yaesu FRG 100 with suitable RS232 interface

MyDEL TPA Tunable PreAmp

Housed in one neat unit, the MyDEL TPA is the latest innovation from the USA. Ever wished you could increase the input signal just a little bit when the going gets tough? MyDEL thought so, and for the first time, the TPA offers an effective ATU for short random wires together with a preamp, and as an alternative a telescopic whip for the occasional indoor short wave listening. Powered by one 9V PP3 type battery, it could be the answer to your tuner problems! Ideal for listeners who only have limited space for antenna systems.

£69.95 incl. VAT. (9V battery not supplied)

MyDEL ATU-1

A more conventional approach to resonating that length of wire or centre fed dipole for an antenna system is the NEW MyDEL ATU-1. Built in the U.K. to our own specification the ATU-1 is housed in a strong metal case and employs two good quality tuning capacitors with a tapped coil in the standard "Pi configuration. Almost identical to a similar Japanese model costing nearly 40% more, isn't it time you

£59.95 incl.VAT and patch lead to your

Attention all Yupiteru MVT7100 & 7000 owners! The new MyDEL SCAN-2513

Wide band scanner antenna

Ideal as a direct replacement to the telescopic antenna offered with the Yupiteru models, the NEW MyDEL SCAN-2513 flexi antenna covers 25 - 1300MHz. Its a far more convenient than the standard unit and a lot safer! Will suit

£19.95 incl. VAT, plus £2.00 p&p.

Datong FL3 The best selling audio filter available today, ideal for the HF-150/225 £142.25

Datong AD270/AD370

The very best in outdoor and indoor active antennas. Supplied with mains PSU, the overall length is only 2 metres and covers the entire 200kHz-30MHz band.

AD370 outdoor AD270 indoor

£79.95 259.95

UNIVERSAL RANGE OF DECODERS

M-400

August Short Wave Magazi Wave Magazine, the NEW



UNIVERSAL M-400 decoder is a must for those who want a serious RTTY, SITOR, FEC, WEATHER FAX plus much more CODE CONVERTOR at a le price. Available from stock.

£399.95 Incl. VAT PSU extra at £19.95.

M-900

Similar in features to the M-400, the M-900 has a powerful FAX-to-



built in, enabling weather and other 'picture' transmissions to be viewed by a simple video

monitor, before dumping to printer. £529.95 incl. VAT PSU extra At £19.95

M-1200 Got a PC and want a powerful decoder



of the system? The UNIVERSAL M-1000 is a complete CODE CONVERTOR on a single card, ready to slot into an IBM compatible PC. Full colour on screen graphics are at your disposal. This one IS fully recommended - our Chief Engineer uses one!

£399.95 Incl. VAT

good

all mode code convertors.



Mainly used by commercial organisations throughout the world, UNIVERSAL have managed to engineer the package at a price within reach of the true hobbyist. A true colour VGA output is given to enhance the incredible definition obtainable in all modes by this advanced piece of hardware. It's easier to use than you think - a few hours will soon bring decoded data to your own screen from around the world. Open your eyes to a new world just waiting for you to explore. Put your NRD535 or R5000 or Drake R8E to real use todayl

&1299.95 incl. VAT.
A 10" VGA HIGH RES COLOUR Monitor is available for only £179.95 incl. VAT

NEW IMPROVED OPERATING FIRMWARE AND MORE MODES

STOP PRESS

For those-of you who are mourning the demise of LOWE SHOPS in the London area. worry no more! From the first of May, I've agreed to stock as much of their range as

my vault will stand. Heres just a small listing of whats cur	rendy available:
WireMatch antenna system	£89
HF-150	£389
HF-225	£479
HF-225 Europa	£699
HF-235 Professional RX	£1116
PR-150 a must for the HF150	£235

Plus the Watkins Johnson HF1000 receiver, (Part Exchange on your house, wife & kids, all gladly taken), all their DSP Audio Filters and lots more. Support your very best BRITISH RECEIVER MANUFACTURER, buy a LOWE RECEIVER or accessory from your favourite MARTIN LYNCH STORE today!

VENUE, EALING, LONDON W13 9SB











Momentum MCL-1100 EasyReader _____

With many newcomers nervous of PCs, this stand-alone decoding package from Momentum will please many. Mike Richards has been trying it out.

Ithough
Momentum Ltd are
comparatively new
to the short wave
decoding market
they have settled into a vital
area of the market. From
experience through my
'Decode' column it's clear that
there is a constant flow of new
people into this fascinating
hobby.

Although these newcomers have bags of enthusiasm, they often have no special technical or computer skills. As a result, they are looking for a system that's both easy to set-up and operate. Momentum have tackled this problem by including their MCL-1100 EasyReader decoder in a starter pack that contains all you need except the receiver. As the MCL1100 features fully automatic reception of most of the more popular utility modes it should prove a great success.

As you can see from the photograph, the EasyReader decoder itself comprises a compact desk-top cabinet with a key pad to control the decoding functions. In addition to the decoder itself, the starter pack includes a 9in green screen monitor, a.c. mains power pack and a lead pack to interconnect these items.

To help you get started there was also an eight page, A4 user manual. Although this was just a photocopied and stapled manual, it contained sufficient information to get started. I believe this is an area where the package could be improved, especially as the main users will be new to the hobby. It would be great to see

more use of illustrations with some tutorial material as well. The only problem being that this would increase the price of the system, which would directly affect the newcomers choice of decoder.

For those that want more information, a full technical manual can be supplied for an additional £6.99. This provides a much more detailed description of all the features and includes a full circuit diagram and components list.

Connections

Connecting-up the EasyReader proved to be extremely simple. All you had to do was:

- 1. Connect the video lead between the decoder and the monitor.
- 2. Connect the audio lead between the decoder and the receiver's audio output.
- 3. Plug the power supply into the decoder.
- 4. Connect the power unit and monitor to the mains supply.

With those four simple steps complete, all you have to do is tune around and find your first utility station. Even this stage is helped by the inclusion of a short frequency list with the instructions. To help you remember the key-pad combinations they were printed on the top panel of the decoder. The only snag being the omission of ARQ/FEC modes. Maybe this will be changed on later models.

If you buy the EasyReader as

a stand-alone decoder you will need to supply your own power unit and video monitor. However, the requirements were easily met as the video output was a standard 1V composite signal with a 50Ω source. If you want to use a TV for the display Momentum can supply an optional u.h.f. modulator. You can also set the video drive to give an 80- or 40line display. The 40-line display is particularly useful when using a TV as the definition is not usually good enough for 80-lines. Power requirements were also easy to match, needing just 9-13V d.c. at around 600mA.

Although this completes the basic requirements for a decoding system many listeners like to be able to printout some of the received messages. The EasyReader supports this with the provision of a standard IBM parallel printer port, using a 25-way D connector. You can also have an optional serial port that can be used to send the decoded text to a serial printer or a computer for storage and further processing.

On the Air

With all the connections complete and a little familiarisation with the manual, I was ready to start decoding. For the review, I connected the EasyReader to the line output of my Lowe HF-150 receiver. One of the great advantages of being able to use the line-out as opposed to the speaker jack is that it in no way effects the

operation of the receiver. If you use the speaker jack you end up having to use an external speaker. In fact, the Easy Reader was very flexible in terms of input signal range as it could handle signals between 200mV and 10V peak-to-peak. This equates to around 70mV to 3.5V r.m.s.

When first switched-on and, after choosing 40- or 80-line display, you are presented with the main menu that facilitates selection of the desired receive mode. The selection is made by using the keypad to enter a two-digit code corresponding to the required mode. The screen then clears to show a status bar at the top displaying all the important information.

Perhaps one of the most important elements is the tuning indicator as accurate tuning is absolutely essential for error free decoding. The EasyReader's tuning indicator comprised a vertical arrow that moved between two vertical bars as the receiver was tuned across the signal. Although very simple, it proved to be a very effective indicator with a clean, fast response time.

The rest of the status bar is used to show the mode, baud rate, auto/manual operation, inversion, letter/figure shift, printer and software version.

Starting with

Let's start with a look at RTTY reception, as many of the features carry through from one mode to another. Although

THE BEST OF BRITISH... ROBERTS & LOWE

When two of the greatest names in British radio get together, you can expect an unequalled combination of value, quality, technology and choice...

RC818 (SSP £219.99) Multi-band Digital Preset Stereo World Radio with Cassette

This flagship model demonstrates the leading edge of Roberts technology.

With a clear LCD display of all functions, it has 5 tuning methods, 45 preset stations, dual-time display, standby and clock/alarm plus a cassette section for timed recordings from the radio. Provision is made for single side-band and CW transmissions as well as stereo FM on headphones and stereo record/ playback of cassettes.

Comes complete with a mains adaptor. • 5 Tuning methods - direct frequency keying, auto-scan, manual scan, memory recall and rotary • 45 memory presets

• SW metre bands from 120m to 11m · BFO control for reception of CW and SSB . FM stereo on headphones • AM wide/narrow filter.

 Waveband coverage: LW 150-519kHz; MW 520-1620kHz; SW 1.621-29.999MHz; FM 87.5-108 MHz • Radio standby function



• Pre-programmable radio to tape recording . LCD display . Signal strength and battery condition indicator • Sleep timer • Safety lock switches . Adjustable RF gain

• 700 mW Power output

R101 (SSP £59.99)
9-Band Miniature World Radio (FM/MW/SW1-7)

Offers all the outstanding features

of the RC818, minus the cassette

World Radio

Exceptional sound quality and facilities in a truly pocket-sized, ultra-light receiver. Easy to tune with featherlight touch-band switches. LED tuning/stereo and waveband indicators. Wide SW bandspread tuning with stereo FM via ear or headphones. Complete with soft carrying pouch and stereo earpieces.





R808 (SSP £119.99) Multi-band Digital Preset Stereo World Radio

The R808 has all the advanced features of the R817 with the exception of BFO (Beat Frequency Oscillator) but in a more compact case specially designed for the regular traveller.

R621 (SSP £69.99)
10-Band Compact Stereo World Radio (FM/MW/SW1-8)

All the functions of a much larger model are combined in this compact radio with clock/alarm. Easy SW bandspread tuning with LCD tuning/stereo indicator and FM stereo on ear or headphones. The clock/alarm shows dual time on a backlit display with up to 60 min sleep timer and snooze with wake to radio or buzzer. Comes complete with soft carrying pouch and stereo earpieces.

ÓWÉ

Roberts radios are now available from all branches of Lowe Electronics

See our main advertisement for full contact details

Lowe Electronics Ltd

Chesterfield Road, Matlock, Derbyshire DE4 5LE Tel. 0629 580800 Fax. 0629 580020



Momentum EasyReader

the EasyReader features manual selection of speed. inversion, etc., most listeners will, I'm sure, opt to use the fully automatic receive mode. When using this, the decoder beavers away working out the correct settings whilst you just wait for the decoded text to appear on the screen. This wait was extremely short as the EasyReader was very quick to lock-on to most signals. When dealing with signals that were very weak or suffering interference, I found it was usually best to change over to manual selection. Whilst checking-out the EasyReader's performance in difficult conditions the addition of an external audio filter was a great help and reduced the error rate and lock time considerably. A key feature of the

EasyReader was its Smartlock tracking system.
This takes advantage of the internal Z8 processor to handle most of the signal processing.
The incoming audio signal is first tidied-up using some active filtering before being applied to the microprocessor for decoding. One of the advantages of this is that the decoder can track small amounts of drift in either the signal or the receiver.

The next most popular mode for utility listeners is Morse code, primarily because it is so plentiful on the h.f. bands. Here again you have the option of manual or automatic operation though there is rarely any need to use the manual mode.

The tuning indicator was slightly different when using Morse code and comprised a square block that flashed in synchronisation with the incoming signal. All you had to do was adjust the receiver's tuning to achieve this synchronisation. This proved to be very easy as the tuning

SPECIFICATION

Demodulator: Baudot (ITA2) 45/50/75 baud;

a.f.s.k. shifts 150-850Hz; ASCII 110/200 baud; c.w. 2 to 99w.p.m.;

ARQ/FEC CCIR476-3 Mode A and B;

code plus literal;

100 baud 150-850Hz shift

Audio Input:200 mV to 10 V p-p $(5 \text{k}\Omega)$ Video Out:Composite video 1 V 50Ω

80/40 characters per line and 50/60Hz

Expansion: MCL COMNET socket
Options: RS232C serial interface;

u.h.f. modulator

Environment: 10° to 40°C, 5% to 95% humidity

Power Supply: 9-13V d.c. at 600mA

Dimensions: 292 (wide) x 148 (deep) x 50mm (high)

Weight: 1.1kg

block reacted very quickly to the signal. Decoding Morse transmissions is notoriously difficult as the software has to be able to handle widely varying qualities of transmission from the inexperienced amateur to perfect machine Morse. The EasyReader proved itself to be very competent with a remarkably quick lock period. This meant you could tune around a selection of signals of different speeds and quickly determine which one you wanted to monitor.

For those interested in maritime transmissions, the provision of ARQ and FEC modes is a great boon as they are used extensively for shipto-shore communications. ARQ is the error correcting system used for communications between two stations and is often to be found carrying Telex traffic. Decoding these transmissions with the EasyReader involved a little more work on the part of the operator. Once a signal had been selected for decoding and roughly tuned-in you had to press the Smartlock button to start the lock process. Provided the signal was reasonably clear

of interference the EasyReader locked-on to most signals very quickly indeed. Once locked, it provided clear error free decoding.

It was also able to cope reasonably well with fast changes of transmission direction. The tuning indicator operated in a slightly different manner whilst in ARQ mode and was used to indicate the state of lock. When first tuning around, the indicator showed the usual up arrow. However, this changed to an X (cross) when lock is achieved and subsequently an * (asterisk) to show that data is being received. You also had the option to show the transmission in what is called literal mode. In this case the ARQ control characters were displayed along with the received text. This can be useful for the technically minded to examine exactly how the link is performing.

The FEC broadcast mode was equally competent though it did need to receive idles in order to lock to the signal. This is a common phenomena with FEC decoding systems.

Abbreviations

	%	per cent
	a.c.	alternating current
	a.f.s.k.	audio frequency
		shift keying
	ARQ	Automatic Repeat
		Request
ı	c.w.	continuous wave
		(Morse)
	d.c.	direct current
	FEC	Forward Error
		Correcting
	Hz	hertz
	in	
1	kg	kilogrammes
	kΩ	ki to hms
	mA	milliamperes
	mm	millimetres
	mV	millivolts
	р-р	peak to peak
	r.m.s.	root mean square
1	TV	television
ı	u.h.f.	ultra high frequency
	V	voits
	w.p.m.	words per minute
	°C	degrees Celsius
П	0	ohms

Summary

Although the MCL-1100 EasyReader Starter Pack is clearly targeted at the new utility listener, its performance and range of receive modes will also make it attractive to experienced listeners. The main area for improvement lays with the user manual. I'm sure some additional effort here would be a great help to the newcomer and maybe even save Momentum a few phone calls.

Overall, the MCL1100 EasyReader and starterpack proved to be a very compact and effective decoding system. The current price for the complete starter pack is £329.95, if you already have a power supply and display system, the basic MCL1100 EasyReader costs £255.00. All prices are inclusive of VAT, but not postage. My thanks to Bob Taylor of Momentum Limited, 6 & 7 Clarkson Place, Dudley Road, Lye, Stourbridge, West Midlands DY9 8EL. Tel: (0384) 896879 for the loan of the review model.

THE FLYING SHOP

BIGGIN HILL AIRPORT



THE NEW!!! YUPITERU MVT-7100

- 1000 Channels
- All Mode AM/FM/ MW/LSB/USB
- 500kHz-1650MHz
- SSB tuning in 10Hz steps



YUPITERU MVT-7000

1MHz-1300MHz

- AM-NBFM-WBFM Multiple steps Better than 0.5µV 200 memories
- Rotary dial S-meter Fast scan
- speed . Lockout/priority . Ni-cads • Charger/AC PSU • 12V lead

The MVT-7000 from Yupiteru provides unbroken coverage throughout the spectrum. Each one !s carefully tested by us and supplied with a unique power supply that will not only recharge the ni-cads. but also run the set directly from the mains. Its beautifully styled lines and superb engineering make it the best buy for the customer who wants the widest frequency range possible. £310 inc. VAT

YUPITERU VT-125 MkII

- · Excellent reception 108-142MHz
- 30 memory channels
- · Illuminated LCD display! 25, 150 or 100kHz steps • Search, scan or direct frequency entry • Keylock • Keyboard beep tone • LCD signal meter

£179 inc. VAT

Complete with 3 AA size ni-cad batteries, 240V mains adaptor. 12V d.c. cigar plug &

YUPITERU VT-225

£235 inc. VAT The Flying Shop, Biggin Hill Airport, Westerham, Kent TN16 3BN



Tel: (0959) 576370 0900 - 18.00 (Mon-Sun) (0959) 572352 0700-0900 & 1800-2000 Fax: (0959) 576711 24 Hour.

RADIO AMATEURS EXAM? PASS FIRST TIME!

Before you enrol check the benefits of **RRC'S unique Home Tuition Service**

RRC has helped thousands of students to success in their examinations with this unique system of postal tuition, one which guides you, step-by-step, to qualify in the shortest possible time. Only The Rapid Results College offers you all these advantages:

- ✓ A qualified personal tutor
- Study material prepared by specialists
- Completely self-contained courses
- Handy pocket-size booklets
- Personal study programme
- Regular marked tests
- Courses regularly updated
- √ 48 hour despatch

- Free advice before you enrol
- ✓ Telephone Helpline
- Free 'How to Study' Guide
- ✓ Instalment Plan
- Free Postage on course material
- Worldwide Airmail Service
- Extra tuition free if you don't pass first time

POST COUPON TODAY FOR FREE RADIO AMATEURS PROSPECTUS

Please send me my prospectus as quickly as possible.

Mr/Mrs/Miss/Ms

Address

Postcode



The Rapid Results College



Dept. JV147, Tuition House, London SW19 4DS. FREE ADVICE: 081 947 7272 (9am-5pm) PROSPECTUS: 081 946 1102 (24 hour Recordacall Service quoting Dept. No. above)

SUMMER 1993/94 CATALOGUE



NEW EDITION!

The new enlarged Catalogue is out now!

Included in this issue:

- ➤ A further 16 extra pages
- ➤ £200 worth discount vouchers
- ➤ 100's new products
- ➤ 256 pages, 26 sections, over 4000 products from some of the worlds finest manufactures and supplies
- ➤ Expanded entertainment section with in-car amps, speakers, crossovers and low cost disco equipment
- ➤ Further additions from Europe's leading kit manufacture - Velleman
- ➤ Published April 28th1994
- ➤ Available from most large newsagents or direct from Cirkit
- > Send for your copy today!









CIRKIT DISTRIBUTION LTD

Park Lane · Broxbourne · Hertfordshire · EN10 7NQ Telephone (0992) 448899 · Fax (0992) 471314

GUIDE TO UTILITY STATIONS 1994

12th edition • 534 pages • £ 30 or DM 70

5000 new coastal and fixed station frequencies!

Our bestseller covers the complete frequency range between 0 and 30 MHz. We control the radio spectrum continuously by means of sophisticated operating methods and regular overseas monitoring missions (1993 for months in Alaska, Canada, Djibuti, Malaysia, Mauritius, Réunion and Singapore). The conflicts on the Balkan and in Africa and Asia are perfectly covered. We are the only non-governmental radio monitoring service applying latest technology such as the revolutionary new WAVECOM W4100 teleprinter systems decoder.

The frequency list now includes more than 20,000 entries. A new index covers 2,000 stations in country order with all frequencies for rapid access. Up-to-date schedules of weatherfax stations (the new one of Bracknell!) and teletype press agencies are listed both alphaetically and chronologically. Abbreviations, addresses, call signs, codes, definitions, explanations, frequency band plans, international regulations, modulation types, NAVTEX schedules, Q and Z codes, station classes, telex codes, etc. - this reference book lists everything. Thus, it is the ideal addition to the World Radio TV Handbook for the "special" stations on SW!

Further publications available are *Guide to Facsimile Stations*, *Air and Meteo Code Manual* (13th editions) and *RTTY Code Manual* (12th edition). We have published our international radio books for 24 years. They are in daily use with equipment manufacturers, monitoring services, radio amateurs, SW listeners and telecom administrations worldwide. Please ask for our free catalogue, including recommendations from all over the world. For recent book reviews see e.g. the *Decode* sections in *SW Magazine* 6, 7, 9 and 10/93, and RSGB's *RadCom* 6/93. All manuals are published in the handy 17 × 24 cm format, and of course in English.

Do you want to get the *total information* immediately? For the special price of £ 110 / DM 270 (you save £ 23 / DM 55) you will receive all our manuals and supplements (altogether more than 1800 pages!) plus our new *Cassette Tape Recording of Modulation Types*.

Our prices include airmail postage within Europe and surface mail elsewhere. Payment can be by £ or DM cheque, cash, International Money Order, or postgiro (account Stuttgart 2093 75-709). We accept American Express, Eurocard, Mastercard and Visa credit cards. Dealer inquiries welcome - discount rates on request. Please fax or mail your order to Θ

Klingenfuss Publications Hagenloher Str. 14 D-72070 Tuebingen Germany

Fax 01049 7071 600849 • Phone 01049 7071 62830

Scanner?

VHF/UHF Airband Frequency Guide
UK Military & Civil App, Gnd, Ops, PAR, Range, SRE & TWR.
Ubdated every 3 months. \$3.95.
Ubdated every 3 months. \$1.95.

Air to ground, Rescue & many other frequencies. £4.95. VHF/UHF Frequency Guide 27 to 1,300MHz.

Services covered include air, land, sea & space £3.95 All prices include p&p other guides available. Send SAE for further details.

Please make cheques payable to:
D.G. Antill 1 Church Lane, Mundesley Norwich, Norfolk NR11 8AU

JAYCEE ELECTRONICS LTD

20 Woodside Way, Glenrothes, Fife, Scotland KY7 5DF Tel: 0592 756962 (Day or Night) • Fax No. (0592) 610451

Open: Tuesday-Friday 9-5; Saturday 9-4

KENWOOD, YAESU & ICOM APPROVED DEALERS

A good stock of new and secondhand equipment always in stock

Let Your Computer Control Your Radio! . . . with SCANCAT

Once you use the SCANCAT computer program with your radio, you will never operate your radio again without it! SCANCAT Version 5.0 controls the following radios:

- AOR 2500, 3000 ** KENWOOD R-5000, TS-440, TS-450, TS-711, TS-950
 DRAKE R-8 | COM R-71, R-7000, R-9000, R-7100 ** JRC, NRD-525, NRD-535 -Windows Compatible
 - For other ICOM and Kenwood radios please write

- * Create Frequency Databases

 * Up to 400 Frequencies/ File

 * Built in TNC comm program

 * Import text files

EXTRA SCANCAT-PRO FEATURES

- DBase support
 Multiple Scanning banks (up to 15)
- * UNLIMITED file sizes

 * Dual simultaneous scanning of TWO Icom radios
- AOR-3000, ICOM, NRD-535 FRG-9600 & FRG-100 FEATURES
- AUN-3000, 100111, 1110-335 FAC-3000 & FAC-3000 FACA CARACTER CARAC Scancat-Pro \$79. Upgrade \$24.95 Charge Cards welcome

Please add \$7.50 PGP per order

Home J & J & J Enterprises Please add \$7:3 P.O. Box 18292, Shreveport, LA 71138 Phone. 318-636 1234 (8-5 CST) or FAX 318-686 0449(24 hours)



SHORT WAVE MAGAZINE PCB SERVICE

Printed circuit boards for SWM constructional projects are available from the SWM PCB Service. The boards are made in 1.5mm glass-fibre and are fully tinned and drilled. All prices quoted in the table include Post and Packing and VAT for UK orders.

Board	Title of Article	Issue	Price £
SR010	A Green Bandspread Dipper	Jun 93	5.75
SR008	Experimental VHF Receiver	Jun 91	5.81
SR007	VLF Receiver	Dec 90	5.24
SR006	Medium Wave AM Radio	Nov 90	3.34
SR005	R210 Converter	July/August 90	6.87
SR004	PRO-2004 Modifications	Oct 89	6.63
SR003	HF to VHF Converter	Aug 89	5.22
SR002	Weather Satellite Reception	Jun 88	3.88

Orders and remittances should be sent to: Badger Boards, 87 Blackberry Lane, Four Oaks, Sutton Coldfield B78 4JF. Tel: 021-353 9326, marking your envelope SWM PCB Service. Cheques should be crossed and made payable to Badger Boards. When ordering please state the Article Title as well as the Board Number. Please print your name and address clearly in block capitals and do not enclose any other correspondence with your order.

Please allow 28 days for delivery. Only the p.c.b.s listed here are available.

Badger Boards, 87 Blackberry Lane, Four Oaks, Sutton Coldfield B78 4JF. Tel: 021-353 9326

SPECIAL OFFER

1992 Edition of "POOLEY'S FLIGHT GUIDE"

This "Aviator's Bible" contains details of all UK airfields, all ground, tower, approach and radar frequencies, all lower airspace and radar information, all UK aviation addresses and phone numbers, airways frequencies, private airstrip and helipad locations and much, much more. This is last year's edition but almost all data is still correct. Normal price: £17.50.

OFFER PRICE ONLY £4.00

plus £2.00 post & packing (It's heavy with information!!)

Just send a cheque for £6.00 or phone with your credit card details to:

LOWE ELECTRONICS LTD Chesterfield Road, Matlock

Derby DE4 5LE TEL: 0629 580800



IRWAVES

THE COM-LETE CIVIL AND MILI-TARY AVIA-TION REQUENCY DIRECTORY

Information is listed in both frequency and location order - Plus appendices Tower - Approach - Radar - Ground ATIS - Area Radar - Military Area Radar Tactical Radar - SSR Squawk Codes Airline Operations – Aerobatic Teams Squadron Operations - Air Refuelling Stud/Channel numbers – Ranges Air to Air - European Area Radar Plus world-wide civil and military HF communications - All regularly updated.

Published April 94 - Price £7.95 including p&p - cheques payable to PhotAvia Press To order or for further information pleas

PhotAvia Press, 21 Downlands, Pulborough, West Sussex RH20 2DQ

NEWS

Radio Romania

Radio Romania International broadcasts daily, news, international commentries, reviews of the Romanian press, reports on current events and music. The latest schedule for Radio Romania is as follows:

All times are given in UTC and frequencies in kHz.

For Europe

1300-1400 17720, 15365, 11940 1900-2000 11940, 11810, 9750, 9690 2100-2200 11940, 9750, 9690, 7225

For North America

0200-0300 11940, 11830, 9570, 9510, 6155 0400-0430 11940, 11830, 9570, 9510, 6155

For the Pacific Area

0645-0715 17805, 17720, 15335, 15250, 11775

For Asia

1430-1530 17720, 15335, 11775

For Africa

0530-0600 17790, 15380, 15340, 11810 1730-1800 17805, 15365, 15340, 11830

For Europe

0632-0641 11810, 9665, 9550, 7225

Waters & Stanton Open Day

Waters & Stanton Electronics are holding their fourth annual Open Day on Sunday 22 May 1994, at 22 Main Road, Hockley, Essex. Doors open at 10am.

The Open Day is your chance to see how a radio dealer operates and Waters & Stanton say it will be the biggest yet. A vast number of discountinued lines, reconditioned goods and samples to be sold off on the day have been accumulated.

Free food and drink will be available as will free parking behind the building and all Hockley car parks are free on Sundays. Alternatively the showroom is a five minute walk from Hockley station on the Liverpool Street/Southend Victoria line.

The advice from Waters & Stanton is get there early to increase your chances of picking up a bargain and enjoying what promises to be a great social occasion.


Late News - Trident Receivers

Nevada Communications of Portsmouth have sent *SWM* advance news of a new range of scanners they will be launching during May. The new range of scanning receivers will be carried under Nevada's own brand name of **Trident**.

Initially there will be three models introduced - the TR980, TR1200 and TR2400. There is already a fourth in the pipeline, details of which are expected to be announced in September. Prices for the Trident range of scanners will start at £249 for the TR980 and will go up to £369 for the TR2400.

Short Wave Magazine
hopes to be in a position to
bring you technical
specifications, photos and more
details on the new Trident
scanners next month. More
information can be obtained
direct from Nevada
Communications, 189

Communications, 189 London Road, North End, Portsmouth, PO2 9AE. Tel: (0705) 690626.



Special Event Assault Course

The Manchester and Bury Contest Group are operating a special event station in conjunction with the Childrens' Hospitals Appeal over the weekend of August 27, 28th and 29th 1994 at the Holcombe Brook Army Camp, Bury.

The Manchester and Bury Contest Group are hoping to entice teams of radio amateurs and short wave listeners to take part in the Krypton Factor assault course challenge. They would also like Novices, under 16, from the North West area to help with the operating of the special event station.

The sponsored special event station callsigns, to listen out for will be GB2CHA and GB4CHA.

For more information on how to take part in the Childrens' Hospital Appeal contact the Krypton Factor Hotline on 061-741 5098.

New Zealand News

The latest frequency schedule from Radio New Zealand is as follows. This schedule is effective from 1900UTC April 30 to October 1 1994:

Frequency kHz	Time UTC	Comments
6100 11735 15115 11900 6100 6100	1650-1849 1850-2136 2137-0458 0459-0758 0759-1206 1207-1649	Mon-Fri Daily Daily Daily Daily Daily Occasional Use for Sports Broadcasts

Radio New Zealand welcome letters and DX reception reports from listeners. All DX reception reports should contain detailed programme information for verification and should be accompanied by three IRCs if a QSL card is required.

All enquiries, letters etc., should be sent to Radio New Zealand, PO Box 2092, Wellington, New Zealand.

Sub-miniature Encoder

The Hampshire based company Diplomat Communications Systems has developed a sub-miniature CTCSS encoder. The CTCSS encoder has been specifically designed for the Philips PRM80 mobile radio.

The Diplomat encoder plugs directly into the D socket on the PRM80 and modulates the transmitter audio with a CTCSS tone. This

facility allows both trunk and p.m.r. operators to add CTCSS to their system and as the module is factory set and plugs into the external facility socket it can be fitted without the aid of tools or test equipment.

For more information on the CTCSS encoder contact Diplomat Communication Systems Limited, Unit 3 Summerlea Court, Herriard, Basingstoke, Hants RG25 2PN. Tel: (0256) 381656.

n January, **Ron Livesey** (Edinburgh), using a 2.5in refractor telescope and a 4.0in projection screen, located two active areas on the sun's disc on days 1, 7, 16, 19, 21, 23 and 28 and three on the 4th and 27th.

'Dead' Band

"Things will pick up eventually, I dare say!," said **Ted Waring** (Bristol) after a couple of quiet months of beacon watching on 28MHz. In addition, Ted reports counting three sunspots on his solar projection screen on February 5 and two on the 21st. Despite cloud cover on many days, Patrick Moore (Selsey). was able to see the sun on the 17th and kindly sent a drawing of the large spot group that he projected at 0920, Fig.1. Now readers, take a look at the 28MHz beacon chart, Fig. 2, I wonder, were those spots that Ted saw on the 5th responsible for that almost 'blank' area from the 7th to the 14th? And, as the band began to pick up on the 15th, perhaps a flare from the group that Patrick saw on the 17th 'closed' it again on the 18th, because our beacon observers found it 'dead' throughout that day. Further evidence of disturbance came from Ron Livesey, the auroral coordinator for the British Astronomical Association, who said that "both Dr

Tom Rackham
(Goostrey) and Tony
Hopwood (Upton-on-Severn) reported a
sudden drop in h.f.
propagation from the 6th,
followed by low levels to
the 15th and then a slow
recovery to the end of the
month. There was a local
sudden rise in
propagation on the 21st."

Auroral

Ron Livesey received reports of visual aurora described as 'glow or patch' for the overnight period on January 12/13, 13/14 and 15/16, 'quiet arc or band' on 12/13, 14/15, 16/17 and 21/22, 'rayed or arc band' on 1/2, 'ray bundles or veils' on 11/12 and 'active movement, flaming flickering or pulsating' on

11/12, 19/20, from observers in Canada, North-America and Scotland. In addition, Tony Hopwood reported auroral tone on h.f. radio signals on the 11th and 15th. Active auroral storms were reported by about 14 observers ranging from Southern and Northern England, Wales and Scotland to Canada during the overnight periods on February 5/6 and 6/7.

Magnetic

The various magnetometers used by John Fletcher (Mt. Tuffley), Tony Hopwood, Ron Livesey, Karl Lewis (Saltash), David Pettitt (Carlisle) and Tom Rackham, between them, recorded strong disturbances to the earth's magnetic field on January 1, 2, 11, 12, 13 and 15 and lesser events on days 5, 8, 14, 17, 18, 19, 20, 21, 24, 26, 28, 29, 30 and 31. In Ron Livesey's February report to the BAA he says that the magnetic storm on the 13th "temporarily incapacitated the Canadian communications satellite ANIK E-1 and permanently disabled ANIK E-2." That is a great pity Ron, because so much work goes into the design, manufacture and launching of these satellites before they start to provide valuable scientific information.

Propagation Beacons

As usual, my thanks are due to Gordon Foote (Bristol), Cmdr Henry Hatfield (Sevenoaks), Ian McDermid (Comrie), Ted Owen (Maldon), Ted Waring, Ern Warwick (Plymouth) and Ford White (Portland) for their 28MHz beacon logs from which I compiled the chart in Fig. 2. Ford White and Ern Warwick added AB8Z, on 28.241MHz, to our list this time.

Tropospheric Band II

During February, **Arthur Grainger** (Carstairs Junction), using a Pioneer receiver and a five element beam on a rotator, found that the month's "very changeable" weather produced "some very good lifts with signals coming in mainly from North East, South East and the Midlands of England." While the night of the 2nd was very cold and frosty, Arthur logged signals in the early hours from broadcast stations in

London and Southend and on the

Fig. 1.

3rd came Radios Derby and Leicester. However, his best came during an opening which began on the 18th when he again heard Radio Leicester and added 'Minster FM' (York) and 'Metro FM' (Newcastle). The signal from 'Metro' was the strongest Arthur had heard them to date and he reports that the station was "coming through in stereo, with an 'S4', with very little noise and virtually no interference from 'Forth FM'." The atmospheric pressure, here in the South, was high and/or falling on the days Arthur refers to.

More precise details of the changes in atmospheric pressure, for the period January 26 to February 25, can be seen in my 'DXTV Round-up' column elsewhere in this issue.

Fig. 2: 28MHz beacon chart.

		J	anu	ary												F	ebr	uar	у												
Beacon	26	7	8	9	30	1	1	2	3	4	5	6	7	8	9	10	1	2	3	4	5	6	7	8	9	20	1	2	3	4	5
AB8Z DF0THD DK0TEN DL0IGI EA3JA	x		x	Х	X X X					x	×		Х						x		X X	x x x	X X X				×	x			×
HG5GEW IY4M KA1NSV KB9DJA KD4EC	X	×		X	X X X	X		×			x							×			x										
KF4MS LA5TEN LU4XS NX20 OH2TEN	X	X		x	x			x x x		×	х																				
OH2TEN OH9TEN SK5TEN SV3AQR S55ZRS VK6RWA	X X X X	×		X	×	x	×	×	×	X	x		x									x	x		×		x	X	x	x	X X X
WA4SLT WB4WOR WC8E W3VD WJ9Z	x	X X X X	x	×××	×			x x x																						*	
W9UXO ZS1J ZS1LA ZS5VHF ZS6PW	X	X X X	Х	X X X X	X X X	X X X	x	x	x	Х	X X	x													x	×	x		x	x x	
Z21ANB 5B4CY	x	X	x	х	x	х	X	X	X	x	X	х	X		X			x	x	x		x	x	×	x	×	x	x	x	x	x

The Latest from the Clarke Belt

nfortunately the planners in the UK seem to have no interest in the plight of the satellite (and radio) enthusiast. With the official maximum dish size allowed being 700mm and 900mm in the south and north UK respectively, it makes envious reading to scan the satellite dish planning regulations sent in by reader George Gaskin (Gibraltar) and what you can erect on the Rock.

Paul Origo, the Town Planner, is an enlightened soul for he has allowed two dishes per house as a norm when applying for planning permission and up to 3m diamater each! On buildings less than 15m high, the dishes must be screened and all ground level dishes must have 'appropriate screening'. Any 15m+ high building must have the dishes at roof level. The only restrictions seem to be dishes erected in the Old Town and other sensitive environmental areas.

Compare this attitude to lan Waller in Lincoln that had in his garden a 3.7m dish for some two vears, the fence blew down, it was seen and council action was taken. enforcement action followed, lan landed in court and now has dismantled the system.

The Jason Project, an educational expedition into Belize, Central American region was supported with live video hookups via the PanAmSat PAS-1 satellite at 45°W, linking back into the UK and the main centre at Liverpool's Maritime Museum. Satellite zapper John Locker popped in to find out more - a few questions to the organisers clearly revealed John a satellite expert, he was 'roped in' to assist with the UK end of the project and gave considerable help. He was instrumental in gaining a model satellite and information from PanAmSat and generally projected an excellent image for the UK satellite enthusiast.

The Jason Project ran from the end of February until March 12 using a compressed video circuit into the UK, Maxat providing the downlink receiving capability. Jason Project (sponsored by Barclay Life) featured several UK receive-only terminals across the UK which were open to public view though unfortunately admission was typically £3 each

Several readers report that CNN has appeared on Eutelsat I F4 @ 25°E, 11.092GHz though the east spot that is very weak even on my 1.5m dish. It's thought that CNN have taken up this downlink following the demise of Turksat 1 that never made the sky when Ariane V63 failed taking Turksat and the new Eutelsat II F5. CNN had committed a Turkish feed for cable systems via Turksat and now have opted for Eutelsat pending the launch of Turksat 2 later this year.

John Womersley (Bradford) is well into sports viewing using his 800mm dish with 1.3dB noise Continental LNBs for FSS and Telecom bands. His unique antenna rotation system operates via a Mini windscreen wiper motor! A modified Trac BSB Ferguson receiver completes the system and results are excellent. John's listed a few sporty type satellite feeds - Sunday Italian football check out Eut.II F3 16°E 11.164GHz horizontal, audio 6.6MHz from about 1300 onwards. Eut. II F1 @ 13°E is more active, listed are Premier football/Ice Hockey at 11.678GHz horizontal 1300 onwards, Belgian football Sundays 11.596GHz horizontal 1500 onwards, Telecom 1C 3°E with many clear PAL feeds for German TV at 12.655, 12.568 & 12.606GHz - the latter horizontal - with many tea-time football feeds on Saturdays.

The mystery of SUN TV, an Indian TV service beaming from 125/128°E is thought to be APStar 1 rather than a Russian Statsionar bird, this from Alan Smith in Thailand. He kept in touch with the Lillehammer Winter Olympics as the C Band Intelsat V F5 at 66°E was 'lit up like a Christmas tree'! Unlike Europe, all reception at this time is in C Band with little if any Ku band signals active. The situation will, however, change with several Ku Band downlinking satellites launching during the next 9 months.

Back with Eutelsat I F4 at 25°E and Fred Hartley, Hayes reckons this bird has taken on a new lease of life - apart from the CNN feed as above and the daily SIS racing feeds on 11.489, 11.657GHz vertical. Fred advises checking out 10.969, 11.133 and 11.170GHz horizontal for a variety of sports, the dogs, pony trotting, etc.

On February 28, I monitored via Eutelsat II F3 an unusual video sighting, passengers disembarking from and being ferried ashore to a rocky cove on a barren island. It then transpires that the remote island is Lundy Island off of the north-west Devon coast and the passengers a 'give up smoking' group. The 'Nicontinell' project places the enthusing non-smokers on remote outposts such as Lundy for 10 days where the air is fresh and no cigs can be bought. The live pictures + VTR playoffs were fed via Eutelsat 16°E - I assume via the wind powered SNG equipment ('UKI-31 LUNDY') and seen later that same week in ITV's breakfast show

New Product News

NKM, well known in Europe, have just released a u.h.f. threshold

extension board that will internally fit most receivers relatively simply. One connection runs to the tuner i.f output SAW filter and another to the first video amplifier stages. A 0-12V switching voltage actuates the circuit (such as with the i.f. handwidth filtering if switchable) though a small toggle switch will also suffice. In circuit the static threshold is reduced to 4dB from the typical 6-7dB ofmodern receivers. Called a 480MHz upgrade demodulator, it costs DM298.00 (incl. pp and 15% EC VAT).

The Digital Picture Processor (DORSY) works on a frame store basis whereby picture frames are progressively stored, noise impairment and dropouts (sparklies) are reconstructed from stored information thus restoring greatly improved picture images during periods of inferior or weak reception. This will effectively create a threshold quality of typically 3dB. Weak signals also suffer from poor synchronisation and Dorsy will correct such problems by generating internal sync pulses to give hard lock. Dorsy is an upmarket unit and this is reflected in the price -DM1298 though for a short period it's on offer at DM1148. NKM live at PO Box 1705, 79507 LORRACH, Germany (Tel: 07621 18571 or fax 07621 18840)


Satellite News

Good news for news zappers, ITN have taken a fulltime lease on the Eut. I F4 bird at 25 East to provide easy access for their news units across the UK, Europe and the Middle East. Check out 11.011GHz horizontal for their SNG offerings though the mature craft is in an inclined orbit and signal levels will vary, small dishes under 90cms may have extreme difficulty in resolving worthwhile signals - even on a 1.5m prime focus signals can be exceedingly weak when at the extremes of inclination.

China Entertainment Television broadcast (CETV) will operate a 24 hour satellite born TV service into mainland China during 1995 with a 50/50 mix of local to imported programming. The Mandarin language service will open via the new Apstar satellite though it's hoped to expand to 4 services by the year 2000. Ted Turner of CNN fame is to rival the Star TV service out of Hong Kong with an Asian version of the Turner cartoon/old film network (TNT) using the Apstar 2 bird. Coverage will be greater than the AsiaSat (Star TV) service covering down to Australasia, Japan and into Saudi. Meanwhile in India



1) John Locker asks 'What is a slant track'? A caption seen via Intelsat K
@ 21° West



2) The former DBS/BSB bird Marco Polo 1 was sold by BSkyB to Sweden, moved to 5.2° East, name changed to SIRIUS, and now is transmitting into Scandinavia. The bird has been slanted and provides a tight spotted footprint into that region, signal levels in the UK are small as the example shows, a large dish is needed for a useable signal.



3) A classic test card of the old school, in monochrome as transmitted from Intelsat 601 @ 27° West (NOT as shown on the test card!) during a period of encryption problems.



4) A beautiful 16/9 test card via TV-SAT at 19° West, received by Berry Habekotte, Holland



5) Home grown stuff this, a Central TV (UK) satellite feed from Banbury via Eutelsat I F4 25° East for their local political programme 'It's your Shout'.

Doordarshan has reduced the 5 satellite channels recently opened to 3 channels, 'One' being the national service, 'Two' the Delhi channel with involvement from 10 other cities involved and 'Three' a channel aimed at the more mature viewers and an education strand.

Amateur Bands Round-up

esterday I finally got around to mending my valve milli-voltmeter; a wire-wound resistor had quit, removing h.t. volts from various places. However, the interesting point from my point of view was just this: With a 2m length of wire poked into the input connector, the meter was 'pinned' on the two lowest ranges. It was being hit by all the signals picked up within its range by a 2m wire; nearly a volt, peak-to-peak! No wonder the receiver frontend grunt a bit when shown 7MHz on a long wire or dipole, is it?

Different subject now. Lots of amateurs and listeners use battery power extensively. Using dry cells, the power from a battery costs about **one hundred** times the same quantity of power drawn from the mains socket. Thus, the use of rechargeable cells can save a lot of money in the long run, if the owner, never leaves a flat battery but recharges it immediately, never over charges it and always stops a discharge instantly when the terminal volts on load reaches the specified low value.

Nothing is perfect, of course, so a cell needs around 30% more charge putting in each time than you can expect to get out. For the best economy though it is well worthwhile to consider building stabilised mains power supplies for all your battery equipment.

Water

Back in December, I 'had a go' in the column on the subject of waterproofing antenna/feeder connections. **Gerry Haynes** in Bushey Heath says he swears by an American heat-shrink sleeving called 'Splice-Pak' that has an adhesive on its inside. Certainly heat-shrink sleeving is the answer to in-line joints, but, alas, the SK-239 socket into which the PL-259 is connected is also not watertight. In particular, I was driving at the centre joint of a dipole for which nothing seems to be available for a home-brewer.

Occasionally one can see heatshrink sleeving at rallies - I bought a big lot a couple of years ago at Llandudno. Don't forget, if you use this stuff, to cover it over with ordinary tape to keep out ultra-violet light.

A letter from **Frank Lennon** of Hyde, Cheshire, notes that he bought an antenna tuner at the Manchester Great Northern Rally, to go along with his HF-150. It helped to produce a nice crop of DX covering Top Band up to 21MHz, and all the continents. On a totally different tack, Frank mentions hearing on 21.249, a station signing 'X5EGL' from the 'Republic of Srpska.' That's not one to waste a card on; just another of the **umpteen** assorted variations in the independence theme

on the other side of what was once the Iron Curtain. A few are now recognised countries with representation at UN, but most seem not to quite know what they are. The form seems to be that country A splits into B and C, whereupon half of C calls itself D and says it wants to be 're-united with B'. The mind boggles!

TV Time base Noise!

A first letter from Paul Logan in Lisnaskea who operates between the 3.5 and 28MHz bands. On the latter, he caught openings to the Mediterranean by way of 9H4B, 9H1DE, SV9ANK for Crete, SV5TS on Rhodes, plus ZS6BBP, 5X5YE and AP2JZB; down on 3.5MHz Paul found lots of East Coast Ws. V44KM, P40J, 9K2MU, PT700, FY5GJ, PY2BW, CN8GI, V44NK, PZ1EE, HH7PV and YV5NCJ. 7MHz was the source for TA1BM and P49V, on 18MHz I note PJ8AD, JW5NM, 7X2JF, 4L1FL (Tbilisi) 7X2DE and 8P9DX. 14MHz was given a miss but on 21MHz Paul found YI1MH, VE3ODC/V2, C53HG, ZA1E, 7X2WAK, 4X1MO, 5T5MS, OD5ZZ, X5EGL claiming to be 'Serbian Bosnia' CM6RJ, 9K2ZC, W6JAH/6Y5, EX0A, OD5IM, 5B4ES, YC2EWZ, 8P6QM, AP2JZB, ZS6TIM, 4S7PE, J52AG and

Paul has a problem with the noises from TV line time-bases. This arises from the shape of the waveform needed, and also the high power requirement. Often the field around the line transformer cuts the mains lead and so the noise is shoved into the mains. Personally, I have the surplus length of each and every mains lead in the station (and the TV/video leads too) either wound on to a ferrite ring (TV and transceiver) or at least coiled up tightly at the equipment end. Likewise any surplus coaxial cable is coiled. It all seems to have reduced the problem but the best way is to switch the TV off! Is there anyone out there with useful ideas on this that they would share with

Mark Borthwick tried out Top Band recently from Hawick; Lots of Europeans! For the real DX on this band, it is a matter of early mornings for the Americas, study of the 'grey line' and plenty of c.w. night-owling. Perhaps it was Top Band they thought of back in the Twenties when the Yanks invented the 'Order of Boiled Owls' for DX operators! 3.5MHz was a bigger hit, with 9K2MU, A92BE, 4Z4UR, EA9KB, 5B4ADA, GU2FRO (Sark) for a rare bit of the UK, KO1F and W3YVV, At 7MHz I see 4X6UO, SU2MT, HZ1AB, ZL2APW. SV9BGH, 4U1ITU, GB2PLY, GB2IWM and GB2NCL. On Twenty, there's YBs, 4X1CG, 4Z85TA for 85 years of Tel Aviv, EA9KB, A71BH, KB5WZG/AM 6100m above the Adriatic, OD5US, VU2WAP,

VU2DK, EP2MKN, 9K2YA, 5B4KH, ZS5JR, CN2GF, 3Y0Pl - the big Peter I Island show, JAs, VEs, VAs, VK, ZLs, a fine assortment of Ws and, of course, the smaller fry. For 18MHz again a fine crop, with possibly YS1RRD as pick of the bunch. Finally, 21MHz where again Mark was able to log just about everything going.

John Collins in Birmingham 10 found conditions pretty poor on the higher bands, but he did hear and telephone to our local Radio Maldwyn; John may not have realised but he was then probably talking to a radio amateur! On a different subject, John spotted that the two Yugoslav amateurs shown on a recent TV Newsnight were on a different frequency from that mentioned and wonders why. Probably a genuine error. After all, Fleet Street men will tell you that the paper's name on the masthead and the date are facts. but all else is fiction - and the same goes for the TV news!

Packet and the Listener

Further to Gerald Bramwell's recent question, we have a letter from G4EAN, Hon Sec of BARTG. Ian Brothwell says it is possible to copy packet; lan Brothwell notes that the same bit of information may be picked up several times until the packet link verifies correct reception, but that aside there should be no serious problem. He adds a little 'puff' for British Amateur Radio Teledata Group, which welcomes all listeners to the data modes; for details, contact Peter Adams G6LZB, 464 Whippendell Road, Watford, Herts WD1 7PT (0923) 220774.

Gerald Bramwell himself comes next, from Swinton; and he notes that he has been a listener for forty years and never known such variable conditions. I tend to agree, though to be sure time does tend to leave rose-coloured images in memory! Looking at the c.w. first, there's GW3YDX on Top Band and UT8NA on 7MHz. 14MHz gave 9A1A and HG5A, while on 18MHz UT5LB and VE1CZR were copied, leaving 24MHz for GOCMM and RA6AU.

Turning to the RTTY, we start on 3.5MHz where a dozen Europeans were decoded, while on 7MHz we find Asia and Africa added. Turning to 14MHz perhaps the most notable station was GORBT/MM, but for the rest it was Europeans again. On 21MHz the mode accounted for ZD8M, Ws, HH2PK, PY1FO, 9H1ET, SV9CAG and 24MHz saw off ER3ED. We now look at the sideband crop, and here on Top Band we find Europe and some Asian Russian station. 3.5MHz was oddly enough all Europeans, with ISODWB as the pick. On 7MHz it was Europeans

plus UT8NA and C31LU for Andorra. Even 14MHz wasn't very good, though 9H1AL and TA1ZA, ZB2JI weren't to be sneezed at. JW5NM came across on 18MHz while 21MHz added 9H4CM. TA1BE, 9H1MF and JW0G starred on 24MHz; nothing was mentioned for 28MHz

A new listener and contributor is **Hugh McMahon** from Monkstown Co Dublin who hopes to have his own ticket ere long, so for the moment he receives on a Kenwood TS-950SDX the signals picked up by his Isoloop antenna in the attic. At 1500UTC on February 13, Hugh found a pile up on 14.205MHz and a fat RSS9 JW8UHA causing it. Yes Hugh, Svalbard is normally quite unusual, but there seems to have been much activity there of late for some reason.

Scottish Expedition Group

Just too late to catch me last time, GM2TW writes to mention the group's activities this year. June 10-11-12 sees them at Hermitage Castle, Borders. August 5-6-7 is set aside for Balmacara in Wester Ross, and in October they will be up at Dunnet Head, which lies north of John o' Groats, and about 16km west of that point. The gang also operate GB2NCL every Sunday from North Carr lightship, which can be visited given around a week's notice. For more details, contact, George Leishman GM2TW at his address in the 1994 RSGB Call Book.

Cards Again!

My comments on this subject brought a reply from someone as well qualified as anyone to know: G3DRN who has been involved with the Bureau for about forty years, either as a sub-manager or for thirteen years running the RSGB Bureau from home. Ted says, "of course there is no way of knowing whether a Bureau is behind with the work or the amateur is naturally long-winded" - but I know that had Ted not been very sharp in dealing with them, he would have been out of house and home for want of space to put 'em. Ted goes on, "I have lost count of the number of cards plus IRCs/dollar bills that have gone missing, purloined either by dishonest postal workers or by amateurs". Summing up, Ted is quite clear that he sees NO reason for QSL Managers except in places where there is poor or non-existent bureau or postal service

So, there you are for another month. Send your mail as usual to reach me by the start of the month at Box 4, Newtown, SY16 1ZZ. The more the merrier!

S.R.P. TRADING

WARNING! Your scanner is only as good as your antenna



SKY SCAN Magmount MKII £24.95



SKY SCAN V1300 Antenna £49.95

SKY SCAN **DESK TOP** ANTENNA MODEL **DESK 1300** £49.95

Sky Scan top performer in independent test!



PR0-46 100 Channel Scanner 66-88, 108-136.975(AM) £199.95



PR0-44 50 Channel Scanner 66-88, 108-136.975(AM) 137-174. 380-512MHz £119.95



PRO-43 200 Channel Scanner 10 Monitor Channels £199.95



PRO-2006 25-1300MHz Mobile & Base Scanner £249.95

THREE OF THE BEST FROM GRUNDIG users

Yacht boy 500



40 Memory channels with RDS • 1.6 - 30MHz • full s.s.b • complete with P.S.U & carrying case

£189.95 + £5 p&p

Satelitt 700



TOP OF THE RANGE RECEIVER 1.6 - 30MHz complete with P.S.U, RDS • full s.s.b. • up to 2048 Memory channels

£369.99 + £5 p&p

Yacht boy 400



40 Memory Channels • Signal meter & carrying case • 1.6 - 30MHz • full s.s.b.

£119.95 + £5 p&p

NEW 3RD EDITION. UK SCANNING DIRECTORY. PRICE £16.95 P&P £2.75

Specifications

- NFM / WFM / AM / LSB / USB 530 kHz 1650 MHz
- 1000 memory channels 500 search pass frequencies
- 10 search bands 30 channels per sec. scan speed
- 12v d.c. or 4 x AA power supply
- · Back-lit I.c.d. & buttons

RING FOR VERY SPECIAL PRICE



AR3000A Multimode Scanner 100kHz - 2036MHz U.S.B., I.S.B., C.W., A.M., F.M. and W.F.M.



SANGEAN ATS 803A SPECIAL OFFER £129.95

incl. FREE power supply worth £15

RING FOR MAY'S BIG DISCOUNTS

MVT 7100



Mail Order: SRP Trading, Unit 20, Nash Works, Forge Lane, Belbroughton, Nr. Stourbridge, Worcs. Tel: (0562) 730672. Fax: (0562) 731002 Shop: SRP Radio Centre, 1686 Bristol Road South, Rednall, Birmingham B45 9TZ. Tel: 021 460 1581



Mail Order to: Eydon, Daventry, **Northants NN11 3PT** Tel: 0327 60178

Single Rand Receiver



RECEIVER KITS

Shortwave Broadcast TRF receiver for AM/SSB/CW, 5.7 to 12.8MHz. Complete electronics kit plus Hardware Pack: £41.40

Single Band SSB/CW for 80, 40, 20M amateur bands or 5.45MHz HF Air. Complete kit with HA80R Hardware Pack and DCS2 "S Meter": £57.70 DcRx

DXR10 Three band 10,12 & 15M SSB/CW complete kit with HA10R Hardware Pack and DCS2 "S Meter": £64.30

The above items are also available with assembled PCB modules, and as basic electronics kits without the hardware

ACCESS	SORY KITS — optional hardware packs also available	Kit	Assembled PCB
AP3	Automatic Speech Processor	£16.80	£24.90
DFD4	Add-on Digital Read-out for superhet radios	£49.90	£69.90
CTU30	ATU covers all HF bands + 6M for receiving or 30W TX	£39.90	£46.90
CTU150	ATU – all HF Bands up to 150W	£49.90	£57.90
ST2	Morse Side-tone or practice oscillator	£9.80	£15.90
XM1	Crystal Calibrator for frequency checking	£16.90	£22.90
TRANSI	MITTER KITS — expandible into transceivers with matching rece	iver and VFO	kits
CTX	40 or 80M Band versions very popular QRP TX	£15.50	£22.90
MTX20	20M 10W CW TX - work the World!	£29.90	£39.90
AT160	Dual Band 80 & 160M AM/DSB/CW .5 to 10W PEP	£39.90	£62.90
HTX10	10 & 15M SSB/CW Exciter (matching PA etc. available)	£49.90	£79.90

AA2 150kHz to 30MHz ACTIVE ANTENNA

The HOWES AA2 is the active antenna for general coverage HF reception. Broad-band performance that does not tail off at the higher frequencies. The neat compact answer for those with limited space, holiday use, mobile operation etc. Two selectable gain settings, local or coax powering (12 to 14V). Good strong signal performance, IP3 + 38dBm. Easy to build, and much liked by customers!

AA2 Kit: £8.90

Assembled PCB Module: £13.90

ACTIVE ANTENNA FOR SCANNERS

Covers 25 to 1300MHz. Broad-band performance in a neat, compact package. Just over 16 inches long – the answer to space/visibility problems for home or portable use. A low noise microwave IC gives good performance with a low parts count, making construction straightforward. Excellent performance in a small space!

Assembled PCB Modules: £27.90 AA4 Kit: £19.90

AB118 AIR-BAND ACTIVE ANTENNA

Optimised for the VHF air-band, 118 to 137MHz. Excellent long range reception with omnidirectional coverage using an end-fed half-wave antenna element with low noise preamplifier, band-pass filter and switchable 10dB attenuator. Fits standard 1.5 inch plastic water pipe for easy weather-proof installation, or use it "naked" in the loft. Should transform your air-band reception if you are still using a general purpose antenna Assembled PCB modules: £25.90 AB118 Kit: £18.80



CLEAN UP YOUR RECEPTION!

DUAL BANDWIDTH AF FILTER: £29.80

Reduce noise and inteference! • Sharp SSB/Speech filter with faster roll-off than IF crystal filters! • 300Hz bandwidth CW filter • Printed and punched front panel • All aluminium case • Simply connects between radio and external 'speaker or 'phones • Suits all general coverage receivers and transceivers . Excellent receiver upgrade!

ASL5 Filter Kit (£15.90) + HA50R Hardware (£13.90) = £29.80

PLEASE ADD £1.50 P&P for kits or £4.00 P&P if ordering hardware.

HOWES KITS contain good quality printed circuit boards with screen printed parts locations, full, clear instructions and all board mounted components. Sales, and technical advice are available by phone during office hours. Please send a good size SAE for our new (and bigger) free catalogue and specific product data sheets. We have lots more kits in the range! Delivery is normally within seven days.

73 from Dave G4KQH, Technical Manager.

THE MAGNETIC LONGWIRE BALUN SUCCESSFUL LISTENING STARTS HERE...

All the experts agree - the secret of successful listening starts at the antenna. Skimp on the antenna and you might as well not bother! For years many of us struggled with longwires and ATUs, getting increasingly frustrated at the growing level of interference generated by household wiring and appliances. Then along came the MLB - half the price of my ATU but promising to do twice as much - match my longwire to 500hms AND cure my interference problem. So, I tried one - a week later my three ATUs were up for sale - most of the domestic interference gone and fewer knobs to twiddle!


The MLB has made a real difference to my listening - and to the hundreds of customers I've recommending them to since then. At just under forty pounds, the MLB is exceptional value and correctly installed, I'm sure it will make a difference to yours.



Just available is the MLB ISOLATOR. When used in conjuction with the MLB, this new addition to the range will provide you with a convenient terminal to attach an earth wire and will totally isolate the earth connection of the aerial from the earth connection between the mains supply and the receiver - another hiding place for noise. Ring today for full information on these and other interesting products that we know will help you to get more out of your listening!

Lowe Electronics Ltd.

Chesterfield Road, Matlock, Derbyshire, DE4 5LE Tel 0629 580800 Fax 0629 580020



IV Kound-up

Fig 1.

n 2 November 1936, the BBC began their 405-line television service, on 45MHz in Band I, from London's Alexandra Palace. Its range was about 65km and the programme time was limited.

Unfortunately, because of the outbreak of war in September 1939 the infant television was closed for the duration of hostilities. The war ended in July 1945 and television transmissions resumed on 7 June 1946. Those early post-war sets were single channel and tuned to 45MHz only. Nevertheless, as the number of viewers grew, the BBC opened five channels in Band I with strategically sited transmitters to provide an almost national coverage. Television became so popular that there were demands for a second system and the Independent Television Authority introduced their service in the mid-50s using about five channels in Band III.

Many people who wanted to watch the ITA, but could not afford one of the new 13-channel receivers, had a convertor fitted to their existing set and a Yagi array, on a cranked arm, added to the mast that supported their Band I 'H' or 'X' shaped antenna. A side view of the convertor, made by Bush for their range of Band I receivers, is shown in Fig. 1. The unit has two valves and was powered from the main chassis of the set. From memory, part of the Bakelite cover, top half Fig. 1, protruded through the back of the set and the control knob for the tuning spindle (right Fig. 1) was fitted on the side of the cabinet. BEWARE, if you obtain one of these convertors, do take care, because, in most cases, all the metal parts are connected to one side of the mains and could be 'LIVE' relative to earth. Those 'flaps' each side of the top cover are made from an insulated material to cover the heads of the four fixing bolts when the unit is fitted. Always use extreme caution with any mains operated equipment, especially if it's elderly and is designed to have a 'live' chassis

Fig 4.



Band I DXing

Although television transmissions in Bands I and III ended in the UK several years ago, many countries still use it, but with 625-lines. That's where the present day TVDXer comes in. Briefly, during the Sporadic-E season, mid-April to mid-September, with peaks in June and July, you can expect to see pictures from overseas in Band I. When there is a tropospheric opening, due to weather conditions, Continental and Scandinavian signals often appear in Band III.

"I have not seen any out of season Sporadic-E so far this year," wrote Peter Barber (Coventry) on March 6. Lagree, Band I has been quiet Peter, but, let's hope by the time you read this we will have seen the first of the 1994 openings. However, although the stations were unidentifiable, Simon Hamer (New Radnor) noted a Sporadic-E disturbance at 1145 on February 13, when he found signals on Chs. E2 (48.25MHz), R1 (49.75MHz) and E3 (55.25MHz).

Reflections





Fig 6.

Fig 3.

48.25, 49.75, 53.75 and 55.25MHz,

during the Sporadic-E season, you

would be made aware of activity by

frequencies of Chs. E2, R1, Ia and

E3 respectively and vulnerable to

in the 'E' region of the ionosphere.

disturbance by enhanced reflections

the 'buzzing' of synchronising

pulses coming from the loud-

speaker. These are the vision

The corresponding sound frequencies are 53.75, 56.25, 59.25

and 60.75MHz. During a wide-

spread opening you should have

appearing on 53.75MHz. But that's

some fun with sound and vision

signals from different countries

what 'DXing' is all about.

Aircraft Reflection

For the past two years Peter Barber, using an ex-WWII Hallicrafters S27 communications receiver, in conjunction with his Citizen DD-T126 television set, to study the signals on Ch. E4 (62.25MHz) from Lopik in the Netherlands. Under normal atmospheric conditions Peter can see something from Lopik every day therefore he has a definite signal source to work with.

In order to avoid the eye strain of continually watching receiver noise on the screen, he lets the S27 do that for him. Briefly, when the vision pulses from Lopik are audible on the Hallicrafters, he then looks for a picture building up on the Citizen's screen and takes it from there. That is a sensible precaution Peter.

Of course, scanning receivers are also very useful for 'slave' monitoring too. For instance, if four buttons on a scanner were set to

Fig 5.



Peter has been noting the effect of aircraft on the signal from Lopik. "Until approximately mid-1993, the incoming audio signals could be heard at three minute intervals standard aircraft flight path spacings and any gaps noted would be multiples of three minutes in length," said Peter. He added, "Thereafter things slowly changed as aircraft flight patterns were altered to make better use of the previously unused air space

Back in the 1950s, when the v.h.f. TV transmitters were few and widely

spaced in the UK Peter, viewers had a lot of trouble with aircraft flying through the space between the TV transmitter and their antenna. This produced deep fading and sometimes the signal would completely disappear for a few seconds.

Power Line Interference

Early one morning, in January, the sky was clear and the full moon was setting 'behind' the power lines that cross the countryside for some distance near my home, Fig. 2. include this picture to please the many readers, like Peter Barber, who are interested in astronomy and to show a typical span of 11kV lines.

Many years ago, when we used Band III, foggy or damp conditions, especially after a dry spell, caused arcing across these high voltage insulators. The result was a couple of unstable lines appearing on the screen accompanied by a 'burring' on the sound. However, after heavy rain the insulators would be clean and the trouble cleared. If the interference persisted, some viewers looked along the line with binoculars and any visible arcing was reported to the area electricity board. It amazes me how birds can sit on high voltage lines, Fig. 3 and not get 'fried', hi.

DXTV continued

Fig 7.



Satellite TV

A technical information caption from Turkey, Fig. 4 and a Moroccan test-card, Fig. 5, were among the strong pictures received by Peter de Jong (Leiden) in Holland, via Eutelsat II F3, on 19 and 20 of February 1993 respectively.

Weather

As far as the weather was concerned, February was a month of extremes, sometimes changing daily from very cold to mild, rain to snow and sun to cloud. During the month, I recorded 3.44in of rain, which was a considerable increase on the 0.28in for the same period in 1993. The heaviest fall was 1.0in on the 3rd and further amounts of 0.50, 0.59, 0.35 & 0.39in on the 7th, 11th, 15th & 23rd respectively. The figure for the 15th resulted from 'indoors melted' snow that filled my rain gage. The instrument looked like a super ice cream cornet, with a good head, hi, after an approximate 4.0in snow fall. Smaller amounts of snow fell on days 13, 14, 20 and 22 and hard frosts, with outside temperatures as low as 18 and 23°F, occurred early on the 8th, 10th, 11th, 12th, 13th, 14th, 19th & 21st.

At a Glance

In addition to my standard rain gauge that is checked and emptied around 1800 each day, I have used, for the past year, a large one, Fig. 6, which holds and is calibrated for 5.0in or 125mm of water. The tube is approximately 41mm in diameter and 660mm high. It is supplied with a 305mm high plastics cradle, lower area Fig. 6, which can be secured to a fence by two wood screws, or, as I have, fixed to a metal pole in the ground with a modified antenna clamp. Both this and my 'daily' rain gage have approximately 95mm diameter 'funnels' at the top.

From memory, this instrument cost about £13 and was advertised in either a gardening magazine or one

of the TV programme magazines. Apart from last December when the total was almost 9.0in, this container can usually remain untouched throughout the month. In **Fig. 6**, the indicator, a red floating disc, is on the 0.25in line. It's ideal for watching the rain fall build up during the month.

The daily variations in atmospheric pressure for the period January 26 to February 25, seen in **Fig. 13**, were taken at noon and midnight from the recording chart on my own barograph.

Tropospheric

While a large high pressure system was moving toward the UK from Norway, around February 12,

George Garden (Edinburgh) found a weak black and white signal from the u.h.f. transmitter at Chatton. He could read the programme title *The Beat* and, with a bit of detective work in the papers he realised that the signal was coming from Tyne Tees. On this occasion George used his JVC 610 receiver and rooftop antenna. The JVC, seen on the right of his desk, Fig. 7, is normally used for his portable DXing activity while his large sets are used from home.

SSTV

John Scott (Glasgow) tells me that slow-scan television pictures can be received most evenings around 1900 on 3.730MHz and, almost daily, on the 14MHz band. For the benefit of new to this mode of reception who are looking for stations, John suggests that you tune to the 'buzzing' vision pulses of the regular operators who transmit in a net on Saturdays and Sundays on 14.233MHz. That's good advice John, because experience on a strong signal helps when looking for DX.

During February John copied pictures from a station in Germany, Fig. 8, on the 3.5MHz band and received some interesting captions from Denmark, Fig. 9, England, Fig. 10, Russia, Sweden, Fig. 11 and Spain, Fig. 12, on the 14MHz band.

Computers

The rapid advance in the design of software and hardware means that computers now play a major roll in the decoding of SSTV signals and the preparation of captions etc. To keep up with this John has upgraded his PC to a 386DX-40MHz, 128 cache and 2Mb of RAM. After the new motherboard and controller card arrived John had a 'late night session' replacing and fitting the new hardware in the existing case. "All went well when I first booted-up and everything came on hard disc, floppy, etc.," said John.

However, the half-size motherboard cards fit vertically and the original ones were horizontal, so, until the new tower case arrives, his new 386 system is working, but, standing out on top of the old case on a plate of Perspex with all the connection ribbons, etc., in full view. Pity you can't see all those electrons racing round at the speed of light each time you press a key John, hi.



As I write this in mid-March three computer magazines, PC Home, PC Power and PC Today have special editions with a compact disc attached to the front cover. Having fitted a ROM drive to my Packard Bell 486SX, I purchased all three and found the discs loaded with games and demos. In my view, this is just the beginning of a whole new computer ball game.



Fig 11.



Fig 8.



Fig 9.



Fig 10.



Fig 12.

Fig 13. January 1994 February 6 7 in mb in mb 30.7 1038 30.7 30.6 30.5 30.4 30.3 30.2 30.1 29.9 29.8 29.7 29.6 29.5 29.4 29.2 29.1 29.0 1038 1035 1032 1029 1026 1022 1019 1015 1012 1009 1005 1002 1035 1032 1029 1026 1022 1019 30.6 30.5 30.4 30.3 30.2 30.1 30.0 29.9 29.8 29.7 29.5 29.4 29.3 29.2 29.1 29.0 1019 1015 1012 1009 1005 1002 998 995 998 995 991 988 991 988 984 981

NEW PRODUCTS

AKAI VS X475EGN Multi-system VCR Multi-system 10 standard

MultI-system 10 standard
compatibility. Covers VHF (Bands
1, 2 and 3), UHF, plus in between
cable channels. Records, plays back
and receives: PAL System I (for UK);
PAL System BG (for Europe); PAL
System D (for China); SECAM System
L (for France); SECAM DK (Eastern
Bloc); SECAM BG (Middle East etc.);
also NTSC 3.58 and 4.43MHz.
NTSC 9150 playback on PAL TV
Ouick response system:
Ouick latart
Ouick intro scan

IMS

DX4 nead Long play Remote handset On-screen programming Dual-mode digital tracking Multi-speed play 8-eVent — 1-year automatic timer Next function memory

Auto voltage selector 45-channel synthesizer tuner Child-lock system Various auto functions

Dimensions:425Wx92Hx315Dmm

DX4 head

£499.00



KANSAI TVR51K 21" Multisystem Colour TV

- main features
 "Personal Preference" memory function - (Volume, Colour,
- Brightness, Contrast and Hue) 5-System: PAL-B/G, PAL-D/K, PAL-1, SECAM B/G, SECAM D/K and NTSC 3.58/4.43
- Infrared Remote Control 90 Preset Channels
- Automatic Tuning On Screen Display Volume, Colour, Brightness, Contrast, Hue and Channel
- EURO-AV (SCART) Socket Sound Muting Function Presettable Off Timer
- (15-120 minutes) Automatic Power Off Function -when no broadcasting signal is
- received within 10 minutes Full VHF/UHF Coverage
- Cable Tuner
 Single or Dual Digital Control £269.00

COMING SHORTLY

Exclusive to Aerial Techniques, new enthusiasts manually tuned Dxing satellite receiver. Features variable video bandwidth 8-26 MHz via front control, for extreme weak signal work. SAE for details.

(All prices are inclusive of Vat, Carriage & Insurance delivery

Our CATALOGUE at £1 samples some but not all that we can supply, send for your copy today. UK & overseas despatch normally ex stock within 24 hours, we'll accept the usual credit cards, cash, cheques, POs - as convenient. Ring daytime with you query or late on our 24 hr 'phone or send in your fax and we'll get



11 Kent Road, Parkstone, Poole, Dorset BH12 2EH Tel: 0202 738232 Fax: 0202 716951

J. W. STATON & SONS LTD. (Established over 40 years)

We stock a wide range of **Grundig Short Wave** World Band Radios. Including the Yachtboy 400 and Satellit 700. Mail order available.



Grundig Yachtboy 500

Reviewed in the April issue

We are also agents for Roberts Radio

FREE BROCHURE (SAE PLEASE) - PERSONAL CALLERS WELCOME (CLOSED THURSDAY & SATURDAY P.M.,

15 Brunswick Street, Newcastle, Staffs ST5 1HF. $(0782)\ 616702$



Advertisements are expected to conform to rules and standards laid down by the Advertising Standards Authority. Most do. The few that don't we'd like you to write in about.

And if you'd like a copy of these rules for press, poster and cinema advertisements, please send for our booklet. It's free.

The Advertising Standards Authority. We're here to put it right.

ASA Ltd., Dept. Y, Brook House, Torrington Place, London WCIE 7HN.

Short Wave Magazine, May 1994

Active



Satisfaction for you and your neighbours! Highly unobtrusive yet ideal for DX reception, Datong actives feature a dipole (not a monopole) for optimum rejection of local interference.

Our full catalogue plus further details of any product are available free on request. Dealers in most countries, please send for list. Credit cards accepted.

Datong Electronics Ltd.,

Clayton Wood Close, West Park, Leeds LS16 6QE, England.



Bandscan

America

Time for another Bandscan
America tour, checking short wave
broadcast news from North,
Central and South America, along with
the Pacific.

Colombia: A new, and probably unlicensed station in the fown of Tuquerres is Radio El Sol, operating on variable 5.874MHz. Radio Nacional is now using variable 11.725MHz, running to 0300UTC.

Armonias del Caqueta has been reactivated, using 4.915MHz. Sign on is probably around 1100UTC.

The Colombian clandestine station Radio Patria Libre, continues to be noted using 15.050MHz variable, on an irregular basis at such hours as 1100, 2200 and 0030UTC.

Dominican Republic: There are plans to put a Christian religious short wave station on the air from the town of Saraguro. The project is the work of OMS International, headquartered in the state of Indiana. 4VEH in Haiti is also connected with OMS International.

Honduras: Radio Copan International now has this rather varied schedule: daily except Sundays from 1400-1500UTC; also Monday, Wednesday, Thursday and Saturday from 2100-2230UTC, Tuesday 2000-0100UTC, Fridays 220-2230UTC, Sundays 1900-0200UTC, all on 15.675MHz in Spanish and English. Look for this schedule to increase. The station is carrying several commercial programmes with anti-Castro content. The power is 1kW.

Radio Pas is a fairly new station from the town of Choluteca, operating on 4.325MHz (variable). Radio Litoral, mentioned last time, is now being heard on 4.830MHz.

Pacific Notes

Radio Kiribati is using 9.825MHz and still signing on at 0600UTC but operations are apparently somewhat irregular. Let's hope that's not a sign of impending doom.

You may have heard the sad news that Tony King, the popular host of

Radio New Zealand International's Mailbox programme has left those duties.

New Zealand's other short wave station, Radio for the Print Disabled (ZLXA) has been heard in Canada on 3.935MHz around 0745UTC. This difficult DX catch has adjusted its schedule, dropping the use of 7.290MHz between 1900-0900UTC in favour of 5.960UTC. 7.290MHz is still used between 0500 and 0800UTC.

Here's the current schedule for World Harvest Radio's new station in Hawaii, KWHR at Naaiehu:

0000-0200UTC on 15.595MHz 0200-0600UTC on 17.510MHz 0600-1600UTC on 9.930MHz 1600-1800UTC on 7.425MHz 1800-2200UTC on 13.625MHz 2000-2200UTC on 13.720MHz 2200 to 0000UTC on 17.510MHz

Trans World Radio's KTWR on Guam is now scheduled with English at 0755-0915UTC on 15.200MHz, 0855-1000UTC on 11.805MHz and 1500-1615UTC on 15.610MHz, although this runs to 1630UTC on Tuesdays and 1700UTC Wednesday to Saturday.

Adventist World Radio's KSDA, also from Guam, is scheduled with English Monday, Wednesday and Friday at 0100-0200UTC on 15.610MHz, Saturday and Sunday from 0200-0300 on 13.720, 1600-1700 on 7.455, Saturday and Sunday from 1700-1800 on 13.720, Saturday and Sunday 1900 on 13.720 and Saturday and Sunday 1900 on 13.720 and Saturday and Sunday, 1900-2300 on 5.980. Also daily 2300-0000UTC on 15.610MHz.

KHBN on Palau now has a second transmitter on the air. Its schedule runs from 0700-1600 and 2000-0100UTC on 9.830MHz. Also on 9.965 from 1200-1900 and 2100-0000UTC, 15.395 from 0800-1200 and 17.630MHz between 0000 and 0800UTC.

The National Broadcasting Commission of Papua, New Guinea has discontinued its long-used 4.890MHz frequency from Port Morseby and has established an international service. The new outlet is on 9.625MHz and operates with 50kW from 2000-1400UTC. It's been widely heard in

North America.

Peru: The radio scene in this country remains one in which there seems to be almost weekly changes!

Adventist World Radio has operated several short wave stations, including KSDA on Guam. This is a view of AWR's

media headquarters in Newbury Park, California.

A new station is Radio La Voz de Andamachay, 5.547MHz, apparently located in a small town of this name, in Celeden province. It signs off around 0110UTC. Radio Centinela, 6.5445MHz is logged at around 1100UTC.

Radio Tingo Maria, which is seldom reported, has been heard on 4.759MHz at 1000UTC.

Radio Internacional del Peru is active on 3.395MHz. Another new one is Radio Horizonte, using 5.020MHz.

United States: The planned shipboard radio station due to operate from the motor vessel Fury in Belize waters was raided and closed by agents of the FCC and US Coast Guard and all its radio equipment seized. This after what the FCC claimed was an illegal broadcast made from the ship while docked at Charleston, South Carolina. The final touches were being put on the ship and its equipment before it was to set for sail.

As noted last time, much of the programming on Christian Science station WCSN is now provided the 'World Voice of Historic Adventism' produced by Prophecy Countdown, the people who'll take control of the station in the fall. Chances are pretty good that the change in ownership will also bring a change in call letters.

The WRMI - Radio Miami International should be on the air with its regular schedule by the time you read this. The first appearance of the station on 9.955MHz was on a test basis only, after which the station went silent until some technical problems could be cleared up.

Texas religious broadcaster KCBI plans to add a second transmitter by the ends of this year. The station currently uses 9.815MHz between 0300-1400UTC, 13.740 between 0000-0200 and new 15.725MNHz from 1500 to 2330UTC.

WINB, Red Lion, Pennsylvania has moved to 15.715MHz and is scheduled on that frequency to Europe from 16000000. It then operates on 11.950MHz, running from 0000 to 1100, beamed at the Caribbean.

The Organization of American States has discontinued its long time programme *The Voice of the OAS*, which aired in Spanish nightly via Voice of America facilities.

WHRI relays Radio Bosnia-Hercegovina, Monday, Wednesday and Friday at 2330UTC on 7.315MHz. The segment includes news in English.

Costa Rica: Radio for Peace International has discontinued the use of 7.385MHz u.s.b. and replaced it with 9.375MHz u.s.b., running 5kW.

Argentina: Radio Malargue is being noted quite regularly on 6.160MHz and a fraction, around 1000UTC despite the Canadian on that frequency.

Radio Nacional, Mendoza is back on 6.180MHz and can be heard prior to 0900UTC.

Antarctica: Radio Nacional Arcangel San Gabriel, from Argentine Antarctica is active again and being heard by some North American DXers on its usual 15.476MHz (also announcing 6.030MHz) running to around 2330UTC.

Guatemala: A rarely heard station is the Guatemalan clandestine La Voz Popular, which claims to operate on 3.500 and 7.000MHz on Tuesdays and Fridays from 2300 to 0045UTC and 0200 to 0300UTC. The station is the voice of the URNG (National Revolutionary Unity of Guatemala) and claims to have been active since 1987. It supposedly runs 2000W from a transmitter in the Sierre Madre mountains.

Brazil: Old time operator Radio Gazeta has returned to the short wave bands after an absence of more than a year. It operates on 5.955 and 9.865 with plans also for 15.325MHz, all running to 10kW.

Another standby from Brazil, Radio Inconfidencia, is not now heard on its 15.910MHz frequency as replacement parts are on order for that transmitter. 6.110MHz continues to be active from 1200-1500 and 1800-2000. The power here is just 5kW.

Watch for Radio Gaucha to show up on 6.020MHz.

Radio Guarani, 6.050MHz is inactive at the moment as, the transmitter is awaiting replacement parts.


Chile: With the possible exception of Radio Nacional on 15.140MHz, Chile can be pretty difficult to catch on short wave. And one of the hardest of the few Chileans to hear is Radio Triunfal Evangelica, which has been sporadic on 5.825MHz with very low power. Try for it around 0000 or 0100.

That wraps things up for this time but I'll be back with more in the three months time. Until then, good listening!

This Radio Canada QSL card dated back to 1952!



Papua New Guinea's government radio now operated an international service on 9.625MHz.



SSB Utility Listening

XV233 Nimrod MR-2P at RAF Leeming during July 1993.

uring February I received a lot of letters regarding the tragic loss of the 26 000 ton Greek ship MV Christiniaki that sank off the southwest coast of Ireland in early February. The original MAYDAY message was transmitted during the afternoon of the February, 3 and rescue operations were still taking place over 24 hours later. This gave many listeners ample chance to hear a real SAR operation, and marvel at the expert way that the RAF conducts these operations.

By early on the 4th, there were three Nimrods (Rescue 54, 55 and 56), three Sea Kings (Rescue 129, 190, 191) and a number of surface ships (including HMS Herald) involved in the search. During the day, they were joined by an RAF Chinook that arrived from RAF Odiham, and used the callsign 'Rescue 50'. This is the first time that I know of where a Chinook has been used in operations such as this, although they have often been used in the past, for their heavy lifting capability, for the recovery of crashed aircraft. During the morning of February 4 one of the Rescue helicopters took part in a phone-patch to BBC News; for this, the helicopter QSYed to 5.713 MHz, and worked via Architect

Ken Chilcott gets a mention for sending in the quickest and most comprehensive log of this event. Ken asks if anyone has the postal address of Plymouth RCC (I presume that he wants to write for a QSL card?). He

also asks about the callsign 'Alpine' that he has heard on 5.680MHz communicating with Edinburgh RCC. Well, I can tell you that all the 'Alpine' callsigns are used by Mountain Rescue Teams from the various RAF stations. The callsign 'Alpine' is followed by a letter, which indicates which MRT is calling; they also use numbers, but I do not know which numbers relate to which MRT s. The following Mountain Rescue Teams are known:

callsign	base
Kilo	RAF Kinloss
Tango	RAF Leeming
Lima	RAF Leuchars
Sierra	RAF St Athan
Hotel	RAF Stafford
Victor	RAF Valley

Each team is radio equipped, but when you remember that these radios are small and low-powered, hearing them is quite an achievement.

Ahoy There!

Derek Cooper from Norfolk writes, asking about shipping and other maritime matters. He wants to know if the larger shipping fleets (Cunard, Shell, etc.) have their own 'company frequency'? Quite coincidentally, I recently received a letter detailing just such a frequency (or series of frequencies) used by vessels in the North Sea. I am still studying the frequencies in the letter to confirm that it is still in use, however I would like to



know about any other similar maritime networks so that I can mention them all together in one go.

Does anyone know of any maritime 'company' frequencies, or details of when the vessels in the fleets are supposed to check-in.? Derek also mentions hearing early one morning a 'MAYDAY' call from the ship Grape One that was answered by Lands End. Later, he saw the pictures on TV of the ship sinking.

Your Letters

In the February column I briefly mentioned the series of letters transmitted after the hourly 'Architect' weather broadcast. **Ron** from London writes to say that the letter (or letters) refer to high frequencies that are currently being used for various airground communications; one is for routine comms, one is for 'voice direction' (passing directions to aircraft), and another is for data comms.

P Smith from Swindon says that the 'Architect' transmission comes from a large RAF facility known as RAF Bampton Castle, near the village of Bampton, which is just a few miles south of RAF Brize Norton. His letter also supports the theory about the letters and active high frequencies.

David D from Yorkshire reports that the ADRU site at Staxton Wold is still 'alive and kicking', but it is now controlled remotely from Neatishead (north-east of Norwich). The only staff at Staxton are technicians and security; all radio traffic comes from Buchan or Neatishead and is retransmitted at Staxton. There is a limited h.f. capability using 3.916MHz and 4.707MHz (both u.s.b.). David also says that the Ministry of Agriculture, Fisheries and Food (MAFF) are moving to York later this year, and wonders if the MAFF control centre will also move to York. Finally, David asks about an establishment known as 'CSOS Irton Moor' near Scarborough. There are lots of antennas and dishes which overlook the North Sea, and he would like to know what they do.

Several readers (including **Barry Stoyles** and **Alex Landa**) have written to say that they have found a number of Coastal Control frequencies listed in the 8th edition of Ferrell's Confidential Frequency List. Rather than list them here, if you are interested in this subject I would suggest that you investigate this book (which is available from the SWM book service).

Finally, Scotty writes from Tonbridge with a brief list of civil airliner traffic heard around the world. On one particular day he heard three of the new Lufthansa A-340 Airbuses all heading westbound across the Atlantic. He asks about my 'press dates' for information to be included in this section of SWM. Generally speaking, my column has to be at the SWM offices by about the 20th of each month, so any time before then suits me fine (but the earlier the better!). Sometimes I will hang on to a letter so that I can group similar subjects together, but everything gets used in time.

Traffic Log (frequency in MHz, all u.s.b. unless indicated)

- 1.641 Haifa Radio (Israel) with weather and navigation warnings.
- 1.797 Swedish marine weather broadcast for sea areas around Sweden.
- 2.689 Ships St Thomas and St Matthew working via Humber Radio, with phone-patches to their base and passing details and weights of their days fishing catches.
- 3.485 Gander Radio broadcasting aviation weather for US and Canadian airports.
- 4.711 Extensive communications involving the UN blockade of Yugoslavia. Callsigns change daily, and involve ship, helicopters and aircraft. A very active frequency.
- 4.933 Station '8EMC' talking with '6PMG'.
- 5.310 Stations OSV and CNB directing aircraft to investigate 'track 005' which turned out to be an Albanian ship! Traffic relating to the UN blockade of Yugoslavia.
- 5.340 German numbers station, transmitting using a computer-generated female voice.
- 5.643 Britannia 607 calling Sydney ACC
- 5.680 Plymouth Rescue co-ordinating SAR helicopters and a Police Islander searching for the wreckage of a crashed RAF Harrier near Worcester.
- 5.710 SAM 202 and Andrews discussing pre-flight Foxtrot channels for a flight later the same day. The channels mentioned were 989 Upper and 768 Upper.
- 5.713 RAF Rescue Sea King, involved in the MV Christianiki incident, with a phone-patch to the BBC News.
- 6.735 Stations 'FT', 'I' and 'C' working each other. Joined by station 'Hershey' at one point. All have US accents. This is the US blockade of Halfti, 'Hershey' is the USN Joint Air Reconnaissance Center at Key West in Florida.
- 6.736 UN Layounne working UN Samara. These are Australian Army soldiers assigned to the UN for peace-keeping duties in Western Sahara.
- 6.740 Buchan ADRU and 8XP working Jesse, passing details of a new track at position MKHQ4010 heading 130 degrees. This frequency has been identified as 'EF'.
- 8.765 USCG station Virginia broadcasting a high-seas weather forecast.
- 11.234 RAFAIR 5K30 working Gibraltar Flightwatch. 5K30 was just south of Sardinia and made a phone-patch to RAF Kinloss, so this aircraft may have been an RAF Nimrod.
- 11.2705 DHN66 (NATO, Gellenkirchen, Germany) working AWACS 'Magic 51' and 'Magic 55' throughout the day. DHN66 has been heard using voice, RTTY and FAX on this frequency, all in communications with various AWACS flight.
- 17.425 Portishead working an unidentified Italian ship, with a phone-patch to Italy.

Airband

DR 220 at the PFA Rally, Wroughton.

Photo: Christine Mlynek



ow that spring should be here, readers in north London might like to pop up to Old Redding, near Stanmore. Clearly marked on the 1:50000 Ordnance map at TQ143927 is a south-facing viewing area about 450ft above sea level. There's plenty of room for parking (but large vehicles are not accepted). With x10 binoculars, Heathrow is easily seen, the radar tower being clear. Sometimes aircraft can be picked out on the ground. Descents into Northolt are also in view. Watch the way in which aircraft are radar-vectored for approach. No radar - just eyes - needed!

Crop Circles in the Sky?

Also visible by eye - this time, the electronic eye of a meteorological satellite - were circular tracks over East Anglia and the North Sea ('Airband,' March). No irrational explanation is required. I've finally confirmed the origin of these.

Squadron Leader Nick Byatt (8 Squadron, RAF Waddington) has confirmed that an E-3A AWACS aircraft made the trail while operating between FL270 and 350 on a day when conditions favoured unusually long persistence of the vapour. However, this was not a Waddington-based aircraft but rather one from the NATO base at Geilenkirchen, Germany. This has been a useful reminder that these early warning aircraft are on patrol to protect us. Case closed.

Receiver Hardware

Nearly 15 years ago **Geoff Powell** (Sycamore Cottage, Church Lane, Seckington, Tamworth, Staffordshire B79 0LD) had a Johnson's Radio tuned radio frequency airband receiver. If anyone can supply a circuit diagram for it, please contact Geoff directly. Another regenerative receiver enthusiast is **Tim**

Christian (157 Mundesley Road, North Walsham, Norfolk, NR28 0DD). He designs 'em! If you want to share design experiences, again I suggest contacting Tim direct.

Congratulations to **Geoff & Mrs. Powell** on their 25th wedding anniversary - celebrated by a flight on Concorde! Also going back (more than) a quarter of a century is the Hawker/de Havilland Trident, many pieces of which appear in my Museum. Geoff tells me that this type is still flying in China. Good on them!

A frequency associated with temporary helipads is 121.175MHz,

writes **G.P.** (Oxford) who notes that this was allocated at the last Cheltenham Races and Henley Regatta. Iona have company ops on 122.525MHz. To answer G.P.s questions, the callsign 'Channex' belongs to Channel Express and they do indeed operate mail flights. Also, v.o.r.s do not cut carrier at regular intervals because if they did then the airborne navigational equipment would give erroneous indications. The callsign is modulated intermittently, of course.

The correspondent goes on to explain how important it is that a scanning receiver can be set to have no delay while scanning each memory in turn. In other words, once a transmission has finished on one frequency, the scan resumes immediately without any further pause. This is to enable several busy frequencies to be monitored with minimal loss of information. During a pause, another transmission on a different frequency could be missed. If no such other transmission takes place then the scanner will come back round to the original frequency quickly enough to hear any reply to the first transmission. I know from previous correspondence that many radio dealers don't understand this important point, so if buying a scanner, do ask.

Information Sources

There are now three versions of Airport Timetables from Airtime Publishing Ltd. (13 The Hollows, Long Eaton, Nottingham NG10 2ES). Write for up-to-date postage-inclusive prices; areas covered are UK (indigenous airlines excluded from the Heathrow listing), Heathrow/Gatwick, or Frankfurt/Dusseldorf (depending on which title you buy). As flight numbers are listed in order of arrival time at each airport, this should help sort out some of the more obscure callsigns.

The International Listener's Association (1 Jersey Street, Hafod, Swansea SA1 2HF) sent me the March issue of their periodical Just Listening. Thirty-six A5 pages include news on all aspects of radio, aimed at the listener; broadcast, amateur and other services are included so only a small part is aeronautical. This will appeal to those of you who have a general interest in wireless communications and there are even constructional articles.

British chart suppliers are listed on Airband Factsheet which can be

yours if you send a stamped reply envelope (to hold one A4 page) to the Broadstone editorial office. A reader from South Wales has found an American source. The Dept. of Defense (National Ocean Service, Distribution Branch N/GC33, 6501 Lafayette Avenue, Riverdale, MD 20737, USA) accept payment by Visa. Chart H3/H4 has Shannon, Warsaw and Tunis as its boundaries and H5/H6 includes northern UK, Paris, Shannon and Frankfurt.

Follow-Ups

I hope you read my article 'Flying: What Do the Numbers Mean?' on page 30 of the March issue. **Mike Yorke G6WBX** (Surrey) did. He's a professional pilot and tells me that 'Affirm' has now been adopted as the opposite of 'Negative' so that only one of the words ends in '...ative' hence reducing confusion. Yes, but how do you pronounce it: 'A' as in 'Apple' or as in 'hAy'?

What happens to local time whilst flying supersonically? Denis Bosher (Gwynedd) had me reaching for a globe when I tried to work this one out. On page 60 of the March issue I reported an eastbound Concorde flight that would involve two New Year's Eves in the air. Imagine the view from the earth; the sun's projection moves around the circumference in one (sidereal) day which, at about 904kt is slightly slower than Concorde's still-air ground speed (say 1170kt). If Concorde had the endurance to stay airborne for 24hr on a westerly flight, it would be sun-synchronous. That is to say, if it took off at mid-day then it could keep pace with the sun's position over the ground and everywhere it flew over would be at local mid-day. It could land back at its destination at mid-day on the day after departure!

Eastbound is a different story. Again, imagine a mid-day start. As the sun moves off to the west, so Concorde flies east but at the same speed. By the time Concorde has gone a quarter of the way round the world, so has the sun - but in the opposite direction. Concorde and the sun are now at opposite sides of the globe, 180° apart. And that's after only 6 hours! Twelve hours into the flight, Concorde meets the sun coming the other way and is overflying the antipodeal point at its local mid-day. Completing the flight, Concorde lands at mid-day on the day after departure - its third encounter with the mid-day sun in 24

Biggin Hill's fate has appeared in previous issues of 'Airband' and now Peter Wade (Sevenoaks) reads that IAL will be taking the airport over from the local authority. Apparently, the Dept. of Transport can force local authorities to sell their airports to the private sector regardless of the economic consequences! In the present case, though, the new owners are optimistic about the future (including the safeguarding of jobs). Peter also saw some TV programmes about airports, but unfortunately with a six week lead time these will have been and gone by the time you read this. Sorry, Peter, but thanks for trying.


Frequency and Operational News

Plenty to take note of in the February GASIL from the CAA. Bristol (Lulsgate), as reported in April's 'Airband,' really has had its Approach changed from 132.4 to 120.6MHz, that includes Lower Airspace Radar and Danger Area Activity Information for area D121. Bristol (Filton) has had its Tower change from 124.95 to 132.35 and Radar from 132.35 to 127.975 (confusing); Dunsfold's Approach changes from 125.875 to 135.175; and Wellesbourne changes from 130.45 to 124.025MHz. Humberside loses its direction finder on 124.675MHz. Syerston now has an **ATZ**

One navaid change: Jersey loses its n.d.b. (JEY, 367kHz).

Now a really sad loss:
Leavesden Aerodrome is
permanently closed. Once the home
of Rolls-Royce's helicopter engine
division, it has fallen foul of our
country's economic plight with
associated job losses. Some say
that the recession is over and
recovery is here; when heavy
industry permanently closes parts of
its major capital investment, I find it
hard to have any confidence in the
foregoing statement.

From Suffolk, Roger Jones is interested in the Army Air Corps activities at Wattisham as their Lynx helicopters regularly pop over his house to see him! The new frequency for Wattisham Military ATZ is 124.925MHz. Talking of helicopters, Bob Sayers G8IYK (Redditch) noticed the item on DEPCOM (March) and wonders if this frequency (122.95) is related to 130.425MHz? My only comment is that I can find no official allocation for using the latter frequency in this way.



P51 Mustang.





Cessna 120 at the PFA Rally, Wroughton.

Photo: Christine Mivnek

You Asked For It

As a result of your requests made at the time of the last Christmas Quiz, there are a few topics that I will explain each month. Let's make a start by listing the locations of the National Air Traffic Service relays, clockwise as seen on a map: Davidstow Moor (West Country) Winstone (near Bristol), Clee Hill (mid-Welsh border), Kelsall (near Mersey), Preston (Cumbria), Great Dunfell (Scottish border), Grantham (Midlands), Trimmingham (Norfolk), Chedburgh (East Anglia), Swingfield (South-East coast), Warlingham (Surrey) and Birdlip (Gloucestershire). On the islands are Ventnor (Wight) and Snaefell (Man).

The next three deadlines (for topical information) are May 13, June 17 and July 15. Replies always appear in this column and it is regretted that no direct correspondence is possible. All letters to 'Airband,' c/o The Godfrey Manning Aircraft Museum, 63 The Drive, Edgware, Middlesex HA8 8PS. Genuinely urgent information or enquiries: 081-958 5113 (before 2130 local please).

Abbreviations

Aerodrome Traffic Zone CAA Civil Aviation Authority

FL flight level feet ft

GASIL General Aviation Safety Information Leaflet

hr hours kHz kilohertz kt knots MHz megahertz

n.d.b non-directional beacon

v.o.r. very high frequency omni-directional radio range

SQLE U.K. IMPORTER FOR VARGARDA HIGH PERFORMANCE - HIGH QUALITY

VHF/UHF ANTENNAE

AVAILABLE NOW AT THESE RADIO OUTLETS:

MARTIN LYNCH **BREDHURST ELECTRONICS ALAN FOULIS**

PHOTO ACOUSTICS

LOWE ELECTRONICS SKYWAVE JAYCEE ELECTRONICS

ICOM RADIO HAMSTORES

If your local dealer doesn't have stock - ask why.

Toroidal Transformers for 13.8V DC Power Supplies

9T845 16.1 VOLT AT 42 AMPS (PW MARCHWOOD PSU) 8C267 18 VOLT AT 27.8 AMPS (500VA)

Complete standard range of 107 types of ILP Toroidal Transformers and the full range of ILP Audio Amplifier Products

UK DISTRIBUTORS FOR (II) . F



Write, phone or fax for free Data Pack

Jaytee Electronic Services



Unit 171/172, John Wilson Business Park, Whitstable, Kent CT5 3RB. U.K. Telephone: (0227) 265333 Fax: (0227) 265331



GAREX ELECTRONICS

All major brands available, with the all-important service back-up from the Company who pioneered the UK scanner market.
"SCANMASTER" Scanner Controller for ICOM ICR7000/7100 or YAESU FRG9600: built-in software expands the scanner to over 700 memories with automatic logging and a host of features. Operates with a terminal or any computer in terminal mode. £153.25

"REVCONE" premium quality British VHF/UHF Discone 16 element for all-round coverage, SO239 connector £38.95 or N-type connector for improved UHF performance £39.95. New "REVCONE PLUS" with improved low frequency coverage £48.95. "REVCONE EXTRA" ready-to-go package: discone, 10m co-ax fitted PL259, mast clamps, BNC plug £49.95. "RADAC" nest of dipoles, imitated but not equalled. Receive 25-1300MHz outperforms discones with guaranteed Tx performance on 2m & either 4m or 6m: £69.95. Upgrade kits available to allow Tx no 27-28MHz, 50MHz & 70MHz. Special VHF/UHF Airband RADAC: 108-136MHz & 220-400MHz £69.95. Custom versions with Tx capability on 6 customer-specified bands in the range 27-470MHz £87.50.

Top quality cable & connectors also available.

New "BANDMASTER" Scanner aerial unobtrusive vertical whip design, with small groundplanes, receives 25-1300MHz, with 10m co-ax, mastclamps, BNC plug £34.95. Mobile version on mag-mount or hatch-mount (state which) £29.95.

WIDEBAND SCANNER AMPLIFIERS

WIDEBAND SCANNER AMPLIFIERS
GA-4 SERIES 20MHz-1.3GHz precision stripline construction for exceptional stability: 13dB gain at 1GHz with filter to reduce HF breakthrough problems. GA-4MN Inline Masthead Amplifier COMPLETE with stripline DC supply splitter unit, requires 12v DC at 30mA, N connectors £49.80. GA-4MS, as above, but PL/SO connectors £49.80. "Local use" versions, small die-cast box package, for 12v DC operation. GA-4B (BNC sockets): £35.75. GA-4S (SO239): £35.75. GA-4N (N sockets): £39.85. Mains adaptor for use with any of above preamps: £8.95.

SCANNER AERIAL FILTER

A specially designed funable filter to be fitted in-line with the aerial feeder, reduces strong signal breakthrough over the range 85-175MHz, BNC connectors with High Pass Filter to reduce MW/SW breakthrough. £26.80.

PORTABLE SCANNER AERIAL lightweight design using ribbon cable elements: rolls into a small bundle for ease of transport, hang from any convenient point, ideal for travelling, with 4m co-ax & BNC plug £15.95.
WHF AIRBAND PREAMP 118-137MHz, 16dB gain, ready for use in die-cast box, BNC connectors, requires 9-15V DC £28.95.

Write, phone or fax for lists. Regular lines, components and bargains for callers.

Open 10am-5pm Mon-Fri (occasional Sats)
ALL PRICES INCLUDE UK CARRIAGE AND VAT AT 17.5%



GAREX ELECTRONICS
STATION YARD, SOUTH BRENT,
SOUTH DEVON TQ10 9AL
Phone (0364) 72770 Fax: (0364) 72007



Scanning

ast month's mention of the new AOR AR-8000 handheld was more of a scoop than I expected, last minute production problems prevented its first public appearance at the London Amateur Radio Show at Picketts Lock. So it would seem that my revelation of the model number turned out to be a world exclusive!

The delay is due to a shortage of the microprocessor control chips, they are of the same type that are used in cellular telephones and current demands on the manufacturer have created a world shortage. As soon as the backlog is cleared production should be able to continue. One bonus of this delay is that it should give us all a little-bit-more time to save up for the new model. Just remember where you read it first.

UHF Marine Communications

My request in the March column for further information on the use of u.h.f. for Maritime Communications has produced a large response from readers. You may remember that **Jeff**

Dryburn had asked if any use was made of 457.525, 457.550 457.575, 467.525, 467.55 & 467.575MHz, which he had seen listed in a frequency guide.

The first to reply was John Vears of Surrey; he used to use the channels when he operated a motor cruiser on the River Thames. This was permissible as he held a full ship radio licence (as opposed to the more common v.h.f. only licence) that gave him access to the various marine bands including the six u.h.f. channels previously mentioned. John was good enough to send me a copy of the relevant clauses in the licence that permit the establishment of on-board communication or repeater stations. The main purpose of this allocation is to permit the sending of verbal messages concerning internal communications on-board the ship; or between the ship and lifeboats during drills; or for towing, line handling and mooring instructions. The licence specifies the frequencies as being used singly for simplex operation or paired when used as a repeater station and additionally lists 156.75, 156.85,

161.35 and 161.45MHz as available for on-board communication purposes.

As an aside the full marine radio licence also permits operation on 123.1MHz a.m. for co-ordinated search and rescue operations with aircraft and 121.5MHz a.m., 156.525 & 156.8MHz n.b.f.m. and 243.0MHz a.m. for emergency operations from lifeboat stations.

The main reasons for using u.h.f. channels seem to be that it provides better communications inside the steel hull of the ship and it is less likely to interfere with other v.h.f. marine communications when it is used in congested areas such as ports.

Rob Ball of Somerset, Cdr. RNR (Rtd) Philip R Noel of Sussex and Ron Thompson of Tyne & Wear all commented that the main use of the channels tended to be simplex for the purposes of cargo handling, mooring, engineering, fire drills and loading/unloading car ferries. Many people said that they were surprised at the range from which they could monitor transmissions, although some of the larger vessels may be making use of an on-board repeater to improve communication inside more screened areas of the superstructure.

It would seem that the frequencies are regularly used by ferry operators and it is likely that you will hear something on the 457MHz channels if you live near to a main ferry port. Some operators also make use of the p.m.r. simplex band at 169MHz for passenger handling so this may also be worth monitoring for an insight into commercial marine operations.

My thanks to all the readers who supplied information on this subject.

Satellite Reception

Following recent mentions of satellite reception in SWM,

Peter Ansell of Hampshire gave me a photocopy of an item published in the German magazine Satellit. The article entitled A primer on FDM describes the process of connecting a short wave receiver to the video output of a domestic satellite receiver in order to demodulate the Frequency

Mobile Radio's rugged data terminal is mounted directly onto the dashboard for ease of operation.

Division Multiplex telephone traffic carried by a few of the geostationary satellites currently in orbit.

The article described reception of signals from Intelsat 605 at 24.5°W on a frequency of 11.154GHz using vertical polarisation. A minimum dish size of 1.5m was suggested, but a smaller dish may be adequate if you live in the southern part of Britain. The article was particularly interesting in that it was the first one that I have seen which specifically mentioned a satellite that was within the geostationary arc observable from the UK Most other descriptions are in American publications and only seem to apply to satellites serving the US mainland or Pacific region. Does anyone have any experience of monitoring these transmissions from the UK?

Meteorological Sondes

After I mentioned weather balloons in the March column, a couple of coincidences occurred. Whilst eating breakfast one morning I happened to see part of an Open University programme on Meteorology that included a segment describing the operation and tracking of radio Sondes. This sequence included an operator listening to the signals on a special receiver prominently displaying 403.00MHz on the large l.e.d. digital readout. It would seem that two balloons a day are launched from each of the 12 UK meteorological office upper air sounding stations located at various sites around the country.

As a point of interest the balloons are not as I thought filled with helium, but use hydrogen, as it is cheaper. However this does make launching the balloons potentially more hazardous as hydrogen is highly flammable, so protective clothing has to be worn.

The second coincidence was that I obtained a transmitter module from a Sonde at an amateur radio rally. The electronic circuits are contained in a rectangular polystyrene box measuring approximately 150 x 100 x 250mm containing the transmitter, battery, coding mechanism and air pressure



sensor. The temperature and humidity sensors are attached to the side of the box inside a semicircular aluminium tube. The only active devices are two transistors that form the transmit oscillator and buffer circuit operating on 27.95MHz. All the remaining operations are performed electro-mechanically by means of moving rods attached to the various instruments.

The rods have a small stylus attached at the end that makes contact with a rotating drum driven by a small electric motor. The drum has a series of electrical contacts etched on it that are arranged to produce a form of binary coding, the value of which varies as the stylus moves across the drum. The drum only makes contact with one stylus at a time so the data from each sensor is transmitted in a fixed sequence. The whole unit is an amazing piece of engineering and I would guess that the design is still in production as it would be difficult to make a more effective solid state version for the same price.

Outside Broadcasts

Several readers have commented on monitoring of TV and radio outside broadcast transmissions. A lot of these have already been published in various frequency guides so I don't really want to make a regular feature of them. However, a couple of people have noticed that the signals are not always transmitted on exact multiples of 25 or 12.5kHz channels normally used for p.m.r. purposes.

Well, yes this is true, most TV and radio companies share small segments of the radio spectrum and have a mutual agreement about who uses a particular frequency in each area. In order to make maximum use of the limited allocations they have adopted 6.25kHz channel spacings. This is only possible because of the type of use, and the way they are assigned geographically.

Each company can usually make a choice from a few

different frequencies that are assigned on a priority basis. This gives a limited amount of freedom in the assignment of channels that otherwise could cause problems when several different systems are operating in close proximity to each other. I you can't get your scanner to tune in 6.25kHz steps, try 5kHz instead. This is usually accurate enough to bring the wanted signal within the i.f. bandwidth of the receiver. The frequencies I listed in the March column tend to just be used by the smaller independent production companies. The major TV and radio companies mainly use the 78, 141 & 455MHz bands although if you are lucky you may hear radio microphones operating around 53, 61, 173, 208 & 224MHz.

What is it? - Part 2

More mystery signals to identify this month. The first letter is from **AI Lindfield** of Berkshire. He has monitored what sounds like a 'chuffing' noise on several channels in the 440-441MHz band. The thinks that they may be some sort of data system as they sound similar to the network operated by Ram mobile data, which I mentioned as operating

at approximately 453MHz. I have also noticed these transmissions, they seem to be present in most large urban areas so they may be some form of regional network as opposed to the services which are intended to provide national coverage.

Bert Smith from Cheshire has a job that takes him around the country quite frequently and he has noticed an increasing number of antennas attached to the grey metal roadside boxes that you see on motor way embankments. The antenna usually consists of a glass fibre shrouded vertical element at the end of an aluminium pole Because of this it is very difficult to determine the frequency of operation. He has a few theories about the possible uses for such installations including small cellular telephone base stations providing fill-in coverage, remote control of traffic signs from police vehicles or traffic flow monitoring radio linked to a central control

Although it is not directly related to radio transmission, Bert has also occasionally seen unusual signs on poles mounted parallel to the road. These consist of a series of different width horizontal stripes painted with reflective paint on a small vertical panel. The overall

impression is that of a large supermarket bar code that could be scanned from some distance by a vehicle fitted with a suitable optical reading system. He wonders if the new radio installations could be performing the same function, acting as some form of radio marker beacon

One other possibility that occurs to me is that it could be a trial scheme for the introduction of electronic road tolls that the government is keen to introduce before the end of the century. Although I believe that the interrogation signal from the base station to the electronic tag mounted in the vehicle is likely to operate at around 3GHz it may be that tests are initially being performed at lower frequencies as Doppler shift and rapid fading due to movement of the vehicle become a problem in the gigahertz region

Nigel Williams of
Lancashire is puzzled by simple
musical tunes that he can hear on
several different frequencies in
the range 30-70MHz. This is an
easy one to solve, it is almost
certain to be interference from
some form of computer game.
This used to be quite common in
the early days of computers as
they did not have to be built to
such high standards with regard

to electrical filtering and screening. The very fast switching action of the electronic circuits within the computer generates harmonics that are radiated by the printed circuit board tracks and interconnecting leads acting as antennas. Modern machines have to meet international standards with regard to the amount of interference that they produce but there are still a lot of old machines around that tend to be passed on for children to use very often just to play games. The tunes are generated electronically within the machine by switching circuits on and off very quickly to produce audio tones. The signals you can hear are harmonics of this switching action.

Along similar lines I have heard sequential tones on various frequencies around 37MHz. These sound as if they could be spurious signals generated by some form of microprocessor controlled burglar alarm system that scans each sensor in turn.

And finally, still no theories on the 'electronic organ' tones mentioned by **John Gebbie** in the March column. If you have any information on this or any of the other signals mentioned why not drop me a line?

Until next month - Good Listening.



SSE HIGH QUALITY ACCESSORIES

THE CHARGER & SCAMMER SPECIALISTS FOR SCANNING MONITOR RECEIVERS

Prices

include

postage

Jim PSU-101

JIM PSU-101 MkIV. A high quality UK manufactured fully regulated 220-240V AC power supply with RADIO BASE HOLDER combined. For use with nearly all pocket scanners in the UK (please state radio type) 2DC output sockets one for radio and the other for accessories. Separate DC leads included. A 9 volt version for Tandy, Comtel, Netset etc available (PSU101TA). PRICE £29.95.

* NEW JIM PSU-101 Mk1VC. Now includes fitted coaxial cable assembly approx 12" long with right angle BNC plug and BNC socket for base antenna connection etc

SPECIAL PRICE £34.95

3. IIM BH-A3. Universal base stand for handheld scanners-transceivers etc. convenient, safe support of radio. Adjustable front stop. Heavy duty

chromed base. Bracket for BNC socket for base antenna connection. PRICE £10.95.

*4. JIM BH-A3C. Now fitted as standard with approx. 30cm (12in.) high quality low loss 50 ohm RG58A/CU cable with professional right angle BNC plug and BNC bulkhead socket. Ideal for RX and TX up to 4GHz (no SO239) socket). PRICE £13.95.

5. JIM CH-A4. Car mounting holder for handheld scanners- transceivers with BELT CLIP support. Safe and convenient use of scanner etc. in car, truck, boat etc. PRICE £7.95.

6. JIM BC-4H. Unique FAST Universal 4 hour + 14 hour Ni-cad charger. "auto-switch-off" timer (no more guessing). Ideal Fairmate. AOR, Yupiteru etc. Leads + 4 sizes of AA holders supplied. PRICE £19.50. 7. JIM SM-A1 High quality S meter for scanners CB. PRICE £26.95.

Payment by postal order or cheque. Further information on SSE products, send A4 SAE to:

SOLID STATE ELECTRONICS (UK

6 The Orchard, Bassett Green Village,

Southampton SO2 3NA

Tel: (0703) 769598

HE AVIATION HOBBY CENTRE

1st FLOOR, MAIN TERMINAL BUILDING, **BIRMINGHAM INTERNATIONAL AIRPORT BIRMINGHAM B26 3QJ** letemone: 021 782 2112 or 021 782 6560

> OPEN 7 DAYS A WEEK (including bank holidays)

AVAILABLE NOW

EDITION 4 OF THE POCKET UK AIRBAND FREQUENCY GUIDE

ISSUE 4 OF OUR BEST SELLING FREQUENCY BOOK IS NOW AVAILABLE FOR IMMEDIATE DESPATCH. INCORPORATES ALL THE VERY LATEST VHF/UHF FREQUENCIES.

IF YOU'VE GOT AN AIRBAND RADIO IT'S MISSING A VITAL COMPANION UNLESS YOU'VE GOT A COPY OF THIS EXCELLENT PUBLICATION – AND YES IT'S TRULY POCKET SIZE!!

ORDER NOW, ONLY £3.95+40p p&p. ALSO AVAILABLE EARLY SPRING, THE ALL NEW AIRBAND JARGON GUIDE. TO COIN A PHRASE 'IT'S BACK TO BASICS' WITH THIS EASY TO FOLLOW GUIDE.

ONLY £5.95+50p p&p.

021 782 2112 or Fax: 021 782 6423

We accept all major Credit Cards and Cheques with Bankers Card Number (up to £500 for Personal Callers with I.D.)

Zuantek Electronics

FC2000

Ultra High Sensitivity Frequency Counter/Finder

- 1MHz 2.4GHz
- Sensitivity less than 1mV to 800MHz
- 2 gate times
- Hold switch
- Display hold & charge LEDs
- 700mAh Ni-Cad Batteries
- Made in the UK

Supplied with Charger & Antenna

Special Offer £109 + £5p&p

Regular Price £119

SCANNER VOX SWITCH

Connects to and works with any receiver which has an 'ear' socket and squelch control. Simply plug the AUTO-VOX into the 'ear' socket of the receiver, then plug the output leads from the AUTO-VOX into the microphone and remote sockets of a tape recorder. The AUTO-VOX will then automatically switch the tape recorder on when a signal is received and off when there is no signal present – result a tape full of all the

SCANNERS RECEIVERS

22 100000

YUPITERU MVT 7100 £379 YUPITERU MVT 7000 £315 YUPITERU MVT 8000 £335 VLIPITERLI VT 225 £249 FAIRMATE HP2000 £289 AOR 1500EX....

Please add £5 p&p



Sunday 12 June 1994


34th Royal Naval Amateur Radio Society Rally

10:00 - 17:00 · Sports Field · HMS Collingwood · Fareham · Hants

As well as the usual trade stands, bring and buy, clubs and societies there will be craft stalls, model boats and steam engines plus Morris Dancing. Snacks and refreshments will be served all day. Entrance fee £1.50 per adult includes entry into the prize draw. Talk-in will be available on 2m and 70cm.

From Junction 11 on the M27 take the A32 for Fareham and Gosport, continue on the A32 for Gosport passing under a railway viaduct. After the next roundabout move into the right hand lane and 800 yards later proceed straight ahead onto a flyover — the B3385 - to Lee on Solent the road is clearly marked for HMS Collingwood. The rally is on the left hand side of the road about 11/2 miles after the flyover immediately after a large shopping complex.

At Last, Microsoft® Windows™ RS-232 control software for your ICOM R-7100 scanner!



îcom , . e lcom Quicksilver £99.00 (inc. VAT)

- Digital sound recording onto hard disk with optional hardware | not supplied | On-line context sensitive help at your finger tips Memory and Programmable Band Scan, highspeed local scans
- Single Frequency Watch and Offset Simplex Reconstruction functions
- Spectrum Analysis display

 Transfer memorles with Windows™ Clipboard
- Includes 57 page high quality manual and 3.5"

Requires Microsof® Windows™ v3.1 and 486 PC compatible. Send SAE for further details Demonstration disk £2.00, fully functioning program runs for 10 minutes at a time.

Available from: Simon Collings, G4SGI, 46 St. Michaels Road, Cheltenham, Glos. GL51 5RR

Info In Orbit

his month includes notes on JVFAX plus software offers. To get the review in quickly, I have summarised the features. Space is always a problem, and rather than wait until the Editor can fit it as a full review I have included it in this month's column.

Severely cold weather in Scandinavian countries during January and February quickly caused the formation of large icebergs within the Gulf of Bothnia and surrounding areas. Reservoirs in northern Russia froze over. Watching a pass by METEOR 2-21 on 137.40MHz on February 23 showed that the Skagerrak - the waterway between Denmark and Norway/Sweden - was in the process of freezing. Inland lakes, such as Lagoda and Peipus, often freeze, changing their appearance as the ice sheet progresses.

By February 26 the morning pass of 2-21 showed that three-quarters of the Gulf of Bothnia had frozen over, and the Gulf of Riga was solid! After the Gulf of Finland froze over, its ice sheet extended out towards Stockholm on the other side of the water. I haven't seen such a large area of frozen landscape for some years.

Current WXSATs

I was surprised to find METEOR 2-21 switched from 137.85 to 137.40MHz on February 21. It was off from early March. Whether a case of testing that transmission frequency, or a prelude to other changes was not clear. I believe that all the CIS METEORs are able to transmit on any of their normal frequencies - i.e., 137.30, 137.40 and 137.85MHz. METEOR 3-5 returned on February 28 using 137.85MHz, transmitting in sunlight only. NOAA 9 was off during March while in v.h.f. conflict with NOAA 11.

METEOSAT

Until early February, METEOSAT-4 was the operational geostationary WXSAT. Sudden severe image corruption caused a speedy changeover to the nearby METEOSAT-5, which was about to move to replace METEOSAT-3. METEOSAT-5 also has an image anomaly, but this is largely corrected by ground control. The switch-over required a delay of about 30 minutes per image.

As from March 23, a new METEOSAT schedule was implemented. The change reduces image dissemination delays to eight

minutes, and EUMETSAT plan to return to real-time image dissemination by May. The new schedule involves significant changes to several familiar slots. The D2 (European) image moves to six and thirty-eight minutes past each hour - with the visible formats (CO2 and CO3) following on as usual.

LRIT

Primary Data from METEOSAT is due to become permanently encrypted from 1995. Currently, only certain water vapour slots are encrypted. Reception of analogue data will not be affected for some years. A new digital data transmission system will be implemented with the start of the METEOSAT Second Generation (MSG) satellite in the year 2000. This new system will be called LRIT - Low Rate Image Transmission.

I am personally optimistic that we will see a considerable improvement in the nature of the information available. Digital data offers advantages over analogue transmission systems. If you are currently considering the purchase of PDUS hardware, you will need to take all costs into account. I expect to provide full details in this column by summer.

WXSAT and JVFAX

Some months ago I received a letter from **Greg Jameson** of Tonypandy, an electronics technician at a local university. He referred me to a recent version of JVFAX (5.2), the program written by Eberhard Backeshoff DK8JV of Germany. While writing notes for this column, version 6.0 was received from **Mark Pepper**!

With most of the programs currently available for decoding WXSAT images, one tends to expect more facilities the more you pay. This theory breaks down completely with JVFAX! This is one of the most sophisticated WXSAT/h.f. decoding programs that I have had the opportunity to test - and it's free!

It has a wide range of features wanted by WXSAT monitors and radio amateurs for the reception of weather charts and photographic style FAX broadcasts. In addition there are facilities for slow scan TV (SSTV), both reception and transmission. These notes cover that section of the program catering for the reception and processing of WXSAT transmissions - both polar orbiting and the geostationary satellites. Other columnists have dealt with other sections.



Fig. 1: METEOR 3-3 image of UK and Ireland; 4 April from T Lane.

Hardware

JVFAX requires an interface to convert audio output from the receiver to data for conversion by the computer running JVFAX. I am grateful to Greg for providing me with a suitable module.

Other interfaces can be constructed to use either the serial or parallel ports on the computer, and the author even includes GIF images of suitable interface alternatives.

With a suitable interface and an SVGA monitor, the program can provide up to 256 grey levels from the audio signal. Selection of fewer grey levels means that stored images occupy less disk space.

Using the mode editor (see later), each type of image (e.g., METEOSAT) can be adjusted for the optimum number of pixels per line, so further minimising subsequent disk storage space. Spatial resolution up to 2400 dots per line can be achieved.

The computer must be PC-compatible, and run faster than 7MHz, with 12MHz or more recommended. All modern computers should exceed this minimum. The program runs under DOS version 3.0 or better, with later versions recommended. The software includes printer drivers for both 9 and 24-pin printers, plus the HP-Laserjet.

For these tests I used a '386' computer with SVGA monitor and 4Mb RAM (as recommended), then moved the system on to my 286 computer, also fitted with 4Mb RAM. The author states that JVFAX will not run under WINDOWS or other multitasking environments (now there is a challenge!) Installation from floppy disk is straight forward, files being copied into a separate directory (JVFAX).

Main Menu

The program is structured around the main menu, and has many features, so I started off by extracting sections of the large manual (called ENGLISH.DOC) on a word processor. This 118kb file is a comprehensive description of the entire program (written in better English than some texts that I have seen), so careful

study is well worthwhile.

The following options are offered, and give an insight into the available features:

FAX and SSTV reception (FAX includes WXSAT); show and send pictures (this is mainly for radio amateur use - specifically for licensed amateur FAX transmissions); movie options (METEOSAT animation); scheduling WXSAT reception; mode editor; screen and printer tests; software configuration.

Configuring the system correctly is essential and involves specifying your graphics card and interface type. The use (or not) of XMS - extended memory is also set. When this is completed, you can check by selecting the option screen TEST. After configuration, parameter choices are displayed above the Main Menu.

Using the program for the WXSATs is straightforward, once you understand the selections appropriate for this decoding. The mode editor is on the main menu, and can be used later to optimise settings for each type of WXSAT transmission. It has been preset for several standard ham utility transmissions, and a selection of WXSAT options; for example, mode 2 is set for METEOSAT channel 2, mode 6 for METEORs passing from south to north, and mode 9 for NOAAs moving from north to south. These can be edited after you gain experience using the software, and there are surprises in store!

General Facilities

The usual options for picture storage and printing are available; stored images can be zoomed and have their aspect (width/height ratio) changed. Files are stored in GIF format, so subsequent importing into other software is possible, or further conversion to other well-known formats (TIFF, PCX) done using shareware or other programs. Additionally, you can store an individual zoomed image. It is worth noting that live pictures are normally held in XMS (extended) memory, that area of RAM above the 1Mb base. This feature can be disabled if your computer has only limited RAM.

Starting Reception

Having connected a suitable signal source, e.g., the audio input from your WXSAT receiver to the connector on the interface, the program performs a quick virus check. From the main menu you can select FAX (that includes WEFAX and a.p.t.) and gives a screen that is mostly clear in readiness for the image, but includes a window displaying a tuning indicator. This shows signal content, allowing manual adjustment of black and white levels.

Adjustment (manual or automatic) may be required for the first few passes. The manual gives a complete description of picture edge alignment - that depends on whether you are locking on to a METEOR or NOAA WXSAT. Single key presses activate alignment, grey scale levels, printer activity or phasing adjustments. You can synchronise to the visible or infrared portions of NOAA transmissions (or even both).

If picture synchronisation (to the edge of the image) is missed during the early part of a live pass, (perhaps due to a noisy signal,) you can force a re-sync. Mis-aligned pictures can be re-set using the R (rotate) key, after first setting other options.

I found it helpful to prepare a keyboard template listing the available options for each key press during live reception. This also proved useful with the hidden keys - those not on display in the prompt window. The space key removes the window - useful after initial adjustments are complete.

Key presses include T (automatic software tuning for best decoding), F (frequency counter - of greater use within h.f. operations), / (oblique skew correction of the picture), and C (calibration of the intensity level).

There seemed to be a large number of choices during my early encounters with JVFAX, but it gets easier as experience increases. So many parameters can be stored with the mode editor that customisation for each type of satellite is feasible. This is especially helpful if you wish to accommodate the different signal strengths transmitted by NOAA and METEOR WXSATs, in order to obtain the best quality image from each.

Satellite Direction

There are separate modes for each direction and each satellite, so a realistic image can be obtained in realtime. Selecting NOAAvisSN (visible section south-to-north) for the mid-afternoon NOAA-11 pass means that the image will be correctly oriented. You can also select the infrared section if required, e.g. for stored overnight passes.

METEOSAT

This provided the biggest surprise for me! If you look at the filenames supplied with the program disk, you will notice several mask files.

METEOSAT scans the earth from a (virtually) fixed point in space - that is

why land boundaries are subsequently added to the image formats because, for a given image, they are always in the same place. The author of JVFAX has cleverly superimposed a mask for the land, so by shifting those pixels within the mask to a different band - e.g., incrementing each pixel value, colours can then be attributed that are appropriate to the pixel location. Consequently you are unlikely to see blue areas within the land boundary, nor green areas within the sea! Clever stuff.

Animation

As indicated on the main menu, you can set the software to collect a sequence of images - e.g., the D2 format (infra-red section of Europe). This involves editing a file to include transmission times of the required images. If you wish, you can limit the maximum number of pictures that will be stored in the movie file. Animation always shows the most recent pictures.

For users of the ET4000 video card, the extra option of 640 by 480 pixels with 256 colours is also available. A colour palette can be specified in the mode editor so you will quickly discover the ease with which colour animation can be used! The author has used the masking technique mentioned previously to avoid wrong colours spilling over land boundaries.

Image processing

Remembering that JVFAX provides an extremely comprehensive facility covering a.p.t., WEFAX and h.f. image reception, this software does not cover the complete spectrum of postpass image processing. The most important facilities - contrast adjustment and histogram equalisation are included with version 6. For those wanting to experiment with further enhancement possibilities, GIF format images can easily be exported to other packages. Check 'Info' for forthcoming offers in this area.

Mode Editor

This feature deserves special mention. A selection of reception modes have already been set up, including METEOSAT and the other WXSATs, Selecting this option reveals preset parameters. As you become more proficient with JVFAX you can use this editor to customise your system. Customisation can involve changing spatial resolution (pixels per line) and intensity (number of grey levels). Why use 256 levels for METEOSAT when the image transmitted is 8-bit (corresponding to 64 levels), or even less for GMS images?

The 'miscellaneous settings' menu includes parameters for NOAA and METEOR-sync threshold levels. After experience has been gained, small adjustments can be made to optimise

Fig. 2: GMS-4 image of Japan region, relayed by METEOSAT-4 on 7 December 1993, from Frank Slater.





Fig. 3: NOAA 12 infra-red image of Europe on 25 November 1993 from Andy Freeman.



reception of synchronised pictures. The manual makes suggestions for changing some of the parameters if you experience problems. With most modern WXSAT receivers you will obtain a clear signal, so are unlikely to want to change these settings.

Conclusions

Readers will appreciate that the original 118Kb file reflects the wide capabilities of this software, so cannot be comprehensively described in detail in this type of review.

The choice of decoding systems for the beginner is now quite wide. With commercial hardware of the 'plug in and go' type readily available, some may prefer to write a cheque, plug in the decoder, and watch the images. If you have already bought such a system but have found some missing features, there is much to be said for having a look at Eberhard's JVFAX program just to see the features. You don't have to construct the interface yourself - Martelec Communication Systems are about to produce them.

For those wanting copies of Greg Jameson's interface design, he has kindly agreed to provide such copies - please send £1 to him at 65 Brynhyfryd St., Clydach Vale, Tonypandy, Mid-Glamorgan CF40 2DY.

If you are new to WXSATs and want to set up a system on your PC at the lowest possible cost, you now have an unusual opportunity. You can obtain the JVFAX software from a variety of sources such as BBSs and other suppliers.

Caution!

I recently had an extremely rare experience with my computer. A caller asked me if I had discovered an 'undocumented feature' in a certain WXSAT decoding program. I had not. I tried his unusual sequence of key and mouse presses. That was a mistake - the computer crashed. I mean really crashed. I have rescued

computers and data before, but this one actually corrupted the CMOS settings!

It took three hours to get the machine to recognise the existence of the drives because I had to identify the exact model number of the hard disk! Could you lay your hands on that information within a few minutes?

There are lessons to be learnt from this experience! You cannot know when your computer will crash so first ensure that you have a clean floppy disk containing system files. I had one ready for just such a contingency. Your MS-DOS manual explains how to prepare one, and it only takes a few minutes. Secondly, make a list of all of the computer's CMOS settings: reset the computer (Control + ALT + DEL), then press the DEL key - after checking that this combination is appropriate for your machine. When the menu is offered, select each option and write down the settings. Finally exit without saving. Keep your notes handy. If you ever need them you will remember the day that you did this job!

Next month

I have again moved the new feature on high resolution picture transmissions from the NOAAs to next month, when I also plan to show one of the best pictures I have ever received! More software should also be available.

Kepler Elements

I will send a print-out of the latest elements upon receiving an s.a.e. and extra stamp. All known weather satellites plus MIR can be included, together with transmission frequencies if operating. This data originates from NASA. A disk copy of my large satellite elements file, in ASCII, is available by sending cash/cheque/postal order for £3, plus a disk with a self-addressed, stamped envelope. The costs of obtaining this data are not minimal; this is offered as a service that will be expanded shortly

Timestep

PROsat II is used by most leading Weather Satellite enthusiasts. Lawrence Harris, Roger Ray and Brian Dudman are just a few who have come to rely on the vastly superior features of PROsat II. Features such as 1,000 frame full screen full colour animate. 3D. direct temperature readout and Windows export make Timestep products preferred by most users. All satellites are catered for including the awkward Japanese GMS and the very infrequent Soviet Okean series. All current SVGA cards are supported. NOAA images contain full resolution visible and infrared data in a stunning 2.4Mb file!

If you really are serious about Weather Satellites, phone or write us now for a colour catalogue and find out why the world's experts including Arthur C. Clarke use and recommend our equipment.

Timestep

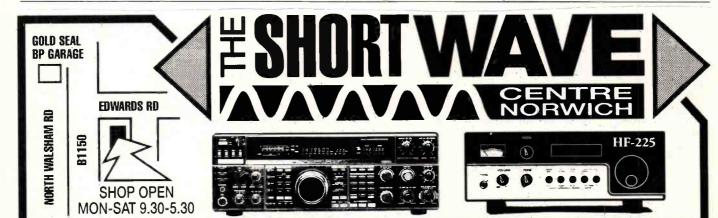


PO Box 2001 Newmarket CB8 8QA Tel: 0440 820040 Fax: 0440 820281

Advanced Weather Satellite users will by now have read about our new TRACK II prediction software. Full screen colour graphics and 6 simultaneous satellites are just some of the amazing features. For the ultimate in detail we offer HRPT digital systems with five 1.1km ground sensors, towns and rivers are clearly visible. For everyday use we also have the PDUS digital Meteosat system that takes 2.5km data every 30 minutes. Timestep PDUS colour animate is used several times a day by Anglia Television because of its very high resolution combined with spectacular colour. Forecasters will appreciate temperature calibrated 30 minute interval images.

A full range of separate Antennas, Preamplifiers, Cables, Receivers and accessories are held in stock.

England



Do you need a scanner or receiver? Do you need amateur radio equipment?

"Kenwood, Icom, Yaesu, Alinco, Yupiter, Aor etc" But most of all do you need equipment serviced? We have up to date test equipment, fully equipped workshop for all types of radio equipment.

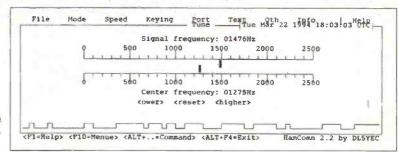
Second Hand Equipment Available, Part Exchange Welcome.

Prop: P. Gunther G4XBT, 95 Colindeep Lane, Sprowston, Norwich, Norfolk NR7 8EQ. VAT No. 595 1239 21

Decode

All the Data Modes

Hamcomm tuning display.



hil Simpson of Beverley, North Humberside has written asking if I could answer four specific questions via the column. As the questions are similar to those I've received from other readers, I'll give it my best shot.

Q1: Is a preselector really any benefit or is it a glorified a.t.u?

A1: It is certainly true that a.t.u.s and preselectors are frequently confused. However, they have two different roles to perform. A preselector is a device that's connected between the antenna and the first stages of the receiver to increase the selectivity. This means that its prime role is to let only the required signals through to the receiver. It is in fact a tunable r.f. filter system.

The a.t.u., on the other hand, is required to match the antenna impedance to that of the receiver. The reason for the confusion between these two devices is that the a.t.u. normally includes at least one tuned circuit and behaves very much like a filter. If you're in the business of transmitting radio signals the a.t.u. is extremely important as it ensures that the maximum power is transfered from the transmitter into the antenna system. For the listener however, the matching qualities of the a.t.u. are of limited benefit. It's the filtering performance that gives the greatest improvement. This is particularly true when using cheaper receivers. From this you've probably already worked out that the preselector is the first choice with the a.t.u. being a close second

Q2: Is it true that you don't require an a.t.u. with either a Magnetic Longwire Balun or an active antenna?

A2: With both of these systems the main benefit from using an a.t.u. is the filtering out of strong out-of-band signals.

Q3: In your opinion what range of i.f. filters would be best for data reception, i.e., 2.3, 4, or 7kHz?

A3: For the vast majority of signals the 2.3kHz filter would be the preferred choice. For good quality c.w. reception a 500Hz filter would be a worthwhile addition. The only occasion where a wider bandwidth may be useful is when receiving FAX pictures from a very strong clean signal.

Q4: Is it worth considering the use of an audio filter similar to the FL3?

A4: The answer here is a straightforward **yes**. I have been using an FL3 for some time now and find it extremely useful for optimising the quality of the received signal.

Trial RTTY/CW Software

Following hot on the heels of the JVFAX offer (well over 500 so far) comes Hamcomm 2.2 from Wilhelm Schroeder. Having written to the author, I now have permission to distribute copies of this decoding system for IBM PCs via 'Decode' The only usage difference with this program is that the software is distributed for evaluation purposes for a period of thirty days. You can continue to use the program after that period, but you are required to pay the author a modest registration payment of DM30. Full details of the licensing agreement are supplied with the disk-based documentation. With the formalities over we can now move on to take a practical look at the Hamcomm package.

As the name suggests, Hamcomm was primarily designed for use by radio amateurs, but it's equally suitable as a economical introduction to utility decoding.

To use Hamcomm you will need an IBM or compatible PC running MS DOS 3.x or higher with at least 320Kb of free memory. The computer ideally needs to be a fast XT type preferrably with a 286 or better processor. Ham comm has been designed to operate with a wide range of video adaptors and features automatic detection of MDA, CGA, EGA, VGA and Hercules units Although a hard disk is not essential it does speed access and enable the storage of received data to disk. The program has not been designed to operate under multi-tasking environments such as Windows so if you're a Windows user you will have to revert to DOS. The reason for this incompatibility is Hamcomm's requirement to directly access serial port hardware and the interrupt controller

Installation of the software has been made very easy through the use of a self-extracting compression utility. All you have to do is create a new directory on your hard disk called Hamcomm and copy the floppy disk files over. You then type HAMCOM22 to start the self extraction process. Once this is complete you just type HC to start the main program.

Linking Hamcomm with your receiver couldn't be easier as it uses the same simple comparator interface as JVFAX. A full circuit diagram of the interface is included in the disk documentation. However, unless you're determined to build your own I would strongly recommend you contact Pervisell Ltd as their ready built interface at

£16.99 inclusive is exceptional value for money. The contact details are: Pervisell Ltd, 8 Temple End, High Wycombe, Bucks HP13 5DR. Tel: (0494) 443033.

With the software loaded and interface connected, you're now ready to complete the set-up and receive your first RTTY and c.w. signals. However, before you start you need to make sure Hamcomm is using the correct serial port. This is done by selecting the appropriate drop down menu and choosing either COM 1 or 2.

Hamcomm makes extensive use of these drop down menus to provide quick access to the extensive facilities. These menus can either be selected using a mouse pointer or by using the short-cut key presses. One great time saver is the provision of a macro recorder. This is a wonderful system that lets the operator record a sequence of up to two hundred and fifty keystrokes against one of the ten keys from ALT-1 to ALT-0. By using this system you can store all your favourite operating modes and very rapidly change from one to another.

At this point you can start receiving your first RTTY signals. For UK listeners probably the most reliable source of RTTY is Bracknell met on 4.489MHz using 50 baud RTTY with a 400Hz shift. To prepare the decoder you select the appropriate menu and set the speed to 50 baud, shift or keying to 400Hz and mode Baudot. You are then presented with the main receive screen and you should start receiving RTTY if you're correctly tuned. Finding the right tuning point is essential for error free reception and Hamcomm has some great tuning aids to help out. The simplest of these is the basic tune indicator. This displays the RTTY signal as a pair of flashing lines that need to be adjusted so that they straddle the fixed line. Whilst this tuning is normally done by altering the receiver, you can use the computer's arrow keys to move fixed line. This is particularly handy for use with receivers having coarse tuning steps.

An alternative tuning aid is to be found in the spectrum display system. This provides a very impressive spectrum analyser type display with two vertical lines indicating the correct tuning point and a moving display showing the spectrum of the received signal. This display is also very effective for showing the effect of interfering signals and is brilliant for setting-up variable audio filters such as the

Datong FL-3.

When used with a fast 486 based machine the spectrum analyser provides a very fast moving picture of the activity in the immediate vicinity of the required signal. Just to complete the suite of analysis/tuning tools is what the author calls a Bitlength display. This enables the operator to study an incoming signal and determine the baud rate. To use it all you do is adjust the tuning of your receiver then switch to Bitlength and watch the signal buildup. After a short period of around 30 seconds the display will build-up and you can position the marker to align with the left most peak and read the baud rate. You will also see that the Bitlength function tries to identify the left most peak automatically but this will only work with very clean signals.

You will no doubt have noticed by now that the top of the screen will display any characters you type on the keyboard. This is perfectly normal as this part of the screen is set up as the transmit buffer. Should you use Hamcomm to transmit RTTY you use this screen to prepare your message prior to transmission.

Once you have mastered the basic operation it's well worth taking a look at Hamcomm's configuration file HC.CFG. This is a very well presented ASCII text file that's used every time you start Hamcomm. Within this file are a wide range of configuration options that can be changed to tailor the system to suit your personal requirements. When reading through this you will see that Hamcomm is set to start up ready to receive amateur transmissions sending 45.5 baud with a 170Hz shift. This start-up setting can be changed by modifying Hamcomm's main configuration file. The author has made this very simple by using a simple text file complete with full descriptions of all the available commands. The file is called HC.CFG and this is scanned Hamcomm every time you use it. To help you customise your system here's a copy of my adaptation of the configuration file.

Utility Settings select port com2 set timezone UTC set mode baudot set baud 50 set wpm 20 set afcenter 1275 set afshift 400 set autounshift off set keying reverse

You can see that all the main operating parameters can be adjusted to suit your individual

listening preferences. A word of warning though - before you alter this file, I would recommend you make a back-up copy of the configuration file. Then if you get into a mess you can simply reload the back-up copy.

Once RTTY reception is under way you have a number of options available for dealing with the received text. One of the most useful for the utility listener is the log file. This lets you save all the received text to a disk file for review later.

The icing on the cake must be the inclusion of a weather decoder for handling Synoptic coded weather reports. This option provides real time decoding of these reports into plain English. The following text shows an example received from Bracknell met.

10291 [Germany, 53x02'N 014x00'E ANGERMUENDE] 41460 [manned] [cloud height:300-600m] [visibility:10km] 82209 [cloud cover:8/8] [wind dir:220 deg, speed:9] 10046 [air temp:+4.6] 200-6 [dew-point temp:+-.6] 30138 [pressure at station level: 1013.8hPal 40207 [pressure at sea level:1020.7hPa] 580072162 [pressure:decreasing rapidly] [change in 3h:0.7hPa] 8759/ [cloud info]

As you can see, this option prints the raw data followed by the decoded information contained in square brackets. Whilst not as the best Synoptic decoding systems, it still provided very interesting information.

In addition to the comprehensive RTTY functions, Hamcomm also includes a very good Morse code

package. This provides automatic speed tracking and simple tuning options. To change to c.w. reception you just select c.w. from the MODE menu tune-in your receiver and the decoder does the rest. Whilst you

could use the RTTY tuning options for c.w., I found it was much easier to use the flashing cursor that's found next to the speed readout. The receiver tuning is adjusted so that the cursor moves in synchronisation with the incoming signal. This was one mode where some narrow external filtering gave considerable performance improvements. This applies to most systems as it's very difficult for automatic tracking systems to differentiate between a genuine dot and a burst of interference.

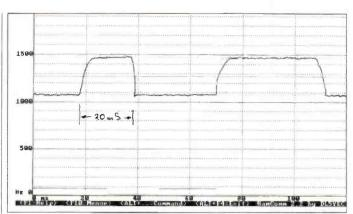
That about completes this introduction to Hamcomm and if you would like a copy to trial see my Offers section at the end of the column. My thanks to Wilhelm Schroederfor permission to distribute Hamcomm.

PIAB Schedule

Day Watson recently managed to capture a full schedule for this popular station. The transmission mode for all stations is FEC A 96 baud with a 400Hz shift.

Baud Rate Measurement

Mike Greatrex from Stone in Staffordshire wonders if there's an easy way to determine the baud rate of a RTTY signal. Whilst I don't know of a program designed solely for achieving this, there are one or two alternatives. You could use the bit length feature of Hamcomm as described elsewhere in this column but this is not always conclusive. The standard method for determining the baud rate of a signal is to measure the duration of the shortest element of the transmission. The reciprocal of this period then gives the baud rate. As an example, the smallest element in a standard 50 baud RTTY signal is 0.02s. So to find the baud rate you just take the reciprocal which is



Hamcomm oscilloscope display. Bracknell Met at 50 baud.

1/0.02 = 50 baud.

Your next question, of course, is how can I find out the duration of the shortest element. You can use Hamcomm or one of the many other decoding systems that feature an oscilliscope display (you could even use a real oscilliscope!). All you then do is observe the signal for a while so you can spot the shortest element. The duration can then be readout from the oscilliscope's display scale. I've shown a printout from Hamcomm whilst receiving Bracknell Met at 50 baud.

Special Offers

Over recent months I've put together a number of special offers designed to help utility enthusiasts get the most from the hobby.

The latest in the line-up is Wilhelm Schroder's Hamcomm 2.2 as reviewed in this 'Decode'. For those interested in FAX and SSTV reception I also have the latest versions of JVFAX e.g. Version 6 revision 931201. Frequency listings can be supplied in two formats -

Decode or Day Watson Beginners List. The Decode list is a compilation of logs sent in by Decode readers and is generally around three to four pages long. The

Day Watson List is designed for the new listener and contains reception advice plus a time indexed listing of a number of reliable utility stations. The object being to ensure the newcomer can find something 'decode' without too much searching around the bands.

This month I've moved away from asking for postage stamps to a small contribution. This is quite simply because I can't pay for my printer paper and ink with stamps! The ordering details and prices for the various combinations are as follows.

JVFAX or Hamcomm: For each program send a blank formatted 3.5in disk (720Kb or 1.44Mb) plus

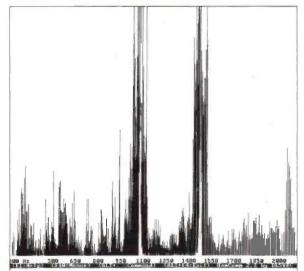
Beginners List and/or Decode list 50p coin.

Both lists plus JVFAX or Hamcomm send a blank formatted 3.5in disk (720Kb or 1.44Mb) plus £1 (coin).

Frequency List

Now for this month's selection of loggings sent in by Decode readers. I'm always looking for new information so if you can help please drop me a line at the address at the head of the column.

Hamcomm spectrum analysis display.



Freq (MHz)	Mode	Speed	Shift	Call	Time	Notes
4.250 6.995 7.639 8.553 8.629 12.860 13.4245 13.4288 13.8467 13.9684 14.3741 14.4545 14.5725 18.264 19.0769 19.117 19.294 20.300 20.724	CW RTTY Sitor CW CW CW T-PLEX DUP-ARQ ARQ-E3 FEX PACKET RTTY RTTY RTTY RTTY Sitor RTTY Sitor	50 100 - - 100 125 100 300 50 50 50 50 50 50 100 50 120 120 100	400 170 - - 170 300 450 170 300 500 360 400 200 400 576 170	PCH20 - Unid CTP WCC 4X0 - HGX39 RFVI ICRC - KCNA JANA JANA CLP7 - NKW HCB	1605 1504 1321 1917 2207 1730 	Scheveningen Spanish Portuguese Naval Chatham USA Haifa Israel Pakistan Embassy Hungarian Embassy French Army Geneva USA Mars Pyongyang Tripoli Arabic News VNA Hanoi Cuban Embassy Indonesia news Cuban information USN Diego Garcia UN Switzerland

Long, Medium and Short Waves

nder the terms of an international agreement short wave broadcasters are permitted to alter their transmission schedules in March, May, September and November to take account of seasonal variations in propagation. Unfortunately a few ignore the agreement and introduce changes with little warning.

Owing to the changes in March, some of the s.w. information herein may no longer be applicable by the time this issue arrives on the bookstalls.

Long Wave Reports

Note: I.w. & m.w. frequencies in kHz; s.w. in MHz; Time in UTC (=GMT). Unless stated, logs compiled in the four week period ending February 26.

While visiting Malta, Tim Bucknall (Congleton) checked the band during daylight and after dark. Some broadcasts he picked up at night came from Polati, Turkey (1200kW) on 180kHz; Ouargla Algeria (1000kW) on 198; Azilal, Morocco (800kW) on 207, Grigoriopol, Moldova (1000kW) on 234. There was no mention in his report of BBC R-4 on 198 from Droitwich (500kW), Burghead (50kW) and Westerglen (50kW) - no doubt it was masked by the transmission from Ouargla.

Medium Wave Reports

UK listeners who searched the band at night in February for m.w. transatlantic signals found conditions were often unfavourable. This was unexpected, because many signals reached our shores at night in January.

In the early hours of February 10, Ted Bardy (N.London) heard CBF in Montreal, PQ on 690kHz. Although their signal rated 22332 at 0125 others were too weak to be identified.

Signals from WSSH in Boston on 1510 were heard at 0240 by Ron Damp in E. Worthing on February 13. The signal was peaking 32222 so he continued to search the band. At 0320 he picked up an ident from WINS in New York on 1010, but reception was poor, at best their signal was 12221. WBBR in New York, on 1130 also became audible and peaked 21221 at

Over in Co.Fermanagh, Paul Logan (Lisnaskea) was surprised by the lack of signals, but on February 25 he logged R. Vibracion (YVSY), Carupano on 1470 at 0140; Harbour Light R, Carriacou on 1400 as weak at 0200; also R.Dos Mil (YVRZ), Cumana on 1500 at 0215.

Good reception from some stations in N.Africa and the Middle East was noted after dark by George Millmore in Wootton, IoW. He logged the BSKSA signals from Damman on 783 (100kW) and Qurayyat on 900 (1000kW) as SIO222

Following the closure of the 400/800kW WestDeutscher Rundfunk outlet from Langenburg on 1593kHz, Roy Merrall (Dunstable) found that four fairly weak signals could be heard instead: Ukraine R3 via Dnipropetrovsk, with clear UR3 idents from 1600 until well after midnight; R.Romania, easily identified from 1900; Balarus Ext Service with German heard around 1930; Egyptian R&TV via Matruh in Arabic, heard around 1920 with a parallel on 864.

Short Wave Reports

The closure of the 16, 19 and 25m bands early in the evening has forced some broadcasters to move to the 31, 41 and 49m bands. It may become necessary to use them more extensively as the minimum of the

present sunspot cycle approaches.
The 25MHz (11m) band is still being used by four broadcasters to reach listeners in Africa, but once again there were no reports from there. From time to time their signals arrived in the UK via back scatter and other unreliable modes. Although they were weak the absence of interference helped reception. R.Norway Int, Oslo 25.730 (Norw 1300-1329) was 15111 at 1314 by Fred Pallant in Storrington; R.Denmark via RNI 25.730 (Da 1330-1355) 15231 at 1330 by Eric Shaw in Chester; RFI via Allouis 25.820 (Fr 0900-1555) 15331 at 1145 by **Simon** Hockenhuli in E.Bristol; R.Nederlands via Flevo 25.970 (Du 1030-1125, Sun only) SIO252 at 1100 by Kenneth Buck in Edinburgh. In contrast, conditions in the

21MHz (13m) band have enabled many signals to reach our shores in the daytime. Quite often R. Australia's signals from Darwin could be heard here: 21.525 (Eng to S.Asia 0100-0900) was 24211 at 0755 by Eddie McKeown in Newry; 21.725 (Eng to Asia 0100-0900) SIO444 at 1045 by **Bill Clark** in Rotherham.

Also heard here in the morning were Slovak R.Int via Rimavska Sobota 21.705 (Eng to Aust 0830-0857) 23333 at 0822 by **Chris** Shorten in Norwich, R.Japan via Moyabi 21.525 (Eng, Jap to Eu M.East, Africa 0700-0900) 34443 at 0855 by Tim Allison in Middlesbrough; also 21.640 (Jap to Eu, M.East 0800-0900) 44444 at 0855 in Lisnaskea; BBC via Rampisham 21.745 (Russ, Eng to CIS 0900-0930) 55555 at 0900 by Bernard Curtis in Stalbridge; R.Portugal via Sines 21.655 (Port to Brazil 0700-2000 Sat/Sun) 35433 at 0924 by Chris Haigh in Huddersfield; R.Moscow Int 21.450 (Eng WS 0800-1300) 54444 at

Long Wave Chart

Freq kHz	Station	Country	Power (kW)	Listener
153	Bechar	Algeria	1000	Q
153	Donebach	Germany	500	A,B,E*,G*,H,J*,M,N,O,Q*,R
153	Brasov	Romania	1200	J*,L*
162	Allouis	France	2000	A,B,D*,E*,F*,H,J*,M,N,O*,Q*,R
171	Kaliningrad	Russia	1000	A,E*,J*,K*,M,N,O*,P,R
171 177 180 183 189	Medi 1-Nador Oranienburg Polati Saarlouis Caltanissetta	Morocco Germany Turkey Germany Italy	750 1200 2000 10	C,F*,N*,Q**** A,B*,E*,J*,K*,M,N*,O*,Q,R C* A,B,C*,D*,E*,F*,H,J*,M,N,O*,Q,R C,E*,L*
189	Tbilisi	Georgia	500	A
198	Ouargla	Algeria	1000	C*
198	Warsaw 3	Poland	200	K*
198	BBC Droitwich	UK	500	A,D*,H,J,M,O*,P,Q*,R
198	St.Petersburg	Russia	150	J*
207 207 207 207 207 216	Munich Reykjavik Azilal Kiev RMC Roumoules	Germany Iceland Morocco Ukraine S.France	500 100 800 500 1400	A,C*,E*,G*,H,J*,M,N,O*,R P* C*,N* E*,L* A,B,C,E*,F*,H,J*,M,N,O*,Q*,R
216	Oslo	Norway	200	H*,J*,N
225	Raszyn Resv TX.	Poland	?	A,E*,G*,H*,J*,M,N,O*,P*,Q*,R
225	TRT-1 Van	Turkey	600	L*
234	Beidweiler	Luxembourg	2000	A,C,E*,F*,H,J*,M,O*,R
234	Grigoriopol	Moldova	1000	C*
234 243 243 243 243 252	St.Petersburg Kalundborg Alma-Ata Erzurum Tipaza	Russia Denmark Kazakhstan Turkey Algeria	1000 300 500 200	A,J*,0* A,E*,G,H,J*,M,N,0*,P*,Q*,R L* L*,Q* C,H*,M,N*,Q*
252	Atlantic 252 Burg Taldom(Moscow) Topolna Orenburg	S.Ireland	500	A,B*,D*,E*,F*,H*1,J,K*,M,N,O*,P,Q,R
261		Germany	200	A,B,C*,E*,H,M,N,O,R
261		Russia	2000	F*,J*,N*,O*
270		Slovak Rep.	1500	A,C*,E*,F*,G*,H,J*,M,N,P,Q*,R
270		Russia	40	L*
279	Ashkhabad	Turkmenistan	150	L*
279	Minsk	Belarus	500	A,E*,J*,L*,M*,N,Q,R

Note: Entries marked * were logged during darkness. All other entries were logged during daylight or at

dawn/dusk.
Listeners:
A: Ted Bardy, N.London.
B: Vera Brindley, Woodhall Spa.
C: Tim Bucknall, Malta.
D: Martin Dale, Stockport.
E: John Eaton, Woking.
F: Chris Haigh, Huddersfield.
G: Simon Hockenhull, E.Bristol.
H: Sheila Hughes, Morden.
I: Ronald Kilgore, C.Londonderry.

0938 by John Eaton in Woking; UAE R, Abu Dhabi 21.735 (Ar to Eu 0800-1300) 35433 at 1000 in Chester; R.Moscow Int 21.845 (Eng WS 0800-1100) 43444 at 1005 by Peter Pollard in Rugby; BBC via Kranji 21.715 (Eng to SE.Asia 0900-1030) 34333 at 1017 by **Gerry Haynes** in Bushey Heath; UAE R.Dubai 21.605 (Eng to Eu 1030-1055) 54444 at 1032 in E.Worthing; R.Pakistan, Islamabad 21.520 (Eng to Eu 1100-1120) SIO212 at 1100 by **Tom Smyth** in

Co.Fermamagh; BSKSA, Riyadh 21.670 (Ind to SE.Asia 1000-1200) 45555 at 1140 in Storrington; RFI via Allouis? 21.620 (Fr to Africa, M.East 0800-1230) 34333 at 1200 by Rhoderick Illman in Oxted; DW via

Kigali 21.705 (Fr to W.Africa 1200 1300) SIO333 at 1200 by Philip Rambaut in Macclesfield

In the afternoon, RFI via Issoudun 21.645 (Eng to C.Am 1200-1300) was SIO455 at 1205 in Edinburgh; RAI Rome 21.520/21.535/21.710 (It [Home Service relay to Africa, Lat America & USA] 1330-1700, Sun only) 35553 at 1402 by David Edwardson in Wallsend; HCJB, Quito 21.455 (Eng u.s.b. + p.c.) 55444 at 1545 by Ronald Kilgore in Co.Londonderry; R.Japan via Moyabi 21,700 (Jap to M.East, Eu, Africa 1600-1700) 35433 at 1600 by Darren Beasley in at 1000 by **Varieti Beastey** in Bridgwater; WYFR via Okeechobee 21.615 (Eng to Eu, Africa 1600-1700) 24222 at 1631 by **Vera Brindley** in Woodhall Spa; also 21.500 (Eng to Eu, Africa 1700-1900) 33333 at 1700 by Sheila Hughes in Morden; BBC via Ascension Is 21.660 (Eng to Africa 0730-1745) SIO333 at 1711 by

J: Eddie McKeown, Newry. K: Mary McPhillips, Co.Monaghan. L: Roy Merrall, Dunstable.
M: George Millmore, Wootton, IoW.
N: Fred Pallant, Storrington. nv: rred Pallant, Storrington.

C: Harry Richards, Barton-on-Humber.
P: Tom Smyth, Co.Fermanagh.
C: Andrew Stokes, Leicester.
R: Phil Townsend, E.London.

Julian Wood in Elgin; R.Nederlands via Bonaire 21.590 (Eng to Africa 1730-2025) 44444 at 1752 by

Howard Seddon in Wigan.
Broadcasters using the 17MHz (16m) band during the morning include Channel Africa, Johannesburg 17.710 (Eng to Africa 0600-0700) 44344 at 0653 in Norwich; R.Australia via Darwin 17.695 (Eng to S.Asia 0700-0900) 22222 at 0808 in Newry; R.Pakistan, Islamabad 17.900 (Eng to Eu 0800-0845) 44444 at 0820 in Lisnaskea; R.Japan via Yamata 17.860 (Eng to Oceania 0900-1000) 23332 at 0906 in Middlesbrough; AIR Delhi 17.387 (Eng to Aust, NZ 1000-1100) 22222 at 1025 by **Robert**Connolly in Kilkeel; BBC via Mayhe 17.885 (Eng to E.Africa 0800-1400) 13231 at 1030 in Chester; RTM via Tanger 17.815 (Fr, Eng, Sp 1045-1400) 54544 at 1100 by **Ross Lockley** in Stirling; R.Pakistan, Islamabad 17.900 (Eng to Eu 1100-1120) 34444 at 1101 in E. Worthing.

Those noted after mid-day were R.Norway Int, Oslo 17.830 (Eng to? 1200-1230 Sun) 33333 at 1200 by Clare Pinder in Appleby: R. Tashkent, Uzbekistan 17.745 (Eng to Eu 1200-1228) 33333 at 1216 by Leo Barr in Sunderland; R.Romania Int, Bucharest 17.720 (Eng to Eu 1300-1400) 44444 at 1300 in Morden; Africa No.1, Gabon 17.630 (Fr, Eng to W.Africa 0700-1600) 45444 at 1550 in Storrington; BBC via Antigua 17.840 (Eng to S.Am 1400-1615) 54333 at 1552 in Bushey Heath; WEWN, Birmingham 17.510 (Eng to Eu 1600-1700) 55433 at 1600 in Co.Londonderry; RFI via Issoudun

	Station	Country	Power (kW)	Listener	Freq	Station	Country	Power (kW)	Listener	Freq kHz	Station	Country	Power (kW)	Listener
	Hof-Saale (BR)	Germany	0.2	B*,H*	837	COPE via ?	Spain	?	L*,0,P*,S*	1233	Tanger	Morocco	200	0"
	Hof/Hurzburg (BR) Ain Beida	Germany Algeria	0.2 600	R* F,H*,L*,O*,U	837 846	Kharkov Rome	Ukraine Italy	1 50 540	U* B,F*,H*,P*,S*,U	1233 1242	Virgin via ? Marseille	UK France	? 150	B,D,K,L,O*
	Torshavn	Faroe Is.	100	0	855	R.Bucharest	Roumania	750	F*	1242	Virgin via ?	UK		B,0
	Leipzig	Germany	100	B,F*,O*,P*,S,U*,V*	855	RNE1 via ?	Spain	?	G*,0,P*,S*,V*	1251	Marcali	Hungary	500	P*,U*
	RNE5 via ?	Spain	?	0*,P*,S*	864	Yerevan	Armenia	150	C* F*.R*	1251	Tripoli	Libya		F,0*
	Beromunster Wavre	Switzerland Belgium	500 150/50	B,G*,M,O,P,S,U	864 864	Santah Paris	Egypt France	500 300	B,O,P*,S*,U,X	1251 1251	Huisberg Porto	Netherlands Portugal	10	0.
		Hungary	2000	F*,0,P*,U	864	Errachidia	Morocco	15	0.	1260	SER via ?	Spain		0°,P°,S°
	Conamara	Ireland (S)	2	0	864	Socuellamos(RNE1		2	H*,0*,P*,S*	1260	Virgin R, Guildford	UK		B,L,M
		Morocco	600	0*,S* F*,L*,0*,P*,S*,U	873	Frankfurt(AFN)	Germany	150	D*,H*,K*,L*,	1269	Neumunster(DLF)	Germany		B,E,G*,O*,P*,
	Les Trembles Bayreuth(OLF)	Algeria Germany	200	B,G*,H*,O,P*,U*	873	Zaragoza(SER)	Spain	20	0°,P°,S°,U°	1269	COPE via ?	Spain		S*,U*,V,W*
		Saudi Arabia		R*	873	Enniskillen(R.UI)	UK	1	J,0,U	1278	Strasbourg	France		S*
		Finland	100	S.	882	COPE via ?	Spain	?	P*,S*,U*	1278	Dublin/Cork(RTE2)	Ireland (S)		G*,0,P*,S,U,V*,X
		Germany	20	H* O*,P*,U,V*	882 882	Washford(BBC)	UK Yugoslavia	100 300	L,P*,S	1287 1287	Litomysl(RFE) Lerida(SER)	Czech Rep.		P*,S*,U* O*,P*,U*
	RNE5 via ? Berlin	Spain Germany	100	H*,0*,P*,Q*	891	Titograd Algiers	Algeria	600/300	H*,0*,P*,S*,U*	1296	Pirsagat	Spain Azerbaijan	150	0-,r-,u-
Т		Ireland (S)	500	B,E,H*,I*,O,S,U,V	891	Huisberg	Netherlands	20	P*	1296	Valencia(COPE)	Spain		0*,P*,Q*,U*
	RNE5 via ?	Spain	?	0*,5*	891	Vila Moura	Portugal	10	0*	1296	Orfordness(BBC)	UK	500	P*
		Germany Spain	500 50	B,L*,O,P*,S,U B,L*	900 900	Milan COPE via ?	Spain Spain	600	F*,0*,P*,U* O*,P*,U*	1305 1305	Marche Rzeszow	Belgium Poland		U P*,S*
	Paris(FIP)	France	8	B,L,P°,S,X	900	Qurayyat	Saudi Arabia	1000	F*,R*,S*	1305	RNE5 via ?	Spain		0*,P*,U
+		Spain	200	B,G*,H*,O,P*,S*,U,V	909	Mallorca(RNE5)	Spain	10	0°,0°	1314	Kvitsoy	Norway		B,G*,O,P*,S,U,V*
	Gafsa Oumfries(BBCScot)	Tunisia	350 2	F°,S°	909 909	B'mans Pk(BBC5) M'side Edge(BBC5)	UK	140 200	S G	1314 1323	RNE5 via ? Wachenbrunn(RMWS)	Spain Germany		0*,P* C,G*,O,P*,
		Germany	1000/400	•	918	R.Ljubljana	Slovenia	600/100	C*,F*,O*,S*,U	1323	YYACIIEIIDIUIII(NMYY3)	Germany		U*,W*
		Morocco	100	B,H*,O*,S*	918	Madrid(R.Int)	Spain	20	0*,P*,S*,U	1323	Safi	Morocco		0.
		Portugal	100	0,P*,S*	927	Wolvertem	Belgium	300	B,O,P*,S,U	1332	Palermo	Italy	10	F
+	Lyon	Saudi Arabia France	2000 300	R* 0.P*	927 927	Evora(RRÉ)	Portugal Turkey	200	0,P*,R* B*,0*,R*	1332	Rome Lisnagarvey(BBC)	Italy Ireland (N)		C.P°.S°.U*.W*
		Spain	50	0*,P*,S*,V*	936	Bremen	Germany	100	P*,S*,U,V*	1350	Nancy/Nice	France		G*,O,P*,S*
	Sousse	Tunisia	10	F	936	Venezia	Italy	20	S*	1359	Melilla	Morocco	5	P*
		Ireland (S)	100 300	B,H*,K,O,S,U,V	936	Agadir BNES via 2	Morocco	600	0* 0*.P*	1359 1368	Arganda (RNE-FS) Foxdale(Manx R)	Spain		0*,R*,U,V*
	Sebaa Aioun RNE1 via ?	Morocco	10	0*,5*	936 936	RNE5 via ? Lvov	Spain Ukraine	500	F*,U	1368	Catania	Italy	20	0*,G*,L*,O,P,S*,U,
1	Sarajevo	Yugoslavia	600	F*	945	Toulouse	France	300	0,P*,V*	1377	Lille	France	300	B.O,S,U*
	Wayre	Belgium	80	B,L,M,D,P*,S,U	954	Brno(Dobrochov)	Czech Rep.	200	P*,U,V*	1386	Athens	Greece		B*,F,O*,R*
	Batra RNE1 via ?	Egypt Spain	2000	F*,0*	954 963	Madrid(CI) Pori	Spain Finland	20 600	H*,0*,P*,U B,0*,P*,S*,U	1386 1395	Kaliningrad Lushnje(Tirana)	Russia Albania		G*,K*,L*,P*,S* F*,L*,P*,S*,U*,W*
		Spain	50	P*,S*,U*	963	Paris	France	8	\$	1402	Tripoli	Libya		F,0*
	Dannenberg(NDR)	Germany	100	V*	963	Tir Chonaill	Ireland (S)	10	0,5*	1404	Ajaccio	France	20	F
	Vigra Sta Isabel	Norway	100 50	0,P*,S*,U 0*	963 963	Seixal(RRE)	Portugal	10 200	0°	1404 1413	Brest Masirah (s(BBC)	France Oman	20 1500	G*,0,P*,S,X
		Portugal Tunisia	600	EP*,S*	963	Tunis-Ojedeida Hamburg(NOR)	Tunisia Germany	300	B.H*,P*,U,X	1413	RNE5 via ?	Spain	?	0*.P*
	Praha(Liblice)	Czech	1500	B,F*,S	972	RNE1 via ?	Spain	?	0*,P*,S*	1422	Heusweiler(SR)	Germany	1200/600	G*,0*,P*,S*,U,W*
	RNE1 via ?	Spain	?	G*,H*,O,P*,S,U	981	Alger	Algeria	600/300	0°,P°,S°,U,W°	1431	Nikolayev	Ukraine	400	I*,V*
	Tobruk RNE1 via ?	Libya Spain	300 10	F°	990	Berlin R.Bilbao(SER)	Spain Spain	300	0*.P*	1440	Kyzylorda Marnach(RTL)	Kazakhstan Luxembourg	1200	R* I*,0",5",U"
		UK	500	F*,H*,L*,P*,S	990	Tywyn(BBC2)	UK	1	D*,0,W*	1440	Damman	Saudi Arabia		0*.P*
		Germany	250	0°,P°,U°	999	Delimara	Malta	5	F	1449	Berlin	Germany		0,P*,U
		Italy	120	F,H*	999	Madrid(COPE)	Spain	50	0°.P°.V°	1449	Catania	Italy	6	F
	Madrid(RNE5) Wrexham(BBCWales)	Spain UK	20	0*,P*,S*,V* B.L.U	1008	Las Palmas(SER) Kerkyra, Corfu Is.	Gran Canaria Greece	? 50	0,P*.R* R*	1449 1458	Redmoss(BBC4) Lushnje(Tirana)	UK Albania	500	0°
	Bodensees'dr(SWF)	Germany	300/180	0",P",S",U,V"	1008	Flevo(Hilv-5)	Holland	400	B,E*,O,P*,S	1467	Esfahan	Iran	200	S*
	Lisboa	Portugal	135	0,5	1017	Rheinsender(SWF)		600	B,F*,G*,O*,P*,S*,V,W*	1467	Monte Carlo(TWR)	Monaco		L*,0,P*,S*,U,V*
		Spain	10 600	U* F*.H*.S*	1017 1026	Burgos(RNE5) Graz-Oobl	Spain Austria	100	0*,P*	1476 1481	Wien-Bisamberg Oubai	Austria UAE		G*,P*,S*,U O
	Marseille Lopic(R10 Gold)	France Holland	120	L*,0,P	1026	SER via ?	Spain	?	L,0	1485	SER via ?	Spain		0
	Benghazi	Libya	100	F	1035	Tallinn	Estonia	500	V	1485	Bournem'th(BBC1)	UK	2	S*,V
	Bode Hof-Saafe	Norway Germany	10	U B	1035	Caltanissetta Milan	Italy	2 50	F 0*	1494 1494	Clermont-Ferrand	France	20	0,W
	Sevilla(RNE1)	Spain	100 500	B,F,G*,H*,O,P*,S*,U	1035	Lisbon(Prog3)	Italy Portugal	120	0*.P*	1494	Amman St.Petersburg	Jordan Russia		0*,P*,U
	Kairouan	Tunisia	10	F	1044	Dresden	Germany	250	0°,P°	1503	Stargard	Poland	300	A*,L*,P*,S*
	Beograd	Yugoslavia	2000	F,H*,P*,S*	1044	Sebaa-Aioun	Morocco	300	0°,P°	1503	RNE5 via ?	Spain	?	0* A*.G*.L*.D.P*.
-	Ain el Hamam Berlin	Algeria	5 250	0.	1044	S.Sebastian(SER)	Spain Romania	1000	0*,5*	1512	Wolvertem	Belgium	600	S,T,U*,V*
	Viseu(ROP1)	Portugal	10	0.	1053	Zarogoza(COPE)	Spain	10	0*,0*	1512	Palermo	Italy	2	F
		UK	1	V	1053	Droitwich(BBC1)	Uk	150	G,S	1512	Jeddah	Saudi Arabia		0*,R*
	Flensburg(NDR) Monte Carlo	Germany Monaco	5 300	B,P*,R* R*	1062 1062	Kalundborg Cagliari	Denmark	250 25	B,0*,P*,S*,X	1512 1521	R.Ukraine Int. R.Beijing	Ukraine China	? 500	0*,R* R*
	Presov	Slovak Rep.	400	H*	1062	Diyabakir	Turkey	300	0*,R*	1521	Kosice(Cizatice)	Slovakia	600	p•
	Zamora(RNE1)	Spain	10	0*,P*	1071	France-Inter.	France	?	B,P*,S,W*	1521	Ouba	Saudi Arabia	2000	F,0*,R*,U
	Rennes 1	France	300	B,C,H*,K,M,O,	1071 1080	Bilbao(EI) Katowice	Spain Poland	5 1500	0.	1521 1530	R.Manresa(SER) Vatican R	Spain	2 150/450	0.
	Laayoune	Morocco	600	P*,S*,U,W* L*,O*	1080	Toledo(OCR	Spain	5	P*,S* 0*	1530	Vatican K Mainflingen(DLF)	Italy Germany	150/450 700	F*,O,P*,S*,U*,V* G*,O*,P*,S*,U
	Langenberg	Germany	200	E, S	1080	SER via ?	Spain	?	0*,P*,U	1557	Nice	France	300	Q,Ú*,W
	Norte	Portugal	100	0°,P°,Q°	1089	B'mans Pk(BBC1)	UK	150	G.S	1557	Cyclops(DW)	Malta	600	F
	Sfax Lots Rd,Ldn(BBC4)	Tunisia UK	200 0.5	F,S* H*,K,S,V	1098 1098	Nitra(Jarok) . RNE5 via ?	Slovakia Spain	1500	P*,S* 0*,P*	1566 1566	Mayak Sfax	Russia Tunisia	? 1200	P°,R* F,O*,P*
	Cork(RTE1)	Ireland (S)	10	0,0	1107	AFN via ?	Germany	10	D*,K*,P*	1575	Genova	Italy	50	F,P*,T,S*,U*
	RNE1 via ?	Spain	?	H*, 0, P*, S*, U*, V*	1107	RNE5 via ?	Spain	?	0°,P°,S,W°	1575	SER via ?	Spain	5	O,R
	Paris Poznan	France Polend	300	S F*.G*.0*.P*.S*.U.V*	1107	Wallasey(BBC1) Palermo	UK Italy	0.5	U,W	1575 1584	Villanueva(OCR) SER via ?	Spain Spain	5	R* 0
1		Spain	500	F*,G*,O*,P*,S*,U,V*	1116	Pontevedra(SER)	Spain	5	0°,P*,U,V*	1593	Matruh	Egypt	10	R*
	Petric	Bulgaria	500	F*	1125	La Louviere	Belgium	20	P*,S*	1593	Dnipropetrovsk	Ukraine	5	R
	Flevo(Hilv2)	Holland	900/200	B,E*,H*,M,O,P*,S,U	1125	Deanovec	Croatia	100	C°	1602	SER via ?	Spain	?	S*
	Braunschweig(DLF) Lugoj	Germany Romania	800/200 400	B,E,G*,O*,P*,S,V* F*,R*,S*	1125 1125	RNE5 via ? Llandrindod Wells	Spain UK	1	0* U	1602 1611	Vitoria(EI) Vatican R	Spain	10 15	0,U* B*,F*,R*
	Bilbao(EI)	Spain	5	0*	1134	Zadar	Croatia	600/1200	C*,F,Q*,S*,W*,X					17-7-
1	Redruth(BBC4)	UK	2	P°.S	1134	COPE via ?	Spain	2	0*,P*,S*		Entries marked * we		g darkness	. All other entries
1	Sottens Abis	Switzerland Egypt	500 500	C,F*,L*,O*,P*,S*,U,V*	11 43 1143	AFN via ? Stuttgart(AFN)	Germany	10	0 P*	logge	d during daylight or a	it dawn/dusk.		
	Enniskillen(BBC4)	Ireland (N)	1	P*	1143	Messina	Italy	6	P*	line	eners:			
	RNE1 via ?	Spain	?	G*,L,Q*,P*,Q*,S*	1143	Reus(COPE)	Spain	2	0.		eners: îm Allison, Middlesb	orough.		
	Burg	Germany Portugal	1000	E,P*,U	1152 1161	RNE5 via ? Strasbourg(FInt)	Spain France	10 200	0*.P*.W*	B: 1	ed Bardy, N.London			
		Saudi Arabia		2*	1170	Vila Real	Portugal	10	0*, , , , , , , , , , , , , , , , , , ,		eo Barr, Sunderland.	a comb		
	Miramar(R.Porto) Dammam	Syria	600	0*.R*	1170	Beli Kriz	Slovenia	300	R*		live Boutell, Doverce era Brindley, Woodh			
	Miramar(R.Porto) Dammam Tartus		300	S,U P*	1179	SER via ?	Spain	? 600	P*,W* B,E,G*,K*,M,O,P*,	F: T	m Bucknall, Malta.			
	Miramar(R.Porto) Dammam Tartus Limoges	France		E*	1179	Solvesborg	Sweden	600	S*,U,V*,W*		Martin Dale, Stockpor	rt.		
	Miramar(R.Porto) Dammam Tartus		5 500		1188	Kuurne	Belgium	5	B,0°,P°,S,X		lohn Eaton, Woking. lec Griffiths, Inverne:	ss.		
	Miramar(R.Porto) Dammam Tartus Limoges Lingen(NDR) Kavala(VOA) Sevilla(SER)	France Germany Greece Spain	500 20	0*,P*,S*,U*,V*		Dalahaah - sh/MDD) Germany	5	R*		erry Haynes, Bushey			
	Miramar(R.Porto) Dammam Tartus Limoges Lingen(NDR) Kavala(VOA) Sevilla(SER) Munchen-Ismaning	France Germany Greece Spain Germany	500 20 300	0*,P*,S*,U*,V* B,P*	1188			135	S* p*	K: 8	imon Hockenhull, E.			
	Miramar(R.Porto) Dammam Tartus Limoges Lingen(NDR) Kavala(VOA) Sevilla(SER) Munchen-Ismaning Ajlun	France Germany Greece Spain Germany Jordan	500 20 300 2000	0*,P*,S*,U*,V* B,P* F*	1188	Szolnok	Hungary							
	Miramar(R.Porto) Dammam Tartus Limoges Lingen(NDR) Kavala(VOA) Sevilla(SER) Munchen-Ismaning Ajlun RNE1 via ?	France Germany Greece Spain Germany Jordan Spain	500 20 300 2000 ?	0*,P*,S*,U*,V* B,P*	1188 1197	Szolnok Munich(VOA)	Germany	300			heila Hughes, Morde	in.		
	Miramar(R.Porto) Dammam Tartus Limoges Lingen(NDR) Kavala(VOA) Sevilla(SER) Munchen-Ismaning Ajlun RNE1 via ? Supple, Macedonia Madrid(SER)	France Germany Greece Spain Germany Jordan Spain	500 20 300 2000 ? 1000 20	0*,P*,S*,U*,V* B,P* 0*,P*,U*,V* F* P*,U	1188	Szolnok		?, 1	B,0,M,0,P*,S K	M:	heila Hughes, Morde Rhoderick Illman, Oxi	in. ted.		
	Miramar(R.Porto) Dammam Tartus Limoges Lingen(NDR) Kavala(VOA) Sevilla(SER) Munchen-Ismaning Ajlun RNE1 via ? Skopje, Macedonia Madrid(SER) We sterglen(BBC)	France Germany Greece Spain Germany Jordan Spain Greece Spain UK	500 20 300 2000 ? 1000 20 100	0*,P*,S*,U*,V* B,P* F* 0*,P*,U*,V* F* P*,U K*,P*,S	1188 1197 1197 1197 1206	Szolnok Munich(VOA) Virgin via ? Cheltenham(V) Bordeaux	Germany UK UK France	?, 1 100	B,0,M,0,P*,S K 0,P*,S*	M: N: F	heila Hughes, Morde Rhoderick Illman, Ox Ronald Kilgore, Co.Lo	n. ted. ndonderry		
	Miramar(R.Porto) Dammam Tartus Limoges Lingen(NDR) Kavala(VOA) Sevilla(SER) Munchen-Ismaning Ajlun RNE1 via ? Skopje, Macedonia Madrid(SER) Westerglen(BBC) Batra	France Germany Greece Spain Germany Jordan Spain Greece Spain UK Egypt	500 20 300 2000 ? 1000 20 100 450	0",P",S",U",V" B,P" F" 0",P",U",V" F" P",U K",P",S F*,O",S	1188 1197 1197 1197 1206 1206	Szolnok Munich(VOA) Virgin via ? Cheltenham(V) Bordeaux Wroclaw	Germany UK UK France Poland	?, 1 100 200	B,O,M,O,P*,S K O,P*,S* P*	M: N: F O: F P: E	heila Hughes, Morde Rhoderick Illman, Oxi Ronald Kilgore, Co.Lo Paul Logan, Lisnaske ddie McKeown, Nev	in. ted. ndonderry a. vry.		
	Miramar(R,Porto) Dammam Tartus Limoges Lingen(NDR) Kavala(VOA) Sevilla(SER) Munchen-Ismaning Ajlun RNET via ? Skopje, Macedonia Madrid(SER) Westerglen(BBC) Batra Toulouse	France Germany Greece Spain Germany Jordan Spain Greece Spain UK Egypt France	500 20 300 2000 ? 1000 20 100 450 50	0*,P*,S*,U*,V* B,P* F* 0*,P*,U*,V* F* P*,U K*,P*,S	1188 1197 1197 1197 1206 1206 1215	Szolnok Munich(VOA) Virgin via ? Cheitenham(V) Bordeaux Wrocław Lushnje	Germany UK UK France Poland Albanía	?, 1 100 200 500	B,0,M,0,P*,S K 0,P*,S*	M: N: F O: F P: E Q: N	heila Hughes, Morde Rhoderick Illman, Ox Ronald Kilgore, Co.Lo Paul Logan, Lisnaske ddie McKeown, Nev Mary McPhillips, Co.l	n. ted. ndonderry a. vry. Vonaghan.		
	Miramar(R.Porto) Dammam Tartus Limoges Lingen(NDR) Kavala(VOA) Sevilla(SER) Munchen-Ismaning Ajlun RNE1 via ? Skopje, Macedonia Madrid(SER) Westerglen(BBC) Batra	France Germany Greece Spain Germany Jordan Spain Greece Spain UK Egypt France Italy Morocco	500 20 300 2000 ? 1000 20 100 450 50 25 25	0*,P*,S*,U*,V* 8,P* F* 0*,P*,U*,V* F* P*,U K*,P*,S F*,0*,S P*,U S* 0*	1188 1197 1197 1197 1206 1206 1215 1215 1215	Szolnok Munich(VDA) Virgin via ? Cheltenham(V) Bordeaux Wrocław Lushnje Castellon(CDPE) Virgin via ?	Germany UK UK France Poland Albania Spain UK	?, 1 100 200 500 2	B,O,M,O,P*,S K O,P*,S* P* F,P* B,D,G,I*,N,O,S,V,W*	M: N: F O: F P: E Q: M R: F	heila Hughes, Morde Rhoderick Illman, Oxi Ronald Kilgore, Co.Lo Paul Logan, Lisnaske ddie McKeown, New Mary McPhillips, Co.P loy Merrall, Dunstabl	on. ted. ndonderry a. vry. Monaghan. ie.		
	Miramar(R.Porto) Dammam Tartus Limoges Lingen(NDR) Kavala(VOA) Sevilla(SER) Munchen-Ismaning Ajlun RNEI via ? Skopje, Macedonia Madrid(SER) Westerglen(BBC) Batra Toulouse Trieste Rabat	France Germany Greece Spain Germany Jordan Spain Greece Spain UK Egypt France Italy Morocco Poland	500 20 300 2000 ? 1000 20 100 450 50 25 25 300	0*,P*,S*,U*,V* B,P* F* 0*,P*,U*,V* F* P*,U K*,F*,S F*,0*,S P*,U S* 0* P*,U	1188 1197 1197 1197 1206 1206 1215 1215 1215	Szolnok Munich(VOA) Virgin via ? Cheltenham(V) Bordeaux Wroclaw Lushnje Castellon(COPE) Virgin via ? Vidin	Germany UK UK France Poland Albania Spain UK Bulgaria	?, 1 100 200 500 2	B,O,M,O,P*,S K O,P*,S* P* F P* B,D,G,I*,N,O,S,V,W* F,P*,S*	M: N: F O: F P: E Q: M R: F S: G	heila Hughes, Morde Rhoderick Illman, Ox Ronald Kilgore, Co.Lo Paul Logan, Lisnaske ddie McKeown, Nev Mary McPhillips, Co.l	in. ted. ndonderry a. vry. Monaghan. ie. otton loW.		
	Miramar(R.Porto) Dammam Tartus Limoges Lingen(NDR) Kavala(VOA) Sevilla(SER) Munchen-Ismaning Ajlun RNE1 via ? Skopje, Macedonia Madrid(SER) Westerglen(BBC) Batra Toulouse Trieste Rabat	France Germany Greece Spain Germany Jordan Spain Greece Spain UK Egypt France Italy Morocco	500 20 300 2000 ? 1000 20 100 450 50 25 25	0*,P*,S*,U*,V* 8,P* F* 0*,P*,U*,V* F* P*,U K*,P*,S F*,0*,S P*,U S* 0*	1188 1197 1197 1197 1206 1206 1215 1215 1215	Szolnok Munich(VDA) Virgin via ? Cheltenham(V) Bordeaux Wrocław Lushnje Castellon(CDPE) Virgin via ?	Germany UK UK France Poland Albania Spain UK	?, 1 100 200 500 2	B,O,M,O,P*,S K O,P*,S* P* F,P* B,D,G,I*,N,O,S,V,W*	M: F O: F P: E Q: M R: F S: G T: C U: M	heila Hughes, Morde Rhoderick Illman, Oxt Ronald Kilgore, Co.Lo Paul Logan, Lisnasker ddie McKeown, Nev Mary McPhillips, Co.P loy Merrall, Dunstablieorge Millmore, Wo	in. ted. ndonderry a. vry. Monaghan. e. otton loW. Appleby. bury.		



Your regular, in depth, 10 page newsletter with news of Radio Caroline, UK Radio, Dutch Radio, Satellite Radio, Irish Radio, pirate stations and more!!!

postal order or bank note (if you are providing the SAE's

SUREDATA

OFFICE & AFTER HOURS AMSTRAD REPAIRS AND SECOND USER SALES

NEW! NEW! NEW!

Badger PCs from a 386 SX40 to a 486 DX2-66, from a Base Unit to a Complete System. We can now offer you the best of the Badger range, starting from as low as £335 delivered to your door. So don't hesitate or procrastinate for you might be too late. Phone for your guide to Badgers set today.
REPAIRS. Phone for a diagnosis and estimate

UNIT 5, STANLEY HOUSE, STANLEY AVENUE, WEMBLEY, MIDDX HAD 4JB

Find out what really is available in PD & Shareware — ham radio, graphics, business, scientific, electronics, maths, education, etc. You'll find them all here, everything you need in one book. Thousands of the best PD and shareware programs for DOS and Windows, described in detail with the hardware requirements for each. This is probably the most complete and up-to-date shareware reference book available taday.

For your copy, send £2.50 by cheque, PO, cash or pay by Access/Visa to: PDSL, Winscombe Hse, Beacon Road, Crowborough, Sussex TN6 1UL. Tel: 0892 663298 Fax: 0892 667473

Satellite Components Catalogue

ecifications & Applications for all the components I're ever likely to need from 3 to 13 GHz. Including

RAC Satellite £1.95

0642 468145 Fax 0642 440927 The merce Way Skippers Lane Middlesbrough To

HE AVIATION HOBBY CENTRE

1st FLOOR. MAIN TERMINAL BUILDING. **BIRMINGHAM INTERNATIONAL AIRPORT BIRMINGHAM B26 3QJ** Terespone: 021 782 2112 or 021 782 6560

OPEN 7 DAYS A WEEK (including bank holidays)

Why not pay us a visit and watch the aeroplanes at the same time. We have two shops, one on the first floor by Mag-Lev (have a free ride to BR station and back) and one in the Airport's Viewing Gallery (Viewing Gallery open everyday – Admission 50p).

Airband Radios from £9.95 and Scanners from £190.00 plus a variable selection of good secondhand and part exchange models usually available.

We stock radios by Fairmate, Jupiter, Icom, Uniden, Steepletone, Texet etc., Models and Prices to suit you.

Come and see the finest range of books on Aircraft and associated subjects there is, by publishers such as Ian Allan, Airlife, Putnam, PSL, Haynes, MCP and many more. Air Maps, Frequency Charts, Books on ATC, even books on how to fly a Cessna or a Jumbo Jet, we stock 'em all. Books for the Student Pilot and PPL, Checklists, Flight Cases, current Topo Charts always in stock, Nav-Flight Computers and much more. We also stock aviation postcards, posters and badges (callers only). Can't visit? Then send £1 for our mail order catalogue or telephone us on:

021 782 2112 or Fax: 021 782 6423

We accept all major Credit Cards and Cheques with Bankers Card Number (up to £500 for Personal Callers with I.D.)

IAVIATIO

THE AIRBAND SPECIALISTS 0274-732146

This "new" receiver is exactly the same as the AR2000 receiver. Both the AR2000 & HP2000 are manufactured by the same company, the CAMNIS HCS-010 is just another badge on the same radio. Supplied accessories are flexible antenna, 4 x AA nicads, Manis AC charger, 12V DC cigar lead, carry case & strap together with an earpiece, we are also including one of our leather

inc VAT & Carriage

YUPITERU VT-225 £249.00 INCLUDING

FREE LEATHER CARRY CASE WORTH £14.99

carry cases FREE.

If aviation is your interest and you are looking for advice on a new scanner or perhaps an antenna then please feel free to give us call and have a chat. We are more than happy to talk with you about your interests whether they be civil, military or HF. If you would like a catalogue please send a large SAE and we will get one to you by return - Thanks.

VHF/UHF Frequency Lists

Our latest, February 1994 edition of our airband guide should be available by now. If you are not familiar with our guide we include a wealth of information not found in any other airband publication and on top of all that it's always the most accurate and up to date airband guide available.

VHF/UHF Guide: £7.50 inc. p&p

CARLTON WORKS, CARLTON STREET BRADFORD, WEST YORKSHIRE BD7 1DA

Freq (kHz)	Station	ILR BBC	e.m.r.p (kW)	Listener	Freq (kHz)	Station	ILR BBC	e.m.r.p (kW)	Listener
558	Spectrum R	1	7,50	A,E,L,M,P	1242	Isle of Wight R.	1.	0.50	E,G,J*,L
585	R.Solway	В	2.00	A,J,M	1251	Saxon R. (SGR)	1	0.76	A,E,J*,K,N*,P
603	Cheltenham(CD603)	1	. 7	A,E,G,L,M,P	1260	Brunel R (Cl.Gold)	- 1	1.60	L
603	Invicta SG (Coast)	1	0.10	A,E,H°,J°,L,P	1260	Marcher Snd (Gold)	I	0.64	D,M
630	R.Bedfordshire(3CR)	В	0.20	A,E,G,I,L,M,P	1260	Sunrise R	1	0.29	A,L,O
630	R.Cornwall	В	2.00	B,E,J*,L	1278	Bradford (Gt.Yks)	T	0.43	A,E,L
657	R.Clwyd	В	2.00	A,E,L,M,O,P	1305	Barnsley (Gt.Yks)	1	0.15	D,E
666	DevonAir R	1	0.34	A,E,G,L	1305	Red Dragon (Touch)	1	0.20	A.E.L.P
666	R. York	В	0.80	A,E,P	1323	R.Bristol (Som.Snd)	B	0.63	E,K*,P
729	BBC Essex	В	0.20	A,E,H,I,P	1323	Brighton (SCR)	1	0.50	A,E,H,L,M,P
738	Hereford/Worcester	В	0.037	A,E,G,L,M,P	1332	Hereward R.(WGMS)	1	0.60	A,E,K*,0,P
756	R.Cumbria	В	1.00	E,J	1332	Wiltshire Sound	В	0.30	E,F,J*,L,M,P
756	R.Maldwyn	L	0.63	A,E,G,L,M	1359	Essex R.(BreezeAM)	1	0.28	A,E,K,P
765	BBC Essex	В	0.50	A,E,H,J*,L,M,P	1359	Mercia Snd(Xtra-AM)	1	0.27	E,M,0*
774	R.Kent	В	0.70	A,E,H,I*,L,P	1359	Red Dragon (Touch)	. 1.	0.20	J*
774	R.Leeds	В	0.50	K _a	1359	R.Solent	В	0.85	I
774	Gloucester (3CSG)	1	0.14	E,L,M	1368	R.Lincolnshire	В	2.00	E,0,P
792	Chiltern (S.Gold)	1	0.27	A,E,I,L,P	1368	R.Sussex & Surrey	В	0.50	A,E,H*,L,P
792	R.Foyle	В	1.00	J*	1368	Wiltshire Sound	В	0.10	E,J*,L,M
801	R.Davon	В	2.00	A,E,G,J,L,M,P	1413	Sunrise R.	1	0.125	A,E,F,H*,L,P
828	Chiltern (S.Gold)	1	0.20	A,E,I,P	1431	Essex R.(BreezeAM)	1	0.35	A,B*,E,J*,K,L,M,P
828	R.WM	В	0.20	M	1431	R 210 (Cl.Gold)	1	0.14	E.L.P
828	2CR (Cl.Gold)	1	0.27	G,L,P	1449	R.Peterboro/Cambs	В	0.15	J*,L,O,P
837	R.Cumbria/Furness	В	1.50	M	1458	R.Cumbria	В	0.50	J*
837	R.Leicester	8	0.45	A,E,I,L,M,O,P	1458	R.Devon	В	2.00	L,P
855	R.Devon	B	1.00	L	1458	Radio WM	В	5.00	M,0
855	R.Norfolk	В	1.50	A,E,I,P	1458	Sunrise R.	1	50.00	A,C*,D*,E,H*,J*,L,P
855	Sunshine R	1	0.15	A,E,G,M,P	1476	County Sound	1	0.50	A,B,E,H*,K*,L,M,P
873	R.Norfolk	В	0.30	A,E,I,L,M,P	1485	R.Humberside	В	1.00	E,F
936	Brunel R (Cl.Gold)	L	0.18	E,L,M,P	1485	R.Merseyside	В	1.20	D,E,J*,K,M
945	R.Trent (Gem AM)	1	0.20	A,D,E,J*,L,M,O,P	1485	R.Sussex & Surrey	В	1,00	A,E,L,P
954	DevonAir (Cl.Gld)	1	0.32	J*,L,P	1503	R.Stoke-on-Trent	В	1.00	C°,D,E,J°,L,M,P
954	R.Wyvern (WYVN)	1	0.16	E,M,P	1521	Reigate (Cty Snd)	1	0.64	A.B,E,H*,K*,L,M,P
990	WABC (Nice & Easy).	1	0.09	E,M,N*,P	1530	Sheffield (Gt.Yks)	1	0.74	D,E,J*,N*
990	R.Aberdeen	В	1.00	J*	1530	R.Essex	В	0.15	A,E,H,P
990	R.Devon	В	1.00	A,E,L,P	1530	R.Wyvern (WYVN)	1	0.52	E,J*,L,M
990	Hallam R.(Gt.Yks)		0.25	E	1548	Capital R (Cap G)	1	97.50	E,H*,L,N,P
999	R.Solent	В	1.00	E,H,L,P	1548	R.Bristol	В	5.00	J*,K*,L
999	R.Trent (Gem AM)	1	0.25	A,E,M,P	1548	Liverpool (City G)	1	4.40	M,D*
999	Red Rose (Gold)	1	0.80	В	1548	R.Forth (Max AM)	1	2.20	J.
1017	Beacon R (WABC)		0.70	A,D,E,L,M,P	1557	Chiltern R.(Gold)		0.76	B,E,J*,N
1026	Downtown R	1	1.70	N	1557	Southampton (SCR)	1	0.50	E,J*,L,M,P
1026	R.Cambridgeshire	В	0.50	A,E,H,L,P	1557	Tendring (Mellow)	1	?	P
1026	R.Jersey	В	1,00	E,H,I,L,P	1584	Kettering (KCBC)	1	0.04	C,E,P
1035	NorthSound R	1	0.78	E	1584	R.Nottingham	В	1.00	A.D.E.J*,0.P
1035	R.Kent	В	0.50	A,E,L,P	1584	R.Shropshire	В	0.50	E.M
1035	R.Sheffield	В	1.00	E	1584	R.Tay	1	0.21	J*
1035	West Sound R	1	0.32	J	1602	R.Kent	В	0.25	A,B*,E,H,I*,J*,L,N*,P
1107	Moray Firth R	L	1.50	A,E,J*,N*					
	R.Derby	В	1.20	A,C*,D,E,I,M,O,P					
1116	R.Guernsey	В	0.50	E,H,I,L.P					
1152	BRMB (Xtra-AM)		3.00	F*,M					kness. All other entries we
1152	LBC (L.Talkback R).		23.50	E,H*,L,P	logge	d during daylight or at da	wn/du	sk.	
1152	Piccadilly R(Gold).		1.50	D					
1152	R.Broadland		0.83	J*,P				4 60	
1161	Brunel R.(Cl.Gold).		0.16	E,L,M,P	Listen				erick Illman, Oxted.
1161	R.Bedfordshire(3CR)	В	0.10	A,E,P	A: Ted	Bardy, N.London.			McKeown, Newry.
1161	R.Sussex & Surrey	В	1.00	E,L,P		Barr, Sunderland.			McPhillips, Co.Monaghan
1161	R.Tay		1.40	C*	C: Cliv	e Boutell, Dovercourt.			ge Millmore, Wootton, IoW
1170	Hi Wycombe 1170AM	1	?	E.P		rtin Dale, Stockport.			tin Price, Shrewsbury.
1170	Portsmouth (SCR)	11	0.12	A,H,L,P		ry Haynes, Bushey Heatl	h.		Smyth, Co.Fermanagh.
1170	R.Orwell (SGR).	1	0.28	E		cis Hearne, N.Bristol.			ew Stokes, Leicester.
1170	Signal R.(S.Gold)	1	0.20	D,M		on Hockenhull, E.Bristol		P: John	Wells, East Grinstead.
1242	Invicta Snd(Coast)		0.32	A,E,H*,I;K,P		ila Hughes, Morden.			

17.620 (Eng to Africa 1600-1700) 24242 at 1610 in Woodhall Spa; HCJB, Quito 17.790 (Eng to M.East 1630-1800) 44334 at 1746 in Woking & 17.490 (Éng [u.s.b. + p.c.] 1900-2000) 24322 at 1925 in Bridgwater; RNB Brasilia, Brazil 17.750 (Port to Africa 1800-1920) SIO211 at 1815 in Macclesfield; R.Nederlands via Bonaire 17.605 (Eng to Africa 1930-2025) 55444 at 1940 by Michael Griffin in Ross-on-Wye.

Good DX reception has been noted in the 15MHz (19m) band by listeners in the UK. R. Australia via Carparvon on 15,170 (Eng. Chin, Cant to China, Korea 0900-1400) was 44333 at 0911 in Huddersfield. The signal on 15.565 (Eng to Asia 1100-1300) was 44444 at 1128 in Newry.

In the morning the BBC via Limassol 15,575 (Eng to M.East, India 0400-1500) was 44444 at 0750 by Robin Harvey in Bourne; R.Slovakia Int via Velke Kostolany 15.605 (Eng to Aust 0830-0857) 35443 at 0835 in Middlesbrough; BBC via Ascension Is 15.400 (Eng to W/C Africa 0815-1130) SIO333 at 0945 in Macclesfield; R.Moscow Int 15.345 (Eng WS 0830-1600) 43333 at 1045 in Rugby; SRI via Schwarzenburg 15.505 (Eng., Fr., Ger to Far East, SE.Asia 1100-1230) 23332 at 1109 in E. Worthing; R.Prague, Czech Rep 15.355 (Eng to Eu 1130-1157) SIO323 at 1130 in Co.Fermanagh.

In the afternoon, UAE R.Dubai 15.395 (Eng to Eu 1330-1350) was SIO344 at 1330 in Edinburgh; Israel R, Jerusalem 15.640 (Eng to Eu, USA 1400-1425) 45434 at 1400 in Rosson-Wye; RCI via Sines 15.325 (Eng to Europe, M.East, Africa 1430-1500) 54454 at 1435 in Norwich; ISBS Reykjavik 15.770 (Ic to N.Am 1410-1440) 44444 at 1435 in Lisnaskea; VOA via Tangier 15.205 (Eng to Eu, M.East, N.Africa 1500-2200) 53443 at 1550 in Co.Londonderry; R.Veritas Asia via Palauig 15.140 (Pil 1505-1530 [Eng ident 1529], Sat/Sun/Mon 1530-1600) 43433 at 1600 in Bridgwater; Vatican R. 15.090 (Eng to Asia 1600-1620) SIO212 at 1610 by John Sadler in Bishops Stortford; Channel Africa, Johannesburg 15.240 (Eng to W.Africa 1600-1755) 33333 at 1620 in Morden; China R.Int, Beijing 15.130 (Eng to E/S.Africa 1600-1657) 45444 at 1623 in Woodhall Spa; KCBI, Denton 15.725 (Eng to USA C.Am 1400-0000) 24222 at 1734 in Bushey Heath; Africa No.1 via Gabon 15.475 (Fr to W.Africa 1600-1900) 44444 at 1755 by Charles

Beanland in Gibraltan

Later, WINB, Red Lion 15.715 (Eng to Africa, Eu 1600-2100?) was 35533 at 1900 in Stirling; R.Rwanda, Kigali 15.340 (Fr 1800-2100) heard at 1925 in Dunstable; HCJB Quito 15.270 (Eng to Eu 1900-2000) SIO433 at 1930 in Rotherham; RNB Brazil

15.265 (Eng., Ger to Eu 1800-2020) 45433 at 1945 in Chester; WWCR Nashville 15.685 (Eng to Eu 1100-0000) SIO333 at 1945 by John

O'Halloran in Harrogate; BBC via Ascension Is 15.260 (Eng to S.Am 2000-0330) 45344 at 2001 in Woking; WYFR via Ókeechobee 15.566 (Eng. to Eu, Africa 2000-2200) 33222 at 2055 in Stalbridge; R.Havana, Cuba 15.165 (Eng to Eu 2100-2200) 34333 at 2100 in Oxted; RAE, Buenos Aires 15.345 (Eng, It, Fr, Ger to Eu, Africa 1800-2300) 34533 at 2100 in Wallsend.

There is also plenty to interest the listener in the 13MHz (22m) band! R. Australia's broadcasts are beamed to Asia, but they usually reach the UK well on 13.605 from Darwin (Eng., Chin. 0900-1400) 44333 at 0907 in Huddersfield; also 13.755 from Carnarvon (Kh, Eng to S.Asia 1230-1430) SIO344 at 1301 in Edinburgh

While beaming to other areas Monitor R.Int via KHBI, Saipan 13.615 (Eng to Oceania 0800-1000) was 45444 at 0830 in Stirling & via WCSN 13.770 (Eng [Fr Sun] to Africa 2000-2057) 33332 at 2030 in Stalbridge; SRI via Sottens? 13.635 (Eng., Fr., Ger to Far East 1100-1230) 32222 at 1111 in E.Worthing; ISBS Reykjavik 13.855 (Ic to N.Am 1410-1440) 44434 at 1435 in Lisnaskea; R.Nederlands via Flevo 13.700 (Eng to S.Asia 1330-1625) 54344 at 1540 in Norwich;

R.Pakistan, Islamabad 13.590 (Eng to M.East 1600-1630) 45334 at 1609 in Newry; VOA via Selebi-Phikwe 13.710 (Eng to Africa 1600-2200) 24322 at 1752 in Sunderland.

Some broadcasts to Europe in this band come from R.Austria Int via Moosbrunn 13.730 (Ger, Eng, Fr, Sp 0400-1700) SIO444 at 0830 by Francis Hearne in N.Bristol and 43434 at 1535 by George Tebbitts in Penmaenmawr; Croatian R, Zargreb 13.640 (Cr [Eng 1003-1006?]) at 1006 in Bridgwater; UAE R. Dubai 13.675 (Eng 1030-1100) SIO333 at 1052 in Rotherham; R.Bangladesh, Dhaka 13.614 (Eng 1230-1300) 24232 at 1230 in Bushey Heath; UAE R, Abu at 1230 in Disabley Realth, OAE A, Abu Dhabi, 13.605 (Ar 1600-1900) SIO433 at 1833 in Macclesfield; R.Kuwait via Kbad 13.620 (Eng 1800-2100) 25333 at 1950 in Chester; WHRI, South Bend 13.760 (Eng 1700-0000) 44444 at 2135 in Kilkeel; R.Havana, Cuba 13.715 (Sp [u.s.b. + p.c.] 2100-2300) 33433 at 2224 in Wigan.

R.Australia uses several frequencies in the 11MHz (25m) band. They include 11.910 from Shepparton (Eng to Pacific 0630-0900) SIO444 at 0815 by **Cyril Kellam** in Sheffield, 11.880 (Eng to Pacific 1630-2100) 53222 at 1625 in Bushey Heath & 11.695 (Eng to Pacific 1430-2055) SIO322 at 1940 in Rotherham; 11.660 (Eng to S.Asia 1430-1800) 35553 at 1610 in Wallsend & (Eng to China, Korea 1800-2100) SIO232 at 1900 in Harrogate;

Also logged here were Slovak R.Int via Velke Kostolany 11.990 (Eng to Aust 0830-0857) 33443 at 0834 in Middlesbrough; KTWR, Agana 11.805 (Eng to S.Pacific 0855-1000) 33222 at 0913 in E. Worthing; FEBC, Manila 11.690 (Eng to China, New Guinea 0900-1100) 13322 at 1005 in Sunderland; VOA via Udorn 11.785 (Chin to E.Asia 1100-1400) SIO111 at 1220 in Macclesfield; Voice of the Mediterranean, Malta 11.925 (Eng, Ar to N.Africa 1400-1600) 33333 at 1400 in Chester; RFI via Moyabi 11.705 (Eng to Africa 1600-1700) 42442 at 1603 in Co.Londonderry, R.Pakistan, Islamabad 11.570 (Eng to M.East 1600-1630) 44444 at 1612 in Newry; R.Kuwait via Kabd 11.990 (Ar to N.Africa 1315-1745) SIO455 at 1715 in Edinburgh; VOA via Selebi-Phikwe 12.080 (Fr to Africa 1830-2200) 34232 at 1955 in Oxted; UAE.R, Abu Dhabi 11.885 (Eng to USA 2200-0000) 43333 at 2243 in Wigan; BBC via Ascension Is 11.750 (Eng to S.Am 2200-0330) SIO444 at 2300 in Co.Fermanagh; R.Sweden via Horby? 11.910 (Eng to Pacific 2330-0000) 45544 at 2335 in Ross-on-Wye.

Some of the programmes for European listeners stem from HCJB Quito 11.835 (Eng 0700-0830) 54444 at 0810 in Norwich; R.Algiers Int via Bouchaoui 11.715 (Ar, Eng 1500-2100) 44434 at 1516 in Woodhall Spa; R.Kuwait via Kabd 11.990 (Eng 1800-2100, also to USA) 44444 at 1800 in Morden; R.Damascus, Syria 12.085 (Eng 2008-2108) 43334 at 2011 in Woking; R.Japan via Moyabi 11 925 (Eng 2100-2155) 55454 at 2120 in Bridgwater; AIR via Bangalore 11.620 (Eng, Hi 1745-2230) 44444 at 2150 in Kilkeel; VOFC Taiwan via Kilkeel; VOFC lalwari via Okeechobee, USA 11.915 (Eng 2200-2300) 43333 at 2212 in Bourne; RCI via Sackville 11.945 (Eng, Fr 2130-2300, also to M.East, Africa) 44434 at 2220 in Penmaenmawr; R.Nac da Amazonia, Brazil 11.780 (Port 09000200) 33333 at 2220 in Lisnaskea.

The **9MHz** (**31m**) band carries R.New Zealand's broadcasts to Pacific areas in the morning. Their 100kW signals from Rangataiki on 9.700 (Eng 0659-1206) often reach the UK. They were 22211 at 0915 in Stalbridge and 22442 at 1130 in Chester. Some of R.Australia's broadcasts in this band also reach the UK: 9.580 from Shepparton (Eng to Pacific 0730-2100) was 23322 at 1141 in Bushey Heath; 9.770 from Carnarvon (Eng to Asia 1430-1630) was 33543 at 1605 in Wallsend.

Amongst the many other log entries were SRI via Sottens? 9.885 (Eng, Fr, Ger to Far East, SE.Asia 1100-1230) 55545 at 1100 in Penmaenmawr; R.Jordan via Al Karanah 9.560 (Eng to Eu 1500-1730) 4223 at 1600 by **Bill Griffith** in W.London; R.Nederlands via Talata Volon 9.605 (Eng to Africa 1730-1925) SIO222 at 1800 in Co.Fermanagh; TWR Manzini 9.500 (Eng to E.Africa 1800-1845) SIO322 at 1821 in Dunstable; VOA via Gloria 9.760 (Eng to Eu 1700-2100) SIO444 at 1930 in Harrogate; Africa No.1, Gabon 9.580 (Fr to C.Africa 0430-2300) 34344 at 2100 in Storrington; Voice of Turkey, Ankara 9.445 (Eng to Eu 2100-2200) SIO222 at 2101 in Bishops Stortford; R.Cairo via Abis 9.900 (Eng to Eu 2115-2245) SIO222 at 2117 in Elgin; AIR via Delhi? 9.950 (Eng to Eu 2045-2230) 33333 at 2202 in Bourne; R.Bulgaria, Sofia 9.700 (Eng to USA 2245-0015) 54444 at 2326 in Wigan.

In the **7MHz (41m)** band R.Australia via Carnarvon 7.260 (Eng to S.Asia 1430-2100) was 54344 at 1555 by Alec Griffiths in Inverness and SIO322 at 1905 in Harrogate; VOA via Selebi-Phikwe 7.415 (Eng to Africa 1900-2200) SIO444 at 1922 in Rotherham; Voice of Nigerla, Ikorodu 7.255 (Eng, Fr, Ha to W.Africa) 42343 at 2000 in Newry; Israel R, Jerusalem 7.465 (Eng to USA 2230-2300) 55544 at 2240 in Bourne; R.Bulgaria, Sofia 7.455 (Eng to USA 2245-0015) SIO4444 at 2300 in N.Bristol; Voice of Turkey, Ankara 7.185 (Eng to USA 2300-0000) 53333 at 2335 in Norwich; WJCR, Upton 7.490 (Eng to E.USA 2100-1000) 33222 at 2345 in Stalbridge; WWCR, Nashville 7.435 (Eng to USA 0000-0100) 22222 at 0000 in Lisnaskea; WHRI, South Bend 7.315 (Eng to E.USA 2000-1300) 33333 at 0009 in Gibraltar.

While broadcasting to Europe, TWR Monte Carlo, Monaco 7.385 (Eng 0740-0920) was SIO444 at 0811 in Bushey Heath; Int Red Cross BS via SRI 7.210 (Eng 1100-1130, last Sun of month) 54444 at 1100 in Ross-on-Wye; Polish R, Warsaw 7.285 (Eng 1600-1655) 43343 at 1636 in Oxted; REE via Noblejas 7.275 (Sp 1900-2300) 45554 at 1940 in Wallsend; Voice of Greece via Avlis 7.450 (Gr, Alb, Bul, Rom, Serb 2000-2050) SIO455 at 2010 in Edinburgh; R.Tunisia Int via Sfax 7.475 (Ar 1800-2300) 54554 at 2040 in Bridgwater; AIR via Aligarh? 7.412 (Hi, Eng 1745-2230) 34443 at 2110 in Chester; R.Romania Int, Bucharest 7.195 (Eng, Ger 2100-2200) 54444 at 2140 in Middlesbrough; R.Ukraine Int, Kiev 7.195 (Eng 2200-2300) 53443 at 2200 in Stirling; also 7.240 (Eng 2200-2300) 45444 at 2241 in Woking; DW via Cyclops 7.140 (Ger 2230-7) 22222 at 2230 in Rugby; Monitor R.Int via WSHB 7.510 (Eng 2100-0000, also to E.USA) 24222 at 2340 in Morden.

In the **GMHz (49m)** band R.Austria Int via Moosbrunn 6.155 (Ger, Eng, Fr, Sp to Europe 0400-2300) was SIO444 at 0830 in N.Bristol; RFI via Allouis 6.175 (Eng to Europe 1600-1700) 55555 at 1602 in Co.Londonderry; R.Australia via Carnarvon 6.080 (Eng to S.Asia 1630-2100) 23222 at 1947 in Sunderland; R.Pyongyang, N.Korea 6.576 (Eng to Eu 2000-2050, also to M.East, Africa) 34333 at 2035 in Woodhall Spa; China R.Int, Beijing 6.950 (Eng to Eu 2000-2155) 54555 at 2100 in Appleby; R.Prague, Czech Rep 5.930 (Eng to Eu 2100-2127, 2200-2227) 44444 at 2115 in Rugby; R.Yugoslavia, Belgrade 6.100 (Eng to Eu 2200-2230) SIO221 at 2210 in Bishops Stortford; Croatian R via Deanovec 5.920 (Cr, Eng to Eu 24hrs) 33333 at 2212 in Gibraltar; BBC via Antigua 5.975 (Eng to C/S.Am 2000-0430) 43333 at 2310 in Kilkeel; R.Nederlands via Flevo 6.020 (Eng to USA 2330-0100) 33333 at 2350 in Penmaenmawr; RAI Rome 6.005 (Eng to USA 0100-0120) 44534 at 0105 in F. Bristol

Station Addresses

Sunrise Radio, Sunrise House, Sunrise Rd, Southall, Middlesex.

Radio Station KCBI International, Dallas, TX 75221, USA.

Red Cross Broadcasting Service, 19 Ave de la Paix, 1202 Geneva, Switzerland.

Slovak Radio International, 81290 Bratislava, Mytna 1, Slovakia.

Radio CBF, PO Box 6000, Montreal, PW, H3C 3A8.

Radio WBBR, 655 3rd Ave, New York, NY 10017, USA.

Tropical Bands Chart

Freq MHz	Station	Country	UTC	DXer	Freq MHz	Station	Country	UTC	DXer
2.310	ABC Alice Springs	Australia	2031	H,L,T	4.845	R.Bucaramanga	Colombia	0712	Ļ
2.325 2.340	ABC Tennant Creek Fujian 1, Fuzhou	Australia China	1915 2215	G,L	4.845 4.845	RTM Kuala Lumpur ORTM Nouakchott	Malaysia Mauritania	1420 2113	C,D,K,L,
2.850 3.200	KCBS Pyongyang TWR Ndebele	N.Korea Swaziland	2220 1855	G,H L,R	4.850	R.Yaounde	Cameroon	2100	P.Q.T C,K,L,Q
3.210	Em.Nacional, Maputo	Mozambique	1839	L	4.850	Ulan Bator 1	Mongolia	2315	P
3.215 3.220	RRI Manado CPBS 1, Beijing	Indonesia China	2000 2215	G G,R	4.865 4.865	PBS Lanzhou Caracol	China Colombia	2310 0458	D,I,T Q
3.220 3.220	R.HCJB Quito R.Togo, Lome	Ecuador Togo	0150 1850	D L,R	4.865 4.870	L.V. del Cinaruco R.Cotonou	Colombia Benin	0105 2144	D,G,L,P B,C,K,L,
3.230	SABC Dranje Meyerton	S.Africa	1930	L.R					P,Q,T
3.235	TWR Shona	India Swaziland	1627 1855	I,L,P	4.875	R.Roraima, Boa Vista R.Bangladesh	Brazil Bangladesh	0210 1538	P
3.245 3.255	AIR Lucknow BBÇ via Maseru	India Lesotho	0057 1700	G,I,P,R I,L,T	4.880 4.885	R.Nac.Espejo, Quito R.Clube do Para	Ecuador Brazil	0220	D.P.Q.S
3.260 3.270	Guizhou 1 SWABC 1, Namibia	China S.W.Africa	2245 1850	G I,LQ	4.885	R.Difusora Acreana	Brazil	0250	D
3.277	AIR Srinagar	India	0150	E,G,I,L,R	4.885 4.885	China R, Beijing KBC Nairobi	China Kenya	2312 2107	I,Ř Q,T
3.290 3.300	SWABC 2, Namibia R.Cultural	SW.Africa Guatemala	2350 0140	D D,G,P,Q	4.890 4.890	RFI Paris ORTS Dakar	via Gabon Senegal	0426 1856	K,L,P L
3.310	Jilin PBS, Changchun AIR Bhogal	China India	2057 0150	R D,G,I,L,R	4.895 4.895	Voz del Rio Arauca AIR Kurseong	Colombia India	0135 0112	D.L P
3.316	SLBS Goderich	Sierra Leone	2204	C,G,H,L,	4.896	Pakistan BC	Pakistan	1850	I,L.P
3.320	Pyongyang	N.Korea	0300	P,T D,G	4.897	Murun SLBC Colombo	Mongolia Sri Lanka	1622	I,P,R,T
3.325	R.Tupi, Sao Paulo FRCN Lagos	Brazil Nigeria	0150 2033	0 C,LQ	4.905 4.905	Anhanguera R.Relogio, Rio	Brazil Brazil	2325 2315	R
3.355	AIR Kurseong	India	1640	G,I,L	4.905	R.Nat.N'djamena	Chad	2125	B,C,K,L,
3.356 3.359	R.Botswana RTV Malagasy	Gabarone Madagascar	1852 1815	I,R	4.905	CPBS 1, Beijing	China	2325	M,P,Q,T,V G,R
3.365 3.365	R.Rebelde, La Julia GBC R-2	Cuba Ghana	0155 2207	B,C,D,F.	4.910 4.910	Tennant Creek AIR Jaipur	Australia India	2136 1650	T I,L,P,R,T
				L,P,Q,T,V	4.910	R.Zambia, Lusaka	Zambia	1928	C,D,I,K,L,
3.365 3.370	AIR Delhi R.Tezulutlan	India Guatemala	1825 2345	I,R D	4.915	PBS Guangxi, Nanning	China	2310	P,R,S,T D,G
3.380	R.Malawi RRI Tanjungkarang	Malawi Indonesia	1850 2250	I,L D	4.915	Armonias del Caqueta GBC-1, Accra	Colombia Ghana	0712 2208	A,B,C,D,F,
3.815	Taiwan 1 Sce, Beijing	China Peru	2110 0035	R	,,,,,,	1,710074	Ottolio	2200	K,L,M,P,
3.900	Voz de la Esparanza Hulunbei'er, Hailar	China	2300	G	4.915	Voice of Kenya	Кепуа	1928	Q.S,T,V T
3.905	AIR Kingsway(Feeder) BBC Kranji	India Singapore	1631	I,L,R A,B,D,I,	4.920 4.920	R.Quito AIR Madras	Ecuador India	2330	R G,I,L,P,R
3.940	PBS Hubei Wuhan	China	2250	L,P,T F,G,R	4.925 4.927	R.Nacional, Bata	Eq.Guinea	2217	T
3.945	Vatican Radio	Italy	2050	B,L,M,Q	4.935	RRI Jambi R.Capixaba, Vitoria	Indonesia Brazil	2335 0711	L
3.950 3.955	Qinghai PBS, Xining BBC Skelton	China England	2350 2156	D,G A,B,D,F.	4.935 4.940	Voice of Kenya AIR Guwahati	Kenya India	1949 1624	C,D,L,T°
3.955	R.Budapest		1645	Q,W L,R	4.940	R.Abidian R.Nac.Luanda	Ivory Coast	1915	L
3.955	Novosibirsk rly A.Ata	Hungary Kazakhstan	0103	L,P,Q	4.955	R.Marajoara, Belem	Angola Brazil	1833 0155	P,X
3.960 3.960	Xinjiang PBS, Urumqi RFE/RL Munich	China W.Germany	2335 2300	D,G,L,R D,Q	4.960 4.970	R. La Merced PBS Xinjiang	Peru China	0250 1606	D
3.965	RFI Paris	France	0110	A.B,D.E.F.	4.970	R.Rumbos, Caracas	Venezuela	0114	Q
3.970	Nei Menggu PBS,Hohhot	China	1632	M,Q,S,W	4.975	R.Timbre, Sao Luiz R.Uganda, Kampala	Brazil Uganda	0710 1924	B,C,K,L,
3.970 3.975	RFE Munich BBC Skelton	Germany England	2201 0451	B,Q Q	4.980	PBS Xinjiang, Urumqi	China	2330	P,Q,T C,I,R
3.980	VDA Munich	Germany	2045	A,B,D,M, N,Q,W	4.980	Ecos del Torbes	Venezuela	0115	A,D,G,P,
3.985	China R via SRI	Switzerland	2200	B,M,N,Q,U	4.985	R.Brazil Central	Brazil	0125	0,R,S,X D,G,L,P,S
3.985	SRI Beromunster	Switzerland	2050	A,B,M, N,Q,W	4.990 4.990	Hunan 1, Changsha AIR Ext. Service	China India	2310 0010	G R,S,X
3.990 3.990	Xinjiang BS, Urumqi RFE Munich	China Germany	0100 1825	D,L,P B	4.990	FRCN Lagos	Nigeria	2211	Ç,D,K,L,
3.995	DW via Julich	Germany	0030	A,B,D,E,	4.990	R.Ancash, Huaraz	Peru	0730	P,Q.T G
4.000	Bofoussam	Cameroon	1855	F,O,S,X D,L	5.005 5.005	R.Nacional, Bata R.Nepal, Kathmandu	Eq.Guinea Nepal	2035 1650	LP.R.T
4.005 4.02 0	RRI Padang China R, Beijing	Indonesia China	1605 2019	R	5.009 5.010	R.Madagasikara R.Garoua	Madagascar Cameroon	0240 2208	R G.J.K.L.
4.035	Xizang PBS, Lhasa	Tibet	2355	R					P,Q,T
4.190 4.200	CPBS Minority Sce China R, Beijing	China China	2130 2025	R	5.010 5.010	Riobamba SBC Singapore	Ecuador Singapore	0220 0255	R D
4.220	Xinjiang PBS, Urumqi Xinjiang BS, Urumqi	China China	1616 1603	D,L,R L	5.015 5.020	R.Brazil Tropical PBS-Jiangxi Nanchang	Brazil	0709 2300	L P,R
4.409	R.Eco, Reyes	Bolivia	2305	G	5.020	La Voix du Sahel	Niger	2123	BT
4.460 4.470	CPBS 1, Benjing R.Movima	China Bolivia	2300 2310	G,R G	5.020 5.020	SLBC Tamil Home Sce.	Niger Sri-Lanka	2022 0140	I,J,K,L,Q R
4.500 4.650	Xinjiang BS, Urumqi R.Santa Ana	China Bolivia	1617 2250	D,H,L	5.021 5.025	Hanoi ABC Katherine	Vietnam Australia	2315	G,I
4.735	Xinjiang, Urumqi	China	2359	C,D,H,I, L,P,R	5.025 5.025	R.Parakou R.Rebelde, Habana	Benin Cuba	2036	C,K,L,P,T
4.750	Xizang BS, Lhasa	Tibet	2255	G	5.025	R.Uganda, Kampala	Uganda	0125 2000	P,R L,P,Q
4.753 4.755	RRI Ujung, Padang R.Educ CP Grande	Indonesia Brazil	2220 0055	G D,P	5.030	BBS Thimpu R.Aparecida	Bhutan Brazil	1432 2315	D.L
4.760 4.760	Yunnan PBS,Kunming ELWA Monrovia	China Liberia	2324	F,G,I,S C,G,I,K,L,	5.035	R.Bangui	C.Africa	2104	B,C,K,L, P,Q,T
				M,0,P,T	5.040	PBS Fujian, Fuzhou	China	0014	R
4.765 4.765	Brazzaville RRI Medan	PR.Congo Indonesia	2200 2230	C,L,S G,R	5.040 5.045	R.Maturin R.Cultura do Para	Venezuela Brazil	0420 0130	R A,D,G,J,
4.770	FRCN Kaduna	Nigeria	2155	B,C,D,K,L, M,P,Q,S,T	5.047	R.Togo, Lome	Togo	2031	P,R B,C,D,K,L,
4.770 4.783	R.Mundial, Bolivar RTM Bamako	Venezuela Mali	0203 2157	Q	5.050				P.Q.T.X
				A,B,C,D,i, K,L,P,T,X	5.050	Em Jesus Gran Poder R.Tanzania	Ecuador Tanzania	0105 1945	G,P,R L,D,P,R,T
4.785 4.785	Zhejiang PBS, Hangzhou R. Tanzania	China Tanzania	2235	G K,L	5.052 5.055	SBC R-1 R.Difusora, Caceres	Singapore Brazil	2320 0300	D.I.S.V
4.790 4.790	Azad Kashmir R. TWR Manzini	Pakistan Swaziland	0110	D,I,L,P	5.055	Faro del Caribe	Costa Rica	0707	L
4.800	CPBS 2 Beijing	China	1815 2350	D,I,R F,G,I,R	5.055	RFD Cayenne(Matoury)		0206	D,G,L.P ,Q,R
4.800	AIR Hyderabad LNBS Lesotho	India Maseru	0055 2030	G,I,L,P C,D,I,L,T	5.055 5.065	TWR Manzini R.Candip, Bunia	Swaziland Zaire	2000 1719	R,T R
4.805 4.810	R.Nac.Amazonas R.San Martin Tara	Brazil Peru	0050 0100	C.D.I.L.T D.G.R.S D.G.Q	5.075	Caracol Bogata	Colombia	0702	B,J,L,0,
4.810	SABC Meyerton	S.Africa	2115	D,I,K,L	5.090	Taiwan 2 Sce, Beijing	China	2305	P,Q G,R
4.815 4.815	R.Difusora, Londrina China R, Beijing	Brazil China	2345 2325	G D,I,R	5.125 5.131	R.Vis. 2000 Bambamarca	China Peru	2315 2325	G,R G
4.815	R.diff TV Burkina	Quagadougou	2213	C.D.K.L.	5.163 5.220	CPBS 2, Beijing China R, Beijing	China China	2320	G,R R
4.820	La Voz Evangelica	Honduras	2305	D,G	5.256	RRI Sibolga, Sumatra	Indonesia	2335	G
4.820 4.820	AIR Calcutta Xizang, Lhàsa	India Tibet	1830 2355	I,L,R P,R	5.320 5.420	CPBS 1, Beijing PBS Minority Sce	China China	2121 2133	R
4.825 4.830	R.Cancao Nova R.Botswana, Gaborone	Brazil	2340	L.P.Q					
4.830	R.Tachira	Venezuela	2000 2355	C,K A,C,D,F,		Allison, Middlesborough.	M: Sheila H		
4.835	R.Tezulutlan, Coban	Guatemala	0110	G,L,P,Q D,P,S	B: Leo C: Dan	Barr, Sunderland. en Beasley, Bridgwater.	N: Rhoderic O: Ross Loc	k Illman, kley, Stir	Oxted.
4.835	RTM Bamako	Mali	2113	A,B,C,D,F, H,K,L,P,Q,	D: Rob	ert Connolly, Kilkeel. Damp, Worthing.	P: Paul Log Q: Eddie M	an, Lisna	skea.
	0.9	01.	00.00	T,W	F: John	Eaton, Woking. Rdwards, Bryn,	R: Roy Mer S: John O'h	rall, Duns	stable.
4.840 4.840	Heilongjiang, Harbin AIR Bombay	China India	2240 1710	G P	H: Davi	d Edwardson, Wallsend.	T: Fred Pall	ant, Stori	rington.
4.840 4.845	R.Valera, Trujillo R.Fides, La Paz	Venezuela Bolivia	2315 2330	G G	J: Bill (Smith, Kingston, Moray. Griffith, W.London.	U: Clare Pir V: Eric Shar	w, Cheste	er.
4.845	R.Cabocla, Manaus	Brazil	0123	G	L: Gern	s Haigh, Huddersfield. y Haynes, Bushey Heath.	W: Phil Tov X: Charles I	vnsend, E Beanland	condon. , Gibraltar.

Watching Brief

Our Quarterly Look At Amateur Television

It's easy to think that amateur television is all to do with transmitters and DXing. Whereas

many people get a lot of pleasure from creating the pictures, many television and video hobbyists don't transmit at all, preferring to edit productions for viewing from tape.

Learning the techniques is made easier by monthly magazines aimed at camcorder users and now from a series of VHS video tapes made in Canada by a firm called Adita Video Inc.

The series title is How to Shoot Super Videos and I've bought three of them. Are they good? Yes, although whether you'll learn much from them depends on how proficient you already are. Are they worth buying? Again I'd say yes on balance. But read on.

What did I like about the tapes? I suppose I was impressed with the presenters' self-confidence and style, even down to their customised Adita sport shirts. The presentation is fairly informal and casual but that's no bad thing. It seems to have been filmed in front of a live audience of students, novices, neophyte videographers or whatever you want to call them, and they are encouraged to come up with dumb (and not-so-dumb) questions. As the audience's speech is always off-mic, their actual question is always shown as a subtitle on-screen - well

Techniques are taught by a mixture of drawing on the blackboard and tape inserts of actual examples. Pretty standard stuff. The topics covered on each tape are listed at the end of this column.

Any gripes? Of course! Actually, it is always easy to find something to complain about and often it is more constructive to find nice things to say in a review. All the same, the title of this series of videos is *Making Super Videos* and the single camera style of shooting soon gets boring for the viewer. The tapes last about 100 minutes each and that's too long to watch in one session. Good use is made of cutaway shots and captions for illustration purpose but a few different camera angles would liven up the proceedings.

Complaint number two is the tacky cardboard sleeve that the tape comes in. You'd think the tapes deserved a proper plastics library case with sleeve notes but all you actually get is a multi-purpose sleeve with a sticky paper dot to indicate which title you bought. Cheapskates!

Thirdly, it is left to you to suss that these tapes were made the other side of the Atlantic. There's nothing much wrong with the standards conversion, but all the products and model numbers mentioned are ones produced for North America and there are not always exact equivalent products over here in Europe. A little note to this effect would put viewers in the picture and remove that feeling that you've been taken for a mug.

Value For Money

And now the bottom line: are the tapes worth getting and are they value for money? Well, they have got to be value for money. They are the closest you'll get to a hands-on demonstration outside a real college or studio and you don't have the expense of shelling out for a evening studies course or the fare money to get there. Seen in that light, the tapes are fantastic value.

But are they worth getting? Yes. However smart you are, you will almost certainly learn something and the cost of a fouled-up tape or a ruined video opportunity would be far more than the cost of one of these tapes. I think anyone seriously into video can skip the basic level tape but the intermediate and professional level tapes are useful.

Shame about the cheapskate packaging though. People do judge books by the look of their covers and boy, do these tapes look tacky in their boxes!

Computers In Video

People often ask if their PC can be applied to some amateur television or home video task. The two chief applications are editing and graphics. In editing you use the computer to control two v.c.r.s to assemble different sequences of video into the edited tape of your choice, whilst in graphics you can create diagrams, pictorial backgrounds and compose static captions or scrolling titles. Be careful, incidentally, of investing in standalone automated edit controllers made by third party suppliers. They may be good but judging by some poor press reviews and by the number of units offered for sale as 'used only once', I have my doubts. The edit controllers made by the tape decks manufacturers (Sony, Panasonic, JVC and so on) are excellent and well-nigh essential when you get into serious editing. More on the creative side next time, when I name products and suppliers.

How To Shoot Super Videos, Volume 5 Basic Editing With Consumer Gear, Volume 6 Intermediate Editing With Prosumer Gear and Volume 7 Advanced Editing With Professional Gear. £14.99 each plus £1.50 post & packing per tape. Available from BVG, Units 6 & 18, Industrial Estate, Brecon, Powys, LD3 BLA. Tel: (0874) 611633, Fax: (0874) 622994.

The amateur radio rally season is with us again and if you keep your eyes open you'll see plenty of vision mixers and effects generators around. They're probably ten years old or so but if they've been made for the professional market they will probably be good enough for a few more years' service. Just two warnings: if no manual is supplied don't assume the manufacturer will supply one. They may not even be in business any more. Also these mixers will not contain framestores, so they will only take input signals that are already synchronised. The Videomatte VM-1 is a good example of the breed. **Electrocraft and VEL** manufactured comparable products. Probably the only things you'll need to pay attention to are the fader pots - it might be worth replacing

ELECTRONICS VALVES & SEMICONDUCTORS

Phone for a most courteous quotation

081-743 0899 Fax: 081-749 3934

We are one of the largest stockists of valves etc, in the U.K.

COLOMOR (ELECTRONICS) LTD.

170 GÓLDHAWK ROAD LONDON W12 8HJ





YAESU, ICOM, AOR etc.

SALES-& SERVICE Holdings of Blackburn Ltd. Inc. 1952, Yaesu Agents since 1972. G3LL 40+years in electraptics. Best prices for collers (try us with cheque or 'real money' if you want to bargain) only xyl and self to pay so we can offord to give good prices - valves and CW filters for old Yaesu eg. Phone, normally open Tues, Wed, Fri and Sat. Lunch 12.00-1.30 but phone first we enjoy a few holidays!

G3LLI HOLDINGS, AMATEUR ELECTRONICS 45 JOHNSTON STREET, BLACKBURN, BB2 1EF (0254) 59595

G2VF LOOP ANTENNAS WITH ATU FOR HF HAM BAND TRANSMISSION (SWR One to One 40,15 and 10 One Point Five to One 80 and 20) AND SWLs LONG AND MEDIUM WAVE FOR BCLs. Loops 21 inches square or triangle. No special AND MEDIUM WAVE FOR BCLs. Loops 21 inches square or triangle. No special skills required. Circuits, Parts Lists sources of supply assembly data. HIGH FREQUENCY LOOP 80 to 10 Metres £5. LONG. AND MEDIUM WAVE LOOP FOR BCLs £3. LONG. MEDIUM SHORT WAVE LOOP 1500 to 10 METRES FOR BCL. SWL. £8. SHORT WAVE ATU LOOP OR LONG WIRE £4. PRE AMP LVV-MW. S WAVE £2. MW LOOP WITH PRE AMP ATU £3. PRE AMP FOR G2VF HF LOOP OR ATU £4. SHORT WAVE ATU BUILT-IN PRE AMP FOR LOOP OR LONG. WIRE £7. SAE details. DIY brojects. Z Match. ATU ::80 to 10 metres £3. BFO £2. F. G. Rylands, 39 Parkside Avenue, Millbrook, Southampton SO1 9AF. Tel: (0703) 775064.

RAMS IV

MULTIMODE Rx PROGRAM FOR YOUR SPECTRUM

RTTY **AMTOR** 5 Baud rates (SITOR)

MORSE SSTV

To 250 wpm or more Large picture and multi speed

All this with generous QSO Review and picture store £25.00

RMS III users upgrade for £12.50

Please add £1.50 post & packing

Send large SAE (33p stamp) for details of all our products.

Unit 45, Meadowmill Estate, Dixon Street, Kidderminster DY10 1HH Tel: (0562) 753893



- WIND SPEED & DIRECTION
- TEMPERATURE Min & Max.
 - MAHOGANY CABINET
- HUMIDITY & DEW POINT
- RAINFALL
- SUNSHINE HOURS * 12-24V or MAINS

Designed & Manufactured by: R & D ELECTRONICS

£ 199 inc.vat 14 DAY MONEY BACK GUARANTEE GIVEN IF NOT DELIGHTED

Send for colour

R&D ELECTRONICS

Tel. (0843) 866662 Fax. (0843) 866663

Beaufort House, Percy Ave, Kingsgate Broadstairs, Kent. CT10 3LB

RADIO BOOKS

The UK Scanning Directory

3rd Edition - lists over 12,000 spot frequencies

Here is the book every scanner owner has been waiting for! It has been completely revised, thoroughly updated, and its comprehensive coverage and detail continues to amaze

readers. Listing over 12,000 spot frequencies 25MHz - 1.215 GHz, remains the biggest and best guide on the market, and covers public utilities, security, telephone military and lots more we dare not mention!

Price £16.95 including UK post. Overseas post add £2 Europe and sea,

Monitoring the Yugoslav Conflict New 3rd Edition

This larger edition covers the latest frequencies and information to help you tune into the war and peace keeping forces. Covers UN, aircraft enforcement, relief flights, telex, amateurs, Red Cross, French, Dutch and British forces and much more

Price £4.95 including UK post, Airmail and Europe add £1 or £1.50 for all other countries.

Intercepting Number Stations By Langley Pierce.

Unlike any other publication this book shows how Spy Number Stations operate, detailing frequencies, languages, times, describes the activities of CIA, MI6, KGB, MOSSAD etc. It unlocks the secrets of codes, who is behind them and a comprehensive frequency list.

Price £9.95 including UK post. Overseas post add £1.25.

Grove Shortwave Directory 1994

The vastly revised new 8th edition follows the new worldwide frequency plans and covers military, aircraft, maritime, embassies, RTTY, Fax, callsigns and much more. Large section on US military makes it a must for aircraft monitors

Price £18.75 incl. UK post. Overseas post add £3.

INTERPRODUCTS

VISA

(\$54) 8 Abbot Street, Perth, PH2 OEB Tel. and Fax: 0738-441199



HEAR THE ACTION!



YUPITERU MVT7100

- ★ FREE Desk Stand
- ★ FREE Rubber Antenna

ONLY £389.00

REFURBISHED SCANNERS

VHF Airband + VHF & UHF FM £99.00

As Above + 900MHz £129.00



For all your Shortwave & Scanner Bits

9am - 5.30pm Mon - Sat

0850 434050 8am - 7pm Sun - Sat



WELLAND COMMUNICATIONS

33, HIGH STREET, BEDFORD, MK40 1RY FAX (0234) 364054

TRADING POST

Fill in the order form in the March issue in BLOCK CAPITALS - up to a maximum of 30 words plus 12 words for your address - and send it, together with your payment of £3.00, to Zoö Shortland, Trading Post, Short Wave Magazine, Arrowsmith Court, Station Approach, Broadstone, Dorset 8H18 8PW. If you do not wish to cut your copy of SWM, or do not wish to use the order form provided, you must still send the cornerflash from the foot of this page, or your subscription number, as proof of purchase of the magazine. Advertisements from traders, or for equipment which it is illegal to possess, use or which cannot be licensed in the UK will not be accepted.

For Sale

934MHz equipment, an amateur style band with no need for the RAE, see March '93 *PW* for informative article. Also Swan Astro 150 80-10m s.s.b./c.w. For more information contact lan, Middlesex. Tel: (0992) 718105.

Airband scanner VT125 II, charger, earpiece, manual, bargain at, £85. Datong VLF converter, 0-500kHz, power supply, manual, as new, £40. Scanner PRO9600 homebase, mains adapter, manual, packing, as new, £85 o.n.o. Tel: Warwicks (0926) 54556.

Alinco DJ-X1 100kHz to 1300MHz, two aerials, manual and boxed, £120 cash only. Rankin, Wirral. Tel: 051-334 5501.

Amstrad PC1640 20mB, 3.5/5.25in disc drives EGA display, v.g.c., with original packing and manual, £195. Scanner SX200 v.g.c. a.m./f.m. modes, 16 memories, variable scan rate with p.s.u., £85. Tel: Watford (0923) 663170.

AOR 1500EX boxed, as new with all accessories, plus D-130N s/steel discone antenna, also mobile antennas, desk stand, books and charts, £285 o.n.o. Paul, Oxon. Tel: (0491) 571449 evenings.

AOR 2002 and Scanmaster controller with 3A 13.8V p.s.u., all v.g.c., complete with original manuals etc., £325 o.n.o. Consider P/X for AOR 3000A. Paul, S.O.T. Tel: (0782) 533016.

AOR 2002, p.s.u., manual, as new, £190 o.n.o. ICS FAX1 weather map decoder, as new, £160 o.n.o. Tel: Oxford (0993) 830115.

AOR AR3000 scanner, as new, little used, complete with all accessories and original packing, £495. Tel: Cleveland (0642) 765529.

AOR AR3000A multi-mode scanner, 100kHz to 2036MHz with manual and original packing, £595 cash. Also Scanmaster wide band antenna, frequency guides, scanning directory etc., £35 cash. Bob, West Sussex. Tel: (0243) 603910.

AOR AR3000A with free discone to buyer, had little use, boxed with manual, £650, cost £949 new. No offers. Buyer to collect or pay postage. Tom, Kettering. Tel: (0536) 522007.

AOR3000, mint condition, boxed with all accessories, £425. Tel: Hants (0590) 679428.

AR2002 scanner, little used, complete with p.s.u. and manual, only, £182 plus post. Tel: Gwent (0600) 713549.

Code 3 with all options and LF3 plus manual etc. Kenwood R5000 plus v.h.f., filters, PC software and cables etc., all v.g.c., excellent decode package P.O.A. all items. Steve, Bucks. Tel: (0296) 435690.

D100 De-Lux version converter, £50 plus Band 1 and Band 3 antennas for above, £25. Tel: Devon (0803) 324691.

Diamond SX-200 s.w.r. power meter 1.8-200MHz 5/20/200W, cost, £84.95 in December as brand new, £55 post paid. G3RDG, QTHR. Tel: London 081-455 8831 anytime.

ERA Microreader (1993) clean and may be seen working, £150. Roberts RC818 with s.w. range, l.w. m.w., stereo f.m. BFO ext. aerial (1993), mint, £150. Mr J. Bonfils, 47 Forest Park, Leixlip, Co. Kildare.

ERA MkII in original box with instructions, v.g.c., £90. Tel: Manchester 061-973 1780 after 6pm.

Grundig 700 brand new, £200. Yaesu FRG7700 with memories, £250. Sony CRF320, excellent condition, £375. Grundig 650 International, very little used, in mint condition, £200. Grundig 1400 PRO, £85. Grundig 600 m.w./l.w./f.m. 1.6-30MHz, N/limiter a.v.g.c., £85. Tel: London 081-813 9193.

Yupiteru MVT5000 hand-held scanner, £150. Sony ICF-SW 7600, £100. Both boxed. Tel: Bucks (0296) 81624

Icom 735, 10 months old, as new, still in box, £800, will consider part exchange. Tel: Minehead (0643) 704927.

ICR-7000 25MHz - 2GHz, boxed with manuals, excellent condition. ICR-71E 100kHz-30MHz, this model with p.b.t./notch UX14 fitted plus f.m., also CT17 and scanning software if required (extra), fully automatic receiving station, £650, each o.n.o. Buyer collects. Tel: Wiltshire (0793) 861582.

JRC NRD515 receiver with upgrade filters, matching memory and controller unit, manuals, £500. Bush CTV 7020 v.h.f./u.h.f., £45. Sony 2001D with manual etc., £150. Mr A. Sherer, 53 Suggitts Lane, Cleethorpes, South Humberside DN35 7JG. Tel: (0472) 873823.

JRC NRD535 mint condition, boxed with manual, £950. Eddystone 770R, £80. 770V, £80. Racal Ra17L, £150. Tel: Essex (0245) 357055.

JRC NRD535, as new, original box, packing and manual etc., £795. Tony, Nottingham. Tel: (0602) 335292.

Kantronics all-mode TNC mailbox KA-NODE, Packet, WEFAX, RTTY, ASCII, AMTOR, c.w., all manuals, £160. John, Glasgow. Tel: 041-632 2793.

Kenwood R1000 receiver in as new condition with f.m. board and manual. Vintage radios Sky Queen and Pye suitcase type, domestic portable. Tel: Hawick (0450) 370937.

Kenwood R2000 receiver, v.g.c., £350. Sony 2001D receiver, boxed and in v.g.c., £170. Sony AN1 antenna, £30. ERA MkII microreader, boxed, v.g.c., £90. Martin, Yorkshire. Tel: (0532) 658619 evenings, after 5.30pm.

Kenwood R5000 receiver with v.h.f. converter fitted and s.s.b. filter for u.s.b., l.s.b., plus a.t.u. and manual and box, £650 o.n.o. Rik, Manchester. Tel: 061-436 7224.

Kenwood R5000 receiver, extra filter and v.h.f. board fitted, superb performance, boxed with workshop manual, £750 or exchange for JRC535. Tel: London 081-785 7314.

Lowe 150 receiver, £220. IBM PS/1 386SX mono, £275. Comar FAX60 system, £60. All in v.g.c., all handbooks with original boxes, accept £500 the lot. Mr G. Davidson, 19 Cavendish Avenue, London N3 3QP. Tel: 081-346 4353 anytime.

Lowe HF-150 short wave receiver, excellent condition plus p.s.u., £250. Panasonic D48 m.w., l.w., f.m., s.w., £125. Tel: Chester (0244) 544560.

Lowe HF-225, £250. ERA Microreader Mkll, £80. ERA RS232 display unit, £100. SOAR FC-845 5Hz to 160MHz, £50. SR-9 2m receiver, £50. Converters, 70cms, 2 and 6 meter, £10 each. Complete with manuals. John Wilkes, Flat 40 Muir House, Beaulieu Road, Dibden Purlieli, Soton SO4 5NY. Tel: (0703) 848466.

Lowe HF150 receiver, keypad, p.s.u., plus Datong AD270 active antenna, v.g.c., £300. Tel: Telsford (0952) 610408.

Lowe HF150 receiver, p.s.u., boxed, £200 o.n.o. Yupiteru MVT7000 hand-held scanner, NiCads, charger, boxed, £240 o.n.o. Steve, Herts. Tel: (0920) 466516.

Lowe HF225 a.m./f.m. detector, keypad, NiCads, whip antenna, mint condition, £350. Tel: Surrey (0372) 456741

MVT5000 (Yupiteru) scanner, NiCads, carry case, manual, arm strap, frequency list, no box, hence £90 o.v.n.o. Chris, London. Tel: 071-228 6158.

NRD 525, mint, ext. spk., v.h.f.u.h.f. insert, two Xtals, Dressler ARA30 antenna plus ARA1500, cost over £2,000, asking £1,250 o.v.n.o. Uniden PRO620 CB base with accessories, also 12V p.s.u. etc., buyer collects. Ray, Sussex. Tel: (0273) 592528.

NRD 525G receiver with matching NVA-80 speaker, both absolute mint condition. 525G is improved model, no broadband hiss and better a.g.c., buyer collects or carriage extra, £650 (not selling speaker separately). Tel: Middlesex 081-570 5603.

NRD 535 h.f. communications receiver, in excellent condition with manual, £800. Tel: Essex (0268) 551996 after 6pm.

Palomar receiver preamplifier, mint condition, little used, with operating mnaual, £70. Geoff, Shropshire. Tel: (0746) 36287 after 6pm.

Passport To World Band Radio 1993, mint condition, £6. Mr Breckon, 76 Prince Street, Dalton in Furness, Cumbria LA15 8ET.

Phillips D2999 receiver, 150kHz to 30MHz, plus 88 to 108MHz f.m., perfect, only, £100 o.v.n.o. Also PC FAX, PC-SWL software with demodulator, only, £50 the lot. Tel: Redditch (0527) 529481.

Professional scanner, receives civil military airbands, marine,

public bands, 2 metres, v.h.f., u.h.f., memories, l.e.d. display, a.m./f.m. modes, pass or lockout on memories, manual or auto up down select, only, £120. Tel: Warwick (0295) 670749.

RCA AR88D, £200. KW2000E plus p.s.u., £150. KW2000A plus p.s.u., £125. LCL 2740 f.m. CB transceiver, £50. MML 140/100S linear amplifier, £90. Bereavement sale, other items available, ask for list. Tel: Bucks (0296) 86578 evenings.

Realistic PRO-Scan 2006, 400 channel programmable scanner with Hyperscan and many other features, hardly used, boxed and in mint condition with frequency guide book, £225, no offers. D. Houlston, 192 Carlisle Street, Splott, Cardiff CF2 2PH. Tel: (0222) 464976.

SEM QRM eliminator, £60. DeeCom s.w.l. antenna tuner, £25. Wanted Drake R4245 or Racal 6790GM in good condition. Tel: Lancs (0772) 704009 after 6pm.

SNOOP 51 a newsletter dedicated to military aviation monitoring, bimonthly, free to all who send an A4 s.a.e. to this address: SNOOP 51, 20 Park Road, Hunstanton, Norfolk PE36 5BP.

Sony 2001D, as new, p.pack, £130, no offers. Mr R. Hyland, 12 Kuala Gardens, Norbury, London. Tel: 081-764 3154.

Sony 2001D, boxed, mains lead, exchange for MVT5000 or MVT7000 with cash adjustment, or sell, £150. Tel: York (0904) 796384.

Sony CRF-320

f.m./s.w./s.s.b./l.w./m.w., 32 band receiver. Quartz clock timer with instructions, work shop manual, in very good condition, £350 post pack, £370. Tel: Lancs (0695) 28945 anytime.

Sony ICF SW77, mint condition, hardly used with manual, not boxed, £225. Mr F. Hunter, 7 Milland Court, Ambleside, Cumbria LA22 9BW (no phone).

Sony ICF2001D receiver, absolutely mint condition, boxed with all accessories including mains supply unit, £160 plus carriage. Tel: Blackpool (0253) 891908.

Sony ICF2010 f.m./f.w./m.w./AIR multi-band s.s.b. reception, 32 station preset memories, double superhet p.l.l. quartz locked synthesiser circuit, complete with power supply and instruction manual, £190. Tel: Cranford 081-897 1155

Spectrum +3 computer, RAMS decoder disc. ERA data filter, good entry level system, £90. Practical Wireless mags, March '87 to Dec '93, six issues missing July '89 to Dec '89, £25 the lot. Tel: Glasgow 041-620 2178 after 6pm.

Technical software RX-4 RTTY, c.w., SSTV, AMTOR receive system for BBC-B computer, £20. Interface with circuit diagram available (no case), £20. John Wilson, London. Tel: 081-673 6914.

Technical software RX-8 multimode receive system for BBC-B computer. Colour SSTV, RTTY, c.w., AMTOR, UoSAT, ASCII. Eprom, interface, instructions, leads, also Dumpmaster screen, Dump ROM, £200. John Wilson, London. Tel: 081-673 6914.

Trio R2000, v.g.c., £350. Kawai X430S 3 - manual, organ, v.g.c., £495. John, Norfolk. Tel: (0379) 652043.

Twelve Short Wave Magazine copies, January to December 1993, good condition, £6. World Radio & TV Handbook 1993, £10. Passport To World Band Radio 1991, £5, both good condition. Andrew, Bradford. Tel: (0274) 722190 anytime.

Universal M400 multi-mode decoder, as new with manual (received, pg. 10 Aug '93 SWM), £310.. ICS FAX1, FAX, Navtex, RTTY decoder with printer and manual, excellent condition, £175. G3KZU, Oxford. Tel: (0865) 63000.

Weather satellites: everything necessary to receive and decode pictures, aerial, receiver, frame store and monitor, £300. Ben Ramsden, Birmingham. Tel: 021-422 0195.

Yaesu 8800 receiver, compete with instruction book, excellent condition with built-in keypad and generous l.c.d., little used, £295. Tel: Plymouth (0752) 407664 after 6pm or mornings.

Yaesu FRG7700 communications receiver with memory unit and full instruction manual, mint condition plus full size G5RV multiband aerial, £370. Tel: Lancs 061-620 1679, if not in please leave message on answerphone.

Yaesu FRG7700 world communications receiver, excellent condition, £200. Tel: Nottinghamshire (0623) 792286.

Yaesu FRG8800 h.f. receiver, mint condition, manual and boxed, £250. Sony PRO80 scanner 150kHz to 108MHz plus converter for 115 to 223MHz, £140. Realistic DX302 h.f. receiver, £75. Also Global AT1000, £50, all g.w.o. Tel: Essex (0245) 322082 after 6.30pm please.

Yupiteru 7000 mint, boxed with all accessories and original packing, £225. Tel: Birmingham 021-355 0668 after 6pm.

Yupiteru 7100, new, boxed with all accessories inc. mains p.s.u., leather case, £330 o.v.n.o. John, Somerset. Tel: (0934) 712553 anytime.

Yupiteru MVT-7000 scanner, as new, plus case, £245. Wanted AOR 3000A scanner, also 500kHz antenna (desk top). Martyn, Cambs. Tel: (0480) 471001 or 471800.

Yupiteru MVT-7000 scanner, boxed, complete. Jim p.s.u. charger/stand, both as new. 1300DX stainless steel discone antenna with cable and short mounting mast, £275 carriage paid. Ian GM3LGU, Argyll. Tel: (0369) 87341 any responsible time.

Exchange

Icom 7000 plus Sony SW55, both boxed and manuals, original packing, excellent condition for Icom 7100 in same condition. John, Scotland. Tel: (0592) 203279 anytime.

KW204 TX, KW202 RX, h.f. TX station, g.w.o. with manuals, exchange for marine LP h.f. RX. Tel: Huddersfield (0484) 549249.

Lowe HF150, mint condition, hardly used. Swap for good base of portable scanner, also AMT2 multimode radio data modem, possible swap of both for right equipment. Tel: Lancs (0524) 720360 after 6pm.

Lowe PR-150 pre-selector new for Sony IC-PR80 or Sony AIR-7 or w.h.y? Tel: Dorset (0258) 453933.

Motorola f.m. signal generator 25-960MHz, 110V working transformer, available for 240V operation, both nearly new, would exchange for smallish metal lathe. Tel: Kent (0689) 839386.

New PRO43 200 hand-held, £249 for PRO2005 base in good condition, call after 6.30pm any day or weekends after 7.30pm Sunday. Tel: Exeter (0392) 421769 or (0869) 51396.

Olympus OM707 35mm AF camera with 35-70mm 70-210mm AF lens, value, £750 for AOR3000, Kenwood R5000 or NRD525 or w.h.y? Andy, Blackpool. Tel: (0253) 829378 anytime.

Realistic PRO2004 base, mobile scanner, 25-520MHz, 760-1300MHz, a.m./f.m./w.f.m., radio research modifications, 400 channels, hyperscan, new keypad, S-meter, excellent condition, swap for handheld scanner with similar specifications or sale considered. Tel: Essex (0277) 234632 evenings.

Sony 2001D complete with active antenna AN-1, both mint, in exchange for base scanner PRO-2006 or similar, will travel, cash adjustment if necessary. Tel: Cumbria (05394) 45032.

Yaesu FT-290R multi-mode, fitted MuTek front end 2.2Ah NiCads charger, mobile case, manual, g.w.o., for Eddystone 830 receiver, g.w.o. Tel: Leicester (0533) 896391.

Wanted

Eddystone receivers, models EB35, EB36, EB37, EC10, EC10 MkII, 960, 358, 358X, EY11, 881, 889, pillow speaker etc. £10 each offered for non-workers. Please telephone anytime. Peter Lepino, Surrey. Tel: (0374) 128170 or FAX: (0372) 454381.

Grundig Satellit professional radio, model 2400 stereo, mint, also tuning section for Grundig radio, model TR3005 and Pye valve radio, model H PE60. Hugh McCallion, No. 8 Strathard Close, Coleraine, Co. Derry, N. Ireland BT57 3ES. Tel: (0265) 43793.

Handbook for Eddystone S840A or photocopy of one, will pay costs, postage etc., please phone anytime. Tel: Kent (0795) 872912.

Narrow f.m. filter for Yaesu FR101 receiver, to replace existing 20kHz filter. Brian, Lancs. Tel: (0254) 208571.

Racal cabinet speaker plinth for RA1218 RX plessey Mk 4 12way plug, Racal active antenna AE3002. Mr P. Boone, 19 Queens Road, Budleigh, Salterton, East Devon EX9 6QS. Tel: (0395) 443373.

Racal MA1720 h.f. drive unit with manuals, pref. compete and tidy, but not necessary working. Tel: Aberdeen (0224) 780018 evenings.

Racal pre-selector MA19713, g.w.o., also RA73D. John, London. Tel: 081-579 8929.

Short wave radio/radio cassette for car. 12V neg. earth system, digital preferred, but anything considered if working and a fair price. Phillip, East Yorkshire. Tel: (0482) 886130 answerphone.

Signal R528 v.h.f. airband receiver, complete with antenna and any Xtals available, would appreciate handbook also. Tel: Isle of Lewis (0851) 706448 after 5pm.

Sony 5900W RX, must be in good working order, top price payed for right set or exchange for table top RX Trio and Yaesu available. Tel: Essex (0255) 678455 anytime.

Top prices paid for your German gear of WWII vintage. Looking for receivers, transmitters, accessories. Lissok, Rue M. Poedts 9, B-1160 Brussels, Belgium. Tel: 010-322 6737115.

Yaesu FRG-7000 general coverage receiver or similar, must cover amateur bands. Tel: lpswich (0473) 271033 before 4pm.

Yaesu FRG7000 general coverage receiver or similar, must cover amateur bands. Tel: Ipswich (0473) 271033 before 4pm.

Closing Date for June Issue - 1 May 1994 A photocopy of this form is acceptable, but you must TRADING POST ORDER FORM PLEASE WRITE IN BLOCK CAPITALS still send in the corner flosh below as proof of PLEASE INSERT THIS ADVERTISEMENT IN THE NEXT AVAILABLE ISSUE OF SHORT WAVE MAGAZINE purchose. FOR SALE/WANTED/EXCHANGE maximum 30 words I enclose Cheque/P.O. for £....(£3.00) Made payable to Short Wave Magazine. Address Post Code Credit Card Details VISA (30) Card Number **CONTACT DETAILS maximum 12 words** Signature...... Expiry date of card..... (12) SWM MAY 94 TP

The books listed have been selected as being of special interest to our readers. They are supplied direct to your door. Some titles are overseas in origin.

TO ORDER:

PLEASE USE THE ORDER FORM AT THE END OF THIS SECTION.

LISTENING GUIDES



AIR BAND RADIO HANDBOOK 4th Edition David J. Smith Extensively revised & updated October 1992). Air band radio listening enables you to listen-in on

the conversations between aircraft and those on the ground who control them, and is an increasingly popular and fascinating hobby. A new chapter on military air band has been added. The author, an air traffic controller, explains more about this listening hobby. 190 pages. £7.99

THE COMPLETE SHORT WAVE LISTENER'S HANDBOOK 3RO EDITION Hank Bennett, Harry Helms & David Hardy

This book is a comprehensive guide to the basics of short wave listening. Everything you need to get started as an s.w.l. is explained in a clear and easily understood manner. Receivers, antennas, frequencies, propagation, Q-codes, etc. are all covered. 294 pages. £17.95.

DIAL SEARCH 1992/94

George Wilcox

The listener's check list and guide to European radio broadcasting. Covers m.w., l.w., v.h.f. & s.w., including two special fold-out maps. Also includes a full list of British stations, a select list of European stations, broadcasts in English and 'Making the Most of Your Portable'. 46 pages. £4.25

FLIGHT ROUTINGS 1993

Compiled by T.T. & S.J. Williams
This guide was produced with the sole aim of assisting airband listeners to quickly find details of a flight, once they have identified an aircraft's callsign. Identifies the flights of airlines, schedule, charter, cargo and mail, to and from the UK and Eire and overflights between Europe and America.

FERRELL'S CONFIDENTIAL FREQUENCY LIST 8th Edition

122 pages. 0/P

LIST 8th Edition
Compiled by Geoff Halligey
Spirally bound, this easy-to-use reference
book covers 1.6 - 28MHz in great depth, all
modes and utility services, with new reverse frequency listing showing every known frequency against each callsign, who's using what frequency and mode, what's that callsign? These are some of the answers this book will help you find. 544 pages. O/P

GUIDE TO FACSIMILE STATIONS 13th Edition

Joerg Klingenfuss

The new edition of this super reference book covers the world's facsimile stations, their frequencies and methods of working. There is a section covering the equipment needed to receive FAX over the radio. To give you an idea of what is available there are many pages of off-air received FAX pictures. 392 pages. £18.00

GUIDE TO UTILITY STATIONS 12th Edition

Joerg Klingenfuss
This book covers the complete short wave range from 3 to 30MHz together with the adjacent frequency bands from 0 to 150kHz and from 1.6 to 3MHz. It includes details on all types of utility stations including FAX and RTTY. There are 19549 entries in the frequency list and 3590 in the alphabetical callsign list plus press services and meteorological stations. Included are RTTY & FAX press and meteor schedules. There are 11800 changes since the 10th edition. 534 pages. £24.00

HF OCEANIC AIRBAND COMMUNICATIONS 4th Edition

Bill Laver

HF aircraft channels by frequency and band, main ground radio stations, European R/T networks and North Atlantic control frequencies. 31 pages. £3.95

INTERNATIONAL RADIO STATIONS GUIDE

Peter Shore

As in 'Broadcast Roundup', his column in PW, Peter Shore has laid this book out in world areas, providing the listener with a reference work designed to guide around the ever-more complex radio bands. There are sections covering English language transmissions, programmes for DXers and s.w.l.s. Along with sections on European medium wave and UK f.m. stations. 266 pages. £5.95

INTERNATIONAL VHF FM GUIDE

7th Edition. Julian Baldwin G3UHK & Kris Partridge **G8AUU**

This book gives concise details of repeaters & beacons world-wide plus coverage maps & further information on UK repeaters 70 pages. £2.85

MONITORING THE YUGOSLAV CONFLICT

Langley Pierce A guide to movitoring the Yugoslav radio transmissions of the UN aircraft and shipping engaged in the civil war in the former Yugoslavia. 28 pages. £4.95

NEWNES SHORT WAVE LISTENING HAND BOOK

Joe Pritchard G1UQW

A technical guide for all short wave listeners. Covers construction and use of sets for the s.w.l. who wants to explore the bands up to 30MHz. Also covers the technical side of the hobby from simple electrical principles all the way to simple receivers.

276 pages. £15.95

POCKET GUIDE TO RTTY AND FAX STATIONS

Bill Laver
A handy reference book listing RTTY and FAX stations, together with modes and other essential information. The listing is in ascending frequency order, from 1.6 to 26.8MHz.

57 pages. £3.95

RADIO LISTENERS GIUDE 1994

Clive Woodyear
This is the third edition of this radio listener's guide. Simple-to-use maps and charts show the frequencies for radio stations in the UK. Organised so that the various station types are listed separately, the maps are useful for the travelling listener. Articles included in the guide discuss v.h.f aerials, RDS, the Radio Authority and developments from Blaupunkt. 68 pages. £3.45

SHORT WAVE INTERNATIONAL FREQUENCY HANDBOOK

Formerly the Confidential Frequency List and re-published in April 93, this book covers 500kHz-30MHz. It contains duplex and channel lists, callsigns, times and modes, broadcast listing and times.

UK SCANNING DIRECTORY

192 pages, £9.95

3rd Edition
This spiral bound book lists over 12000 UK spot frequencies from 25MHz to 1.213GHz.
Articles on scanning in the UK. 250 pages. £16.95

VHF/UHF SCANNING FREQUENCY GUIDE

This book gives details of frequencies from 26MHz to 12GHz with no gaps and who uses what. Completely revised and enlarged (February 1993), there are chapters on equipment requirements as well as antennas, the aeronautical bands, as well as the legal aspect of listening using a scanner 156 pages. £9.95

WORLD RADIO TV HANDBOOK 1994

Country-by-country listing of I.w., m.w. & s.w. broadcast and TV stations. Receiver test reports, English language broadcasts. The s.w.l.'s 'bible'. £15.95.

SATELLITES



SATELLITE BOOK -A Complete Guide to Satellite TV Theory and Practice John Breeds This book deals almost exclusively with television broadcast satellites and is a comprehensive collection of

chapters on topics, each written by a expert in that field. It appears to be aimed at the professional satellite system installer, for whom it is invaluable, but it will be appreciated by a much wider audience anyone interested in satellite technology. 280 pages. £30.00

xperimenter's landbook

SATELLITE EXPERIMENTER'S 2nd Edition Martin Davidoff K2UBC

The book is divided into four main sections -History, Getting Started, Technical Topics and Appendices. It

provides information on spacecraft built by. and for, radio amateurs. In addition, it discusses weather, TV-broadcast and other satellites of interest to amateurs 313 pages. £14.50

SATELLITE TELEVISION A layman's guide Peter Pearson

Pictures from space, that's what satellite television is all about. Orbiting satellites, 35000km high, receive TV signals from stations on the earth and re-transmit them back again. This book explains all you need to know to set up your own satellite TV terminal at home, dish and accessories,

SATELLITE TELEVISION INSTALLATION GUIDE

73 pages, £1.00

John Breeds

A practical guide to satellite television.

Detailed guide-lines on installing and aligning dishes based on practical experience.

56 pages. £13.00

WEATHER SATELLITE HANDBOOK 4th edition Dr Ralph E. Taggart WB8DQT

This book explains all about weather

receive and decode their signals to provide the fascinating pictures of the world's weather. Plenty of circuit diagrams and satellite predicting programs. 192 pages. £14.50

WRTH SATELLITE BROADCASTING GUIDE 1994 edition Bart Kuperus

This brand new publication, written by one of the experts from the respected World Radio TV Handbook, will be a great help to everyone interested in the world of satellite radio and television. Featuring over 300 pictures and graphics. All the information you need to know about installing your own satellite system. 366 pages. £15.95

MEM SERVICE

Next day delivery service for orders received a.m., providing the required books are in stock. To take advantage of this be sure to enclose £3.75 P&P per order (no limit P&P per order (no limit to number of books ordered). Service applies to UK mainland customers only.

AMATEUR RADIO

ALL ABOUT VHF AMATEUR RADIO

W. I. Orr W6SAI
Written in non-technical language, this book written in non-technical ranguage, tims book provides information covering important aspects of v.h.f. radio and tells you where you can find additional data. If you have a scanner, you'll find a lot of interesting signals in the huge span of frequencies covered, 100-300MHz & 50, 420, 902 & 1250MHz bands. 163 pages. £9.50

AMATEUR RADIO CALL BOOK (RSGB) Latest Edition

Latest Edition

Over 60000 callsigns are listed including El stations. Now incorporates a 122-page section of useful information for amateur radio enthusiasts and a new novice callsign section. 444 pages, £9.50

AMATEUR RADIO FOR BEGINNERS RSGB

AMAIEUR RADIO FOR BEGINNERS RSGB Victor Brand G3JNB An ideal book for the absolute beginner to the amateur radio hobby. Well illustrated and an interesting read. 65 Pages., £3.50

NOVICE STUDENTS NOTEBOOK

NOVICE STUDENTS NUTEBOOK
Book 3 RSGB
John Case GW4HWR
This student's notebook is intended to be used
in conjunction with the Novice Licence training
scheme. It covers making a simple radio
receiver, the examination, the Morse test,
applying for your licence, how to use the
worksheets. 88pages. £5.10

AMATEUR RADIO LOGBOOK

AMATEUR RAOIO LOGBOOK
Published by RSGB
This standard spirally bound amateur radio log
book has 100 pages and is marked out with the
format required in the UK. There are columns
for date, time (UTC), frequency, power (in
dBW), station worked/called, reports, QSL
information and remarks. £2.50

AMATEUR RADIO TECHNIQUES RSGB

AMATEUR RADIO TECHNIQUES RSGB
Pat Hawker G3VA
Anyone who enjoys Pat Hawker's 'Technical
Topics' in Radio Communications will enjoy this
book. An amateur radio manual itself, this
paperback book, the 7th edition, can only be
bettered by a new edition. A truly excellent
reference source with a practical bias.
368 pages. £7.99

ARRL HANDBOOK FOR RADIO AMATEURS 1994 This is the 70th edition of this handbook and contains the best information from previous issues. New for this edition is some information on feedback-loop design for power supplies, a new gel-cell charger project, updates on antenna systems and new coverage of baluns, propagation programs are compared and colour SSTV and telephone FAX machines are also covered. Finally there's a new section on for the workbench 'with new projects for the reader to build. 1214 pages. £18.95

ARRI OPERATING MANUAL

Another very useful ARRL book. Although written for the American amateur, this book will also be of use and interest to the UK amateur. Topics covered range from short wave listening through operating awards to repeaters, operating and satellites. 684 pages. £12.95

ARRL SATELLITE ANTHOLOGY
The best from the Amateur Satellite News column and articles out of 31 issues of QST have been gathered together in this book. The latest information on OSCARs 9 through 13 as well as the RS satellites is included. Operation on Phase 3 satellites (OSCAR 10 and 13) is covered in detail. 97 pages. £5.95

ARRL UHF/

ARRL UHF/
MICROWAVE EXPERI-MENTER'S MANUAL
Various Authors
A truly excellent manual for the kean
microwave enthusiast and for the budding
'microwaver'. With contributions from over 20
specialist authors. Chapters covering techniques, theory, projects, methods and mathematics. 446 pages. £14.50

THE BRIGHT SPARKS OF WIRELESS RSGB

The bright Tarkins of Whetes and B G, R. Jessep GSJP This hardback book is well illustrated with some excellent photographs. It pays tribute to and takes a good look at the personalities behind the early days of amateur radio and the equipment they used. A good read. 90 pages. £10.50

COMPLETE DX'ER

Bob Locher

Bob Locher
This book covers equipment and operating techniques for the DX chaser, from beginner to advanced. Every significant aspect of DXing is covered, from learning how to really listen, how to snatch the rare ones out of the pile-ups and how to secure that elusive QSL card. 204 pages. £7.95

HINTS AND KINKS FOR THE RADIO AMATEUR Edited by Charles L. Hutchinson and David Newkirk A collection of practical ideas gleaned from the

pages of *QST* magazine. Plenty of projects to build, hints and tips on interference, c.w. and operating and snippets of information from amateurs who've tried and tested the idea. 129 pages. £4.95

HOW TO PASS THE RACIO AMATEURS' EXAMINATION (RSGB) Clive Smith G4FZH and George Benbow G3HB

The background to multiple choice exams and how to study for them with sample RAE paper for practice plus maths revision and how to study for the exam. The majority of this book is given to sample examination papers so that candidates can familiarise themselves with the examination and assess their ability. 88 pages. £6.95.

INTRODUCTION TO AMATEUR COMMUNICATIONS SATELLITES BP290. A. Pickard This book describes several currently available

systems, their connection to an appropriate systems, their connection to an appropriate computer and how they can be operated with suitable software. The results of decoding signals containing such information as telemetry data and weather pictures are demonstrated. 102 pages. £3.95

INTRODUCTION TO AMATEUR RADIO BP257

I. D. Poole This book gives the newcomer a comprehensive and easy to understand guide through amateur radio. Topics include operating procedures, jargon, propagation and setting up a station. 150 pages. £3.50

INTRODUCTION TO RACIO WAVE

J.G. Lee

How does the sun and sunspots affect the propagation of the radio waves which are the basis of our hobby? They affect the ionosphere, but differing frequencies are treated differently. Find out how to use charts to predict frequencies that will be the most profitable What effect will noise have on the signal? Find out with this book. 116 pages. £3.95

INTRODUCTION TO VHF/UHF FOR RADIO AMATEURS BP281

I.D. Poole
An excellent book to go with the new Novice of full callsign. Nine chapters and an appendix deal with all aspects and frequencies from 50 to 1300MHz. Topics include propagation, descriptions of the bands, antennas, receivers, transmitters and a special chapter on scanners. 102 pages. £3.50



MICROWAVE HANDBOOK RSGB Volumes 1, 2 and 3 Edited By M. W. Dixon G3PFR This excellent

series covers all aspects of amateur radio operation on microwave. Volume 1 looks at

components and operating techniques, Volume 2 covers construction and testing, while Volume 3 deals with bands and equipment. Extremely well illustrated throughout, this paperback series provides the growing number of microwave band enthusiasts with an excellent reference source along with a large number of practical projects, hints and tips. Approximately 350 pages (each volume). Vol. 1 costs \$9.99, Vol. 2 and 3 cost £14.99 each.

PASSPORT TO AMATEUR RADIO

Reprinted from PW 1981-1982
The famous series by GW3JGA, used by thousands of successful RAE candidates in their studies. Plus other useful articles for RAE students including emission codes, explanations of diodes, s.s.b. and decibels. 87 pages. £1.50

PRACTICAL GUIDE TO PACKET OPERATION IN

THE UK Mike Mansfield G6AWD

Introduces the concept of packet radio to the beginner. Problem areas are discussed and suggestions made for solutions to minimise them. Deals with the technical aspects of packet taking the reader through setting up and provides a comprehensive guide to essential reference material. 220 pages. £9.95

ORP CLASSICS

Edited by Bob Schetgen
Operating QRP is fun. The equipment is generally simple and easy to build, but often generally simple and easy to build, but orbits performs like more sophisticated commercial equipment. Some QRP Field Day stations operate a full 27 hours on a car battery - it's the perfect equipment for emergency communication when the power fails. Extracts from QST and the ARRL Handbook 274 pages. £9.95

RADIO AMATEUR CALLBOOK INTERNATIONAL LISTINGS 1994 72nd Edition The only publication listing licensed radio

amateurs throughout the world. Also includes

DXCC Countries list, standard time chart, beacon lists and much more. Over 1400 pages. £19.50

RADIO AMATEUR CALLBOOK NORTH AMERICAN LISTINGS 1994

72nd Edition

Listings of US amateurs (including Hawaii).
Also contains standard time chart, census of amateur licences of the world, world-wide QSL bureau, etc. Over 1400 pages. £19.50



AMATEUR'S **GUIDE TO EMC** RSGB Robin Page-Jones G3JWI

This paperback book provides essential information and reading for anyone who has (interference)

problem. With the help of the well-illustrated text and techniques, much of the mystery from the troublesome world of electromagnetic compatibility is removed 117 pages. £6.50

RADIO AMATEUR'S OUESTIONS & ANSWER REFERENCE MANUAL 4th Edition. R. E. G. Petri G8CCJ

This book has been compiled especially for Institute RAE. It is structured with carefully selected multiple choice questions, to progress with any recognised course of instruction, although is is not intended as a text book. 280 pages. £7.95

G.L.Benbow G3HB

The latest edition of the standard aid to studying for the Radio Amateurs' Examination. Updated to cover the latest revisions to the syllabus. Takes the candidate step-by-step through the course. 127 pages. £6.95.

RAE REVISION NOTES

George Benbow G3HB
If you're studying for the Radio Amateur's
Examination, this book could be useful. It's a
summary of the salient points of the Radio
Amateurs' Examination Manual, the standard textbook for the exam. It's A5 size and therefore can be carried with you wherever you go. Easy-to-read, it's divided into 13 chapters with topics like receivers, power supplies, measurements, operating procedures, licence conditions and a summary of the formulae all dealt with. 92 pages. £4.00




REVISION QUESTIONS FOR The Novice RAE RSGB RSGB
Esde Tyler GOAEC
In effect Esde Tyler's
book could be
considered as being a training manual for the NRAE. Answers are supplied and the book provides a

useful reference source. 60 pages. £5

RECEIVING STATION LOG BOOK

Published by RSGB
This log book is aimed at the short wave listener and includes columns for date, time (GMT), callsign, RST, mode, station calling/working, given/received RST reports, remarks and QSL in and out information. £3.50.



SPACE RADIO HANDBOOK RSGB John Branegan GM4IHJ This paperback

book provides a good introduction to the theory, technology and techniques needed for amateur radio in

orbit'. A good reference source. 236 pages. £12.50

TRAINING FOR THE NOVICE LICENCE RSGR John Case GW4HWR Aimed at the Novice licence instructor this

manual provides the syllabus and an excellent framework textbook to help novice, instructor and beginner alike. An excellent basic reference work. 101 pages: £6.50

VHE/LIHE DX BOOK

Edited Ian White G3SEK
An all round source of inspiration for the v.h.f./u.h.f. enthusiast. Written by

acknowledged experts this book covers just about everything you need to know about the technicalities of v.h.f./u.h.f. operating. 270 pages. £18.00

VHF UHF MANUAL RSGB

VHF UHF MANUAL RSGB
G. R. Jessog GGJP
The 4th edition of this well known book is in paperback form. Packed with information for the world of radio above 30MHz. It covers everything from v.h.f./u.h.f. radio history and theory and propagation to projects and techniques. An excellent reference source.

Approximately 1000 nages, \$11,50.

W1FB's DESIGN NOTEBOOK Doug DeMAW W1FB This book is aimed at the non-technical

Approximately 1000 pages. £10.50

This book is aimed at the non-technical amateur who wants to build simple projects and obtain a basic understanding of amateur electronics. Your workshop does not need to be equipped like an engineering lab to be successful as an experimenter. Don't let a lack of test equipment keep you from enjoying the thrills of experimentation.

195 pages. £8.50

W1FB'S HELP FOR NEW HAMS
Doug DeMaw W1FB
This book covers everything from getting
acquainted with new equipment to
constructing antennas, station layout,
interference and operating problems to on-theair conduct and procedures.
155 pages. £6.95

W1FB's QRP NOTEBOOK

WIFE's GRP NOTEBOOK
2nd Edition. Doug De Maw WIFB
The new improved and updated 2nd edition of
this book, covers the introduction to QRP,
construction methods, receivers and
transmitters for QRP. This workshop-notebook
style publication, which is packed with new
designs for the keen QRP operator, also covers
techniques, accessories and has a small technical reference section. 175 pages. £7.95



WORLD AT THEIR FINGERTIPS RSGB John Clarricoats

This book is a paperback reprint of the classic history of amateur radio written by the late John Clarricoats G6CL. A fascinating read for any radio enthusiast. 307 pages . £6

YOUR GATEWAY TO PACKET RADIO

YOUR GATEWAY TO PACKET RADIO Stan Horzepa WA1LOU What is packet radio good for and what uses does it have for the 'average' amateur? What are protocols? where, why, when? Lots of the most asked questions are answered in this useful book. It included details of networking and space communications using packet. 278 pages. £8.95

DATA REFERENCE

NEWNES AUDIO & HI-FI ENGINEER'S POCKET BOOK Vivian Capel

This is a concise collection of practical and relevant data for anyone working on sound systems. The topics covered include microphones, gramophones, CDs to name a few. 190 pages. Hardback £10.95

NEWNES COMPUTER ENGINEER'S POCKET

This is an invaluable compendium of facts, figures, circuits and data and is indispensable to the designer, student, service engineer and all those interested in computer and microprocessor systems. 255 pages. Hardback £12.95

POWER SELECTOR GUIDE RP235

J. C. J. Van de Ven
This guide has the information on all kinds of
power devices in useful categories (other
than the usual alpha numeric sort) such as voltage and power properties making selection of replacements easier.
160 pages. £4.95

NEWNES ELECTRONICS ENGINEER'S POCKET BOOK 1st Edition

Keith Brindley

This fact-filled pocket book will prove useful for any electronics engineer, Its comprehensive coverage includes literally everything from electronic physics to abbreviations, information on integrated circuits, applications, component data, circuits and systems. In effect this book provides a very useful portable electronics reference source. 305 pages. £12.95

THEORY

ARRL ELECTRONICS DATA BOOK

Doug DeMaw W1FB
Back by popular demand, completely revised
and expanded, this is a handy reference book
for the r.f. designer, technician, amateur and
experimenter. Topics include components and materials, inductors and transformers, networks & filters, digital basics and antennas and transmission lines. 260 pages. £8.95

AUDIO

Elements of Electronics - Book 6 BP111 F. A. Wilson This book studies sound and hearing, and

Inis Dook studies sound and hearing, and examines the operation of microphones, loudspeakers, amplifiers, oscillators, and both disk and magnetic recording. Intended to give the reader a good understanding of the subject without getting involved in the more complicated theory and mathematics. 308 pages. £3.35

BEGINNERS GUIDE TO MODERN ELECTRONIC COMPONENTS BP285. R.A. Penfold This book covers a wide range of modern components. The basic functions of the components are described, but this is not a book on electronic theory and does not assume the reader has an in-depth knowledge of electronics. It is concerned with practicalities such as colour codes desibbasing code. such as colour codes, deciphering code numbers and suitability. 166 pages. £3.95

EVERYDAY ELECTRONICS DATA BOOK

Mike Tooley BA
This book is an invaluable source of information This book is an invaluable source of information of everyday relevance in the world of electronics. It contains not only sections which deal with the essential theory of electronic circuits, but it also deals with a wide range of practical electronic applications. 250 pages. £8.95

FILTER HANDROOK

A Practical Design Guide
Stefan Niewiadomski
A practical book, describing the design process
as applied to filters of all types. Includes
practical examples and BASIC programs. Topics include passive and active filters, worked examples of filter design, switched capacitor and switched resistor filters and includes a comprehensive catalogue of pre-calculated tables. *195 pages.* **£30.00**

AN INTRODUCTION TO THE ELECTROMAGNETIC WAVE BP315

F. A. Wilson
This little book deals effectively with a difficult

abstract subject - the invisible electromagnetic wave. Aimed at the beginner, the book with its basic approach to electromagnetics, antennas, waves, propagation and constraints is a good starting point, complete very simple but clear diagrams and the minimum of mathematics. 122 pages. £4.95

FROM ATOMS TO AMPERES RP254

Explains in simple terms the absolute Explains in simple terms the absolute fundamentals behind electricity and electronics. Topics include the use of SI units, gravity, magnetism, light, the electron, conduction in solids and electrical generators. 244 pages. £3.50

NEWNES PRACTICAL RF HANDBOOK

NEWNES PRACTICAL RF HANDBOOK lan Hickman This book provides an easy-to-read introduction to modern rf. circuit design. It's aimed at those learning to design rf. circuitry and users of rf. equipment such as signal generators and sweepers, spectrum and network analysers. 320 pages. £16.95

PRACTICAL ELECTRONICS CALCULATIONS AND FORMULAE

BP53. F. A. Wilson
Written as a workshop manual for the electronics enthusiast, there is a strong practical bias and higher mathematics have been avoided where possible. 249 pages. £3.95

REFLECTIONS

REFLECTIONS
Transmission Lines & Antennas
M. Walter Maxwell W2DU
This will help dispel the half-truths and outright
myths that many people believe are true about
transmission lines, standing waves, antenna
matching, reflected power and antenna tuners.
323 nages f14.50. 323 pages. £14.50

SOLID STATE DESIGN FOR THE RADIO AMATEUR Les Hayward WIZOI & Doug DeMaw WIFB Back in print by popular demand! A revised and corrected edition of this useful reference book covering all aspects of solid-state design. Topics include transmitter design, power amplifiers and matching networks, receiver design, test equipment and portable gear. 256 pages. £10.95

TRANSMISSION LINE TRANSFORMERS

TRANSMISSION LINE TRANSFORMERS
Jerry Sevice W2FMI
This is the second edition of this book, which
covers a most intriguing and confusing area of
the hobby. It should enable anyone with a
modicum of skill to make a balun, etc. Topics
include analysis, characterisation, transformer
parameters, baluns, multimatch transformers
and simple test enginement. 270 nages £13.50 and simple test equipment, 270 pages, £13.50

COMPUTING

INTRODUCTION TO COMPUTER COMMUNICATIONS (AN) BP177

Details of various types of modem and their applications, plus how to interconnect computers, modems and the telephone system. Also networking systems and RTTY. 72 pages. £2.95

NEWNES AMATEUR RADIO COMPUTING HAND BOOK Joe Pritchard G1UQW

Shows how radio amateurs and listeners can listen' to signals by reading text on a computer screen. This book also covers the application of computers to radio housekeeping' such as log-keeping, QSL cards, satellite predictions and antennadesign as well as showing how to control a radio with a comparison. radio with a computer. 363 pages. £15.95

every aspect of computer technology available today and will help you to get comfortable with your computer - fast. 438 pages. £14.95

James L. Turley
A friendly, comprehensive introduction to every personal computer - including Macs! This book is packed with valuable tips on

PCs MADE EASY, Second Edition

UPGRADE YOUR IBM COMPATIBLE AND SAVE A BUNDLE Second Edition

Second Edition
Aubrey Pilgrim
Aimed at the owners of the IBM compatible computer, this book provides a very straightforward and easy to read guide on upgrading. The author has adopted a friendly and informative style and the there are many excellent illustrations. Typically American in approach and style, the book provides much information and an excellent read. information and an excellent read. 245 pages. £17.95

BEGINNERS

ELECTRONICS SIMPLIFIED - CRYSTAL SET CONSTRUCTION BP92

Especially written for those who wish to take part in basic radio building. All the sets in the book are old designs updated with modern components. It is designed for all ages upwards from the day when one can read intelligently and handle simple tools. 72 pages. £1.75

TELEVISION

AIV COMPENDIUM
Mike Wooding GBIOM
This book is for those interested in amateur
television, particularly the home construction
aspect. There isn't a 70cm section as the author
felt this was covered in other books. Other fields such as 3cm TV, are covered in depth. A must for the practical ATV enthusiast. 104 pages. £3.00

GUIDE TO WORLD-WIDE TELEVISION TEST CARDS, Edition 3

CARDS. Edition 3
Keith Hamer & Garry Smith
Completely revised and expanded, this is a very handy and useful reference book for the DXTV enthusiast. Over 200 photographs of Test Cards, logos, etc., world wide 60 pages. £4.95

MORSE

INTRODUCING MORSE. Collected Articles from

INTRODUCING MORSE. Collected Articles from PW-1982-1985
Ways of learning the Morse Code, followed by constructional details of a variety of keys including lambic, Triambic and an Electronic Bug with a 528-bit memory as well as a practice oscillator and Morse tutor. 48 pages. £1.25

SECRET OF LEARNING MORSE CODE. Mark

Prancis
Updates for the Novice Licence. Designed to
make you proficient in Morse code in the
shortest possible time, this book points out many of the pitfalls that beset the student. 84 pages. £4.95

RADIO

AIR & METEO CODE MANUAL

13th Edition.
Joerg Klingenfuss
Detailed descriptions of the World Meteorological
Organisation Global Telecommunication System
operating FAX and RTTY meteo stations, and its message format with decoding examples. Also detailed description of the Aeronautical Fixed Telecommunication Network amongst others. 358 pages. £18.00

MARINE SSB OPERATION

MARINE SSB D'EHATION

J. Michael Gale

How do you stay in touch when you sail off over
the horizon and into the blue? What you need is a
single sideband radio, a marine s.s.b. This book
explains how the system works, how to choose
and install your set and how to get the best out of
it. There is also a chapter on amateur radio with
the emphasis on the increasingly important
maritime mobile nets. 96 pages. £10.95

MARINE VHF OPERATION

MARINE VHF OPERATION
J. Michael Gale
A v.h.f. radiotelephone is essential equipment for any sea-going boat, but what can you do with it?
Who can you call, and how do you make contact?
Which channel do you use, and why? What is the procedure for calling another boat, calling the family through the telephone system, or making a distress call? This book will tell you. 47 pages.

PASSPORT TO WORLD BAND RADIO 1994
This book gives you the information to explore and enjoy the world of broadcast band listening. It includes features on different international radio stations, receiver reviews and advice as well as the hours and language of broadcast stations by frequency. The 'blue pages' provide a channel-to-channel guide to world band schedules. 416 pages. £14.50.

RADIOTELETYPE CODE MANUAL 12th Edition

NADIDITELETTE CODE MANDAL TRIB EDITION
Joery Klingenfuss
This book gives detailed descriptions of the
characteristics of telegraph transmission on short
waves, with all commercial modulation types
including voice frequency telegraphy and
comprehensive information on all RTTY systems
and c.w. alphabets. 36 pages. £11.00

Peter Rouse GU1DKD

The companion to Scanners, this provides even more information on the use of the v.h.f. and u.h.f.

communications band and gives constructional details for accessories to improve the perfo ance of scanning equipment. 261 pages. £10.95



SHORT WAVE COMMUNIC Peter Rouse **GU1DKD**

Covers a very wide area and so provides an ideal introduction to the hobby of radio communications. International frequency listings

for aviation, marine, military, space launches, search and rescue, etc. Chapters on basic radio propagation, how to workyour radio and what the controls do, antennas and band plans.

SHORT WAVE RADIO LISTENERS' HANDROOK

Arthur Miller
In easy-to-read, non-technical language, the author guides the reader through the mysteries of amateur, broadcast and CB transmissions. Topics cover equipment needed, identification of stations heard & the peculiarities of the various bands. 207 pages. £7.99

WORLDWIDE HE RADIO HANDBOOK

WORLDWIDE HF RADIO HANDBOOK Martyn R. Cooke
This book lists high frequencies used by aircraft and aeronautical ground stations. Divided into sections, Military, Civil, etc. The book should be easy to use. 124 pages. £6.95

WRTH EQUIPMENT BUYERS GUIDE

Willem Bos & Jonathan Marks
A complete and objective buyer's guide to the curent short wave receiver market. For the novice and the experienced listener, this guide explains how to make sense of the specifications and select the right radio for your listening needs. 270 pages. £15.95

1934 OFFICIAL SHORT WAVE RADIO MANUAL

1334 OFFICIAL SHORT WAYE RADIO MANUAL Edited by Hugo Gernsback A fascinating reprint from a bygone age with a directory of all the 1934 s.w. receivers, servicing information, constructional projects, circuits and ideas on building vintage radio sets with modern parts. 260 pages. £11.60

CONSTRUCTION

CIRCUIT SOURCE BOOK 2 BP322

R. A. Penfold
This book, as its name implies, is a source book of circuits. The circuits provided are mostly of interest to the electronics enthusiast are are almost all based on integrated circuits. Topics covered include various oscillators, monostables, timers digital and power supply circuits. 214 pages. £4.95.

COIL DESIGN AND CONTRUCTION MANUAL

B B Babani

B.B. Babani
Covering audio to r.f. frequencies, this book has designs for almost everything. Sections cover such topics as mains and audio output transformers, chokes and r.f. coils. What is the required turns ratio? This book will show you how to find out. Text and tables. 106 pages. £2.50

HOW TO DESIGN AND MAKE YOUR OWN R: A. Penfold

The purpose of this book is to familiarise the reader with both simple and more sophisticated methods of producing p.c.b.s. The emphasis of the book is very much on the practical aspects of p.c.b. design and construction. 66 pages. £2.50

MORE ADVANCED POWER SUPPLY PROJECTS BP192

R. A. Penfold

The practical and theoretical aspects of the

circuits are covered in some detail. Topics include switched mode power supplies. precision regulators, dual tracking regulators and computer controlled power supplies, etc. 92 pages. £2.95

PROJECTS FOR RADIO AMATEURS AND SWLS BP304

R. A. Penfold
This small book covers the construction and

use of radio frequency and intermediate frequency projects, and audio frequency projects. Under the first heading ideas include a crystal calibrator, an antenna tuning unit, a wave trap, a b.f.o. and other useful projects. On the audio side projects include a bandpass filter, a by-pass switch, a c.w/RTTY decoder and many other practical ideas and suggestions for the home constructor. 92 pages. £3.95.

POWER SUPPLY PROJECTS BP76 R.A Penfold

n. A. Penfold This book gives a number of power supply designs including simple unstabilised types, fixed voltage regulated types and variable voltage stabilised designs. 89 pages. £2.50

SHORT WAVE SUPERHET RECEIVER CONSTRUCTION BP276

R.A. Penfold

A general purpose receiver to build, from

antenna to audio, described in understandable English. 80 pages. £2.95

TEST EQUIPMENT CONSTRUCTION
BP248. R.A.Penfold
Describes, in detail, how to construct some

bescribes, in dear, now to construct some simple and inexpensive, but extremely useful, pieces of test equipment. Stripboard layouts are provided for all designs, together with wiring diagrams where appropriate, plus notes on their construction and use. 104 pages. £2.95

50 (FET) FIELD EFFECT TRANSISTOR PROJECTS BP39

FRUITE Bros F.G. Rayer
50 circuits for the s.w.l., radio amateur, experimenter or audio enthusiast using f.e.t.s. Projects include r.f. amplifiers and converters, test equipment and receiver aids, tuners, receivers, mixers and tone controls.

104 pages: £2.95

INTERFERENCE

INTERFERENCE HANDBOOK (USA)

William R. Nelson WASFOG

How to locate & cure r.f.i. for radio amateurs, CBers, TV & stereo owners. Types of interference covered are spark discharge, electrostatic, power line many 'cures' are suggested.

250 pages. £9.50

ANTENNAS (AERIALS)

AERIAL PROJECTS BP105

Practical designs including active, loop and ferrite antennas plus accessory units. 96 pages. £2.50

ALL ABOUT VERTCAL ANTENNAS W. I. Orr W6SAI & S. D. Cowan W2LX

Covers the theory, design and construction operation of vertical antennas. How to use your tower as a vertical antenna and compact vertical designs for restricted locations. All about loading coils and a.t.u.s.

192 pages. £7.50

ANTENNA EXPERIMENTER'S GUIDE Peter Dodd G3LDO

Although written for radio amateurs, this book will be of interest to anyone who enjoys experimenting with antennas. You only need a very basic knowledge of radio & electronics to get the most from this book. Chapters include details on measuring resonance, impedance, field strength and performance, mats and materials and experimental antennas. 200 pages. £8.90

ANTENNA IMPEDANCE Wilfred N. Caron

Proper impedance matching of an antenna to a transmission line is of concern to antenna engineers and to every radio amateur. A properly matched antenna as the termination for a line minimises feedline losses. Power can be fed to such a line without the need for a matching network at the line input. There is no mystique involved in designing even the most complex multi-element networks for broadband coverage. 195 pages. £11.95

ARRL ANTENNA BOOK 16th Edition

A station is only as effective as its antenna system. This book covers propagation, practical constructional details of almost every type of antenna, test equipment and formulas and programs for beam heading calculations. 789 pages. £14.50

ARRL ANTENNA COMPENDIUM

Volume One Fascinating and hitherto unpublished material. Among the topics discussed are quads and loops, log periodic arrays, beam and multi-band antennas, verticals and reduced size antennas. 175 pages. £9.50

ARRL ANTENNA COMPENDIUM Volume Two

Because antennas are a topic of great interest among radio amateurs, ARRL HQ continues to receive many more papers on the subject than can possibly be published in *QST*. Those papers are collected in this volume. *208 pages*. £9.50

ARRL ANTENNA COMPENDIUM Volume Three Edited by Jerry Hall K1TD

As the title suggests, this book is the third in the continuing series on practical antennas, theory and accessories produced by the ARRL. The book reflects the tremendous interest and activity in antenna work, and provides a furthe selection of antennas and related projects you can build. 236 pages. £9.50

BEAM ANTENNA HANDBOOK W. I. Orr W6SAI & S. D. Cowan W2LX

Design, construction, adjustment and installation of h.f. beam antennas. The information this book contains has been complied from the data obtained in experiments conducted by the authors, and from information provided by scientists and engineers working on commercial and

military antenna ranges. 268 pages. £7.50

G-QRP CLUB ANTENNA HANDBOOK Compiled and edited by P. Linsley G3PDL & T. Nicholson KA9WRI/GW0LNQ.

This book is a collection of antenna and related circuits taken from Sprat, the G-QRP Club's journal, Although most of the circuits are aimed at the low-power fraternity, many of the interesting projects are also useful for general use. Not intended as a text book, but offers practical and proven circuits. 155 pages. £5.00

HE ANTENNA COLLECTION

Edited by Erwin David G4LQI

This book contains a collection of useful, and interesting h.f. antenna articles, first published in the RSGB's Radio Communication magazine, between 1968 and 1989, along with other useful information on ancillary topics such as feeders, tuners, baluns, testing and mechanics for the antenna builder. 233 pages. £9.50.

INTRODUCTION TO ANTENNA THEORY

BP198 H. C. Wright

This book deals with the basic concepts relevant to receiving and transmitting antennas, with emphasis on the mechanics and minimal use of mathematics. Lots of diagrams help with the understanding of the subjects dealt with. Chapters include information on efficiency, impedance, parasitic elements and a variety of different antennas. 86 pages, £2,95

PRACTICAL ANTENNA HANDBOOK Joseph J. Carr

As the name suggests, this book offers a practical guide at everything to do with antennas, from h.f. to microwaves. It also has sections on propagation, transmission lines, antenna fundamentals and a helpful introduction to radio broadcasting and communication. The book neatly balances a practical approach with the minimum of mathematics, good diagrams and a lively text. 437 pages. £21.95

RADIO AMATEUR ANTENNA

HAN DBOOK W. I. Orr W6SAI & S. D. Cowan W2LX

Yagi, Quad, Quagi and LPY beam antennas as well as vertical, horizontal and sloper antennas are covered in this useful book How to judge the best location, DX antenna height, ground loss and radials. 188 pages. £7.50

SIMPLE, LOW-COST WIRE ANTENNAS FOR

RADIO AMATEURS W. I. Orr W6SAI & S. D. Cowan W2LX

Efficient antennas for Top Band to 2m, including 'invisible' antennas for difficult station locations. Clear explanations of resonance, radiation resistance, impedance, s.w.r., balanced and unbalanced antennas are also included. 1*88 pages,* £7.50

W1FB'S ANTENNA NOTEBOOK Ooug DeMaw W1FB

This book provides lots of designs, in simple and easy to read terms, for simple wire and tubing antennas. All drawings are large and clear making construction much easier. There is no high-level mathematics in this book, just simple equations only when necessary to calculate the length of an antenna element or its matching section. 123 pages. £6.95

WIRES & WAVES Collected Antenna Articles from PW

Antenna and propagation theory, including

NBS Yagi design data. Practical designs for antennas from medium waves to microwaves, plus accessories such as a.t.u.s, s.w.r. and power meters and a noise bridge. Dealing with TVI is also covered. 160 pages. £3.00

YAGI ANTENNA DESIGN

Dr. James. L. Lawson W2PV
This book is a polished and expanded version of a series of articles first published in Ham Radio following on from a series of lectures by the author, who was well-known as the expert on Yagi design. Chapters include simple Yagi antennas, loop antennas, effect of ground, stacking and practical antenna design. 210 pages. £10.95

25 SIMPLE AMATEUR BAND AERIALS

E M Noll

How to build 25 simple and inexpensive amateur band aerials, from a simple dipole through beam and triangle designs to a mini-rhombic. Dimensions for specific spot frequencies including the WARC bands are also given.

63 pages, £1.95

25 SIMPLE INDOOR AND WINDOW AERIALS BP136

Designs for people who live in flats or have no gardens, etc., giving surprisingly good results considering their limited dimensions. Information is also given on short wave bands, aerial directivity, time zones and dimensions. 50 pages. £1.75

25 SIMPLE SHORT WAVE BROADCAST BAND AERIALS BP132

Designs for 25 different short wave broadcast band aerials, from a simple dipole through helical designs to a multi-band umbrella. Information is also given on short wave bands, aerial directivity, time zones and dimension tables that will help spot an aerial on a particular frequency. 63 pages. £1.95

25 SIMPLE TROPICAL AND MW BAND AERIALS *BP145*

E. M. Noll

Simple and inexpensive aerials for the broadcast bands from medium wave to 49m. Information is also given on band details, directivity, time zones and dimensions

54 pages. £1.75

PRACTICAL WIRE ANTENNAS RSGB John Heys G3BDQ

Many radio enthusiasts have to be content with wire antennas. John Heys' practical approach to wire antennas provides plenty of ideas and projects to help get the best out of a simple system. A helpful book, and good reference source. 100 pages. £8.50



ANTENNAS FOR ALL LOCATIONS RSGR Les Moxon GGXN

This book provides a reference source for all work. whether it be

for fixed, mobile or using test equipment. In effect it is a manual on antenna work, with useful tips, projects and ideas. 322 pages £13.99

FAULT FINDING

GETTING THE MOST FROM YOUR MULTIMETER BP239 R. A. Penfold

This book is primarily aimed at beginners. It covers both analogue and digital multi-meters and their respective limitations. All kinds of testing is explained too. No previous knowledge is required or assumed. 102 pages, £2,95

HOW TO USE OSCILLOSCOPES & OTHER TEST EQUIPMENT BP267

R.A. Penfold

Hints and ideas on how to use the test equinment you have to check out, or fault find on electronic circuits. Many diagrams of typical waveforms and circuits, including descriptions of what waveform to expect with particular faults, or distortion in audio amplifiers. 104 pages. £3.50

MORE ADVANCED TEST EQUIPMENT CONSTRUCTION BP249 R.A. Penfold

A follow on from Test Equipment Construction (BP248) this book looks at digital methods of measuring resistance, voltage, current, capacitance and frequency. Also covered is testing semi-conductors, along with test gear for general radio related topics. 102 pages.

TROUBLESHOOTING WITH YOUR TRIGGERED-SWEEP OSCILLOSCOPE Robert L. Goodman

This book steers you through the various features - old and new - that scope technology provides and is an invaluable guide to getting the best out of your scope. An overview of available scopes will help you choose the one that best suits your needs. Areas covered include spectrum analysis, test applications, multiple-trace displays, waveform analysis, triggering, magnified sweep displays, analogue and digital scopes, etc. 309 pages. £17.50.

MORE ADVANCED USES OF THE MULTIMETER 8P265 R.A. Penfold

This book is primarily intended as a follow-up to BP239, Getting the most from your Multi meter. By using the techniques described in this book you can test and analyse the performance of a range of components with just a multi-meter (plus a very few inexpensive components in some cases). The simple add-ons described extend the capabilities of a multi-meter to make it even more useful. 96 pages. £2.95.

OSCILLOSCOPES, HOW TO USE THEM, HOW THEY WORK 3rd Edition

lan Hickman

This book describes oscilloscopes ranging from basic to advanced models and the accessories to go with them. Oscilloscopes are essential tools for checking circuit operation and diagnosing faults, and an enormous range of models is available. 248 pages. £15.95

MAPS

RADIO AMATEUR'S MAP OF NORTH AMERICA (USA)

Shows radio amateur prefix boundaries, continental boundaries and zone boundaries. 760 x 636mm. £3.50

OTH LOCATOR MAP OF EUROPE Traxel DK5PZ Radio Map Service

This comprehensive map of the European callsign area has now been updated and enhanced. This well thought out, coloured map covers from N. Africa to Iceland and from Portugal in the west to Iran in the east. Folds to fit into the 145 x 240mm clear envelope. 1080 x 680mm. 0/S

NORTH ATLANTIC ROUTE CHART

This is a five-colour chart designed for the use of ATC in monitoring transatlantic flights. Supplied folded. 740x520mm. 0/S

NEW SERVICE


Next day delivery service for orders received a.m., providing the required books are in stock. To take advantage of this be sure to enclose £3.75 P&P per order (no limit to number of books ordered). Service applies to UK mainland customers only.

SUBS

Be sure of your copy of Short Wave Magazine every month and qualify for the Subscribers' Club as well. Special offers and discounts are normally available to members, including those abroad.

A MUST FOR ALL LISTENING STATIONS

To compliment
this Antenna
Special issue of
Short Wave
Magazine,
Subscribers' Club
members are
offered the useful
All About Vertical
Antennas by W.I.
Orr & S.D. Cowan



Essential reading for

those with limited space for antennas, this volume is packed with down-to-earth facts about all types of vertical antennas. Low-cost verticals for restricted locations, matching systems, radials and much more.

Written with amateur frequencies in mind, however, included is essential information for all bands.

Subscribers' Club members offer price £6.00 + P&P UK £1.00, £1.75 Overseas (surface).

Normally available at a price of £7.50 + P&P.

This offer is available until 28 June 1994 (UK), 28 July 1994 (overseas).

ANOTHER OFFER NEXT MONTH

ORDER FORM FOR ALL MAIL ORDER PURCHASES IN SHORT WAVE MAGAZINE

CREDIT CARD ORDERS TAKEN ON (0202) 659930 FAX ORDERS TAKEN ON (0202) 659950

Or please fill in the details ticking the relevent boxes, a photo copy will be acceptable to save you cutting your beloved copy!

To: PW Publishing Ltd., FREEPOST, Arrowsmith Court, Station Approach, Broadstone, Dorset BH18 8PW.

SUBSCRIPTIONS SHORT WAYE MAGAZINE 1 YEAR Description with Please start my subscription with	N)
the issue. 27.00 (F	
SPECIAL JOINT SUBSCRIPTION WITH PRACTICAL WIR £39.00 (UK) £42.00 (Europe) £45.00 (Rest of Wor \$ cheques only please.	
SUBS CLUB OFFER Please send me All About Vertical Anter (UK) inc. P&P, £7.75 (overseas surface ma	
My Subscriber Number is	£
BINDERS ☐ Please send meSWM Binder(s) @ £5.50 ea Postal charges. £1 for one, £2 for two or more (UK).	ach. £
BOOKS Please send me the following book/s,	
	_
	£
	£
Postal charges. UK: £1 for one, £2 for two or more. Overseas: £1.75 for one, £3.50 for two or more NEW FASTER NEXT DAY SERVICE (UK) (For orders received a.m.) £3.75	£ £
GRAND TOTAL	£
PAYMENT DETAILS	da,
Name	
Address	***************************************
Felephone NoPostcod	e,
enclose cheque/PO (Payable to PW Publishing	Ltd) £
Or Charge to my Access/Visa Card the amount of	£

Books are normally despatched by return of post but please allow 28 days for delivery. Prices correct at time of going to press. Please note: all payments must be made in Sterling.

CREDIT CARD ORDERS TAKEN ON (0202) 659930 FAX ORDERS TAKEN ON (0202) 659950

SignatureTel:......Tel:.....

Card No.

PC HF FAX 6.0

RECEIVE and TRANSMIT weather charts. rebroadcast satellite pictures, amateur and press images.

230 Page manual with worldwide- fax frequency and schedule list, together with built in program database. Supports Hercules, CGA, EGA, VGA and SYGA. Printer support for 9 pin, 24 pin, inkjet and laserjet printers up to 14 inch carriage. Displaying riger scale, blue grey and colour. All standard line rates and ICO supported. Automatic image capture scheduler with sync and start/stop tone recognition. mages maybe saved in GIF or PCX format.

istallation is simple, both the demodulator and modulator plug into the serial port of the PC and are powered by the computer.

Upgrade for existing PC HF FAX users £43.40 P&P £1.50

£116.33 inc VAT P&P £3.25

Optional Transmit Modulator £59.80

PC SST

RECEIVE and TRANSMIT Slow Scan TV Images

Images can be received and transmitted in monchrome or colour. Support for ROBOT, SCOTTIE, MARTIN and AVT modes. Image resolution In VGA or SVGA up to 640x480x256. Received and transmitted images can be converted to .PCX or .GIF formats. Tuning oscilloscope, noise smoothing, saving to disk, printing and diting are some of its many features.

Upgrade for existing SWL, HF FAX and GOES users £64.92 P&P £1.50

£99.00 Inc VAT P&P £3.25

Optional Transmit Modulator £59.80



All items come complete with a comprehensive manual. tutorial audio cassette and demodulator. They will work PC compatible computer from 8088 to 486 and notebooks. The demodulator plugs into the serial port of the PC and requires audio from a radio receiver. Suitable dedicated receivers and aerials are also available

Call today for full details and brochures

COMAR ELECTRONICS **UNIT 3, MEDINA COURT**

ARCTIC ROAD, COWES, ISLE OF WIGHT, PO31 7XD

Tel: 0983 200308 Fax: 0983 280402

PC GOES/WEFAX enables you to receive both FAX and SATELLITE images on your PC computer

In FAX mode it will display weather charts, rebroatdcast satellite Images, press and amateur transmissions. In SATELLITE mode it will capture Images from both METEOSAT and all Polar orbiting satellites. Somer of its many advanced features are: Image resolution: 640-8800x16 standard; 1280-800x256 with VGA and 1MB EMS - Super VGA support - Display in black/white, monochrome grey scale, blue/grey - Colour or user programmable obdiour - supports all known FAX and satellite transmission modes - Start, stop, phasing tone recognition and tuning oscilloscope - Latitude and longitude gridding on Polar orbiting images - interactive thermal Infra red analysis - Polar orbiting prediction program. Multiframe animation • Image brightness • Contrast • Reversal and rotation control.

Price only £199 inc VAT p&p £3.25

SWL

PC SWL is a complete package allowing decoding of data sent over radio

This new version contains the following facilities:

• RTTY baudot 45, 50, 75 and 100, or user selectable rate • ASCII 75, 110, 150, and 300, or user selectable rate • FEC/ARQ including AMTOR/SITOR 75 and 100 baud • MORSE CODE with automatic or manual speed control • NAVTEX marine weather and navigational information • RAW HEX for manual decoding • Improved automatic signal analysis - Integrated shortwave station log, to enable s and store stations - New drop down menus, integration with PC HF FAX

Upgrade for existing PC SWL users £43.40 p&p £1.50 £99 inc VAT p&p £3.25

Order PC SWL and PC HF FAX together for only £178 p&p £3.25

JV FAX – HAMCOMM – PC HF FAX and PKTMON12

Read Mike Richard's review in SWM DECODE March'94

Demodulator for these popular programmes - connect to audio output and plug the 25 way connector into you PC then monitor

Fax RTTY Morse and Packet at an AFFORDABLE price. UK/Eire price £16.99 inc VAT and P&P - Overseas £19.99.

Clubs and Groups save or make money by bulk purchase!

5 off £73.00 inc. 10 off £144.00 inc. 25 way to 9 way adaptor UK/Eire £3.00 inc. Overseas £5.00.

All products carry full money back guarantee.

Pervisell Ltd, 8 Temple End, High Wycombe, Bucks HP13 5DR. Tel (0494) 443033 Fax (0494) 448236

HE REALISTIC SPECIA

PRO 2006

25-520 & 760-1300MHz AM/FM

PRO 39	66-88	108-174	380-512	806-960 200ch HAMM	WES.
PRO 43	66-88	108-174	220-512	806-999 AM/FM 200ch	£?
PRO 44	66-88	108-174	380-512	50ch H/H	£?
PRO 46	66-88	108-174	406-512	806-956 100ch H/H	£?
PRO 50	66-88	136-174	406.512	NEW! 20ch H/H	£?
PRO 2032	66-88	108-174	380-512	806-960 200ch BASE	£?
	We al	so stock Real	istic Scanner	Workshop Manuals	

GOCVZ All scanners include FREE p&p in the U.K. 12 months warranty

LINK ELECTRONICS 216 Lincoln Road, Peterborough PE1 2NE Tel: (0733) 345731 Send large S.A.E. for details



SCANNER OWNERS

TURN YOUR 'SHACK' INTO A MONITORING STATION!

Connect to any receiver with a squelch control and the AUTO-VOX will automatically switch your tape recorder on and off as signals are detected. A *must* for all scanner owners. 'Return to a neatly compressed tape of all the action'. Supplied as a kit with full instructions or ready built and tested.

Kit £12.50 AUTO-VOX Built £25.00

Radio Research, SWM5, 3 Pasture Close, Whitmore, Staffs, STS 5DQ

Please mention

Short Wave Magazine

when replying to advertisements

ADVERTISERS INDEX

Aerial Techniques	57
ASK Electronics	25
Aviation Hobby Centre	64,72
Chevet Books	31
Cirkit Distribution	47
CM Leisure	72
Colomor Electronics	76
DG Antill	48
DRS Trading	31
FG Rylands	
Flightdeck	
Flying Shop	47
G3RCQ	
Garex Electronics	61
Gotechnic	31
Haydon Communications	
Hoka Electronics	31
Holdings Amateur Electronics	76
Howes, CM	54

Icom UK Ltd	63
ICS Electronics	11
Interproducts	76
J & J Enterprises	48
J & P Electronics	76
Javiation	72
Jaycee Electronics	48
Jaytee Electronic Services	61
JW Staton	57
Klingenfuss	
Lake Electronics	38
Link Electronics	84
Lowe Electonics8,9,32,48,54,C	over iv
Martin Lynch	.42,43
Momentum Communications	38
Nevada Communications	
Cover ii,ii	i,20,21
PDSL	72
Pervisell	84

Photavia Press	57
Photo Acoustics	16
Quantek Electronics	64
R & D Electronics	76
Radio Research	84
Rapid Results	47
Roberts Radio	45
Royal Naval ARS	64
Short Wave Centre	67
Simon Collings	
SMC Ltd	25
Solid State Electronics	
SRP Trading	53
Suredata	72
Timestep Weather Systems	
Trac Satelitte Systems	72
Waters & Stanton	36,37
Welland Communications	
World Radio Centre	15

PUBLISHED on the fourth Thursday of each month by PW Publishing Ltd., Arrowsmith Court, Station Approach, Broadstone, Dorset BH18 BPW. Printed in England by Southernprint (Web Offset), Factory Road, Upton Industrial Estate, Poole, Dorset BH16 SSN. Tel: (0202) 622226. Distributed by Seymour, Windsor House, 1270 London Road, Norbury, London SW16 4DH. Tel: 081-679 1899, Fax: 081-679 8907, Telex: 881245. Sole Agents for Australia and New Zealand — Gordon and Gotch (Asia), Ltd.; South Africa — Central G. Subscriptions: INLAND E22. EUROPE E25, OVERSEAS (by ASP), E27, payable to SHORT WAVE MAGA-ZINE, Subscription Department, PW Publishing Ltd., Arrowsmith Court, Station Approach, Broadstone, Dorset BH18 BPW. SHORT WAVE MAGAZINE is sold subject to the following conditions, namely that it shall not without the written consent of the publishers first having been given, be lent, re-sold, hired out or otherwise disposed of by way of trade, or as part of any publication or advertising, literary or pictorial matter whatsoever.

NEVADA

SCANMASTER



A high performance wideband antenna, offering gain over a conventional discone. Stainless steel construction with standard PL259 connector, mounting pole plus brackets. Superior performance on Air, Marine and PMR bands.

- ★ 25-1300MHz
- ★ Ultra wideband TX capability



Complete 'ready to go' magnetic mount wideband antenna. Frequency range from 100 to 1000MHz. Fitted with coaxial cable and BNC plug.



A fully adjustable desk top stand for use with all hand-helds. Fitted coaxial fly lead with BNC and SO239 connectors.



Flexi Whip...£14.95
Higher gain wideband whip and transmit capability on 2m and 70cms.

Rubber Duck...£11.95 General purpose replacement antenna with fitted BNC type connector.



A quality wideband stainless steel discone with frequency range 25-1300MHz. Low loss 'N' type connector. Able to transmit on 2m and 70cms.



Mounts on air vent grills on a car dashboard to allow easy and safe operation of most hand-helds.

Available from your local dealer or direct from

NEVADA COMMUNICATIONS

189 LONDON ROAD, NORTH END, PORTSMOUTH PO2 9AE

USE YOUR CREDIT CARD FOR SAME DAY DESPATCH ORDER HOTLINE: (0705) 662145 Fax: (0705) 690626

SCANMASTER BASE

Wideband discreet fibreglass vertical antenna. Frequency coverage 500kHz to 1500MHz. Transmits 2m and 70cms amateur bands. Complete with stainless steel mounting kit.



HF-Europa "Best DX receiver 1992"
HF-150 "Most Innovative Receiver Design"
HF-225 "Receiver of the Year"



All across the world, people are buying and using Lowe short wave receivers.
You can try one out today in any of our branches listed below or at one of our many dealers around the country.

LOWE ELECTRONICS LTD. Chesterfield Road, Matlock, Derbyshire DE4 5LE Telephone 0629 580800 Fax 0629 580020

Newbury 0635 522122 ★ Newcastle 0661 860418 ★ Cumbernauld 0236 721004 ★ Bristol 0272 315263 Cambridge 0223 311230 ★ Bournemouth 0202 577760 ★ Plymouth 0752 257224 ★ Leeds 0532 452657