The End Of A Radio Era

£2.75

OCTOBER 1998

N

(1)

RONCAST **Broadcasting** In Ireland **Receiving Loop Antennas**

Find Out What edt i C zhuidt WL 2] **93397** 235 2280

More On **zeiltrei** With Joe Carr

World Radio History

lirir

10>



World Radio History

Scanners -we've got them



AR 8200

AOR AR8000

-

0

PRICE MATCH

CD CD CD

000

£269.00

No1 seller!

All mode FM, WFM, SSB, CW, AM 500kHz-1900MHz

Computer

charger

control Data clone 1000 Memories

C/w NiCads &

SACH

AR 8200

- 530kHz 2040MHz ALL MODE RECEPTION STEPS FROM 50Hz UPWARD INCLUDING 8.33kHz PRESELECTED FRONT END
- 1000 MEMORIES PLUS LOTS MORE!

EXPORT E PRICE MAICH available

£379.00

NEWI ALINCO DJ-XLOE top of the range scanner

- RECEIVES 100kHz 2000MHz
- MULTI MODE RECEPTION
 1200 MEMORY CHANNELS
- CHANNEL SCOPE
 - SPECTRUM ANALYSER
 - CHANNEL SCOPE PEAK SEARCH ADVANCED SCANNING FEATURES
 - USER FRIENDLY FEATURES
 - LARGE CLEAR ILLUMINATED DISPLAY

includes

SR SS

- TIMER FUNCTIONS
 BATTERY SAVE FACILITY
 SQUELCH CONTROL

- STYLISH CABINET WITH LARGE SPEAKER • A SUPER SENSITIVE RECEIVER
- DUAL VFOs
- FACILITIES FOR CLONING ANOTHER SET
- BUILT IN 24 HOUR CLOCK
 DISPLAY CONTRAST CONTROL
 LOW BATTERY ALARM
 SWITCHABLE ATTENUATOR

- SELECTABLE CONTROL BEEP TONE KEYPAD LOCK CONTROL

MAINS DROP IN CHARGER r easy and convenient use CAD BATTERY PACK IV DC 700mAH NiCad bat pack

BELT CLIP
 CARRYING STRAP
 FLEXIBLE LOW PROFILE
 ANTENNA

We are one of Europe's largest Scanner Specialists Friendly expert advice
 Large Stocks
 Same Day Despatch



£295.00

for further details contact IN OUR TRADE DEPARTMENT Inti (0044) 1705 698113 Intl (0044) 1705 690626

MIDE BAND XIO

ALINGO



SCOUT

•10MHz - 1.4GHz •Stores 400 frequencies in memory •Reaction Tune the ICOM R7000, R7100, R8500, R9000, R10, AOR 8000, AOR 8200, and Opto R11 •10 digit LCD with signal strength bargraph ·Vibrator and beeper alert mode

DB32 Antenna Sold Separately



•30MHz - 2GHz wide band receiver Built-in speaker for instant audio demodulation •LED frequency range indication display •Reaction Tune with Scout •Capture 5 watt UHF signal from 500 feet •1000 frequency lockout

TA100S Antenna Included

XPLORER 000

30MHz - 2GHz •Two line LCD frequency display Decode CTCSS, DCS, LTR, and DTMF •500 memories 1000 frequency lockout Built-in PC interface •Capture 5 watt UHF signal from 800 feet

TA100S Antenna Included

in The Spotlight





COUNTERS Handheld frequency counters, all

incorporating patented Digital Filter and Digital Auto Capture. All counters come with initial accuracy of +/- 1ppm. High impedance amplifiers standard on M1 and 3000APlus. Call for additional features on all three counters.

Antennas Sold Separately

OPTOCOM

•High speed triple conversion GRE receiver Track Motorola 400, 500, 800, and 900MHz systems
 Decode CTCSS, DCS, LTR, DTMF, and Motorola talk group IDs •Scan trunked and conventional frequencies simultaneously •Reaction Tune with Scout Frequency Recorder Software Controlled volume & squelch for remote control operation

OPTOTRAKKER



Decodes CTCSS, DCS, LTR, 5 tone (ZVEI) Motorola Type I and II, and DTMF •Scan multiple trunked systems at the same time under computer control ·All trunked frequency bands supported, including 400MHz, 500MHz, 800MHz and 900MHz •Built-in Data Slicer Circuit

 Pass through technology requires only one com port

Receivers supported under computer control: lcom R7000, R7100, R8500, R9000 and R10, AOR AR8000, AR3000A, AR5000, and Pro 2005/6 with OS456/OSLite, Pro 2035/42 with OS535

MINI-SCOUT NEW

group ID for scanning without computer control Supplied with the all new Trakkstar software

Scans conventional frequencies from 25-1300MHz

•Store & Scan, download up to 28 different frequencies or one talk



Trunk Track LTR systems

 Reaction Tunes AB8200. AR8000, ICOM R7000, R7100, R8500, R9000, R10, and Optoelectronics OptoCom Locks on to signal in less than 1 second and automatically tunes radio to frequency

•10MHz - 1.4GHz operation Lock on to 5 watt UHF signal from 250 feet
 Patented Digital Auto Filter Super Sensitivity: <3mV @ 150MHz B segment bargraph for signal strenght reading
 PC interface for datalogging using optional Optolinx interface

•NiCads and charger included



Micro

Detector

TECHTOYZ Micro Test equipment in pager style cases featuring a 2000 char-acter DTMF decoder, a Frequency Counter with three mernory hold, and an RF hold. Detector with setable threshold alarm

TMC100 Antenna Sold Separately



www.optoelectronics.com



HAYDON COMMUNICATIONS 132 High Street • Middlesex • HA8 7EL Telephone: 0181•951•5781 Fax: 0181•951•5782

NEVADA COMMUNICATIONS

189 London Road • Portsmouth • PO2 9AE Telephone: (01705) 662154 Fax: (01705) 690626

WATERS & STANTON ELECTRONICS 22 Main Road • Hockley • Essex • SS5 4QS

Telephone: (01702) 206835 Fax: (01702) 205843

October 1998 Issue

BROADCAST

- 10 Bandscan Europe
- 11 LM&S
- 17 Off The Record

BROADCAST SPECIAL

- 20 Broadcasting In Ireland Robert Connelly G17/VX
- 26 Receiving Loop Antennas Andy Ikin
- 32 Budget Band II Dxing Paul Beam
- 38 A Loop Antenna for The HF BandsAndrew Howlett G1HBE
- 40 The End of a Radio Era Eric Westman

COVER SUBJECT

JW weighs up the competition to last month's contender in the modern classic stakes - the Plessey PRS 2280

features

- 44 Commercially Speaking Round 2 John Wilson G3PCY
- 51 Toroids, Binoculars, Rods and beads - Part 2 *Joe Carr K4IPV*



POCAST

<u>4</u>0

regular columns

	Airband	66
	Amateur Bands Round-up	59
	Bandscan Europe	10
	Book Profiles	57
	Book Store	80
	Communiqué	4
	Decode	76
	DXTV	78
	Editorial	- 8
l	Enigma	61
1	Info in Orbit	72
1	LM&S	11
	MilAir	62

Next Month		70
Off The Record		17
Order Form		83
Propagation Extra		69
Propagation Forecast		68
QSL		9
Rallies		5
Satellite TV News		64
SSB Utilities	+ 100 P	60
Subscription Offer		48
Trading Post		82
What's in <i>PW</i>		84
11	1.0	1
	Off The Record Order Form Propagation Extra Propagation Forecast QSL Rallies Satellite TV News SSB Utilities Subscription Offer Trading Post	Off The Record Order Form Propagation Extra Propagation Forecast QSL Rallies Satellite TV News SSB Utilities Subscription Offer Trading Post

Short Wave Magazine, October 1998

World Radio History

Vol. 56 Issue 10 October 1998 ISSN 0037-4261 ON SALE SEPTEMBER 24 Next issue on sale October 22

EDITOR: Kevin Nice, G7TZC, BRS95787

NEWS AND PRODUCTION EDITOR: Zoë Crabb

> ART DIRECTOR: Steve Hunt

ART EDITOR: John Kitching

EDITORIAL ADDRESS: Arrowsmith Court, Station Approach, Broadstone, Dorset BH18 8PW Telephone: (01202) 659910 Facsimile: (01202) 659950

If you wish to send E-mail to anyone at *SWM* then our Internet domain name is: **pwpublishing.ltd.uk** Simply add the forename of the person you wish to contact. For example: **kevin@pwpublishing.ltd.uk**

BOOKS, BACK ISSUES & SUBSCRIPTIONS (ALL ORDERS) Michael Hurst: (01202) 659930 (Out-of-hours service by answering machine)

ADVERTISEMENT DEPARTMENT (Broadstone) ADVERTISING SALES: Chris Steadman MBIM

ADVERTISEMENT PRODUCTION: Carol Trevarton

ADVERTISEMENT TYPESETTING: Peter Eldrett Telephone: (01202) 659920 Facsimile: (01202) 659950

ADVERTISEMENT MANAGER: Roger Hall G4TNT PO Box 948, London SW6 2DS Telephone: 0171-731 6222 Facsimile: 0171-384 1031

Mobile: (0585) 851385 © PW PUBLISHING LTD. 1998.

CPW PUBLISHING ITD. 1998. Correlation tail drawings, photographs and articles published in Short Wave Magazine is fully protected and reproduction or initiation in whole or in part is expressly forbiden. All reasonable precatitions are taken by Short Wave Magazine to ensure that the advice and data given to our readers is reliable. We cannot, however, guarantee it and we cannot accept legal responsibility for t. Prices are those current as we go to press. Short Wave Magazine. USPS No. 006696, is published monthly for E30 (UK) per year by PW Publishing Ltd., Arrowsmith Court, Station Approach, Broadstone, Dorse BHI BRPW. Second

Class Postage paid at South Hackensack Postmaster: Send USA address changes to Royal Mail International, c/o Yellowstone International, 2375 Pratt Boulevard, Elk Grove Village, IL 60007-5007

DISCLAIMER. Short Wave Magazine wishes in no way to either condone, or encourage, listeners to moniton frequencies and services which are prohibited by law. We respectfully refer you all to both the Wireless Telegraphy Act 1945, and the Interception of Communications Act 1965. Some of the products offered for sale in advertisements in

the products of error drossel in advertisements in this magazine may have been obtained from abroad or from unauthorised sources. Short Wave Magazine adverts readers contemplating mail order to enquire whether the products are suitable for use in the UK and have full aftersales back-up available. The Publishers of Short Wave

in the UK and have full aftersales back-up available. The Publishers of Short Wave Magazine wish to point out that its the responsibility of readers to ascertain the legafity or otherwise of items offered for sale by advertisers in this magazine.



SILK FM

Silk FM is a local f.m. station with an international short wave style QSL policy! Silk FM commenced its full service on 106.9MHz at 1200UTC back on Monday 25th May. The station welcomes reports, giving details of



time, reception, QTH and programme contents. Correct reception reports are verified with a full data QSL card, plus a personal letter, schedule and sticker! The QSL Manager is Tom Read G-20843,



himself a keen broadcast band and amateur band s.w.l. So, for all those interested, send your detailed reception reports to: Tom Read G-20843, OSL Manager, Silk FM, Radio House, Bridge Street, Macclesfield, Cheshire SK11 6DJ, remembering to enclose an s.a.e.

OOPS!

Back in the 'Decode' pages of the August 1998 issue of *SWM*, the E-mail address of **Brown Bear Software** was incorrectly printed. Their correct Email address should read: http://members.aol.com /btf1 We apologise for any inconvenience aused by this mistake.

RA ROADSHOW '98

The Radiocommunications Agency's 'Roadshow 98', taking place between 25 September - 4th December, represents the first opportunity for radio users to assess, in a forum environment, the full implications of the new Wireless Telegraphy Act, which reached the statute book in March of this year.

An eight-stop tour, the events will enable businesses and organisations whose livelihoods depend on radio to raise concerns pertinent to their sectors and, in a frank exchange of views, to question the Agency's Chief Executive and senior staff on the radical changes the Act will create.

The Roadshow will visit the following locations: Manchester (25 September, Belfast (2 October), Gatwick (9 October),

Milton Keynes (30 October), Perth (6 November), Leeds (13 November), Bath (27 November) and Cardiff (4 December). Whilst there is no charge for attendance, reservations for Roadshow '98 should be made direct with the Event Office by ringing the Reservations Hotline on 0171-223 9006, by FAX on 0171-924 3964 or via E-mail at: Abra102092@aol.com

TRANSMISSION TIME

There are over 180000 blind people living in Britain today to whom, like you, radio is an essential part of life. For those who cannot see, radio provides far more than entertainment, it is a vital means of keeping in touch with the world and the sound of another human voice can be very comforting when you live alone.

The British Wireless for the Blind Fund is a registered charity that provides radios, radio/cassette recorders and TV sound receivers to the registered blind in need throughout the UK. They also organise 'Transmission', an annual fundraising event, involving radio amateurs from all over the world who want to help the blind hear.

The Fund are now appealing to all Amateur Radio Clubs, their members and individuals to take part in Transmission. Simply get as many people as you can to sponsor you for every contact you make on air, during the weekend of **26/27th September 1998**. The Fund will supply participants with special sponsorship forms and will also have QSL cards available on request.

If you would like to join in the fun, contact the Fund at Gabriel House, 34 New Road, Chatham, Kent ME4 4QR, Tel: (01634) 832501, FAX: (01634) 817485 or E-mail at Lin@blind.org.uk

NOVEMBER FAIR

Held in Hall 11 at the National Exhibition Centre (NEC) in Birmingham on Sunday 11th October 1998 is the National Vintage Communications Fair, Doors open at 1000 until 1600 and the

LOW LOSS CABLES!

Nevada have announced that they are now distributing a new range of low loss coaxial cables from the Italian manufacturer SIVA. Amongst the range is an economical very low loss cable, the RH100.

The RH100 is a 9.77mm diameter semi airspaced



available from Nevada.

double screened cable that gives a screening efficiency of greater than 80%. The RH100 is also suitable for frequencies up to 1GHz and may be used with standard connectors.

Priced at just 80p/metre (plus VAT) it represents outstanding value for money. If you would like more details of the full range of SIVA cables, contact Nevada at 189 London Road, North End, Portsmouth, Hants PO2 9AE, Tel: (01705) 698113, FAX: (01705) 690626.

entrance fee is only £5.

For those of you unsure of what the fair is all about, I can tell you that it is an antique-type collectors fair specialising in early technology and featuring thousands of rare and collectable items such as early radios, television receivers, gramaphones, telephones, classic valve hi-fi and all manner of electrical and mechanical antiques and collectables.

Established back in 1992, the Fair is actually now held twice a year, in May and October, at the NEC in Birmingham and is supported by a pool of over 300 specialist dealers from the UK, the Continent and the USA. For the seasoned collector, attending the fair is a definite must, and not only useful for seeking out that elusive item, but also for buying materials, circuit diagrams or spare parts to complete a restoration project.

Being a high-profile, well-established national event, the Fair is recognised as an ideal platform for collecting organisations and groups involved in vintage sound and vision hobbies to promote and publicise their activities, and also to capture new members, so help and advice is also on hand.

For further information and booking/advertising forms, contact Sunrise Press, Spice House, 13 Belmont Road, Exeter, Devon EX1 2HF enclosing an s.a.e., or alternatively ring (01392) 411565.

WEEKEND ON THE AIR

The **Bury St Edmunds Amateur Radio Society** are once again indebted to the National Trust at Ickworth House, near Bury St Edmunds, for providing the Society with excellent facilities for their annual Special Event Station (now in its fourth year), which was held this year over the weekend of 8/9th August.

Immediately following last year's event, the Society started thinking how they might improve the weekend and make it more appealing to the visiting public. It was apparent from the interest shown in the exhibition of vintage wireless and memorabilia from the 1920s onwards, provided by **Chris Brown GOJRM**, that visual displays are more appealing than the difficult to understand s.s.b. QSOs on h.f.

Packet was successful at the 1997 event, so was repeated this year, SSTV was put on along with two members of the Remote Imaging Group doing a demonstration of weather satellite reception. With all this in mind, **David Riches GOXEG** approached the National Trust in his capacity of Volunteer Room Warden at Ickworth House, for permission to put a v.h.f. antenna on the roof of the Lecture Theatre, and also to site a 1m diameter satellite receiving dish for *Meteosat 7* on 1691MHz.

Fortunately, this was agreed to, subject to the usual insurance indemnities being in place and for security reasons. The Trust also very kindly agreed to provide the Society with a supply of colour postcards and have them overprinted to use as QSL cards.

Setting up commenced on Friday evening with ropes being hung from the Rotunda for the G5RV. The v.h.f. co-linear was carried up on the roof and mounted on a short pole, which in turn was placed on one of those plastic bases, used for sunshades over garden furniture! The roof was more or less flat and mainly covered in lead, which made an excellent ground plane!

The dish had to be on the other side of the building from the operating position as it needed to face due south at an elevation of 30° - unobstructed. This meant that the feeder had to be run just under 30m carrying a

NEW LOOP

Wellbrook Communications have announced the launch of a new product for the s.w.l. The large Aperture Loop Antenna Model ALA 100 is a new broadband antenna designed to provide improved performance compared to traditional active antennas.

. This new untuned loop antenna has a frequency range from 50kHz to 30MHz and has two modes of operation. At medium and low frequencies the antenna is a high efficiency broadband loop. For high frequencies the antenna has a response similar to a longwire.

The loop only requires a small erection space, making it ideally suited to users with small gardens. At medium and low frequencies the antenna is a balanced loop that will significantly reduce the effect of locally radiated electric-field interference.

As the loop's aperture is large in comparison to much smaller active antennas, then the efficiency is much higher. Thus the loop is also ideally suited for I.w., m.w. and tropical band DX. Furthermore, the fading of short wave signals is reduced due to the simultaneous reception of both vertically and horizontally polarised signals.

The loop antenna is isolated from the ground so that ground and feeder induced noise is rejected. Very high rejection of mains borne noise is assured by the integral feeder isolation transformer. Also the antenna is immune to static build up.

The excellent intermodulation performance (IP2 +77dBm) and (IP3 +40dBm) ensures that reception is free from spurious signals. The antenna uses a thin wire loop, between 8 and 18m in circumference, mounted near ground level and therefore has a negligible visual impact, so there is no problem with planning regulations.

The loop can be easily supported by a tree or a fence. Alternatively, the loop can be loft mounted. Furthermore, the user has the option of adjusting the size of the loop, to either increase or reduce the gain to match the receiver's performance. Thus the loop can be used with medium priced receivers without overload and intermodulation problems

The electronics are encapsulated in synthetic resin to form a weather proof construction. Comprehensive operating and installation instructions guide the user to a easy and safe erection.

The loop antenna is supplied complete with an antenna interface and a 12V regulated power supply. The ALA 100 costs £79.95 including P&P. For further details of the ALA 100 and other antenna products, contact Wellbrook Communications, Wellbrook House, Brookside Road, Bransgore, Christchurch BH23 8NA, Tel: (01425) 674174 signal at 137MHz. On test it proved fine and there was enough signal to leave the dish inside the building looking through a window!

The Station Manager **Derek Spender G4DHU** set up the h.f. station, which was the club FT-102, **George Woods G3LPT** opened proceedings on the key, **Jim Binnington GOSCM** arrived with his computer and he and David G0XEG set up the weather receiving station. Last of all, the packet station was set up, also run by David G0XEG. All of this was accompanied by **Charlie Kunz**, **Harry Roy** and the Savoy Hotel Orpheans, etc., from the original recordings relayed through a 1920s Cossor Melody Maker and horn speaker!

All was fine up to a point, until the computer monitor played havoc with the h.f. and the h.f. station got into the v.h.f. and Packet! A quick decision was made to concentrate on h.f. operating before the public arrived and to show more of the visual computer based activities during the afternoon when the house was open. It worked out well!

The equipment behaved itself in the end and an overall interest was shown and nostalgia shared. The Society did not work any exotic DX, but enjoyed working many stations, mainly within western Europe not forgetting a mobile in Iceland!

Once again, the Society would like to extend thanks to all management and staff of the National Trust at Ickworth House for what they have done for them over the last few years. Thanks also go to the members and s.w.l. visitors who came along to help set up and pack up - not forgetting the operators and those who supplied refreshments.

Due to building alterations, it may not be possible to repeat this exercise in its present form, but who knows what someone else might dream up in the future?

Send your news to Zoë Crabb at the Editorial Offices

GB2NTI rallies

"September 25/26: Leicester Amateur Radio Show will this year be held at the Donington International Exhibition Centre at Donington Park, Castle Donington, Leicestershire. Many traders have already reserved space at what will be the biggest UK Amateur Radio event this year. The hall itself is purpose built and features a floor area approximately one third larger than the two Granby Halls combined and the car parking is unlimited and free. There will be 150 stands and many new features such as camping and caravanning on site, a meeting room for clubs and societies and a convention. Geoff G4AFJ on (01455) 823344, FAX: (01455) 828273.

October 4: The Blackwood & DARS are holding their Radio, Computer and Electronics Rally at The Community College, Oakdale, near Blackwood, Gwent, South Wales. Doors open at 1000. There will be traders, a Bring & Buy sale with a talk-in on 145.550MHz. MW0ATF on (01495) 246594.

October 4: The Great Lumley Amateur Radio & Electronic Society are holding their rally at the Great Lumley Community Centre near Chester le Street. Good parking facilities with easy access, There will be good, inexpensive food and drink also. There will be a Bring & Buy stall in two sections, junk and good buys, with radio, electronics, computer, satellite and components stalls also. Doors open 1100 (1030 for any disabled visitors). 0191-384 2803 or 0191-388 6865.

October 10: The Ballymena Amateur Radio Club G13FFF will hold its Annual Rally at the Ballee High School from 1200 until 1700. More information from Jeffrey Clarke G14HCN on (01266) 659769.

October 18: The North

Monaghan Hobby Radio & Computer Exhibition will be held in the Four Seasons Hotel, Monaghan (function room and not the disco), Ireland. Doors open at 1130 and the rally finishes at 1630. All the usual retailers will be in attendance including large displays of computer equipment and a Bring & Buy. Refreshments are available in the hotel along with full facilities for OSLing via the bureau. **Stephen Hand** on (Irish Republic number) (01365) 751479 evenings or E-mail: **Stephen.hand@virgin.net** or **Ken O'Reilly on (01365)** 738981 or E-mail:

kenoreilly@enterprise.net

October 18: The Hornsea Amateur Radio Club Rally is to be held at the Floral Hall, Hornsea, East Yorkshire at 1100 (1030 for disabled visitors). There will be trade stands, B&B, restaurant and a licensed bar, entrance £1, talkin, S22. Tel: (01964) 532588.

October 24: The Carrickfergus Amateur Radio Group welcome everyone to their annual rally, which takes place at 1200 at the usual venue which is Downshire School, Carrickfergus, Northern Ireland, Taik-in on 145.550MHz (V44 (S22)).

November 1: The Tir Conaill Amateur Radio Society Annual Radio Rally. Attractions will include trade stalls and a Bring & Buy. There will be refreshments available all day with a bar in the hall. Doors open at 1200 and will end at about 1600 with an auction

CONTINUED ON PAGE 7

RIAT Report

Feedback from distinguished visitors and the general public has been very positive indeed regarding the Royal International Air Tattoo held back on the 25/26th July. It is estimated that over 180000 people visited the Tattoo and there were over



aeroplanes taking part from 27 nations, which shows the popularity and international appeal of the event. Looking ahead to next year, the dates for your diary are 24/25th July 1999 when the RIAT will be staged at RAF Fairford. The themes are the 50th Anniversary of the North Atlantic Treaty Organisation and the 75th Anniversary of the Royal Auxiliary Air Force, These powerful themes augur well for vet another successful Tattoo!

Renewed Homepage

AirNay, the Aircraft Tracking Software, now has a completely renewed Homepage. Using the most recent HTML concepts, it's now much easier to get in touch with the program. The homepage doesn't use frames, JAVA or background images (faster download) and the main objective is its userfriendliness. It is also possible to follow a suggested Homepage Tour, Just go to http://fly.to/airnay to begin the tour. Via the homepage, you can read detailed program

information/system requirements, see screen shots made with Real World Navigation, download the latest program version from more than 94 ftp sites, download AirNav maps and translated Help files and register the program online and receive your Registration Codes within 12 hours.

RADIO & TVDX NEWS

The BBC is now radiating test transmissions from Crystal Palace ch.E28 demonstrating digital terrestrial TV, there is a continuous video sequence including several shots of the old 'Ally Pally' 1936 405-line transmissions and modern computerised effects. You won't see anything if you tune into ch.28 with a 'norn al' analogue TV receiver other than perhaps the screen will darken!

The 50MHz (6m) amateur band within the So, of European Band 1 TV broadcast band now more carries several beacon transmitters around the UK. But the RSGB 50.050MHz G B3NHQ beacon has ceased following a serious (ault in the PA stage. The Czech beacon 9A1CAL at 50.011MHz has been heard all over Europe in recent Sporadic-E events. Beacon I0JX

operates on a 24-hour basis pointing NW from Rome at 50.004MHz. And the RSGB has been issued with an experimental 1kW permit for the 50MHz band (news from *Six News*).

The Belgian RTBF-2 network carries in its PM5544 test card a t the top the transmitter detail (e.g. 'Tournai' and 'Canal 63') and at the bottom the ident 'La Deux'. And in neighbouring Holland there are many new DX catches coming on-stream by the end of 1998. The following local/regional channels are advised...TV Noord (Hoogezand TX) ch.E36 @ 100kW, Omrop Fryslan (Irnsum) ch.E28 @ 150kW, TV Drenthe (Smilde) ch.E25 250kW, TV Oost (Hengelo) ch.E36 200kW. (Zwollerkerspel) ch.E22 200kW and (Markelo) ch.E22 200kW, TV Gelderland (Arnhem) ch.E58 32kW, (Ruurlo) ch.E40 50kW, (Apeldoorn) ch.E32 100kW and

(Tiel) ch.E24 50kW, Omroep Flevoland (Lelystad) ch.E26 50kW, Omroep Zeeland (Goes) ch.E54 50kW. **George Giaskin** (Gibraltar) is

receiving (in analogue) from the Spanish mainland on ch.E29, a colour bar test card with ident 'Emision experimental Prueba DTT' which means experimental test

IMPROVED WEB SITE

Svetlana Electron Devices Inc. invite you to have a browse at their new web site, The Svetlana Tube Zone at

www.svetlana.com Once there, you will find a wealth of information on the tube industry with access to vast amounts of specific technical information. So, check it out, you won't find more complete tube information anywhere!



Svetlana's Factory, St. Petersburg, Russia.

transmission DTT - the DTT we assume is digital terrestrial transmission. As of mid July, there's no audio and only the test pattern is seen.

There are two transmitters operating ch.E2 in Iran, both relay IRIB-2 and measured via an Icom R-7000 with offsets at 8M (4.2401MHz video) and 8P (48.2606MHz video). One transmitter is located in Teheran - IRIB-2 transmits ch.E2 and IRIB-1 ch.E4.

BIBICI Destination of the Adventure starts here

BBC Digital, The Adventure starts here.



Vintage 405-line lady in Alexandra Palace, circa 1936.

The Sri Lankan commercial TV

channel ITN (Independent Television Network) is now transmitting on their terrestrial transmitters over six hours weekly of the satellite programme from Deutches Welle International in the English language. ITN used the AsiaSat-2 digital downlink as the programme source. ITN is based at Battaramulla and covers a third of the Sri Lankan population.

For medium wave DXers, be aware that both Radio Jersey and Radio Guernsey transmit local news in 'Jersey French' and 'Guernsey French' at certain times. Jersey has been heard at 1850UTC on a Friday and Guernsey at 0850UTC on a Saturday via their respective medium wave outlets at 1026 and 1116kHz.

Weekday afternoons both radio stations normally transmit a common programme ex St. Hellier though opt-

outs can occur if a special event on either island merits localised programming e.g. island sports, a meeting of The States Government, etc.

BRIGHT SPARKS

FEBA Radio is holding a very special event on Saturday 24th October 1998 - it's the Bright Sparks Quiz Extravaganza! Enthusiastic teams throughout the UK will be taking part in locally-run quiz events. Team members will be sponsored for every point their team scores, in response to questions on a range of topics, supplied by Feba. Their aim is to use their brain power to generate as much money as they can for the Bright Sparks event.

But what is Bright Sparks? =eba's electricity costs for broadcasting Christian radio programmes from their transmitting station in Seychelles are enormous! Three powerful transmitters beam out 500 programmes each week, and this uses lots of electricity - amounting to a shocking £255 000 every year.

So, the aim of this event is to raise £21 000 to cover the electricity costs for a whole month. Every £35 of sponsorship generated will cover the electricity costs of one hour of Christian broadcasting. As well as raising funds, the event also provides the opportunity to interest youth groups in Christian mission.

So far, as many as 200 groups throughout the UK have expressed an interest in taking part, so why not get plugged in to this exciting event yourself. Feba will award prizes to the winning teams, plus special prizes to the team with the highest national score!

Find out more from Val Goldthorpe, Competition Organiser, on (01903) 237281 (office) or (01903) 219574 (home). Alternatively, E-mail Val at vgoldthorpel@feba.org.uk

REGIN 88 FEATHAS

PARTY TIME!

July, Waters &

trading, with a party

piece band played 60s

music until midnight),

near to their offices in

Hockley, Essex,

and dance, (a live four-

Stanton PLC celebrated 25 years

FAST CARD

Brain Boxes have released the fastest PCI RS-422/485 serial communications card with a winning combination of features, including increased speed, deeper FIFOs and Win '98 support. Improved performance is also provided through the addition of autogating on the hoard. This allows low level, low cost, RS-485 half duplex (2 wire) control, without the need for special drivers, thus permitting multitasking operating systems such as Windows 95, Windows NT, Windows 98, OS/2 and SCADA packages to see the card as if it was an RS-232 interface.

The Velocity RS-422 card provides two RS-422/485 Serial Ports, each with a top speed of one megabaud

providing huge 64 byte FIFO buffers. The transfer rate is typically eight times faster and the FIFO is four times deeper than competing cards, giving maximum performance with the latest

ABORDCAST

computers. This increased data rate, coupled with the deep FIFO and the automatic RTS gating guarantees fast data transfer without the risk

of data loss.

The PCI Velocity RS-422/485 two port serial card with autogating

Not only is Brain Boxes' Velocity 422 the

fastest card available, but it is also highly flexible. Each port is configurable as either RS-422 or 485 for full, or half duplex, operation. PCI bus allows faster throughput to the I/O card, thus freeing the processor for other multitasking operations. Automatic configuration via true plug and play capability is combined with all the advantages of shared interrupt. Manufactured using surface mount technology this card is also available, from Brain Boxes, in ISA and PCI Opto isolated versions.

Find out more from Brain Boxes, Unit 3F Wavertree Boulevard South, Wavertree Technology Park, Liverpool L7 9PF, Tel: 00 44 151 220 2500, FAX: 00 44 151 252 0446, E-mail: ian@brainboxes.com or visit the web site at www.brainboxes.com

CONTROL PACKAGE

A new version of VisualRadio has been released, which now supports the Icom PCR1000. VisualRadio is an exciting and sophisticated RS-232 control package which offers an extensive range of features while supporting a wide range of popular radios and is available in this country through Simon Collings G4SGI, Radio Communications Consultant, as UK distributor.

The software is supplied on two 3.5in floppy disks (no manual necessary), priced at £69 + £2.50 P&P in the UK or £5 P&P airmail anywhere. A demonstration is available via ftp as

ftp://www.demon.co.uk/pub/ham/swl/vradio204.zip



Jeff Stanton G6XYU on the left with Peter Waters G30JV after a hard evening's dancing!

attended by around 150 guests. These included customers old and new, staff old and new (!) together with suppliers and business associates. Icom, Kenwood and Yaesu were all represented.

while details of the software are available on Simon's website, so check out

http://wkweb4.cableinet.co.uk/simon.collings Alternatively, Simon can be contacted at 46 St

Michaels Road, Cheltenham, Gloucestershire GL51 5RR. Tel/FAX: (01242) 514429, E-mail: simon.collings@cableinet.co.uk

NEW BUSINESS

The last ten years has seen a steady decline in Amateur Radio equipment, a trend that seems to have copied the USA market. Therefore it is refreshing to hear about a new business opening in Kent.

Dennis Goodwin G4SOT and Andy Rudd G6MRI have teamed up to form Universal Radio Communications, trading as UniCom. They have over twenty five years experience between them working for one of the major amateur radio importers. Their names and faces will be familiar with nearly every amateur operator in the UK who has visited any large rally or exhibition.

UniCom officially opened on September 1st at 112 Reculver Road, Beltinge, Herne Bay, Kent. This new company will mainly deal in all brands of amateur radio



equipment, but will also be able to offer products, service and advice on Marine, Commercial, Air and CB. Dennis has enormous experience on h.f., Marine and p.m.r. products, whilst Andy's knowledge is in scanners, s.w.l. receivers and CB.

Even if you're not ready to make a purchase at this time, why not just give them a call on (01227) 749352 and say hello, or try their web site at www.cqdx.co.uk/unicom I am sure it would be appreciated and they will be pleased to see old friends and new at their shop.

Send your news to Zoë Crabb at the Editorial Offices

Irallies

the Bring & Buy stall. Tel: (072) 52598 (Irish republic calls) or from Northern Ireland by calling 01035372 52598.

*November 7/8: The Twelfth Wales Radio & Electronics Show conference Centre & New Theatre, Llandudno Promenade The shows opens at 1000 each day and the entrance fee is £1.50 for adults, children under 14 free. M. Mee GW7NFY on Tel/FAX: (01745) 591704 or the Secretary Greg Robbins GW7NAU on (01492) 878288.

November 8: The Midland Amateur Radio Society (MARS -Birmingham) are holding their 10th Radio & Computer Rally at Stockland Green Leisure Centre, Slade Road, Erdington, Birmingham Doors open at 1000 and admission is £1. There will be a large free car park, a free hampers draw plus many trade stands, local clubs and special interest exhibits. For trader details contact Norman G8BHE on 0121-422 9787 or for genera information, contact Peter G6DRN on 0121-443 1189


November 14: The SAMS '98 Computer & Electronics Show is to be held in the Bingley Hall, Staffordshire Showground, Weston Road, Stafford (A518 Stafford-Uttoxeter Road) signposted from junction 14 on M6, (bus shuttle from Stafford Railway Station). Doors open 1000 to 1600 Admission for adults is £3, children under 14, 50p, Concessions, OAPs, RSGB Members, Student Card, UB40, £2, (Advance Tickets £2 plus s.a.e.). There will be masses of free parking, a licensed bar from 1100 and refreshments, meals and a cafeteria. A great day out! Sharon Alward, Sharward Promotions, Knightsdale Business Centre, 30 Knightsdale Road, Ipswich, Suffolk IP1 4JJ, Tel: (01473) 741533, FAX: (01473) 741361 or

services@sharward.co.uk

November 22: The Bishop Auckland Radio Amateurs Club (BARAC) Rally will take place at Spennymoor Leisure Centre. Please note that this is a new venue, ideally suited for both trader and disabled as it boasts good parking and easy access to large ground floor hall. There will be the usual radio, computer, electronics and Bring & Buy stalls as well as catering and bar facilities. Morse tests will be available on demand. As you can imagine, there is lots to do for all the family within the confines of the leisure centre for those of the family not quite interested in radio. Doors open at 1100 (1030 for any disabled visitors). Admission is £1, and under 14s go free of charge, if accompanied by an adult. Talk-in on S22. Keith MOBLN on (01388) 601401 or (0374) 417660

November 28/29: The London Amateur Radio & Computer Show is to be held at the Lee Valley Leisure Centre, Picketts Lock Lane, Edmonton, London N9 0AS. Doors open 1000 until 1700 each day. Admission is £3 for adults, £2 for OAPs and under 14s. There will be free parking for 2000 cars, a large trade show, Bring & Buy, catering, licensed bar, on-site camping, special interest groups, disabled facilities, cloakroom, Morse tests on demand, a talk in on 2m and 70cm and family attractions. Steve Blayer G4UKR.

ed's comments



ello, it is somehow hard to reconcile the fact that this is the October issue of Short Wave Magazine. I know it's on sale in the newsagents in September, but still there is that word October on the cover. I have very mixed feelings about October, on one hand there is the return to GMT - oops, meant to say UTC - which as an event too is somewhat mixed for me. On one hand there is the beginning of winter, the lack of light in the evening, the death of summer. But at least the DX comes rolling in. On the other, Christmas is around the corner and a new year is in sight.

You may actually be reading this at the Leicester Rally, at Castle Donnington, if so I may meet you there, especially if you bought your copy from our stand.

Newsagents

I have recently had cause to personally followup some readers' reports of not being able to obtain their monthly copy of SWM. The complaints were confined to one specific area of the UK - East Anglia. One reader even had a regular order with his newsagent and still was unable to get a copy over a week after we were 'on sale'. This is not acceptable, both we at SWM and our distributors Seymour were very unimpressed. What had happened was this. The wholesaler for the area, had apparently, forgotten to send the copies of your favourite radio magazine to the retail outlets - net result, hundreds of readers not able to obtain their magazine. At least I found out that there was a problem - unfortunately only approximately

1% of those disappointed readers contacted the *SWM* offices. I find that worrying. Please don't accept 'fob off' type excuses from newsagents if you can buy *SWM* at your regular outlet - or any outlet for that matter. It is unacceptable for *Short Wave Magazine* not to be available on the fourth Thursday of the month. If you are having trouble let us know and we'll address the problem.

FM DXing

This month after a fair few letters and E-mails on the subject, we are carrying an article on Band II FM DXing, I have been asked to provide a regular column to service the needs of our readers interested in this facet of SWLing. I would be very interested to hear any views on the matter.

World-Wide Radio Guide

Last month's pull out which was included free in your *SWM*, was compiled by the **Association of International Broadcasting**, the AIB. Due to space constraints, we omitted their contact details. So here they are for any of you who are interested in the other publications and services that the AIB provide. **AIB**, **PO Box 4440**, **Walton CO14 8BX**.

SWM List Server

Some time ago I posed the question of having an electronic forum for the *SWM* readers and contributors. I have had no negative feedback related to this issue and lots of positive response. As a result I have decided that we should indeed go ahead and get things rolling.

I am presently experimenting with various solutions to providing a mechanism, I am postmaster for our current LAN and Internet mail system and I expect to have a workable arrangement by the next publication date at the latest. However, keep an eye on our website **www.pwpublishing.ltd.uk/swm** for any earlier news.

Goodbye & Good Luck

Just as our very efficient Editorial Assistant, Jo Williams, had proved to be worth her weight in gold, Donna Vincent, *Practical Wireless'* News and Production Editor, decided it was time to further her career, leave and become Editor of another locally based Magazine. Well good luck to Donna with her new post and good luck to Jo who successfully applied for

Donna's old job on *PW*. So, back to square one for me and Zoë.

73 Kevin Mice

Dear Sir

I am pleased to be a Short Wave Magazine reader for the past eight or so months and have found your magazine quite insightful for its news on the radio hobby. My sincerest hope is that you continue to publish your fine magazine devoted to the radio monitors of the world. As you can see, your magazine finds its way across the Atlantic to many of us here in the states, so your influence is far ranging.

In the last few issues, I have been delighted to see that some of your readers have found my MVT-9000 Owner's Guide! Not only that, but they appear to enjoy it and by putting it to use, have got more pleasure from their Yupiterus'. I am pleased to hear it.

Thanks go to Mr. Deepak Data who has taken my guide and was kind enough to format it in Acrobat versions 2.1 and 3.0 and both reside on my site for all to download and print out.

I have had quite a number of E-mail messages from your side of the pond from users in England, Finland, Sweden, Norway, Denmark, Germany, France, etc. who have found my Owners Guide useful and since your recent QSL column (June '98), where it was given exposure along with my web site, I have enjoyed even more contacts and for that I thank you and your write-in readers!

My site has recently moved to www.strongsignals.net but still enjoys the same contents which has made it very popular. I host a large number of reviews on both new radios and old as well as some of the latest news about the radio monitoring hobby.

There are also several pages devoted to the submissions of reviews on radios, antennas, books, software and accessories so I urge everyone to take part and contribute for the well Is there something you want to get being of our hobby. Thanks to the donations from users around problem fellow readers can solve? If the world, my site is currently 135 pages strong and growing all the time!

With that said, I'll let you get back to your fine magazine. Thank you for your time and attention! Happy monitoring and keep up the great work!

Rich Wells N2MCA North Carolina, USA **Scanning USA Columnist**

Rich, thanks for the feedback. Having personally pointed my browser at your site, I can indeed recommend it as an excellent resource for the scanner enthusiast - KN.

Dear Sir

The postman has just popped my September issue of SWM through my letterbox. I always look forward to this delivery, but this time it was really special with Peter Bond's (no relation!) article on the Icom R8500 receiver. I have been using one for just about a year now and my antenna system is

Dear Sir

I have just picked up September's edition of Short Wave Magazine, and it seems a lot of people only want you to print the articles that will be of interest to them. I for one, am happy to see a large range of different articles, the reason why, is this. For over



ten years I had been listening to various v.h.f. communications on a old £15.00 airband radio, then three years ago, I picked up my first copy of SWM.

Since reading my first issue, I have owned and sold around twelve different hand-held scanners, also had about five different homebase scanners, and three or four short wave receivers. I have finally settled on an Icom R7100, AOR AR7030 and a Yupituru MVT-7100

I now listen to a massive range of h.f., v.h.f. and u.h.f. communications including Amateurs, maritime, aeronautical, world-wide broadcast plus many more. I decode RTTY, Morse, TOR and ARQ. I have a much greater knowledge of my hobby, gleened from SWM and my collection of radio related books.

I now have a well fitted out radio shack, with a PC to keep it all under control (well at least some of the time, when its not controlling me!). My point is this, had I not picked up that copy of SWM, I would never of known about h.f. aeronautical, maritime and amateur bands, nor would I have known about decoding data signals, and I would still be listening on a £15.00 airband radio

The wider your selection of radio related subjects, the wider my knowledge becomes. Thanks for an excellent magazine. Nigel Craig

As always, it is impossible to please all the people all the time. But I do welcome all forms of critisism. Here at SWM we do our very best to strike a good balance. The topics that we cover and the depth and level of coverage is down to what we judge to be appropriate. Without your feedback it's impossible to know how well we perform. Unfortunately, due to the volume of correspondence we will never be in a position to reply to all input from readers, but all letters are read and noted! Thanks for your kind comments Nigel, let's have more from other readers with opinions. - KN.

> identical to the one mentioned. Although I almost had to remortgage my house to purchase the R8500, it has proved a very worthwhile investment. I am really delighted with the performance.

I now have a collection of QSL cards from many countries, thanks to the Icom. I would like to ask Peter Bond if he found any difference with the h.f. antennas as I find the reception just about equal with longwire and balun or longwire

and a.t.u. via the 50 Ω connector. I love SWM, keep up the good work!

D. F. Bond Cornwall

off your chest? Do you have a

so then drop a line to the Editor at

QSL, Short Wave Magazine,

Arrowsmith Court, Station

Approach, Broadstone, Dorset

BHI8 8PW.

THE BEST LETTER WILL

RECEIVE A £20 VOUCHER

TO SPEND ON ANY SWM

SERVICE.

Well from personal experience with my own R8500, h.f. antenna performance is down to having a good earth system, just like most set-ups. - KN.

Dear Sir

The September issue - 'Decode Special' - made the year's subscription worthwhile! Lee Reynolds

Software Release Engineer

Dear Sir

I would be extremely grateful if you would help me with a radio-related problem - not your usual sort of thing, I'm sure.

Older people living alone in the countryside here are sometimes visited by a car load of thugs late at night. Such violent crime is on the increase and the authorities are helpless.

I would like to monitor, by radio, the traffic through a gateway on my approach road, half a mile from my house. A receiver in the house could relay quiet country sounds 24 hours a day, and any cars approaching would make themselves plain.

How can I do this? There is no one I can find in Cork City or hereabouts who can tell me how, or event point me in the right direction. I do not want to break any laws and am perfectly willing to pay any licence fees required for any equipment.

This project would make my life a lot less stressed and I would be very glad if you can help at all. Thank you for the excellent magazine, which is unfortunately not available outside Cork City. We really are well behind the times in West Cork, but then that has its advantages too. I look forward to your

reply. Tim Duggan Ireland

I'm not sure of what equipment is commercially available for this kind of activity. But it wouldn't be too difficult to utilise a cheap I.c.d. toned door entry system, this would mean laying a run of cable though. Perhaps one of our readers has a solution? - KN.

Dear Sir

I thought that I ought to put a piece of paper in the printer and write a letter to you.

I have attended two Rallies of late. One was the Truck Stop at Rugby. I am quick to say that, in my own view, this was not a Radio Rally but a computer junk Rally.

The other Rally I visited was the RSGB Mobile Rally at Woburn. What a shame that what was a good Rally seems to be going down hill at a fast rate of knots.

Can this be the end of Rallies as we know them? I do hope not. If nothing else, you can meet old friends there!

Keith Goodchild Tring Herts

Peter Shore, c/o SWM EDITORIAL OFFICES, ARROWSMITH COURT, STATION APPROACH, BROADSTONE, DORSET BH18 8PW.

E-MAIL: peter.shore@pwpublishing.ltd.uk

Bandscan Europe

he short wave bands in Europe have been a little less crowded following the disappearance of broadcasts in three languages by one of the continent's major broadcasters. At the end of

June, BBC World Service stopped using short wave to reach listeners in Czech, Polish and Slovak. At the same time, some European frequencies for Englishlanguage programmes from Bush House also stopped.

From now on, anyone wanting to hear programmes in the three East European languages has to rely on local radio stations which carry BBC programmes, in particular the main news bulletins. These local stations usually operate on f.m., which clearly restricts the number of people who can listen. For example, if you live in the middle of the Czech countryside, it may be that there is no local f.m. station which carries BBC Czech programmes.

This move is clearly going to cut out a proportion of BBC listeners. I can only assume that the financial problems affecting World Service are the cause, or that the BBC believes that its main audience is in the town and city environment rather than the countryside.

The British government announced in July that it would increase the World Service's budget by £30 million - less than the £49 million the BBC had asked for. This means that it will not have the cash available to launch a small television service in foreign languages, although it is receiving £1.5 million to increase the online service it offers.

There is still a question mark over some of the low priority language services, including German, which I reported in my last column. A decision is likely to be made in mid to late October.

New Broadcasting Centre

At the other end of the funding spectrum is Deutsche Welle. With plans to move to a new broadcasting centre in Bonn by 2002, it is well placed for broadcasting in the 21st century.

The organisation has now taken over TransTel which distributes German public television programmes overseas, and in future this will be expanded to include 'versioning' of programmes into foreign languages for specific overseas markets.

Deutsche Welle is also increasing its efforts in eastern Europe with a foray into Ukraine with programmes in the Ukrainian language which will be delivered by satellite to local f.m. stations, rather like the BBC's Czech, Polish and Slovak services. The Cologne-based station is also increasing its Albanian and Serbian language services, with a total of 95 minutes daily in Albanian and 120 minutes daily of Serbian.

Medium Wave Suffers

Just as short wave broadcasts ebb and flow, medium wave is suffering similar consequences. Estonia has stopped using medium wave for domestic broadcasts, along with the old Soviet FM band (66 to 73MHz). This means that channels like 612 and 1035kHz, which have reasonably high-powered transmitters, are now clear in the Baltic region.

Estonia has now put English and Russian programmes onto Internet audio, so if you have access to the Web, check out **www.er.ee** and see if you can boost the number of visitors from the 18000 or so recorded when I logged on as I wrote this article!

Greek international radio programmes are now apparently on medium wave, instead of locally produced material. Check out 765, 927, 1008, 1404, 1494 and 1512kHz when you are in Greece or the surrounding area to hear ERA in languages including English.

Station News

Swiss Radio International is the latest broadcaster to join World Radio Network's satellite and cable service around the world. Programmes from the Bern-based broadcaster are on the air at 0500UTC every day via WRN1 for Europe. This is available on the *Astra* satellite (transponder 22) and on cable in places like South London and Birmingham, plus a number of cities across Europe.

An hour long digest of news, current affairs and politics and the arts from Switzerland makes up the morning programme which has been redesigned as part of the station's revamp of all its Englishlanguage output.

RTE in Dublin is using more short wave facilities to beam its programmes to expatriates, with transmissions from BBC/Merlin sites on Ascension and Singapore and WWCR in the USA. The current transmission schedule is 0900-0930 weekdays. on 5.070MHz from WWCR for Australasia, 1000-1030 daily from Singapore on 11.740 for Asia and Australasia, 1000-1030 weekends on 5.07MHz from WWCR for Australasia, 1730-1800 daily from Ascension for Africa on 17.885MHz, 1830-1900 on weekdays for Europe, Africa and the Americas on 12.160MHz from WWCR and 1900-1930 at weekends on 12.160MHz from WWCR.

DAB Digital Radio

Finally, news of the digital revolution sweeping broadcasting - a revolution that seems to be detailed in the press in Britain almost daily. With Sky TV about to launch its digital bouquet of channels, we must not forget radio. DAB Digital Radio is on the air in the UK, Sweden, Germany, the Netherlands and parts of France, plus trials in Poland and Italy.

By the time this magazine reaches you, Britain's Radio Authority will have announced whether it has awarded the national commercial DAB licence to the single applicant, Digital One. Receivers will also be in the shops.

At a launch ceremony at Broadcasting House in July, the BBC helped five manufacturers to meet the press. Kenwood, Grundig, Clarion, Pioneer and Blaupunkt all have car DAB receivers on the market, starting at around £500.

The price is expected to fall, and the first hifi tuners will be available in a few weeks time. It is the first step into radio's digital future - a future which will mean better sound and more stations. Watch this magazine for the latest digital news!

World Radio History







S

BRIAN ODDY G3FEX, THREE CORNERS, MERRYFIELD WAY, STORRINGTON, WEST SUSSEX RH20 4NS

LM&S

Image with the changeover from British Summer Time (BST) to Greenwich Mean Time (GMT) on October 25 will signal the arrival of the winter months and longer hours of darkness. No doubt it will disappoint those who enjoy the outdoor life but it may well be good news for the listeners who enjoy searching the lower frequency broadcast bands at night!

The international s.w. broadcasters will continue to refer to Universal Time Co-Ordinated (UTC) in their schedules, which can be regarded as similar to GMT. If you have a clock by your receiver which displays UTC do not alter it on October 25.

Long Wave Reports

Note: I.w. & m.w. frequencies in kHz, s.w. in MHz, Time in UTC (=GMT).

Unless otherwise stated, all logs were compiled during July. Over in E.Canada Alan Roberts (Quebec) kept a careful check on the band at night during June and July for what has now become the expected mid-summer improvement in l.w. propagation over transatlantic paths. His efforts were rewarded at 0335UTC on July 9, when he picked up on 162kHz a World Cup talk and interviews from Fabian Bathy's home village. The transmission rated SINPO 34433. He says "By the 13th of July, the night following France's final victory, I think the France Inter personnel must have been fed up with football, as 162kHz at 0230UTC, was carrying a sound picture of the Brittany coast - wind, waves gulls and the views of local people - with a SINPO of 33443. That same night, the 13th, Europe 1 on 183kHz kept faith with football and at 0240 there was a lady reporting on the all-night World Cup celebrations". He rated Europe 1 as 23442.

Following reports that the transmitter at Burg, Germany, on **261** is being used to relay BBC World Service programmes (LM&S, *SWM* July'98) I received some information from **Andreas Erbe** in Landsberg, Saxony-Anholt province which has clarified the situation. Apparently the relays commenced in February '98, when Radioropa split its programming, with one on v.h.f. (f.m.) for Saxony and the other on I.w. (a.m.) via Burg on 261, which is also on Astra.

Radioropa 261 carries mainly programmes produced by other broadcasters - the BBC WS, YLE R.Finland, R.France Int and R.Austria Int. The original 200kW transmitter from Tesla, Czechoslovakia, has been replaced by a modern solid state unit running 85kW.

Medium Wave Reports

There were no reports of m.w. reception over transatlantic paths during the nights in July.

The broadcasts from a number of m.w. stations in the Middle East, N.Africa, Europe and Scandinavia did reach the UK at night - see chart. Good reception from Saudi Arabia was noted on July 21 by **Simon Hockenhull** in E.Bristol - the 1600kW transmission from Dammam on **1440kHz** rated 35444 at 2210UTC.

Back in March BBC Isle of Wight Radio informed local residents of their intention to transfer their service to v.h.f. on **107MHz** f.m. (**102MHz** f.m. in the Ventnor area) and close the m.w. outlet on **1242kHz**. However, the 0.5kW m.w. transmitter at Bridlesford Farm is still in use, so perhaps the decision to close it has been reversed.

Short Wave Reports

The **25MHz (11m)** band remained unused during July. R.Australia's return to the **21MHz (13m)** band will be welcomed by many listeners. Their daily broadcasts to Pacific areas on **21.725** ceased with the closure of their Darwin station and they were sadly missed.

The latest reports indicate that they are now using that frequency again in the early morning, presumably from Shepparton and their transmissions have been reaching the UK! They were rated 25432 at 0555 in E.Bristol and 33323 at 0830 by **Bernard Curtis** in Stalbridge, who heard them for the first time on August 4. He found reception quite good until 0855 when R.Portugal came on **21.720** see below.

Also received during the morning were DW via Sri Lanka? 21.680 (Eng to Africa 0600-0650?), rated 33333 at 0600 by Ernest Wiles in NE.Bedford; Voice of Turkey 21.715 (Tur to W.Asia, Australia 0500-1000) SIO444 at 0617 by John Eaton in Woking; Voice of Russia 21.790 (Eng to Australasia 0500-0900) 34133 at 0832 by Vera Brindley in Woodhall Spa; R.Portugal Int via Sines 21.720 (Port to Africa 0900-1100) 43332 at 1018 by Rhoderick Illman in Oxted; UAER, Dubai 21.605 (Eng to Eur 1030-1100) 45444 at 1032 by Tony Hall in Freshwater Bay, IoW; BSKSA Saudi Arabia 21.495 (Ar [Holy Quran] to SE.Asia 0900-1200) 34344 at 1100 by Norman Thompson in Oadby; BBC via Ascension Is 21.660 (Eng to Africa 1100-1700) 44333 at 1125 by Stan Evans in Herstmonceux; R.Portugal Int via Sines 21.655 (Port to Brazil 0800-2100) 34443 at 1135 by Robert Connolly in Kilkeel.

After mid-day, RAI Rome **21.520** (It to Africa 0600-1300) was rated 32232 at 1250 **Robert Hughes** in Liverpool; R.Prague via Rimavska Sobota **21.745** (Eng to E.Africa, M.East 1300-1330) 35333 at 1327 by **Darren Beasley** in Bridgwater; RFI via Issoudun? **21.580** (Fr to S.Africa 0900-1600) 25122 at 1435 by **Eddie McKeown** in Newry; UAER, Dubai **21.605** (Eng to Eur 1600-1640) 44444 at 1630 by **Vic Prier** in Colyton; HCJB Quito, Ecuador **21.455** (Eng, Sp, Ger [u.s.b. + p.c.] to Eur 1900-2200) 44333 at 2100 by **Thomas Williams** in Truro.

The new **18MHz (15m)** band is being used by R.Norway Int to reach listeners in E/C.Africa. Their transmission on **18.950** (Norw [Eng Sun] 1600-1630) was rated 24343 at 1620 by **Michael Casey** in Manchester.

Broadcasts from a number of countries may be received in the **17MHz (16m)** band during the day. In the morning R.Australia via Shepparton on **17.750** (Eng 0600-0900) rated 33333 at 0650 in Herstmonceux; AIR via Bangalore **17.387** (Eng to Pacific areas 1000-1100) was 25122 at 1000

in Newry; REE via Noblejas? **17.755**//**17.715** (Sp to S.America 0900-1900) 44444 at 1052 in Oxted; Africa No.1, Gabon **17.630** (Fr to W.Africa 0700-1100, 1200-1600) 33333 at 1100 by **Bill Griffith** in W.London; R.Pakistan, Islamabad **17.835** (Eng to Eur 1100-1120) 44434 at 1113 in Freshwater Bay; R.Bulgaria, Sofia **17.585** (Eng to Eur 1100-1200) 54444 at 1147 by **Tom Winzor** in Plymouth; R.Sweden, Stockholm **17.870** (Eng to USA 1130-1200) SIO555 at 1150 by **Philip Rambaut** in Macclesfield.

During the afternoon R.Cairo via Abis 17.595 (Eng to S.Asia 1215-1330) was 25343 at 1328 in Manchester; RCI via Sackville, Canada 17.820 (Eng, Fr to Eur, Africa 1330-1500 Mon-Sat) was rated 44444 at 1340 by Martin Venner in St.Austell: Israel R. Jerusalem 17.535 (Eng to Eur, N.America 1400-1430) 33333 at 1400 by Clare Pinder in Appleby; RFI via Moyabi, Gabon 17.560 (Eng to E.Africa, M.East 1400-1455) 43333 at 1405 by Sheila Hughes in Morden; Israel R, Jerusalem 17.545 (Heb [Home Sce rly] to W.Eur, N.America 0500-1855) 54454 at 1420 in Liverpool; R.Prague, Czech Rep 17.485 (Eng to Eur, E.Africa 1700-1727) 42343 at 1700 in Colyton; VOA via Morocco 17.895 (Eng to Africa 1600-1900) was 43343 at 1709 in Woking. Later, HCJB Quito, Ecuador

17.795 (Russ, Ger, Fr, Sp to Eur?







Freq	Station	Country	Power	Listener
(kHz)			(kW)	
153	Bechar	Algeria	1000	E*
153	Donebach DLF	Germany	500	A,C*,D,E*,G,H,I*
153	Bod	Romania	1200	C
162	Allouis	France	2000	A,C*,D,E*,F*,G,H,I
171	Nador Medi-1	Aorocco	2000	A
171	B'shakovo etc	Russia	1200	A*,D,E*,G*,I*
171	Lvov	Ukraine	500	C*
177	Dranienburg	Germany	500	A.C*, D, E*, G*, H, I*
183	Saarlouis	Germany	2000	A,C* D E*,F*,G,H,,I*
198	Droitwich BBC	UK	500	A,C,D,G,H,I
207	Munich DLF	Germany	500	A,B*,C*,D,E*,G,I*
216	Roumoules RMC	S.France	1400	A,C*,D,E*,G*,H
225	Raszyn Resv	Poland	?	A,B*,C*,D*,E*,G*,I*
234	Beidweiler	Luxembour	g 2000	A.C* D.E*.G
243	Kalundborg	Denmark	300	A.C.D.E*.G
252	Tipaza	Algeria	1500	C*,D*
252	Atlantic 252	S.Ireland	500	A,C*,D,E*,G,H,I
261	Burg(R.Ropa)	Germany	85	A,B*,D,G*
270	Topolna	Czech Rep	1500	A,B*,C*,D*,E*,G*
279	Sasnovy	Belarus	500	C*,D*,G*

Note: Entries marked * were logged during darkness. All other entries were logged during daylight or at dawn/dusk.

Listeners:-

- (A) John Eaton, Woking.
- (B) Simon Hockenhull, E.Bristol.
- (C) Sheila Hughes, Morden.
- (D) George Millmore, Wootton, IoW.

LONG WAVE CHART

- (E) Fred Pallant, Storrington.
- (F) Alan Roberts, Quebec, Canada.
- (G) Robert Shacklock, Westwood, Notts
- (H) Tom Smyth, Co.Fermanagh.(I) David Stevenson, Swansea.

Lowe Electronics Ltd



ÍŴÉ

Ideal first GPS receiver

The Garmin GPS12 Personal Navigator is an affordable 12 parallel channel GPS receiver, packed with features and the same user-friendly operation that's made Garmin the world's number one manufacturer.

There are a host of advanced navigation features: like a moving map plotter that displays waypoint names, symbols or comments, proximity waypoint alarms, average and maximum speed data and trip timers and you have a first class GPS receiver.

Includes Lat./Long. UTM/UPS, Ordnance Survey. Irish, Swiss, Swedish, German and Maidenhead Grids plus 107 map datums.

Lowe Price £149.00 Carriage £10.00

GPS48

Handheld GPS Navigation

The GPS48 features a 12 parallel channel receiver for fast satellite acquisition and tight satellite lock along with updateable database that graphically displays city locations and nautical navaids on the moving map.

- Uses up to 12 satellites for fast acquisition
- Speed and course filtering for enhanced performance
- User selectable waypoint symbols and comments enhance map display information
- Proximity waypoint feature warns you of approaching hazardous areas
- Room for 500 waypoints and 20 routes of up to 30 waypoints each

Lowe Price £249.00 Carriage £10.00

Lowe Electronics Ltd

Chesterfield Road, Matlock Derbyshire, DE4 5LE Telephone (General Enquiries) 01629 580800, Fax 01629 580020

Orders FREEPHONE 0800 174749

Email: info@lowe.co.uk URRL: http://www.lowe.co.uk

Showroom opening hours are 9.30am to 5pm Mon-Fri and 10am to 4pm on Sat, but check with our local branches as times may vary

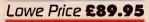
Branches Bristol & Wales, 79 Gloucester Road, Patchway, Bristol BS12 5QJ, Tel 0117 931 5263 Fax 0117 931 5270 North East, Unit 18B, Airport Industrial Estate, Newcastle, NE3 2EF, Tel 0191 214 5424, Fax 0191 214 0761, Email info@lowenewc.demon.co.uk South West, 117 Beaumont Road, St Judes, Plymouth PL4 9EF Tel 01752 257224 Fax 01752 257225





AIRMASTER 2000 Software decoder for ACARS

AIRMASTER 2000 is Lowe's ACARS Windows based decoding system. Hardware and software is supplied consisting of a small demodulator built into a 25 way D-type plug and the decoding software. The plug connects and derives its power from a COM port on the PC. The software is installed on the PC hard disk drive. The receiver or scanner is connected to the other demodulator connection.



Upgrade from earlier DO5 version £29.95

Wo<mark>rld Radio History</mark>





THIS MONTH'S SPECIAL OFFER





The latest model in the JRC range, the new NRD 545, which is their first receiver using DSP (Digital Signal Processing) from the IF stages onwards.

The DSP enables a wide choice of digitally implemented filters to be provided, together with IF shift and continuously variable passband width. The combination of these facilities gives the NRD 545 a level of performance than has previously been unheard of in a receiver costing less than $\pm 10,000$.

Every equipment reviewer that has had the opportunity to try the NRD 545 to date has been amazed at the performance that JRC engineers have managed to cram into this small box.

PLUS FREE NVA 319 SPEAKER WORTH £199.00

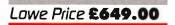
Lowe Price £1500.00 Carriage £10.00

ALSO AVAILABLE: CHE199 WIDE BAND CONVERTER £299.00





JRC need no introduction to most SWL's but their mini receiver does! An all-mode receiver, the NRD345 includes synchronous detection as standard, offering low signal distortion and clear sound. Direct Digital Synthesis is employed in a phase locked loop circuit to enhance the carrier to sideband noise ratio. The RF amplifier and the first mixer in the front end stage incorporate 4 low-noise junctiontype FETs with excellent cross modulation characteristics respectively to ensure high sensitivity with wide dynamic range. Other features include a variable level noise blanker, clock and timer functions and a built-in RS232 interface for computer control.



RF SYSTEMS PRICES DOWN

Magnetic Long Wire Balun

The original model that started it all - not to be confused with cheap copies. Uses special military grade ferrite to ensure optimum magnetic transfer of signals over a wide frequency range. Price now only £33.00

MLB isolator

A matching transformer based on MLB technology that fits in the coax downlead at the rear of your receiver to remove mains borne noise components. When used in conjunction with an MLB, this gives the lowest noise antenna system that money can buy. Really! **Price now £22.00**

DX One Professional Active Antenna

A Beverage on your balcony?

The ultimate in SW active antennas. We have supplied dozens of these for critical high performance applications such as military and Government monitoring and hotel radio distribution systems. Covers 10kHz to 85Mhz with exceptional active amplifier specifications. **Price now only £295.00**

AA150 active antenna

Originally designed to match our own HF150 receiver, this high performance small active antenna is only the size of a mobile whip, yet gives excellent results for those without long back gardens in which to put up a wire. Comes complete with a mains power unit and DC splitter box to

enable it to be used with any make of receiver. Price now £148.00

DX10 Active Antenna

An economy active antenna for HF using a specially designed amplifier whose gain increases with frequency, thus giving excellent results with older receivers. Only 90 cm long and complete with mains power unit.

Price now £125.00

BOOK BARGAINS

POOLEY'S 1997 FLIGHT GUIDE

Details on all UK Airfields and Airspace Bargain at £5.00

Lowe Electronics Catalogue

Order your FREE catalogue now. Full of interesting products with comprehensive descriptions.

- Communications
- Amateur Radio
- GPS Navigation
- Short Wave Listening
- Airband Radio
- Scanners
- Weather Monitoring

Just send four first class stamps to receive your own catalogue!



1800-?) was 44444 at 1829 in NE.Bedford: DW via Kigali, Rwanda 17.860 (Ger to W.Africa, N.America 1800-2200) 44344 at 1852 by Peter Pollard in Rugby; R.Nederlands via Bonaire, Ned Antilles 17.605 (Eng to Africa 1830-2025) 55545 at 1856 by Martin Cowin in Kirkby Stephen; WHRI South Bend, USA 17.655 (Eng to E.USA, Eur 1500-2300) 35433 at 1907 by Fred Pallant in Storrington; HCJB Quito, Ecuador 17.735 (Eng to Eur 1900-2300?) 45544 at 2005 in Bridgwater; BBC via Ascension Is 17.830 (Eng to W/C.Africa 0730-2100) 35433 at 2035 in E.Bristol; RCI via Sackville 17.820 (Eng, Fr to Eur, Africa 1900-2200) 33323 at 2130 in Stalbridge; R.Taipei Int via WYFR 17.750 (Eng to Eur 2200-2300) 44444 at 2210 in Truro; R.Cultura, Sao Paulo, Brazil 17.815 (Port 0800-0300) 22222 at 0005 in Kilkeel.

The 15MHz (19m) band is regarded by many listeners as the hub of their activity. Good reception was noted during the morning from Israel R, Jerusalem 15.615 (Heb to W.Eur, N.America 0300-2055), rated 55445 at 0445 by Frank Miles in SW.London; Voice of Nigeria via Ikorodu 15.120 (Eng 0500-0700) 44444 at 0615 in St.Austell; RFO Tahiti, Fr.Polynesia 15.169 (Fr to SE.Pacific) SIO422 at 0634 in Woking; R.Norway Int. 15.640 (Norw to Eur, W.Africa 0700-0730) 54434 at 0700 in Colyton; Voice of Armenia, Yerevan 15.270 (Eng to Eur 0900-0930 Sun) 34433 at 0900 by Ross Lockley in Galashiels; BBC via Cyprus 15.575 (Eng to M.East, E.Eur 0400-1500) SIO333 at 0920 in Macclesfield; BBC via Skeiton & Rampisham, UK 15.565 (Eng to Eur, M.East, Africa 0600-1500) 44433 at 0947 in Oxted; R.Pakistan, Islamabad 15.530 (Eng to Eur 1100-1120) 44434 at 1118 in Freshwater Bay

After mid-day VOIRI Tehran, Iran 15.084 (Home Sce relay) was a potent 55555 at 1255 in Liverpool; WEWN via Vandiver, USA 15.745 (Eng to Eur 1000-2200) 44444 at 1429 in Plymouth; Israel R, Jerusalem 15.650 (Eng to W.Eur, M.America 1545-1557) 44444 at 1545 in Morden; VOA via Morocco 15.410 (Eng to Africa 1600-2000) 54454 at 1730 in Kirkby Stephen; R.Sweden via Horby 15.735 (Eng to Eur 1730-1758) 44344 at 1731 in Woodhall Spa; R.Cairo, Egypt 15.255 (Eng to C/S.Africa 1800-1900) 33233 at 1800 by Gerald Guest in Dudley; WWCR Nashville, USA 15.685 (Eng to N.America, Eur 1100-2200) 55555 at 1800 in NE.Bedford; Africa No.1, Gabon 15.475 (Fr to W.Africa 1600-1900) 32432 at 1805 by Robert Shacklock in Westwood, Notts; Channel Africa via Meyerton 15.240 (Eng to W.Africa 1800-1830) 34243 at 1820 in Newry; Israel R, Jerusalem 15.650 (Eng to W.Eur, N.America 1900-1925) 44444 at 1903 in Rugby; Voice of Nigeria via Ikorodu 15.120 (Eng 1900-2100) 45444 at 1930 in Bridgwater; R.Nederlands via Bonaire, Ned.Antilles 15.315 (Eng to Africa 1830-2025) 33443 at 2020 in Manchester; RCI via Sackville 15.325 (Fr, Eng to Eur, Africa 1900-2129) 55445 at 2035 in E.Bristol; R.Korea, Seoul 15.575 (Eng to Eur 2100-2200) 33222 at 2115 in Truro: AWR-Asia via KSDA Guam 15.310 (Eng to NE.Asia 2130-2200) 32222 at 2130 in Appleby; VOA via Botswana 15.445 (Eng to Africa 1900-2200) 43333 at 2135 in Stalbridge; RCI via Sackville 15.305 (Eng to USA Caribbean 2200-2230) SIO222 at 2229 by Francis Hearne in N.Bristol; R.Taipei Int via WYFR 15.600 (Eng to Eur 2200-2300) 54433 at 2240 in Herstmonceux; R.For Peace Int, Costa Rica 15.050 (Eng to N.America 1700-0000) 33333 at 2330 in Kilkeel.

Reception in the 13MHz (22m) band has also been good from some areas during the day. Noted during the morning were SRI via Sottens? 13.635 (Fr, It, Eng Ger to Africa 0600-0815), rated SIO444 at 0733 in N.Bristol; R.Denmark via R.Norway 13.800 (Da to Eur 0730-0800) 24333 at 0755 in Oxted; SRI via Sottens? 13.685 (Eng, It, Ger. Fr to Australasia 0830-1030) 44444 at 0841 in Woodhall Spa; KAIJ Denton, USA 13.810 (Eng to N/C.America ?-0930) SIO322 at 0910 in Macclesfield.

During the afternoon R.Austria Int via Moosbrunn 13.730 (Eng to Eur, N.America 1230-1300) was 44544 at 1230 in Galashiels; DW via Wertachtal 13.780 (Ger to S.Eur 0600-2000) 45444 at 1300 in Woking; UAER, Dubai 13.675 (Eng to Eur 1330-1355) 44333 at 1330 in Morden; WHRI via Noblesville, USA 13.760 (Eng to E.USA, Eur 1500-2100) 44444 at 1554 in Plymouth; R.Austria Int via Moosbrunn 13.730 (Eng to Eur, Africa 1630-1700) 54545 at 1645 in E.Bristol; R.Ukraine Int, Kiev 13.590 (Ger to Eur 1700-1800) 34423 at 1725 in Colyton; Vatican R, Italy 13.765 (Eng to Africa 1730-1800) 54444 at 1732 in Freshwater Bay

LO	CAL RADIO	CHA	\RT		Freq (kHz)	Station	ILR BBC	e.m.r.p (kW)	Listen
					1260	Marcher G, Wrexham	1	0.64	1*
					1260	SabrasSnd, Leicester	!	0.29	K
Freq	Station	ILR	e.m.r.p	Listener	1296	Radio XL, Birmingham	1	5.00	E,G,K
(kHz)		BBC	(kW)		1305	Premier via ?	1	0.50	A,E,G,.
558	Spectrum, London	1	0.80	A* DEFGK*	1305	Touch AM, Newport		0.20	G,J
603	Capital G, Litt'bme	1	0.10	A,E,F,G,H	1323	Capital G, Southwick	1	0.50	E,G,H
603	Cheltenham R.	1	0.10	8,E,G,J,K*	1323	SomersetSnd, Bristol	8	0.63	J
630	R.Bedfordshire(3CR)	8	0.20	A,C,E,F,G,K	1332	Premier, Battersea	1	1.00	A,E,G
630	R.Comwali	8	2.00	G,E,I,J	1332	CI.Gold 1332, Pt'bo	1	0.60	K
657	R.Clwyd	8	2.00	E,G,I,K*	1332	Wiltshire Sound	B	0.30	G
		8	0.50	E,G,J	1359	The Breeze, Chelms d	ĭ	0.28	Č,E,K*
657	R.Cornwail				1359	CI.Gold A9, C'try	i i	0.27	E
666	Gemini AM, Exeter	1	0.34	E,G,J	1359	R.Solent	в	0.85	Ē.G
666	R.York	В	0.80	E			I	0.85	J
729	BBC Essex	в	0.20	A,E,G,H,K*	1359	Touch AM, Cardiff			
738	Hereford/Worcester	в	0.037	E,K	1368	Southern Counties R	В	0.50	A,C*,EJ
756	R.Cumbria	в	1.00	E	1368	Wiltshire Sound	B	0.10	G
756	R.Maldwyn, Powys	1	0.63	E,G,K*	1413	R.Gloucester, Bo'ton	Β.	0.50	В
765	BBC Essex	в	0.50	A,E,G,H,K*	1413	Premier via ?		0.50	A,E,G
774	R.Kent	В	0.70	ACDEGK*	1431	The Breeze, Southend	1	0.35	E,F
774	CI,Gold 774, Glos	ī	0.14	E.G	1431	Cl.Gold, Reading	1	0.14	C*,E,G
792	Cl.Gold 792, Bedford	Ť	0.27	C*,D,E,G,K	1449	R.Peterboro/Cambs	в	0.15	K
792	R.Foyle	в	1.00	1	1458	R.Devon & Dorset	В	2.00	G,J
	R.Devon & Dorset	8	2.00	B.C.E.G.J	1458	Sunrise, London	1	50.00	A.E.G.
801 828	Cl.Gold 828, Luton	ĩ	0.20	E	1476	CountySnd, Guildford	i	0.50	A,C,E,
		- ¦	0.20	A,G,H	1485	Cl.Gold, Newbury	1	1.00	E
828	2CR CG, Bournemouth				1485	R.Merseyside	B	1,20	G,I
837	Asian Netwk Leics	B	0.45	E,G,K			8	1.00	A,C,E,I
855	R.Devon & Dorset	В	1.00	E,G,J	1485	Southern Counties R			
855	R Norfolk, Postwick	в	1.50	E	1503	R.Stoke-on-Trent	В	1.00	E,G
855	Sunshine 855, Ludlow	1	0.15	E,J*	1521	Heartbeat 1521AM,NI	1	0.50	1
873	R.Norfolk, W.Lynn	8	0.30	E,F,G,K	1521	Fame 1521, Reigate	1	0.64	A,C,E,
936	Brunel CG, W.Wilts	1	0.18	E,G	1530	R.Essex	B	0.15	A,E,G
936	Yks Dales R, Hawes	1	1.00	E	1530	CI.Gold W.Yorks	1	0.74	E'I.
945	CI.Gold GEM, Derby		0.20	K	1530	CI.Gold Worcester	1	0.52	E,G
945	Capital G, Bexhill	- i - "	0.75	A,E,G,H	1548	R.Bristol	8	5.00	E,G,J
954	Gemini AM, Torguay	1	0.32	E,G,J	1548	Capital G, London	1	97.50	A.E.G.
954	CI.Gold 954, H'ford	i i	0.16	E,0,0	1548	Forth AM, Edinburgh	i	2.20	E*
963		-	1.00	AC*, E.F.G.H	1557	Mellow, Clacton	i	0.125	Ē
	Liberty R, Hackney	i i	1.00	A,C*,E,F,H	1557	CI.Gold 1557, N.hant	i i	0.76	Ē,K
972	Liberty R, Southall				1557	Capital G. So'ton	† i	0.50	Ă.E.G.
990	R.Devon & Dorset	В	1.00	C,E,G,H,J			- E	0.20	A,E,G
990	CI.G.WABC, Wolv'ton	1	0.09	E,K	1584	London Turkish R			E.H
999	C.Gold GEM Nott'ham	1	0.25	E,K	1584	R.Nottingham	В	_1.00	
999	R.Solent	В	1.00	A,E,F,G,H	1584	R.Shropshire	В	0.50	E
999	Valleys R. Aberdare	1	0.300	E,J	160 <u>2</u>	R.Kent	В	0.25	A,C,E,
1017	CI.G.WABC, Shrewsb'y	1	0.70	E					
1026	R.Cambridgeshire	8	0.50	E,K*	Note	Entries marked * were	Incoded	during dark	ness. Al
1026	Downtown, Belfast	- Ī	1.70	1	other	entries were logged du	ring day	diabt or at d	awn/du
1026	R.Jersey	B	1.00	E,G,H,J	uner	ennies weie logged du	ung ud)	ingin or ar u	GAALIA OR
1020	RTL Country 1035	ĭ	1.00	A,E,G,J*					
1035	N.Sound 2, Aberdeen	-i -	0.78	E*	Liste	ners:-			
	R.Derby	в	1.20	Ē,K	(A)	John Eaton, Woking	1.		
1116		8	0.50	E,G,H				s.	
1116	R.Guernsey	0		<u>c</u> ,o,n	(B)	Simon Hockenhull,		JI.	
<u>11</u> 16	Valleys R.Ebbw Vale		0.50	50118	(C)	Sheila Hughes, Mo	rden.		
1152	LBC 1152 AM	1	23.50	E,G,H,K*	(0)	Rhoderick IIIman, C			
1161	R.Bedfordshire(3CR)	В	0.10	C,E,K					
1161	Brunel CG, Swindon	1	0.16	E,G	(E)	Brian Keyte, Bookh			
1161	Southern Counties R	8	1.00	E,G,H	(F)	Frank Miles, SW Lo	ndon.		
1170	Capital G, Portsm'th	1	0.50	E,G,H	(G)	George Millmore, V		h loW	
1170	Swansea Snd, Swanse	al	0.58	J					
1170	1170AM, High Wycom		0.25	Č.E	(H)	Harry Richards, wh			
1242	Capital G, Maidstone	1	0.32	Ē	(1)	Tom Smyth, Co.Fen	nanaoh	1.	
1242	loW Radio, Wootton	1	0.50	<u>б</u> ,н					
			0.50	6,H E,K*	(J)	David Stevenson, S	wanse	а.	
1251	C.G Amber, Bury StEd			J	(K)	Norman Thompson	. Dadhv	6	
1260	Brunel CG, Bristol	1	1.60	J	104		1 20001		

Later, DW via Sines? 13.790 (Eng to W.Africa 1900-1950) was 43433 at 1921 in St.Austell; Vatican R, Italy 13.765 (Eng to W.Africa 2000-2030) 55455 at 2014 in Manchester; R.Havana Cuba 13.715 (Eng to Eur 2030-2130) 32222 at 2040 in Truro; WWCR Nashville, USA 13.845 (Eng to Africa 1400-0000) 34433 at 2047 in Bridgwater; R.Ukraine Int, Kiev 13.590 (Eng to Eur 2100-2158) 33233 at 2100 in Appleby; Christian Science SWB via WSHB Cyprus Creek, USA 13.770 (Eng to Eur 2000-2100 Wed & Sun) 44344 at 2144 in Newry; Christian Science SWB via WSHB Cyprus Creek, USA 13.770 (Eng to S.Eur. W.Africa 2300-0000 Wed & Sun) 43333 at 2300 in Stalbridge; R.Pyongyang, Korea 13.760 (Eng to N.America 2300-0000) 34443 at 2335 in Kilkeel.

R.New Zealand has been reaching the UK in the 11MHz (25m) band during the early morning. Their 100kW transmission on 11.690 (Eng to Pacific areas 0459-0759) was rated 34543 at 0511 by David Edwardson in Wallsend and 23232 at 0712 in Woodhall Spa. Also noted in the morning were the BBC via Masirah Is 11.760 (Eng to M.East 0300-0800, 0900-1400) rated 43343 at 0355 by David Hall in Morpeth; WYFR Okeechobee, USA 11.580 (Eng to Eur, Africa 0500-0600) 55545 at 0545 in SW.London; HCJB Quito 11.960 (Eng to Eur 0700-0900) 54544 at 0750 in Herstmonceux; DW via Wertachtal 11.615 (Bul to Eur 0930-1050) 44443 at 1026 in Oxted; R.Korea Int via Sackville, Canada 11.715 (Eng to S.America 1030-1100) 44444 at 1046 in St.Austell.

During the afternoon RCI via Skelton, UK 11.935 (Eng to Eur 1330-1400) was 33333 at 1330 in Appleby; BBC via Skelton & Woofferton, UK 12.095 (Eng to Eur, N/W.Africa 0400-2000) 44333 at 1430 in Morden; R.Japan via Sri Lanka 11.880 (Eng to Asia 1400-1500) SIO222 at 1500 in Macclesfield: R.Jordan via Al Karanah 11.690 (Eng to W.Eur, E.USA 1000-1630) 54444 at 1523 in Kirkby Stephen; Israel R, Jerusalem 11.605 (Eng to C.Eur 15451600) 54444 at 1557 in Plymouth; R.Pakistan, Islamabad 11.570 (Eng to M.East 1600-1630) 32332 at 1611 in Bridgwater; R.Australia via Shepparton 11.660 (Eng to Asia 1330-1700) 34333 at 1654 in Woking; R.Australia via Shepparton 11.880 (Eng to Pacific areas 1700-2130) 23433 at 1705 in E.Bristol.

In the evening China R.Int 11.515 (Pers to M.East 1800-1827) was 33323 at 1810 in Colyton; Voice of Vietnam, Hanoi 12.020 (Eng to Eur 1900-1930) SIO222 at 1900 by Tom Smyth in Co.Fermanagh; Voice of the Mediterranean, Malta via Russia 12.060 (Eng to Eur 1900-2000 [Not Fridays]) 44444 at 1903 in W.London; R.Cairo, Egypt 12.050 (Ar [Home Sce relay] to Eur, N.America) 53443 at 1935 in Liverpool; Voice of Hope via Georgia 12.125 (Eng to Eur 1900-2000) 33323 at 1947 in Rugby; R.Algiers Int via Bouchaoui 11.715 (Eng to Eur, M.East, Africa 2000-2100) 54444 at 2000 in Galashiels; WWCR Nashville, USA 12.160 (Eng to N.America, Eur 1400-2200) 33323 at 2000 in Stalbridge; R.Bulgaria, Sofia 11.720 (Fr, Eng to Eur 2000-2200) 54444 at 2009 in Westwood, Notts; Voice of Russia 11.675 (Eng [WS]) 54444 at 2011 in Freshwater Bay; Vatican R, Italy 11.625 (Eng to W.Africa 2000-2030) 44344 at 2024 in Manchester; VOA via Botswana? 12.080 (Fr to Africa 1830-2130) 33453 at 2025 in Storrington.

Later, R.Kuwait via Kabd 11.990 (Eng to Eur,

MEDIUM WAVE CHART

N.America 1800-2100) was 22222 at 2058 in Truro;
R.Budapest, Hungary 11.700 (Eng to Eur 2100-2130) 44444
at 2111 in Newry; AIR via Bangalore 11.620 (Eng, Hi to Eur
1745-2230) 32323 at 2145 in Oadby; BBC via Kranji,
Singapore 11.955 (Eng to S.Asia 2200-0000) 34433 at 2335
in Kilkeel; R.Bulgaria, Sofia 11.720 (Eng to N.America
2300-0000) SIO333 at 2349 in N.Bristol.
2300-0000) SIO333 at 2349 in N.Bristol.

In the 9MHz (31m) band HCJB Quito, Ecuador 9.745 (Eng to N.America 0000-0700) was rated 43343 at 0410 in Morpeth; RFI via Allouis? 9.790 (Fr to Africa, M.East 0430-0800) 55555 at 0645 in SW.London: R.Vilnius, Lithuania 9.710 (Eng to Eur 0930-1000) SIO433 at 0950 in Macclesfield; R.Nederlands via Wertachtal 9.860 (Eng to Eur 1030-1225) SIO444 at 1000 in Co.Fermanagh; R.Vlaanderen Int, Belgium 9.925 (Eng to Eur, M.East 1030-1055) 44433 at 1048 in Bridgwater; RFI via Allouis? 9.805 (Fr, Eng to Eur, M.East, N.Africa 0600-1500) 54445 at 1240 in Stalbridge; R.Denmark via R.Norway Int 9.590 (Da to Eur 1330-1400) 55555 at 1330 in Kirkby Stephen.

Later, Voice of Vietnam, Hanoi 9.840 (Eng to Eur 1800-1830) was 33443 at 1805 in Manchester; TWR via Meyerton, S.Africa 9.510 (Yoruba to W.Africa 1900-1930) 43444 at 1900 in NE.Bedford; Africa No.1, Gabon 9.580 (Fr to C.Africa 0500-2300) 45444 at 1900 in Storrington; Israel R, Jerusalem 9.435 (Eng to Eur, N.America 1900-1930) 54444 at 1923 in Freshwater Bay; R.Bulgaria, Sofia 9.700 (Eng to







Freq (kHz)	Station	Country	Power (kW)	Listener
531	Berg	Germany	20	A*,F*,H,J*,L F*,H
531 531	RNE5 via ? Beromunster	Spain Switzerland	500	H,K
540	Wavre	Belgium	150/50	A*,DF*,GHJ,K*,M
540	Sidi Bennour	Morocco	600	F*,H*,L*
549	Les Trembles	Algeria	600	A,C*,H*,M
549	Thurnau (DLF)	Germany	200	D,H,J
558	Espoo	Finland	100	H*.M*
558	RNE5 via ?	Spain	?	A,H*,J,L*
558	Denizli	Turkey	600	J*
567	Tullamore(RTE1)	Ireland (S)	500	A*,B,E,H,J,K,L
567	RNE5 via ?	Spain	?	H*
576	Muhlacker(SDR)	Germany	500	A*,H*
576	Barcelona(RNE5)	Spain	50	F*,H*
585	Paris(FIP)	France	8	A,D,H
585	Madrid(RNE1)	Spain	200	F*,H*,J* F*,J
585 594	Dumfries(BBCScot)	UK	2 1000/400	F*,J A*,C*,D,F*,H*,K
594 594	Frankfurt(HR) Oujda-1	Germany Morocco	100/400	H*
594 594	Muge	Portugal	100	F*,H*
603	Lyon	France	300	LM
603	Sousse	Tunisia	10	H*
603	Newcastle(BBC)	UK	2	E,K
612	Athlone(RTE2)	Ireland (S)	100	B*,E,H,J,K,L,M*
612	RNE1 via ?	Spain	10	H*,L*
621	Wavre	Belgium	80	D,F*,H,J
621	Barcelona(OCR)	Spain	50	Н*
630	Vigra	Norway	100	F*
630	Tunis-Djedeida	Tunisia	600	F*,H*,J* F*,H* F*,H*,J* F*,L*
639	Praha(Liblice)	Czech	1500	F*,H*
639	RNE1 via ?	Spain	?	F*,H*,J*
648	RNE1 via ?	Spain	10	F*,L*
648	Orfordness(BBC)	UK	500	A,E,H
657	Madrid(RNE5)	Spain	20	F*,H*,J*
657	Wrexham(BBCWales		2	D,E,J,K*
666	MesskirchRohrd(SW		150	A* F*
666	Sitkunai(R.Vilnius)	Lithuania	500	F*
666	Lisboa Baroolona(SEP)	Portugal	135	F"
666	Barcelona(SER)	Spain	50 120	
675 684	Lopic(R10 Gold)	Holland Spain	500	A,D,F*,G,H,J,M* F*,H*,J* H*
684	Sevilla(RNE1) Avala(Beograd-1)	Yugoslavia	2000	H*
693	Droitwich(BBC5)	UK	150	A,H,L,M
693	Enniskillen(BBC5)	UK	1	K
711	Rennes 1	France	300	A,B,D,F*,G,H,J,L*
720	Lisnagarvey(BBC4)	Ireland (N)	10	8*
720	Norte	Portugal	100	F*
720	Lots Rd,Ldn(BBC4)	UK	0.5	A.E.G.H.J.K
729	Cork(RTE1)	Ireland (S)	10	E,F*,H,K,L
729	RNE1 via ?	Spain	7	F*,H,J*
738	Paris	France	4	Н
738	Poznan	Poland	300	H*
738	Barcelona(RNE1)	Spain	500	F*,H*,J*
747	Flevo(Hilv2)	Holiand	400	A,D F* H J,M*
756	Braunschweig(DLF)	Germany	800/200	F ,M ,J A,D F*_H J,M* F*,H** F*
756	Bilbao(EI)	Spain	5	
756	Redruth(BBC)	UK	2	E,H,J
765	Sottens	Switzerland	500	F*,H*,L*,M*
774	Enniskillen(BBC)	Ireland (N)	1	K F* LI#
774	RNE1 via ?	Spain	?	F*,H*
783	Leipzig(MDR) Miromor(R. Porto)	Germany	100	F*,H*,M* H*
783 792	Miramar(R.Porto)	Portugal France	100 300	– H* H,L*,M*
792	Lingen(NDR)		300	F*,H*
792	Lingen(NDR) Sevilla(SER)	Germany Spain	20	F*,H*,L*
792	Londonderry(BBC)	UK	1	Б*,К В*,К
801	Munchen-Ismaning	Germany	300	F*
801	RNE1 via ?	Spain	200	H*
810	Volgograd	Russia	150	H*
810	Madrid(SER)	Spain	20	F*,H*
810	Westerglen(BBCSco		100	B*,E,J,K,L*,M*
819	Batra	Egypt	450	H*
	_	_	_	_
	rt Wa∨e Ma			

Freq	Station	Country	Power	Listener
(kHz)			(kW)	-
819 828	Warsaw Rotterdam	Poland Holland	300 20	F*,H* F*
837	Nancy	France	200	M*
837	COPE via ?	Spain	?	F*,H*,L*
846	Rome	Italy	540	H*
855	Berlin	Germany	100	F*
855	RNE1 via ?	Spain	?	F*,H*,L* C*,H*,J*
864 864	Santah Paris	Egypt	500 300	С",Н",J" АССИ
864	Socuellamos(RNE1)	France Spain	2	A,C,G,H H*
873	Frankfurt(AFN)	Germany	150	F*
873	Zaragoza(SER)	Spain	20	F*,H*
873	Enniskillen(R.UI)	UK	1	K
882	COPE via ?	Spain	?	F*,H*
882 891	Washford(BBCWales Algiers	Algeria	600/300	A,E,G,H,J,K,L,M
891	Huisberg	Netherlands		B*,H* F*
900	Brno(CRo2)	Czech Rep	25	H*
900	Milan	Italy	600	B*,F*,M*
900	COPE via ?	Spain	?	H*
909 918	B'mans Pk(BBC5)	UK	140	A,G,H,K,L,M F* H*
918	Madrid(R.Int) Wolvertem	Spain Belgium	20 300	F*,H* A,F*,H,J,M*,L* F*,H* F*
927	Bremen	Germany	100	F* H*
945	Toulouse	France	300	F*
954	Brno (CRo2)	Czech Rep.	200	F*,H* F*,H* F*,H*,L*
954	Madrid(CI)	Spain	20	F*,H*
963	Pori	Finland	600	F*,H*,L*
963	Tir Chonaill	Ireland (S)	10	K
972	Hamburg(NDR)	Germany	300	F*,H*,M* H*
981 990	Alger Berlin	Algeria	600/300 300	E* U*
990	R.Bilbao(SER)	Germany Spain	10	H* F*,H* H*
990	Redmoss(BBC)	UK	1	F*.K
990	Tywyn(BBC)	UK	1	E F*
999	Schwerin (RIAS)	Germany	20	F*
1008	Flevo(Hilv-5)	Holland	400	F*,H
1017	Rheinsender(SWF)	Germany	600	F*,H F*,H* L*
1026	SER via ? Tallinn	Spain Estonia	500	1/ 6
1035	Lisbon(Prog3)	Portugal	120	F*
1044	Dresden(MDR)	Germany	20	F*
1044	Sebaa-Aioun	Morocco	300	Н*
1044	SER via ?	Spain	7	H*
1053	Zarogoza(COPE)	Spain	10	F*
1053	Talk R.UK via ?	UK	7	A,H,J,K,L,M F*,H* H*
1062	Kalundborg R.Uno via ?	Denmark	250	F",H"
1062 1071	R.France via ?	Italy France	?	F*,H*,K,M*
1071	Bilbao(El)	Spain	5	H*
1071	Talk Radio UK via ?	UK	?	A,J
1080	SER via ?	Spain	?	H.
1089	Talk Radio UK via ?	UK	?	A,G,H,J,L
1098	Nitra(Jarok)	Slovakia	1500	A,G,H,J,L F*,H*,M* F*
1107	AFN via ?	Germany	10	
1107 1125	Talk R.UK via ? La Louviere	UK Belgium	20	A,G,H,J,M F*,H* H*
1125	RNE5 via ?	Spain	20	H*
1125	Llandrindod Wells	UK	1	E.L
1134	COPE via ?	Spain	2	H*.L*
1134	Zadar(Croatian R)	Yugoslavia	600/1200	A,B,F*,H*,M*
1143	AFN via ?	Germany	1	A,F*
1143	COPE via ? Ain-Salah	Spain	2	H* H*
1161 1161	Strasbourg(FInt)	Algeria France	5 200	M*
1179	SER via ?	Spain	200	1*
1179	Solvesborg	Sweden	600	A F* H* J* M*
1188	Kuurne	Belgium	5	F*
1188	Szolnok	Hungary	135	H*
1197	Munich(VOA)	Germany	300	F*
1197	Virgin via ?	UK	?	A,H,K,M
1215 1224	Virgin via ?	UK	50	A,H,J,K,L F*
1224	Leivstad COPE via ?	Holland Spain	50	L*
1233	Liege	Belgium		F*
1233	Virgin via ?	UK	5 ?	A,J
			_	

(kHz)	566601	country 1	(kW)	Listener
1242	Marseille	France	150	F*
1242	Virgin via ?	UK	?	A,J,M
1251	Huisberg	Netherlands	10	F*
1260	SER via ?	Spain	?	F*,L*
1260	Guildford (V)	UK	0.5	A
1269	Neumunster(DLF)	Germany	600	F*,H*,M
1278	Dublin/Cork(RTE2)	Ireland (S)	10	B*,E,F*,J,K,L,M*
1287	RFE via ?	Czech Rep.	400	F*.H*
1296	Valencia(CDPE)	Spain	10	F*,H*
1296	Orfordness(BBC)	UK	500	E.M
1305	Rzeszow	Poland	100	F*
1305	RNE5 via ?	Spain	?	F*
1314	Kvitsov	Norway	1200	C*,F*,H*,J,M*
1323	W'brunn (V.Russia)	Germany	1000/150	F*
1332	Rome	Italy	300	F*.H*
1341	Lisnagarvey(BBC)	Ireland (N)	100	B*,E,H*,J,K,L*
1341	Tarrasa(SER)	Spain	2	H*
1350	Cesvaine/Kuldiga	Latvia	50	F*,H*
1359	Madrid(RNE)	Spain	600	L*
1368	Foxdale(Manx R)	IoM	20	C,E*,K
1377	Lille	France	300	A,F*,G,H,J
1386	Bolshakovo	Russia	2500	C,F*,H*
1395	TWR via Fllake	Albania	500	F*
1395	Lopic	Netherlands	120/40	A,F*,H,J,L*,M
1404	Brest	France	20	F*.H
1413	RNE5 via ?	Spain	?	F*,H _F*,H*
1422	Heusweiler(DLF)	Germany	1200/600	F*,H*,J*,M* F*
1431	Kopani	Ukraine	500	F*
1440	Marnach(RTL)	Luxembourg	1200	F,H,L*
1440	Damman	Saudi Arabia	1600	B*
1449	Redmoss(BBC)	UK	2	B*
1467	Monte Carlo(TWR)	Monaco	1000/400	C*,F*,H*,J*,L*
1476	Wien-Bisamberg	Austria	600	B*,F*,I*
1485	SER via ?	Spain	?	L*
1494	St.Petersburg	Russia	1000	H*
1512	Wolvertem	Belgium	300	A.C.F*,H*,I,J*,L*
1521	Kosice(Cizatice)	Slovakia	600	H*
1521	Duba	Saudi Arabia	2000	H*,J*
1530	Vatican R	Italy	150/450	C*,F*,H*,J*,K*
1539	Mainflingen(ERF)	Germany	350(700)	F*,H*,K*
1539	Valladolid(SER)	Spain	5	J*.
1557	Kaunas (R.Vilnius)	Lithuania	75	J*
1566	Sarnen	Switzerland	300	H*
1575	SER via ?	Spain	5	H*,J*
1584	SER via ?	Spain	2	L*
1593	Holzkirchen(VOA)	Germany	150	C*,F*,H*,J*,M*
1602	SER via ?	Spain	?	H*
1602	Vitoria(EI)	Spain	10	H*
1602	R.Beograd	Yugoslavia	1	L*

Country

Note: Entries marked * were logged during darkness. All other entries were logged during daylight or at dawn/dusk.

Listeners:-

(M)

Freq Station

- John Eaton, Woking. (A)
- Simon Hockenhull, E.Bristol. (B)
- (C) Sheila Hughes, Morden
- (D) Rhoderick Illman, Oxted
- (E) Brian Keyte, Gt.Bookham.
- (F) Eddie McKeown, Newry. Frank Miles, SW London.
- (H)
- George Millmore, Wootton IoW. Clare Pinder, while in Appleby.
- Robert Shacklock, Westwood, Notts. (J)
- (K)Tom Smyth, Co.Fermanagh Norman Thompson, Oadby.
- (L) David Stevenson, Swansea

TRO	PICAL BAN	DS CI	IAR	Г	Freq (MHz)	Station	Country	UTC	DXer	Freq (MHz)	Station	Country	UTC	DXer
					4.820	R.Botswana, Gaberone	Botswana	2020	H,L	5.011	R.Zimbabwe (R-2)	Zimbabwe	2140	R
-		_			4.828	ZBC R-4	Zimbabwe	1842	M	5.015	R.Brazil Tropical	Brazil	0035	8
Freq	Station	Country	UTC	DXer	4.830	R.Tachira		0352	B,L	5.020	La V du Sahel, Niamey	Niger	2154	B,L
(MHz)					4.835	ABC-Alice Springs		2137	D	5.025	R.Parakou	Benin	2150	B,G
2.310			2120	0	4.835	R.Tezulutlan, Coban		0340	G	5.025	R.Rebelde, Habana	Cuba	0345	B,G
2.325		Australia	2120	0	4.835	RTM Barnako	Mali	2010	8,M,D	5.025	R.Uganda, Kampala	Uganda	1849	LM
2.485		Australia	2120	0	4.845	DRTM Nouakchott	Mauritania	1935	B,M	5.030	AWR Latin America	Costa Rica	0445	B,G,L
3.210			2300	E,G	4.850	R.Yaounde	Cameroon	2150	B,L,O,P	5.035	R.Bangui	C.Africa	0408	L
3.255		S.Africa	2130	B,L,M,D	4.870	R.Cotonou	Benin	1932	B,G,H,M,D,P	5.047	R.Togo, Lome	Togo	2015	B,G,J,L,M
3.270			1929	B,M,0	4.879	R.Bangladesh	Bangladesh	2355	В	5.050	R.Tanzania	Tanzania	2023	L,M
3.290	Namibian BC, Windhoek	S.W.Africa	1907	B,M	4.885	R.Difusora Acreana	Brazil	2350	В	5.060	PBS Xinjiang, Urumgi	China	0003	B.L
3.306	ZBC Prog 2	Zimbabwe	1908	B,M	4.885	KBC East Sce Nairobi	Kenva	1941	Ĺ,M.0	5.075	Caracol Bogata	Colombia	0350	A,B,G,J,S
3.320	Pyongyang	N.Korea	1928	M	4.890	RFI Paris	via Gabon	0359	G.L	5.100	R.Liberia, Totota	Liberia	2006	E,H,J,M
3.320	SABC (RSG) Meyerton	S.Africa	1903	B.E.M.D	4,890	R.Port Moresby	New Guinea	2003	M			2100110	2000	2,11,0,101
3.335	CBS Taipei	Taiwan	1927	M	4,900	SLBC Colombo		0005	в					
3.365	GBC R-2	Ghana	2325	В	4,910	Tennant Creek		2137	D	DXers:-				
3.375			2125	B	4,910	R.Zambia, Lusaka		2150	Ř	(A)	Michael Casey, Manche	ector		
3.380		Malawi	2130	B	4,915	GBC-1, Accra		2013	B,E,G,H,J,L,M,P,R	(B)	Robert Connolly, Kilkeel			
3.915			2130	B,L,D,P,Q	4.915	KBC Cent Sce Nairobi		1930	M	(C)	Bernard Curtis, Stalbrid			
3.955		England	0400		4.915	R.Cora de Peru, Lima		0428	G	(0)	David Edwardson, Wall			
3.955		italy	2100	B,L,N	4.920	R.Quito, Quito		0420	Ğ	(E)	Bill Griffith, SW.London			
3.960		China	2105	B	4.935	KBC Gen Sce Nairobi		1930	D,G,K,L,M,N,P	(F)	Gerald Guest, Dudley.			
3.970			2230	P	4.935	R.Tropical, Tarapoto	Peru	2355	B	(G)	David Hall, Morpeth.			
3.970			2102	B,C,J,L,N,P,R	4.940	SLBC (Eng.Comm.Svce)		0010	8	(H)	Simon Hockenhull, E.Br	atal		
3.975			2103	B.C.F.K.L.N.R	4.945	R.Illimani, La Paz		0045	B	(1)	Robert Hughes, Liverpo			
3.985		Italy	1948	B.K.D.R	4.950	VDA via Sao Tome		2014	G.H.L.M.N	(J)	Sheila Hughes, Morden	UI.		
3.985		Switzerland		B,C,L,N,P,Q,T	4.955	R.Nac. de Colombia		0435	B.G	(K)	Rhoderick Illman, Oxted			
3.995		Germany	2105	B,J,L,P,T	4.960	VDA via Sao Tome		2000	A,L,M	(L)	Eddie McKeown, Newn			
4.005			2140	B,K,L,D,P,R	4.965	R.Alvorada		0020	B	(L) (M)	Fred Pallant, Storrington			
4.755			0015	B	4.965	Christian Voice		1858	B.G.L.M.P	(N)				
4.770			1934	B,G,J,L,M,N,D,P	4.905			1928			Clare Pinder, while in A	ppieby.		
4.775			0402	0,0,0,L,IVI,IN,U,F	4.975	R.Uganda, Kampala Ecos del Torbes		0314	A,G,I,J,K,L,M,P	(D)	Vic Prier, Colyton.	ward Marris		
4.775		Gabon	2350	ь В	4.980	R.Brazil Central		2300	B,D,G,J,L	(P)	Robert Shacklock, West			
4.783		Mali	1933	в в.е.с.н.і.м.р	4.985				B,E	(D)	Tom Smyth, Co.Fermana			
4.783		Brazil	2355	8,E,G,H,L,M,P B		R.Nacional, Bata		1855	М	(R)	Norman Thompson, Dat			
4.805 4.815					5.009	R.TV Malagasy		1853	<u>M</u>	(<u>S</u>)	Ernest Wiles, N.E.Bedfo			
4.013	n.utri i v bufkina	Duagadougou	1930	B,J,L,M,O	5.010	R.Garoua	Cameroon	2109	P	(T)	Thomas Williams, Truro			

Eur 1900-2000) 43344 at 1930 in Dudley; VOIRI Tehran, Iran 9.022 (Eng to Eur 1930-2030) 44544 at 1930 in Galashiels; R.Australia via Shepparton 9.500 (Eng to Asia, Pacific 1430-2200) 44544 at 2001 in Wallsend; R.Mediterranee Int via Nador, Morocco 9.575 (Fr, Ar to N.Africa, S.Eur 0500-0100) 54454 at 2015 in Liverpool; Voice of Armenia, Yerevan 9.965 (Eng to Eur, USA 2015-2045) 54444 at 2015 in Morden: R.Jordan via Al Karanah 9.830 (Ar to W.Eur 1700-2100) 32322 at 2025 in Oadby; China R.Int, Beijing 9.920 (Eng to Eur 2000-2157) 53433 at 2155 in Herstmonceux; R.Prague, Czech Rep 9.435 (Eng to N.America 2230-2257) SIO444 at 2236 in N.Bristol.

Noted in the 7MHz (41m) band early in the morning were R.Japan via Woofferton, UK 7.230 (Jap, Eng to Eur 0500-0700), rated 44444 at 0540 in St.Austell; KTBN via Salt Lake City 7.510 (Eng to N.America 0000-1600) 33323 at 0550 in Stalbridge; VOA via Woofferton, UK 7.170 (Eng to Eur, N.Africa 0400-0700) SIO322 at 0600 in Co.Fermanagh; WYFR via Okeechobee 7.355 (Eng to Eur, Africa 0600-0800) 45343 at 0615 in Newry; R.Prague, Czech Rep 7.345 (Eng to Eur 0700-0727) 42433 at 0720 in Colyton; R.Vlaanderen Int, Belgium 7.290 (Eng to Eur, Australia, S.America 0730-0755) 44333 at 0730 in Appleby; Sudwestfunk via Rohrdorf 7.265 (Ger to Eur 24hrs) 45544 at 0943 in Bridgwater.

Later, AIR via Aligarh? 7.410 (Hi, Eng 1745-2230) was 22332 at 1759 in Woodhall Spa; VOA via Selebi-Phikwe, Botswana 7.415 (Eng to Africa 1800-2230) 44333 at 1800 in Morden; Voice of Nigeria, Ikorodu 7.255 (Eng to W.Africa 1900-2100) 33343 at 1936 in Storrington; R.Thailand via Udon Thani 7.210 (Eng to Eur 1900-1958) 21111 at 1957 in Truro; R.Nederlands via Madagascar 7.120 (Eng to S/E/W.Africa 1730-2025) 43443 at 2012 in Oxted; VOIRI Tehran 7.260 (Eng to Eur 1930-2028) 54544 at 2015 in Manchester; R.Moldova Int 7.520 (Eng to Eur 2130-2155) 34433 at 2030 in Galashiels; Voice of Turkey, Ankara 7.190 (Eng to Eur, USA 2200-2300) 34434 at 2206 in Woking; R.Ukraine via Myklolayiv? 7.150 (Eng to Eur 2230-2300) 23223 at 2230 in Oadby; BBC via Kranji, Singapore 7.110 (Eng to Asia 2200-0045) 44444 at 2300 in Kilkeel; DW via ? 7.285 (Eng to S.Asia 0200-0250) 44344 at 0159 in Rugby.

The early morning occupants of the 6MHz (49m) band include R.Havana, Cuba 6.000 (Eng to N.America 0100-0500), rated 44444 at 0405 in Morpeth; R.Nederlands via Ned.Antilles 6.165 (Eng to N.America 0430-0525) SIO222 at 0430 in Co.Fermanagh; DW via Sackville, Canada 6.085 (Ger to N/C.America 0400-0600) 45444 at 0435 in Woking; REE via Noblejas 6.055 (Eng to N.America 0500-0600) 44333 at 0500 in Appleby; R.Japan via Skelton, UK 5.975 (Eng to Eur 0600-0700) 55544 at 0600 in SW London; WEWN Birmingham, USA 5.825 (Eng to USA, Eur 0000-1000) 43333 at 0625 in Stalbridge; WHRI South Bend, USA 5.745 (Eng to E.USA, Eur 2200?-

1000) 33333 at 0700 in Morden; Deutschland R, Berlin 6.005 (Ger to Eur 24hrs) 34433 at 0731 in Oxted.

Noted later were R.Nederlands via Julich 6.045 (Eng. to Eur 1030-1225), rated 54444 at 1055 in Herstmonceux; R.Prague, Czech Rep 5.930 (Eng to Eur 1600-1627) 35434 at 1625 in E.Bristol; R.Sweden via Horby 6.065 (Eng to Eur 1930-2000) 54544 at 1930 in Galashiels; China R.Int via Russia? 6.950 (Ger, Eng to Eur 1900-2157) 33333 at 1956 in Rugby; R.Prague, Czech Rep. 5.930 (Eng to Eur, USA 2000-2030) 34344 at 2000 in Oadby; RCI via Skelton, UK 5.995 (Fr, Eng to Eur, M.East, N.Africa 1900-2100) 44554 at 2002 in Bridgwater; R.Finland via Pori 6.135 (Eng to Eur 2000-2030) 55555 at 2010 in NE.Bedford: R.Austria Int via Moosbrunn 6.155 (Eng to Eur 2130-2200) 22222 at 2130 in Truro; R.Sweden via Horby 6.065 (Eng to Eur 2130-2158) SIO444 at 2138 in N.Bristol.



LIST OF EQUIPMENT USED LM&S for \$August; #September, *October '98

- Darren Beasley, Bridowater: Yaesu FRG-100 + a.t.u. + 15m wire \$ #
- \$#*

- Darren Beasley, Bridgwater: Yaesu FRG-100 + a.t.u. + 15m wire.
 Vera Brindley, Woodhall Spa: Sangean ATS-803A + r.w.
 Michael Casey, Manchester: Roberts RC828 + Howes CTU9 a.t.u. + 60m helical loop.
 Robert Connolly, Kilkey 12 RC NRD-525 + Timeavae DSP9 filter + Datong AD-370 or Sangean ATS-803A.
 John Court, Birmingham: Philips AE 3750 portable.
 Martin Cowin, Kirkby Stephen: Hitachi TKK-5854E + built-in whip.
 Bernard Curtis, Stalbridge: Realistic DX400 or Grundig Satellit-2100 or Grundig Dcean Boy or Tatung TMR 7602 + whip or r.w.
 Martin Daie, Stockport: Grundig Satellit 3000 or Sangean ATS-803A or Codar CR70A + a.t.u. + r.w. or Capco loop.
 John Eaton, Wohng: JRC NRD-355 + Datong AD-270 or a.t.u. + r.w.
 David Edwardson, Wallsend: Trio R-600 + 2.5m x2.5m fixed loop or 22m long trap dipole.
 Stan Evans, Herstmonceux: Kenwood R-2000 + Balun + 11m wire in lott.
 Adam Famsworth, Bridgnorth: Sangean ATS-818 + built-in whip.
 Martin Goodey, St.Mary's, Istes of Scilly: ADR AR7030 + 25m wire.
 Bill Griffith, W.London. JRC NRD-535 52m wire.
 Bill Griffith, W.London, JRC NRD-535 52m wire.
 Bill Griffith, Morpeth: ADR AR7030 + Global AT-2000 + 13m wire or RF.B45
 Francis Hearne, N. Bristol: Sharp W01370 + r.w.
 Simon Hockenhull, E.Bristol: Roberts RG17 or Bush TR130 or ITT Colt.
 Robert Hughes, Liverpool: Lowe HF-225 Europa + PR-150 or ADR AR7030 + 15m indoor wire or Drake R8E + RF Systems MTA on roof.
 Sheila Hughes, Morden: Sony ICF-7600DS + loop or Panasonic DR48 + 15m invert L.
 Rhoderick Illiman, Dxteci: Kenwood R-2000 + r.w. or AN-1, Sony ICF-7600DS.
 Brian Keyte, Bookham: ADR AR7030 + loop or rw.
 Brian Keyte, Bookham: ADR AR7030 + loop or rw.
 Brian Keyte, Bookham: ADR AR7030 + loop or rw.
 Brian Keyte, Bookham: ADR AR7030 + loop or rw.

- \$#

- \$#
- Rhoderick Illman, Dxted: Kenwood R-5000 + r.w. or AN-1, Sony ICF-7600DS.
 Brian Keyte, Bookham: ADR AR7030 + loop or r.w.
 Brian Keyte, Bookham: ADR AR7030 + loop or r.w.
 Brian Keyte, while near Inverness: ADR AR7030 + r.w. (top strand of roadside fence).
 Ross Lockley, Galashiels: Realistic DX-300 + a.t.u. + 40m wire or Sangean ATS-803A.
 Eddie McKeown, Newry: Tatung TMR 7602.
 Frank Miles, SW:London: Kenwood R-5000 + Balun + 30m wire.
 George Millmore. Wootton, IOW: Sangean ATS-803A + loop or Racal RA17L + v.l.f. converter + loop.
 Fred Palant, Storrington: Trio R2000 + Howes CTUB a.t.u. + r.w.
 John Parry, Lamaca. Cyprus: Realistic DX394 + r.w.
- Ŝ#≛
- John Parry, Lamaca, Cyprus: Realistic DX394 + r.w. Clair Pinder, while in Appleby: JRC NRD-525 + a.t.u. + r.w or Sony ICF-SW55. Peter Pollard, Rugby: Sony ICF-20010 + r.w. Vic Prier, Colyton: Racal RA171 or RCA AR88LF or Redifon R551N + a.t.u. + r.w. or active vertical in loft or Capco RMA1, RMA2 active loops. Philip Rambaut, Macclesfield: Int. Marine Radio R700M + r.w. Richard Reynolds, Guildford: Sangean ATS-803A + I.w./m.w. loop or a.t.u. + 30m coil in loft or 60m dipole. Harry Richards, Barton-on-Humber: Grundig Satellit 700 + A0270 or r.w. or Grundig Yacht Boy 400 or Matsui MR4099. Alan Roberts, Ouebec, Canada: Lowe HF-225 + 49m or 31m dipole or 11m vertical dipole. Robert Shacklock, Westwood, Notts: Realistic DX394 + a.t.u. + 30m wire in loft.
- \$#
- ŧ٠

- Robert Shacklock, Westwood, Notts: Realistic DX394 + a.t.u. + 30m wire in loft. Chris Shorten, Norwich: Matsui MR4099 + 10m wire. Tom Smyth, Co.Fermanagh: Sangean ATS-803A or Morphy Richards R191. David Stevenson, Swansea: Steepletone MBR-7 or Yaesu FRG-100 + r.w. Norman Thompson, Dadby; Not stated. Phil Townsend, London: Lowe HF-225 + preselector + r.w. or loop. Martin Venner, St.Austell: Philips D-2999 or Heattiki GR-78 or ADR AR2700 + 33m wire. Ernest Wiles, NE Bedford: Lowe HF-125 + 19m inverted L. with Balun + a.t.u. or AKD Target HF3 + a.t.u. + 10m Windom. Thomas Williams, Truro: Gundig Yacht Boy 206 or Sharp 5454 + r.w. Tom Winzor, Plymouth: Kenwood R-2000 or Trio 9R590 or Trio 5909RS + Miller ant. \$#

ANDY CADIER, 28 ROMNEY AVENUE, FOLKESTONE, KENT CT20 3QJ

Off The Record

he Offshore Echo's annual convention 'Euro Radio 98' was held on Saturday 4 July in France at the Calais Ferry Terminal Restaurant. Guest speakers, other than myself, were radio presenter Alan West and historian Frank Turner. Alan gave an account of his interesting radio career which has taken him to Holland, Belgium, Luxembourg, Italy, France, Monaco and Israel. He said that he found ship-based 'Radio North Sea' to be both the most satisfying and the most scary to work on. The scary bit was when the vessel was on fire and he was aboard making a Mayday broadcast with smoke billowing around him. At the time he was totally unaware that the ship's main diesel storage tanks were just a metre or so below the studio floor where he was standing!

Frank Turner has researched the construction and history of the sea forts in the Thames and the Mersey estuaries. His investigations have uncovered a whole host of interesting facts about their wartime use. He has also unearthed details concerning the dilemma faced by the Ministry of Defence when several of the abandoned Thames forts were occupied by radio pirates during the 60s.

The Royal Navy were all set to repossess the towers but backed off. The government even obtained an estimate for their demolition. Another suggestion was to place a noxious substance on the forts in order to make them uninhabitable. Curiously enough, none of these things happened.

Frank Turner's audio/video presentation went a long way in explaining the government's predicament surrounding these old fortifications which had been illegally abandoned on the high seas and had been regarded by the Ministry in 1954, as being beyond British territorial limits.

New CD

Offshore Echo have re-mastered their Radio Forts album, which is now available on a double CD pack. Narrated by Greg Bance, (Roger Scott on Radio Essex) it includes the stories of Radios Sutch, City, Tower, Invicta, King, 390, Essex and BBMS.

Roy and Joan Bates comment on Radio Essex and the Principality of Sealand that they established on Roughs Tower. The Radio Forts is available now on CD for £21.99 including postage from Offshore Echo's PO Box 1514, London W7 2LL. There is an added bonus for readers as the inlay booklet in the double CD box includes a picture of a very much younger me wearing a white jumper and a false name to preserve my somewhat dubious anonymity.

Frank Turner has published a number of books, mainly on military engineering projects. However, due to the interest in the sea forts and the part they played in pirate radio, he has written three new booklets on this topic. The Radio Pirate Forts contains lots of fascinating information and some excellent colour photographs of the towers as they are now.

The Sealand Story relates to Boughs naval fort which has become The Principality of Sealand. Amongst strong government opposition, the Bates family still reign over this small territory and issue their own stamps and passports.

The third booklet is The Maunsell Sea Forts. It covers their construction, deployment and wartime activities. Sadly, several people lost their lives in circumstances completely unrelated to enemy action. However militarily the Thames forts were successful, if not perhaps a little expensive.

On the other hand, the Mersey army forts had something of a much less illustrious history. These booklets are just £4.50 each, including postage in Britain, or for an early Christmas present have all three for £11.00. Full information is available from Frank Turner, Glendale House, Marling Cross, Gravesend, Kent DA12 5UE.

Thirty Years After

Adrian Hogg sent me a report relating to some recently released Whithall papers. These reveal several startling revelations into the government's intended action against the pirates during the 1960s. This shows that BBC Radio One was only originally intended as a temporary substitute for the pirates to fill the void left by the offshore stations closure.

Ministers did not believe that a pop music channel should be financed by licence payers. The Chairman of EMI, who was so upset by the lack of action against Radio Caroline, told the Postmaster General that the 'gramophone industry' was ready to send out a ship to jam the pirate station. Records show that the Post Office were consulted on several occasions about the possibility of jamming the pirate stations.

A technical report said that their radio jamming apparatus was so advanced it could be used to block out the advertising but leave the programmes intact. This, unsurprisingly, never happened but Tony Benn, the Postmaster General of the day, was not averse to actually encouraging foreign diplomats to complain about radio reception difficulties.

These subsequent complaints, it is reported, were then used to put pressure on his cabinet colleagues to take action against the radio pop pirates. Even in 1967, plans were afoot for a massive government publicity campaign, managed by public relations consultants, to discredit the pirates and swing public opinion behind the government. Civil servants feared this would have started a bitter summer-long publicity battle between the pirates and the Post Office who, at the time, were responsible for communications. Fearing a fiasco, they shelved the idea.

On The Air

A letter from Derek Taylor says that owing to recent price increases in

Holland for PO Box numbers many stations have ceased using this facility. Derek does have updated address lists for Dutch m.w. and s.w. pirates. For just £1.00 he will send you a print-out. He also operates a QSL service for many stations too. For further information write to 12 Dorman Road, Preston

PR2 6AS

The Radio Caroline RSL from 14 June to 11 July at the Isle of Sheppey went off well and was mainly sponsored by a construction company. There is speculation as to whether the Radio Authority would grant Radio Caroline a weekend RSL licence rather than the usual 28 day licence. The idea being that you are normally allowed up to four 28 day licences per year making a total of 112 days.

A station broadcasting at weekends and possibly bank holidays too would reach, over the year, about the same annual total. Do you think opening the door to part-time stations on m.w. would give listeners more choice, considering that most professional stations sound so remarkably similar?

Pirates Log Book

Radio Free London has been very active with separate programming on both 3 945 and 5 805MHz. Reception here in Folkestone has been good during the daytime with 3.945 booming in at night. They have a new QSL address RFL, 101B King's Cross Road, London WC1X

9LP. They prefer E-mails to be sent to rfisw@usa.net Radio Arous say that they have been testing on 1593kHz during the night, however no reports have been received here yet. Radio Pandora have been received with good strength signals on 6.275MHz with a mail drop at Ostra Porten 29, 442 54 Ytterby, Sweden.

> One of the most consistent pirates has to be Laser Hot Hits on 3.930 and 6.220MHz who have a surprisingly good signal most of the time. They broadcast a European 'phone number and have a mailing address PO Box 293, Merlin, Ontario NOP 1WO, Canada.

fortifications which were then put to use as pirate radio stations. Steve Black of Hoddesdon in Hertfordshire is seeking the address of the publication that publishes a pirate radio feature called Alternative Airwaves? These articles are written by Alan Pennington and are contained in the British DX Club monthly magazine. Membership is £11.00 per year from BDX Club, 10 Hemdean Hill, Caversham, Reading, RG4 7SB. They also have an audio roundrobin covering all aspects of radio, known as the BDX Tape Circle, there is an extra nominal charge for this unique innovative service.




One For The Road

Radio DJs say they play music back-to-back. What does this mean and how did this saving originate? It's OK to cheat, ask anvone you like. No prizes, just the fame or embarrassment of seeing your name here in bold type in January, All suggestions to my Folkestone abode. address at the head of this page...see you soon.



When I started subscribing to SWM over 10 years ago I had little more than a passing interest in amateur radio. Strangely enough, through reading those pages each month my enthusiasm has spread sufficiently for me to take the Novice Amateur Radio Course. My thanks to Brian G8ZYZ, Fred G4GAN and Dave GODQI of the Dover Radio Club for their excellent tuition that enabled me to pass the City and Guilds novice radio amateur examination.

If you have toyed with the idea of becoming a radio amateur, the novice route is the easiest and cheapest way to get started. Your age is irrelevant and if you are a reasonably competent short wave listener and understand about half of what you read in this magazine, you will have little difficulty in getting your licence.



sea forts in the Than





and your scanner. Then adjust it for best response and hear signals

you never new existed!! Full money-back warranty

66 - 88MHz 108 - 170MHz 300 - 470MHz 806 - 1000MHz Excellent Sensitivity 200 Memories 5kHz - 25kHz Steps 100 Search Pass 10 Priority Channels 30 Ch. Per Second Requires 4 x AA batts.

£1549

Upgraded Fairhaven RD-500VX £899.95



ries, offers you wide band coverage on all modes SSB - CW - FM AM. The enormous memory capacity and alphanumeric display enables you to build up a very comprehensive data base of stations.



* Ring bound in easy flat format style

WAT-2 Short Wave ATU 500kHz to 30MHz

- 500kHz 30MHz 6 Band Positions "Q" Control

- Long wire systems Coax feed systems
- SO-239 output
- Size 84x55x60mm



Universal Power Supplies

All are regulated and have switched outputs. Don't pay silly money for power supplies - these are really great value.

WPS-240

a Bilas

AC240v @ 1 Amp DC 3, 6, 9, 12V

£16.95

WPS-312 Cigar 13.8V input DC out 1.5, 3, 4.5, 6, 7.5, 9, 12V

£9.95 **W-10AM** 24V AC Input 10 Amps Continuous Variable 3 - 15 Volts

£59.95



The new GPS-III is loaded with a moving map covering millions of miles of motorways, ordinary roads, railways, rivers and shorelines. 12 channel receiver means fast positioning from switch-on, and the display width can be zoomed to cover from 500ft to 5,000 miles. Sit the GPS-III on the dashboard and watch your progress as you travel. Display rotates vertical or horizontal. We have the latest UK version in stock now

No scanner works well on short wave when you simply connect a long wire to the antenna socket. All you hear is mush and a few of the very strong signals. Connect this unit between your antenna wire



New Icom Scanner



IC-R2 £119.95

500kHz - 1310MHz FM - WFM - AM 400 Memories 25 Scan Pairs 10 dB Attenuator Cloning software option SMA Antenn connector Requires 2 x AA cells Size 58 x 86 x 27mm

This is Icom's latest scanner offering a host of features i a very small package at a very small price. Just the tuning to take with you for the weekend! It features advanced circuitry with a highly sensitive front-end and ample volume from the built-in speaker. Able to operate from a very low voltage, it is very economical on batteries. If you want to know the full details, send for a brochure. As usual, Watees & Stanton PLC will offer you the nbest deal around.

332300

* Rechargeable Alkaline £13.99 1.5V cells No memory effects Charging mid cycle is OK 5 year charge shelf life 3 times capacity of ni-cads Very low cost

Price Down

This is a brand new technology which has major advantages over nicads. Now you get a 1.5v cell that will hold its charge for up to 5 years and has 3 times the current capacity of normal ni-cads. We are offering these at a very special price direct from Canada. In stock.



£249.95

- * 100kHz 1650MHz
- NFM, WFM, SSB, AM 1000 Memories
- Signal Strength Meter
- * Illuminated keypad display
- 500 Ch. pass memories
- * 30 Ch. per second speed * Unique mode scan
- * Ni-cads & AC Charger

19525000

8.8

1

£Phone!!

Yupiteru MVT-9000

PRICE

MATCH

Buy from us and be confident - of legal UK stock!! Plus our back-up service

- * 530kHz to 2039MHz
- 1000 Alphanumeric Memories
- * Duplex monitoring & tracking USB LSB CW AM FM
- Channel spectrum scope
- * Blistering scanning speed
- Good performer on the SW bands
- Totally programmable
- Multiple tuning steps
- Extremely sensitive front-end
- * Good strong sugnal performance * Includes AC charger and Ni-cads

24 Hour Digital WallClock £34,95

- + Temperature & Date
- 265mm diameter 24/12 hours LCD
- 55mm diaits
- date day month Celsius / Fahrenheit
- * 2 x AAA cells
- In Stock NOW!



New Opto Mini Scout 10MHz - 1.4GHz £199.95



Hunts Signal & Auto Tunes

Any item in this magazine we can supply - phone for deal

Receiver*

Just connect up with suitable lcom or AOR receiver. As soon as the Mini Scout locks onto an unknown signal, the receiver is auto tuned.

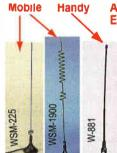
operate with the Mini Scout

y Sun Visor Speake



What better place to put a speaker. Clips easily onto any sun visor. Bobust builtwith panel volume control. Supplies with 5m cable fit-

Scanning Antennas



Aeronautical, Marine **Emergency Services** W-881 Super gainer 25 - 1900MHz BNC 1cm long £19.95

VSM-1900 Mobile /lini magnet antenna :5 - 1900MHz plus cable £29.95

VSM-225 Airband Mobile £29.95

£239 s

RICE

MFJ-784B DSP filter



- MATCH * Works with any receiver or transceiver
- * This filter is fully programmable with memories
- 16 factory pre-set positions for easy use Pluas directly into the headphone socket
- Drives speaker or headset to good volume

Requires 12v DC at approx. 500mA



* 0 30MHz * SSB AM FM * DSP Filter * Extensive filtering * Notch filter * Noise Blanker * Huge memory capacity * Pass Band Tuning * Our usual 10-day approval

URISON FC-130 Counter 1MHz - 2.8GHz £79 This new model has a wide frequency £79.95 range and is powered by internal nicads. External BNC socket with aerial makes it very sensitive. Supplied with AC charger, it is very well built. Don't be fooled hy the QS-400 £9.5 **Mobile Mount**

NEW

- * Mounts handy or GPS on dash grill
- * The safe way to go mobile
- * Quick release feature. * Doesn't use nasty adhesive!



ICOM PCR-1000

Probably one of the most underated receivers on the market. It covers the complete short wave spectrum and performs better than anyting else in this price bracket. With our 10-day approval you can't go wrong! Runs from12V. Suitable matching power supply £44.95.

And And A Contract of the lot

Radio Controlled Clock RM-913 £19.95



Locked to Rugby Ideal shack clock Time Day & Date Second time Zone 2 Alarm times 2-minute crescendo alarm Low battery indicator Requires 2 x AAA cells Size 110 x 86 x 42mm

Offered at an amzing price, this radio controlled clock will always be right! It automatically locks to the Rugby standard time signal. Ideal for radio rooms.

WATSON WMM-1 Multimode Modem

- Packet, AMTOR, CW SSTV, Fax, RTTY NAVTEX, SYNOP Transmit and receive
- * Needs PC 286 or better Includes software * No external power required * Connects to RS-232



World Radio's Biggest Catalogue. £3.95 inc post.

*Phone for list of receivers that

SP-2000 £19.e

in aircraft-style speaker ted 3.5mm plug.

Handy tted BNC

> /lini magnet antenna /HF/UHF airband plus able fitted BNC





Robert Connolly GI7IVX our man in Ireland, takes an indepth look at Irish radio and television broadcasting, national and regional.

he island of Ireland, as we all know only too well, is divided into two countries, Northern Ireland (part of the United Kingdom) and the Republic of Ireland, or Eire as it is sometimes called. As a result

there are some marked differences in the broadcasting set-ups of the two countries within the island and some hidden benefits to the public.

This article outlines some of these differences in the television and radio broadcasting between the two countries and even to a degree the differences between Northern Ireland and the rest of the Table 1: Current many residents within the border areas and the East coast also benefit from reception of television broadcast stations based in Northern Ireland or Wales.

It is interesting to note that some very tall and high gain antenna systems are used to receive UK/Northern Ireland based television in these areas. I have seen some domestic TV antenna masts well over 10m high, complete with stays to prevent them from being blown over by high winds.

Unlike the UK, which solely uses a 625-line u.h.f. system, the Republic of Ireland uses a dual standard 625-line set-up, involving both v.h.f. and u.h.f. frequencies. The u.h.f. system is mainly for

Table 1: Current Optional Frequencies For RTE 1 & 2.

Television	RTE 1		
Television	Channel	Frequency	Remarks
in Northern Ireland we have			- · · ·
the usual UK terrestrial	В	53.75	Band 1
television stations, BBC 1 &	D	175.25	Band 3
2, ITV (Ulster Television),	F	191.25	Band 3
Channel 4 and the new	1	215.25	Band 3
Channel 5, the latter being	23	487.25	u.h.f.
available in only some areas	29	535.25	u.h.f.
of the Province. However,	40	623.25	u.h.f.
television reception from	52	719.25	u.h.f.
the three main television			
stations in the Republic of	RTE 2		
reland is also possible in			
nany areas, giving a total of	Channel	Frequency	Remarks 🗋
even terrestrial channels			
available to many viewers.	Н	207.25	Band 3
Who needs satellite TV with	G	199.25	Band 3
this number of terrestrial		215.25	Band 3
channels available!	J	223.25	Band 3
In the Republic of Ireland	26	511.25	u.h.f.
there are the three main	33	567.25	u.h.f.
television broadcast	43	647.25	u.h.f.
stations: Radio Telefis	56	751.25	u.h.f.
Eirann (RTE) 1 & 2 and the	_		
airly new dedicated Irish anguage Station. However,	(All frequen	cies in MHz).	

UK mainland. However, in practice, it has much greater coverage than that and I am reliably informed that this station has even been received in the middle of Kansas, USA, for the first time last year!

Medium Wave

The Irish Republic State broadcaster (RTE) uses m.w. for its mainstay broadcasts of its Radio 1 & 2 networks along with the Irish Language Service, Radio Na Gaeltachta. In Northern Ireland, m.w. is used by the BBC and the independent radio

stations Downtown Radio, Radio 1521 and Townland Radio. Table 2

shows the medium wave

frequencies currently in use in Ireland. In addition there are still some pirate radio stations operating, particularly in the border areas between the Republic of Ireland and Northern Ireland. Some of these have been operating for several years without any official interference and a few currently have applications lodged with the authorities in Eire for broadcast licenses.

VHF FM

Band II is used by the State Broadcasters both North and South. It is also used for independent local radio stations in both countries. It should be borne in mind that, until only a few years ago,

Table 2 Medium Wave Frequencies in Ireland

Frequency (kHz)	Station	Country
540	R.Na Gaeltachta	Eire
567	Radio	Eire
612	Radio 2	Eire
693	BBC Radio 5	N. Ireland
720	BBC Radio 4	N. Ireland
729	Radio 1	Eire
774	BBC Radio 4	N. Ireland
792	BBC Radio Foyle	N. Ireland
828	R.Na Gaeltachta	Eire
828	Townland Radio	N. Ireland
873	BBC Radio Ulster	N. Ireland
909	BBC Radio 5	N. Ireland
963	R.Na Gaeltachta	Eire
1026	Downtown Radio	N. Ireland
1053	BBC Radio 1	N. Ireland
1089	BBC Radio 1	N. Ireland
1278	Radio 2	Eire
1521	Radio 152	N. Ireland

independent/community radio was not allowed in the Republic of Ireland. As a result, this generated a very large number of pirate local radio stations which forced the Irish Government to change its

Continued on page 22...

BRORDCAST

coverage in the Dublin/East coast area, and the North West of the country. The remainder of the country is covered by the v.h.f. system which has frequencies in Band 1 and Band 3. **Table 1** shows the current operational frequencies for RTE 1 & 2. (See below left.)

The v.h.f. television was the original system used in Eire due to the terrain and the lower cost of installing television relays, as the transmit range was greater and therefore fewer relays were needed. The introduction of a u.h.f. system came much later in an attempt to reduce interference from other communication systems used in the cities.

A recent new development in television in the Republic of Ireland is the decision of their government to allow the setting up of community television broadcasting systems for some areas within the country. This operates on a similar principle to local community radio. This is a system which the UK does not have as yet, and it will be interesting to see how the system develops in Eire and if perhaps at some stage it will be introduced into the UK in the near future.

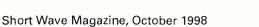
It is interesting to note that unlike the UK, Eire television stations do not broadcast their programmes on a twenty four hours per day basis. However before their programme schedules come on line in the mornings they transmit relays of some of the satellite broadcasting stations from Astra, such as EBN and QVC.

RADIO BROADCASTING BANDS

Long Wave

There are no long wave transmitters in Northern Ireland, however several years ago, and as a result of a joint agreement between RTE and Radio Luxembourg, a long wave transmitter and antenna system was built in the Republic of Ireland, near Trim, for what was then a new radio station called Atlantic 252 using a 500KW output (see *SWM* August 1995).

The broadcast target area was Ireland and the







Radio Foyle's

Station Logo.













Station Logo.





regulations and permit independent radio.

Nearly every major town in Eire now has its own local independent radio, while there are several in Dublin. There are currently in excess of 48 local independent radio stations operating on v.h.f. f.m. in the Republic of Ireland. In addition, a national independent radio station, Radio Ireland, was launched. The majority of these local radio stations use a power output of around 5W.

Due to the large number of local and community radio stations operating in the Republic of Ireland, it is noticeable that when one tunes around the f.m. band on the radio that these stations broadcast on frequencies as high as 106.9MHz. In comparison with the UK, there is a lot more usage of the upper end of this band. Most of these stations also make full use of the Internet in order to receive requests, etc. and those in the border areas are very aware of the audience from the North.

In stark contrast, v.h.f. f.m. independent local radio in Northern Ireland is very limited with only three stations, Cool FM, City Beat and Downtown Radio; the latter has several v.h.f. f.m. relays of its medium wave service operating across the Province.

For those of us who live in the border areas of Northern Ireland, particularly the east coast of

Down, there is the benefit of reception from many of the local independent radio stations from Eire giving a greater listening diversity. However, there is also a draw back in that some of these stations from the Irish Republic. including the



the local relays of Northern Ireland stations. In my local area, f.m. reception from any of the

Northern Ireland independent radio stations is either non-existent or very poor due to a mountain range between my area and the transmitters. Fortunately, reception from the local radio stations on the east coast of Eire is very good here so that makes up for it in some way.

Due to the significant number of local radio stations in Eire, I do not intend to give a detailed table. However, frequency and station information, etc. can be obtained from a publication such as the World Radio & TV Handbook.

Short Wave

There are no official short wave broadcast stations in Ireland. However, RTE has recently taken some air time for special events from Deutsche Welle using its transmitters. RTE can see the benefits of using short wave transmissions but cannot financially support its own short wave transmitters. Again, there are a couple of pirate

short wave stations which operate for limited periods.

Satellite Radio

No Northern Ireland broadcaster uses satellite radio, however RTE has a permanent transmission slot on the Astra system relaying their Radio 2 transmissions. Also on that system, again on a permanent basis, is the independent station, Radio Limerick, who relay their local f.m broadcasts via an Astra sub carrier.

It can be seen that in many ways the Irish Republic is well ahead of Northern Ireland when it comes to radio broadcasting, and even ahead of the UK when it comes to community television stations. Despite having fewer terrestrial TV stations, Eire has certainly developed good use of its v.h.f. f.m. local radio network, even though their Government was forced down this road a few years ago due to the proliferation of pirate radio stations at the time.

The quality and professionalism of these local commercial radio stations is excellent and their proliferation ensures a very competitive market for listeners and advertisers, particularly in the Dublin area. Several Dublin based stations frequently run competitions for listeners in that area with valuable prizes such as cars, holidays, and even cash prizes in excess of £1000. RTE also runs frequent competitions, again sometimes with valuable prizes,

but on a national basis, including Northern

Ireland listeners. Almost all the local independent radio stations in Eire, and the RTE, are linked up to the Internet with details of their station and E-mail facilities. Revenue for the radio stations, including RTE, is obtained from advertising, whereas revenue for the State controlled television stations is obtained by a

combination of

advertising and license fees.

Another interesting point is that some programmes are produced jointly by both RTE in Eire and Ulster Television, the independent station in Northern Ireland, and also broadcast on both stations. RTE also has a regular feed from Granada Television to transmit their main soap opera, Coronation Street.

Finally, if you ever visit Ireland as a radio amateur and bring your 2m or 6m equipment with you, a word of caution, be careful when you transmit. I was on holiday a couple of years ago and was spending a couple of nights on a caravan site in the west of Ireland with my 2m rig installed in the car. Behind my car was a fairly big TV antenna for the next caravan mounted on a pole about 2moff the ground. I had forgotten that this area was a v.h.f. TV area and put out a couple of CQ calls. It was only on my fourth cq call that I noticed, out of the corner of my eye, that the TV in the caravan next door was going crazy. It was only when I hit the PTT that I realised that this was a v.h.f. antenna behind me and I was causing severe interference. I quickly stopped transmitting and went to apologise to the occupants of the caravan, who SWM were, thankfully, very understanding.

ROBERTS



- PLL multi-band digital pre-set world radio
- APS (Automatic pre-set system) on MW and FM automatically selects and stores stations in pre-set memories
- Direct frequency tuning via key pad
- Auto scan tuning
- Memory scan tuning
- Direct access to your favourite SW band
- Stereo FM via earphones (included)
- Dual time clock/alarm with 12 or 24 hour display
- Radio/buzzer alarm

£80.00



RDS Multi-band digital preset stereo world radio 🛑 PLL digital tuner with FM/MW/LW/SW wave band coverage 🛑 307 memories - (261 on SW, 18 MW, 18 FM, 9 on LW plus priority

station) • RDS (Radio Data System) station name • SSB (USB/LSB) 40Hz/step fine tuning AM RF gain control Five tuning methods - direct frequency tuning, auto scan, manual tuning, memory recall, rotary tuning
ATS (Auto Tuning) System) - auto scan and pre-set stations in signal strength priority (FM/MW/LW) Continuous AM coverage 153kHz -29.999MHz

£200.00



- LCD display for all important functions
- ATS (Automatic Tuning) System) scans the waveband in use and puts the strongest signals into memory
- automatically (not on SW) 5 tuning methods and 54
- preset stations Dual time clock/alarm with precise setting
- Stereo FM via earphones (included)
- Countdown timer, stand-by function and adjustable sleep timer
- Key lock to stop accidental use
- Complete with auto dual voltage AC adaptor, portable short wave aerial, stereo earphones and soft carrying pouch



R809

PLL multi-band digital preset stereo world radio cassette recorder 🗧 5 tuning methods: direct frequency keying, auto-scan, manual scan, memory



- recall and rotary TIME RECORDING START
- 45 preset stations Dual time
- clock/alarm
- Receive single sideband and CW transmissions
- Continuous AM coverage 150kHz 29.999MHz £220.00



- PLL multi-band digital preset stereo world radio 5 tuning methods and 54 preset stations Dual time display Clock/alarm Complete with soft carrying
 - pouch Continuous AM coverage 150kHz - 29.999MHz

£100.00

Contact Roberts Radio Ltd. for further details or local stockists Tel: 01709 571722 Fax: 01709 571255

£130.00

NEVADA SHORTWAVE & SCANNING

ANTENNA MATCHER SCANMASTER A HINE * ACTIVE ANTENNA MATCHER SCANMASTER DOUBLE DISCONE Palstar FOMBINED SCANMASTER DISCONE Active electonics allow almost loss-less matching of your antenno A high performance wideband A quality wideband stainless steel /:\いさい **3-in-1 Unit** SHORTWAVE PRE-AMPLIFIER discone with frequency range of 25-1300MHz. Fitted with low loss antenna, offering gain over a ACTIVE ANTENNA MATCHER SHORTWAVE PRE-AMPLIFIER ACTIVE ANTENNA variable gain and peak tune control it si possible achieve best possible weak signal reception. ACTIVE ANTENNIA conventional discone. Stainless steel to 'N' type connector. Able to to achieve best possible weak signal reception. *** ACTIVE ANTENNA** Using the Telescopic whip provided this unit will act as a stand alone active antenna ideal for use in flats, bedist and situations where an outside antenna is impossible. construction with standard PL259 transmit on 2M & 70cms. £69.95 Ебрер летик Корер летик Панская connector, mounting pole plus E49.95 £6.00 P&P brackets. Superior performance on Air, Marine and PMR bands. SCANMASTER 25-1300MHz Freq: 100kHz-30MHz Power: 12V DC/battery (supplied) Antenna: Telescopic whip included for use as an active antenna if required. **ACTIVE DISCONE** Ultra wideband TX capability £59.95 £6.00 P&P As above but with 20dB SCANMASTER PRICE SP55 PRE-AMP E69.95 £6.00 P&P CANMASTER NOTCH FILTER SNF170 Improve the reception of your scanner with this Japanese made low noise pre-amp. A fully adjustable gain control -6dB to + 2008 ensures best possible performance. 3 band pass filters reduce out of band interference. **ACTIVE DOUBLE DISCONE** If you above but with 20dB pre-amp scanner is suffering from overloading, blocking or overloading, blocking or breakthrough then the SNF-170 could help. Its a tinable notch filter from 85-175MHz that will eliminate broadcast or public service breakthrough. Notch approx 30dB plus 70dB rejection below 1.7MHz. £79.95 £6.00 P&P **NOMAD** PORTABLE **RECEIVING ANTENNA** £ 59.95 • 24 - 1500MHz • Variable gain (-3dB to +20) SKYSCAN DESKTOP Fully portable flexible wire A complete desktop antenna scanning receiving antenna covering bath VHF & UHF. 3 bandpass filters covering 25 -1300 Mhz, ...£27.95 £2.75 P&P Battery or 12V operation Price ... Length (approx) 1.5mtrs Optimised for airband just 36" high with 4 metres of cable, fitted BNC plug with a 4mtr coaxial cable ビエ Ľ magnetic base I Fitted BN £49.95 E17.95 £4.75 P&P **ICOM'S NEW COMPUTER RADIO SYSTEM** P&P £8 100kHz - 1300MHz ALL MODE RECEPTION all LP 1300 • PLUS LOTS MORE! NEW SW2 Log Periodic WideBand Beam Antenna LOW PRICE! NEW PCR OPTION MOR INDOOR WIRE ANTENNA 🖉 Covers 105-1300MHz with DSP UNIT £249 over 8dB of gain at all frequencies! Wideband coverage UT 106 ... £59.95 £275 p&p 16 elements 100 kHz-1 GHz (longest length being 1.4m) Fitted "N" type 50Ω socket while stocks last Special VHF/UHF section For handheld & base BEST PRICES GPS PRODUCTS Power rating: scanners 500W transmit GPS 12XL £19.95 £4.75 P&P Gain 11-13 dBi F/B 15dB 12 Channel Receive Moving Map Graphics NEW! Database with City Locations Simple One Hand Operation 50.0 Special £99.00 80 11:51 P&P £8 339.00 PRICE £262 £209.95£6 P&P 1 ACCESSORIES Maunting Bracket... Power, Data Cable.. The latest handheld GPS that is pre-loaded with GPS III \$23.50 VARANTEED FOR 3 MONTHS ALL SAFETY TESTED A 6 GPS II,12, 45 a map of Europe. £22.33 Ability to zoom in & out • Weighs 255g SHORTWAVE RECEIVERS GPS 40 4099 can be dash mounted for use in a ehicle or boat. This unit will tell you:-Where you are • Where you've been 529.00 125.00 569.00 599.00 GPS 45, II, 12XL. 85.00 49.00 129.00 69.00 AOR 3000A.......Wide AKD TARGET HF-3 ...HF Rec AOR AR7030......HF Rec DRAKE R8EComm MATSUI 4099 Shortware Receiver NR 56 VF1 Shortware Receiver ROBERTS RC 828. Including case SAIHO SW-5000. Portable SW SANGEAN ATS 818. Por 105.00 SONY SW1S — Portable. YAESU FRG7. Dorable. YAESU FRG7000. Bose RX - accellent YAESU FRG7000. Bose RX - digital display GPS 38..... GPS 38, II. ...Carrying Case \$11.75 unications PY • Where you are • where you ++ • Where you're going Includes:- LAT/LONG, UTM, Ordnance Survey, Swiss, Swedish, German & Maidenhead grids. DRAKE R8E DRAKE R8A PC Interface Cable 899.00 399.00 599.00 395.00 PC Software and Cable Kit ...+ Bott pack & Filters... + Extras 75.00 159.00 169.00 \$99.00 LOWE HF 225 GPS III ...Swivel Mounting Bracket ... £17.62 GPS 48 £319 SCANNING RECEIVERS 12 Channel Receive Database for Marine, Nautical, Navaids, Cities, Radio .Hondheld (100kHz - 1200MHz) 100 Chonnels. .Hondheld (75 - 950MHz) ALINCO DJ-XI. AOR AR 800E. AOR AR 900... AOR AR 2000. 145.00 SYNOP WEATHER PLOTTING Hondheel [VS- 950MHz] 120.00 Handheid [Z5 - 950MHz] 120.00 Handheid Scanner [108 + 950MHz] 1000 Memary Channels 149.00 Handheid Scanner [S00HHz - 1900MHz] 1000 Memary Channels 125.00 Base Receiver. 95.00 Handheid Scanner [S00HHz - 600MHz] 1000 Memory Channels 125.00 Handheid Scanner [S00HHz - 1900MHz] 1000 Memory Channels 125.00 Receive and decode RTTY signals on shortwave Beacons, Buoys, etc Moving Map • Compass to produce live on screen weather pictures. NEW LOW PRICE £99 £4.75 P&P PERSONAL NAVIGATOR Handheld Scanner (66 - 900MHz)... Base (68 - 512MHz) 60 Channels . An electric road atlas of Great A SOFTWARE PACKAGE THAT 99.00 ALLOWS RECEPTION OF WEATHERFAX. NAVTEX. RTTY AND MORSE CODE NEVADA MS 1000 Base (500kHz - 1300MHz) 1000 Channels. Britain combined with a host REALISTIC PRO 2005 Base Sco 145.00 Bose Sconner. Bose (25 - 1300MHz) with gaps 400 Channels... Base Scanner NEW - EX DEMO. Base (66 - 512MHz) 16 Channels - Mandheld (DKHz - 2059MHz) 1000 Channels - Mandheld Airband Scanner. of databases, it provides:- 🦚 REALISTIC PRO 2003. REALISTIC PRO 2006, REALISTIC PRO 2045. REALISTIC PRO 9200. TRIDENT TR 4000.... 175.00 199.00 85.00 PEBLAL É115.00 PRICE E99.00 ALL YOU NEED is an SSB receiver & a PC. WIN 108 95.00 Fax database included Receives while you're away YUPITERU MVT3100 Handie Scanne 125.00 Satellite navigation Egon Ranay Guide YUPITERU VT225 Airband Scann 145.00 On screen tuning (with use of GPS) Gazeteer Database Manipulate images after they are received No Amateur Licence or TNC needed! £99 £4.75 P&P Full colour digital maps Raute Planning NEW ITEMS ARRIVING EVERY DAY - PLEASE CALL! The Good Pub Guide Postcode Database Petrol Stations The Good Guide to Britain tel: 01705 662145 fax: 01705 690626

189 London Rd
 North End
 Portsmouth
 Hants
 PO2
 9AE

World Radio History



World Radio History



Kecelv

Andy Ikin looks at the practical differences between loop, active and passive antennas.

ecently, loop antennas (small in terms of wavelength) have appeared on the market offering performance that is different to the more traditional passive wire and active antennas . Loop antennas are generally divided into three types: passive, active and active broadband.

The passive loop antenna usually consist of either a manually tuned capacitor or a servo driven capacitor to tune the loop and a simple impedance matching transformer for the feeder. The active loop is similar to the passive loop but uses a Differential Matching Amplifier (DMA) to drive the feeder. Both the passive and active loops rely on maximising the P.d. across the loop to achieve efficient operation.

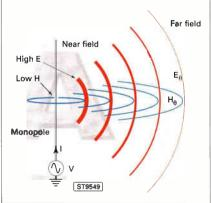
The broadband active loop uses a different principle. The current induced by the magnetic flux is amplified and matched to the feeder. Historically, loop antennas have been used since the beginning of radio, and for the hobbyist, periodical constructional articles have appeared in various magazines, including sister magazine PW.

Unfortunately, the loop antenna has not been readily available commercially compared to other antenna types, probably due to the restricted bandwidth and cost. Also, up to fairly recently, broadband active loops were only available at very high cost or restricted to professional and military users. This situation has changed recently. now that broadband active loop antennas are available at similar prices to traditional active antennas.

Loop Behaviour

Now we can consider the differences between the behaviour of loop and traditional antennas to the electromagnetic wave. The electro-magnetic wave conceptually consists of an electric-field and a magnetic-field. These two fields are mutually dependant to each other, i.e. at the far field there is a constant relationship between them.

The first consideration is to look at the antennas in what is termed the far field, i.e. several wavelengths from the signal source. If we assume that the loop and the active/passive wire antenna have the same efficiency, then both antennas will deliver the same voltage to the receiver.



However, there are some differences to consider, there is a 90° phase difference between the voltage of the loop and the

active/passive wire antenna. This is only of concern when both antenna types are used for direction finding (sense finding) or where a cardioid response is required for interference reduction.

The only other significant difference is that the loop (if balanced) has well defined nulls that can be used to reduce interference. It is important to note that the loop has to be balanced in respect to around to reject electric-field interference. Furthermore, it is also possible to achieve two nulls using a balanced dipole antenna, but in practice it is difficult to maintain balance due to the presence of nearby objects and buildings.

Now let's consider how the loop antenna and the active/passive wire antenna behave in the near field (sometimes referred to as the induction field), i.e. close to the signal source. This is a typical case for most listeners where the signal source is likely to be interference from

mains wiring and other sources of noise, such as TVs, satellite receivers, fluorescent lights and computers.

Figures 1 and 2 show a conceptual illustration of the field intensities for mono-pole (E electric-field source) and loop (H magnetic-field source). Figure 3 shows the field impedance as a function of source distance.

Local Interference

Within the local interference environment that most listeners are exposed to, the electric-field radiated by the mains wiring is far more intense than the magnetic-field. The radiation of the magnetic-field is dependant on a low impedance r.f. current passing through a loop, such as a winding of a switch-mode power supply transformer or a TV Line scan transformer, i.e. the near field radiation of the loop is predominantly magnetic. However, this source of interference is usually conducted to the mains wiring, resulting in radiation of the electric-field.

Having established that the local interference is predominately the electric-field, a comparison of the loop and active/passive wire antenna can be made by referring back to Fig. 1. It is easy to see from this figure, that if a receiving mono-pole (active/passive wire antenna) and a receiving loop antenna were placed near to the mono-pole (electric-field source), then the loop antenna would receive a far lower signal than the active/passive wire antenna.

In the near field, the loop responds mainly to the magnetic-field of the electro-magnetic wave, whereas the active/passive wire antenna responds predominately to the electric-field. Because the loop antenna's response is primarily to the magnetic-field, then this antenna will be less susceptible to the local electric-field interference.

Conversely an active/passive wire antenna will be very susceptible to the electric-field of the local interference source including electric-field radiation of mains borne noise by the antenna feeder. Another important feature to be considered is that a balanced loop antenna is less susceptible to mains borne noise being coupled from the feeder.

Moreover, interference reduction is further enhanced by the deep nulls of the 'Figure-of-Eight' directivity pattern of the loop antenna. See Fig. 4.

Later in this article a comparison of interference susceptibility (near field and mains borne) will be made between an active dipole (electric-field) and a broadband active (magnetic-field) loop antenna.

Broadband Loop

The circumference of a loop antenna multiplied by the number of turns has to be only a fraction of a wave length otherwise the 'Figure of Eight' directional characteristic will be distorted resulting in a complex reception pattern. Also the loop has to be either screened or balanced in respect to earth to ensure pronounced nulls.

Most loop antennas are tuned so that a reasonable output voltage can be achieved. This is due to the low terminal voltage produced when the loop is untuned. By tuning the loop, the output voltage increases by the loaded Q of the tuned circuit.

Another feature of the loop antenna is that the output voltage is also directly proportional to the wavelength, square area, number of turns as well as the field strength. Therefore if a single turn loop is to be used over a frequency range of say 150kHz to 30MHz, there will be a 200:1 (46dB) difference in output voltage for the same field strength.

The maximum output voltage would be at 30MHz and the response to the same field strength at 150kHz would be 46dB down. Clearly this performance is totally unusable,



therefore most passive loop antennas are tuned and have a restricted bandwidth to achieve a reasonable output voltage.

Ideally, for the loop to be broadband, then the output voltage should only be proportional to the field strength, just in the same way as most active dipole or whip antennas

An active dipole or whip antenna works on the principle that the voltage induced into a small antenna when connected to a high impedance amplifier is directly proportional to the field strength. Then the amplifier is used to convert this antenna voltage to a low impedance for the feeder.

Loop Construction

To construct a loop antenna to provide an output voltage that is only proportional to the field strength poses considerable difficulties. One way to solve this problem would be to use an amplifier that has unity gain at 30MHz increasing to 46dB at 150kHz.

Moreover, such an amplifier would be difficult to design to achieve low levels of intermodulation and noise. However, it is also apparent that the current induced into the loop by the magnetic-field is a direct function of the field strength and is not related to frequency.

Therefore, a loop can be made broadband by using a 'current to voltage amplifier'. However, the amplifier must be carefully designed for low noise and good intermodulation performance. This type of loop and current amplifier is the basis for some commercial broadband loop antennas.

The availability of these antennas has now given listener solution to reducing local interference, whilst providing comparable performance to more traditional active/passive wire antennas. The most significant advantage of the broadband loop, is that it can be deployed outside away from local interference and mounted on a low cost antenna rotator.

Whereas the traditional tuned loop has to be positioned near the receiver, where there are possibly high levels of local noise. The broadband loop antenna has another distinct advantage over all other active/passive wire antennas, the loop antenna's reception pattern is less affected by surrounding objects.

Ideally, all antennas should be installed away from local interference. This is sometimes a problem with large wire antennas, because of the area required.

Using a tuned loop antenna sited away from the receiver poses several problems. The obvious one is the added complexity and cost involved by remotely tuning the antenna either with a servo driven capacitor or varicap diodes (varicap diodes can introduce intermodulation products). Furthermore, having to tune the loop in step with the receiver is also a considerable disadvantage.

However, notwithstanding the problems with tuned loop antennas, their use can be an advantage in providing additional receiver front-end selectivity to reduce image and intermodulation problems.

Testing...Testing!

In order to demonstrate the differences between active/passive wire (electric-field) and loop (magneticfield) antennas in the near field interference environment, I have chosen to use commercially available active antennas simply because of their compact size and similar (far field) performance, i.e. sensitivity.

For the electric-field antenna I have used an active dipole antenna as this was readily available. The magnetic-field antenna is a balanced broadband active loop. This antenna is supplied with an antenna interface fitted with a feeder isolation transformer to reduce (common mode) mains borne noise entering the feeder cable.

During the test, both the active dipole and the broadband loop antennas were used with the antenna interface fitted with a feeder isolation transformer so that mains borne noise would not affect the results.

A JRC NRD-525 receiver and a HP 8568B Spectrum Analyser were used to measure the interference from each antenna. The interference sources are typical of a domestic environment, i.e. compact fluorescent lamps, two TVs and a Satellite receiver. Also a signal generator connected to a 7m mono-pole was used to provide a fixed point of interference. The two active antennas were vertically mounted and polarised.

The first test was to compare the two antennas indoors. Several indoor positions were used to achieve an overall picture. These tests were then repeated outside, 5m and 10m from the house.

Interference was monitored between 150kHz and 30MHz. With the two antennas positioned in the house, I was able to monitor interference from the TVs and fluorescent lamps in the frequency band 150kHz to 30MHz. This is when I ran into a minor problem.

The interference to the loop antenna was only 20dB down compared to the dipole antenna. But the S/N ratio of the loop antenna was 30dB better than the dipole when listening to l.w. stations. So why was I not seeing at least a 30dB difference when comparing the levels of interference? After all I, had checked that the far field response (outside the house) of the dipole antenna was 10dB higher than the loop to l.w. stations.

10k

3k

16

300

100

30

10

0.1

He

Mag

ĝ

mpedance

Wave

-Near or induction field

lectric or High impedance field

1/r31 E0 ~ 1/r2

0.2

 $H_{\Theta} \propto 1/r^2$

0.3

04 05

Distance from source in units of $r = \frac{\lambda}{2\pi}$

0.7 0.91

So I re-

checked the far field response inside the house. only to observe that the dipole's sensitivity to l.w. stations was up to 20dB lower compared to outside the house. After a further period of experimentation with the dipole antenna. I concluded that the house was

screening or absorbing the electric-field or affecting the dipole antenna in some other way.

The loop antenna was totally unaffected. I suspect that the house wiring plus central heating pipes, etc. were behaving as an electro-static screen. The test was then repeated, taking into consideration any differences with the far field output of the two antennas.

Now it was easy to observe that the loop antenna was receiving up to 30dB less interference than the dipole. Moreover, by rotating the loop, it was possible to increase the noise rejection still further. Further comparisons were made from 500kHz through to 30MHz with minor attenuator adjustments to ensure that the output of the two antennas were the same.

Generally the level of interference was 20-30dB higher using the dipole compared to the loop at 150kHz, 15-20dB at 500kHz and 5-10dB at 3-30MHz. The main source of interference appeared to be from the TVs, with background noise on the lower frequencies from the fluorescent lamps.

The differences in noise pick-up at the higher frequencies was probably not as high as it would be in



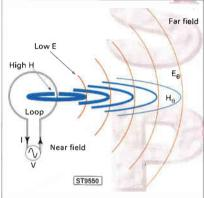


Fig. 1 (bottom left) & 2 (above): Conceptual illustration of the field intensities vs. source type and distance.



10%

31

1k

300

100

30

10

+ Far or radiation field-

Both E_{θ} and $H_{\theta} \propto 1/r$

Z₀ ≈ impedance of freespace

 $Z_0 = 377\Omega$

ST9551

2 3

Fig. 3: Field impedance s a function of source distance.



Figures r from the ENVIRONMENTAL ANDBOOK with the kind permission of





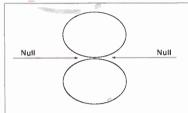


Fig. 4: Horizontal reception pattern for a loop antenna.

loop antenna.

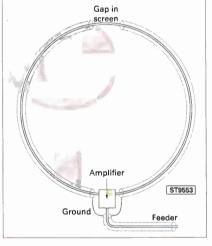


Fig. 5: Electro-static screened loop.



some other homes, because the TVs were fitted with interference filters to reduce radiated noise from the mains and antenna leads. General listening across the bands showed that the noise level was far lower using the loop antenna.

Secondly, the two antennas were positioned 5m from the house at ground level with the loop antenna pointing towards the house to receive maximum noise. A significant difference to the signal strength of the dipole antenna was noticed because the screening affect of the house was no longer a problem.

The overall level of interference received by both antennas had reduced. However, the local noise level was still 20-30dB higher on the dipole compared to loop antenna at 150kHz and was 15-20dB at 500kHz.

The difference in noise level decreased to 5-10dB at 1.5MHz. Also the deep nulls of the loop antenna provided excellent interference rejection, including unwanted l.w.

and m.w. stations. However, the difference between the two antennas was less pronounced for frequencies above 6MHz.

Next, the two antennas were positioned 10m from the house. The overall level of interference received by both antennas was slightly reduced compared to the 5m position. However, the local noise level was still 20-30dB higher on the dipole compared to loop antenna at 150kHz and was 15-20dB at 500kHz. The difference in noise level decreased to 5-10dB at 1.5MHz. Furthermore, there was hardly any difference

between the two antennas above 3MHz except for the loops ability to null interference.

Mains Borne Noise

To assess the susceptibility to mains borne noise, a signal generator was coupled to the mains lead of the receiver and the active antenna power supply using a simple transformer with the mains lead wound on a ferrite ring. Hence the output of the signal generator was also coupled to the feeder screen (feeder screen was connected to the receiver chassis).

> In order to make a fair comparison, the antennas were used with an antenna interface without a feeder isolation transformer. This is because the active dipole antenna is not supplied with feeder isolation transformer, but is fitted to the loop antenna as standard.

> As with the previous test, the two antennas were positioned 10m from the house at ground level with the loop pointing towards the house. In this test the difference in the signal level measured on the receiver when comparing the two antennas, will be the difference in the susceptibility to mains borne noise.

The level of interference using the loop antenna was 35dB down at 150-500kHz, 15dB down at 1.3-3MHz and 5dB down at 10MHz compared to the dipole. Thus confirming the lower susceptibility of the loop antenna to mains borne noise. The test was repeated using the antenna

interface (fitted with a feeder isolation transformer) supplied with loop antenna. The difference between the dipole antenna was now 75dB at 150kHz, 60dB at 500kHz, 30dB at 1.5MHz, 25dB at 3MHz and 10dB at 10MHz. The small difference measured at the higher

frequencies was probably due to direct radiation of the signal generator to the antennas from the house mains wiring. Although the above test was conducted using an active dipole antenna, I was able to achieve similar results using passive wire antennas (longwire and a single ended balun).

Furthermore, I also noticed a 20dB reduction in mains borne noise (from a satellite receiver) when using the loop antenna compared to the active dipole at 2MHz. It was also interesting to note, that the active antenna mains plug power supplies provided some isolation from low and medium frequency mains borne noise because of the separation of the primary and secondary transformer windings.

The above comparison highlights a significant difference between the two antenna types. However, the

difference would be far less pronounced when using active whip/dipole fitted with a feeder isolation transformer.

Summary

In this article I have considered the characteristics of loop and active/passive wire antennas in the near field where there are significant differences. From the above it is easy to see that the susceptibility to interference of the active dipole (electric-field) at long wave and medium wave is considerable in comparison to the loop antenna.

However, at higher frequencies, with the antennas positioned away from the house, the difference is less pronounced. This is because the electric-field and the magnetic-field start to merge to a common field impedance at $\lambda/2\pi$ (0.16 λ) from the interference source. See **Fig.** 3. In fact, I could only detect that the loop antenna had lower susceptibility to noise when the noise source was less than 10m at 3MHz or 5m at 6MHz, i.e. 0.1 λ .

Furthermore, where local interference was observed using the loop antenna, simply rotating the antenna reduced the interference by up to 25dB. The loop antenna also demonstrated a very high immunity to mains borne noise. This is a considerable benefit, because there is simply no point in siting an antenna away from local noise only to find that the feeder is coupling noise to the antenna.

What was also very striking, was the affect surrounding buildings have on the active dipole antenna (this would also be true for active whips and some larger passive wire antennas). However, it is fair to state that traditional active and passive antennas are capable of good results, providing they are sited away from buildings, local interference, and that mains borne noise is isolated from the feeder.

Overall, the active broadband loop antenna provided consistent performance irrespective of the surroundings with excellent immunity to local noise, deep nulls and interference rejection of some unwanted l.w., m.w. and low angle s.w. stations.

My Observations

One very significant difference that was noticed when the antennas were used inside the house, was that the broadband loop was more than adequate for general listening, where reception using the active dipole was severely degraded. Thus the loop antenna is probably the only option for town, city and flat dwellers where the use of an outdoor antenna is impossible.

During this antenna comparison I was concerned with the apparent signal loss (far-field) at medium and low frequencies with the active dipole antenna placed indoors.

Why was the loop antenna totally unaffected? Or are the differences between the loop and the active dipole similar for the near field and the far field? i.e. loops respond to the magnetic-field and an active dipole or whip respond to the electric-field of the electro-magnetic wave! Well there appears to mixed views on how the loop antenna behaves in the far field, depending on who you talk to and which textbook references are used.

One view is that the electric-field and the magneticfield both contribute to the output of the loop. If this is true, then I would have expected some signal loss with the loop.

The alternative view, is that the magnetic-field primarily contributes to the output of the loop (assuming the loop is balanced). If the later view is true then, a simple comparison can be made by comparing the performance of the balance broadband loop to the same loop screened from the electric-field using a grounded electro-static screen, see Fig. 5.

In this comparison the loop is curricular, 1m in diameter with a single turn. The far-field signal sources used, were Droitwich on 198kHz and a local station on 828kHz.

Using the spectrum analyser with a measuring resolution of ± 0.1 dB there was no detectable difference between the screened and un-screened loop either in signal amplitude or reception pattern. Therefore, it would be reasonable to assume that the electric-field makes no contribution to the output of the loop.

Maybe loops are 'magnetic' after all?

FERRELL'S CONFIDENTIAL FREQUENCY LIST 11th Edition 1999

PERREINS FREGOVERDENTI FREGOVERDENT FREGOVERDENT STATES SALES SALE

The definitive h.f. frequency guide, from the publishers of Short Wave Magazine. Now in its 11th edition, Ferrell's CFL sets the pace when it comes to identifying those puzzling utility stations. Covering the spectrum from 1.6 to 29.8MHz *Ferrell's* allows you to be pretty certain what you are hearing. With its 'Reverse Listing' section, you can correlate callsigns that you may hear, to other active frequencies.

Now featuring improved mode definition for all entries.

Contents include: World Time Chart, Abbreviation List, NAVAREA Chart, Frequency List, The Worldwide UTE New Club (WUN), Reverse Listing, International Allocation of Callsigns, Classified Services, NAVTEX, Charts, Maritime Services and much, much ore.

You'll just have to order your copy and see for yourself!

To be launched at the 27th Leicester Amateur Radio Show on the 25/26th September, at Castle Donington. **£19.95.**

NEW AR8200 The Superior Concept

The AR8200 is the 'first' and 'only' (so far) receiver to correctly implement the new 8.33 kHz airband channel step enabling spot on reception with correct tuning and searching. If your main interest is listening to airband it's worth considering the AR8200 as a safe investment beyond 1999.

8.33 kHz tuning step: International governing bodies have recently redefined the VHF airband tuning step to provide additional frequencies, ultimately many older receivers will not be able to correctly receive ultimately many older receivers will not be able to correctly receive these new channels. Latest information suggests that the new allocation will come into effect on 01.01.1999 for parts of Europe (although this will probably be pushed back another year) and one year later in the UK. Being at 'the cutting edge' the AR8200 supports 8.33 kHz correctly implemented as eight-and-one-third kHz. This means that the AR8200 will tune the VHF airband displaying the following steps 118.0083(3), 118.0166(6), 118.0250(0) MHz, the end numbers are correctly forced to 33 then 66 then 99 as the fast digits so would quickly drop out of channel synchronisation, further tuning of other receivers would result in the end digits displaying 32, 65, 98 then 31, 64, 97 then 30, 64, 96 etc. If your radio cannot tune in 8.33 kHz steps you cannot correctly search the new allocation, although tuning within you cannot correctly search the new allocation, although tuning within 1 kHz (or tuning in 1 kHz steps) will enable you to hear the traffic, you will not be able to search.

Selectivity is not a problem with the AR8200 as a narrow AM bandwidth is also supported (although undoubtedly the bandwidth is also supported (although undoubtedly the geographical allocation of tightly allocated channels will be taken into consideration by the governing bodies??). The AR8200 channel steps may also be programmed in multiples of 50 Hz in any mode. Extensive step-adjust and frequency offset facilities are also provided to ensure accurate tracking of the most obscure band plans. A wide frequency coverage is available from 530 kHz to 2040 MHz with no gaps. A.F.C.: Automatic Frequency Control is included for spot on tuning ensuring that nothing is missed, this is especially useful for monitoring offset transmissions of London ATC etc without the need to retune. Alpha text: A larger than average back lit LCD with contrast control provides operational data. Alphanumeric text

AB 8200



Alpha text: A larger than average back lit LCD with contrast control provides operational data. Alphanumeric text comments of up to 12 characters may be added to memory channels, memory banks and search banks (for example MANCHEST APP) for easy identification reducing the need for a complex list or data base.

A text search feature simplifies recall of stored information. Band scope: A high resolution signal meter and multi-function band scope is provided, this enables you to visually interrogate up to 10 MHz bandwidth at a time for activity, peak hold assists location of unusual or sporadic transmissions. Flexible dynamic memory bank layout is provided (memory banks may be varied in size between 10 and 90 channels each i.e. bank 'A' 80 channels / bank 'a' 20 channels with bank 'B' 40 channels / bank 'b' 60 channels etc). 1,000 memories, 20 memory banks, 40 search banks, select scan list, priority and lockout facilities are included. It is also possible to edit and delete individual memories, swap, copy, move and delete whole banks including dumping all data.

Computer control is available via a metallic side mounted robust connector and optional lead, an extensive RS232 command list is supported. A software package is under development which will be made available as an internet **free** download over the coming made available as an internet **free** download over the coming months. This connector also supports clone of data between two AR8200 along with tape output, detector output, mute and AGC. Optional **internal SLOT CARDS** (which fit into the AR8200 base) extend the AR8200 capability even further: *Memory slot card* (increase storage to 4,000 memories, 160 search banks). *CTCSS slot card* squelch & search. *Record chip slot card* (records up to 20 seconds of audio). *Tone eliminator slot card*, *Voice inverter slot card*. The side keypad provides four arrow keys presented as a single 'rocker' resulting in more natural and intuitive navigation through the on-screen menus. Tuning is intuitive navigation through the on-screen menus. Tuning is accomplished via a variety of controls including a side panel indented main tuning dial, arrow keys

and keypad. The scratch resistant feel.

Supplied with: NiCads, charger, cigar lead, whip aerial, MW bar, belt hook & screws, strap, operating manual



"military green" cabinet has a quality AOR (UK) LTD 4E East Mill, Bridgefoot, Belper, Derbyshire, DE56 2UA England Tel: 01773 880788 Fax: 01773 880780 info@aor.co.uk www.demon.co.uk/aor E&OE



Short Wave Magazine, October 1998



AR5000 True high performance, voted best wide band receiver by readers of the German "funk" magazine in 1997.

£1345 The enhanced AR5000+3 includes AFC, Synchronous AM and noise blanker, voted best wide band receiver by readers of the German "funk" magazine in 1998. £1574

Government departments on both sides of the Atlantic have carried out extensive trials against rival units and we are pleased to find they are placing orders for the AR5000, good sensitivity at frequency extremes, excellent range of facilities, compactness & light weight leading to great flexibility in operation. Features include automatic electronic preselection between 500kHz - 999.999999MHz. 'True receive' throughout it's range, not an up-converter above 1GHz.

Capabilities have been further increased with the launch of the AR5000+3 providing three enhanced facilities: A.F.C. switchable automatic frequency control for accurate tracking of unusual bandplans, noise blanker, switchable to help reduce the effects of ignition noise especially while mobile, synchronous AM, featuring double and selectable sideband with an easy to use wide lock range. See the full technical review in HAM RADIO TODAY magazine, Vol.15 No.6, Chris Lorek concludes

...I must admit that I'm a fan of AOR's receivers, and having tested the AR5000, even more so. If I could afford the [£1,749] price tag [now £1574], there would be one in my shack. For the keen listener, or indeed the professional monitor, this receiver is worthy of verv careful consideration ...

- Very wide frequency coverage 10kHz 2600MHz All mode reception: AM, FM, USB, LSB & CW .
- Automatic electronic preselection of the front end
- Excellent strong signal handling •
- NCO (Numeric Controlled Oscillator) with tuning steps down to 1Hz
- TCXO fitted as standard .
- . Multiple I.F. bandwidths 3, 6, 15, 30, 110 & 220kHz (500Hz optional)
- Auto mode bandplan selection
- Multi-function LCD with 8 character alpha-text comments
- . Extensive search & scan facilities
- "Cyber Scan" fast search & scan speeds up to 45 channels/increments per second • Analogue S-meter .
- 1000 memory channels and 20 search banks with EEPROM storage
- Auto memory store
- Extensive RS232 command list
- . Sleep timer / alarm •
- Standard DTMF decode / display .
 - Optional CTCSS search & decode
- Two aerial inputs with programmable switching from the front panel Flexible BANK LINK menu with enhanced features such as DELAY, PAUSE, VOICE etc
- Built-in squelch tone eliminator
- Audio and discriminator out plus tape recorder control
- SDU ready
- More, more, more...!

The New Concept

AR8000 UK

All Mode Wide Band World Band Radio Receiver

The AR8000 UK is the result of AOR's long term ambition to produce a new breed of radio receiver which combines full computer compatibility with advanced wide-band radio receiver technology. With the introduction of the new AR8000 UK, AOR have broken the mould of conventional radio receiver design.

At first glance the AR8000 UK in its static form may look no different to any modern hand-held scanning receiver, but the similarity ends there... just as soon as the receiver is switched on !! Initially you are greeted with the opening welcome message on the AR8000 UK multi-function liquid crystal display "WELCOME TO THE WORLD OF AR8000 RECEIVER", in a similar way to a sign on message displayed by your personal computer. This new experience immediately demonstrates to the new user and discerning radio listener that the AR8000 UK is no ordinary radio but THE NEW CONCEPT in radio design. The modern new cabinet design measures approx 152mm (H) x 69mm (W) x 40mm (D) excluding projections and weighing only 350g including NiCads (but not aerial).



The AR8000 UK is a highly sensitive hand held receiver boasting a very wide frequency coverage of 500 kHz to 1900 MHz without gaps in the range (actual acceptable frequency input from 100 kHz). Step size is programmable in multiples of 50Hz for smooth tuning. The all-mode reception provides AM, USB, LSB, CW, NFM and WFM. An independent 2.0 kHz SSB filter is fitted as standard and the USB/LSB modes use true carrier re-insertion with correctly calibrated frequency read-out (not offset by 1.5 kHz). A custom manufactured ferrite bar aerial is neatly internally installed at the top of the receiver's cabinet to enhance receive performance when listening in population centres to Medium Wave services or when commentary is provided at airshows and motor sport events. The high visibility LCD is of a new dot matrix format comprising of four lines of display so many new facilities may be provided and displayed at the same time, these include a signal strength bar meter and a band-scope showing band occupancy. Two VFO frequencies may be displayed on the LCD simultaneously, one providing a stand-by frequency available for quick transfer. When frequencies are entered, ALPHANUMERIC comments may be stored along with frequency, mode & attenuator status simplifying the job or recalling and identifying memory channels. Password protection, computer control, data clone between sets and almost every feature you could ever wish for is provided.

This advertisement first appeared in the July 1994 Short Wave Magazine, four years later the text is still valid. At that time the AR8000 was priced at £449 inc VAT, thanks to the strong pound, today you can enjoy the same features and performance for just £299 inc VAT. Detailed leaflet available upon request ...



AR7030 PLUS Enhanced version, fitted with narrow AM filter, optical encoder, features CPU with 400 memory channels with alpha-tag, optimised components for highest performance. £949



AR7030 High dynamic range

Passport to World Band Radio 1997

& 98. Supplied with mains power

comprehensive operating manual.

unit, infrared hand control &

£799

AR3000A Evolution at its very best. Wide band all mode £699

ARD-2 ACARS & NAVTEX decoder and display unit. Very simple to use, only one audio

The SDU5000 Spectrum Display Unit

adds a variety of features to extend your receiver's capabilities, such as visually

identifying new active frequencies and

taking measurements. The SDU5000 may

be used with a number of receivers (which have a 10.7 MHz I.F. output) and provides a bandwidth up to 5MHz in 1kHz increments

with a resolution of 5kHz or 30 kHz. When using selected AOR and ICOM receivers, the

frequency, mode (& attenuator with some

sets) may be controlled from the SDU5000.

Of course the SDU5000 makes an excellent

band scope so that adjacent channel

activity may be constantly monitored.

Other receivers It is also be possible to connect the SDU5000 to other receivers

which provide a suitable (wide) I.F. output at 10.7 MHz (or in the range of 5.7 to 15.6 MHz) such as the KENWOOD TS870S. **£699**



connection is required from a suitable receiver. Can be used portable from internal batteries or external 12V. A computer port is provided for enhancement but is not required for operation. FREE display software is available from the AOR web site £295

AOR products are sold by many dealers large and small. Below is a sample of the most "active" dealers in the UK who procure stock and have the full after-sales support of AOR (UK) LTD. All main equipment supplied by AOR (UK) LTD. Carries a silver label on the carton stating that distribution has been via AOR (UK), this is your assurance of after-sales service. The list appears in no particular order... It is advisable to contact dealers prior to travelling to check availability of products. enersates service. The list appear particular order... It's advisable to dealers prior to travelling to check products. Users & Stanton Essex Tei: 01702 206835 ASK Electronics Ltd London Tei: 0178 157,0353 London Tei: 0178 1566 1120 Haydon Communications London 181 951 5781 West Mids Tei: 01304 481681 Nevada Communications Portsmouth Tei: 01705 662145 South Midland Comm. Ltd Eastleigh Tei: 01302 355111 Reg Ward & Co Devon Tei: 01297 34918 ARC - Amateur Radio Comms Merseyside Tei: 0132 529881 Lowe Electronics Mattock Tei: 01262 520881 Nevasatie Tei: 01292 5223 Support Stanton Newcasatie Tei: 01297 34918 ARC - Amateur Radio Comms Mattock Tei: 01262 520881 Devon Tei: 01262 520881 Reseyside Tei: 01274 732146 Netwesthire Tei: 01527 30672 Birningham Tei: 01214 50 1581 Photo Acoustics Ltd Bucks, Tei: 01908 610625 Javiation West Yorkshire Tei: 01274 732146 Northern Shortwave Centre Cumbria Tei: 01522 756962 The Shortwave Shop Dorset Tei: 0113 2152 8009 Air Supply Leeds Tei: 0113 250 9581 RAS Chepshor Tei: 0110 0266 70007 Denset Tei: 0128 598067 Noting ham Tei: 0115 228 007 Air Supply Leeds Tei: 0113 2150 9581 RAS Chepshor Tei: 0110 720 727 Chepshor Tei: 0110 720 727 Denset Tei: 0112 74 732146 Noting ham Tei: 0115 758 007 Chepshor Tei: 0112 74 732146 Noting ham Tei: 0115 758 007 Chepshor Tei: 0112 74 732146 Noting ham Tei: 0115 758 007 Chepshor Tei: 01158 758962 Chepshor Tei: 0117 91 758 007 Chepshor Tei: 0117 91 758 007 Chepshor Tei: 0117 91 758 Chepshor Tei

Leeds Tel: 0113 250 9581 **RAS** Notingham Tel: 0115 928 0267 **CB37 Communications** Cheshrie Tel: 01270 588440 **Link Electronics** Peterborough Tel: 01733 345731 **OSL Communications Weston Super Mare Tel: 01934 512 757 EARS Essex Tel: 01286 752522 Micron Services** Belfast Tel:01232 438610 **Redio & Electronics Services** Guernsey Tel: 01584 726837 **Belgar Ld** Jersey Tel: 01534 877067 **Long Communications** Co. Donegal Tel: 00 353 733 7323 Waterford Communications Centre Waterford Tel: 00 353 88 532656





Paul Beam explains how you can get going straight away with this fascinating and exciting area of the listening hobby.



ou just don't have to spend a fortune to get involved with v.h.f. f.m. DXing in the UK. There are, as you will see listed on these pages, many stations spread across the country. The equipment required to get on the 'DX bandwagon' is readily available

in both homes and cars throughout the land. Off course once you're hooked, the money can start to flow but you can do so much with very little. The beauty of Band II DXing, for me is that station

identification is really simple. With the stations themselves 'banging' out idents and jingles asunder. If you are fortunate to have an RDS receiver then as long as you have a quietening signal - only rare with good DX then your display tells you what you need to know.

Getting Keener

Freq.

ERP Station

Once you have collected all the easy stations, i.e. the ones within 'normal' range, then you'll have to start thinking about a directional antenna and waiting for some Sporadic E. As for as antennas go there are many Band II antennas available commercially, your local antenna installer can help. Once you commit to having a directional antenna, you unfortunately also have some problems to overcome.

Freq. MHz	ERP (kW)	Station	Туре	Location
88.6	0.16	R.Sheffield	в	Sheffield
88.8	3.8	R.Jersey	В	Jersey
92.4	5.6	R.Leeds	B	Holme Mo
93.2	1	R.Guernsev	B	Guernsey
93.7	0.01	IslandFM	ĩ	Alderney
94.2	0.01	R.Derby	B	Derby
94.6	0.25	BBC Thames Valley F		Henely
94.6	6.1	R.Stoke on Trent	B	Cheshire
94.7	0.4	R.Sheffield	В	Chesterfiel
94.8	0.675	Radio Devon	В	Huntshaw
94.8	2.2	CWR	В	Meridan
94.9	0.95	R.Bristol	B	Bristol City
94.9	4	GLR	В	Crystal Pal
94.9	6	R.Lincolnshire	B	Belmont
95.0	0.01	R. Shropshire	B	Ludlow
95.0	0.1	R. Gloucestershire	B	Stroud
95.0	0.1	R. Sussex	В	
95.0 95.0	5	R. Cleveland	В	Newhaven
	-		B	Teesside
95.1	0.04	R. Sussex		Horesham
95.1	5.6	GMR	B	Holme Mos
95.1 95.2	5.7	R. Norfolk	B B	Norfolk
	0.1	R. Cumbria		Kendal
95.2	5.8	BBC Thames Valley R		Oxfordshire
95.3	0.04	R.Leeds	В	Wharfdale
95.3	0.083	R.Leeds	В	Luddender
95.3	1.2	R.Essex	В	Southend
95.3	1.2	R.Leeds	В	Stanton Mo
95.3	1.2	Southern Counties F		Whitehawk
95.4	0.5	Thames Valley R.	В	Windsor
95.4	10	R.Newcastle	в	Tyneside
95.5	0.05	Radio Suffolk	В	Lowestoft
95.5	0.25	R.York	В	Scarboroug
95.5	1	3 Counties R.(Bedford		Sandy Hea
95.5	1.6	R. Lancashire	в	E.Lancashi
95.5	2	BBC Nottingham	в	Mansfield
95.5	9	R.Bristol	в	Bristol
95.6	11	R. West Midlands	В	W. Midland
95.7	5.1	R. Cambridge	в	Peterborou
95.8	0.08	R Gloucestershire	В	Cirencester
95.8	0.1	R. Cleveland	в	Whitby
95.8	0.4	R. Devon	в	Exeter
95.8	4	Capital FM	1	London
95.8	8.2	R.Merseyside	В	Merseyside
95.9	0.27	Invicta FM	1	Thanet
95.9	9.6	R.Humberside	в	Yorkshire
96.0	0.07	R. Devon	в	Oakhampto
96.0	1	R.Cambridge	в	Cambridge
96.0	4.8	R.Shropshire	в	Shropshire
96.0	5.6	R.Newcastle	В	Chatton
96.1	0.25	Invicta FM	1	Ashford
96.1	0.5	SGR-FM	1	Colchester
96.1	3.2	R.Cumbria S.	в	Morcambe
96.1	10	BBC Solent	в	S.Hampshi
96.2	0.08	Kix 96	E	Coventry
96.2	0.15	KFM	1	Tonbridge
96.2	0.625	Yorkshire Coast R.	ł	Scarboroug
96.2	1	Mix 96	1	Aylesbury
96.2	1	Trent FM	1	Nottinghan
96.2	2.5	Lantern FM	1	Bideford

Sheffield
Jersey
Holme Moss
Guernsey
Aldorboy
Alderney
Derby
Henely
Cheshire
Chesterfield Huntshaw Cross
Huntshaw Cross
Meridan
Bristol City
Crystal Palace
Belmont
Ludlow
Stroud
Newhaven
Teesside
Horesham
Holme Moss
Norfolk
Kendal
Oxfordshire
Wharfdale
Luddenden
Southend
Stanton Moor
Whitehowk Hill
Whitehawk Hill
windsor
Windsor Tyneside Lowestoft
Lowestoft
Scarborougn
Sandy Heath
E.Lancashire
Mansfield
Bristol
W. Midlands
Peterborough
Cirencester
Whitby
VVIIILUY
Exeter
London
Merseyside Thanet
Thanet
Yorkshire
Oakhampton Cambridgeshire
Cambridgeshire
Shropshire
Chatton
Ashford
Colchester
Moreambo Rev
Morcambe Bay S.Hampshire
5.nampsnire
Coventry
Tonbridge
Scarborough
Aylesbury
Nottingham
Bideford

Freq. MHz	(kW)	Station	Type	Location
96.2	4	SIBC	Í.	Bressay
96.3	0.2	Q96.3	i	Paisley
96.3	0.6	96.3 Aire FM	i i	Leeds
96.3	1.03	Essex FM	i i	Southend
96.3	1.25	Coast FM	i	Colwyn Ba
96.3	2	GWR FM	i	Bristol
96.4	0.35	Tay FM	í.	Perth
96.4	0.625	Sound Wave 96.4	i	Swansea
96.4	1	Gemini FM	- i -	Torquay
96.4	1.25	CFM	- i	Carlisle
96.4	2	Downtown R.	i	Limavady
96.4	2	SGR-FM	- i -	Bury-St. Ed
96.4	3	The Eagle	i i	Guildford
96.4	9.8	BRMB FM	- i - I	Birminghar
96.4	?	Neptune R.	i	Folkestone
96.5	0.05	Trent FM	i	Mansfield
96.5	0.06	GWR FM	i.	Marlboroug
96.5	0.1	R.Wave	i	Blackpool
96.5	?	South West Sound	i	Stranraer
96.6	0.04	Plymouth Sound FN	лi	Tavistock
96.6	0.045	Nevis FM		Fort Willian
96.6	0.25	Oasis FM	- i -	St. Albans
96.6	0.4	R.Ceredigion	- i -	West Wales
96.6	0.6	Moray Firth R.		Treat Traine
	0.0	& Speysound		Cairngorm
96.6	1	Spirit FM	- i	Chichester
96.6	4	Northhants FM		Northamto
96.6	8.9	TFM	- i -	Stockton
96.6	10	Downtown R.	i i	Eniskillen
96.7	0.025	Linc FM	i	Grantham
96.7	0.05	R.Wyvern	i i	Kiddermisn
96.7	0.5	Ocean FM	1	Winchester
96.7	0.55	BCR	i	Belfast
96.7	2.2	West Sound Radio	i	Ayr
96.7	2.5	KLFM	- i	Kings Lynn
96.7	8.2	R.City 96.7	i i	Liverpool
96.7	8.7	R.Kent	B	North Kent
96.7	?	Moray Firth R.		
		& Kinniard R.	1	Fraserburg
96.8	5	R. borders	i	Selkirk
96.9	0.1	Choice FM	i	South Lond
96.9	0.1	Signal One	1	Stafford
96.9	0.1	Southern FM		Newhaven
96.9	0.89	B97 FM	1	Bedford
96.9	3.2	The Bay	1	Lancaster
96.9	10	Northsound One	1	Aberdeen
96.9	10	Viking FM	1	Hull
97.0	0.5	2-Ten FM	1	Reading
97.0	0.5	Clyde 1	1	Vale of Leve
97.0	0.5	Invicta FM	1	Dover
97.0	1	Gemini FM	1	Exeter
97.0	1	Plymoth Sound FM	1	Plymouth
97.0	2	Mercia FM	1	Coventry
97.1	0.025	Delta R.	ł	Haslemere
97.1	0.2	MFM	ł	Wrexham
97.1	0.4	Orchard FM	I.	Yeovil
97.1	4	SGR-FM	F.	Ipswich
97.1	10	Metro FM	1	Newcastle
97.2	0.6	Stray FM	1	Harrogate

Type Location Bressay Paisley Leeds Southend Colwyn Bay Bristol **Perth** Swansea orquay Carlisle Limavady Bury-St. Edmunds Guildford Birmingham Folkestone **Mansfield** /larlbo<mark>rough</mark> Blackpool Stranraer avistock ort William St. Albans Vest Wales Cairngorm Chichester orthamton Stockton niskillen Grantham liddermisnster Vinchester Belfast ٩vr lings Lynn _iverpool North Kent raserburgh Selkirk South London tafford lewhaven ledford ancaster berdeen luli leading /ale of Leven



Malvern

Dundee

97.2 97.2

97.2

97.2

97.3 97.3

97.3

97.4

974

97.4

97.4

97.4 97.4

97.4

97.5

97.5

97.5

97.5

97.5

97.5

97.5

97.6

97.6

97.6

97.6

97.6

ERP Station Location Freq. MHz Type (kW) Wessex EM 0.625 **GWR FM** 0.72 Swindon 1 South West Sound Dumfries 2 2.8 Beacon R. Moray Firth R Inverness News Direct 97.3 4 London 6.9 Forth FM 0.05 Q103 FM 0.3 0.4 Fox FM Banbury Hallam Sheffield 0.4 R. Ceredigion Penwaun Red Dragon FM Rock FM 0.5 Newport Preston 1.9 3.2 Cool Fm Belfast 0.01 R. Border Berwick R. Mercury 0.03 Horsham Heartland FM 0.115 Pitlochry 0.15 West Sound Girvan 0.4 Gold R. 0.5 The Pulse Bradford 0.85 Ocean FM 0.025 Northsound One 0.1 0.2 R. Kent Forth FM B Bathgate 0.78 R.Wyvern Hereford Chiltern FM Dunstable 100.0 2 ? Kiss 100 FM London 100.4 Rainham Medway FM Waves R. 101.2 ? 101.6 0.1 KFM Wey Valley Radio Ten 17 101.6 101.7 0.1 102.0 0.09 Wey Valley Radio Alton 102.0 102.0 0.2 0.5 Southern FM Kiss 102 Hastings 102.0 1.25 Spire Salisbury 102.0 1.5 The Bear Statford 102.1 1 25 N.E.Community R. Meldrum 0.01 SIBC Lerwick 102.2 0.02 Lochbroom FM Ullapool Choice FM GWR FM CFM 102.2 0.04 102.2 102.2 0.5 0.8 102.2 Jazz FM 102.2 London 2 2.5 Pirate FM 102 Lincs FM 102.2 Liskeard 102.2 6.4 Lincoln 0.04 The Bay Minster FM 102.3 102.3 0.44 Thisrk 0.5 0.8 102.3 Spirit FM Nevis FM Mallaig 102.3 102.3 2CR FM 102.4 Wish FM Severn Sound FM R. Broadland 102 2 3.3 102.4 102.4 102.4 8.2 Southern FM Downtown R. Nevis FM (F.P1.) 102.4 10 102.4 Glencoe 102.5 0.1 CFM Penrith 102.5 1 Moray Firth R./ Cathness FM The Pulse Thurso 102.5 2 Halifax 102.5 15 Clyde 1 Glasgow 102.6 0.2 Metro R. Almwick 0.3 2 4 N.E.Community R. Essex FM 102.6 102.6 Kildrunny 102.6 Orchard FM Taunton 102.6 4 9 Signal One Fox FM Oxford 102.6 102.7 R. Leeds Keighley 102.7 3.6 R. Mercury FM Reigate 102.7 102.8 4 Hereward FM 0.6 Ram FM

Dorchester Wol;verhampton Edinburgh Newmaket Shaftsbury Portsmouth Balgownie Folkestone Peterhead Sevenoaks Four Marks Harlow Manchester Birmingham W. Wilts Workington Windermere Littlehampton Bournemouth **Bileinge Hill** Gloucester Norwich Eastbourne Londonderry Chelmsford Stoke-on-Trent Peterborough Derby Dunkirk Keith

Namely you have to be able to change both the direction it points in, the heading and which way up the antenna is situated, polarisation.

So we are looking at some serious decisions, fairly early on. One route to take is to have a low height antenna that you can reach to manually twist on the boom to alter polarisation and have a pole (mast) that you can turn by hand. This is the way I started and it provides a pretty efficient solution.

I noticed in the Scan'98 booklet that came free with the August issue of SWM that there was a Log periodic antenna intended for internal use. I must admit that I haven't yet tried to build one, but it looks like a neat solution. The bonus with this type of antenna is that you get wide bandwidth so it can be used for other interesting parts of the v.h.f. spectrum - I best get building ...

Location

Learnington Spa

Bedruth

Barnsley

Fenham

Bath

Stroud

Peterhead

Cambridge

Manchester

Caernarfon

Peebles Whitby

Stirling

Camlough

Shewsbury

Maidstone

Darlington

Southampton

Haringey Firth of Clyde

Milton Keynes Blaen Plwyf

Sunderland

Whitehaven

Imouth Wrexham

Doncaster

Lowestoft

Devon

Brighton

Swindon Geddinton

Lark Stoke

Thamesmead

Beecroft Hill Winterhill

Manningtree

Nuneaton

Hannington

Holme Moss Radio Cumbria

Northampton

Massingham

Bow Brickhill

Great Barton

Guildford

Grantham

Guernsey

Chichester

Sutton Coldfield Heathfield

Churchdown Hill

Lancaster

Swingate

Naish Hill

Fenham

Reading

Great

Bath

York

Reigate Stafford

Maperley Ridge

Jersey

Dorset

Newton Barrow

Bradford

Cardiff

Oban

Hexham

Kendal

Colpy

Kirkcudbright

E.Devon

Basingstoke

Londonderry

Freq.	ERP	Station	Туре
MHz 102.8	(kW) 11.25	Pirate FM 102	
102.9	0.05	Mercia FM	i
102.9	0.5	Hallam FM	
102.9	4	2-Ten FM Q 102.9	
102.9 103.0	0.05	Metro FM	
103.0	0.08	GWR FM	i.
103.0	0.1	Severn Sound	!
103.0 103.0	0.175 1	NorthSound One Gemini FM	
103.0	1	Q103 FM	i i
103.0	4	Picadilly Key 103 Fl	MI
103.0	?	FP1.	
103.0 103.1	7 0.03	South West Sound R. Borders	
103.1	0.08	Yorkshire Coast R.	i
103.1	0.5	Central FM	1
103.1 103.1	0.5 1	Downtown R.	
103.1	4	Beacon R. Invicta FM	
103.2	0.1	Metro FM	Í
103.2	0.1	The Bay	1
103.2 103.2	0.3 0.4	N.E.Community R. Alfa 103.2	
103.2	0.4	Sunrise FM	
103.2	2	Power FM	i
103.2	2	Red Dragon FM	I
103.3 103.3	0.05 0.1	London Greek R. Clyde 1	
103.3	0.19	Oban FM	
103.3	2.2	Horizon	i
103.3	5.8	R. Ceredigion	
103.4 103.4	0.08 0.2	Sun FM CFM	
103.4	0.2	R. Borders	
103.4	1.4	MFM	i
103.4	1.5	Hallam FM	1
103.4 103.4	2 15	The Beach R. Devon	B
103.4	0.9	Southern FM	Ĩ
103.5	1	Wiltshire Sound	В
103.6	0.5	Wiltshire Sound	В
103.6 103.7	0.8 1.4	Radio Northampto CWR	n B B
103.7	3.8	Channel 103 FM	ī
103.8	0.16	RTM	1
103.8 103.8	0.5 1	Dorset FM Radio Nottingham	B
103.8	0.1	R. Leeds	B
103.9	1.8	R. Lancaster	B
103.9	5	R.Suffolk	В
104.0 104.0	0.05 3.8	CWR SCR	B
104.1	0.75	R. Stoke	B
104.1	4	Thames Valley R.	В
104.1	4.4	R.Sheffield	B
104.2 104.2	0.065 4	Windermere R. Northampton	B
104.2	10	R. Kent	В
104.3	0.6	Wiltshire Sound	в
104.4	0.042	R. Newcastle	B
104.4 104.4	1 4.2	Thames Valley R. Norfolk	B
104.4	4.2		
104.5	2.1	R. Lancaster	В
104.5 104.5	2.2	3CR	B
104.5	5.4 10	R.Derby SCR	B B
104.6	0.082	Radio Bristol	в
104.6	2	R.Suffolk	В
104.6	3 0.035	SCR R. Lincolnshire	B
104.7 104.7	1.25	Island FM	B
104.7	2	R.Gloucestershire	В
104.7	2.5	Minster FM	l
104.8	2	SCR	В















Short Wave Magazine, October 1998

Moray Firth/KCR

Invicta FN

R. Wyvern

Tay FM

102.8

102.8

102.8

102.8

5.25



1

SIBC

1 20

Frequencies

You'll find a very up-to-date listing of UK local stations and a map showing their approximate locations. The list gives you all the vital info you need, frequency, effective radiated power in kilowatts, whether the station is independent or BBC and transmitter location.

For further information there is a wealth of information available, a good starting point is the World

Radio TV Handbook, available from the SWM Book Store.

Happy Hunting

Okay then, a very brief introduction to what I regard as a very rewarding and fascinating side of radio listening. It's a great way to discover other area's local news too. Good luck and I really do recommend giving it a try. SWM

Freq. MHz	ERP (kW)	Station	Туре	Location		Freq. MHz	ERP (kW)	Station	Type	Location
104.9	0.1	Wiltshire Sound	В	Marlborough		106.6	0.025	Channel Travel R.		
104.9	0.2	Signal 105	1	Stockport				(French)	1	Folkestone
104.9	2	XFM	1	Crystal Palace		106.6	0.25	Star FM	1	Slough
104.9	8	R.Leicester	В	Copt Oak		106.8	?	Neptune R.	1	Dover
105.1	2.58	Kiss 105	- I.	Emley Moore		107.2	?	Thanet Local R.	1	Isle of Thanet
105.4	4	Melody FM	1	London		107.5	?	Easy 107	1	Eastbourne
105.4	6	Leicester Sound Fl	MI	Billesdon		107.6	0.025	Channel Travel R.	1	Folkestone
105.6	0.25	Kiss 105	1	Sheffield		107.7	?	The Wolf	1	Wolverhampton
105.6	0.5	Kiss 105	1	Bradford		107.8	0.1	Thames FM	1	Kinaston
.105.8	2	Virgin FM	1	London		107.9	0.1	Medway FM	1	Bluebell Hill
105.8	9.4	Kiss 105		Humberside		107.9	0.1	Oxygen FM	1	Oxford
1 <mark>06.</mark> 0	?	CTFM	11	Canterbury		107.9	?	Dune FM	1	Southport
106.2	4	Heart 106.2	1	London		107.9	?	Huddersfield FM (F.P1)	Huddersfield
	orkshire Coa	et l			_	_		Company	119	Mercury

2 3 4	Moray Firth Radio NECR Northdound Radio	30 31	Radio Radio Aire FM Magic 828		Key t	οM	ар	94	Company Brunel Classic Gold GWR FM (East)	119 120 121 122	Mercury Extra Star FM Eleven Seventy Ten 17
5	Nevis Radio	32	Great Yorkshire	55	Beacon Radio	75	Northants	96	GWR FM (West)	123	Essex FM
6	Radio Tay		Gold	56	WABC	10	Radio/Supergoid	97	Galaxy	124	Breeze
/	Heartland FM	33	Sunshine FM	57	Sunrise East	76	Chiltern	98	Lantern Radio	125	Invicta FM
8	Central FM	34	Viking FM	58	Leicester Sound	1 10	Radio/Supergold	99	Pirate FM	126	Invicta Super Go
9	Radio Clyde 1	35	Radiowave	59	KL.FM 96.7	77	SGR - Ipswich	100	Plymouth Sound	127	Channel Trave!
10	Radio Clyde 2	36	Red Rose Gold	60	Radio Broadland	78	Mellow 1557	101	Gemini AM		Radio
11	Q96	37	Red Rose Rock	61	Buzz FM/Choice	79	Horizon Radio	102	Devonair/Gemini	128	Capital FM
12	Forth FM		FM	01	FM	80	SGR Colchester		FM	129	Capital Gold
13	Max FM	38	Picadilly Gold	62	Suoa AM	81	Sunshine 855	103	Orchard FM	130	LBC
14	Radio Borders	39	Piccadilly Key 103	63	Hereward Radio	82	Marcher Coast	104	Island FM	100	Newstalk/Londo
15	West Sound Radio	40	The Pulse	0.5	102.7 FM	02	96.3 FM	105	Channel 103 FM		First
16	South West	41	Kiss 102	64	1332 The World's	83	Radio Maldwyn	106	Wessex FM	131	Talkback/ Radio
	Sound	42	Fortune	04	Greatest	84		107	2CR Classic Gold	131	London Extra
17	Q102.9	43	City FM	65	Mercia Classic	85	Radio Ceredigion	108	2CR FM	132	JFM 102.2
18	96.7 BCR	44	Radio City Gold	65			Swansea Sound	109	Spire FM	133	Melody Radio
19	Cool FM	45	Hallam FM	66	Gold	86	Red Dragon FM	110	Isle of Wight	134	Kiss 100 FM
20	Down Town Radio	46	Signal Cheshire	67	Mercia FM	87	Touch AM	110	Radio	135	
21	CEM	47	Marcher Gold	68	1152 Xtra AM	88	603 Radio	111	South Coast Radio	135	Country 1035
22	GT North Radio	48	MFM		96.4 FM BRMB	89	Severn Sound	112	Power FM	130	Spectrum
23	Metro FM	49	Gem AM	69	Radio Harmony	90	Severn Sound	113	Ocean FM	137	International
24	Wear FM	50	Lincs FM	70	KCBC		Supergold	114	Southern FM	137	Sunrise Radio
25	TFM Radio	51	Bam FM		Q103	91	Fox FM	115			Choice FM
26	Stray FM	52	Trent FM	72	SGR - Bury	92	Mix 96	116	Wey Valley	139	RTM
27	The Bay	53	Signal Gold	73	Radio Wyvern	93	St Albans and	117	210 Classic Gold	140	London Greek
28	Minster FM	54	Signal One	74	Chiltern Radio	1	Watford	118	2-Ten FM		Radio
		1 04	orginal One		Supergold	1	Broadcasting	118	Radio Mercury	141	Turkish Radio



Radio Frequencies

Scanning Directory

The UK Scanning Directory This new 6th edition covers 26MHz to 1.8GHz and continues to amaze everybody. The tens of thousands of frequencies include Civil and Military everybody. The tens of thousands of requencies include Civil and Minhary Aviation, Army, Navy, the largest Police list ever published, DSS Snoopers, GCHQ, Eye-in-the-Sky Links, Bailiffs, Prisons, Motor Racing, Universities, Railways, Couriers and many more we dare not mention. Separate parts cover the Civil Aviation Band and European frequencies for Dxers. This book remains Britain's largest and best selling scanning directory, the undisputed leader in the field. No other book dares to list so many frequencies and in such great defail

frequencies and in such great detail.

Price: £18.50 + £1 UK post. For Europe add £3.25, elsewhere £7.50.



North Atlantic Flight Communications

Plot trans-Atlantic flights with your HF radio and computer. Enter Plot trans-Atlantic fights with your rir fation and computer. Litter the flight details and watch in real time as the program plots the flight's progress across the North Atlantic on high resolution charts. The accompanying large book clearly explains all the procedures from filing the flight plan right through to landing at the destination and describes the radio communications system in CO. Planting the flight plan is on Windows 55 or 31

depth. Software requires IBM/PC. Please state if you require to run it on Windows95 or 3.1.

Price: £15.0	0 + £1.25	UK post	. Postage for	Europe ad	d £2.25 or £	5 airmail to	other destinations.
--------------	-----------	---------	---------------	-----------	--------------	--------------	---------------------

Scanner Busters 2	
UK Scanning Chart	£3.00
Shortwave Maritime Communications	£15.50
100 Years of Maritime Radio	£41.50
Shortwave Receivers Past & Present - New 3rd edition	£23.00
Audio Guide to the Sounds of Shortwave	£4.95
Shortwave Eavesdropper CD ROM	£16.50
Fax, Satellite and RTTY Weather Reports	£11.50
Weather Reports from Radio Sources	£7.50
Mobile Phones – The Tricks of the Trade	
The above books include UK postage	
Ask for free catalogue. Allow 14 days delivery	AasterCard
INTERPRODUCTS (SW108	5)
8 Abbot Street, Perth PH2 0EB, Scotl	and

Tel & Fax: (01738) 441199 E-mail: interproducts@netmatters.co.uk

Short Wave Magazine, October 1998

HAYDON COMMUNICATION MAIL ORDER: 0181-951 5781/2 (NEXT DAY DELIVERY £10 TO MOST AREAS) London showroom & Mail Order W. Midlands showroom 132 High St. Edgware, Middx HA8 7EL. Unit 1, Canal View Ind. Est., Brierley Hill, W. Mids. Tel: 0181-951 5781/2. Fax: 0181-951 5782 Open Mon-Fri 9.30-5.30pm. Sat 9.30-2pm VISA

or easy to remember number:- "07000 HAYDON"

Showroom now quadrupled in size. Open Mon-Fri 9.30-5pm. Sat 9.30-2pm ALL ENQUIRIES BY PHONE TO 0181-951-5782

RECOMMENDATION AND PRICE ARE TWO GOOD REASONS WHY YOU SHOULD BUY FROM US!

SCANNERS

There's too many features to list.

AOR AR8200

PRICE

The latest all mode innovation in handies.

COMMUNICATION RECEIVERS



2600MHz.

AR-5000 The AR-5000 advances the frontiers of performance providing excellent strong signal handling, high sensitivity and wide band coverage. Covers 10kHz-

ONLY £1189.00

ICOM IC-8500

*Next generation technology brings you super

wide band, all mode coverage from 0.1-2GHz. It's a professional quality communications receiver with versatile features from high speed scanning to computer control.

£UKs LOWEST PRICE



AR-3000A This highly acclaimed receiver has set its own place in today's

demanding market. Your listening horizons are truly extended by its

Rx range of 100kHz to over 2GHz and high level performance is achieved by its electronically switched 15 band pass filter system. ONLY £649.95

AOR ARD-2 ACARS Navtex Decoder

£269.95 BEARCAT **UBC-9000XLT** An amazing receiver with

coverage from 25-1300MHz. 500 memories give ample storage along with auto store, selectable mode, turbo scan (100 channels per sec) alpha numeric facility and much more. ONLY £249.00

Data Interface for receiving

CW/Baudot/ASCII/Amtor/ARQ/FEC/Sitor

A/B/Navtex, Weather Fax, and Slowscan TV.

£39.95

P+P £2. Including:- interface and software connects to RS-232/

3.5mm lead connects to receiver

(no external power needed).



1.1.1

ICOM IC-R2

Miniature wideband hand-held scanner covers 0.5-1300MHz (AM, FM/WFM).

£139.00

MVT-7100EU

Wideband handheld scanner covers 500kHz-1650MHz. (All mode). Includes nicad/car charger/charger/antenna.

SALE PRICE £199.00

Soft case for 7100EU£19.99

MVT-9000

The ultimate handheld scanner on the market. Covers 530kHz-2039MHz (all mode). Outperforms any other handheld on the market. Includes nicad/car charger/charger/antenna.

ONLY £319.95 Soft case for MVT-9000£19.99 Icom IC-R10our price £259.00 Standard AX-400our price £189.00 Alinco X-10our price £249.00

ICOM PCR-1000

299.995.000



charge.

ONLY £399.00 with FREE Yaesu PSU worth £45

SW RECEIVERS

filter & noise blanker & telescopic antenna free of

ONLY £879.00 WHILE STOCK LAST

AR7030 award winning comms receiver£679.00

AOR AR7030

Third anniversary special edition. Buy one this month and get a UPNB7030 notch

PLUS

YAESU

FRG-100

Brilliant short wave



Wideband communications receiver

covers 0-1750MHz (all mode).

ONLY £759.00



Budget communications receiver.

With built-in weather fax decoder.

ONLY £159.95

LOW RATE FINANCE AVAILABLE ONLY 19.9% APR **ICOM UT-106** DSP digital filter for PCR-1000. Just plug into the

PCR-1000 and away you go.

ONLY £59.95 POST £3 (ONCE FITTED YOU'LL NOTICE THE DIFFERENCE)

SONY SW-100E Award winning miniature portable SW receiver. Its performance is brilliant for its size. The best short wave receiver for under £250. RRP £220. SALE PRICE £149.95

AN-100 Active areial/100E...

Short Wave Magazine, October 1998







....£54.95

SONY SW-55E Superb quality portable SW receiver with 125 presets. 100Hz step tuning for shortwave. Includes compact antenna, stereo headphones and carry case. RRP £299.95.



ROBERTS **R-861** Portable SW receiver with SSB and RDS. RRP £199.95.

OUR PRICE £169.00

World Radio History

SALE PRICE £235.00



HAYDON COMMUNICATIONS

MAIL ORDER: 0181-951 5781/2 London showroom & Mail Order 132 High St. Edgware, Middx HA8 7EL. Tel: 0181-951 5781/2. Fax: 0181-951 5782 Open Mon-Fri 9.30-5.30pm. Sat 9.30-2pm

(or easy to remember number:- "07000 HAYDON"

SCANNING ANTENNAS

O-TEK APOLLO 2000MkII A brilliant new compact indoor antenna that covers 0-1650MHz and is just 20" tall (collapsed). Supplied with coax and BNC plug fitted.

ONLY £49.95 P&P £5

Comments from John Griffiths I have to say that I'm not a fan of indoor antennas like this as earlier desk mounted antennas tended to look like a mad scientist invention. However, I was suprised by the quality of

constuction of this piece of equipment and it appears to be up to the job it is designed to do. Without getting technical, the Apollo 2000 claims to be able to cover 0-1650MHz. I used it between 108-400MHz approx and was surprised by what it was able to do. It produced clean copy and there was good reproduction with very little breakthrough.

Q-TEK D.C. 2000 A fligh performance wideband antenna

offering superb performance from 25-2000MHz. Transmit range:- 6m, 2m, 70cm, 32cm & 23cm (power handling 200W). Fitted with low loss 'N' type connector. Supplied with mounting brackets.

OUR PRICE £49.95 P&P £8.50

Comments from John Griffiths Putting the DC-2000 up gave me a tremendous boost to all signals with the ancient AR-2000 coming alive! Signals were well received and I found that I wandered out of airband - my usual haunt - into all manner of areas that previously have been less than good here due to ms locati

O-TEK HYPER SCAN

Receive 25-2000MHz. A high performance wideband antenna with PL-259 fitting. Complete with mounting brackets.

OUR PRICE £39.95 P&P £8.50

AIR-44

Prof quality base antenna for AIR. (Civil & military). Due to popular demand we have now introduced a SO-239 version of the highly popular AIR-44N (1.7m long).

£69.95 P&P £8.50

AIR-33 (As above) 1m long£44.95 P&P £5 DB-32



NEW

- Â

A miniature wideband antenna. Receives 30 -1200MHz. BNC fitting only 1.5" long. It's superb



NAND-NELD ANTENNAS

REGULAR-GAINER RH-770

21cm flexible whip that is ideal as replacement

OUR PRICE £12.99 P&P £1 **SUPER-GAINER RH-9000**

> 40cm flexible model for the ultimate in gain. OUR PRICE £16.99 P&P £1



(NEXT DAY DELIVERY £10 TO MOST AREAS)

W. Midlands showroom

Unit 1, Canal View Ind. Est., Brierley Hill, W. Mids. Showroom now quadrupled in size. Open Mon-Fri 9.30-5pm. Sat 9.30-2pm ALL ENQUIRIES BY PHONE TO 0181-951-5782



SCANNING ACCESSORIES

O-TEK HF INDUCTIVE INTERFACE

SCANNING ACCESSORIES

Allows the connection of any HF antenna to any scanner that has a BNC connector. Simply connect the long wire antenna to the push terminal on the top of the interface and attach to your scanner in place of your existing antenna.

ONLY £12.95 P&P £1 Comments from John Griffiths

I mounted this on my AR-2000 and was well pleased with the results on HF. Verdict? A clear winner and well worth the reasonable outlay

SCANMASTER SP-55 Boost reception of your scanner with this preamp. 25-1500MHz, variable gain, band pass filters.

RRP £59.95 P&P £3.50

NEW Q-TEK HF MINITUNE

Superb quality short wave ATU. Ideal for scanners. Out performs any other tuner of its size. 100kHz-30MHz. BNC input/output. Connect to a long wire and you'll notice the

difference. ONLY £49.95 P&P £3.50

Comments from John Griffiths

Results were able to be looked at in terms of a cheap, low cost ATU and I can report that it is certainly good! At under C50, it must be the cheapest on the market and would suit an enthusiast looking at putting an ATU on a capable scanner.

POLICE STYLE HOLSTER "HHC-2" Matches all handhelds can be worn on the belt or attached to the quick release body holster.



EP-300 Deluxe over the ear earpiece. **6**£9.95 + P&P £1

MA-339 Mobile holder for handhelds



Air vent holder£9.99 P&P £2 **OS-200**

OS-300



OUR PRICE £19.95 P&P £2

£9.99 + P&P £2



THE O-TEK INTRUDER **MODEL OT-2000**

Superb quality wideband receiving antenna. Covers 100kHz-2GHz (all mode). ★ Size only 290 wide x 430 high x 45mm deep. * Can be mounted like a picture frame on a wall * Can be

lofit mounted * Mounted externally like an alarm box * 2 x SO239 sockets.

For HF:- this unit utilises 6 independent HF "inductively" shortened verticals and has a separate wire connection for using the internal MLB (Magnetic Balun). For VHF/UHF:- that's a semi-secret, although a clever mixture of fan dipole arrays and inductively fed elements help maximise its performance. It's the most compact all round aerial that works very well! Ideal indoor or out.

£99.95 + £6 P&P.

Comments from John Griffiths

In rounding up, the intruder performed better than I expected and with little fuss in mounting and connecting up. It appears rugged enough to live out of doors and will also fit nicely on the wall - perhaps an outside wall being the ideal though I have to admit having no problems with my inside one. I found it a pleasing addition to my set-up - with cable correctly mounted and run - it should look professional and very much a part of the kit in the shack. I would suggest that this is the antenna many of us have long been looking for and therefore have no hesitation at all in saying it is definitly the business.



GPS-12XL	(Includes Europe C.P.D.)	£209.95
GPS-II	New version	£245.00
Cigar power	lead	£20.00
Optional act	ive magmount antenna	£39.95

Short Wave Magazine, October 1998

The secret of our success lies in our massive buying power which has given us the best possible deals from the manufacturers. These we then pass on to you, the customer. Even though we have two shops we have always kept our overheads to the minimum enabling us to give our customers the lowest UK price. We pride ourselves on our first class advice, sales and service. If you are one of the hundreds of existing customers that already deal with us then you'll already know this. If you are not, then why not give us a call and find out for yourself.

RECOMMENDATION AND PRICE ARE TWO GOOD REASONS WHY YOU SHOULD BUY FROM US!



SO239

PL-259

Andrew Howlett G1HBE explains how he managed to overcome bad cross modulation on his scanner during h.f. use, by the construction of a small loop.

BROAD





aving tired of short wave listening after many years, I sold my Trio R-1000 to make way for new interests, leaving myself 'h.f.less' for the first time since

the 60s. What a mistake! No longer could I take a quick trip up and down the bands, and gone was one of the most useful pieces of test gear in my shack!

A few weeks ago I needed to check on the state of the higher bands above 14MHz, and the only receiver to hand was an Icom IC-R100 scanner, a fine v.h.f./u.h.f. set, but in common with most other small scanners, somewhat compromised on h.f.

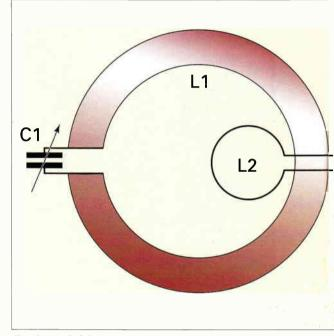
In fairness to Icom, it has to be said that it does actually receive recognisable broadcasts, and the overloading caused by the connection of a long wire antenna is not as severe as on some of the sets I've come across. However, results were badly spoilt by a constant background 'mush' of signals from bands above and below the one of interest, and it was important that this was eliminated in order for me to carry on doing my tests.

Tackling The Problem

There were two ways of tackling the problem. The first involved simply pressing a button - the one marked 'attenuator'. But although this stopped the noise, it also cut down the already weak signal to a very low level, so method two was considered. This works by adding externally a property that really ought to be built into the receiver in the first place it's called front-end 'selectivity', and it seems that most designers leave it out of modern day sets.

This second alternative has two choices: make a parallel tuned circuit with input and output coupling windings for use with the long wire, or construct a tuned loop similar to the type used on medium wave. It was this more interesting alternative that I chose.

As the frequencies of interest were 14MHz and above, I decided to go for the single turn loop, often referred to as the 'magnetic loop', actually just a shortened



dipole with it's 'far ends' brought together and tuned with a variable capacitor, signals being taken from it by means of a small coupling loop, see Fig. 1.

Looking around the shack for some easy way to quickly make this latest wonder, I spied a sheet of 3mm thick card, about 300 by 400mm. Then it was time for a trip to the kitchen, where a 290 by 290mm square of cooking foil was cut from the roll.

Back in the shack, I found a nice 150+150pF tuning capacitor which would mount neatly on the card. If you're having a go at this yourself, remember that none of the items are critical, and a bit of 'suck it and see' goes a long way.

Figure 2 shows the general idea. L1 is the main loop, made from cooking foil and stuck onto the card with glue. The coupling loop L2 is exactly the same but smaller, being made from the inner square of foil removed from L1. The foil is very hard to cut without it tearing, so use a sharp knife and light pressure, or you'll end up cursing and jumping up and down, like I did!

It's a good idea to drill all the holes and mount the variable capacitor before sticking the loops into place, otherwise the foils may be damaged. As it's difficult to solder to aluminium foil, all the connections should be made with 6BA solder tags and 6BA (or

12

L1

C BRONDCAS

ST9557

To receiver















M3) nuts and bolts, with washers on the foil side to prevent damage. Note that there is no direct connection between the two loops, the tuned winding being left floating.

I found that this arrangement gave the best results, but there's no harm in linking the earth side of L2 to the mid-point of L1 to see what happens.

In Use

Connect a suitable length of coaxial cable from the connection block to your receiver and find a strongish broadcast station around 15MHz. Peak the signal with C1, and note the directional characteristics of the loop.

ST9555

To receiver

Fig. 1: General idea of single turn loop and circuit diagram of this project.

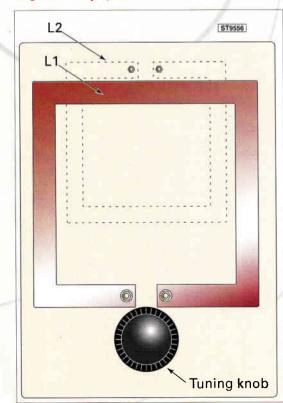


Fig. 2: Construction of loop. L1 is on the front, L2 on back. Remember to leave clearance above L1 for screws through L2 and connection block. Connections to L1 and L2 are made with nuts, bolts and solder tags.

C1

You should find that maximum response is 'broadside on' to the station (although with so many relays it can be hard to tell). This is because unlike a multi-turn loop, the single turn loop acts like a half-wave dipole, with nulls off the ends.

The exact frequency coverage of your loop will depend upon the tuning capacitor you have used for C1, but the prototype covered from 12 to over 30MHz. Because of the rather high C to L ratio at the lower frequencies, tuning is a little 'flat' around the bottom end of the band, but this soon sharpens up as the resonant frequency rises.

A small loop such as this cannot give great sensitivity, and of course that was not the idea. The main benefit is a marked reduction of background mush due to elimination of cross modulation from other bands.

All I've got to do now is find somewhere to put it!



World Radio History

REGULAR NEWS FERTURE BRORDCAST PROJECT SPECIAL COMPETITION DSL REVIEW BODHS SUBS PROMO

Eric Westman gives an account of the end of an era:

"Smiles Across The Miles..." at Radio Netherlands.




Il good things must come to an end, the old saying goes, and after 67 years of "Smiles Across the Miles" Radio Netherlands' "Happy Station" has closed.

Created and first presented by the ebullient and now legendary Eddie Startz on 19 November 1928, it continued until almost the present day with only a single break. This five year hiatus was during the Nazi occupation of the Netherlands during the Second World War.

Conducted predominantly in English, the programme went out every Sunday morning and was eagerly listened to by people all over the world. Easily received from Hilversum's 49 metre-band station, it enjoyed a large following in Britain.

Jovial Eddie Startz, soon dubbed Holland's Radio Ambassador Number One, with his catchphrase: "Keep in touch with the Dutch", continued to broadcast the programme weekly until he was 71 years old, since no-one of his stature could replace him. Early in the 1950's, the Dutch Government awarded him



an honour. Foremost among his weekly radio rituals that endeared him to his listeners, was the clinking of a teacup against a saucer to the background of the popular song *I Like A Nice Cuppa Tea...*, played by a famous British dance band.

This was no doubt a humorous tribute to the British habit of drinking a cup of tea at 11am - instant coffee had not then replaced tea as the mid-morning refresher in this country. From time to time Eddie would break into other

Eddie Startz with his famous "nice cuppa" in his world-wide "Happy Statlon" show. (photo courtesy of Radio Nederland). languages to address listeners in non-Englishspeaking areas. It was his proud boast that he "spoke half-a-dozen languages and half-spoke a dozen." Among his many innovations were Dutch lessons broadcast by the slowly spoken James Brotherhood, who sounded like Charles Laughton's Captain Bligh of the Bounty, and many radio games and contests.

Countless listeners from all over the world called in at Radio Netherlands' headquarters at Hilversum to visit their star. Among them, in 1953, was the writer, who received a warm welcome and a rattle of the famous teacup. With typical humour, Eddie posed for a photograph, sadly too dark to reproduce, in the stance of a classical Greek discus thrower and wielding a gramophone record in place of a discus.

He related that before the Nazis came to occupy the station, he buried his large collection of English records in the ground so they would not be of use to the enemy. His references to the Nazis displayed a most intimate knowledge of vernacular English. Unfortunately, his record of Jack Hilton's (or was it Jack Payne's?) band playing "Nice cuppa tea..." did not survive, so when he resumed broadcasting he asked any listener who could give him a replacement to contact him.

The only offer came from a man in Ireland, so Eddie flew to London, changed planes and flew on to Ireland where he collected his record and put it in his leather briefcase. Transferring to a Dutch plane in London, he laid his briefcase on his seat and then unthinkingly sat on it. End of record, but he must have got another one from somewhere since he continued to play the song to accompany his weekly teacup rattling. Despite his status he scorned the motorcar and travelled to and from work on an ancient bicycle.

When Eddie eventually retired around 1970, his place was taken by 31 year old Tom Meyer, who imprinted the show with his own identity and musical preference. Out went the "Nice cuppa tea...' and others of Startz' gimmicks such as 'Souza Marches' and the 'University of Light Learning', to be replaced by other novelties such as the 'Easter Egg Hunt', the 'Birthday Book' and some of the world's first telephone call-in shows. Tom ran the programme for over twenty years and then moved on. But the character of the Happy Station had altered completely, and Tom's high-pitched nasal tones never had the appeal of Eddie's genial chuckle.

In 1992, Pete Myers - no relation to Tom Meyer despite the similarity of name - took over the world's oldest radio show and, like his predecessor, threw out antiquated elements and replaced them with modern ideas. He concentrated on increasing audience participation with listeners giving, on the air, their opinions and comments. Pete produced more than 100 programmes during his incumbency of two years, and expanded into more short wave territory and even on to medium waves and satellite.

His successor, and the final host of the venerable programme, was Jonathon Groubert who had previously worked with him. Jonathan continued Pete's interactive approach and introduced on-location programmes and in

increased element of humour.

But, says Radio Netherlands, times and tastes had changed to the point where presenters were making a programme to fit a name and not to serve the majority of the audience. The programme had changed beyond all recognition, so it was regretfully decided to lay the Happy Station to rest. On Sunday 17 September 1995, amid tears and a great celebration, the Happy Station made it's final broadcast.

Well, not quite. In Latin America the Spanishlanguage version of the programme continues in the extremely popular La Estación de la Alegria hosted by the witty Jaime Baguena. He has successfully changed the format to adapt it to the fast-paced lifestyle of listeners in Central and South America and the Caribbean. So for Spanish speakers at least, the Happy Station SWM lives on.

Eddie posed for a photograph...in the stance of a classical Greek s thrower and discu





Short Wave Magazine, October 1998



ACCESSORIES

equipment is always in stock or on order with the manufacturer. You can include a selection of filters, a power supply or Tuner in the new finance deal.

WIDEST CHOICE

As the official U.K's largest dealer of Yaesu, Icom, Standard & Kenwood products, you'll find everything you could ever dream of under one roof. Our friendly (and non pushy) sales team will be delighted to show you around and supply you with as much coffee as you can drink.

SELLING

We're always short of good quality used gear and currently have £150,000 to spend on increasing our used stock. So if you're wanting to sell your current receiver (or accessory) for cash we would be pleased tio hear from you.



FIVE YEAR EXTENDED WARRANTY

ML&S was the first company to introduce a meaningful 5 Year cover plan for your equipment. Don't let high servicing costs put you off!

£25 DEPOSIT

Most of the products advertised by ML&S are available from a small £25 deposit and if you choose to pay more you can enjoy a reduced monthly payment.

DELIVERY TO YOUR DOOR

Our next day couriers are waiting to safely deliver your new purchase direct to your door, anywhere in the U.K. or most overseas locations.

FLEXIBLE FINANCE

Let our professional sales team tailor a finance package to suit your individual requirements. Our super new Budget Plan makes paying for your new purchase so much easier.

PART EXCHANGE

We desperately need your part exchange right now - top prices paid. Don't let it depreciate over another twelve months, we'll take your current transceiver now at an agreed CASH price and still have your new rig on finance if you wish!

CASH-IN

If the value of your part exchange is greater than the value (or deposit) of the new purchase, we'll give you back the difference! Turn the value of your old gear into cash for the start of the year.

DIAL-A-DEAL

Call any of our sales hot lines now - we're eagerly awaiting your call - everything sorted over the phone, model, trade-in, collection, delivery and finance! Even if you do not live locally you can still have the peace of mind feeling when dealing with ML&S!

OPENING TIMES

Open 6 days a week - 9:30-6.00



MARTIN LYNCH 8 140-142 NORTHFIE LONDON W13 9SB

ONE ONLY CALL TODAY FOR THE LANGEST SELECTION OF NEW & USED FO As new ICOM ICR-9000 Receiver

PCR-1000DSP

It seems difficult to imagine that this PC controlled

year. Tens of thousand's have been sold (literally)

receiver has only been on the market for less than a

world-wide and its little wonder. The specification reads

RRP £349 + £79.95 for the DSP UT-106.

Icom ICR-10E

500kHz-1300MHz, all mode.

366

a (a (a (a

- **a** a a

0000

0000

The ICR-10E is still selling well and after almost a year in the market

place it has proven to be a good, reliable and sturdy scanner to use.

All mode, all band and PC controllable. What are you waiting far?

ML&S Price £259

including FREE Air band scanner

guide and postage

like a £2000 receiver of years ago and now that we have REDUCED the price

AND are fitting the DSP module as a package deal it seems your credit card can wait no longer

plug in an aerial and go! Full 100kHz-1.3GHz.

Just connect to your Windows 95 PC via a serial port,

ML&S Price: £299.95 for both

0r £18.44 deposit & 11 x £28 p/m



com ICR-8500



The grandad of them all. Not because it's old but because this is the one scanner that all the rest look up too.

100kHz-2GHz, no gaps, all mode. Now with a FREE AX-400mkll scanner when ordered on our budget plan

RRP £1699 ML&S Price £1549 or £34.85 deposit & 57 x £40 p/m with a FREE AX-400mkII



Still running your 12 Volt equipment of cheapo branded power supplies? Do yourself justice (and your kit)! And introduce a proper, regulated R.F. immune FP-1030A to their lives.

* 13.8 Volts DC at up to 25 Amps continuous Duty

- * OverLoad Protection.
- * High RFI Immunity, including extensive internal filtering Multiple DC Outlets including Cigar
- Socket for Handies
- **Metres for Volts & Amps**
- Only 250Wx150Hx240Dmm
- (9.8'x5.9'x9.5')

RRP £229 ML&S Price £149.00

NEW! AOR AR-8200

The latest in AOR's range of benchmark scanners. The new AR-8200 has arrived! Tak from AOR U.K. wondered in to our London showroom the other day with what looked like yet another scanner. Were we in for a surprise! The first comment from all of us was how solid the unit felt and excellent the audio was. In fact the audio was amongst the best we have heard from a handlheld receiver.

Features include 530kHz-2040MHz coverage, Band Scope and 1000 'dynamic' memories, 40 programmable search banks, AM, Narrow AM, USB/LSB, WFM/NBFM. Tuning steps are from 50Hz and include the new 8.33kHz for AM Airband.

Better still, there is FREE FINANCE on this product

00

9101 000

ö 00

Only £39 deposit and 12 payments of £30 - ZERO APR



TEL: 0181 - 566 1120 FAX: 0181 - 566 1207

CUSTOMER CARE: 0181 - 566 0 566

Web site: MLandS.co.uk

e-mail: sales@

SONS LD AVENUE, EALING,



JRC NRD 545 DSP Receiver PLUS FREE AX-400mkII Handie Scanner!

If yau actually take a look around at the receiver market and compare with fifteen years ago I'm sure you will notice there isn't quite the choice of equipment available today. Never mind. With startling performers like the new NRD-545 who cares? A summary? John Wilson paid the ultimate tribute, saying

'The NRD-545 would be welkome in any listener's station. It is a sheer delight to use, well proportioned and with very pleasing styling and appearance."

Standard AX-700mkll

50MHz-905MHz, nbfm, wbfm and am with built in panoramic display.

The final few and offered at an unrepeatable price of only £349.95

MVT-7100

Been around so long its growing a beard! 530kHz-1650MHz, all mode. Only £229.95

MVT-9000

LandS.co.uk

When this first came over to the U.K. we thought EEK!! They've left the PC interface off!! Hasn't made a blind bit of difference though. You might nat be able to control this scanner from a PC (who bloomin' well cares) but it shows the others where to get off when it comes to performance. And build quality. And ease of use. And.. and! Just ask Graeme or Jez our TWO resident Scanner junkies!

Onlv £339 or £34.15 deposit and 12 x £28 p/m

AOR 5000 The AR-5000 is the alternative to the Icom ICR-8500. Similar in specification but presented in a smaller neater package. Covering 10kHz-2600MHz with all mode capability. Apparently won the

German best wide band receiver award. So there. Also available as an '+3' version with AFC, Sync AM and noise blanker

the Sales Desk today. APR: 19.9%. Paym Switch/Delta card. No additional charg

AR-5000 Only £1295 or £30.40 deposit and 53 x £35 p/m AR-5000+3 Only £1495 or £32.13 deposit and 54 x £40 p/m

ALL ITEMS ARE AVAILABLE ON THE ML&S BUDGET PLAN

Nuff said then 1

appreciate that £1595

is a lot of money but then the best never came cheap. This month we're offering a brand new NRD-545 on our budget plan and I will throw in a FREE MATCHING JRC BASE SPEAKER WITH FILTERS - WORTH £200.

RRP £1795 ML&S Price £1595 or £47.94 deposit & 59 x £40 p/m with a FREE MATCHING JRC BASE SPEAKER WITH FILTERS - WORTH £200

AOR AR-3000A

Been around since the early nineties, the AR-3000A has found its way into many thousands of hobby and commercial applications, 100kHz-2GHz, all mode and nice and compact.

£?? Call it's so low you'll order one!! (And we can offer it on Budget Plan payment)!

Yaesu FRG-100

Right back in stock after months of sell aut, the FRG-100 really is an ideal receiver for those who want to stort in short-wave listening but don't want to throw your money away on something cheap and nasty. (Believe me, there are plenty of cheap and nasty receivers advertised!).



£419.95 or £29.18 deposit and 18 x £25 p/m



THAT WORKS!!!

Martin Lynch & Sons WL "Budget Plan" The

A simple solution to spreading the cost of buying equipment without huge deposits and massive monthly payments. We can even

buy your part exchange for CASH and you can still walk out with a new NRD545 for under £50! (Actually £47.94)!

Take a closer look at the ML&S A.R. Budget Plan - many of you already have. Call the sales desk today for any product listed in this magazine. If its available and approved by my buyers the Sales team will quote you a monthly repayment package suited to you.

DON'T FORGET!!

You can pay off the loan much quicker if you like and even send a lump sum one month if you wish. Trade-in your old gear or add to the minimum deposit, reducing the amount of monthly repayments. You tell us what you can afford per month and we'll tell you the deposit you require.

Just call for an instant quotation!*

* Budget Plan requirements: Full time employement (or disabled/retired), over 18 and below 71, Current bank account (or building society). For instant finance please ensure you have UK driving licence and cheque guarantee/credit card or Electricity/Gas/BT bill with your current name and address. Finance subject to status. APR 19.9%.

FINANCE EXAMPLE

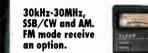
All examples do not include P&P.

Cash	10%	36	Total	APR
Price	Deposit	Months@	Credit	
£289.00	£29.00	£9,44	£368.84	19.9%

hange against any new (or use!!) product, provided its clean and in good working order. Call xed and offered with full manufacturers RTB warranty. All prices quoted for cash/cheque or are available on request. Finance is subject to status. EXOE.E10.0 & n all major items.



Martin Lynch can also offer finance terms up to 60 months. Deposits from a mini



Commercially S

JW weighs-up the competition to last month's contender in the modern classic stakes the Plessey PRS 2280.

ROUND TWO

o be presented with a classic receiver is quite an opportunity, but to be presented with two at the same time must be an enthusiast's dream, and I am first and foremost an enthusiast. Last month I wrote about the

Racal RA1792, knowing that waiting in the wings was a receiver from Plessey, the specification of which mirrored the Racal so closely that they must surely have been designed to the same commercial or military requirements. However, the two receivers demonstrate differences in design approach and the Editor and I thought that a comparison would make interesting reading, particularly since both receivers have appeared on the second-hand market in recent times.

Chunky Beast

The receiver in question is the Plessey PRS 2280, a chunky beast with rather better proportions than the RA1792, but a more garish appearance as you may see from the

use a small laptop computer keyboard in a hurry? Well these receivers are a joy by comparison.

The receiver is constructed from a series of individual modules mounted in an overall Eurorack frame, which ensures excellent screening between sections and presumably flexibility in servicing although you clearly need a special extension board to work on an individual module. It's a fairly heavy unit, and unlike the RA1792 which has rubber feet underneath, even though a rack mount unit, the PRS 2280 would need a dedicated table cabinet if you wanted to avoid serious gouging of the Chippendale. I noticed that the left hand side module which contains the power supply got very hot after several hours of use, which makes sense of the comment in the installation manual about the need for forced air cooling when several receivers are mounted in a rack. In single unit use, I don't think that the heat build up would be excessive.

Front panel layout on the PRS 2280 is fairly traditional, with the main tuning knob on the right hand side and the frequency selection keypad alongside it. The tuning is easy to use, very free, properly weighted and at a good height above the desktop if you are using the receiver as a stand alone unit. Within easy prodding distance of the tuning knob are two keys marked 'fast' and

'slow' which set the tuning rate to 20kHz

per revolution or 1kHz per revolution. The minimum tuning increment is 10Hz which is slow enough for the individual steps to be almost inaudible, but I did notice a curious wobble of the synthesiser when crossing each 100Hz step during very slow tuning, as though there was a long time constant somewhere in the system which caused a frequency overshoot with about a one second recovery time. Rotating the tuning knob quickly generated a "Whee.ee.ee.ee.ee" noise in the system but at a frequency and it

audio, but at a fairly low level, and it stopped when the knob stopped turning so didn't affect the received

signal. To illustrate the easy spinning nature of the tuning knob, a good twist of the wrist will change the operating frequency by more than 150kHz in fast tune mode and 25kHz in slow tune before the knob stops, so it really feels like a classic h.f. receiver.

Easy To Remember

Selecting frequency by keypad is in kHz only, and this is easy to remember for any h.f. user. Having entered the number of kHz you need, you can simply press the 'enter' key and go direct to the



What ever the size of your digits, you'll find this front panel a dream. photographs. Although the front panel controls have a rather 'scattered' layout, they are all clearly labelled and easy to find if you are in a hurry. Unlike Racal who gave dual functions to the numeric keypad, the Plessey designers chose to have a key for every function, which accounts for the busy looking panel. All controls are large enough to handle comfortably if you are an average human being, and you don't need a weekly manicure to keep fingernails in trim so as to avoid hitting keys adjacent to the one you wanted - have you tried to frequency chosen, or press the decimal point and

continue to enter 100Hz and 10Hz steps. The last digit on the eight digit frequency display stays at zero all the time, because that would normally be the 1Hz readout, and the PRS 2280 resolution is of course 10Hz. Frequency accuracy is, as one might expect, extremely good, and certainly far better than any hobby user could wish for. These receivers are meant to be capable of sitting on a frequency for weeks on end without ever missing a single scrap of information.

As in the RA1792, there are 100 memory channels, each storing frequency, mode, bandwidth and a.g.c. settings. The storing and retrieving of information is somewhat clumsier than more modern receivers, and care has to be taken to avoid getting confused between pressing the 'clear' button after recalling a frequency, which returns the receiver to the last frequency prior to recalling, and 'enter' which transfers the receiver to the recalled frequency and allows you to tune away from it. Unlike the RA1792, you cannot use the main tuning knob to step through and review the memory contents, which means that you have to remember what was in each memory, step through by using the keypad 100 times or have a written check list. One simple feature which was better in the PRS 2280 was that on switch-on it came up on the frequency and mode you last used, whereas the RA1792 always reverted to zero frequency and in channel mode. Funny how designers think differently on these points.

Mode selection is by individually labelled keys, with c.w., a.m., u.s.b., l.s.b. and i.s.b. being provided. There is no provision for f.m. reception, but for h.f. listeners the only f.m. signals likely to be heard are the CB channels and you don't need a PRS 2280 to hear those so it's no great drawback. Filter selection is normally linked to mode, but can be changed at will through the provision of individual filter bandwidth selection keys. In the receiver I tested there were four filter bandwidths in addition to the matched u.s.b. and I.s.b. filters, but a.m. rather lost out as there was no intermediate bandwidth between 8 and 1.2kHz, so it was a case of listening to two channels at once on short wave, or trying to make sense out of an audio bandwidth of ±600Hz. The use of i.s.b. for a.m. reception was infinitely more pleasant, and that is how I did most of the general a.m. listening checks. On a good clear medium wave frequency, the 8kHz bandwidth was marvellous for audio, and all the filters had impeccable flat tops and comfortably steep sides. Better than the DSP receivers I have tried out? Again I have to say "yes" for my ears.

General Architecture

A glance at the circuit of the i.f. section reveals that provision has been made for fitting up to eight i.f. filters, although with only six filter select keys on the front panel it is not obvious how one would select one from eight. However, the bank of eight does not contain the u.s.b., l.s.b., and 100Hz filters because these are provided separately in another module which caters for s.s.b. and i.s.b. reception, and this is where the PRS 2280 began to show its mettle, because receiving a.m. using the i.s.b. function was outstandingly good. Let's first of all take a look at the general architecture of the receiver.

The PRS 2280 is double conversion, with a first i.f. of 65MHz. converted down to a second i.f. of 1.4MHz. Directly after the second conversion is the bank of up to eight crystal filters, selected by relays rather than diodes which can cause intermodulation problems - I like these small but important details in a receiver design. From the output of the filter bank, the signals are fed to the main i.f. amplifier, after which is the module containing the upper and lower sideband filters, a 100Hz wide filter for narrow c.w. and/or carrier recovery in i.s.b. mode, and another a.m. band pass (not crystal) filter having a 12kHz bandwidth. The presence of this 12kHz filter at the end of the i.f. chain means that any broadband noise generated in the mixers and i.f. is limited by the final filter, and in the whole receiver there are

three filters in circuit for a.m. reception; the 65MHz roofing filter which is 13kHz wide, the first i.f. filter which is normally 8kHz but can be changed by selection from the front panel, and the final 12kHz filter as just mentioned. This all helps to make the a.m. performance very quiet, and is probably why the PRS 2280 sounds so good in this mode. Bearing in mind my comments on homodyne type detectors, it was

interesting to see that Plessey chose to use a full wave diode detector for a.m., and whilst I may be imagining it, the a.m. quality did seem much better than the homodyne - probably wishful thinking on my part.

The a.g.c. system is also fed via the i.f. tail filters, with the bandwidth chosen to suit the mode, and in i.s.b. with a comparator used to take a.g.c. from whichever sideband is strongest. Selectable a.g.c. times are provided by a complex system which results in an attack time of 5ms and selectable decay times of 200ms (short), 2s (medium) and 10s (long). However, unlike the RA1792, the PRS 2280 a.g.c. decays steadily over the selected period rather than being a true 'hang' system in which the a.g.c. stays close to its peak level for the whole of the selected hang time, decaying rapidly at the end. There are pros and cons for each system and to some extent the choice of decay characteristics depends on the reception mode, the 'hang' system being particularly good for s.s.b. It goes almost without saying that the PRS 2280 a.g.c. works exceptionally well under all conditions.

Continued on page 46...

"The Plessey designers chose to have a key for every function, which accounts for the busy looking panel."



The modular construction, adopted by Plessey to provide a flexible configuration for remote controlling banks of 'slave' surveillance receivers from a master unit. "....so I connected my wife's electric sheep fence (with the generator switched off) via my favourite Martin Lynch balun..."

The rear panel, showing the vital


interconnections. With the PRS2282, you get access to a.g.c. input and output lines, i.s.b. audio, for remoting, i.f. output, internal l.o. at both conversion stages, internal frequency reference and data for remote control. It is also possible to use a very high precision external frequency standard for even greater receiver accuracy. In addition to the selectable a.g.c. speeds, there is provision for switching it off, and this brings in the manual r.f. gain control which is a 'pedestal' type but only operates in the a.g.c. off condition. Strange decision not to have the r.f. gain operational when the a.g.c. is on, but there we are.

I mentioned i.s.b. (independent sideband) reception in my article on the RA1792 and again further up the page, but it is this feature of the PRS 2280 which made it the perfect short wave a.m. receiver for the keen listener. The commercial use of i.s.b. has been to enable a single carrier to have different audio channels on upper and lower sidebands, thus conserving spectrum occupancy and equipment costs. The carrier on these services is usually partially suppressed to a level of -16 or -26dB relative to peak sideband level, so the signals are in fact s.s.b. The carrier "goes along for the ride" but at the receiving end is regenerated and used as the demodulation carrier to recover the two sideband signals. By regenerating the original carrier in correct phase, the demodulated audio is a perfect replica of the original signal and most folk never realise that their everyday telephone conversations have at some part of the journey been carried on an s.s.b. system, so good is the recovery.

The bogey of h.f. and m.f. circuits is selective fading, in which the carrier and sideband components of a signal fade at different rates and by different amounts. Listen to 1215kHz at dusk onwards if you want to hear it at its worst. In an i.s.b. circuit (I use the term circuit in its telephonic or telegraphic sense), each sideband can be treated separately and have its own a.g.c. system, but the clever thing is that the same treatment can be applied to the carrier. In older i.s.b. receivers such as the Marconi HR 82, the i.f. signal was split into u.s.b., I.s.b. and carried by three huge high performance crystal filters, the carrier filter being (as far as I can remember) 100Hz wide. u.s.b., l.s.b. and carrier were then passed through three identical i.f. amplifiers each having its own a.g.c. system and were then recombined at the detector end by which time all signal components were at a constant level and not affected by selective fading. Now guess what the 100Hz filter in the Plessey PRS 2280 is used for, apart from providing a narrow c.w. filter?

Synchronicity

In normal s.s.b. reception, the incoming 1.4MHz upper or lower sideband is demodulated using a carrier generated by a stable 1.4MHz oscillator in



the receiver. However, in i.s.b. mode, the incoming sidebands are accompanied by a low level pilot carrier as I described previously, and this is separated from the i.s.b. signal by the 100Hz filter and can be used to phase lock the receiver's internal 1.4MHz demodulation carrier oscillator to provide perfect demodulation with the independent sidebands. However, the delight of this is that you can use exactly the same technique to resolve an a.m. signal, even though the upper and lower sidebands carry the same information, because by doing this you effectively get rid of selective fading effects, and you can also choose whichever sideband is suffering the least interference. In operation with the PRS 2280 you can key in the frequency of the station you wish to receive, switch the mode to i.s.b., watch a meter display which shows you the beat between the incoming carrier frequency and the 1.4MHz demodulation carrier - usually less than 1Hz, and then push the button marked 'Recon' (Reconstituted carrier) and the beat indicator locks solidly to a standstill and you have glorious selectable sideband a.m. There is sufficient lock range in the system to allow a slight amount of mistuning, but this is limited to about 100Hz before the carrier loses lock. Of course with receivers as accurate in frequency setting as these, you would normally be within a few hertz in any case.

It's true that I have just described what is now known as Synchronous a.m., or a.m.s., and it's also true that the AR7030 uses a demod carrier phase locked to the incoming signal, and with a wider lock range than the PRS 2280, but the way that the PRS 2280 does the job, coupled with those beautifully matched asymmetric u.s.b. and l.s.b. filters is simply so effortlessly satisfying that I did most of my a.m. listening in the i.s.b. mode whilst I had the pleasure of using this receiver, and I can't imagine anything better for the keen short wave or medium wave broadcast listener. On s.s.b. utilities or amateur frequencies the PRS 2280 performs just as well, but since on these signals the carrier component has been totally suppressed you cannot use the 'Recon' facility. Again the matched asymmetric u.s.b. and l.s.b. filters make the audio quality better than one normally hears, and signal rejection outside the filter pass bands is excellent and totally devoid of the spurious ripples generated by some DSP systems.

The c.w. filters were very good, with selection from 1.2kHz, 300Hz and the razor sharp 100Hz, but the little 'wobble' on the synthesiser at each 100Hz frequency jump was a bit disconcerting and made it difficult to accurately get the incoming signal in the

> centre of the filter passband, particularly in the narrower bandwidths. The receiver has a fully tunable b.f.o. when in c.w. mode, and this has a wide tuning range, albeit in digitally generated 10Hz steps which can clearly be heard when tuning across a steady signal. I think I have had better c.w. receivers in my hands, but that's all rather academic now that c.w. has been semi-officially declared dead, more's the pity.

How Low Can You Go?

Unlike the RA1792, the PRS 2280 tuning range is specified down to 10kHz so I connected my wife's electric sheep fence (with the generator switched off) via my favourite Martin Lynch balun and had a listen down among the dead men. I wish I knew what some of these I.f. signals meant because there are some truly fascinating noises down there. I didn't hear anything on the 73kHz amateur band which was no surprise, but the whistles and groans (sounds like an RSGB annual general meeting) were there in some profusion and the receiver, as it should, worked perfectly.

Testing Time

The measured r.f. performance showed differences with the RA1792, but the PRS 2280 is up there amongst the leaders as one might expect. Sensitivity was virtually the same, as can be seen from examining Table 1.

The third order intercept point at 20kHz signal spacing, and normalised to a receiver sensitivity of -117dBm as is my usual way of specifying in these reviews was +30dBm, with the second order


intercept point using 6.500 and 7.000MHz signals, resolving the intermodulation product at 13MHz was +64dBm, not as good as the RA1792. However, the reciprocal mixing performance was quite a bit better then the Racal receiver as can be seen in Table 2.

And there we have it, although there are many things I could describe about the PRS 2280 in great detail, having had the service manual by me during the review. Which receiver would I choose if I had the opportunity? That's a very hard question to answer, because each receiver had its delights and drawbacks and I suppose that the choice depends

Table 1:	-		£
Frequency	Mode	Bandwidth	Sensitivity
(MHz)		(Hz)	(dBm)
i 14.200 i 👘	u.s.b.	2400	^-121 🐁
14.200 -	a.m.	8000	-112
14.200	- c.w.	300	-126 🦯 🕂
14.200	c.w. 1	. 100 -	-136
6.500	- 🧠 I.s.b.	2400	🔩 -12 1
6.500	a.m.	8000	-112
0.900	a.m.	8000	<u> </u>

more on the particular facets of the listening hobby one wishes to pursue, rather than choosing on straight performance. For medium and short wave broadcast monitoring the Plessey has the edge for me because of the way the i.s.b. system handled a.m. signals and made them so easy to read under difficult reception conditions. For monitoring a number of h.f. utilities channels the Racal memory system was easier to use than the Plessey. Looking at

Table 2:			
Spacing (kHz)	RM Ratio (dB)	RM Ratio (dBc/Hz)	
5 5	80	114	
• 10 g	91	125	
20	100	134	
50	111	145	
100 🔹 👘 –	114	148	



the method of construction of the two receivers contrasts the open boards of the Racal against the bomb proof individual screened bricks which make up the Plessey, and I personally would prefer the Plessey. If life were perfect, I would like both these receivers mounted together in the same rack, but I'll just have to dream.

The r.f. inter-module connection, courtesy of s.m.b. connectors. The red l.e.d.s indicate a 'no fault' condition for each module.

Relax Don't Rush

It's been a most interesting exercise reviewing these two superb receivers, and it does once again highlight the fact that you don't necessarily have to

> go rushing out to buy the latest whizzo receiver in order to get satisfaction. The classics are there if you look hard enough and when you have had your fill of ultra smart processor driven black boxes I recommend that you settle down with a real receiver and relax.

And So To Other Things

Interesting to see on the pages of Electronics World (Wireless World to we older folk) that there is now a WiNRADiO receiver which is separate from the driving

computer and is controlled via an RS-232 link rather like the Icom PCR1000. I look forward to having the opportunity of reviewing it for SWM. I also note the end of an era in the announcement that SMC have bought the Lowe receiver production facility and it has all moved to Southampton. It doesn't seem that long ago that I asked John Thorpe "John, do you think we can make an h.f. receiver with performance like the HF-225 but at a target price of

£300?". That of course was the birth of the HF-150 and I'm sorry that Lowe have dropped out of the receiver market after all the work John and I put in to build that part of the company, but that was some time ago and I don't know what market conditions are like today so can't comment further. Now if only John would put the AR7030 into a Racal or Plessey cabinet so that I could have access to all the controls at once I could die a happy man. Happy Listening SWM



Crammed full of essential information for any radio enthusiast can you really afford to be without it?

Don't Miss Out - Subscribe to SWM Today!

Whether you are brand new to the hobby of radio monitoring or a seasoned DXer, there is something in *Short Wave Magazine* for **you** every month!

Taking out a subscription to your favourite magazine not only saves you money but ensures that you don't miss a single issue and you also get the extra benefits of:

- Seeing your copy before it gets to the Newsagent.
- Ensuring that you're up-to-date with the latest news and reviews.
- Checking out the 'Trading Post' bargains first.
- Having SWM delivered direct to your front door every month.
- Protecting yourself against cover price rises during the period of your subscription.

All you have to do is fill in the Order Form on page **83** of this issue or call the Credit Card & Order Hotline on (**01202**) **659930** and quite **Subs 10**.

Subscription Rates (1 Year)

UK	£30
Europe Airmail	£35
Rest Of World Airsaver	£38
Rest Of World Airmail	£45

You can now order on-line. See **www.pwpublishing.ltd.uk/books/** for more information

TELEPHONE ORDERS TAKEN ON (01202) 659930 between the hours of 9.00am - 5.00pm. Outside these hours your order will be recorded on an answerphone

FAX ORDERS TAKEN ON (01202) 659950 Or please fill in the details ticking the relevant boxes, a photocopy will be acceptable to save you cutting your treasured copy! To: PW Publishing Ltd., FREEPOST, Arrowsmith Court, Station Approach, Broadstone, Dorset BH18 8PW.

TO TAKE ADVANTAGE OF THIS OFFER, FILL IN THE ORDER FORM OR CALL THE CREDIT CARD HOTLINE ON **1012021 659930** QUOTING **SUB**S **10**,

PAYMENT DETAILS
Name
Address
Postcode
Telephone No.
Please start my subscription with theissue.
I enclose cheque/PO (Payable to PW Publishing Ltd.)
Or Charge to my MasterCard/Visa/Switch/AMEX Card the amount of ${f f}$
Valid fromto
SignatureTel:
ISSUE NO: Drders are normally despatched by return of post but please allow 28 days for delivery. Prices correct at time of going to press. Please note: all payments must be made in Sterling. Cash not accepted.
TELEPHONE ORDERS TAKEN ON (01202) 659930 FAX ORDERS TAKEN ON (01202) 659950

World Radio History



1686 Bristol Road South Rednal Birmingham B45 9TZ



Commtel 214



C/W NiCad Pack & PSU £129.99 + £5 p&p Commtel 214 spec' 100 channel scannner Jetscan at 100 channels per second 10 priority channels Search speed up to 300 steps per second Band search Data skip Memory back-up Includes rechargeable batteries and charger Frequency coverage: 66-88 Mhz 108-174Mhz 406-512Mhz 806-956Mhz



Yupiteru MVT-7100 – All mode switchable handheld HF/VHF/UHF scanning receiver. Covers 0.5-1650MHz. Features 1000 memories, over 500 pass memories, 10 limit search banks, 12 step sizes. Comes complete with earpiece, belt clip, wrist strap, rechargeable batteries, PSU, in-car adaptor and telescopic antenna.

RING FOR THIS MONTH'S SPECIAL OFFER



Super Syncro 1300 – 1100mAH Nickel Metal Hydride (NiMH) AA size rechargeable cells. No memory effect. Twice the capacity of NiCds. £3.00 inc P&P.

Skyscan DX-V1300 base disconne – Most disconnes only have horizontal elements and this is the reason that they are not ideal for use with a scanner. Most of the transmissions that you are likely to receive on your scanner are transmitted from vertically mounted antennas. The DX-V1300 has both vertical and horizontal elements for maximum reception. Constructed from best quality stainless steel and aluminium and comes complete with mounting pole. **£49.95** + £3 P&P.

Wideband mini-mag

antenna – Wideband (25-1300MHz) receive antenna featuring super strong miniature magnet and coax cable terminated in BNC connector. **£29.95** + £3 P&P.



AOR AR8200 RING FOR SPECIAL OFFER Full spec sheet available.

0121-460 1581

Fax: 0121-457 9009

Radio shack DX-394

Telephone: 0121-457 7788

communications receiver – 150kHz to 30MHz base station AM, CW, USB, LSB communications receiver. Features include clock and timer, signal meter, 100+ memories, RF gain control and direct frequency entry. A steal at **£149.95** + £7 P&P.



Yupiteru MVT-3300 – Latest Yupiteru scanner AM/FM switchable. Limited stock at £149.95 + £5 P&P.



Skyscan Desktop Antenna Model Desk 1300 disconne – Built and designed for use with scanners. Coverage: 25 to 1300MHz. Total height 36"

and 18" wide at widest point. Comes complete with 4m of RG58 coax cable and BNC connector. High performance antenna, ideal indoor or as a car antenna when vehicle is stationary. **£49.00** + £3 P&P.



Airband mini-mag antenna – Civil (108-137MHz) and military (225-400MHz) dual band receive antenna featuring super strong miniature magnet and coax cable terminated in BNC connector. **£24.95** + £3 P&P



NEW 6th edition UK Scanning Directory

> **£18.50** + £1.50 P&P

WE ALSO HOLD A LARGE RANGE OF SECOND USERS SHORTWAVE AND SCANNING RECEIVERS. PLEASE CALL WITH YOUR REQUIREMENTS

Short Wave Magazine, October 1998



248/250 TOTTENHAM COURT ROAD, LONDON, W1P 9AD • Tel: 0171-637 0353/0590 • Fax: 0171-637 2690



All products covered by a total manufacturers guarantee

NEW FROM SONY

ICF-SW1000T RRP £449 ASK price £360.00 As reviewed in Short Wave Magazine April '96 issue ICF-SW77150-29995kHz, usb/lsb cw, 160 memories & labelling facility, 5 event timer, world timer ASK price £350.00 RRP £429.95. ICF-SW55 RRP £299.95. ASK price £250.00 ICF-SW100E RRP £219.95 ... ASK price £149.95 ICF-SW100S KIT inc active antenna RRP £299.95. . ASK price £235.95 ICF-SW7600G RRP £199.95. . ASK price £120.00 ICF-SW30 RRP £79.95..... ASK price £69.95 ICF-SW10 RRP £49.95..... ASK price £39.95 ICF-SW12 RRP £65.00 ASK price £55.00 ICF-SW40 RRP £119.95..... ASK price £84,95 AN1 Active SW antenna *RRP £74.95* ASK price **£59.95** AN-71 Wire antenna £4.99 AN-100 Active antenna for ICF-SW100 or ICF-SW7600G £49.95 AN-102 Compact active antenna £59.95

AR7030 Voted best table top HF rcvr

available at the best price

£799.00.

AR-5000 High performance wide band base rcvr 10kHz-

AR5000 +3 As above but with noise blanker, syncr AM & AFC

AR3000 all mode base rcvr 100kHz-2056MHz no gaps RS232

AR3000 plus As above but with narrow AM & SAT filter,

AR8000 Still the best h/h rcvr available. All mode

SA7000 Ultra wide passive ant 30kHz- 2600MHz

SA08000 Link between AR8000 & Opto Scout. No

CU8232 Computer control/clone interface for AR8000...

PC Manager WIN As above Windows based for AR2700 &

PC Manager PC based DOS management software

Opto Scout Freq counter 400 mem 10MHz- 2GHz

Xplorer Freq ctr recorder, decoder, deviation mtr, GPS

AR8000 + Scout Package AR8000 + Scout + SAC8000

AOR 30kHz-30MHz £499:00

tape relay SDU ready £899.00...

500kHz-1900MHz £349.00

2600MHz £1495.00 ...

port fitted £799.00....

£1749.00

£130-0

mod req

AR8000

£775.00

for AB8000

interface £899.95

ROBERTS

RC-828 RRP £219.95.....£180.00 R-827 RRP £179.95.....£135.00 R-861 RRP £199.95..... £165.00 R-809 RRP £119.95 £89.95 R-617 RRP £129.95.....£115.00 R-876 RRP £129.95..... £120.00

ASK price



HF-150	£369.95
KEY PAD	£39.95
PR-150	£205.00
IF-150 interface	£39.95
HF-250	£700.00

GARMIN GPS SYSTEM

GPS 35 PC 12 channel engine & antenna with serial port connection & cigarette lighter adaptor, so that it can be connected to a lap top PC or Psion directly (null modify lead/adaptor required for Psion). £209.95

GPS 12 Hand-held portable systems includes: 12 parallel channel receiver, built-in antenna, lanyard. No external antenna ontion £115.00

GPS 12XL Europe Hand-held portable system includes: Europe City Point Database, 12 parallel channel receiver, built-in antenna carrying case & lanyard...... ...£205.00

GPS II Plus Europe Hand-held portable system includes: Europe City Point Database, 12 parallel channel receiver, portable antenna, velcro & lanyard.£205.00 £205.00 GPS 48 Europe Hand-held portable system includes: Europe Marine Database, 12 parallel channel receiver, a built-in point database including major cities, buoys and lights, portable ntenna, carrying case & lanyard..... £240,00

GPS 3 Hand-held mapping portable system includes: 12 parallel channel receiver, a built-in international basemap including major cities, roads, lakes and rivers, portable antenna, velcro mount &

Frequency Guides and Books

UK Scanning Directory 5th edition	£12.00
UK Scanning Directory 6th edition	
Scanners 3	£9.95
UHF/VHF Frequency Guide	
Passport to World Band Radio 1998	£14.95
World Radio TV Hand Book 1998	
Global Radio Guide	
The Worldwide Aeronautical HF Radio Handbo	
International Airband Radio Hand Book	
How to Interpret Facsimile Weather Maps & CI	
The Worldwide Aeronautical Communication	
Frequency Directory	£19.95
Weather Reports from Radio Sources	
Simple GPS Navigation (Land, sea & air)	
Air Band Radio Hand Book 6th Edition	
Klingenfuss the super freq list CD ROM	
Shortwave International Freq Handbook	
Ferrells Confidential Frequency List 10th ed	
Radio Listeners Guide	
Scanner Busters 2	

MAIL ORDERS WELCOME ON THE ABOVE PHONE NUMBERS. FAST-EFFICIENT-**CONVENIENT TO YOUR DOOR STEP!!**

GPS ACCESSORIES

Swivel mounting bracket for GPS 48	£20.00
Swivel mounting bracket for GPS 2/3	£20.00
Bicycle mount kit for GPS 2/3	£13.00
Bicycle mount kit for GPS 12/12XL/48/45	£15.00
PC cable	£26.00
PC cable with cigar lighter adaptor for GPS 2/3/48/12XL	£30.00
PC cable with cigar lighter adaptor for GPS 12	£30.00
PC software & cable kit	£69.95
Personal navigator prof. CD ROM for use with PC & GPS	£19.95
Car cigar lighter adaptor for GPS 2/3/48	
Car cigar lighter adaptor for GPS 12/12XL	£25.00

GPS ANTENNAS

di o Anticinido	
GA26 Low profile antenna for GPS 2/3/48	£64.95
GA27 Low profile antenna for GPS 12XL	£64.95
MCX to BNC adaptor for GPS 12XL	£15.00
Watson GPS 150 low profile antenna for GPS 2/3/48	£39.95
Case for GPS 2/3/48/12/12XL	£10.00

ICOM

SCANNERS f675.00 AR3030 Another high quality HF rovr by

YUPITERU

.£440.00

£49.00

£319.95

£699.95

£615.00

12-			
£1175.00	VT-12511	Civil air band £179.95	£159.95
1 & AFC	VT-225	Civil and military air band £239.95	£209.95
£1375.00	VT-150	Marine band £179.95	£159.95
RS232	MVT-3300	New budget priced rcvr £229.95	£169.95
£615.00	MVT-7000	200kHz-1300MHz h/h rcvr WFM, NF	M, AM
er, £670.00		200ch £249.95	£215.95
	MVT-7100EX	100kHz-1650MHz h/h rcvr all mode	
£260.00		1000ch £269.95	£195.00
LEGOIGO	MVT-7200EX	As above with narrow AM £369.95	£299.95
£115.00	MVT-9000	500kHz-2039MHz h/h rcvr, all mode,	
		1000ch £489:95	£330.00
£24.95	MVT-8000	Base/mobile rcvr, 200kHz-1300MHz	, 200ch
£79.95		£329.95	£295.00
£49.00		OF THE ABOVE ARE CE APPROVED AND OF LEGAL UK STOCK	
£49.00	UNIDEN		

UBC-65XLT 65-512MHz, 10ch mem with gaps £99.95£55.00 UBC-80XLT PMR/marine/VHF & UHF ham £129.95 £99.95 UBC-220XLT As above also with air band £229.95...£135.00 UBC-3000XLT 25-1300MHz + gaps 400ch £299.95 £199.95 UBC-9000XLT Base rcvr 25-550 & 760-1300MHz 500ch £299.95 .. £250.00

IC-R10 500KHZ-1300MHZ all mode rece	eiver
£379.95	£260.00
ICPCR-1000	£PHONE
IC-R8500 pro base rcvr £1695.00	£1450.00
REALISTIC	
DX-394 HF receiver £349.95	£149.95
PRO-26 Wide band receiver £299.95	£199.95
PRO-2042 Wide band receiver home b	ase
£429.95	£309.95
WELZ	
WS-2000 As above with 800ch mem	
£299.95	
CNB-401 Nicad pack	£11.95
CSA-401 AC charger	£35.00

CSA-401 AC charger	£35.00
WSC-1000 Soft case	
AX-400	£199.95
YAESU	

FRG-100 As reviewed in SWM Nov 97. Still the finest SW rcvr in its class £489.95£43 £435.00 FRG-9600 Wide band base rcvr 60-905MHz £459.95 £519.95

AR7030 3rd anniversary new limited edition £999. £879.00 PLEASE MAKE ALL CHEQUES PAYABLE TO: ASK ELECTRONICS AT 248-250 TOTTENHAM COURT ROAD, LONDON W1P 9AD For the best prices give us a call on: 0171-637 0353

All products are subject to a posting & packaging charge

Part 2: Winding and Mounting Toroids.... **How To Use Ferrite and Powdered Iron Cores**

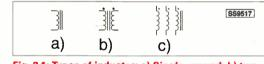
In August's issue, Joe Carr looked at the toroidal, bazooka and related forms of inductor and transformer core. This month Joe concentrates on the very popular toroidal form of inductor and transformer core, including both winding and mounting.

Inductors & Transformers

Figure 1 shows several different forms of inductor and transformers made with toroidal and other forms of core. The coil in Fig. 2.1a is a singlewound inductor. It is used as tuning inductors, lump

inductance and r.f. chokes. These coils are characterised by a single winding of wire on the core

A two-coil version is shown in Fig. 2.1b. This form of winding is used for transformers. The dots at the top of the winding are used to indicate the same-phase ends of the coils. These dots are important when cross-connecting windings for transformers. Although the turns ratio is shown



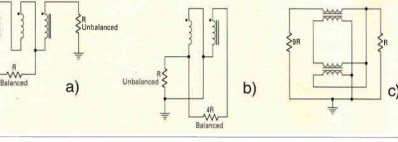


apparently 1:1, that is not universally the case. One winding could easily have a different number of turns than the other winding, depending on the application. For example, if the transformer is used as the r.f. input tuning coil of a receiver, the primary may have only 1 to 5 turns, while the secondary will have as many turns as are necessary to achieve the resonating inductance.

The three-coil winding is shown in Fig. 2.1c. This sort of winding is used on multiple secondary transformers, BALUN (BALanced-UNbalanced) transformers, and phase reversing (or push-pull) transformers.

Broadband RF Transformers. Perhaps the widest use for toroidal transformers is as a BALUN (or related) form of transformer. A true BALUN transformer provides the current paths to convert an unbalanced source (such as coaxial cable) to a balanced load (such as a dipole antenna), or vice versa. Some broadband transformers provide impedance transformation as well as load transformation. It is customary to install a 1:1 BALUN transformer at the feedpoint of a dipole or other balanced antenna in order to clean up the pattern. Otherwise, currents flowing in the screen of the coaxial cable are made part of the antenna and radiate (distorting the radiation pattern).

Figure 2 shows the basic forms of broadband



16R S

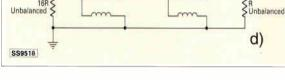


Fig. 2.2: Transformers: a) 1:1 BALUN, b) 4:1 BALUN, c) 9:1 UN-UN, and d) 16:1 UN-UN.

transformers. In each case 'R' is not a physical resistor, but rather represents the load or source impedances. The version in Fig. 2.2a is a 1:1 BALUN transformer. It provides load transformation but not impedance transformation. It uses a three-coil winding. A 4:1 BALUN transformer is shown in Fig. 2.2b. This twowinding BALUN provides a 4:1 reduction or increase in impedance, depending upon which direction it is connection.

The transformers in Figs. 2.2c and 2.2d are not BALUNs because they have both load and source unbalanced. These transformers are sometimes called by the ridiculous but descriptive term 'UN-UN'. The

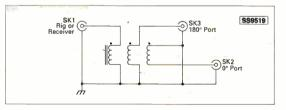
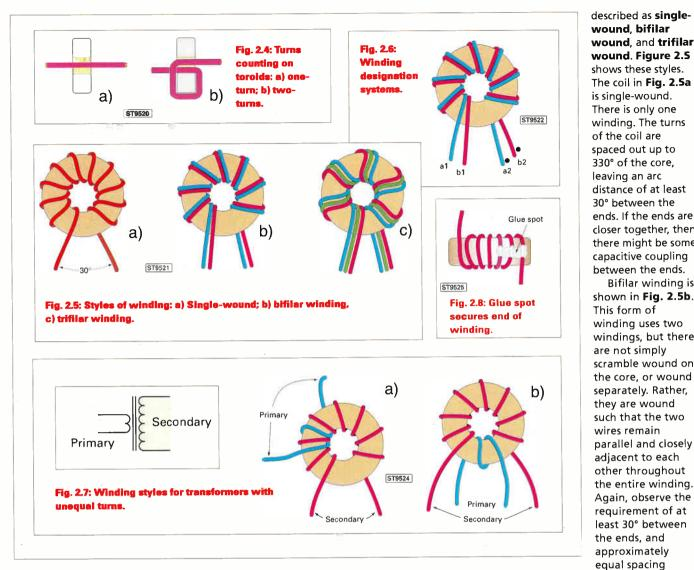


Fig. 2.3: Biphase transformer produces outputs 180° apart.

version in Fig. 2.2c uses a pair of two-winding transformers connected so as to provide a 9:1 impedance transformation ratio. The version in Fig. 2.2a is similarly constructed, but is connected to provide a 16:1 transformation. Both of these transformers can be used in solid-state amplifiers where the input impedance is low compared to the 50Ω system impedance. They can also be used on antennas such as verticals that can have a low



feedpoint impedance (2 to 37Ω in the case of the vertical) that must be matched to 50Ω .

The transformer in Fig. 2.3 is designed to provide two outputs that are 180° apart. The transformer is wound with three identical coils, with one designated as the primary and the others as the two secondaries. These transformer are used in instrumentation purposes, and for driving vertical radiators. In the latter application, the directivity can be reversed by switching from parallel feed (no transformer) and phase-reversed feed with the transformer.

Winding Toroid Cores

Counting Turns. Winding toroid cores seems to be a mystery to some. The number of turns is easily calculated, but the definition of 'turn' in the practical case seems at odds. The correct designation of 'turn' is a pass through the toroid core. Consider Fig. 2.4. The winding shown in Fig. 2.4a represents a one-turn winding, while that in Fig. 2.4b is a two-turn winding. Oddly, many people would see the coil in Fig. 2.4b and assume that a 'turn' is one complete round about the core. Unfortunately, that's wrong. In some coils, where the A, value of the core is high, there is a high ratio of change of inductance per change in turns. If your toroids are consistently off in the final inductance, then consider how you are counting turns.

Winding Styles. Now let's consider the various winding styles for toroidal cores. In the radio literature you will see transformers and coils

equal spacing around the circumference of the core.

The trifilar winding is shown in Fig. 2.5c. This form of winding is like the bifilar in construction, but uses three closely adjacent and parallel windings.

wound, bifilar

wound. Figure 2.5

The coil in Fig. 2.5a

shows these styles.

is single-wound.

There is only one

winding. The turns of the coil are spaced out up to 330° of the core, leaving an arc distance of at least 30° between the ends. If the ends are

closer together, then

there might be some capacitive coupling

between the ends. Bifilar winding is

shown in Fig. 2.5b.

windings, but there are not simply scramble wound on the core, or wound

separately. Rather,

such that the two

parallel and closely adjacent to each other throughout

the entire winding.

Again, observe the

requirement of at

least 30° between the ends, and approximately

they are wound

wires remain

winding uses two

This form of

Two systems of designating the windings of a bifilar or trifilar wound toroid transformer in circuit diagrams are shown in Fig. 2.6. It is, by the way, wise to use two different colours of wire insulation for the two windings. Although you could use an ohmmeter or continuity tester to identify which of the four or six ends are paired, why bother? I keep several rolls of the various sizes of enamelled wire in Joe's Basement Therapy Laboratory (where I go to let the wind out of my head), each of slightly different colour enamel.

One method of identifying the ends of the windings are to use the phase dots mentioned earlier. Another method is to use a letter-number system in which the winding identified by the letter, and the ends designated by numbers. The ends with the same numeral are of the same phase. Note that both ends designated '2' in Fig. 2.6 are dotted.

Figure 7 shows the method for winding transformers with a different number of turns in the two windings (Fig. 2.7a). There are basically three methods of winding these coils. First, you could wind the two windings in the bifilar manner (Fig. 2.5b) until the smaller winding is out of wire. The other method is to intersperse the two windings in the manner of Fig. 2.7b. Finally, the smaller winding can be concentrated in one area of the core.

Stabilising the Windings. If you build a largecore toroidal coil or transformer, then the heavy gage of the wire can usually be counted on to keeping the

winding physically stable. But in the case of smaller cores, the windings sometimes have a habit of unravelling a bit. This can be handled either by applying a layer of *Q***-dope** over the entire winding, or by placing a small spot of glue (**Fig. 2.8**) at the ends of the windings.

Mounting Toroids

Now let's turn our attention to the matter of mounting toroids, both individually and in close proximity to other toroids. **Figure 2.9a** shows the method for mounting small toroids on a printed circuit board or perforated board. The toroid is laid flat on the p.c.b., and the wires passed through the holes and soldered to the foil side.

The method of **Fig. 2.9a** works in cases where there is not a lot of vibration. In some more rugged applications a bit of silicone seal can be used to stabilise the toroid. However, in severe cases, or where moderately high powered large cores are used, it might be better to opt for the method of **Fig. 2.9b**. The toroid is held fast using a machine screw and hex nut. Although I have successfully used brass hardware, I normally use nylon screws and nuts. Similarly, the washers that sandwich the toroid, and the washer that in under the hex nut, are made of nylon or some other insulating material. Be careful to not over tighten the nut, or damage to the toroid core can occur - they are fragile.

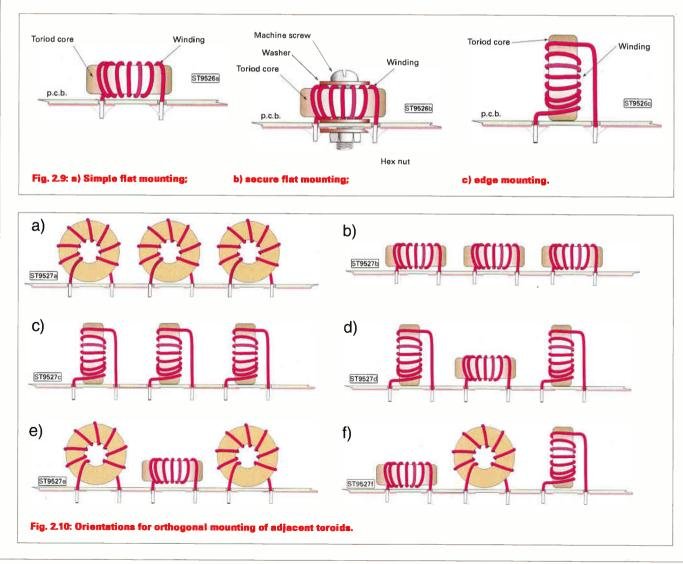
Figure 2.9c shows the method for mounting a

toroid on end. In this case, the edge of the form is placed against the p.c.b., and the wires brought through the holes as shown. In general, this method of mounting is less preferred than horizontal mounting because it is inherently less stable. However, when component density on the p.c.b. is tight, or extraneous magnetic fields could cause a problem, this method becomes more reasonable.

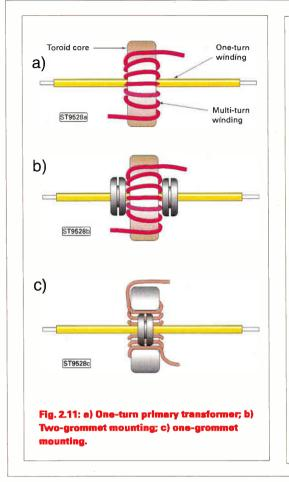
Mounting Multiple Coils. Many circuits use two or more toroid coils or transformers in close proximity to each other. Examples include the input and output transformers of broadband amplifiers, and the inductors in r.f. filters. **Figure 2.10** shows several different mounting schemes.

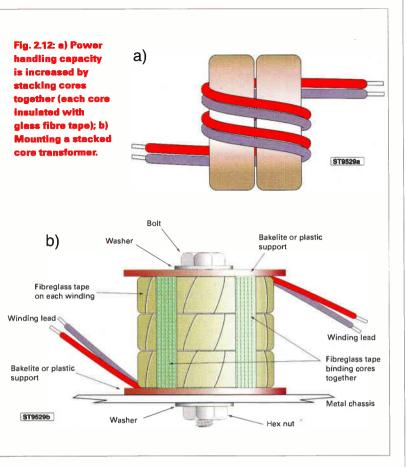
One of the glories of the toroidal core is that the magnetic field of a coil wound on it is selfcontained. That means there is little or no interaction between adjacent components and the toroidal coil. The **Figs 2.10a** to **2.10c** show methods of mounting toroidal cores in close proximity on a p.c.b.

The toroid is said to have a self-contained magnetic field, and that is taken to mean that there can be no coupling to adjacent coils. That claim is true only when the winding is perfect and there are no manufacturing anomalies in the core itself. The typical core available to amateur builders is quite high quality. It is, however, often prudent to mount two or three adjacent coils orthogonal (i.e. at right angles) to each other. **Figures 2.10d** to **2.10f** show methods of mounting coils adjacent to each other, but in different planes. These



Short Wave Magazine, October 1998





methods of mounting minimise any stray coupling that might occur.

Special Mounting Methods. A lot of amateur applications, especially r.f. sensors for r.f. power meters and v.s.w.r. meters, use a toroidal current transformer with a single turn primary winding and multi-turn secondary winding. **Figure 2.11a** shows this system schematically. The idea is to put the single-turn primary right in the centre of the toroids through-hole, and therein lies the problem.

Figure 2.11b shows on solution to the problem. The single-turn primary is made of brass tubing or brazing rod. Select a size that is a slip fit for the hole in a smaller size rubber grommet. The grommets are placed on either side of the toroid core, and then cemented into place. Another method is shown in Fig. 2.11c. In this case a larger grommet is placed inside the through-hole of the toroid core, and then cemented into place.

High-Power Transformers

The volume and cross-sectional area of the cores are a determining factor in their power handling

capacity. In order to boost the power capacity, two or more large size cores are often stacked together as one - **Fig. 2.12a**. Each toroid is wound with a single layer of glass fibre tape to insulate it from the other. The bifilar or trifilar windings are then placed over the two cores together.

I've seen (and used) nylon filament packing (or 'strapping') tape in place of the glass fibre, but only on low to moderate power. I have not seen anyone test this tape at the highest power levels authorised for amateur radio operators.

Mounting of a stacked high power toroid transformer is shown in **Fig. 2.12b**. The cores are each wrapped in glass fibre tape, and then stacked on top of each other. Additional runs of tape are then used to secure the assembly together (shown in different colour for effect in Fig. 2.12b). The core assembly is then sandwiched between Bakelite or plastic supports (washers can be used if available in those large sizes). The entire assembly is then mounted to a printed circuit board or metal chassis using a bolt and hex nut. Again, although brass bolts and nuts are sometimes seen, the use of nylon hardware is **highly** recommended. **SWM**

Connections...

I can be contacted at PO Box 1099, Falls Church, VA, 22041, USA, or via E-mail at **carrjj@aol.com**

Next Month

Next time this series will look at the other powdered iron and ferrite coil and transformer forms: binoculars, beads, bobbins and rods.

Source of Supply

Amidon Associates, PO Box 25867, Santa Ana, CA 92799; Tel: 001 714-850-4660; FAX: 001 714-850-1163, a subsidiary of Amidon, Inc., offers ferrite and powdered iron products of interest to radio enthusiasts. They have no minimum order according to the web site. The URL that has the full Amidon catalogue is: http://bytemark.com/amidon/index1.htm

Part 3 Next Month: Binoculars, Beads, Bobbins and Rods.





Short Wave Magazine, October 1998

World Radio History

Book Review

If you are interested in early forms of communication, that is before telephones, FAXes and E-mail made it all so easy, then this book will definitely satisfy your appetite!

Focusing its attentions on the history, construction and uses of the Liverpool to Holyhead telegraph, Faster Than The Wind - The Liverpool To Holyhead Telegraph is an intriguing mixture of both history and guide book in one. As mentioned in the Post Script at the rear of the book, it is probably the intention of the author that you visit these Telegraphs with book in hand in order for you to get a real feel of life as a Telegraph operator in the mid - 1800s.

The book also discusses even earlier forms of communication. The book spans from circa 200-118 BC to 1907 AD. From the smoke and fire signals that the Greeks used, and the use of torches and alphabet tablets used by the Greeks and the Romans (circa 200-118 BC). To the Electrical Telegraph in 1907

You can really appreciate the extensive research which Frank Large has carried out, and his friendly and informative style means that you do not need to be an expert to understand the book, and even the less technical minded among us find this book an extremely interesting read.

As an SWM reader or s.w.l., this book would aid in a deeper

Faster than the understanding of early communication. Although the use of the telegraph is visual rather than aural, it was no doubt the beginning of an innovative era in communications. "The Liverpool to Holyhead Optical Telegraph System was a form of semaphore which was at the forefront of the establishment of the telecommunications industry; a long time before mobile 'phones!"

You are left in no doubt as to the sheer

importance of the telegraph system that was in use in the mid 1800s. At this time it was able to convey a number of messages which took a mere ten minutes to reach Liverpool from Point Lynas. Not only could merchants in Liverpool learn of ships and their cargoes before they could even see them, but the telegraphs were also used to aid in the synchronisation of time and also to send weather reports from station to station.

Wind

he Liverpool to Holyheud Telegraph

Some examples of chapter content include 'The People of the Telegraph', 'The Workings of the Telegraph' and 'Vocabulary: Coding and Operation'. As you can probably see from these examples, the book covers an extensive area culminating in a look at 'The Coming of the Electrical Telegraph'.

The book does not skimp on illustrations either, in fact it is as rich in diagrams and pictures as it is in written explanation. Frank Large uses a wealth of different types of illustrations in order to aid understanding. From maps, diagrams and drawings, to pictures, paintings, photographs and photocopies of old parchments.

In conclusion then, even if you were not interested in the use of Telegraphs before a reading of this book, then you will be by the time vou have finished it!

For £8.95, (plus £1.50 P&P), you couldn't ask for a more informative and entertainig read. Order your copy from Avid Publications, Garth Boulevard, Higher Bebington, Wirral, Merseyside L63 5LS, Tel/FAX: 0151-645 2047 or E-mail at avidpubs@mcmail.com

THE Vol 3: North Perry to THE FLORIDA **REACH' FOR THE** WHY NOT RING/SEND Bimini in the Bahamas TAPES SUMMIT FOR OUR FREE MAIL by C172. Returning via AVIATION HOBBY **ORDER CATALOGUE** (The G8 Fly In At BHX) Fort Lauderdale - PLUS Mention Florida to most FULL OF AVIATION In May 1998 Birmingham features some Banner BOOKS, VIDEOS, SCANNERS, ANTENNAS, people and they immedi-Towers doing pickups hosted one of the ately think of Miami and and drops - AND footage MAPS AND CHARTS. world's most important Orlando. There are of some sad looking airconferences - the G8 dozens of smaller but **UK Pocket Frequency** craft damaged by the Feb Summit. All the major still very busy GA airtornados Guide Issue 6 world leaders attended fields, so the Fort VHF/UHF Frequencies Price \$12.99 + \$1 P&P and this video features Lauderdale and West listed in numerical and (1 hour) the aircraft as they Palm Beach tapes **CENTRE** airfield/airport order arrived and have 'no frills plus a lot more useful NEW Vol 4: A 'Florida Triangle' and no comdeparted as info \$3.95 + 50p p&p. flight by C172 North well as the airmentary' just VIDEO Perry to Marathon in the VISITOR CENTRE quick fire aircraft that The Airband Jargon RELEASES Keys then north to bought in the craft action -Book Naples on the west coast they feature a Explains what exactly is necessary FROM and back across the being said and the MAIN TERMINAL cars, personnel good selec-RSVP Everglades to North instructions being given and equipment, tion of airline Perry via Alligator Alley. over your airband radio the biggest of traffic and corpo-**BIRMINGHAM** between ATC and the air-craft £6.95 post free. Also features a visit to which being the Galaxy rate air transport in the Jack Browns seaplane - callsign 'Reach' See form of biz jets and biz base (see Piper Super Airforce One, IL76s, INTERNATIONAL props Aviation Videos - always Cubs on floats doing IL96s, IL62s Japanese available - full details in their thing! and a twin Government B747s Test your recognicatalogue **AIRPORT B26 3QI** Italian AF DC9 plus lots tion skills to the 'Sea Bee' taxing out on limit ... £12.99 land). Includes a touch Hong Kong '96 £16.99 + £1 p&p more. Duration: 2 hours. each + \$1 P&P and go at Lakelands (2 hours) Airport and aerial footage A unique video for a unique event \$17.99 TEL: 0121-782 2112 Vol 1: Fort Lauderdale of Disney World. A 90 Plane Football Crazy minute special to round \$16.99 +\$1 p&p Best of two days move-+ £1 p&p off the Florida tapes!! (2 hours) ments in a one hour tape FAX: 0121-782 6423 Price \$14.99 + \$1 P&P Vol 2: West Palm Beach -Five Days in May Best of two days move-\$14.99 +\$1 p&p ments in a one hour tape (2 hours) E-mail: On The Flightdeck aviation.hobby.centre@zetnet.co.uk Website: Volume One - £14.95 We accept Visa, Access, Switch, Visa Delta, Cheques, Postal Orders and Cash of course! And we are

www.users.zetnet.co.uk/hobbyctr

+ £1 p&p (2 hours)

open 7 days a week 8am - 7pm. LOOK FORWARD TO HEARING FROM YOU.

Short Wave Magazine, October 1998

See pages 80 & 81 in this issue or visit www.pwpublishing.ltd.uk/books/ for lots more information on radio-related books. Internet users can order on-line.

The SWM Book Store carries a huge range of stock and delivery is usually very quick. Order your books now by 'phone, FAX, E-mail or by post.

Book



Radioscience Observing - Volume 1

Profiles

Among the hottest topics right now are those related to radio: radio astronomy, propagation studies, whistler and sphere hunting, searching for solar flares using very low frequency radio and related subjects. In *Radioscience Observing* you will find chapters on all of these topics,

and more! The main focus of the book is the amateur scientist who has a special interest in radio. It is also designed to appeal to the amateur radio enthusiast, short wave listeners, scanner receiver owners and other radio hobbyists.

Radioscience Observing also comes with a CDROM containing numerous examples of radio frequencies so you can learn to identify them. It also contains detailed information

about the sun, planets and other planetary bodies so you can learn more about the natural radio signal generators of our solar system and beyond. **£26.95**.

Klingenfuss Radio Data Code Manual - 16th Edition Now in its 16th Edition, this manual contains pages and

Now in its 16th Edition, this manual contains pages and pages of information on more than 10000 meteorological station index numbers, 11000 ICAO aeronautical station location indicators, 3400 aeronautical company

designators and 1000 aircraft type designators, as well as the latest Internet world wide web locations for solar and geophysical data, cryptology, intelligence and secret services.

This book should find a place on the bookshelves of anyone with more than a casual interest in monitoring the h.f. bands for data signals. So, why not order your copy now for £30.00.

Klingenfuss 1998 Guide To Utility Radio Stations - 16th Edition

Now in its 16th Edition, this is one of the most comprehensive, reliable and up-to-date manual contains 11800 frequencies, 2000 stations, meteo radioFAX, radiotelex and NAVTEX schedules, digital data decoding screenshots, abbreviations, codes, frequency allocations and radio regulations.

With 8400 changes since the previous edition, you'd best get up-to-date yourself and order your copy now for £30.00.

Shortwave Receivers Past & Present - Communications Receivers 1942-1997 - 3rd Edition Shortwave Receivers Past & Present is your

comprehensive guide to over 770 short wave receivers manufactured in the last 55 years. Tabletop (nonportable) general coverage, amateur, short wave and speciality receivers are featured. Whether you are a short wave listener, amateur radio operator or a radio collector, the information you need is accessible in an easy to use format. Organised for quick reference,

RADINSCIENCE

DBSERVING



entries include: receiver type, photograph, features, specifications, accessories, variants, availability, date sold, size and weight, reviews, cost when new, used value, value rating and status.

One hundred world-wide short wave receiver manufacturers from the period 1942-1997 are represented. Order your own essential shack companion now for £25.95.

Interfacing PCs and Compatibles

With many of the popular eight-bit computers now obsolete and no longer on sale, the PC is the clear choice for anyone who requires a computer that can take their

own add-on projects. Once you know how, PC interfacing is less involved than interfacing to many eight-bit machines, which have tended to use some unusual interfacing methods.

This book gives you a detailed description of the lines present on the PC expansion bus, a detailed discussion of the physical characteristics of PC expansion

PCs a d

Flectronic

discussion of address decoding techniques, digitalto-analogue converter circuits, basically everything you need to know in order to produce successful

PC add-ons. Order your copy now for £4.99.

cards, practical address decoder circuits, a

Electronic Projects For Your PC

PCs and compatibles are the clear choice for anyone who is interested in d.i.y. hardware and add-ons. The internal

expansion slots provide full access to the computer's buses and permit a number of add-ons to be easily installed. The sophistication of modern PCs enables them to easily handle virtually any interfacing task you can think up.

This book provides a number of useful PC add-on circuits including the following: digital input/output ports, analogue-to-digital converter,

digital-to-analogue converter, voltage and current measurement circuits, resistance meter, capacitance meter, position sensors, relay and l.e.d. drivers and much, much more. £3.99.





Computer Interfaces for AOR equipment

We now produce several interfaces for the AOR range of scanners. The JAV-232 opposite remains the most versatile option available offering compatibility with various receivers. However, for those looking for basic computer control without some of the features found on the JAV-232 we now offer the following:-

RS-8200

Basic computer interface for the new AR8200 housed in a DB-25 socket. Direct connection to AR8200 via the remote socket. \$39.99.

RS-8000

Basic computer interface for AR8000 housed in a DB-25 socket. Direct connection to AR8000 via the FFC socket. Supplied with two (1 spare) FFC's. \$29.99.

RS-2700

Basic computer interface for AR2700 housed in a DB-25 socket. Direct connection to AR2700 via the FFC socket. Supplied with two (1 spare) FFC's. \$29.99.

New 1998 VHF/UHF Airband Frequency Guide with Callsigns

Our 1998 VHF/UHF Airband Guide is now available. Published in July the new edition has been expanded to over 300 pages and contains invaluable information for the airband listener including over 9000 military callsigns. Ring bound for easy reference. \$12.50 including P&P.

JAV-232 Computer Interface

While the AR8000 was the main reason for us producing the JAV-232 it is now compatible with the new AR8200 together with AR2700. Icom equipment, Alinco DJ-X10,Optoelectronics Scout and any other receiver requiring a TTL interface

- Main features Full compatible with many recivers
- Original Sumitomo Flat Flexible Cable (FFC) supplied for use with AR8000
- Robust, compact metal die cast case
- 1.0m high quality multicore cable
- Well produced instruction manual
- 6-pin Din outputs provides audio and squelch activated remote tape recording for AR8000 & AR8200
- Discriminator output when used with AR8200
- Demonstration version of various software packages included
- \$69.99 including VAT and delivery

OS-8200 connecting lead (\$12.95) required for use with AR8200

If you would like further information please feel free to telephone, write or E-mail, it would be nice to speak with you. If you would like a catalogue would you please send a large SAE (31p). Thanks. You can E-mail via info@javiation.co.uk or visit our web pages http://www.javiation.co.uk/ for further information

New Publications from the RSGB

The RSGB Yearbook

1998 Edition

Edited by Brett Rider, G4FLQ This new edition of the ever-popular RSGB Call Book and Information Directory has been further enhanced with the inclusion of even

more information on amateur radio than ever before! This year you will find a trade listing, giving details of all the regular advertisers in RodCom, as well as the complete UK callsign listing. Over 100 pages of associated amateur radio information - an essential guide

to keep close to hand in your shack

The first RSGB callsign listing on CD-ROM is available as a

486 or higher processor and a CD-ROM drive

VGA or high resolution screen supported by Microsoft

RSGE

Complete 1998 UK callsign listing

companion product to the 1998 Yearbook!

10 - 15MB spare hard disk space

Price: £13.95 plus £1.25 P&P

System requirements:

Windows

RSGB CallSeeker '98 CD-ROM

Windows 95 or later with 8MB of RAM (16MB recommended) or Windows NT Workstation version 3.51 or later with 16MB of RAM (24MB recom-



Price: £13.95 plus £1.25 P&P

The VHF/UHF Handbook

VHF/UHF

Edited by Dick Biddulph, G8DPS This guide to the theory and practice of amateur radio reception and transmission on the VHF and UHF bands gives the reader the background to such essential topics as antennas, EMC, propagation, receivers and transmitters, together with constructional details for many items of equipment. As most amateurs today use commercial transceivers, the emphasis is on accessories and add-ons which are relatively simple to build. Specialized modes such as data and television are also covered, making this

his new edition is the successo to the RSGB VHF/UHF Manual

has been written to help the newly-licensed radio amateur move on to the next stage - setting up his or her very own radio shack. So many new licensees have asked the question "What do I do now?" that we decided to publish this guide to help all new amateurs through those early uncertain days.

To order any of the above books, or for a complete list of RSGB publications, contact the RSGB Sales Office on tel: 01707 660888; fax: 01707 645105; or E-mail: sales@rsgb.org.uk

Radio Society of Great Britain Lambda House, Cranborne Road, Potters Bar, Herts EN6 3JE 🗟 01707 659015



handbook one of the most complete guides around. Don't be without it if you're a VHF/UHF radio operator Price: £18.80 plus £1.25 P&P Your First Amateur Station By Colin Redwood, G6MXL The second book in the RSGB 'Pocket Guide' series, this book

SGB

■ PAUL ESSERY GW3KFE, NEWTOWN, POWYS SY16 1ZZ

E-MAIL: gw3kfe@pwpublishing.ltd.uk

Amateur Bands

ello again! Once again a month of damp conditions at this QTH, which have tended to make any thought of antenna activities into a job 'for another day'. But, as I sit down to write, the weather forecast, in full accordance with that Law, predicts fine weather while I sit at the keyboard to write a column. Oh, well!

A column or so back, I mentioned the need to support the RSGB in the run-up to WRC 2001. This time, the reference is to the proposal to squirt digital h.f. signals along the mains to remote control various things. Obviously to simulate the effect accurately is quite difficult, because every home is in some way different to every other.

However, reasonable checks suggest that the radiated signal will be at S9+ or greater in any built-up area. There was some amateur activity down the mains during WW2 in the USA, and ranges of many miles were obtained.

In 1998, we are lucky in that high-powered professional bodies agree with RSGB's EMC Committee position. The belief is that if this is allowed to happen, then the h.f. spectrum could well become useless for reception and even more useless for transmission!

Letters

A new handwriting appears in the first envelope - **Ken Cathcart** is from Walsall, and between April and July, mostly on 14MHz, he noted KL7/K1TF, V44NEF, CF9FX, a net on April 27th which included 4X6UV, TI2CBJ, J73JT, CP5JI, CU3DT, YS1EJ, ZP9CPA; around 14.247 between 2330 and 2400. On the next day, VO1UO, K5UA, 9Z4CT, noted on 14263 and AF2Y.

Into May for 8R1CJ, 8R1WD, DJ1QQD44BS, EZ1CJN, a Special Event Station EV3DP, KH6X, FG5FC, OK8NJ, 4X6MD, AA2KD, 4X6ME, 9A9A, 5B4LP, CT3/DK4KL. On 7MHz VK4BR, 9H1DL, BV5BG, and some EUs. Back to Twenty for CU3DJ, 8R1WD, RK3AO, JX7DFA, EA3JE, RK9LWG, JR7XKN, JO4FR, WD8NMV, SV1/UY0MF, VO2WL, JA1EY, JA1NVF, JA7AVM, LU7MAL, DL/YI1US, KB2TVF, PA3DOB, ZP6EM, ZP5DBC, CO8HF, HC1JQ, HJ1JP, ZP6SC, HK6KKK K6FE, EA6MQ, W5VGI, 4X4FR, P43DJ, CN8MC, PT7BZ, OD5PM, HH2LQ, TF3GC and 4X4JP.

Finally for July we find LZ5LX, 3Z4ACT, EW6BN/M, EU5R, VK3CR, 9K2SS and 7X2WEK. Ken uses an FRG-100 or a Yupiteru MVT-7100 to receive - antenna not specified.

50MHz

Another reporter who has been silent for a long time is **Ron Hastie** who lives at Tedburn St. Mary near Exeter. For 50MHz Ron uses a Howes converter and a pre-amp into an FRG-8800 used as the tuneable i.f., sniffing the signals picked up from a Super Scan Mark II active antenna.

Ron logged IC5JDG on f.m., which was said to be a special for the football in Marseilles, plus CT1DYE, CT1HB, CT1AL, DL6OCE, DL7QY, EA3ADW, G4EBC, G4HBA, G6ORC, G7LJN, HA3DUW, IW2DUK, IK2YWT, IK2PCU, IK3GLD, IK4HLQ, IK5IKW, IK5CVV, IK6TIJ, IW2MEX, IW4DCW, IW4DV, I4YFY, I4YSS, I5MXX, I5NZR, IZ5AHA, JN7JJE, OE5HSN, OK1KT, OK1KRY, SP2NJI, SP5QWB, SP9ACH, SM3BIV, SM6MPA, SM7WCZ, S51AG, 9A1CCB and ZB2/DJ3MM.

Still with 50MHz, Brian Williams GW0GHF, 10 Pantycelyn Road, Llandough, Penarth, S. Glam. CF64 2PG writes with an appeal for some help. He wants reports on his f.m. 50MHz signals. Brian is on most evenings afternoons and weekends on 51.49, 51.53 and he regularly calls CQ on 51.510MHz. So please ,everyone out there who can, please send Brian a report which he will respond to with a card.

If you do report though, make a good job of it, as mentioned recently, and when you put your report in the mail it is just courtesy to include an s.a.e. or an IRC for the return card. Alternatively, you can send your report via the Bureau system.

Last time out we had a letter from **Martin Goodey** in Holy Vale, St. Mary's in the Isles of Scilly which contrived to be caught under a paper-clip and so mislaid - sorry for that! In his letter Martin notes that the weather on Scilly has been rather like the rest of the country - changeable. (I'd have said B... Awful myself!).

Band conditions have been somewhat the same with the VK and ZL signals a bit thin on the ground, but plenty of South and Central Americans. An interesting one for Martin was G0SBR/MM on the QE2 at 48N42W, and perhaps the highlight of the month successfully stalking VQ9ZZ on Chaqos.

Turning to the loggings, on 3.5MHz Martin noted G0MVT and VP8/G4FU/MM at 0145 on June 13, while on 14MHz there were JY5HX, 4X4MU, PR7CPK, 9Y4ZAG, VK6VU, TZ6JA, 8R1WD, ST2SA, H75A, ZD7HI, 5Z4RL, V44NEF, 3V8BB, G0SBR/MM, TU2DP and YB6MF. Turning to 18MHz the log includes CP6EB, V44KMC, AP2AGJ, V26GG, 4S7BRG, OD1FG, 5Z4RT, 9K2QQ, A41LZ. Up again to 21MHz to find YS1RRD, ZP9DM, VQ9ZZ. TI2LAK/TI6, 9Q5TR, 5A1A, CE5BPE, 7Z5OO, 5No/OK1AUT and finally FM5GU.

Ted Trowell from Minster in the Isle of Sheppey has been a fixture in the monthly mail for more years than I care to think, so I was a wee bit perturbed when he missed. However, his XYL had a fall which broke a femur and needed a steel plate, so life has been a bit fraught.

However, things have looked up enough for a c.w. log this time: on 7MHz TA7W, 9M2TO, TL5A, all around 2100z, and on 14MHz around 2000z PY2CJ, BV4PS, JA7AKH, FY5YE, and LU8XW in Tierra del Fuego.

On 18MHz 1500z found K7KU, SV9/G4ZFE, SV5/G4OBK, HC1MD/HC4, and 9V1ZB, while 21MHz yielded pay-dirt in the way of ZP9XB, JY8B, PY2RCM, FG/PT2EZD, HS1OVH, TU2KC, LU1APG, JA1IDY, VR98BG, LU6EDL, PU2LCD, LU3EGT, WP3A, JA4AHV, 9H1EL, JA3KN, OJ0AU, OD5/9K2MU, UY0Z, 4Z5FW, BV4HB, HF0POL at the South Pole, ZP6CW, 6Y6BA, JR4GPA, LU5FC, C4A, LU1FAM and CO2OR.

Still around 1500z Ted turned up to 24MHz for EA6AEI, PY10VY and HF0POL. 1400z though was the time for 28MHz and PP5TC, TK/DF4RD, with PY1ARS as a dessert around 1700z.

Now we come to **Colin Dean** of Barnsley, who started this time with 14MHz where he noted BOOK (another manifestation of Slim I rather think), BY1QH, JT1BG, YI1HK, 3C5DX, 4K80ADR and 4S7A. 18MHz yielded a longer list, including AP2AGJ, AP2JZB, AP2KSD, BD4HD, BV5BG, BV5GQ, DS5RYB, DS5USH, DU1KT, HB0/PI4TUE, HZ1AB, JAs, KP2AD, V73RF/MM in the Red Sea, PY7HW/MM of CU2, OD5NJ, RA0FU, TA3BN, TL5A, TL8CK, TR8JCV, VU2TRI, WH0AAV, 3C5DX, 5X1T, 6W1RD, 8P6EE, 9K2RA and 9K2ZZ.

Up again, and 21MHz said CE8ABF, DU3HNK, FM5DN, FM5GU, HC8A, HS0/G4UAV, JAs, JY8/A71BD, OD5NH, P40HQ, UA0FZ, YBs, 4F4IX, 5H3DD, 7Q7RM, 9J2BD, 9V1YC and 9V8RH.

Now we stop at Oxford, and **Paul Goodhall** who wrote early before going to Elgin for a few days. Before going, Paul scoured 14MHz for such as K1UQV, VK3BCY, VE7GX, VK6WZ, VK6DM, W70DP, VE2/F6GLE, VK6WZ, KH6ID, K6JAH and KH6ALF.

On July 14, Paul had a restless night so rose for a coffee around 0230, switched on and logged WY2QT, WA4KH, the VE2CY/P knocking off N4VA, KC2AU, W4FL, TV8WQ, KI8AF, N5VWM, AE4PY, K4GDG, then RN6BY attending to HC6NK, K6SH, N1WAS, W1DEE, N2SG, KC5DW, AE4PY, K4FA, KB6FO, WA1MKS; then a bit up the band W60HS, N5IFH, HR5IEB, N5WZW2JGQ, W5ZE by 0300 - after which sleep came easily!

A few evenings later KB6ATT and NT4NA, TA3BN, then TT8ZB and a pile-up from which Paul worked JH1QHT, JA4XKM, JS2LHI, JA3REK, JA4IES, ZP5PAH, JA3QAO, OM2TH and JA2BAY followed a few moments later by JJ6 and ZP6SK with UT5UDX and finally HK0BFB.

Backing up to Eighty, Paul noted GM3VLB/M on Gigha running a string of G and EU stations, and GS4EEO/P on Soay who worked G3XVR before shifting to Twenty for W9DC, I8LEL, PY2DBU and J07WKO. Up to 21MHz and here BY4BZB YC2JVQ, JA8LNA, JA0XIL, JE9MVA, JA3EJO, and calls I read as 'FBC8RZ' and 'FBC5CLO' - can someone clarify please?

Oddments

For the up-to-date news you need the weekly *DX News Sheet* of course, as most news of DX stations breaks between the copy leaving me and you

reading it! However, we hear of a September operation from CE0, San Felix, which might still be around, and in November VO9 activity by the Space A DX Group.

Finale

Space closes in, alas. As usual, the deadline is the first of the month, to **Box 4**, **Newtown, Powys SY16 1ZZ**. As well as lists of calls heard, I'd like to see more news and views, to make the column more of a forum where ideas and thoughts can be bandied about. For now though, good hunting!

GRAHAM TANNER, 64 ATTLEE ROAD, HAYES, MIDDLESEX UB4 9JE E-MAIL: ssb.utils@pwpublishing.ltd.uk

SSB Utilities

he UKMACCS network is the United **Kingdom Maritime Coastal** Communications System, and it is used by the Royal Navy and other NATO naval forces for communications in and around the coast of the UK. It comprises of a number of 'calling' frequencies (actually, pairs of frequencies, as this is a duplex system) where ships can contact shore-stations to send and receive messages. Once contact has been established on the calling frequencies, the ship and shore-station will QSY to another pair of frequencies. Once communications have been established on the new frequencies the messages are passed, usually in cyphered RTTY - known as CRATT.

However, the UKMACCS calling frequencies have been suspiciously quiet over the past few months, and the 'telltale' two-tone marker has not been reported for many months. I have received a few E-mails and letters asking if this service is still active, but I have not heard anything. I am mentioning this in the hope that listeners around the UK will monitor the UKMACCS calling frequencies over the next few months, and report back with details of what they hear. On this page I have listed the UKMACCS calling frequencies, and their expected times of operation.

So, how will you know if you are hearing UKMACCS signals? Well, the calling frequency used by the shore-

station carries a two-tone bleep every five seconds. This indicates that the particular channel is not in use and ships may call-in. When the bleeps disappear, the channel is in-use and ships must wait.

By listening at various times of the day on the listed frequencies, you should hear the bleeps which will indicate that you have found the 'active' frequency and that the UKMACCS service still exists. If you don't hear any bleeps, then try checking the other listed frequencies.

I have been told that the 'Echo Coastal' frequency is now 6.522MHz but I have not heard the bleeps on that frequency, or on the previous listed frequency, so I cannot confirm whether this is true or not. In any case, please try both frequencies when you search for UKMACCS activity.

JMC III

I regularly get requests for advanced information about military exercises, usually including a request for "the frequencies that they will be using". Well, here is a brief note about an upand-coming exercise which will take place within the next few months and will generate a lot of h.f. signals.

The third Joint Maritime Conference (JMC) will take place during October and November and will involve a large number of aircraft, submarines and surface ships in exercises around the northern coasts of the UK. The dates of this exercise are 26th October until 5th November.

This exercise attracts maritime patrol aircraft from several European nations so do not be surprised to hear many different accents in use. The aircraft will be based at RAF Lossiemouth and RAF Kinloss in northern Scotland, but almost all of the exercises will take place in the north-eastern Atlantic. Aircraft involved are RAF Nimrods, Atlantic aircraft from France, Germany and Italy, and P-3 Orion aircraft from the US Navy and the Netherlands.

I have tried several web-searches for variations of JMC and Joint Maritime Conference but I was unable to find anything. If anyone finds any interesting information about JMC exercises on the web I'd like to hear from you.

As for the frequencies to be used, I have absolutely no idea, but the fun of listening to s.s.b. utilities is in the hunting for the signals. Most of the signals in recent years has been between 2 and 10MHz, but obviously avoiding the broadcast bands. A good place to start is with the 'Architect' weather and pressure broadcasts at H+00 and H+30 - these are usually followed by 'additional information' which contains the codes for the active frequencies.

You could also try listening for transmissions from the station with callsign 'MKL'. This station uses a range of frequencies to transmit in u.s.b., c.w. and CRATT. Each of the MKL frequencies has a designator and *Eavesdropping on the British Military* lists the following:

MKL Frequencies (MHz)	
2.428	
3.936	ARCN 111
4.730	ARCN 112
4.757	
5.441	
6.686	
6.697	ARCN 113
6.757	
8.987	ARCN 114
9.036	ARCN 115
11.212	ARCN 116
13.237	ARCN 117
15.039	ARCN 118
23.236	ARCN 119

Also note that MKL transmits a weather forecast in c.w. at the top of each hour on some of these frequencies and this usually includes the 'tri-graph' callsigns of those vessels and aircraft taking part in the JMC.

Contracted Flight Watch Agencies:

San Francisco: callsign 'ARINC' 3.013, 6.640, 11.342, 13.348, 17.925, 21.964MHz u.s.b.

Honolulu: callsign 'ARINC' 3.013, 6.640, 11.342, 13.348, 17.925, 21.964MHz u.s.b.

Bahrain: callsign 'Falcon Bahrain' 4.687, 5.538 (primary night), 6.637, 10.078, 11.354 (primary day), 13.339 (backup), 13.342, 17.922, 21.970MHz u.s.b.

Sydney: callsign 'QANTAS Control' 4.687, 6.637, 10.078, 13.342, 17.922, 21.970MHz u.s.b.

UKMACCS Initial Calling Frequencies

Channel	Coastal	Ship	Operating Schedule (UTC)
Alpha	1.780	1.875	2000-0600
Bravo	2.702	2.754	2000-0600
Charlie	3.710	3.158	
Delta	4.420	4.502	0600-2000
Echo	6.509	6.221	1600-2000
Foxtrot	8.716?	8.2353	0600-1600
Golf	13. <mark>13</mark> 49	12.3641	

BINA

For those of you who may not have heard this term before, *BINA* is the name given to the RAF *En-Route Supplement* covering the British Isles & North Atlantic. This is the handy red book which lists v.h.f. and u.h.f. frequencies for airfields in the above region, it also contains h.f. frequency information for major ATC areas and detailed information about the RAF STCICS system. During 1997, the *BINA* changed from a deep red colour to a

bright pink colour. The latest edition, as I write these words in early August, now contains some additional h.f. frequency information which will be of interest to listeners.

Towards the back of the book there is a section which lists all the STCICS frequencies and operating times, and this is now followed by a section titled 'Contracted Flight Watch Agencies'. This section gives details of four other h.f. stations around the globe which have agreed to handle h.f. communications to RAF aircraft. I have listed the frequency and location details for these agencies elsewhere on this page.

In fact, these are all fairly wellknown frequencies, it is just that this is the first time that I have seen them listed in a *BINA*. Getting copies of an RAF *BINA* is quite simple and has been mentioned many times in this column before (and also in Godfrey Manning's 'Airband' column), so instead of repeating the details hear, I will refer the reader to Godfrey Manning's *Airband Factsheet*. One other snippet which I

noticed in the current *BINA* is that it now says that "STCICS provides long range h.f. communications flight watch for RAF aircraft from 24 hour manned ops centres at RAF Kinloss and RAF Bampton Castle". This answers the question from a few months back about the exact location of the operators of the 'Architect' service... these are the two sites as listed in the *BINA*. ENIGMA, 17-21 CHAPEL STREET, BRADFORD, WEST YORKSHIRE BD1 5DT

Attention - 123!

any readers will be familiar with the phonetic alphabet stations (E10) which litter the h.f. bands. These stations are heard around the clock and predominantly use five letter groups, all of which are pronounced phonetically using the standard ICAO (NATO) alphabet: Alpha, Bravo,

Charlie, etc.

Readers may not be aware of another station which uses a phonetic alphabet - not the familiar one noted above, but one which the rest of the world abandoned years ago. This is a station full of curiosities, not least the fact that it uses procedures more likely to be found in Morse traffic than on a voice station.

The pre-NATO phonetic alphabet station (E15) operates a fixed schedule, so finding its transmissions should not be a problem, however, Western Europe does not appear to be its target area and transmissions are quite weak at times. The station also uses some unusual frequencies.

All transmissions start with a three letter schedule identification which is repeated for several minutes, e.g. "Nancy Adam Susan", given by either a male or female announcer. Most, but not all, transmissions are in s.s.b. This is followed by a tone. If no message is due, the announcer says: "Queen Robert Union" repeatedly for five minutes, QRU meaning "I have no traffic".

If a message is to follow, the voice says: "Queen Thomas Charlie", QTC meaning "I have traffic for you". This is followed by: "Nancy Robert" (NR = number) and "George Robert" (GR = groups) followed by the group count.

Interestingly, the GC is given in reverse, e.g. a 21 group message would include in the preamble: "GR 12"! The message itself is delivered in single five letter groups using the following alphabet:

Adam, Baker, Charlie, David, Edward, Frank, George, Henry, Italy, John, King, Louis, Mary, Nancy, Otto, Peter, Queen, Robert, Susan, Thomas, Union, Victor, William, X-ray, Young, Zebra.

This alphabet was formerly used by the American Radio Relay League (ARRL) - with the exception of "I" which, in the ARRL alphabet, is "Ida".

Following a repeat of the message, the transmissions end "Robert Adams", RA - the reverse of AR - Morse procedure for "End of transmission". The pronunciation of the two announcers - they both went to the same language class - results in some peculiar corruptions of familiar words, such as strongly rolled R's and only by listening can you really experience this.

Transmissions are daily, but time-keeping can be rather poor. Schedule is as follows:

Time	Station	MHz
1100	BEC	18.000
1200	USP	17.503
1230	MSA	11.170
1300	BEC	11.000
1400	FYP	14.000
1630	MSA	6.716
1700	FYP	14.000
1730	MSA	5.834
1800	USP	5.834
1900	SAR	4.130
2000	NAS	5.530
2100	MSA	4.130

Finally, with regard to the operating agency and location of this station, reports indicate a strong signal around Greece and Cyprus, which suggests a possible East Mediterranean/Middle Eastern origin. The curious reverse GC and ending is a peculiarity of Arabic and Hebrew which read right to left. Some years ago Libya Radio used the frequency 18.000MHz.

Where Do They All Hide?

Several readers have asked for more details of frequencies, in the hope that they will be able to find some of the more elusive stations more easily. Unfortunately, this is easier said then done, for the simple reason that many numbers stations either don't use fixed frequencies, or use so many that publishing a list would be of little use.

Certain stations, notably Family I, the Russians, use frequency 'windows' - areas of spectrum, often within fixed service allocations; where the majority of their transmissions may be found. Their individual frequencies, however, may run into many hundreds and no regular repertoire can be identified - they are schedule-specific.

Having said all this, it will come as a relief to learn that many stations do use regular/favoured frequencies, although some stations may vary theirs upto 20kHz.

"Ready! Ready!", M17/E1 (Family VII) sends its primary transmissions on one frequency and its two repeats (at 20 minute intervals) on a further two frequencies, up or down the band. Here's the complete list: 10.470, 9.245, 8.070, 8.140, 7.790, 7.425, 6.990, 6.675, 6.290, 5.865, 5.695, 5.290, 4.740, 4.460, 4.270, 3.910, and 3.410MHz.

The Arabic station, E9/V8 (Family XII) only seems to use 11.290 & 6.645MHz.

The Phonetic Alphabet station, E10, uses a large number of fixed frequencies, often ten or more at once and several networks use triple parallels: 2.120, 2.270, 2.515, 2.628, 2.743, 2.953 ranging right up to 17.170, 17.410,17.966, 18.178, 19.715, 20.425, 20.740 and 23.195MHz. Too many to list here.

Two letter stations (Family VI) G16/E16 also select from a fixed list: 2.690, 2.702, 2.745, 3.228, 3.262, 4.543, 4.594, 4.821, 4.888, 5.015, 5.182, 5.732, 5.770, 6.765, 5.853, 7.404, 7.532, 7.661, 7.858, 8.063, 8.173, 9.040, 9.325, 9.450, 10.177, 10.460, 10.500, 10.740, 11.617, 11.108, 11.545, 12.092 and 21 more up to 22.885MHz.

An easy daily one to find is the Czech "Control" station (Family IXc), S17: daily 1355 on 5.027/4.485. Another easy one, until recently daily but now only Mondays, is the Russian "Control" station S25 (Family Ia): 0800 on 14.890, moving at 1820 to 11.270.

The "Strich" family (III) M3/E11/G11/ S12 commonly uses 4.015, 5.050, 5.180, 5.365, 5.520, 5.550, 5.625, 5.830, 6.330, 6.640, 6.850, 7.256 (1630 daily at present, ID 287), 7.650, 8.033, 8.163, 9.245, 9.950MHz, etc. amongst many others.

M53 only seems to use two frequencies: 6820 Winter and 8231 Summer, most days at 2000 and 2100. Often quite weak here.

Many more stations use their own favoured frequencies, others don't. Schedules often appear random but when studied, very few stations send transmissions which are completely unpredictable. Very often, day, date, time, frequencies, schedule number, etc., even sometimes the message itself, can all be predicted accurately, sometimes a year in advance.

Listing exact frequencies, unlike say in the case of broadcast or utility stations, is far less important than understanding a station's habits. Frequencies are merely an aspect of a station's entire profile and depending on the station, its precise recording can range in usefulness from very significant to totally worthless as far as prediction is concerned.

We must adopt a Numbers Station mode of thinking, which gradually becomes instinctive. If we don't, then our monitoring has no method and finding a station becomes a matter of chance and we may never hear a regular monthly transmission in a lifetime!

Luck certainly does play a part, but of course, we can't rely on it. Once we get to know a station's habits thoroughly, we learn to think in the same - often bizarre way as its operators and an intuition develops which can be very useful, however unscientific.

Good listening! Keep the logs coming in.

ENIGMA Booklet

Since we mentioned this in the last article, there have been many enquiries. For those of you who have not yet written in about this, we hope to have the booklet ready by late October, It should cost no more than £2.50. All ENIGMA members will be informed in advance and we are also sending details to all nonmembers who have

written in.

🛛 PETER BOND c/o EDITORIAL OFFICES, BROADSTONE 🕥 🖬 E-MAIL: milair@pwpublishing.ltd.uk

∕IılAır

n interesting selection of letters and electronic mail this month with a very noticeable, underlying theme. It is obvious that some of you have been rather disappointed with the three main airshows that have taken place during 1998. Some of my correspondents have felt that Mildenhall, Yeovilton and even the RIAT at Fairford have been below par compared to previous years.

I visited the latter two and I did think that Yeovilton was not up to its normal standards but Fairford did appear to be up to its traditional blend of colourful schemes and unusual aircraft types and air-arms. I have a couple of reports relating to these shows with more information hopefully to follow in a future column.

Yeovilton Show

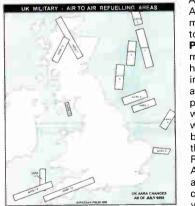
Thanks to Tony, Bill P and one anon, the following frequencies were noted in use at Yeovilton on Thursday afternoon, Friday and Saturday. Approach 369.875, 127.35/Radar 338.875, 339.975, 123.3 (NATO Common), Tower 372.65, 122.1 (NATO Common), Ground 311.325, ATIS 379.75. AIR/AIR and/or Operations frequencies noted were: 276.25/800 Squadron, 259.8/899 Squadron, 291.9/847 Squadron? Also heard on the Thursday was the h.f. operations frequency 8.977MHz.

RIAT Fairford

Not much new noted during a brief listening session at RIAT 98. IAT Tower was once again on 121.175 and 337.575, 119.15 was Ground Operations with u.h.f. Ground Ops on 259.975. The old Command Post frequencies of 307.8 and 371.2 appear to have definitely been withdrawn as none of my correspondents heard them in use. There is one report of the Operations Dispatch frequency being used on 379.475.

Air Refuelling

In reply to several correspondents, including Dave G, I have attempted to piece together the changes to the Air Refuelling



Areas, I am most grateful to Photavia Press who at my request helped with information and kindly provided me with a map of what they believe to be the new Air Refuelling Areas. As always, any comments would be

welcomed and if you note any frequencies in use with these changed areas, please let us know.

The latter part of 1997 saw a change to the Air Refuelling areas with Area 6A (North Sea) being withdrawn. This has now been followed, in mid-July this year, with what appears to be a rather complex series of changes but is actually fairly straightforward. The changes have involved the moving of one area, name changes to existing areas and some areas swapping names.

The July changes are as follows: AARA4 has had its location moved further to the east in the North Sea so that it's now much closer to AARA 3. AARA4 used to be split into North (AARA 4N) and South Areas (AARA4S) and it is the old north area which has been moved and renamed AARA4. The old southern area AARA4S has been renamed AARA5. AARA5 has been renamed AARA7. AARA7 has been renamed AARA 10, AARA 10 has been renamed AARA14. AARA6 has been renamed AARA8 and AARA8 has been renamed AARA6.

Gasp! - I trust you all understood that - it does make sense - honest! Hopefully the map will make it all clear, it can be seen that the Areas now run numerically in a clockwise direction starting and finishing in the North. One item of note, the old AARA10 has become AARA14, which as far as I am aware is a new allocation as the old system only went up to AARA13.

UK Military Area Radar

Starting from this month, I intend to review the frequencies in use with Scottish and London Military. There is little doubt that the gradual reduction of operational aircraft, squadrons and airfields within the UK over the past ten years has lead to a reduced number of frequencies in use by the military

As a consequence, the list of London and Scottish Military frequencies in use seems to get smaller every year. We start this month with Scottish Military Radar, London Military will follow in a future column - If anyone has a recent (1998) list of London Military frequencies and transmitter sites could they please send in a copy - Thanks.

Scottish Military

My thanks go to an old friend and two anonymous readers who have kindly sent in the latest situation with Scottish Military frequencies. Apart from the distress frequency 243.0, there are currently just twelve frequencies in use, they are as follows:

Frequency 134.3 134.475 231.625	Comment Initial Contact Frequency
231.025 249.475 252.475 258.0 259.175 259.725 268.575 268.575 268.925 292.675	Initial Contact Frequency
The transmitter alloca	ations are as follows:
Lowther Hill Mangersta Windy Head	134.3/249.475/292.675 134.3/134.775/249.475 134.3/134.775/ 249.475/252.475/259.775
Rhustaffnish Craigowl Hill	134.475/259.725/268.575 134.475/259.175/ 268.925/292.675
Great Dunfell High Buston Fitful Head Stornoway Tiree	252.475/259.775 134.775/259.175/268.925 231.625/258.0 231.625/258.0/259.725/268.575 249.475

I found only one possible query, can anyone confirm when 249.425 was withdrawn from use by Scottish Military? I have a record of it in use during mid 1997

8.33 Update

Why is it that bureaucrats have to invent amazing names for a group of people who sit round a table to discuss something? Anyway, the Eurocontrol 8.33 PMC met on the 23rd July to discuss the delays to the introduction of 8.33kHz spacing (PMC = Project Management Cell!!!). The outcome, as expected, was that the introduction within Europe will now be delayed until the 7th October 1999.

Seven countries will be the first to introduce the new spacing, they are: Austria, Belgium,

France, Germany, Luxembourg, Netherlands and Switzerland. This is, allegedly, the final delay and no further extensions to the deadline will be made to allow the airlines to re-equip their

aircraft. The UK is now expected to convert during the latter part of the year 2000, although having spoken to the CAA, it seems that initially very few London Control frequencies will be changed.

N225SF


In reply to my request for information regarding the aircraft registered N225SF, I have had a reply from Peter H in Staffs. He writes that the aircraft, thought to be a C-130 operating for the US Military is on the US register as a Gulfstream 1159 owned by the Chevron Corporation. So not such a mystery as first thought?

A Plea

Lastly, I hope you don't mind but I have included a brief note to help a long-standing friend who is now disabled. His car, which is specially converted for him to drive, was broken into at the RIAT at Fairford this year. His vehicle was immobilised and consequently safe but unfortunately his car radio and his scanner, Icom IC-R100, were stolen. He has tried in vain to replace the lcom but without much luck, it seems they are quite rare second-hand. If anyone has an IC-R100 they wish to sell please contact me via SWM and I will put you in touch with him - thanks. See you next month

World Radio History

INNOVATION FOR THE NEXT MILLENNIUM MAIL ORDER HOTLINE 0171-637 3727 Eax: 0171-637 3728 E-mail: sales@sun-rise.co.uk 229 Tottenham Court Road, London W1 All prices include VAT. Next day delivery available			
Alinco DJ-190 \$149.99 Alinco DJ-541 \$99.99 Icom ICT-7E \$279.99 Kenwood TH-22E \$209.99 Alinco DJ-G5 \$269.99 Yaesu FT-50 \$Call Yaesu FT-11 \$Call Alinco DR-140 \$219.99 Alinco DR-140 \$259.99 Yaesu FT-8100R \$Call Yaesu FT-3000M \$Call	GARMIN GPS 12 \$129.99 GPS II+ \$209.99 GPS 12XL \$204.99 GPS 48 \$229.99 GPS MAP130 \$434.99 GPS MAP135 \$Call GPS MAP175 \$Call GPS MAP230 \$Call GPS III new \$Call	MAGELLAN GPS GPS Pioneer \$89.99 GPS 2000XL \$139.99 GPS Tracker \$219.99 Color Trak \$279.99 GSC 100 \$1349.99 NAV 1200 \$229.99 NAV 6000 \$569.99 NAV 6500 \$739.99	NIGHT VISION from &1 99 USR PALM PILOTS from &1 99 DIGITAL CAMERAS from &1 99
Icom IC-207H \$439.99 Icom IC-2T10H \$494.99 Icom IC-W32E \$349.99 Icom IC-T8 \$Call VISA MosterCord	SCANNERS Welz WS-1000 \$209.99 Icom IC-R10 \$259.99 Uniden 2-0XLT \$169.99 Uniden 60XLT \$49.99 ce somewhere else, give to	Yupiteru MVT-9000 \$319.99 Yupiteru MVT-7100 \$199.99 Uniden BC-80XLT \$89.99 AOR AR8000 \$289.99 Alinco DJX-10 \$289.99 Yupiteru MVT-3300 \$154.99 Usiteru MVT-3300 \$154.99	AOR AR3000



RadioSport Ltd • 126 Mount Pleasant Lane • Bricket Wood • Herts • AL2 3XD Tel: 01923 893929 Fax: 01923 678770

Short Wave Magazine, October 1998

ROGER BUNNEY, 35 GRAYLING MEAD, FISHLAKE, ROMSEY, HANTS SO51 7RU

Satellite TV News

his month's column format has changed somewhat due to personal 'happenings' which I've detailed informally later, though the satellite strand is maintained...
 Checking out the skywaves evening of August 11th, I ventured onto Intelsat K @ 21.5°W and found 'c/t/n test transmission'



Fig 1: News reporter awaits a live broadcast from Drumkree, NI, in the rain, via the French *Telecom 2B* satellite.



Fig 2: Intelsat K and the opening montage prior to a news footage transfer into the UK.



Fig 3: Yemen TV via Arabsat 2A @ 26°E in C-Band.

@ 11.682GHz vertical analogue. Unusual for such a European activity (using PAL) at past 2200 hours and I continued to monitor the downlink. At 2230 up came a caption showing it was in fact a corporate rehearsal for BP-ARAMCO Various 'media' activities followed including sound tests, camera angles and lighting adjustments. This followed the announcement earlier that day of the World's largest take-over between these two oil groups and the knock-on effects could well be profound particularly in the employment (or lack of) sector as the groups merge into a single operation and 'rationalise' much of their administration.

Unfortunately, the next day I was away from home and missed the all important transmission - did anyone see this presentation?

Intelsat K again at teatime of July 28th and a caption 'SOHO 601' and on colour bars 'TSG-601' suggesting a London based facility company. Hovering on the downlink 11.678GHz vertical appeared a series of commercial playouts and repeats for 'Loose Rabbit', a string of video commercials with running times of 15 seconds, 30 seconds, etc. For 'Loose Rabbit' fans the London number 0171-439 2730 as appeared on the screen could be an anoraks dream!

Copy deadlines meant that several interesting sightings were missed last column. July 13th and the Orangemens' March in Northern Ireland was given high exposure news coverage - that morning a city march from 0900 hours was carried live on Intelsat K (I assume this was ex Belfast) though most of the action seemed to concentrate in the small town of Drumkree.

There was the Orangemen's encampment in a field under careful observation by the UK forces and local police who were camped in the next field, large tents, kitchens and a fleet of ambulances. Now along these fields ran a country road and several SNG (satellite news gathering) trucks were parked complete with uplink dish and small scaffold tower for their reporter/live feeds, etc.

Various live reports were noted mainly on the 5°W and 3°E Telecom birds identing as 'C4 O/B Unit', 'UKI/31 (ITN Mobile Edit)', the familiar NI based 'UKI 120 DGSP' and oddly 'Army Camp Stores'! This same day saw the start of the *Tour de France '98* from Cork in Southern Ireland and remarkable air shots were carried live via *Telecom* 5°W at 12.690GHz vertical. The annual *Tour de France* always provides high quality pictures from the most difficult positions - usually moving cars, motorbikes and the air - over the years these OB techniques have reached dramatic perfection.

President Clinton is always good for news and in August came court statements and revelations over suggestions of earlier sex involvement with a member of his junior staff. New England Satellite fired up their SNG truck with a live NTSC analogue feed into Sky News via *PAS-3R* @ 43°W (12.730GHz horizontal) into their 1800 news broadcast (they'd convert back into PAL back at Isleworth).

Our Sandown, IoW campaigner **Roy Carman** has closed down his earth station in Haig Close, escaped from the 'Garden Isle' back to the mainland and is currently rebuilding the satellite system in Dorking, Surrey. His final reception notes from that sunny isle has a taste of radio - July 15th and on *Eutelsat II F4*, 7°E @ 11.175GHz horizontal Roy saw footage of and music from Essex-FM @ 96.3MHz, the use of computer technology in driving that station and equipment control...then on July 20th, same satellite, the control room of 'Pirate FM' and related broadcasting activity...its now July 28th and again *II F4* and footage of 102.4 'Wish FM' with their cleaner listening to programme output.

July 30th and Orion-1 @ 37.5°W with a corporate presentation, the quarterly meeting of the 'Tivoli' company with live hookups between Slough, Austin (Texas), Raleigh, Rome, Santa Clara and Indianapolis - this on 12.668GHz vertical. Unusual these days to see analogue TV on this bird!

Finally, congratulations to our Chonburi, Thailand contact **Alan Smith** who has recently married and moved 'down the road' - his 3m dish is currently being re-erected. Alan is subscribing to the local DTH digital TV service using a 600mm dish and receiver model ABS 9877 from the 'Sun Moon and Stars' company.

The 28 channels (@ £15 a month) includes BBC World, which suffers the 'nasty habit of freezing the video' and breaks in the audio, Alan suspects a too low data rate and has written to the Beeb.

On A Personal Note

After much delay and indecision I have bought a digital satellite receiver with latest software as of mid August, hopefully I can master the new technology. I opted for RSD's OMD 300 - it's UK made (in Stirling) and the company were happy to provide full information, technical data and software upgrading instructions - unlike another well known UK based company that are sourcing their badged digital receiver offshore and wouldn't even supply a leaflet - business must be good!

A recent hospital op' and a period away from the daily slavery has enabled me at long last to fit my original 1.5m dish with a 4GHz C-Band LNB (17K noise, £60 new), feedhorn (£10), support struts (nil) and fire the system up - signals first time!

To change from left to right hand circular I'm having to

August which offers 14 Ku-band

Portugal's CABO are

the Via Digital platform across Iberia as from September 1st including a sports channel 'Sport

TV'. Canal Satelite Digital with Canal+ Espana are working with CNN to offer a 24 hour Spanish language version 'CNN Plus' with

group at CNN HQ in Atlanta.

include national broadcaster TVP

Maidstone, Kent based digital

joining with Jean-Claude Darmon

open their 24 hour news channel

1999 - they're actively seeking an

opening this Autumn and the

opening this Autumn.

journalists in Madrid and backup from a dedicated Spanish

Polsat TV and Canal Plus Polska are joining forces in a

It's been a quiet summer at the Kourou launch facility with

no launches in four months from last April, no fault at the facility but problems with the satellites themselves. Eutelsat's

W1 bird suffered fire damage at the French Aerospatiale factory, PAS-7 is having more back-up checks made and the

ST-1 satellite is being modified and upgraded. Arianespace

11 years.



Fig 4: Test card prior to programmes on Arabsat 28 @ 30.5°E in C-Band.

trudge out into the snow and twist a PTFE section within the waveguide but otherwise results are impressive, considering the size of the dish - rather undersized for C-Band work. Trawling across the Clarke Belt and Arabsat 2A @ 26°E provides very strong signals from various Middle East domestic channels such as Saudi, Kuwait, Syria, Egypt, Doha and even the Yemen TV service.

TV Mauritania appears on Arabsat 2B @ 30.5°E which opens with news at 2000UTC, a sparklie signal though almost clear with bandwidth reduction - this on an old manually tuned 7dB threshold receiver. I can track from about 50°E round to 27°W further West and it's screened by the 1.2m dish.

Next job is to fit an active splitter and feed a 2nd 'modern' a 3dB threshold extension receiver - results should dramatically improve. It shows that you can work C-Band effectively without a mega dish and bank balance. One problem on the original dish circa 1987 was the very noisy 600mm actuator arm (motor drive), not unlike an old car trying to start as the drive tracks the dish, more complaints upcoming from the neighbours - memories of the planning enforcement officer of last year!

I stripped down the motor and then having found the brushes and springs that immediately leapt out into the long grass, greased and re-assembled the thing - with much difficulty - and it still worked, the arm and motor was wrapped in swathes of bubble-wrap and an overcoat of a black dustbin liner. Result was a vastly quieter motor and sufficient to keep the neighbours sleeping through the night. Progress reports to follow ...

Orbital News

Arabsat are preparing a free-to-air package (FTA) for the 13°E Hot Bird 4 slot based on the Scientific Atlanta PowerVu digital standard. Arabsat will receive via satellite the domestic channels from across the Arab World and uplink the total package from Tunis - intended for the Arabic community across Europe.

NRK, Norway has signed with Canal Digital to provide both NRK1, 2 services on their digital platform in both analogue (D2MAC) and digital. A new D2MAC smart card will include NRK, TV2, TV Norge and Kanal 5 - TV Norge will go D2MAC shortly and drop analogue on 1°W.

There's plenty of transponder capacity at the Scandinavian 1°W hot spot at this time and the decision to proceed with Thor-4



still reckon to launch 11 birds this current year. Press releases...Intelsat's 805 bird entered service at the end of July at 55.5°W running 41.5dBW at C-Band over 28

transponders (1.5m dishes!) and with 3 Ku-band transponders @ 52dBW - bird is intended for 'multimedia solutions to the Americas and Europe'. Eutelsat have ordered up a ground stored satellite from Matra Marconi as a spare should any of their orbital fleet fail.

Eutelsat dispute the ITU decision in not recognising Eutelsat's claim for their Europesat-1 bird to slot at 29°E. The ITU say that they've been too long in utilising the 29°E slot.

SYDNEY MCP

AND CHECK

2 9650 1240

LID OF FEED

Meantime, SES Astra are still using the 28.2°E slot and Eutelsat claim that SES operate at that slot in breach of ITU Radio Regulations and without permission.




Fig 5: News announcer for TV Mauritania at 2000 hours UTC.



Fig 6: Rear view of my C-**Band LNB attached to** feedhorn. Note the F-type **Plug is carefully** wrapped with algamating tape to ensure waterproof connections.



NINE NETWOPH

1998

A.G.P.

Fig 7: Hispasat 30°W TV-3 identification.

> Fig 8: Arianespace caption ex Kourou launch site after the Eutelsat Hot Bird 4 launch. Fig 9&10: Examples of Australian news feed package idents via PAS-4@ 68.5°E.



Airband

he day after this issue of SWM is published, September 25, the Red Arrows are scheduled to display at Cranwell. Last-minute cancellation is always possible, not least because the 'Reds' are theoretically a combat-ready shadow squadron.

Information Sources

If in doubt, try 'phoning the free information recording **(0500) 354802** after 1900 local the night before. *Red Arrows* displays are notified for the purpose of temporarily restricted airspace. Royal Flights are also notified, tie this information up with the *Court Circular* or similar royal diary in a quality daily newspaper - and you can find out where the Queen's going!

The Radiocommunications Agency is the regulatory authority for radio usage in this country. They publish various guides, free of charge, from their library (telephone **0171-211 0502/0505**).

I obtained a copy of RA255 United Kingdom Table of Radio Frequency Allocations Part 2 (28-470MHz). Officially, the military airband doesn't exist! There is an obscure allocation for 'government' and 243MHz emergency locator beacons are specifically mentioned.

My Airband Factsheet is now on Issue 8. Please, I don't have a photocopier so I can't send out Factsheets - even though people keep asking me for one! Instead, send a pre-paid reply envelope (to hold two A4 sheets) to the Editorial Offices at the Broadstone address given on the masthead (contents) page of this Magazine.

A satisfied customer is **Andrew Green** (Barnsley) who particularly appreciated the supersonic routes included with the *Factsheet* as a bonus. I believe that my supersonic routes chart is the only one available to enthusiasts. Andrew also equipped himself with some official publications, as suggested in the *Factsheet*.

One publication, the *En-Route Supplement* from the RAF, no longer lists Finningley. Andrew thinks that the airfield still looks in good condition. It's probably on a care and maintenance basis, then. There's a suggestion that Doncaster Council will turn it into a civil airfield, competing perhaps with Sheffield.

Surprisingly, many currently active military bases welcome civil traffic. Sign of the times that they're desperate for the revenue generated by the landing fees! Northolt is a good example. Beat the crush at Heathrow.

So far, I've been less than impressed by the Internet. Finding information can be hit-and-miss as well as time consuming (for that, read expensive). When searching, unconnected advertisements suddenly clutter the screen without so much as a by-your-leave.

However, if you know that an information provider has put exactly what you need on the Internet (and you know where to find it!) then a purpose is served. Like all new technology, it is a valuable tool when suitably applied. It is not the universal answer to every conceivable problem.

In Runcorn, **Peter Thornhill** has been accessing Entrix Aviation at http://www.entrix.co.uk/aviation/ He pays £4.95 a month but doesn't say to which service provider. Then, there's the 'phone bill to think of. Peter also sends examples of NOTAMs http://www.notams.jcs.milhome.html, weather observations for certain airports

http://www.phd.nl/aviation/wx/ with satellite pictures included, navigation warnings

http://www.ais.org.uk/nav/nav.htm and aerodrome information http://www.ais.org.uk/aero/aero.htm Airline timetables are also to be found.

Long time, no hear from pilot friend **Bob de Savigny-**Bower. He tells me that http://www.totavia.com/BCaviation/etc.htm enables realtime monitoring of US air-traffic control. You didn't say which airports are included, Bob.

Teletext, in particular BBC2 *Ceefax*, can be nearly as fast as the Internet on a good day (only joking!). Page 475 warns of the hazards of travel to certain distant lands. There's a reference to airways which overfly places regarded as dangerous and you can cross-reference these to a high-altitude radio-navigation chart, if you want a bit of excitement. Chart suppliers are listed on the above-mentioned *Factsheet* and I only mention those that sell by mail-order to the public.

Radio Procedures

When instructed to climb, descend or turn, controllers make certain assumptions. Climb or descent should be at 500ft per minute (as measured on the cockpit Vertical Speed Indicator, VSI). A different rate must be agreed or, as we are reminded by *AIC* 71/1998 from the CAA, the controller will find that the aircraft no longer follows the expected tactical plan - and might conflict with other traffic as a result.

Turns are conducted at Rate 1 (would take two minutes to go full circle). It's a standard training drill to enter a turn, hold Rate 1 on the Turn and Slip Indicator (or Turn Co-ordinator) and not lose height or much airspeed! Go on, try it!

Modern large airlines often don't simply use the flight number as the callsign. For example, flight BA5 goes London-Tokyo by B.747 but the flight with callsign Speedbird 5W goes to Houston.

John Weir (Edinburgh) asks about callsign structures. A typical callsign has a name to designate the operator, e.g. Speedbird for British Airways, then a number, for the actual flight and finally an optional letter.

What the airlines do with the letter is their business and is frequently confusing! Sometimes it represents the point of origin or the destination. Britannia designate outward sectors as A, returns as B (e.g. Britannia 98 Alpha would be an outward). They also change frequently - even on the spur of the moment - to cope with operational needs.

I couldn't trace Northwest 9881 or United 9499 as neither callsign matches a flight number, so can anyone else tell me (and John) what these are? The callsign 'County' is unhelpfully listed as County Air Services Ltd. and not having had any dealings with them I can't tell you any more, John.

The official civil callsign list is *Designators for Aircraft Operating Agencies, Aeronautical Authorities and Services.* Published by ICAO, you can buy it from the CAA whose address is on the *Factsheet*. Before you all rush to get one, I warn you that it's expensive!

A possible source of flight numbers is the list sold by Len Woolley, 3 Furze Gardens, Morwenstow, Bude, Cornwall



Abbreviations

- AIC Aeronautical Information Circular
- B. Boeina
- CAA Civil Aviation Authority
 - feet

ft

- ICAO International Civil Aviation
 - Organisation
- Me. Messerschmitt
- MHz megahertz
- SID Standard Instrument Departure

Canadair Regional Jet. Christine Mlynek.



World Radio History

EX23 9SX, for £3.00 all inclusive. Shown are origin, destination and, if known, the aircraft type. Len points out another convention: even-numbered trans-Atlantic flights are eastbound (except Air France!). He is still working on a computer disc version of his listing.

A Bit of History

Sixty years ago, they made Spitfires in what is now Jaguar's motor works at Kingsbury Road, Castle Bromwich, so I'm told by **John Court** (Birmingham). In July there was a reunion of many of those involved in production of this aircraft, including Alex Henshaw, test pilot.

I wonder if he remembers tests to improve speed? Designed by Mitchell, the Spitfire was intended to be faster (including in the climb and in terms of rate of turn) than any potential adversary. Various versions during the War were spurred on by the need for improvements so as always to maintain the speed advantage. If the Axis forces were equipped with a better Me.109 then Allied Spitfires had to rise to the challenge.

Every bit of speed mattered. Even the exhaust was directed backwards to obtain maximum jet effect. Special flat rivets were specified so as to reduce airframe drag. Conventional rivets have a raised head that sticks out into the slipstream.

Unfortunately, these rivets were difficult to get right and expensive, so the idea was to fit them only where they made a worthwhile difference. They built a prototype with all-flat rivets, then stuck halved dried peas on them. By removing the peas in groups, test-flying after each amendment, it was possible to determine which rivets made a difference to speed and which didn't matter.

Back to the celebrations, I'm glad that Ray Hannah still enjoys flying this type - as he did on this special occasion.

The Spitfire, the supreme performer, was outnumbered by the Hurricane. Axis pilots felt insulted when shot down by the latter but considered their defeat was justified if a Spitfire beat

them. Captured airmen often insisted that it was a Spitfire, not (as was really the case) a Hurricane, that had shot them down.

There's a link to PW Publishing. Our sister magazine Practical Wireless was founded by FJ Camm, whose brother Sidney designed the Hurricane (and other Hawker products).

Frequency & Operational News

I received an anonymous list of frequencies from **Furmanite Engineering**. I'm not sure how to make use of the list as no explanation was given and it just appears to be a copy of a standard publication. Perhaps the sender forgot to include the details? In which case, please write in to the above address (rather than sending a FAX to Broadstone that they then have to post to me!).

Most of the following information comes from Martin Sutton (CAA). East Midlands loses all outer and middle markers. Liverpool SIDs sometimes hand off to London Airways, Manchester Sub-Centre, 125.1MHz. London (Heathrow) SID Midhurst 4F is a revised version of 2F. Manchester Approach 119.4MHz now offers Danger Area Activity Information Service (DAAIS) for EG D304 Upper Hulme (*AIC* 68/1998). Helicopter route HMR 6 (southern North Sea) begins at new point LAGER. In the



London Zone, helicopter route H9 has a new holding point at Feltham.

If you require more details on any of the above, write in and I'll print them here. Don't forget to tell me which month's edition you're asking about! The next three deadlines (for topical information) are October 5, November 9 and December 7. Replies always appear in this column and it is regretted that **no** direct correspondence is possible. Vickers Vimy Replica. Christine Mlynek.





■ JACQUES D'AVIGNON VE3VIA ■ E-MAIL: jacques@pwpublishing.ltd.uk

Propagation Forecasts

How to use the Propagation Charts.

The charts contain three plots. The lower dashed line represents the lowest usable frequency (LUF), or ALF (Absorption Limiting Frequency). The chances of success below this frequency are very slim.

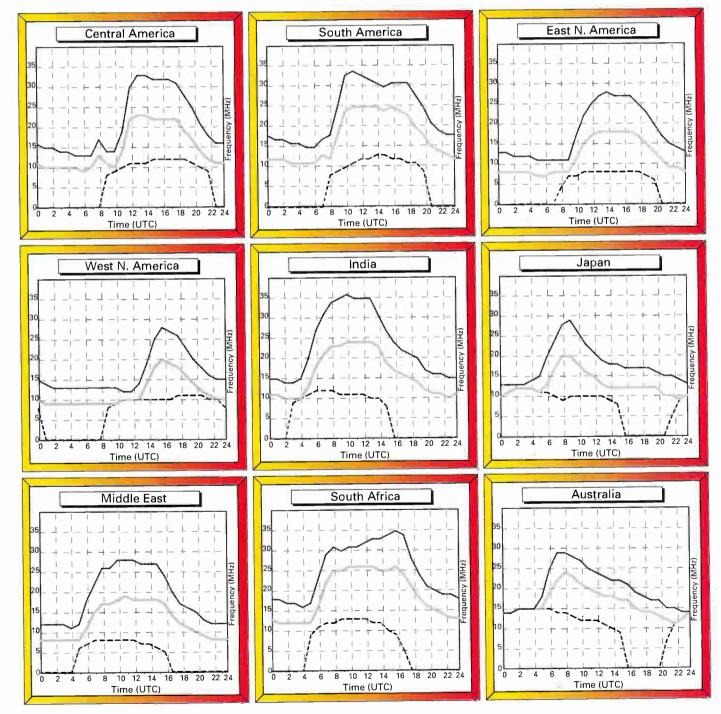
The middle line indicates the optimum working frequency (OWF) with a 90% probability of success for the particular path and time.

Lastly, the upper dashed line, represents the maximum usable frequency (MUF) a 50%

probability of success for the path and time. To make use of the charts you must select the chart most closely located to the region containing the station that you wish to hear. By selecting the time chosen for listening on the horizontal axis, the best frequencies for listening can be determined by the values of the intersections of the plots against frequency.

Good luck and happy listening.

October 1998 Circuits to London

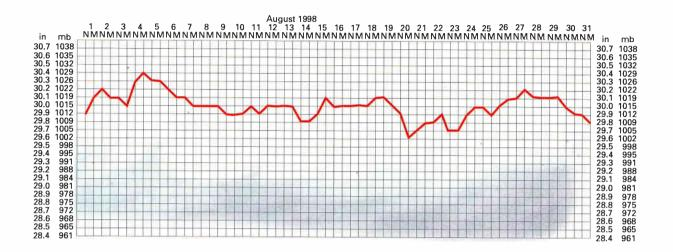


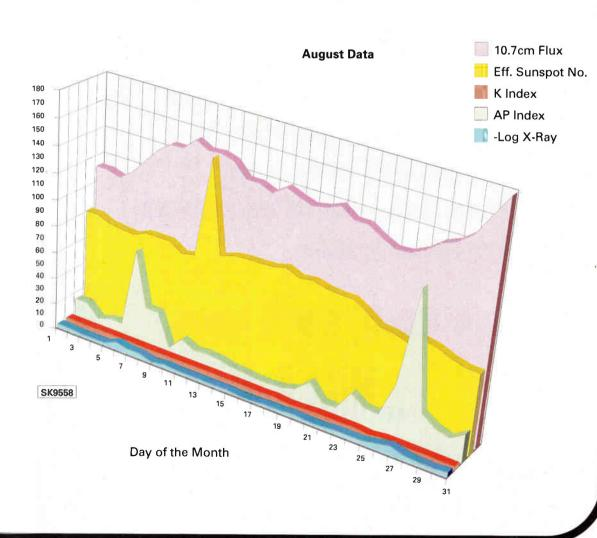
World Radio History

KEVIN NICE G7TZC, SWM EDITORIAL OFFICES, BROADSTONE E-MAIL: kevin@pwpublishing.ltd.uk

Propagation Extra

Ron Ham's barometric pressure chart, taken at Storrington, W. Sussex, August 1998.





guide to the chart

The 10.7cm solar radio flux is used as an indicator of the general level of solar activity. The K and AP indices are measures of geomagnetic activity The K index ranges from zero (very quiet) to nine (severely disturbed). K values of five or greater correspond to geomagnetic storm conditions that can relate to poor propagation conditions. The AP index ranges from 0

The AP index ranges from 0 to 400. An AP of 30 is the threshold for geomagnetic storm conditions.

Coming in
ORBITComing in
ORBITNext Month is our
Weather Satellite Special...

Weather Satellite Image Transmissions Readers' Pictures Report From The RIG Residential Conference PROscan Weather Satellite Receiver Review RIGsat RX2 WXSAT Receiver Review More on Ferrites in Part 3 of Toroids, Binoculars, Rods and Beads by Joe Carr

and much, much more. ...Miss it, Miss Out!

October

World Radio History

e 22nd

ect to char

Timestep

PROsat II is used by most leading Weather Satellite enthusiasts. They have come to rely on the vastly superior features of PROsat II. Features such as 1,000 frame full screen full colour animate, 3D, direct temperature readout, latitude-longitude overlays and country outlines from NOAA, and Windows export make Timestep products preferred by most serious users. All satellites are catered for including the awkward Japanese GMS and the very infrequent Soviet Okean series. All current SVGA cards are supported. NOAA images contain full resolution visible and infrared data in a stunning 2.4Mb file!

If you really are serious about Weather Satellites, phone or write us now for a colour catalogue and find out why the world's experts including Arthur C. Clarke use and recommend our equipment.

Timestep

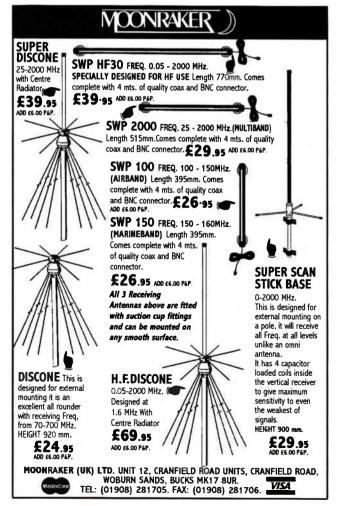


Advanced Weather Satellite users will by now have read about our new TRACK II prediction software. Full screen colour graphics and 6 simultaneous satellites are just some of the amazing features. For the ultimate in detail we offer HRPT digital systems with five 1.1km ground sensors, towns and rivers are clearly visible. For everyday use we also have the PDUS digital Meteosat system that takes 2.5km data every 30 minutes. Timestep PDUS colour animate is used several times a day by Anglia Television because of its very high resolution combined with spectacular colour. Forecasters will appreciate temperature calibrated 30 minute interval images.

A full range of separate Antennas, Preamplifiers, Cables, Receivers and accessories are held in stock.

p PO Box 2001 Newmarket CB8 8QA En Tel: 01440 820040 Fax: 01440 820281

England



JAYCEE ELECTRONICS LTD 20 Woodside Way, Glenrothes, Fife, Scotland KY7 5DF Tel: 01592 756962 • Fax No. (01592) 610451

Opening hours: Tues-Fri 9am to 5pm. Sat 9am to 4pm. Closed Sun & Mon. KENWOOD, YAESU & ICOM APPROVED DEALERS

A good stock of new and secondhand equipment always in stock

NORTHERN SHORTWAVE CENTRE

BLACKDYKE RD, KINGSTOWN IND EST., CARLISLE, CUMBRIA CA3 0PJ Phone/Fax: 01228 590011

David Brown G4KFN New and used short wave receivers, scanning radios, amateur radio equipment and accessories plu's books and magazines.

Hear VLF "Natural Radio" Emissions!

sions from high in the Earth's magnetosphere with the WR3E receiver. WR3E receiver just **\$95.00** + **\$**2.50 P&P (UK) or **\$**5 P&P (airmail).

Includes receiver with telescope with 90 minute demonstration cassette, manual and tips sheet. Size just 11.5 x 6.5 x 3.7cm (excluding whip). Full spees, available.

For details send an A5 sized ME to Simon Collings, Radio Communications Consultant 46 St. Michaels Road, Cheltenham, Gloucestershire GL51 SRR. Tel/Rax: (01242) 514429. E-mail: simon.collings(:: cableinet.co.uk/ Website: http://wkweb4.cableinet.co.uk/simon.collings Vsc, Mastreraea, Eurocoa and Deta cauge screpte.

LAR COMMUNICATION CENTRE Bradford Road, East Ardsley, Nr Wakefield WF3 2DN Tel: 0113-252 4586 Fax: 0113-253 6621

Approved dealers for Kenwood, AOR, Icom, Yaesu and many others. We sell amateur radio equipment, scanners, shortwave receivers, antennas and over 800 accessories. Books, *PW* and *SWM*. Our after sales service is second to none.

We are open Mon to Sat 9.30am to 5.30pm

LAWRENCE HARRIS, 5 BURNHAM PARK ROAD, PEVERELL, PLYMOUTH, DEVON PL3 5QB
 E-MAIL: info.orbit@pwpublishing.ltd.uk
 WEB SITE: http://www.peverell.demon.co.uk

Info in Orbit

ummer 1998 became one of the most active periods for WXSAT monitoring that I can recall in many years. Looking in my log book, nearly a decade ago, METEOR WXSATs were being launched regularly, and often transmitting telemetry on the same frequency as their predecessors - usually 137.30, 137.40 or 137.85MHz. Then we had the NOAA WXSATS (numbers 9, 10 and 11), and could sometimes hear the signal from

one over in the far west, while the next one came up in the far east - also on the same frequency! Today's WXSATs seem better organised.

The biggest improvement that I have noticed is the change in communication between users - you, me and thousands of others - and the official organisations which operate the satellites. The Internet is one facility which has made this possible.

Another change is the helpfulness of the operations and planning staff closely involved with controlling the satellites. My enquiries of staff involved with the *RESURS* project have been remarkably fruitful. **Ippolitov Vitaly** and **Olga Tarakanova** have provided valuable information about the equipment on-board *RESURS 01#4*, part of which I am including this month.

Current WXSATs

NOAAS-12, 14 and 15 transmit continuous imagery. The v.h.f. antenna problem on NOAA-15 originally threatened to prevent most a.p.t. users from receiving good quality images. It had not deployed correctly, resulting in transmission of a very weak a.p.t. signal.

Those using standard equipment (as compared to the use of large antenna arrays, usually the province of professional receiving stations) received poor telemetry. Then the antenna effectively fixed itself in June when it 'flipped' into place. Since that date, I (and everyone else) have received superb images - see **Fig. 1**.

METEOR 3-5 resumed transmissions on 137.85MHz after a period of silent running. SICH-1 and OKEAN-4 (a.k.a. 1-7) have been heard making a few brief transmissions, but I have not obtained an image.

The new *RESURS 01#4* made a few early transmissions on 137.30MHz until about 16 July, when further data transmissions were heard on 137.23MHz. It is scheduled for testing during a two month period. I logged a short transmission on 137.40MHz at 0945UTC on 29 July, and a day's operation on 6 August - see **Fig. 2**. It resumed transmissions on 137.40MHz on 10 August. A new schedule for transmissions from the European geostationary WXSAT Fig. 4: *RESURS* satellite.

METEOSAT-7 was introduced on 15 July, but the changes listed are for those with Primary Data User Systems (PDUS). At the time of writing, my own PDUS system is not yet operational. Across the Atlantic, the American *GOES-9* WXSAT was taken off active duty and replaced by *GOES-10*.

RESURS - All Revealed!

It would be easy to believe that the METEOR series was the main Russian imaging constellation. I still have some tape recordings of *METEOR 1-30*, one of the best of the early imaging satellites that I have seen.

The first in the *RESURS* series, *RESURS-01* was launched on 4 November 1994 into a circular, sunsynchronous orbit, from Baikonur cosmodrome (Russia), that averaged 678km high. It carried two types of imaging hardware, but transmitted its data in digital form on 8.192GHz, so did not attract the attention of amateur satellite enthusiasts. The onboard equipment was named MSU-E and MSU-SK, the former obtained high resolution imagery comparable to that from *LANDSAT*.

Olga Tarakanova of the R&D Center ScanEX, in

Table 1

Average orbit height	835km
Orbit inclination	98.05°
Earth orientation precision	0.167°
Orientation precision by	
velocity vector	0.45°
Stabilization precision,	
not more than	0.005°
Carrying frequency of digital	
data transmission	8.192GHz
Carrying frequency of	
analogue data transmission	137 - 138MHz
Digital data rate	61.44, 15.36Mbit/s
Common mass of the satellite	3200kg
Mass of useful loading	1000kg
Active life period - minimum	2 years

the CIS, very kindly sent me a complete equipment specification, with information on *RESURS*, including **Table 1** (one of several). The new satellite, *RESURS 01-4* - see **Fig. 4** - is the first in the series to transmit a.p.t., and therefore attract our attention.

Operated by the Commonwealth of Independent States, its main objective is researching the Earth's



Fig. 1: *NOAA-15* 11 August 0930UTC.




Fig. 2: *RESURS-0 1#4* 6 August 2135UTC northbound at night.



Fig. 3: *RESURS-0 1#4* 11 August 1015UTC.

natural resources, ecological monitoring, meteorology and making geophysical observations of the sun for the study of the radiation balance of the Earth. Data transmission is carried out in both digital and analogue forms - a.p.t. (See **table 1**, below, left)

The scientific equipment includes the following: Multispectral scanner of high resolution MSU-E (two complete sets) for Earth observation in visible and near infra-red spectrum.

This scanner uses three sections of the spectrum (0.5 to 0.6, 0.6 to 0.7 and 0.8 to 0.9µm). Immediately below the satellite (its nadir) the scan (swath) width is 60km by 500 - 600km with a resultant ground resolution of 30m along the flight direction and 33m across. Also carried onboard is a multispectral scanner of middle resolution MSU-SK (two complete sets) for Earth and cloudiness observation in visible and near-infrared spectrum, also television apparatus MR-900M for cloudiness and Earth observation in visible and near-infrared spectrum with spatial resolution 1.6 x 1.8km.

As has become common practice for many satellite launches, a number of smaller satellites were included in the *RESURS* launch. Further information on *RESURS 01#4* will be included in future columns, my grateful thanks to Olga and her colleagues at ScanEx for providing extensive information.

East & West Extremes

Two NOAA images from **Bob Cobey** reminded me of the 'extremes' that can be seen from the east and west sides of Britain, from images transmitted by the polar WXSATs. **Figure 5** was received by Bob during July, from a six-degree elevation pass of *NOAA-15*. His QFH antenna is loft-mounted and the picture clearly shows both the Black Sea and the Caspian Sea < enhanced with artificial colour.

On the eastern side of Britain, those with a clear eastern horizon may be able to receive low elevation passes from WXSATs at the extreme limits of UK reception. Similarly, for those on the western side, views of Northern Canada and the mid-Atlantic are possible.

Figure 6 shows the extreme north-west limit that I can see from Plymouth (UK). My western horizon is perfect - we live on a hill with a clear view to the west. Unfortunately, my eastern horizon is limited by houses on the east side of the hill. Consequently, my images are limited to coverage as shown. I would be very pleased to hear from readers who have comparable (or better!) views. Let's see those pictures!

Sicilian Volcano Eruption

"Early in July a tremendous heat wave affected the Mediterranean region and a cloudless sky promised a good view from the satellite". Thus wrote **Peter Schoen** of Helmbrechts, Germany, a regular correspondent to 'Info'.

Peter operates an h.r.p.t. system (high resolution NOAA pictures) and had a rare opportunity to

collect high quality image data from *NOAA-15* at 1732UTC on 1 July. At that very time, the Aetna volcano on the island of Sicily erupted - for one day. Peter kindly sent a set of

pictures, including **Fig. 7**, the channel 2 image in which smoke can be clearly seen blowing from the volcano. Just one day later, the drama was over and the images showed a heat excess but no further smoke.

Maplin System

A letter from **John Jardine** included an image taken with the Maplin WXSAT system that John had constructed - the first that I have seen in a very long time. John lives in a ground floor flat, so antenna positioning was a difficult problem.

Some 10 years ago John tried the MK1 system, but did not have much success, even using the tape recorder facility that allowed live data to be recorded for later playback under controlled conditions. Last year, after again reading this column, John opted for the ready-built and tested Maplin system

Figure 8 shows John's crosseddipole, a single set of dipoles with no reflectors, this is the antenna retailed by Maplin for use with their satellite receivers. Despite the limited effectiveness of his antenna, John reports receiving a clear signal from the NOAA WXSATs for about ten minutes, and sent **Fig. 9**, a *METEOR 3-5* image.

John comments that the system accepts up to 781 lines of data (used at 120 lines per minute), and produces a 250KB file size which can be saved in 'tiff' format for transfer to a graphics program. **Geoffrey Anderson** of Weobley in



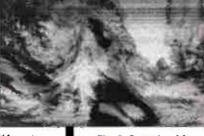


Fig. 6: Greenland from Plymouth.

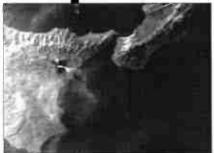


Fig. 7: Sicily - volcanic activity image by *NOAA-15* from Peter Schoen on 1 July.







Fig. 9: *METEOR 3-5* image on 9 May from John Jardine.

Herefordshire sent two images taken using a Dartcom receiver, with output fed directly into an SB16 sound card fitted into his computer. The 'WXSAT' program was used to decode the image via the sound card.

The antenna used for WXSAT reception is a 10element, vertically polarised 2m beam, manually tracked from information obtained from *WinOrbit* which Geoffrey has displayed on the screen at the same time. The 10-element antenna normally gives a good signal from horizon to horizon except for high angle passes, when Geoffrey suffers drop-outs at elevations angles of about 45°.

Geoffrey has just built, and now operates a RIGSAT RX2 WXSAT receiver with a standard turnstile antenna. He comments that the combination produces "wonderful results", but in this instance, cannot capture the satellite much below 10° elevation. **Figure 10** shows sunglint in the Mediterranean sea just below Italy.

University Student Projects

Andy Pritchard E-mailed me from Staffordshire where he is at university. They have an automated WXSAT receiving system made by Dartcom. It receives satellite transmissions using automated tracking software which is updated over the Internet - an increasingly popular method.

The antenna used is a dual cross dipole mounted on top of the octagon building which towers over Beaconside, Stafford. They use a 1m dish for collecting METEOSAT Images. The receiver is computer controlled and selects the satellites in sequence.

Andy's project is an automated system which recognises frontal systems on the images, and adds colour to the various 'fronts'. It then superimposes them on an appropriately timed METEOSAT image. The actual image that Alan sent was a near infra-red image from NOAA-12 which needed contrast expansion for inclusion here.

E-mail Correspondence

I welcome E-mails from readers on the Internet. Please remember that I cannot respond if a valid return address is not given! Many people are (understandably) using corrupted addresses to minimise the possibility of 'spam' (unwanted advertising E-mails) being received. If you expect a reply, please check your address is valid.

Shuttle Launch Schedule

STS-95 Discovery is scheduled for a launch on 29 October into a 28° inclination orbit. A comprehensive listing of all Shuttle flights and payloads, together with associated information is available from me as the *Shuttle Pack*. Please include a secure £1 and stamped s.a.e. for the A4 booklet.

Kepler Elements -MIR & Shuttle

- Send monthly Kepler print-outs to many people. To join the list please send a 'subscription' of £1 (secured, plus four self-addressed, stamped envelopes) for four editions.
- 2) You can have the data as a computer disk file containing recent elements for

the WXSATs, and a large file holding elements for thousands of satellites. A printout is included, identifying NASA catalogue numbers (for the WXSATs, Amateur Radio satellites, and others of general interest), ideal for automatic updating of your tracking software. Please enclose a secure 50p with your PC-formatted disk and stamped envelope.

Frequencies

NOAA-14 transmits a.p.t. on 137.62MHz. NOAA-12 and NOAA-15 transmit a.p.t. on

137.50MHz. NOAAs transmit beacon data on 137.77 or 136.77MHz

METEOR 3-5 uses 137.85MHz in sunlight only. RESURS-0 1#4 may transmit on 137.30 or 137.40MHz.

OKEAN-4 and SICH-1 use 137.40MHz (brief transmissions). METEOSAT-6 (geostationary) uses 1691 and 1694.5MHz for WEFAX. GOES-8 (western horizon) uses 1691MHz for WEFAX.

MIR uses 143.625MHz for voice.

Father David Chapman

I receive a number of letters each year from several regular correspondents, and have frequently been touched by the extremely kind comments often made. Reverend David Chapman was one such correspondent, so I was saddened to hear of his passing on 27 February. David was a regular reader of 'Info'. I extend my sympathies to




Fig. 10: *NOAA-14* 9 June at 1231UTC from Geoffrey Anderson.



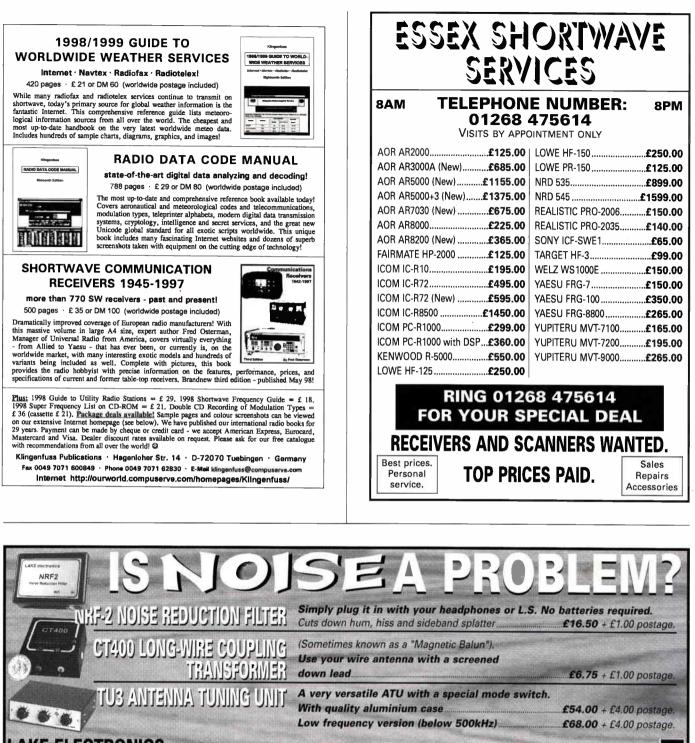
Fig. 11: *NOAA-12* near-infra-red image from Alan Pritchard at Staffordshire university.




Fig. 12: Father David Chapman.

World Radio History

his family.



LAKE ELECTRONICS, DEPT SW, 7 Middleton Close, Nuthall, Nottingham NG16 1BX (Callers by appointment only) Phone: 0115 - 938 2509 E-mail: radkit@compuserve.com SEND SSAE FOR A BROCHURE OF OUR COMPLETE RANGE





MIKE RICHARDS G4WNC, PO BOX 1863, RINGWOOD, HANTS BH24 3XD

ecode

ollowing last month's Decode Special, I thought it might be helpful if I continue the theme with some ideas on what to do next. Whilst it's great to be able to load programs such as JVFAX HAMCOMM and RadioRaft, you will soon find that the basic set-up may not be ideal for your monitoring habits.

What you need is an understanding of how to adjust

3.3.6

J. L.

¥

\$°

5 зŝ,

the basic settings of each program so that they start-up in your favourite mode with all the settings optimised. This might sound complicated, but it really is quite straightforward.

Whilst all the necessary information is usually contained in the disk handbooks that are supplied with the programs, they are not usually written for inexperienced operators, so they can be difficult for the new listener to use. This is often compounded by the natural reluctance of the new

to set the way it operates. Every time you start

HAMCOMM it looks at this file

to see how it should set itself

about any type of simple text

If you use a Windows

program to use is Notepad,

though you can use any basic

text editor providing it doesn't

save any formatting with the

based PC, the simplest

up. This file is a simple text file that can be edited using just

user to mess about with a program after finally managing to get it running!

To help you make the best of your new-found interest I'll try and take the hassle out the customisation by providing some step-by-step examples of typical customised set-ups.

HAMCOMM Speed-up

This is probably the easiest of all to deal with as it relies on a special configuration file



Miscellaneous Settings Menu.

High Definition

Northwood on

4.610MHz.

JVFAX Image for

Decode Listeners' HAMCOMM Configuration

set confirmexit on select port com2 set timercheck off set timezone UTC set timediff -3600 set mode baudot set clockcorr 0 set extendedbaudot on set baud 50 set wpm 20 set autowpm on set afcenter 1360 set afshift 400 set afc off set autounshift on set rxblanklines off set keying normal set wxdecode on set rxbuffersize 512 set rxwindowlines 75 set txwindow off set rxlogfile "startup.log"

text - you can only use Microsoft Word if you specifically save the file as a text file. The author, Django, has made this configuration file

editor.

extremely easy to change thanks to the addition of descriptive comments throughout the file. He is able to do this because when HAMCOMM starts and reads this file it ignores any line that starts with a #. In that way comments can be added at will providing the line starts with a #.

The only problem with the configuration file and its supporting comments is that they are really written for radio amateurs so demand a certain level of knowledge. Whilst it's tempting just to jump in and make changes, there's always a risk that you'll get in a real pickle and not be able to run the program at all.

To help you with this I'll run through a customised configuration file that you may find easier to adapt for your particular style of listening. One of the first things to do is to save the original config file so if you do get in a mess you can always get back to where you started!

A good name to use for this would be old.cfg. Now you need to generate a brand new configuration file that you can set-up with all your preferences. As before, you need a simple text editor to do this.

The first command to enter is 'set confirmexit on'. This causes the program to check whether or not you really want to exit the program and is a useful check to stop you accidentally jumping out of the program. Next we need to tell HAMCOMM which COM port we are using for the interface.

The command to add is 'select port com2' - obviously you need to change the port number to suit your system. HAMCOMM includes a fix command to deal with timing problems that may occur with some systems, but you should normally leave this disabled using the command 'timercheck off'.

Next comes some commands to get the displayed clock into the format you want. I would recommend you use UTC to line-up the displayed time with that used in just about every frequency list. To do this, 'set timezone UTC'. Next you have to tell HAMCOMM the difference between the local time shown on your PC's clock and UTC.

If your local time is an hour ahead you need to show the difference in seconds. So for each hour of difference, you need to either add or subtract 3600 seconds. To tell HAMCOMM to adjust for local time one hour ahead of UTC you need to use the command 'set timediff - 3600'.

Now we start to get into the receive parameters of HAMCOMM. First of all you need to set the mode that HAMCOMM starts with. If you're into press or weather stations you will want standard RTTY so you use the command 'set mode baudot'.

However, if you're into marine band stuff you probably want to start with SITOR so use the command 'set mode ARQLISTEN'. You shouldn't need to use the AMTOR clock correction so set this off with the command 'set clockcorr 0'. You can also turn-on the extended RTTY character set with 'set extendedbaudot on'.

Now we can get on with setting speeds, shifts and the like. The 'set baud 50' command sets the RTTY baud rate and you can enter whatever number corresponds to the speed used by your favourite station. The Morse speed can also be set and I suggest 'set wpm 20' for most commercial traffic.

You can supplement this with the 'set autowpm on' option. When it comes to setting the centre frequency for reception, I suggest you stick with the default setting i.e. 'set afcenter 1360' as this provides a very good starting point.

The shift setting depends very much on the type of signals you monitor with most commercial RTTY using 400Hz whilst SITOR generally uses 170Hz. The command to use is 'set afshift 400'.

If you're using a receiver with coarse frequency steps I suggest to make use of HAMCOMM's automatic frequency control to get the best results. To do this use the command 'set afc on'. In the example I left it turned off.

Another feature that's very useful for receiving text under noisy conditions is the unshift-on-space facility. This causes RTTY signals to revert from figure shift to letters after receipt of a space character. However, if your station sends batches of numbers this can be a real pain, so the choice is yours. The command is,'set autounshift on'.

Another precaution that you may find useful is the facility to suppress blank lines. To do this just enter 'set rxblanklines on'. You can also set HAMCOMM to receive the data in erect or inverted polarity 'set keying normal or reverse'

For the automatic decoding of SYNOP weather data you can use 'set wxdecode on'. To help with the decoding and display of data HAMCOMM uses a small receive buffer.

The default setting is usually fine, i.e. 'set rxbuffersize 512'. HAMCOMM also features a very useful receive buffer window which enables you to scroll back to see information that's scrolled off the top of the screen. You can set the number of lines with the command 'set rxwindowlines 75'.

Another particularly useful command for the listener is the 'set txwindow off'. This removes the screen space that's normally set aside for the transmit text and makes for a much cleaner display area

You can also use the config file to set-up an automatic log file that will capture everything you receive to disk. This is very handy for monitoring those stations that only send data occasionally. The command for this is 'set rxlogfile "startup.log". Let's just finish off, here's a complete config file along the lines I've described here. (See table, bottom left.)

If, like me, you like to listen to lots of different systems, you can create a whole range of configuration files that can be easily loaded via the file menu.

JVFAX Special

Setting up *JVFAX* for optimised performance demands a slightly different approach because *JVFAX* doesn't use a configuration file in the same way as *HAMCOMM*. The technique here is to make full use of the configuration screen that can be selected from the main menu.

One of the first items to optimise is the graphics and printing set-up. Whilst the default setting of 480 x 640 is okay, everything looks so much better if your system can handle 800 x 600 resolution. To do this just tab over to the Graphics box and hit the space bar till the option that suits the capabilities of your PC comes into view.

If you're not really sure what your system can handle, you can either check out the manual for your PC/graphics card or just try the most likely settings. You will soon see if it's wrong and can start again.

If you have some technical background you can even customise the *JVFAX* display setting to match your graphics card. Whilst looking at graphics you can decide whether or not you want true colour images displayed using a different setting than your main display. To do this you just move to the TC-Graph setting and choose the mode you want.

The printer configuration is a question of choosing the highest resolution mode that your printer can emulate. If you're using a printer with a sheet feed you also need to set "Formfeed at end of pict" to yes or you will get pictures spread across more than one sheet of paper.

You will also note that there's an option to enable or disable scrolling. I would strongly recommend you leave this set to enabled. If you don't, any received image will be overwritten as soon as it reaches the bottom of the screen!

For those of you trying to use *JVFAX* with a slow PC, the "Max. interrupt frequency" option is the one you will need to adjust. If you find there are some lines missing from your received images this is probably because your processor is having trouble keeping-up with the demands of *JVFAX*. The solution is to try reducing the "Max interrupt frequency" until the effect disappears.

Next you need to look at "Enable auto lock when ATC is on". If you suffer a high level of local interference then you should set this on as it will prevent the tuning getting confused by interference during image reception. All it does is freeze the a.t.c. setting as soon as the picture reception starts.

Once you've finished with this screen you tab the cursor to the Miscellaneous settings item. This takes you on to a second menu that really gets into the nitty-gritty of *JVFAX* settings.

Not surprisingly most of the settings here are best left alone, but there are a few that can make life much easier. The first to go for is the "initial RX Mode". This setting determines the default mode that *JVFAX* uses when you first switch to FAX reception. I suggest you change this to Wefax576 and once you've completed all this you can press CTL Enter on this and the next screen to get back to the main menu.

Next, you need to select the Mode editor screen to setup the receive modes. The main one to change is Mode 1 Wefax576. Once you have this selected, tab down to the Deviation box and set this to 400Hz. You can also decide whether or not you want the Automatic Tuning Enabled.

As for intensity levels, I suggest you set this at 256 even if you're only receiving black and white charts. I say this because I've found that images received in this mode are much easier to clean-up than basic two level images.

I recently received a letter from a reader who was disappointed with the image quality and wanted to know if there was some better software around that would give clearer images. In my experience *JVFAX* gives very good results when used with the basic comparator interface.

The main reason for poor image quality is likely to be the prevailing propagation conditions and the dreaded multipath distortion which is the scourge of FAX monitors. The only solution is to receive the station using one of the alternative frequencies that all FAX stations publish. That's about it for JVFAX but if you have discovered any neat tricks please write and let me know.

Customised RadioRaft

RadioRaft has really taken the Decode market by storm since its introduction a year or two ago. Like JVFAX, this program lets the operator customise the parameters from within the program so you don't have to play with configuration files.

The changes are stored in a type of configuration file called an .ini file but you must not be tempted to play with this as the parameter data is held in a coded format and if you get it wrong you will end-up in a real muddle. If you don't heed this advice and end-up in a mess the solution is to simply delete the .ini file and restart *RadioRaft* whereupon it will create a brand new .ini file.

Most of the set-up is very straightforward, so I'll just take you through the 'settings' menu that can be found at the top of the main screen. Other than setting the port and interface type, which should be 'AF Interface' for *HAMCOMM* type interfaces, you can set some other important parameters.

The first is the Signal Tracking option that can be set on or off. I suggest you leave this switched on as it enables *RadioRaft* to keep track of any small frequency changes caused by the transmitting signal or the receiver.

Next comes the facility to set what's called the mark/space transition frequency. This is really just another name for the centre frequency. The default setting of 1750Hz is generally about right for most set-ups but you can change it to provide a better match with the pass-band of your receiver.

You could also use this setting to match *RadioRaft* to an external bandpass audio filter. In this case you would just set the transition frequency to the centre frequency of your filter. If you find that every time you decode a RTTY type signal you end-up with the shift set to 1 you can preset this via the settings menu.

HF Interference Threat!

I recently came across a very worrying proposal to provide data communications using the standard mains distribution wiring to carry the data. Whilst this initially sounds like a great idea, there's potentially a huge interference problem that could have very serious consequences for radio hobbyists.

In order to provide high speed data to ordinary customers the systems which has become known as Digital Power Line has to superimpose a hefty 1MHz data stream on top of the mains signal. The data signal is likely to be relatively high power and will no doubt spread harmonics throughout the h.f. bands.

For those that have a data take-off there will doubtless be a filter system to separate-out the mains from the data, however, this is unlikely to be the case for those that don't subscribe. Even more worrying is street lamps which, as far as I can see, should turn out to be excellent vertical antennas radiating interference throughout the local community.

As if this isn't bleak enough, the next steps will be to increase the data rates which will spread the interference even further across the spectrum. The RSGB are taking-up the case on behalf of radio amateurs and have produced a white paper detailing the proposition and its potential effect on the spectrum.

The RSGB, along with other spectrum users, are certainly taking the threat very seriously. If I hear any more detail I'll try and keep you updated through the column.

JVFAX Mode Editor.

Alternate mude: 🔣

. Sevets

intensity

Scau direction

Min. duration (lines) Min. duration (lines)

Printer width usage: Print pictures inver

JU)-FAX 7.1 mode editor screen

EPM ATC

Phasing signal: _____

110

Use (+>, (-> or (spice) to select the take you want to

e editor sessio

ude: 1 Meraksili

Deviation DE-INF-Cit 000 100 110

lisplay whith usage: (%) teceive pictures Invertee

ecute DOS com

color palette/sched. file: and

MILL

(Ctri)+(Enter) to terminat

Readers Special Offers

If you'd like a copy of Hamcomm/JVFAX, etc. l've arranged a very special offer with the Public Domain and Shareware Library (PDSL). They have put together a library set of all five disks for just £12.00, all inclusive. Using PDSL also makes ordering simpler as they accept all the usual credit cards so you can order by 'phone - you don't even have to write a letter. Please direct all orders and enquiries about this disk set to PDSL Winscombe House, Beacon Road. Crowborough, Sussex TN6 1UL, Tel: (01892) 663298 and request library volume: H008739abcde. IBM PC Software (1.44Mb disks): Disk A - JVFAX 7.1. HAMCOMM 3.1 and WXFAX 3.2. Disk B - DSP Starter plus Texas device selection software. Disk C - NuMorse 1.3. Disk D - UltraPak 4.0. Disk E - Mscan 1.3 and 2.0. Don't forget to keep an eye on my Web page for all the latest hot software!

DX Television

ompared with the previous month, July was remarkably tame and predictable. Large doses of Italy provided lengthy periods of reception from private stations TV Napoli (M Napoli) on Channel IA and Radio Video (VIDEO) on E2. The band was also awash with Spanish signals on many dates.

Tropospheric Reception

Minor tropospheric enhancement occurred in early July and also between the 20th and 26th with mainly the usual crop of Benelux transmissions. In addition, Tom Crane (Essex) logged Luxembourg (RTL+ E7 from Dudelange) on the 5th and Germany (WDR-3 E48 from Eggegebirge) on the 17th. Over in Bristol, Stephen Michie noticed a slowfading DR-TV PM5534 test card from Denmark on E3 on the 22nd and comments that normally the signal suffers from severe ghosting when received via Sporadic-E.

Oval Mystery Solved

Earlier in the season a programme in Arabic was resolved on Channel E3 co-channelling with Serbia on two occasions, TV6, a private station in Turkey, was the chief suspect due to the similarity of the logos. However, the station has now been identified as JTV-1 (Jordan) sporting a new logo. The signal originated from the Suweilih 100kW outlet.

Transatlantic Opening

Via Peter Chalkley (Luton) comes some juicy news of a transatlantic 6m opening in early July between Germany and Illinois (USA). A Channel E2 vision carrier was heard but so far there have been no reports of USA TV being received in Europe.

The only time DXers seem to look for transatlantic catches is when Iceland is present, although USA and Canadian signals would tend to arrive from a more westerly direction. The magic time for transatlantic DX is often between 2000 and 2300LITC, although there have been some exceptions. So, always keep a frequent look out to the west even if the band seems dead.

Reception Reports

Vincent Richardson (Dolgarrog) has enjoyed many openings, mainly from

Central Europe and Italy. Of particular interest was a PM5544 test card at 0842UTC on the 18th broadcast by TV Napoli on Channel A.

The identification was 'MUSIC NAPOLI' at the top with 'TELEVISION' below. This may explain an early evening sighting of an unidentified PM5544 seen last year on IA. On the 19th, Vincent logged a low-power relay of ORF-1 on Channel E3 at 1223UTC.

A mystery this season has been a 'YTH' caption

Keep On Writing!

Please send your DXTV and f.m. reception reports, news and information to arrive by the first of the month to:-Garry Smith, 17 Collingham Gardens, Derby DE22 4FS

preceding a news programme on R2. This has now been identified as the Ukraine 1st network. Peter Barclay (Sunderland) received the clock at 1759UTC on the 4th, followed by the news. A striped '1' logo on R2

remains unidentified, although YT-1 (Ukraine) is the prime suspect. Peter Barber (Coventry) observed this on

the 19th and 28th during late afternoon openings. Peter comments that the direction of TVE (Spain) and RTP (Portugal) signal paths usually coincide but on

rare occasions one signal arrives by the apparent direct route and the other from the west! Simon Hockenhull (Bristol) reports a good month although interference from a nearby personal computer is playing havoc in Band I at times. During one opening,

Simon witnessed a classic Sporadic-E opening from Spain on E2 with strong signals accompanied by continually varying ghosting effects.

Overseas Reports

Fig. 1: A Libyan test card.

The Channel E6 Tripoli outlet

has been received in the UK

via Sporadic-E on several

occasions.

Fig. 2: The Moroccan 1st

Network test card. There is

a high-power Channel E4

transmitter in the south of

the country at Layounne.

XII

The Russian G-204 test card has been received by Lt. Col. Rana Roy (India) several times this season. It has been generally a poor one, with only one opening to the Middle East when Dubai E2 was received.

Further afield, Todd Emslie (New South Wales, Australia) has sent a summary of record Sporadic-E successes notched up last December and January, the peak months for activity in the southern hemisphere.

One example was reception from the Philippines when DWWZTV-2 at 55 250 MHz (Channel A2) was identified at a distance in excess of 6000km. Weaker carriers were detected at 55.2505 and 55.2514MHz.

The audio carrier at 59.75MHz was quite clear at times using a D-100 DXTV Converter fed into an ICON R7000 to boost its performance. Samoan TV (KV2K on Channel A2) was received on three occasions by Anthony Mann (Perth, W. Australia) at a distance of 7500km. There are signs of increased F2 activity. Already Chinese video has been detected at 49.75MHz.

Test Cards

The striking thing about this season is the scant showing of test cards. Stations tend to either broadcast round-the-clock these days or show text pages.

Norway displays programme schedules during periods of test transmissions with only rare glimpses of the PM5534 with transmitter identification. Recently however, Stephen Michie (Bristol) was fortunate enough to see a regional NRK test card similar to the one used in Nordland.

The Baltic states still show test

cards, with Lithuania using colour bars and the ubiquitous G-204. Estonia uses both colour bars and the Philips PM5537 test pattern with 'EESTI TV TALLINN' identification.

Countries such as Slovenia, Switzerland and Austria show live panoramas of various holiday mountain resorts with weather details such as temperatures, humidity, wind speed, etc.

Getting Started With DXTV

Paul Glover (Worthing) has been an active short wave listener for many years and hopes to sample TV DXing but is unsure of the basics such as equipment required. A TV or converter such as a D-100 covering Band I (Channels 2 to 4) and a dipole 2.5m in total length is all that is required.

Publications such as DX-TV For Beginners and Guide To DX-TV, available from the SWM Book Store, give full details about the necessary equipment and cover all other aspects of the hobby.




Fig. 3: The Russian G-204 test card. There are many subtle modifications and various identifications depending upon its origin.



Fig. 4: The Russian opening sequence, circa 1988.



Fig. 5: The Russian (TSS) clock caption radiated in the Eighties.



Fig. 6: The test card radiated by the 2nd network of RFO in New Caledonia.

Fig. 7: The Fiji TV test

card.

FM Band Reception

Not much to report this time! Damien Green (County Mayo, Éire) wonders what the 76-87.5MHz spectrum is used for. In Japan, many f.m. stations use it for broadcasting and some Sony receivers available



Fig. 8: Opening caption broadcast by Fiji TV.

in the UK will cover these frequencies. In the UK, various public works communications can be heard in this part of the band.

Damien is seeking a list of f.m. radio stations which DXers have logged from Éire and Europe. Please send any information via the address shown at the top of the column so it can be passed on.

Service Information

Belarus: A new logo in the top-left of the screen is in use. It resembles a thin horizontal line intersected by a thicker diagonal bar.

Ukraine: At closedown the YT-2 network shows programme previews ('1+1' logo in the topright of the screen) followed by colour bars

Information supplied by Stephen Michie (Bristol).



Fig. 9: One from the archives. This Test Slide was used many times in the Fifties and Sixties during **BBC Experimental Colour Television Test** Transmissions.

Sporadic-E Log For July

The collective log includes reports from the following DX-ers:- Stephen Michie, Bristol; Peter Barber, Coventry; Nicent Richardson, Dolgarrog; Peter Barclay, Sunderland; Simon Hockenhull, Bristol; Tom Crane, Essex; Barry Bowman, Manchester. Times shown are in UTC.

Day 1

3

4

5

67

18

19

20

21

22 27

28

29 30

- 2
- Log Italy (RAI UNO) IA; Italy (VIDEO) E2; Italy (M NAPOLI) IA; Spain (TVE-1) E2, E3 and E4 between 1250-2200; Portugal (RTP-1) E3. Italy (RAI UNO) IA; Italy (M NAPOLI) IA; Spain (TVE-1) E2, E3 and E4; Portugal E3; Hungary (RTL KLUB) R2; Germany (ARD-1) E2; Slovenia (SLO-1) E3; Croatia (HRT-1) E4; Norway (NRK-1) E2 and E3; Sweden (SVT-1) E2 and E3; Ukraine (YT-2) R2; Moldova (TVM) R2.

 - Moldova (TVM) R2. Italy (RAI UNO) IA; Italy (VIDEO) E2; Italy (M NAPOLI) IA; Spain E2, E3 and E4 between 1600-2000; Sweden E2, E3 and E4; Portugal E3 and E4; Serbia (RTS-1) E3; France (Canal Plus) L3; Hungary (RTL KLUB) R2; Italy (RAI UNO) IA and IB; Spain E3; Italy (VIDEO) E2; Italy (N NAPOLI) IA; Ukraine (YT-1) R2 with 'YTH' news at 1800. Italy (RAI UNO) IB; Italy (VIDEO) E2; Italy (M NAPOLI) IA; Slovenia E3; Croatia E4; Serbia E3; Austria (ORF-1) E2 and E4; Germany E2, E3 and E4; Spain E2 and E3; Denmark (DR-TV) E3; Lithuania (LTV) R2; Estonia (ETV) R2; Slovakia (STV-1) P2) Gwrden E70 E2 and E4;

 - E3; Denmark (DR-TV) E3; Lithuania (LTV) R2; Estonia (ETV) R2; Slovakia (STV-1) R2; Sweden E2, E3 and E4. Italy (RAI UNO) IA; Italy (VIDEO) E2; Italy (M NAPOLI) IA; Spain E2 and E4; Hungary (RTL KLUB) R2. Spain E2, E3 and E4; Portugal E3; Italy (M NAPOLI) IA. Italy (RAI UNO) IA; Italy (VIDEO) E2; Italy (M NAPOLI) IA; Portugal E3. Spain E2, E3 and E4; Portugal E3. Italy (RAI UNO) IA; Italy (VIDEO) E2; Italy (M NAPOLI) IA; Spain E3, Hungary (RTL Italy (RAI UNO) IA; Italy (VIDEO) E2; Italy (M NAPOLI) IA; Spain E3; Hungary (RTL
- Italy (RALUNO) IA; Italy (VIDEO) E2; Italy (MLNAPOLI) IA; Spain E3; Hungary (RTL KLUB) R2; Corsica (Canal Plus) L2. Italy (RALUNO) IA; Italy (VIDEO) E2; Italy (MLNAPOLI) IA; Hungary (RTL KLUB) R2; Sweden E2 and E3; Spain E2 and E4. Italy (RALUNO) IA; Italy (VIDEO) E2; Italy (MLNAPOLI) IA; Croatia E4; Serbia E3; Russia (RTV) R2; Rumania (TVR-1) R2; Lithuania R2; Czech Republic (NOVA) R2; 17
 - Hungary (RTL KLUB) R2; Spain E2, E3 and E4; Portugal E3; Norway E2; Sweden E2, E3 and E4; Portugal E3; Norway E2; Sweden E2, E3 and E4; Portugal E3; Norway E4; Sweden E4; E3
 - and E4. Italy (RAI UNO) IA; Slovenia E3; Croatia E4; Germany E2; Austria E3; Hungary (RTL KLUB) R2; Spain E2 and E4; Portugal E3; Czech Republic (NOVA) R2; France (Canal Plus) L3; Norway E2 and E3. Italy (RAI UNO) IA and IB; Italy (VIDEO) E2; Italy (M NAPOLI) IA; Slovenia E3; Croatia E4; Serbia E3; Spain E2, E3 and E4 including regional programmes at 1200; Portugal E3; Corsica (Canal plus) L3. Italy (RAI UNO) IA and IB; Italy (VIDEO) E2; Denmark E3; Austria E2a; Spain E2, E3 and E4; Portugal E3; Germany E2; Switzerland (SRG/DRS) E2; Hungary (RTL KLUB). Denmark E3; Sweden E2 and E3; Norway E2 and E3. Italy (RAI UNO) IA; Italy (VIDEO) E2; Denmark E3; Austria E2a; Spain E2, E3 and E4; Portugal E3; Germany E2; Switzerland (SRG/DRS) E2; Hungary (RTL KLUB). Denmark E3; Sweden E2 and E3; Norway E2 and E3. Italy (RAI UNO) IA; Italy (VIDEO) E2; Spain E2, E3 and E4; Portugal E3; Serbia E3; Czech Republic (NOVA) R2; Lithuania R2; Russia (RTV). Italy (RAI UNO) IA; Italy (VIDEO) E2; Italy (M NAPOLI) IA; Spain E4.

 - - Spain E4.

 - NRK E2; Spain E4. Italy (RAI UNO) IA; Italy (VIDEO) E2; Spain E3; Portugal E3.



VINTAGE WIRELESS LISTING

Published regularly containing 100s of out of print and collectable wireless books And magazines. Vintage and value communications receivers, values and compo-neuts for the short wave enthusiast and anateur. Send six first class stamps for next listing or 14 for next four listings or 110 for next four catalogues and eight issues of "The Vintage Wireless Trader" containing our latest aquisitions and subscribers wants and sales. Publisbed at approx six week intervals.

NEW BOOKS

WW2 German/Italian/Japanese Military Equipment Manuals. Facsimile reprint of the original manuals compiled by the War Dept on captured enemy wireless equipment. Volume 1 contains photos, technical data, weights, dimensions and tactical information on German and Italian military receivers and transmitters, etc. Approx 150 pages, large format. Volume 2 covers additional German equipment and contains hard-to-obtain information and photos on Japanese military equipment. Approx 88 pages large format. The two volume set \$35.00 incl. carriage (carriage overseas extra).

The Ultra-Magic Deals by B F Smith. A well researched hook on Ultra codebreaking operations providing a fascinating study of the technologies, personalities and politics of Britain and America's most mysterious secret - the pooling of their cryptological intelligence against Germany and Japan. Includes recently released details of Bletchley Park operations and is one of the few books published on cryptanalytic operations. 276 pages. Published at £17.95. Our price £11.50 P&P £2.50

T1154 Series Transmitter Manual. Contains circuits, technical notes and photos. 54 large format pages. Facsimile copy. \$14.75 incl P&P.

R.1155 Receiver Data. Contains circuits and technical notes. 47 large format pages. £11.75 incl P&P.

Radar. P. S. Hall (et al.) An absorbing and informative study by authors from The Royal Military College of Science. Covers the origin, development and operation of military radar from Chain Home to Patriot, etc. Numerous photos and illustrations of equipment and its principles of operation. 1 Opp. Published by Brasseys Weapon Technology series at \$25. Our price \$7.50. P&P \$2.50.

Eddystone Communications Receiver Data 1950-1970. A facsimile reprint of the circuit diagrams, general description and some service notes for sets from 1950-1970. 50 pages £9.75 incl P&P.

Admiralty B40 Receiver. Contains detailed description, circuits, operating instructions, illustrations, etc. Approx 48 large format pages. Facsimile reprint. £13.50 incl postage.

Callers welcome to our vintage wireless shop by prior arrangement. Lots of interesting items but please telephone before visiting.



Short Wave Magazine, October 1998

VISA

The books listed have been selected as being of special interest to our readers. They are supplied direct to your door. Many titles are overseas in origin.

Book Store

FREE POST & PACKING ON BOOKS MARKED *

LISTENING GUIDES

Airband

AIR BAND RADIO HANDBOOK 6th Edition. David J. Smith.	
AIRBAND RADIO GUIDE 3rd Edition. Graham Duke	
AIRCRAFT RADIO FREQUENCIES & GUIDE BOOK 2nd Edition	
AIR TRAFFIC CONTROL 7th Edition. Graham Duke	
AIRWAVES 98.	
CALLSIGN 98.	
FLIGHT ROUTINGS 1998. Williams	
INTERNATIONAL AIR BAND RADIO HANDBOOK. David J. Smith.	
UNDERSTANDING ACARS	
3rd Edition. Aircraft Communications Addressing and Reporting System. Ed Flynn	
WORLDWIDE AERONAUTICAL COMMUNICATIONS FREQUENCY DIRECT	ORY
2nd Edition, Robert F. Evans	

Datamodes

FAX & RTTY WEATHER REPORTS, Philip Mitchell.	88 pages £11.50	
GUIDE TO UTILITY STATIONS. 16th Edition. Joerg Klingenfuss		
GUIDE TO WORLDWIDE WEATHERFAX SERVICES. 18th Edition		
Joerg Klingenfuss	£23.00	
WEATHER REPORTS FROM RADIO SOURCES. Philip Mitchell		
RADIO DATA CODE MANUAL. 16th Edition. Joerg Klingenfuss		

DXTV

QUICKEST AND MOST COMPREHENSIVE RADIO BOOK SERVICE IN THE UK

DXTV FOR BEGINNERS.	Simon Hamer		pagesf	3.95
	Hamer & Garry Smith.			
GUIDE TO WORLDWIDE	TV TEST CARDS		pagesf	4.95
THIS IS BBC TV - FIRST 30	YRS OF TV GRAPHICS. Keith Hamer	& Garry Smith38	pagesf	4.95
THE FIRST 30 YEARS OF	BBC-2. Keith Hamer & Garry Smi	th60	pagesf	4.95
THE STORY OF BBC COL	LOUR TELEVISION.		pagesf	5.95

Frequency Guides

1998 SUPER FREQUENCY LIST CD ROM. Joerg Klingenfuss	£25.00
FERRELL'S CONFIDENTIAL FREQUENCY LIST NEW 11th Edition	£19.95
PASSPORT TO WORLD BAND RADIO 1998.	
RSGB IOTA DIRECTORY & YEARBOOK 1998/9 (A4 size)	
SHORTWAVE INTERNATIONAL FREQUENCY GUIDE	
VHF-UHF SCANNING FREQUENCY GUIDE. Bill Laver	
WORLD RADIO TV HANDBOOK 1998.	

General

BUYING A USED SHORT WAVE RECEIVER 3rd Edition (Booklet). F. Osterman	23 pages£2.95	
FROM INTERNATIONAL WATERS. Mike Leonard	570 pages£20.95	
GETTING ON TRACK WITH APRS. Stan Horzepa WA1LOU	165 pages£11.50	
POP WENT THE PIRATES. Keith Skues.	568 pages£15.95	
RADIO SCIENCE OBSERVATION Volume 1 (inc. CD-Rom). Joe Carr	£26.95	
*SHORT WAVE COMMUNICATIONS. Peter Rouse GU1DKD.	187 pages£4.50	
SHORT WAVE RADIO LISTENING FOR BEGINNERS	174 pages£13.95	
SHORTWAVE RECEIVERS PAST & PRESENT (NEW 3rd Edition)	450 pages£25.95	
SHORTWAVE LISTENER'S GUIDE. Ian Poole	192 pages£14.99	
THE COMPLETE SHORT WAVE LISTENER'S HANDBOOK New 5th Edition		
Androw Vador	410 pages £19.95	

Marine

DIARY OF A MARITIME RADIO OFFICER, Ross Bradshaw	230 pages	£12.95
GMDSS EDITIONS MARINE SSB OPERATION. Michael Gale.		
GMDSS EDITIONS MARINE VHF OPERATION. Michael Gale.		
GMDSS FOR SMALL CRAFT. Alan Clemmetsen		£11.95
SHORTWAVE MARITIME COMMUNICATIONS. B. E. Richardson.		£16.50
SHIP TO SHORE RADIO FREQUENCIES. Ken Davies.		£5.99
SIMPLE GPS NAVIGATION. Mik Chinery.		£10.95

Satellite

AN INTRODUCTION TO SATELLITE COMMUNICATIONS BP326.F. A. Wilson	
NEWNES GUIDE TO SATELLITE TV. Derek Stephenson	
NEWNES SATELLITE COMMUNICATIONS POCKET BOOK. James Wood220 pages£12.99	
SATELLITE HANDBOOK (ARRL) New Edition Martin Davidoff K2UBC£15.50	
SATELLITE PROJECTS HANDBOOK. Lawrence Harris	
SATELLITE TELEVISION. A layman's guide. Peter Pearson	
SATELLITE TELEVISION INSTALLATION GUIDE. 5th Edition. John Breeds76 pages	
WEATHER SATELLITE HANOBODK. 5th Edition. Dr Ralph E. Taggart WB80QT	

Scanning

AN INTRODUCTION TO SCANNERS AND SCANNING BP311. I.	D. Poole
SCAN 98 (PWP)	
SCANNER BUSTERS 2. D.C. Poole.	

SCANNERS 2 INTERNATIONAL. Peter Rouse GU1DKD.	£10.95
SCANNERS 3 PUTTING SCANNERS INTO PRACTICE.	
4th Revision. Peter Rouse.	£10.95
SCANNING SECRETS. Mark Francis	£16.95
UK SCANNING DIRECTORY 6th Edition	£18.50

AMATEUR RADIO

Amateur Television

AN INTRODUCTION TO AMATEUR TELEVISION.	
Mike Wooding G6IQM & Trevor Brown G8CJS.	
SLOW SCAN TELEVISION EXPLAINED. Mike Wooding G6IQM	
THE AMATEUR TV COMPENDIUM. Mike Wooding G6IQM	

Antennas & Transmission Lines

25 SIMPLE AMATEUR BAND AERIALS BP125. E.M. Noll.	
25 SIMPLE INDOOR AND WINDOW AERIALS BP136. E.M. Noll	
25 SIMPLE SHORT WAVE BROADCAST BAND AERIALS BP132. E.M. Noll.	
25 SIMPLE TROPICAL AND MW BAND AERIALS BP145. E.M. Noll	
ANTENNA EXPERIMENTERS GUIDE (RSGB). Peter Dodd G3LDO.	
ANTENNA IMPEDANCE MATCHING (ARRL). Wilfred N. Caron	195 pages£15.50
ANTENNAS FOR VHF AND UHF BP301. I.D. Poole	
ANTENNAS & TECHNIQUES FOR LOW BAND DXING (ARRL).	£15.50
ARRL ANTENNA BOOK 18th Edition	732 pages£24.00
ARRL ANTENNA COMPENDIUM Volume One.	175 pages£10.50
ARRL ANTENNA COMPENDIUM Volume Two	208 pages£10.50
ARRL ANTENNA COMPENDIUM Volume Three. Edited by Jerry Hall K1TD	£11.50
ARRL ANTENNA COMPENDIUM Volume Four	204 pages£16.50
ARRL ANTENNA COMPENDIUM Volume Five	200 pages£16.50
BEAM ANTENNA HANDBOOK, W.I. Orr W6SAI & S.D. Cowan W2LX	£8.95
BUILDING & USING BALUNS. Jerry Sevick.	£18.95
CUBICAL QUAD ANTENNAS 3rd Edition. William Orr W6SAI and Stuart Cowan W2LX	
EXPERIMENTAL ANTENNA TOPICS BP278. H.C. Wright.	70 pages£3.50
G-QRP CLUB ANTENNA HANDBOOK.	
Compiled and edited by P. Linsley G3PDL & T. Nicholson KA9WRI/GW0LNQ	155 pages£7.25
HF ANTENNA COLLECTION (RSGB). Edited by Erwin David G4LQI	£10.99
HF ANTENNAS FOR ALL LOCATIONS (RSGB). Les Moxon G6XN.	£14.65
MORE OUT OF THIN AIR (PWP)	
PRACTICAL ANTENNAS FOR NOVICES. John Heys G3BDQ.	
PRACTICAL ANTENNA HANDBOOK 2nd Edition. Joseph J. Carr	
PRACTICAL WIRE ANTENNAS RSGB. John Heys G3BDQ.	100 pages£8.95
RADIO AMATEUR ANTENNA HANDBOOK. W.I. Orr W6SAI & S.D. Cowan W2LX	
RECEIVING ANTENNA HANDBOOK. Joe Carr.	
SIMPLE, LOW-COST WIRE ANTENNAS FOR RADIO AMATEURS.	
W.I. Orr W6SAI & S.D. Cowan W2LX	
VERTICAL ANTENNAS, W.I. Orr W6SAI & S.D. Cowan W2LX	
W1FB'S ANTENNA NOTEBOOK (ARRL). Doug DeMaw W1FB	

Beginners (inc RAE)

AMATEUR RADIO FOR BEGINNERS (RSGB). Victor Brand G3JNB
AN INTRODUCTION TO AMATEUR RADIO - New Edition. Ian Poole G3YWX 150 pages
BASIC RADIO PRINCIPLES & TECHNOLOGY. Ian Poole G3YWX
BASIC RADIO & ELECTRONIC CALCULATIONS. Ray Petri GOOAT
AN RAE STUDENTS NOTEBOOK. Bob Griffiths G7NHB
HOW TO PASS THE RADIO AMATEURS' EXAMINATION (RSGB)
Clive Smith G4FZH and George Benbow G3HB£8.75
NOW WE'RE TALKING (ARRL)
PRACTICAL RECEIVERS FOR BEGINNERS (RSGB), John Case GW4HWR165 pages
THE NOVICE RADIO AMATEURS EXAMINATION HANDBOOK (BP375)
lan Poole G3YWX£4.95
THE RADIO AMATEURS' QUESTION & ANSWER REFERENCE MANUAL.
Fifth Edition, Ray Petri GOOAT£13.95
RADIO AMATEURS EXAMINATION/END OF COURSE TEST PAPERS. Ray Petri GODAT 104 pages
RAE MANUAL (RSGB). New Revised Edition. G.L.Benbow G3HB
RAE REVISION NOTES (RSGB), G.L.Benbow G3HB
THE NOVICE LICENCE STUDENT'S NOTEBOOK, John Case GW4HWR
SHORTWAVE RADIO LISTENING FOR BEGINNERS. Anita Louise McCormick KA8KGI 176 pages£13.95
TRAINING FOR THE NOVICE LICENCE A MANUAL FOR THE INSTRUCTOR (RSGB)
John Case GW4HWR
W1FB'S HELP FOR NEW HAMS (ARRL). Doug DeMaw W1FB
YOUR FIRST AMATEUR STATION. (RSGB) Colin Redwood G6MXL

Callbooks

JOINT INT/N-AMERICAN CALLBOOK CD-ROM	£40.00
RSGB YEARBOOK 1998 EDITION. Edited by Brett Rider G4FLQ	12 pages£13.50

Computing

ELECTRONIC PROJECTS FOR YOUR PC BP320. R.A.Penfold E-MAIL ON THE INTERNET. BP420		
GETTING THE MOST FROM YOUR PC HARD DISK BP280 HOW TO EXPAND, MODERNISE AND REPAIR PCs AND COMPATIBLES BP271		
R. A. Penfold	166 pages	£ 5.99
R. A. Penfold		
	86 pages	£4.99

u

C12.0E
es£12.95
es£11.50
es£5.95
es£5.95

EMC

INTERFERENCE HANDBOOK. William R. Nelson WA6FQG.	
THE RADIO AMATEUR'S GUIDE TO EMC (RSGB). Robin Pag	e-Jones G3JWI117 pages£8.95

Historical

1934 OFFICIAL SHORT WAVE RADIO MANUAL. Edited by Hugo Gernsback
OLD TIME RADIOS - RESTORATION & REPAIR. J. Carr
COMMUNICATIONS RECEIVERS - THE VACUUM TUBE ERA. R.S. Moore141 pages
CRYSTAL SET BUILDING & MORE (Inc Newsletters Vol 6 & 7 of Xtal Set Society) £11.00
CRYSTAL SET PROJECTS. Phil Anderson
DOUBLE TESLA-OUDIN COIL
EXPERIMENTAL TELEVISION (1932)
HEATHKIT - A GUIDE TO AMATEUR RADIO PROJECTS. C. Penson
HENLEYS 222 RADIO CIRCUIT DIAGBAMS (1924)
HOW TO BUILD YOUR RADIO RECEIVER (A4) (Popular Radio Handbook No. 1)100 pages
RADIO TESLA - THE SECRET'S OF TESLA'S RADIO AND WIRELESS POWER £5.30
SECRETS OF HOMEBUILT REGENERATIVE RECEIVERS (Rockey)
* SEEING BY WIRELESS - THE STORY OF BAIRD TELEVISION. Ray Herbert
TESLA COIL
TESLA COLLECTIONS £4.75
THE XTAL SET SOCIETY NEWSLETTER. Volume 1 & 2 Combined. Phil Anderson W0XI96 pages
THE CRYSTAL SET HANDBOOK & VOL. 3 XTAL NEWSLETTER. Phil Anderson W0XI130 pages
THE XTAL SET SOCIETY NEWSLETTER. Volume 4. Phil Anderson W0XI
THE CRYSTAL SET HANDBOOK & VOL. 5 XTAL NEWSLETTER. Phil Anderson W0XI
THE TESLA HIGH FREQUENCY COIL (1910)
CRYSTAL RADIO HISTORY, FUNDAMENTALS AND DESIGN. P.A. Kinzie122 pages£8.00
THOSE GREAT OLD HANDBOOK RECEIVERS (1929 + 1934)
VISION BY RADIO (1925) (Jenkin)
WIRELESS FOR THE WARRIOR VOL. 1 (Wireless Sets 1-88)
WIRELESS FOR THE WARRIOR VOL. 2 (Hardback - Standard Sets of World War II)430 pages£36.00

Maps & Log Books

AMATEUR RADIO LOGBOOK (RSGB).	£3.75
AMATEUR RADIO WORLD ATLAS (A4 SIZE)	
NORTH ATLANTIC ROUTE CHART.	
QTH LOCATOR MAP OF EUROPE. New Edition	£7.00
RADIO AMATEURS MAP OF THE WORLD. New Edition	
RECEIVING STATION LOG BOOK (RSGB)	
RSGB PREFIX GUIDE	

Morse

MORSE CODE FOR RADIO AMATEURS (RSGB)	 £4.25
SECRETS OF LEARNING MORSE CODE Mark Francis	 £6.95

Microwaves

AN INTRODUCTION TO MICROWAVES (BP312). F.A. Wilson	
ARRL UHF/MICROWAVE EXPERIMENTER'S MANUAL. Various Authors	
ARRL UHF/MICROWAVES PROJECT MANUAL (ARRL)	
MICROWAVE HANDBOOK - COMPONENTS & OPERATING VOL 1 (RSGB) 110 pages	
MICROWAVE HANDBOOK - CONSTRUCTION & TESTING VOL 2 (RSGB)	
MICROWAVE HANDBOOK - BANDS & EQUIPMENT VOL 3 (RSGB)	
OB BUY ALL 3 FOR	

Operating & Handbooks

ALL ABOUT HAM RADIO. Harry Heims	£16.50
AMATEUR RADIO OPERATING MANUAL (RSGB). Ray Eckersley G4FTJ	£12.23
ARRL HANDBOOK 1998 75th Edition.	
ARRL HANDBOOK 1998 ON CD ROM	£30.00
ARRL OPERATING MANUAL NEW EDITION	
COMPLETE DX'ER. Bob Locher.	£9.50
DISCOVERING DXING (2nd Edition). John Zondlo	£7.50
HAM RADIO MADE EASY (ARRL). Steve Ford	£11.50
HINTS AND KINKS FOR THE RADIO AMATEUR.	
Edited by Charles L. Hutchinson and David Newkirk.	
LOW PROFILE AMATEUR RADIO (ARRL). Jim Kearman KR1S	£7.50
SETTING UP AN AMATEUR RADIO STATION BP300. I.D. Poole	£3.95
TRANSMITTER HUNTING - RADIO DIRECTION FINDING SIMPLIFIED.	
Joseph D. Moell & Thomas N. Curlee.	£23.95

Packet

NOS INTRO: TCP/IP OVER PACKET RADIO. Ian Wade G3NRW		£11.50
PACKET RADIO PRIMER (RSGB). Dave Comber G8UYZ & Martyn Corft G8NZU.	266 pages	£8.95
PACKET, SPEED & MORE SPEED APPLICATIONS (ARRL)	148 pages	.£10.50
YOUR PACKET COMPANION. Steve Ford WB8IMY	170 pages	£7.50

Propagation

QRP

QRP POWER (ARRL) G-QRP CLUB CIRCUIT HANDBOOK. Edited by Rev. G. Dobbs G3RJV	
INTRODUCING QRP. Dick Pascoe G0BPS	
QRP POWER (ARRL) W1FB's QRP NOTEBOOK (ARRL). 2nd Edition. Doug DeMaw W1FB	

Test Equipment

GETTING THE MOST FROM YOUR MULTIMETER BP239. R.A. Penfold	95
HANDS-ON GUIDE TO OSCILLOSCOPES. Barry Ross	5
HOW TO USE OSCILLOSCOPES & OTHER TEST EQUIPMENT BP267. R.A. Penfold. 104 pages	
MORE ADVANCED TEST EQUIPMENT CONSTRUCTION BP249. R.A. Penfold. 102 pages	
MORE ADVANCED USES OF THE MULTIMETER BP265. R.A. Penfold	5
AN INTRODUCTION TO THE ELECTROMAGNETIC WAVE BP315. F.A. Wilson. 122 pages	95
PRACTICAL TRANSMITTERS FOR NOVICES. John Case GW4HWR	
TEST EQUIPMENT FOR THE RADIO AMATEUR. Clive Smith G4FZH	95

VHF

ALL ABOUT VHF AMATEUR RADIO. W. I. Orr W6SAI		£8.85
VHF/UHF HANDBOOK (RSGB). Dick Biddulph G8PDS	180 pages	£18.75

ELECTRONICS

BEGINNERS GUIDE TO MODERN ELECTRONIC COMPONENTS BP285	166 pages£4.99
CIRCUIT SOURCE BOOK 1 - BP321. R.A. Penfold.	
CIRCUIT SOURCE BOOK 2 - BP322. R.A. Penfold.	£4.95
FAULT FINDING ELECTRONIC PROJECTS BP391	
GETTING STARTED IN PRACTICAL ELECTRONICS BP345. Owen Bishop	£4.95.
HOW TO TEST ALMOST EVERYTHING ELECTRONIC	326 pages£15.95
NEWNES AUDIO AND HI-FI ENGINEER'S POCKET BOOK Third Edition. Vivian Capel	
NEWNES ELECTRONICS ENGINEER'S POCKET BOOK. Keith Brindley	£12.95
POWER SUPPLY PROJECTS BP76. R.A. Penfold.	
PREAMPLIFIER & FILTER CIRCUITS BP309. R.A. Penfold.	
PRACTICAL ELECTRONIC FILTERS BP299. Owen Bishop.	
PRACTICAL ELECTRONICS HANDBOOK. Ian Sinclair.	
PRACTICAL OSCILLATOR CIRCUITS BP393. A. Flind.	
RAOIO ENGINEERS FACTFINDER FOR WINDOWS (Floppy Disk) John Davies	£18.00
TEST EQUIPMENT CONSTRUCTION BP248. R.A. Penfold.	
*THE ART OF SOLDERING BP324. R. Brewster	
UNDERSTANDING BASIC ELECTRONICS (ARRL).	
VALVE AMPLIFIERS. Morgan Jones.	
VALVE & TRANSISTOR AUDIO AMPLIFIERS. John Lindsay Hood	
W1FB's DESIGN NOTEBOOK (ARRL). Doug DeMAW W1FB.	195 pages£8.00

Data

ARRL ELECTRONICS DATA BOOK. Doug DeMaw W1FB ELECTRONIC HOBBYIST DATA BOOK BP396. R.A. Penfold LF SOURCE BOOK (RSGB) 2nd Edition. Peter Dodd PRACTICAL ELECTRONICS CALCULATIONS AND FORMULAE BP53.	
F.A. Wilson.	
PRACTICAL ELECTRONIC DESIGN DATA BP316. Owen Bishop.	
PRACTICAL RF HANDBOOK (2nd Edition). Ian Hickman.	
SECRETS OF RF CIRCUIT DESIGN. Joseph Carr	
SOLID STATE DESIGN FOR THE RADIO AMATEUR (ARRL)	
Les Hayward W7ZOI & Doug DeMaw W1FB	
SPREAD SPECTRUM SOURCE BOOK	£15.50
TOWERS INTERNATIONAL MOSPOWER & OTHER FET SELECTOR	
TOWERS INTERNATIONAL TRANSISTOR SELECTOR - UPDATE 5	
TRANSISTOR DATA TABLES (BP401)	

Projects

35 OPTO-DISPLAY TERMINAL BLOCK PROJECTS BP140	£4.99
BUILD YOUR OWN INTELLIGENT AMATEUR RADIO TRANSCEIVER. Randy L. Henderson	
COIL DESIGN & CONSTRUCTION MANUAL BP160. B.B. Babani	
HOW TO DESIGN & MAKE YOUR OWN PCBs BP121. R.A. Penfold	
MORE ADVANCED POWER SUPPLY PROJECTS BP192. R.A. Penfold	
PRACTICAL RF HANDBOOK (2nd Edition). Ian Hickman	£19.95
PROJECTS FOR RADIO AMATEURS & SWLs BP304. R.A. Penfold	
RADIO RECEIVER PROJECTS YOU CAN BUILD.	
SIMPLE SHORT WAVE RECEIVER CONSTRUCTION BP275. R.A. Penfold	

Valves/Tubes

ELECTRON TUBE LOCATOR. George H. Fathauer ESSENTIAL CHARACTERISTICS (TUBES & TRANSISTORS) (Original	350 pages	£21.95
publishers General Electric) Re-published by Antique Electronic Supply (Arizona)	475 pages	£10.50
HANDBOOK OF RADIO, TV, INDUSTRIAL & TRANSMITTING TUBE & VALVE EQUIVALENTS	60 pages	£2.95
RADIO VALVE GUIDE BOOK VOL 1		£2.95
RADIO VALVE GUIDE BOOK VOL 2		£2.95
RADIO VALVE GUIDE BOOK VOL 3	40 pages	£2.95
RADIO VALVE GUIDE BOOK VOL 4		£2.95
RADIO VALVE GUIDE BOOK VOL 5		£2.95
RCA RECEIVING TUBE MANUAL (Original Publishers Radio Corporation		
Of America). Re-published by		
Antique Electronic Supply (Arizona)		£10.50
RCA TRANSMITTING TUBES		
(Original Publisher Radio Corporation of America) Re-published by Antique	•	
Electronic Supply (Arizona).		£10.50
TUBE SUBSTITUTION HANDBOOK		£15.50



Frading Post

Please write clearly in BLOCK CAPITALS - up to a maximum of 30 words plus 12 words for your address, and send it together with your payment of £6.00 (£4.00 subscribers), to Trading Post, Short Wave Magazine, Arrowsmith Court, Station Approach, Broadstone, Dorset BH18 8PW. If an order form is not provided due to space constraints, a form from a previous issue can be used

as long as the cornerflash or Subscriber Number is attached as proof of purchase of the magazine Adverts appear on a first-come-first-served basis. If there is not enough space to feature a Tradin Post ad in the issue you request it is automatically entered into the next one. All queries on (01202) 659910. We cannot accept advertisements from traders, or for equipment which is illegal to posses, use or which cannot be licensed in the UK. Please note that SWM are in no way liable for any loss incurred as a result of buying or selling via 'Trading Post'.

For Sale

AOR AR-8000 v.h.f./u.h.f. scanner, superb performance, only three months old, absolute bargain at £215. Tel: Gary (0966) 437010.

AOR AR1000 scanner, 5-1300MHz, 1000 memories, all mode, new NiCads, charger, manual, etc., good condition, light use, £120 o.n.o. including postage. Tel: Banbury (01295) 276353, evenings.

AR8000 scanner with Opto Scout, excellent condition, very little use, boxed with manuals, NiCads and charger, may separate, genuine reason for sale, £390. Tel: Stoke (01782) 883104 or Page (01538) 767691.

Icom IC-PCR1000 PC receiver, all-mode, 100kHz-1300MHz, as new, boxed, eight months old, £230. Lowe HF-225 receiver with keypad and a.m.s. and f.m., carrycase, boxed, £215. Tel: Malvern (01864) 576989.

Icom IC-R10, mint, boxed, with carrying case, earpiece, belt holster, Les Wallen mobile antenna and Fifth Edition UK Scanning Directory, hardly used, sensible offers please. Tel: Aberdeenshire (01467) 625038, evenings.

Kenwood R-5000 all mode h.f. receiver plus v.h.f. board and IF-232C control and software, mint condition. boxed, complete, £650. FDK Multi 750E complete with expander 430, 2m/70cm multi-mode, v.g.c., £250. Tel: (01635) 867808 or E-mail: m0bsi@aol.com

MFJ Notch Filter, model MFJ-722, £60. Watson Power

82

Meter W220, £45. Farrell, 15 Mooreview Court, Blackpool FY4 5ET or Tel: (01253) 697996.

JRC NRD-525, mint condition, £500. NRD-535, like new, option BWC, RTTY, 1kHz filter, first class radio, £750. Bargain Icom ICR-10E, f.m. board, mint condition, £450. Lowe HF-150, super radio, £185. Grundig 700, excellent radio, £200. Grundig 3000 digital PRO, s.s.b., £250. Tel: Middlesex 0181-813 9193.

NRD-535 short wave receiver, £700 o.n.o. Tel: (0976) 350946 (day) or (01843) 298507 (night).

PRO-2042 1000 channel scanner, 25-520, 760-1300MHz, owner's manual, boxed, £150 cash only. Rankin, Wirral. Tel: 0151-334 5501.

RA117 in steel cabinet, g.w.o., £130 o.n.o. Roberts RC-818, v.g.c., boxed, £110

ORDER FORM

Signature

Subscription Number

(on mailer label).....

Expiry date of card.....

PLEASE WRITE IN BLOCK CAPITALS Made payable to PW Publishing Ltd. FOR SALE/WANTED/EXCHANGE maximum 30 words Please insert this advertisement IN THE NEXT AVAILABLE ISSUE OF SHORT WAVE MAGAZINE Name Address..... Post Code Credit Card Details Card Number (30)**CONTACT DETAILS** maximum 12 words VISA

430338.

o.n.o. Tel: Northampton (01604) 763663.

Racal RA1792 HF

receiver, 150kHz-30MHz, all filters, excellent condition, professionally calibrated, operator's and maintenance manuals, £1000. Tel: Polegate (01323) 487919 .

Short wave listener going

QRT: Trio Kenwood R-2000 receiver, £200. Commtel 400 memory base scanner, 25-1300MHz, £150. Sony ICF-2001D receiver, 150-30MHz with airband, £100. PK-232

Exchange

MCL 1100 data decoder. excellent condition with monitor, technical and user manuals, latest software: Smartlock, decodes RTTY, c.w./Morse, ARQ/FEC including NAVTEX. I want a good h.f. receiver in straight exchange. Bill Johnston, Bournemouth. Tel: (01202) 430043 or FAX: (01202)

multi-mode decoder, £100. Signal R-532 airband base scanner, £50. Datong FL3 multi-mode audio filter, £50. Global AT-2000 a.t.u., £50. All above items cash only. Richard, Keighley. Tel: (01535) 600667.

Sony 2001D, s.w., v.h.f., plus AIR, excellent condition, very little used instruction manual and shoulder strap, etc. £130, o.v.n.o., carriage and insurance extra. E. Brumby, 82 Blue Bell Ave., Peterborough, Cambs PE1 3XH.

Wanted.

All early wireless gear, crystal sets, valves, horn speakers, top prices paid for items made by Marconi, Burndept, Pye, BTH, Gecophone, Ericsson, serious collector, will pay well and collect any area. Jim Taylor G4ERU, 5 Luther Road, Winton, Bournemouth BH9 1LH, Tel/FAX: (01202) 510400.

Short Wave	Magazine.	October	1998

(12)





SHORT WAVE MAGAZINE - 6 MONTHS for	Order Form
□ £16.50 (uk) airmail SHORT WAVE MAGAZINE - 1 YEAR rates	FOR ALL MAIL ORDER PURCHASES IN SHORT WAVE MAGAZINE
£30.00 (UK) £35.00 (Europe)	
£38.00 (Rest of World Airsaver) £45.00 (Rest of World Airmail)	You can now order on-line.
SPECIAL JOINT SUBSCRIPTION WITH PRACTICAL	See www.pwpublishing.ltd.uk/books/
WIRELESS (1 YEAR)	for more information
□ £50.00 (UK) □ £59.00 (Europe Airmail) □ £63.00 (Rest of World Airsaver) □ £74.00 (Rest of World Airmail)	
	TELEPHONE ORDERS TAKEN ON (01202) 659930
Please start my subscription with theissue.	between the hours of 9.00am - 5.00pm. Outside these hours
MONITORING TIMES - 1 Year (12 issues)	your order will be recorded on an answerphone FAX ORDERS TAKEN ON (01202) 659950
□ £38 (UK) □ £43 (Europe Airmail) □ £49 (Rest of World Airmail)	Or please fill in the details ticking the relevant boxes, a photocopy will be
	acceptable to save you cutting your treasured copy! To: PW Publishing Ltd., FREEPOST, Arrowsmith Court,
SATELLITE TIMES - 1 Year (12 issues) ⊐ £38 (UK) □ £43 (Europe Airmail)	Station Approach, Broadstone, Dorset BH18 8PW.
2 £49 (Rest of World Airmail)	PAYMENT DETAILS
BINDERS	Name
Please send meSWM Binders at £6.50£	Address
Postal charges: £1 for one, £2 for two or more (overseas surface) FREE P&P if you order two or more (UK only)£	
□ Please send me the following books	Postcode
£	Telephone No
	I enclose cheque/PO (Payable to PW Publishing Ltd.) £
£	Or
£	Charge to my MasterCard/Visa/Switch/AMEX Card the amount of ${f f}$
£	Card No.
£	
Postal charges.	Valid fromto
UK : £1 for one, £2 for two or more £	Signature
Overseas:	Issue No:
£2.00 per item£	Orders are normally despatched by return of post but please allow 28 days for delivery. Prices correct at time of going to press. Please note : all payments must be made in Sterling. Cash not accepted.
NEW FASTER NEXT DAY SERVICE (UK) For orders received before noon) £4.50£	TELEPHONE ORDERS TAKEN ON (01202) 659930 FAX ORDERS TAKEN ON (01202) 659950
GRAND TOTAL£	
STAR BUY	
STAR BUT	28 Simple Amateur Band
is month we're giving you the chance to	Aerials
e four antenna books from Babani for \mathbf{f}	
d Overseas).	
e books on offer are: 25 Simple Short	
erials, 25 Simple Tropical and MW E nateur Band Aerials and finally 25 S	,
prials.	
11013.	
is is too good an offer to miss, so place	

TO ORDER ANY OF THESE BOOK, USE THE ORDER FORM ABOVE OR CALL THE CREDIT CARD & ORDER HOTLINE ON 1012021 659930 AND QUOTE SWM10.

k

World Radio History

ADVERTISERS **INDEX**

Aerial Techniques	79
AOR	30/31
ASK Electronics	50
Chevet Books	79
Essex Shortwave Services	75
Flightdeck	75
G3RCQ	55
Haydon Communications	35, 36/37
Howes CM	55
Icom UK	IBC
Interproducts	34
Javiation	58
Jaycee Electronics	71
Klingenfuss Publications	75
Lake Electronics	75
LAR Communication Centre	71
Lowe Electronics	12/13, OBC
Martin Lynch & Son	42/43
Moonraker	71
Nevada Communications	IFC/1, 24/25
Northern Shortwave Centre	71
Optoelectronics	2
Pervisell	75
Photavia Press	67
Practical Wireless	84
Radiosport	63
Roberts Radio	23
RSGB	58
Simon Collings	71
SRP Trading	49
Sunrise Electronics	63
The Aviation Hobby Centre	56
The Shortwave Shop	67
Timestep Weather Systems	71
Waters & Stanton	18/19

PUBLISHED on the fourth Thursday of each month by PW Publishing Ltd., Arrowsmith Court, Station Approach, Broadstone, Dorset BH18 8PW. Printed in England by Southernprint (Web Offset), Factory Road, Upton Industrial Estate, Poole, Dorset BH16 5SN. Tel: (01202) 622226. Distributed by Seymour, 86 Newman Street, London W1P 3LD, Tel: 0171-396 8000, Fax: 0171-396 8002, Web: http://www.seymour.co.uk. Sole Agents for Australia and New Zealand - Gordon and Gotch (Asia) Ltd.; South Africa - Central News Agency Ltd. Subscriptions INLAND £30, EUROPE £35, REST OF WORLD (Airsaver) £38, REST OF WORLD (Airmail) £45 payable to SHORT WAVE MAGAZINE, Subscription Department, PW Publishing Ltd., Arrowsmith Court, Station Approach, Broadstone, Dorset BH18 8PW. SHORT WAVE MAGAZINE is sold subject to the following conditions, namely that it shall not without the written consent of the publishers first having been given, be lent, re-sold, hired out or otherwise disposed of by way of trade at more than the recommended selling price shown on the cover and that it shall not be lent, re-sold, hired out or otherwise disposed of in a mutilated condition or in any unauthorised cover by way of Trade, or affixed to or as part of any publication or advertising, literary or pictorial matter whatsoever.

oming Mext Month in io & So **Ball**

THE UK'S BEST SELLING INDEPENDENT AMATEUR RADIO MAGAZINE

Month in Practical Wireless, the magazine that brings you Amateur Next Month in Practical Wireless, the magazine that brings you Amateur Radio & So Much More

2 FREE GIFTS!

16-page Waters & Stanton Catalogue HF Band Plan Data Card

REVIEWED! Richard Newton tries out the FT-746 h.f./50/144MHz Transceiver

ANTENNAS IN ACTION! More antenna related hints, tips, news and mini reviews.

WINNERS!

Neill Taylor G4HLX presents this year's PW **QRP** Contest Results

Plus all your regular favourites including

Bargain Basement Carrying on the Practical Way Keylines News Radio Scene Valve & Vintage

and much, much more!

* Contents subject to change

CAN YOU AFFORD TO MISS IT? -**NOVEMBER ISSUE ON SALE 8 OCTOBER 1998** PLACE YOUR ORDER TODAY!

ICOM

HIS CHANCE

YOU CAN NOW PICK UP THE FANTASTIC ICOM £249 INC. VAT. PCR1000 FOR JUST A MASSIVE SAVING OF £100!!! HURRY - THE OFFER MUST END 30TH SEPTEMBER 1998.

The explosive growth of the Internet in recent years has brought a wealth of information to PC users the world over. However, long before the Internet even existed, the airwaves have been filled with communications of all kinds - broadcast radio and television, Ham, special services and aviation to

SHOW

1299.995.000

ÖO

G

NIV-

name just a few. The IC-PCR1000 is a versatile, new radio interface that lets you listen to this exciting world from your computer. SEE YOU AT THE LEICESTER

- An exciting new radio receiving idea!
- For today's listener who doesn't want to miss a thing!
- Not a knob in sight, use your keypad 'n' mouse instead.
- 1. Display screen showing all you need, as on a real receiver.
- 2. Component screen for tuning and mode choice etc.
- 3. Radio screen shows presets for stations and frequencies etc.
- External connection for your PC or laptop.
- Real-time bandscope function for easy location of the busiest frequencies.
- All-mode Rx 100kHz~1300MHz.



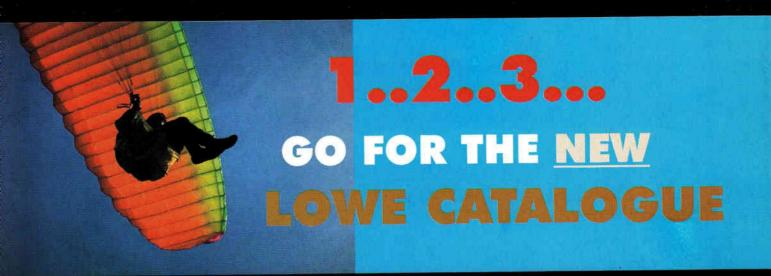
UT-106 DSP Digital Filter Unit for Automatic Notch Filtering and Improved Noise Reduction.

UT-106 DSP Rx Filter

Icom (UK) Ltd. Sea Street Herne Bay Kent CT6 8LD. Telephone: 01227 741741. Fax: 01227 741742. internet: http://www.icomuk.co.uk E-mail: info@icomuk.co.uk

Nim

Count on us!



COMMUNICATIONS

AMATEUR RADIO

GPS NAVIGATION


SHORT WAVE LISTENING

AIRBAND RADIO

SCANNERS

WEATHER MONITORING

Over the last 20 years we have built a solid reputation with our customers for providing exciting and innovative products, backed up by the finest service and support expertise available anywhere in the UK. We have specialised in the sale of everything for the airband radio enthusiast, ranging from simple VHF only receivers to multiband scanners covering all civil, military and HF communications channels.We manufacture some of the best short wave receivers in the world, and also supply radio decoding software, ham radio equipment, weather monitoring station equipment and much, much more.We have just produced our first ever 80 page full colour mail order catalogue, and you now have the chance to receive this ABSOLUTELY FREE. With no obligation to purchase at all, we are confident that you will find one of the most comprehensive product offerings in this area of technology available anywhere in the world.We are also confident that you will find something there to interest



you. Just send four first class stamps to cover the postage to Lowe Electronics, and we will send our bumper colour catalogue by return.



LOWE ELECTRONICS LTD

Chesterfield Road Matlock Derbyshire DE4 5LE Telephone 01629 580800 Fax 01629 580020 Email: info@lowe.co.uk URL: http://www.lowe.co.uk