Tape recording goes mobile!

FORTNICHTLY

RECORDING



Remember, for best results, always use Philips tapes - now in colour-coded packs for easy identification.

Another wonderful product from PHILIPS-the friend of the family Philips Electrical Limited, Century House, Shaftesbury Avenue, London, W.C.2

HOW I MADE A PRIZE-WINNING CONTEST TAPE By Victor Blackman

WITH A TAPE RECORDER ON A SCHOOL JOURNEY

 \star

By a London Headmaster

 \star

BATTERY TAPE RECORDER

The portable recorder with the lifelike sound

At last you can capture any sound you want-from a military band to a bird in a tree, from touch-line commentaries to folk singing-play it over whenever you like. For this brilliant new Philips Battery Tape Recorder goes wherever you go; record's or plays anywhere, any time – even while being carried; recreates each living moment with vivid reality. Light, easy to operate, completely independent of mains electricity, this is the tape recorder for you. See it at your dealer's, today!

- Fully transistorised for economical battery operation and true-to-life reproduction.
- Easy to carry-weighs only 8 lbs.
- Gives up to 20 hours' recording on six small, inexpensive batteries.
- Plays or records while being carried. Transparent plastic lid protects reels.
- Simple, error-proof controls. Accidental erasure is impossible.
- Dual indicator shows battery power and volume. Warns when batteries need replacing.
- Sensitive microphone fits in side recess for quick-action use.
- Maximum playing time: 2 x 60 minutes at tape speed of 1²/₈" per second.



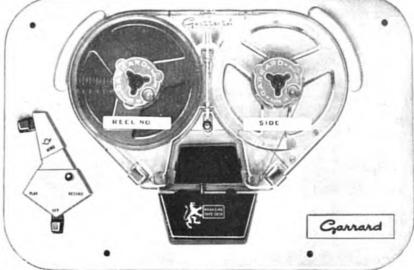
Made in Holland



Why Complicate Tape?



John Gilbert says :--"The more time I spent in discussing the Garrard Magazine Tape Deck the more I am convinced that its conception and engineering make it an ideal basis for a family tape recorder".



MAGAZINE - RETAIL PRICE REDUCTIONS

ITEM	Old Price	NEW PRICE
LOADED MAGAZINE CONTAINING 650' DOUBLE PLAY TAPE	£1.17.6	£1.13.4
MAGAZINE ONLY WITH 1 EMPTY SPOOL	8 · 3	
REEL OF 650' DOUBLE PLAY TAPE	£1 · 7 · 9	$\pm 1 \cdot 4 \cdot 0$
EMPTY 4" SPOOL	3 · 6	3 · 3

the Garrard System is Simple.

MANUFACTURING COMPANY LIMITED NEWCASTLE ST., SWINDON, WILTS. Tel: Swindon 5381. Telex 44:271

Tape recording goes mobile!

PHILI



STACECOOR



The portable recorder with the lifelike sound. At last you can capture any sound you want — from a military band to a bird in a tree, from touch-line commentaries to folk singing — play it over whenever you like. For this brilliant new Philips Battery Tape Recorder goes wherever you go; records or plays anywhere, any time — even while being carried; recreates each living moment with vivid reality. Light, easy to operate, completely independent of mains electricity, this is the tape recorder for you. See it at your dealer's, today!

ALL - TRANSISTOR BATTERY TAPE RECORDER

- Fully transistorised for economical battery operation and true-tolife reproduction.
- Easy to carry weighs only 8 lbs.
- Gives up to 20 hours' recording on six small, inexpensive batteries.
- Plays or records while being carried. Transparent plastic lid protects reels.
- Simple, error-proof controls. Accidental erasure is impossible.
- power and volume. Warns when batteries need replacing.
 Sensitive microphone fits in side
- recess for quick-action use.
- Maximum playing time: 2 x 60 minutes at tape speed of 1²/₈" per second.



Holland

Remember, for the best results, always use Philips' tapes-now in colour coded packs for easy identification

Another wonderful product from PHILIPS-the friend of the family

Philips Electrical Ltd.. Century House, Shaftesbury Avenue, London, W.C.2 (BTI09)

Made in



Only with **FI-CORD** can you have it both ways-<u>really HI-FI</u> and <u>really portable</u>

Don't be misled by the compact size. The **FI-CORD** is a high fidelity instrument of advanced scientific design assuring true-to-life recordings.

Frequency 50-12,000 c.p.s. \pm 3db. Tape speeds $7\frac{1}{2}$ i.p.s. and $1\frac{7}{8}$ i.p.s. Twin track record/playback, using standard $3\frac{1}{4}''$ spools.

Wherever you go, you can take your **FI-CORD** with you, it is ideal for adding

the realism of sound to movie films.

The **FI-CORD** weighs only $4\frac{1}{2}$ lbs., measures $9\frac{1}{2}$ " x 5" x $2\frac{3}{4}$ ", operates in any position (lid open or shut) and requires no power point. It runs on 4 batteries, rechargeable from the automatic charger supplied.

Built-in speaker. Full playback volume. Extension speaker socket. Dynamic microphone with stop/start switch.

CATCH IT-AND KEEP IT-WITH

Write for name and address of your nearest stockist to:-FI-CORD Ltd · 40a Dover St · London · W1
Tel: HYDE PARK 3448



TYPE	SPOOL DIA.	TAPE LENGTH	PRICE PEI SPOOL	R STOCK NO.
ТҮРЕ М	4″	300'	10/6	M/90
Standard Play	5″	600'	18/-	M/183
	$5\frac{3''}{4}$	820'	23/6	M/250
	7″	1200'	30/-	M/365
TYPE LR	3″	225'	7/6	LR/68
Long Play	4″	450'	13/6	LR/137
	5″	900'	24/-	LR/275
	$5\frac{3}{4}''$	1150'	28/6	LR/350
	7″	1800'	42/-	LR/550

You must try . . . Gevasonor Magnetic Tape Now available in a full range of types and sizes

OBTAINABLE FROM YOUR RADIO OR PHOTOGRAPHIC DEALER

gevasonor

TYPE LRP	3″	225'	9/-	LRP /68	
Long Play	4″	450'	16/-	LRP/137	
Tensilized	5″	900'	28/-	LRP/275	
Polyester	$5\frac{3}{4}''$	1150'	35/-	LRP/350	
	7"	1800'	50/-	LRP/550	
TYPE DP	3″	300'	14/-	DP/90	
	3″	300'	14/-	DP/90	
Double Play	4″	600'	25/-	DP/183	
Tensilized	5″	1200'	45/-	DP/365	
Polyester	$5\frac{3}{4}''$	1650'	55/-	DP/500	
	7″	2400'	80/-	DP/730	

WRITE FOR FREE DESCRIPTIVE LEAFLET



GEVAERT LIMITED GREAT WEST ROAD · BRENTFORD · MIDDLESEX



New sounds for old'



BBC choose Emitape

The BBC Radiophonics Section, at Maida Vale, produces any kind of noise a sound or TV broadcast could ever want; sounds to menace, soothe, exhilarate...everything from space travel to Goonery. Their tools are natural sounds, frequency manipulation, and miles and miles of Emitape.

Here the sound of the mijwiz, an Arabian double-reed pipe, is recorded. Later, it will be treated electronically in the Radiophonics Workshop to create unusual effects.

The Radiophonics people make their effects from 'white noise' every frequency from zero to infinity sounded simultaneously. Emitape records it unflinchingly, and it is finally edited to produce the desired result. Frequencies are flattened, sharpened, added, removed. Emitape thrives on it all to make effects as far removed from the galloping coconuts era as the Comet from Bleriot.





The BBC rely on Emitape for the great majority of their recordings. Standards must be high. One recording fault could mean dozens of complaints.

-used by the BBC 9 times out of 10



EMITAPE DIVISION, EMI SALES & SERVICE LTD., HAYES, MIDDLESEX

You must read

Stereo and Hi-fi as a Pastime by DOUGLAS GARDNER

An introduction for the layman to every aspect of Stereophonic Sound

CONTENTS INCLUDE:

How stereo works

Stereo on disc

THE REPORT OF THE PARTY OF THE

THE REPORT OF THE PARTY OF THE

Stereo on tape

Loudspeakers and their arrangement for stereo

Stereo recording

Amplifiers and pre-amplifiers

Buying your equipment

Stereo broadcasting

Music and drama in stereo

Stereo and Hi-fi in the home

Recommended stereo recordings

Glossary of technical terms

Illustrated with photos and diagrams

ORDER YOUR COPY NOW

15s. from any bookshop or, if in difficulty, 16s. post free from:

SOUVENIR PRESS

34, Bloomsbury St., London, W.C.1



IN THIS ISSUE

we take the view	8
Making a contest tape Victor Blackman	9
Tape talk Alan Edward Beeby	10
Parabolic reflectors S. M. Wheatley	п
Tape in the schools Harry Gell	12
Travel with a tape recorder Jean Jenkins	14
Double play Jean Rogers	16
Problems of balance Alec Nisbett	18
The nature of sound Peter R. Milton	20
The world of tape A news digest	23
Letters to the Editor	24
Equipment under test Reflectograph	26
Microphone positioning Naomi Archer	28
New products	29
News from the clubs	31
Tape exchanges	32
"Tape Recording Fortnightly" is published on alternate Wednesday Print and Press Services Ltd., from 7, Tudor Street, London, E.C.4.	rs, by
The Editor is always glad to receive articles, news items, illustrations, intended for publication. When not accepted, material will be returned stamped addressed envelope is enclosed, but the Editor cannot accept res- bility for the safety of such material.	, etc., d if a ponsi-
"Tape Recording Fortnightly" is available by a postal subscription at 45 annum, post free, or it can be obtained at newsagents, bookstalls and radi music dealers. In the event of difficulty, write to the distributors.	s.per o and
Back numbers, if still in print, are available at 2s. 6d. per copy for issues November 1959, and 2s. per copy for later numbers.	up to
EDITORIAL Editor, R. D. Brown	
Address all communications 7 TUDOR STREET, LONDON, E.C.4 FLE 14	55-6
ADVERTISING	
All advertising communications to	
I CRANE COURT.	

FLEET STREET, LONDON, E.C.4

FLE 0197

We take the view

HE Financial Times has recently reported on tape recorder sales in Britain. Philips and Grundig, the paper's correspondent states, now sell between them half the machines purchased in this country. Telefunken is reported to be moving up rapidly, having doubled its share of the market in the last year.

I hear independently that the new Philips battery portable recorder is an immense success, not only here but elsewhere in Europe. Incidentally, it is selling here at a lower price than on the Continent.

The Financial Times estimates current sales of recorders at 300,000 to 400,000 a year. It discusses last year's difficulties of the industry when, it declares, many companies found it difficult to make a profit.

The author of the article confirms our own impression that there are now signs of a definite recovery. Grundig, for example, sold 50 per cent more machines in June than in the same month last year.

Audio Fairs

THE Committee of the International Audio Festival have decided not to proceed with the proposed Autumn Audio Festival this year.

A DIGEST OF NEWS, COMMENT AND EDITORIAL OPINION


Announcing this last month, C. Rex Hassan, the Festival Director, said there had been some preliminary support for the proposal-as outlined in our July 12 issue-and Harrogate had been mentioned as the most likely venue. But for 1961, at any rate, it has been decided not to proceed with the idea.

In contrast, the 1962 spring Audio Festival, to be held at the Russell Hotel, London from April 26-29 inclusive, is already nearly over-subscribed so far as space is concerned. Great interest is being shown by overseas companies, and many new faces are expected.

Future prospects

WE are grateful to the readers who have written to us complimenting us on the quality of recent issues. Never before has our fan mail been so heavy. And never before has the supply of material offered to us for publication been so great or of such interest.

A number of new series of articles will be introduced to readers soon. Mr. James Moir, one of the bestknown names in the world of audio,



has agreed to write for us regularly; and we have lined up an expert series of articles on maintenance and servicing problems, dealing with all the problems likely to be encountered by the amateur in a practical, down-toearth fashion.

This series will also represent an extension of our advice bureau service, for the author will be glad to hear of specific problems that have been encountered, so that he can offer solutions.

Another notable series to appear shortly will describe the building of equipment with which to record and reproduce TV pictures on tape.

The other side of a man

NOW a word about an old and highly popular contributor, Alan Edward Beeby. Mr. Beeby's "Tape Talk" has established itself as one of the most widely-read columns in specialised journalism.

A little-known side of his activity is revealed in a letter I have received from Caroline Stuart, who used to be a nurse. Mr. Beeby, she tells me, is also an accomplished stage performer, and she goes on:-

"For more than 18 years now he has organised and taken part in amateur variety shows in Midlands' hospitals, institutions and convalescent homes, chiefly with his own Skyrockets Variety Company.

"I particularly remember one occasion when Alan and some of his colleagues from the show put on a tennis match in aid of charity at a local recreation ground, when they played against a team of hospital nurses.

"To this day, nobody is quite certain who won! This was probably due to the fact that the game overflowed into the main street across the road and into a nearby meadow, where the River Nene claimed four tennis balls. one racket and two nurses!

"More than £100 was raised that day.

"People who know Alan and have met him personally will recognise immediately that irrepressible sense of fun, which invariably comes through in his writings."

Go out, and record here, there, and everywhere

I HAVE always felt that sound gives a much truer impression of a place and of people than pictures do—even moving pictures taken with a cine camera. Therefore, whenever my job of Press photographer takes me to an interesting place my faithful Fi-Cord always travels with me.

I was recently sent to Sierra Leone to cover the granting of independence and I knew this would provide some wonderful opportunities for sound pictures. My baggage being already overweight with photographic gear I was glad of the small weight of the Fi-Cord, which, even with three spare sets of batteries and half a dozen spools of tape, does not weigh as much as one Press camera. I use a Grampian DP/4 microphone and find it gives absolutely first-class results.

My recording started in Freetown within ten minutes of landing at the airport. I had no sooner got out of the aircraft than it took off again for Dakar with my luggage aboard! I was so furious that, although my recorder was in its usual ever-ready position over my shoulder with the microphone held in a Terry's clip attached to the strap I didn't even think to switch it on and record my colourful argument with the African officials.

However, all was not lost. I went back and started the row about my luggage all over again, this time with the recorder on. I even managed to This is the advice VICTOR BLACKMAN, winner of the recent Stuzzi "Portable in Paris" Holiday Contest, offers to battery recorder owners.

In this article he describes the collection of material from which he compiled his prize-winning tape.

work myself up into a temper again, not difficult when you think of all your belongings being transported to a distant part of Africa while nobody seems at all concerned!

However, it did arrive two days later, and by that time I had been out and recorded the music and dancing of girls of the Su-Su tribe. These girls dance completely bare from the waist up and are accompanied by a small band using such home-made instruments as empty tin-cans with stones in them, rattles made out of bones and the ever-present tom-toms.

These latter caused me a lot of worry, both then and on future occasions, as I felt sure their strong thudding notes were recording far too strongly, but on playback in England I found they were quite satisfactory.

After the recording session with the Su-Su girls I played back their music to them and it was more than a little embarrassing as they crowded round



The author recording Archie Coker and fellow drivers at Freetown

9

the tiny speaker (and me) to listen. They had never encountered recording before and the finest hi-fi concert in the world never had a more attentive and appreciative audience.

I also went out into the bush and secured some fine recordings of tribal music and was also lucky to get on tape an interview with a Devil Dancer. I did not think it wise to let him know that his voice was being recorded as even to many Europeans there is still something weird and wonderful about tape recording and, of course, in Africa there are very strong superstitions.

This particular recording was later edited into the tape entered in the Stuzzi Contest and is, I believe, fairly descriptive of the type of superstition still very much in evidence in this part of the world.

At a "Press call" I secured the voice of the Prime Minister, Dr. Milton Margai, describing a member of his opposition whom he had had sent to jail. Unfortunately, for lack of a long lead, the microphone had to remain about nine feet from the Premier. This fact was promptly stored in the back of my mind for future reference and I have now ordered a long lead—an essential in my opinion.

I was travelling in a car one evening with an American film man who was such a continual boaster it was impossible to be offended by him. His name was Al and he joined my everincreasing collection with a number of anecdotes, including how he called the Prime Minister "Primy boy!" He probably did, too!

I naturally taped newly found friends and some wild life. By wild life I had better explain I mean a farewell party of all the members of the Press! My favourite recording of all, though, was made when one evening I heard a guitar being played a short distance from where I was

(Continued on page 30)



W HAT makes a good commentator? "This question was put to me recently by a group of tape enthusiasts. Not being awfully bright on this particular subject myself, I took my worries along to that doyen of British television and radio-commentators, Richard Dimbleby. "What's the secret?" I wanted to know.

"The basic requirement for any successful commentator," said Mr. Dimbleby, "—given that he has sufficient natural fluency of speech to be able to do the job anyway—is a very thorough 'homework' on the subject in hand. It is essential that he should start the job equipped with all the background facts. and he needs to go to a surprising amount of detail in this. Only then, can he be sure of filling in the gaps, the pauses or the unexpected delays that always occur."

This was sound, commonsense advice, and a good case in point here was the departure for her honeymoon of Princess Margaret. Mr. Dimbleby was covering the scene at Tower Pier, and had to fill-in for a full hour before the Princess and her husband finally arrived. Only the fact that he knew, by preparation and by previous experience, the back history of the whole of the City of Lcndon around that particular area saved the day.

I asked him what the main difference was between a commentary which accompanies a picture and that where no visual aid is present. He told me: "In the case of a tape commentary—analagous to radio rather than television or film—the speaker has, of course, to provide the colour, and to paint enough of a picture to enable listeners to visualise the scene for themselves. In television or on film, he is an annotator rather than a commentator, and should think of himself as the reader of a book who is putting additional notes in the margin."

Here, he offered a word of caution. "It is a sin, however, to describe something baldly which the viewers can see for themselves—nothing is more infuriating. On the other hand," he added, "the television or film-commentator must always be ready to say why a certain thing is happening or to point out some detail which is not readily visible but which is important."

Lastly, I asked Mr. Dimbleby about the ever-looming ogre of unexpected hold-ups or emergencies. Should the commentator do his best to smooth things over as though nothing happened. or should he confide in his audience?

"This," he said, "should be left to the discretion of the commentator and the producer together. If there is a brief delay, they should be equipped with material planned beforehand to bridge the gap without the audience being aware of the fact. I frequently have to do this on Royal and other occasions to the extent of five or seven minutes, and it comes back simply to the question of adequate preparation."

And if the delay is very prolonged? "If there has been a major breakdown, it is better to take the audience into one's confidence and become, as it were, "conspirators" together, planning how best to cope with the situation. This creates a bond of sympathy with the viewer or listener and makes him feel that he is very much on-the-spot."

that he is very much on-the-spot." Thank you, Mr. Dimbleby. I am sure that your remarks will prove both interesting and informative to those would-be commentators among our readers. All except me, of course. I should tie myself up in knots trying to describe an egg-and-spoon race!

I have a letter from a reader asking me if I know anything about the business of hooking-up a walkie-talkie, transmitter/ receiving unit to a tape recorder as a sort of "roving-microphone" technique. I'm afraid I don't, although it sounds interesting. Anyone got any ideas in this direction ?

O N the very rarest of occasions do I indulge in any form of sentimentality, written or otherwise. Since 1952, tape recorders have been my business, hobby, pleasure, spare-time interest and all manner of things. Only recently, I think, have I begun to realise their true worth.

Last October, after only a short illness, my mother died. Today, in the lefthand drawer of my writing desk is a small 3 in. spool of recording tape which I wouldn't swop for all the money in the world. Need I say more?

W ENT along to one of our local Working Men's Clubs recently to make a private recording of a skiffle group. Arriving at the Club, we were informed that the concert hall where we were to have made the recording had been taken over at the last moment by the Club Committee for an important meeting.

Inquiries revealed that every other room of comparable size in the building " ~ booked for some function or other that evening, and if we were dead set on making the tape there and then, we had but one alternative : the cellar !

We trooped down to the basement, opened the door of our "studio" and my heart sank. Brick floor, bare, concrete walls, barrels stacked at one end, and a maze of steel pipes festooning the opposite wall and the ceiling. Acoustics? "You never had it so good!" (Vide. Macmillan.)

Well, we connected-up, grouped the

performers into what, I suppose, under the circumstances, could laughingly be termed, "balance," and prepared to record track one. Then I patted the Vortexion sympathetically on the (recording) head, switched on, signalled to the group to begin, and sat back waiting for my reputation to gurgle its way down the drain!

I offer no explanation whatever for the result of that recording session. Out of conditions which, by all the known laws of reasoning, spelt death to any recording ... the tape turned up a winner!

True, there was a certain amount of echo, but this served merely to add a "live," vibrant quality to the music.

Personally, I gave up trying to sort out the "turn-and-turn-about" contrariness of tape recording procedure years ago. My motto from now on: "Set up, switch on, and the best of Anglo-Saxon luck, mate!"

In answer to those of you who have asked if it would be possible for my "Sound Effects" series of last year to be published in book form, I am pleased to be able to report that this is now in preparation and should be available some time in the autumn. Details will be announced later.

MY final note on this occasion is not I'm afraid, a pleasant one.

On the evening of April 7, I went with my wife and some friends to a public house near my home. In the lounge, a crowd of people were grouped around a small portable tape recorder which was playing on the counter. A curious babble of unintelligible sound was coming from the speaker, drawing gales of laughter from the spectators.

Interested in what was happening, I asked the owner of the machine just what the noises were. His answer made me feel sick.

"Oh, that's old So-and-So. He often comes in for a drink and does a bit of recording for us—he don't know it, though. He's a bit cracked, you see, and he can't talk properly."

He turned to his companions. "A right nut-case, ain't he, when we get his hair off? Fair makes us die!"

I am not in the least ashamed to have to report that, as a result of the blazing row which followed, I have been formally barred from entering that particular public house again.

No further comment, I feel, is necessary, except, perhaps, to quote the late Lord Derringham: "Ladies and Gentlemen—there are those among us who abuse the pleasures which we hold in such high regard."



WITH the advent of the portable recording gear there has been a call for microphone reflectors, especially by nature lovers and bird watchers who have a real problem in getting near enough to their objective to record sound at adequate volume.

Sound if remote, must be weak; to try to follow it means noise on the recording, plus the fact that, if the quarry is timid, it will make off altogether.

Apart from noise, the scent of humans will frequently scare off the subject, even when approached from downwind, although this latter condition will tend to make clearer the sound required.

Allied to these restrictions will be the physical strain on the recordist, often in damp or really wet conditions, and the need for great patience in waiting for the sounds to materialise.

A "hide" may sometimes be constructed in advance but, often occupied for long hours by night or day, can be most uncomfortable in the shivery dawn. The equipment may also need cover to protect it from the weather and to prevent the sound of the running motors from being heard by the subject.

On pre-arranged sites, of course, the microphone can be set up dozens of feet away. It is usually a two-man job.

How then will a reflector help?

First let us consider the job the reflector has to do.

Reflectors are used in many forms—as in searchlights, car headlights, and in radar, where they are used to concentrate the energy towards a distant point or, alternatively, to receive energy from a distant source and to concentrate it so that, after amplification, it can be used.

If we now mount a suitable reflector to collect and follow the faint sounds of bird or beast, and arrange for a microphone to be placed in the best position to "hear" the sounds bouncing off the reflector, we shall have a good method of getting remote sounds.

As the telescopic lens has aided the photographer to capture distant or otherwise unobtainable scenes, so the reflector aids the sound engineer to get the complementary sound.

It can be seen from the accompanying photograph that the reflector is a shallow metal dish of parobolic shape and that the microphone is set in the centre at a distance that will give the best response from the sounds striking the reflector.

For our purpose it must be small and light; but it serves the same purpose as the Jodrell Bank Telescope or the great curtains of aerial wires seen at large wireless transmitting stations like Ongar and Dorchester. Their opposite numbers, the receiving stations, had aerial curtains just as large and high to make the most of the minute signals received from distant parts of the earth. However, such arrays have become outmoded and are disappearing gradually.

In order to cater for the frequency of the sounds required there is an ideal setting. For this reason the microphone must be made adjustable, so that it can be moved to and fro within a few inches. This movement will not be too critical for a wide range of frequencies are usually involved in Natural History subjects —sometimes at the lower end of the range, such as in the movements of little

furry things in the grass or brushwood, or at the high end, where bird song is required.

In practice the maximum response on a good pair of headphones is the best way of telling what adjustment is necessary.

necessary. Once the adjustment is made, it should be locked, and the microphone cable led away so that it will not catch on the reflector. The back of the reflector

Right: Sighting the sound

11

should be padded with felt, rubber or sponge rubber to prevent accidental noises which will arise during handling and movement. Incidentally, the drippings from twigs or leaves falling on the reflector will sound like a veritable tattoo if it is not protected. The BBC uses two sizes, 18 and 24

The BBC uses two sizes, 18 and 24 inches diameter, which are made quite strongly, and protected with leather backing. They can be mounted on a stand, swung up or down and from side to side like a searchlight, or can be held in the hands for following flight.

I understand from my old "chief" Mr. F. H. Dart, that back in the early "Thirties" the Gramophone Company were using wooden reflectors to record the massed bands at the Aldershot Tattoo. They were some four feet in diameter, beautifully made, but not so easy to use at the top of the tall scaffolding provided. The wind took charge, and all but swept the engineers off the platform. With this device they picked up the distant bands in the arena, but nearly excluded all the atmosphere of the great crowds who were present, and this spoilt the reality of the occasion.

Recently I had a chance to use the new Grampian Reflector which was designed for use with their DP/4 microphone. This reflector can be screwed to the standard camera tripod when required, but it is easy to use without one. I would like to suggest to the manufacturers that they have a padded backing made for it.

I found it was necessary to have a fairly constant sound source to judge the results and having no tone tape by me I got up early one morning and recorded the cuckoo—as constant and irritating a sound as any. When reproduced on my mains equipment and fed into a loud-speaker at the bottom of my garden, this provided a useful test signal, although the repeated cuckoo calls set my neighbours talking about the peculiar behaviour of this year's visitors.

The sounds from the loudspeaker were

(Continued on page 23)



www.americanradiohistory.com

Another of our regular series of articles introducing children to tape recording

MOST teachers of English have long realised that the basis of all expression, whether factual and instructive, or imaginative and creative, is spoken. The problem was that so far it has been ephemeral; a thing of the moment, over and finished as soon as uttered.

Now the tape recorder has altered all that, and this short account tells how the tape recorder made much oral English work possible recently during a fortnight's school journey in the Isle of Wight.

We took two recorders with us, a transistor battery Grundig TK1 and a portable mains Cossor CR1602. Back at the school there was a Clark and Smith CTR4 which has its place in the picture.

The Grundig was used for on-thespot reports and descriptions, commentaries, talks by guides and sound effects. The Cossor made a finished report, partly by dubbing from the actualities of the descriptions and commentaries, partly by more considered interleaving of editorial matter and reports. These were sent back to the school three times during the period and played back to the whole of the school left at Downham in Kent; these tape reports giving a fair account of what was happening to the children on the Isle of Wight.

These three 300 ft. tapes were also played back at the time to people on the island who were interested in the children and their activities. One composite tape has since been made to be played *in toto* to parts of the school and to the parents when they come to see the film of the journey and the exhibition of work. Unfortunately our proximity to the television transmitter at Crystal Palace added a musical background to our next attempt and we merely succeeded in producing a second edition with a different accompaniment.

The work had to be the children's; otherwise there was little point in it. Their on-the-spot descriptions, therefore, consisted of their own observations with information collected by many and various means.

A girl at Godshill describing the rood beam, added much of her previous knowledge; and a boy standing

By HARRY GELL

Headmaster of a London Junior Mixed School

on Ashey Down remembered the number of times he had been told of the chalk backbone of the island and his description really contained little else.

All their own work

Commentaries, most successful from the railway train, and also made by a number of children from their bedroom windows on a very wet day, were their own imperfect efforts. All had life, some had excitement. As for example that of the boy from the train window who recognised the Sea Mark on Ashey Down and the fields over which he had made a land utilisation survey. The rise in his pitch vies with Raymond Glendenning's.

Some had an atmosphere of gloom, especially those of the rainy day. One noteworthy attempt on such a day sunk to great depths of despair, since in the foreground to be described were the Ryde gasworks—in process of demolition.

The report and addition of editorial matter called for powers of choice and precision. From the recordings of the day there must be selection, and accurate dubbing of the chosen pieces on to the master tape, with any necessary reporting or explanation. Again the children did the job.

It was most interesting to see how a sense of the occasion, of doing something worthwhile and permanent, improved speech and produced an almost perfect pace, slow enough to be intelligible, but with sufficient speed to keep the tape alive and in-

12

teresting. In listening to the complete tape, the improvement made during the fortnight is most noticeable.

Apart from the children's work in reporting and selection, they also did all the technical side possible. It has long been silly to correct a schoolboy on birds and motorcars. Now one can add the tape recorder. When the school recorder did little but buzz, one boy said after some thought, "I think you must have an open circuit, sir."

The children worked the midget recorder on their own and some of the intellectually poorest children would probably not have made any commentary if they had not been away by themselves or alone with the technician.

The recorders, even at the dubbing, in the evening sessions, were handled by the children. Both the recorders used proved easy to handle and, with a little experimenting, good quality was obtained.

Editing experience

We used a couple of "working" tapes, that is, tapes (300 ft. long play) for the recording of the actualities. When the editing from these had been done, they were used again. All unnecessary stuff was wiped out. Much had just a teaching purpose and like most creative work, had served its purpose as soon as done. It turned out that some 750 ft. of tape were needed for the master copy.

Everyone learnt by experience. Even at a height of 450 ft., on Ashey Down where there was sufficient wind to

LET THE CHILDREN WORK ON THEIR OWN-OURS DID

beat on the microphone. The second boy, having heard it on the playback, shaded the microphone with his hand. This has been constant practice since on the tops of hills or towers.

Background noises need a rapid assessment. Sometimes they will obliterate, sometimes add to atmosphere; depending on the microphone position. The best results seem to come from allowing a child to hold it. If a guide is speaking, it will then be among the children and pick up atmosphere from them. The excellent sailor on board Nelson's famous battleship the Victory talked about the tassels at the end of the mess tables and how the sailors wiped their hands on them so that they became " all greasy and sticky and 'orrible." This delightful word was echoed immediately by one of the children and again several seconds later by another.

Again we learnt from experience to carry a spare set of batteries for the midget. The contributions on the Swiss Cottage and the bathing machine at Osborne have lost much in quality from batteries which were running down.

Much of what went on the tapes was ordinary, much not worth keeping, but there were some very definite highlights. A girl described the picture at Godshill, reputed to be a Rubens, and added her own simple account of the controversy over its authenticity. A boy recorded the surge of the sea at Bonchurch and then with the breakers still as background, he huilt up a picture of the storm beach with the pebbles (which he called stones) piled against the breakwaters.

Graphic descriptions

The Devil's Chimney in the Luccombe landslip is a dramatic experience to meet for the first time. The footpath disappears into the face of the rock some twenty feet high. A boy graphically drew the picture of the disappearing path and its narrowness (I am reputed to have made the ascent sideways) and he continues "The walls went up vertically. The walls were very damp and the steps were slippery and The author, who operated his tape recorder in the classroom for the first time in January, describes a trip with a portable recorder and some of his pupils on a School Journey to the Isle of Wight

they were muddy as well and it made it very difficult to get up." He has almost added smell and sensation to his picture.

A much less able child recalls the teatime when the *Queen Mary* was passing at Ryde and when the children were called out of the dining room to watch it go by. "When we saw it going past the chimney tops," he says, "we saw the three funnels and the whole length. The colours are red and black."

TAPE IN THE SCHOOLS

For a London child a great experience on the island is to go on a Tuesday morning to the cattle market at Newport. Here is a whole orchestra of background sounds. The children soon decided that a cow mooing for her calf was a good introduction, and later, back in Ryde, that this sound alone was enough to say where they had been that day. The auction itself was also excellent actuality, with the voice of the auctioneer and the occasional comments from the farmers, but it needed the commentary, added that evening, to tell of the "nods and winks and things like that" with which the sale was effected.

Back at school there have been attempts at two other kinds of tape arising from the school journey. The children have put together a commentary on the transparencies taken during the fortnight. Selection and classification into groups was an important preliminary exercise—the recording was relatively easy. The children once again collected their ideas together and had a run-through before actually recording. Some worked individually with a group of six or eight slides; some worked in groups of two or three; the latter producing a better result because of the variety of voices.

Commentary for film

The second effort was to make a commentary for cine film, made on an 8mm camera. This proved much more difficult. With children of this age—ten or eleven—it was obvious at once it was asking too much to make an extemporary commentary. However, their extemporary trials formed the basis for a script.

The timing could only be managed after a number of runs through, when the film and commentary were quite familiar. Even so, the application necessary to produce a 15-minute film proved too much at the first attempt at recording, and concentration went after ten minutes or so. It was necessary to have a second shot at the last part of the film. Synchronisation is a problem and I suspect that my projector does not run at an even speed. Sound picked up from the projector was not nearly the problem anticipated. Two blankets over a music stool and the projector beneath were enough to insulate the sound from the microphone.

These tapes seem to have an intrinsic value of their own, both for the information and the entertainment which they give. Their real purpose was, however, educational and their real value is also education. If anything else accrues, so well and good. It was fun to make them, and they may now, we hope, give fun to others.

Jean Jenkins concludes her series by describing

NOTHING could have provided greater contrast to recording in Soviet Central Asia than my next field trip. This time my destination was Nigeria.

From dry cold, 30 degrees below zero, to humid heat, 100 degrees above -from the dangers of plague and pneumonia to those of malaria and smallpox and dysentery-from recording on superb custom-made equipment to using a standard BBC machine-from hotels and meals fixed in ad vance to sleeping and eating whereever a bed and food could be found, or doing without-from taping musicians who asked only your interest or a song in return to those who invariably demanded cash and required a perfected bargaining technique if I was to remain solvent. . . . All in ali, Nigeria was another world from Turk. estan.

Preparations

Once again the preparations were involved, although no visa was necessary to visit a Commonwealth country, and the only health precautions were smallpox and yellow fever vaccinations and a weekly dose of daraprim to guard against malaria.

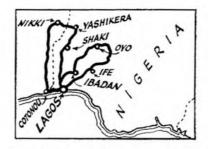
But when I was preparing for the trip to Central Asia, I knew that I would be visiting Uzbeks and Kazakhs and hoped to see the Tadjiks and Kirghiz; there were only these four peoples to read about. Literature on these was scarce and difficult to get access to, written in half a dozen languages but almost never in English, and all obsolete.

On the other hand, I found so much material on Nigeria that I didn't know where to begin. Nor did I know the areas I would be visiting; the Ibo and Ibibio and Efik of the east are very different from the Yoruba of the west, or the Hausa or Nupe or Fulani of the north, and all these tribes, and scores of others, had entire volumes devoted to them.

Furthermore, the inclusive price of hotels, fares, food, and interpreters was fixed for the whole five week period regardless of my exact itinerary and paid before I left England, so that I needed only money to buy books and instruments.

This time the whole basis of the trip was different.

her visit to Lagos to record the Nigerian Independence celebrations



I went on a specially chartered plane which was taking Nigerian students home for the Independence celebrations; the fare was less than half the usual £187 tourist flight. But it meant that I would be there at a time when hotel accommodation was fantastically expensive if available at all (most hotels were booked up months in advance).

Seats on local planes were said to be unobtainable; the trains were half a week apart, and there were no cars to be hired. It became obvious before I left that I would have to jump at any and all opportunities which arose, discard any fixed schedule, and let the keynote of the entire trip be flexibility.

Equipment

This time my tape recorder was loaned by the BBC. It was the standard E.M.I. L/2, with a stick microphone. A box of spares and 35 long-play tapes completed the recording equipment—weight 40 lb. (the free baggage allowance was 44 lb.). It was unnecessary to carry batteries, for the L/2 uses standard torch batteries which are always available.

Nor was I obliged to carry quantities of film; tropical-packed film would be more easily obtainable in Lagos than in London. In place of heavy jodhpurs, sheep-skin lined boots, heavy coats and sweaters, this time I needed only the thinnest of cottons, and thus, in spite of the weight of the equipment, there was very little excess baggage to pay for.

I was to leave the plane at Kano; friends of friends had arranged a cheap hotel for me, and had promised a car and driver to take me to villages with outstanding singers and instrumentalists and dancers.

Slowly, depending on lifts from helpful people, trains wherever possible, and an occasional local bus (called mammywagons, and not recognisable as buses in the British sense at all), I was to work my way down to Ibadan and Lagos, recording and collecting instruments as I went.

Crisis

The first major crisis occurred on the aeroplane, which, being a chartered aircraft, was not bound to stop at fixed points. "No stop at Kano," the Captain announced. "We're already several hours late and will go straight to Lagos."

This was a shock—where would I find a place to stay in a city bursting at the seams with visitors and journalists from all over the world and from every country in Africa who had come for the Independence celebrations? And, equally difficult, at what price?

A friend on the plane took over. Will had been to Nigeria several times before, doing medical research, and was here this time for a holiday. He dumped me onto a young couple for the night—first hurdle cleared!—and asked if I'd like to stay in a small village for a week; the local nurse had a bed to spare, and I could use the car and driver-interpreter for recording trips. I jumped at the offer, of course; to live in a village is the ideal way to learn about its music.

I was even more pleased when I found that he meant to stop all along the route, to see people and places, and that he would photograph in colour and cine film while I recorded and used black-andwhite film.

My first day in West Africa began with a tour of the markets of Lagos—colourful, gay, smelly, busy and leisurely all at once. I made my first recordings there too: two drummers, beating out intricate rhythms on small pottery frame drums as they improvised words to a song about freedom. I asked why they were drumming. Surprised, the elder boy looked at me.

"I'm happy," he said simply.

Recording with the aid of a ju-ju

That was the keynote of my visit. Everyone, I discovered, was happy, on this, the eve of Nigerian Independence. Never had there been so much music, dancing, and celebrating as during these months of September and October, 1960. Never could there have been so ideal a time for field recording.

Long before we reached the village of Imesi-ile on the northern-most border of the Yoruba country, I had met, and dis-covered a way to deal with, many of the problems of field recording in Africa.

Procedure

I had learned, for example, that the proper way to pay the drummers was to plaster a row of shillings across the forehead of the chief drummer (the coins stick on because of the sweat).

I found that I could get all the good musicians of an area by making an appointment with a chief or an important man in the village, who would then send word to his drummers and musicians to assemble at a certain time. The remain-der of the village tended to gather as well. This was an advantage inasmuch as they also pay the musicians, and demand their favourite songs, so that the feeling between the players and the crowd grows and develops, and the musicians are at their best after several hours.

The disadvantage, of course, lies in the enormous amount of extraneous noise: sheep and goats and dogs and chickens and ducks and babies and groups of young children, conversations and exclamations of the villagers, and, in the evening, the shrill high note of the cicades the cicadas.

A sensitive microphone will pick up all of this, but it proved impossible to explain, despite an excellent interpreter. Eventually we evolved a method: we drew a line, across which no one except those being recorded was allowed to step, for the line we made in the dust was enforced with ju-ju leaves (with magical properties!) This eliminated the

worst of the voices, coughs, and animals, and mothers were encouraged to nurse their children on the spot, which did away with crying babies. Nothing, of course, could stop the cicadas, but one could say that they were so much a part of the African night that they belonged in the musical scene.

Once the palm wine was flowing freely, and the dance was well-established, even the ju-ju line didn't work. But by that time, all the solos had been record-ed, and the need for quiet was not so imperative.

One rule I had found essential in Turkestan, and I clung even more firmly to it now: never play back, or even admit that the machine is capable of playing back. Once anyone has been allowed to "hear himself," everyone must be permitted to do so. It uses up batteries more quickly than recording; it wastes time; most important of all, it stops the flow of a performance and prevents the natural spirit and vigour from developing. I'm convinced of the wisdom of this procedure and have only once broken it.

Prayer call

There, in Bokhara, a muezzin proved susceptible to the flattery of hearing his own call to prayer and allowed me, an unbeliever and a female, into a famous mosque of this most strict Islamic city. The drawback to the "never play back" rule is obvious: if something has gone wrong, you may have missed forever an opportunity to record a particular type of music. Much of this uncertainty, however, can be avoided by making testing an invariable part of one's recording practises.

In Imesi-ile and the nearby villages, recording could proceed on a more logical and selective basis. If the best flute player was away in the bush for a few days I could afford to wait for his return. There was time to have the village drummaker fashion me a woman's drum, and to watch all the steps in its manufacture.





A willing helper

The services of the Apostolic Church of West Africa and of the Cherubim and Seraphim, with their remarkable similarity to the American Negro church ser-vices, could be recorded.

I discovered that one large women's compound demanded not only eight shil-lings for three hours' singing, but that I must dance to their drumming for half an hour! And this in turn resulted in an obligation to dance at a funeral later in the week—which I was therefore able to record. Becoming a part of the scene, able to exchange "politeness words" of greeting with everyone, meant that I was invited into homes and could record a grandmother singing a lullaby, a child with his gourd flute, a man reciting his geneology.

Each recording session, each new ex-perience in the field, brings additional skills and insight and techniques. I know now that ideally—for me at least—a short field recording trip would consist of an exploratory month or so to get the feel of the country and the people and their customs as well as their music, with a prolonged stay in any one of the most musically interesting areas. I shall try to plan my next trips on this basis.

Double play

HATE Mondays. All Mondays. But there is one Monday in particular which will stick in my memory for many a long year.

First of all, we slept late. Bill washed, shaved, dressed and breakfasted in under 15 minutes. As he flew out of the front door he called to me, "I won't have time to call in and settle the garage account. You'll have to do it." He threw a fistful of money on the table and was gone.

He had left eleven single £1 notes, and to make sure I wouldn't forget them I folded them over and pushed them under a corner of one of the brass candlesticks on the mantelpiece.

Before turning to my overdue house chores I switched on the tape recorder and tuned in our FM radio to the "Morning Story" - a neighbour away for the day had asked me to record it for her as she hated to miss it.

Intermediate chores were done, and, the story completed, I switched the machine to playback. The result was appalling! Instead of a clear and precise narrative I heard a series of earsplitting noises, not unlike a boiler factory in full blast.

It took me two or three minutes to realise that I was not only hearing the story, but also what had been already recorded on that same length of tape before.

My agile female mind finally managed to work out that the erase head was not functioning. I even had the sense to try it on a brand-new reel of tape.

I spoke into the microphone for a few seconds, ran the tape back and tried to erase what I had just recorded. A second time I ran the tape back and set the machine to "play". My voice still came out, loud and clear, but as I listened, the machine suddenly went dead !

I gaped at the machine in bewilderment and tried to coax it back to life, switching it off and then on again at the mains, and pressing the "rewind", "play" and "record" buttons in turn. The tape didn't budge.

I threw the microphone down on a chair in disgust, as there came a loud thumping at the door. On the doormat stood a cheery-looking man in blue dun-garees. "I'm afraid the power will be off for a few minutes, lady," he said, and

explained as how his mates were doing sommat" complicated to the fuse box up at the corner.

I thanked him and closed the door. I gave up all thoughts of running the vacuum cleaner over the carpets, and set some coffee going on the gas stove.

Leaving it to heat slowly I went to the telephone in the hall and dialled the number of Harry Smith's radio shop. "Hello, Harry," I greeted him. "Sorry to trouble you, but I wonder if you can come out and look at my tape-recorder. It's not working properly.

"Sure thing, Jean . . . what seems to be the trouble?" "Well—oh, darn it! Just a minute, there's someone at the door." I leaned sideways and opened it to see a tall, welldressed man beaming at me.

"Good morning, madam. Could you

for the modern home'. That's our motto. What do you require? A needle? A greenhouse? A s-swimming-pool? We can supply everything. But everything."

"We already have everything, thank you. Good morning.

Undeterred, he flipped the catalogue open at random. "Refrigerator?" he asked. "In the kitchen," I replied.

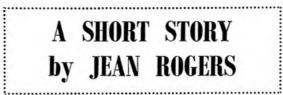
"Washing machine?" "Also in the kitchen."

" S-sink unit?

"In the kitchen, of course," and I added. "We have a very large kitchen, you know."

S-spin dryer, TV, electric mixer . . .?" "You're welcome to keep them. Now,

will you kindly allow me to get on with my work?" "Garden roller, lawn mower-ah, no



please spare me a short moment of your time. I represent -

"Just a minute," I broke in and spoke into the phone again. "Hello, Harry! Well, as I was about to say, there's something wrong with one of my heads." looked up to see the stranger staring curiously at me for some reason or other.

"Right," Harry told me. "I'll get a van to collect it this morning."

thanked him and hung up, to find that the stranger had stepped inside the "What were you saying, again?" I asked, with my hands on my hips, hoping that such a pose would show him that I was bored to tears even before he began.

"Well, madam, I represent Eezi-Paye Supplies Limited," he began. "I don't need anything," I told him

and made to close the door.

But, madam, you don't know what

I'm s-selling." "Oh yes I do. Nothing." From a pocket he deftly flicked a thick book and held it out to me. "It won't like in this." His slight stutter irritated unreasonably and I felt ashamed, but I handed it straight back to him without looking at it. "Good morning!" I said, and waited.

He turned sideways into the living room. "Madam, you won't find a cata-logue like this anywhere. 'Everything

offence, but our new power mower would be a credit to your fine garden out there."

I said nothing, but silently pointed to

"It's so s-simple to operate," he ran ort unheeding. "Why, even a child could work it."

Thinking of the "infant terrible" next door I stonewalled. "Then it would be of no use to us. We'd want one that a child *couldn't* operate."

For a moment he looked defeated and thought he was actually going to leave. Then a horrible hissing noise from the kitchen reminded me of my coffee. Heavens!" I cried out, and ran from the room. The perculator had boiled over and was dripping coffee over everything.

I mopped it up and managed to salvage enough for one nearly-full cup. When I returned to the living-room my uninvited visitor appeared to have admitted defeat. He stuffed the catalogue back in his pocket and sighed, watching me enter

with the coffee. "I'd offer you a cup, but I don't want you to stay," I told him coldly. He was about to reply, when there was

another knock at the front door, which was still ajar. I shouted, "Come in."

It was Harry Smith himself, and when he saw that I was not alone, he said, "I won't disturb you, I know where the recorder is."

It was just an ordinary day-at least until her tape recorder began misbehaving badly. And then our intrepid tape widow became once more entangled in a series of amusing events which involved the police.

I nodded and said, "This gentleman is just leaving."

The salesman stepped towards the door, then paused. As he turned round, Harry walked past him with the recorder, telling me, "I'll check it and bring it back as soon as I can."

He left and the salesman told me, "I must admit I'm disappointed in you, Madam. Your neighbours have given me quite a batch of orders. You don't know the bargains you have missed. I may not pass this way again, you know."

"I'll just have to put up with my misfortune," I said and closed the door.

When he had left I collapsed into an easy chair and finished my coffee slowly.

It was nearly an hour later when I discovered that Bill's £11 was missing. I could hardly believe my eyes when I looked at the mantelpiece and found that it wasn't under the candlestick.

The only other people who had been anywhere near it were Harry Smith and the salesman. I didn't think it could have been 'Harry and the representative of Eezi-Paye Supplies Limited was by now probably miles away.

I could have wept. Instead, I panicked. Should I phone Bill? Or should I call the police?

I pulled myself together and decided upon the lesser of the two evils. I dialled 999. A sympathetic desk-sergeant heard me out and promised to send someone along to see me.

Although I was a complete bundle of nerves I tried to carry on with my housework, but it was hopeless.

Within five minutes a police car drew up at the front door, and I knew that the word would spread along the avenue like wildfire. The gossipers would have a field day and I hoped that they might include in their tittle-tattle some such crumb of charity as—" and she was such a nicelooking girl, too."

"I'm Inspector Hammond," said the taller of the two policemen, "and this is Sergeant Jackson. Now would you like to tell me exactly what happened, Mrs. Rogers?"

I sat down and related my story. They listened in silence, jotting down a note now and then. When I had finished the Inspector said, "There's been a spate of this type of crime recently and we're having the devil's own job——" He was interrupted by yet another knocking at the door.

It was Harry, back with the recorder.

I asked him to come in, explained about the theft, and introduced him to the police officers.

The Inspector gave him a searching glance, nodded and continued.

"Yes, this so-called salesman is leading us a merry dance. Eezi-Paye have been after him for eight months, too. He takes deposits from silly housewives who order what looks like fantastic bargains then he vanishes into thin air. We just don't know where he'll pop up next. The description you've given us could fit any one of a dozen confidence men. If we only had something concrete to go on, it—""

"Excuse me, Inspector," said Harry, suddenly. "I may have something here that will help you." He tapped the taperecorder, bent down, and plugged it in.

"What do you mean?" demanded the Inspector.

By way of answer, Harry set the taperecorder going.

"Wee Willie Winkie runs through the toon . . . Upstairs . . ." came my voice out of the speaker in a thick Scots brogue, as the Inspector gaped at Harry in surprise, "——in his nicht goon," The machine fell silent, except for a couple of clicks.

"If this is your idea of a joke, young man, ——" began Hammond.

"No, no," said Harry, "please wait a moment and just listen."

We all did, and from the recorder came the faint sound of voices, growing louder until I recognised part of the conversation I had had earlier with the salesman.

He was telling me about the wonderful power mower, then there was a faint hissing noise in the background of the coffee boiling over. As I exclaimed, "Heavens!" we all heard the dull sound of my footsteps running through to the kitchen, then silence.

A squeaking noise came from the recorder, which I thought must be the salesman's shoes as he walked about. It was followed by a metallic thud and a whispered, "Damn!" and more silence broken by a slight rustling.

As the Inspector opened his mouth, from the speaker came the sound of my returning footsteps and even a faint clinking of the spoon against my coffee cup. This, I thought was rather remarkable and showed me how sensitive my microphone was.

Harry Smith operated the pause button for a moment, and explained, "This is the point where I arrived," and released the button again. His voice came from the speaker, then there was a click and nothing more.

He switched off the recorder. "When I arrived the recorder was actually in use, set to the 'record' position."

"I was testing it," I broke in, "when I discovered a fault on it earlier. Right in the middle of my test there was a power cut, but I didn't know that at the time. I tried all the buttons and switches and must have left it in the 'record' position. You see," I explained to the Inspector, "the microphone was still plugged in."

THE REPORT OF THE PARTY OF THE

Sergeant Jackson was beaming. "I'd know that voice anywhere. It's John Cuthbertson—alias Gentleman Jack. He never could get over that stutter. And just his way of working—a quick. petty grab and a smooth getaway."

"And the metallic thud you heard was this," I said to the Inspector, as I lifted the candlestick up. The metal base, which was loose, slipped off and hit the mantelpiece with a thud identical to what we had heard on the tape.

"Thank you, Mrs. Rogers, I'd like to borrow that reel of tape, if I may. I'd like to see Gentleman Jack's face when he hears this evidence. I think we know where he might be found. He's been seen with a lady-friend who we know has very, very expensive tastes. We'll put out a call and have him brought in for questioning."

At four o'clock the Inspector was back with my reel of tape and my £11. "Some people never learn," he told me. "Cuthbertson was still at it in another district this afternoon when one of our patrol cars spotted him and caught him redhanded with a couple of diamond rings. We've enough evidence to bring in a verdict. Thank you very much for your co-operation, Mrs. Rogers."

By the time Bill arrived home at six o'clock I was perfectly composed and even a trifle pleased with myself. I felt I was due my "Junior Highway Patrol" badge and toy pistol, but when he caught sight of my smile he said. "You can laugh! I'm dead tired! Hadn't a moment to call my own. You know, one of these days I'll send you to the office and I'll stay at home and listen to 'Mrs. Dale's Diary' and 'Woman's 'Hour'. I could do with a rest."

"Yes. dear," I replied with a sigh. Ten-four.

PROBLEMS OF BALANCE – 2 By Alec Nisbett

W HEN the amateur gets to work on a tape the odds are that he is working as a one-man show. He is the producer, concerned with the content and shape of the programme; he is the recording engineer, concerned with the mechanics of getting an adequate signal on to the tape; he is everything else that comes in between. And somewhere in between comes balance.

When I have worked under amateur conditions I have always found myself strongly tempted (and often due to sheer shortage of time, under considerable pressure) to concentrate solely on just those two jobs at the beginning and end of the chain, and to skimp the finer details.

It is at this point that the differences between the amateur and professional dissolve—and if you listen to broadcast actuality you will probably hear many tapes (recorded on "midgets") which are no better, or worse, than good amateur recordings. The extra experience of the professional cancels out with the extra time available to the amateur. What is Balance? What are the problems it poses for the amateur and for the professional? When you set up your microphone (or, as it may be in the professional case, several microphones) what are the things to listen out for? These are some of the questions which are considered in this and two further articles on this important subject.

In the studio, of course, the professionals have all the advantages. With one man to each job there will generally be a minimum of three working on a recording, with (in BBC practice) a studio manager attending to matters such as balance and control. The results, to the amateur, must seem to be achieved with incredible ease and despatch.

The man working on his own will only be able to do all the "extra" jobs by spreading them out in time. And finding —or making—time for adequate balance tests is a must if your tape is to pretend to any artistic quality and your recorder is not to be merely a substitute for a dictating machine.

These tests should take the form of trial recordings—a whole series of them—so that comparisons can be made on playback. with

snatcnes of different balances cut close together.

Since the recordist is to use these trial runs in order to judge how he may use the acoustics of the studio to the greatest advantage (or to least disadvantage if the reverberation is excessive, or highly coloured) it will be necessary to play back these recordings on equipment of reasonably high quality. If a recorder's own internal speaker is used, it will generally have colorations of its own, which will often be severe enough to mask those picked up by the microphone.

to mask those picked up by the microphone. Remember that whatever speaker you use there may be quite a difference from what you will hear if you actually go and stand at the microphone position: the selectivity of your own two ears gives you an enormous advantage over a monophonic microphone of whatever type; so much so that direct auditory tests (without a recording, that is) will not be much of a guide to a good balance. Listening on an external speaker which is pretty well as good as any the

FOR a professional balance, the first choice to be made is: one microphone or many?

How is the sound source distributed? If the acoustics are suitable, can it be arranged that the sound source falls within the pick-up field of a single microphone?

In the photograph of the Galliards, a studio manager (Johnny Beerling) is doing this with four voices and two guitars round an omni-directional microphone. Careful placing ensures that the distance between the microphone and each source is exactly right.

But when I myself have recorded this group I have used an entirely different balance involving three bi-directional microphones—two side by side

ONE MICROPHONE ...



Right: For recording a dance orchestra each section has its own microphone

for the voices, and the third lower down between the two guitars; and in this way I divided my balance problem up into three stages.

For a start, each microphone was used to balance two sources (taking due account of whether one or the other was a soloist); and then artificial echo was added to each microphone separately (only a little: I did not want to create the effect of an empty dance hall). Finally, at the mixing stage, the three microphone outputs are combined with the echo return circuit. (In many commercial recording studios, frequency correction—i.e., distortion—would also be added to each individual source).

The results of these two entirely different balances were (on the same song) remarkably similar. Of the two methods the multimicrophone approach to the problem is, I would say, the more scientific: the single microphone balance, on the other hand, is very much of an art.

A further balance which would do the job would be to arrange the singers around one side of a cardioid microphone: this would be suitable if an audience were present—and indeed this is the balance used when two members of this same group (Robin Hall and Jimmy MacGreggor) appear on "Tonight" on BBC TV. In television, the ideal balance is rarely convenient, and expediency

In television, the ideal balance is rarely convenient, and expediency may settle the question of whether one microphone or several will be used. But where there is no visual element to complicate matters the argument may proceed purely on the merits of the resulting sound, and as the protagonists of both techniques can produce top-line balances to back their choice it looks as if both will continue in use for a long time to come.

The balancers of "serious" music generally prefer to use as few microphones as possible; the idea being to create a "natural" sound. Fortunately, orchestras and chamber groups are usually well-balanced internally; this does make single-microphone work a lot easier. But the moment that there are soloists and choirs to contend with. the problems begin to pile up; in order to give the soloist sufficient clarity in

Left: Four voices and two guitars placed around an omni-directional microphone

PROBLEMS OF BALANCE – 2 By Alec Nisbett

finished product might ever be played over, is definitely to be advised—and don't forget, your competition tape may be judged under high quality listening conditions.

But there is no reason why an amateur with other than the most limited gear need fear such harsh tests: In BBC studios I have compared recordings made with professional equipment costing many hundreds of pounds and those made with a good "amateur" microphone and recorder used with the same balance. The results were remarkably close in quality.

Supposing, then, that we have adequate playback conditions, what should we be listening for when making balance tests?

As a starting point, let's consider the two main objects of balance. And the first of these is, of course, to pick up the required sound at a level suitable to the microphone and recording set-up; and at the same time to discriminate against unwanted noises.



.. OR MANY

mono it will often be necessary to give him a separate microphone.

In light music, dance bands and so on, the group may not be internally balanced at allbut here the primary consideration may no longer be "naturalness"; instead the aim may be brilliance and presence.

If a number of microphones are used, and each has a close balance, artificial "echo" will be required in order to restore some sense of perspective. The final result may be very far from a natural sound. but nevertheless very effective.

effective. In the Northern Dance Orchestra, for example, each section has its own microphone. As will be seen from the picture ribbons are used a lot-but an AKG C12 with its smooth extended top response is used to pick up the rich harmonics of the trombones. In professional practice, this means deciding whether one or several microphones are necessary to cover the sound source adequately; and choosing the appropriate type of each microphone, having regard to its frequency and polar characteristics.

Remember that no microphone is abso-lutely "flat"; and an even response with some loss of extreme bass and top will for most purposes be more satisfactory than one which wavers rather erratically about a straight line. A condenser microphone which really is substantially flat, right up to 20,000 cycles can cost several hundred pounds. So it is perhaps fortunate that there are few balances which can-

B.B.C. Photographs

In the spinetta, harmonic sound structures are created electronically and fed to a loudspeaker. Like the electric guitar and the theatre organ the sound is then "balanced"—and here an AKG C12 microphone is being used. But since the sound is generated electronically in the first place why use a microphone at all? Why not feed the signal direct to the mixer? The answer to this is that if we did, the component parts of the sound would preserve all too clearly their original independent identity, and the quality would be unpleasantly "hard." Balance, in fact, is the art of blending direct with reverberant sound

not manage at least reasonably well without this degree of fidelity.

The second aim of a good balance is to place each microphone at such a distance, and (with directional microphones) so angled, as to obtain an appropriate degree of sound reinforcement from the acoustics of the room which is being used as a studio. (And from experience of listening to amateur tapes, I would say that it is this part of the job that, either because of inexperience or simply lack of time, most often gets skimped.)

The importance of making proper use of reverberation is fundamental to good balance, and in setting up any microphone (for which artificial "echo" is not contemplated) the aim may be boiled down to this: to achieve an appropriate ratio of direct to indirect sound.

To take two extremes: a distant balance with an omni-directional microphone will give a very full account of studio characteristics: whereas a very close balance with a directional microphone will give predominantly direct sound, and acoustics may have little part to play.

As an analogy to the close balance: if somebody whispers in your ear at a concert, their remark may appear louder to you than the music, but the hall will add to it no appreciable reverberation. On the other hand, even a distant balance may not do enough in some circumstances: have you ever listened to a broadcast which has gone along quite happily enough from the point of view of perspectives, until the entry of the percussion section?—and then heard a sound as though that particular group is balanced using a microphone placed inside the big bass drum?

On the few occasions when this sort of thing happens, the reason for it is not that the balance adopted is inappropriate, but simply an inescapable quality of the acoustics of the hall, the natural reverberation of which may be masked by that of the instruments, such as tympani, continue to sound for some time, and have decay characteristics which are somewhat similar to that of reverberation. In the case of the Festival Hall, reverberation in the hall itself dies away rather quickly, and in quality it lacks a sufficiently colourful character to assert an existence independent of the resonant direct sound of the tymps., with which it blends far too will. (N.B. Any change in the balance which would result in an increase in the proportion of indirect sound will generally also favour audience noises.)

So much for the importance of studio reverberation: in my next article I shall go more deeply into the practical aspects of the subject by considering the special—but very important—case of piano balance. A SIMPLE series circuit consisting of resistance, capacitance and inductance does not completely describe the loudspeaker in electrical terms, since any complex system composed of interdependent mechanical electrical and acoustical quantities can be subdivided and each part assigned to its separate analogy.

Taking the acoustical part, the mass of air acting upon the diaphragm is an addition to the mass of the system. The corresponding analogy is an inductance in series with that of the cone.

Power in an electrical circuit is dissipated in a pure resistance and it follows that in radiating sound energy there must be a resistive term in the load impedance. This is known as the *Radiation Resistance* and is given the symbol Ra. The presence of the cabinet has a profound effect upon the quality of the reproduction because it modifies the velocity of the cone and in doing so it can be represented by a complex impedance in series with the main circuit. **Figs. 1-3**.

It is when we try to incorporate the resistance and inductance of the voice coil into the electrical analogue of the mechanical system that difficulties are encountered. Imagine a coil moving

THE NATURE OF SOUND

in a magnetic field. A back e.m.f. will be generated, proportional to the cone velocity and in antiphase to the applied voltage. This means that the electrical impedance is increased when the mechanical impedance is decreased. The curve of electrical impedance versus frequency gives a very good indication of the performance of a loudspeaker particularly in the bass register, before the impedance rise, due to the inductance of the voice coil, swamps out the other changes.

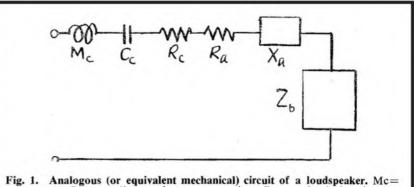
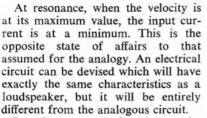


Fig. 1. Analogous (or equivalent mechanical) circuit of a loudspeaker. Mc= cone mass; Cc=compliance of cone suspension; Rc=mechanical resistance; Ra=radiation resistance; Xa= radiation reactance; and Zb=impedance of cabinet.

SOUTH LONDON TAPE RECORDER & HI-FI CENTRE
ALLOWANCE ON YOUR PRESENT TAPE RECORDER OFFICIALLY APPOINTED AGENTS FOR: * FERROGRAPH * SIMON * REPS * VORTEXION * REPS * VORTEXION * SIMON * REPS * VORTEXION * REPS * VORTEXION * SIMON * REPS * VORTEXION * SIMON * REPS * VORTEXION * SIMON * SIMON * REPS * VORTEXION * SIMON *
MONO RECORDERS GelosoVortexion WVA89 gns. Ferrograph 4 NNPhilips EL 353692 gns. Grundig, Etc. TAPESBrenell 3 Star26 gns. Ferrograph 4 SN89 gns. Ferrograph 4 SNPhilips EL 353692 gns. Ferrograph 4 SNA.K.G. Grundig, Etc. TAPESWyndsor Victor45 gns. Ferrograph 4 SN48 gns. Ferrograph 4 SNBrenell 3 Star Stereo92 gns. Ferrograph 808A.K.G. Grundig, Etc.Telefunken 75 KL-1547 gns. Telefunken 75 KL-15Telefunken 4-Track57 gns. Ferrograph 808TRANSISTOR-BATTERY Ferrograph 808Audiotape AudiotapeTelefunken 75 KL-1547 gns. Telefunken 85 KL79 gns. Reps R 10.59 gns. Forrograph 400Grundig Cub26 gns. Ferrograph 808Hish Tape Ferrograph 900Veritone Venus66 gns. Reps R 10.59 gns. Ferrograph 400Grundig Cub59 gns. Ferrograph Ferrograph 700Ferrograph Ferrograph 700Philips EL 354134 gns. Senon SP4Seps R 40.70 gns. Ferrograph 500Minivox37 gns. Stuezi Magnette59 gns. Stuezi Magnette59 gns. Stuezi Magnette59 gns. Stuezi Magnette57 gns. Sprs. ACCESORIESSound Prince 4-Track37 gns. Stuein 4 gns. Stuezi M 2 gns. Stuezi M 2 gns. Stuezi M 2 gns. Stuezi Magnette59 gns. Stuezi Magnette50 gns. Stuezi Magnette50 gns. Stuezi Magnette50 gns.
THE BEST TERMS NO INTEREST 20% deposit Balance 12 months 18—24 months FREE SERVICING — FREE DELIVERY — FREE TAPE OFFERS — ISO MACHINES ON DISPLAY — OUR MAIL ORDER DEPARTMENT WILL DEAL WITH YOUR ENQUIRY BY RETURN. WRITE — PHONE — CALL FOR A QUOTA- TION ON YOUR MACHINE. A LARGE SELECTION OF USED TAPE RECORDERS. 20% deposit Balance 12 months 18—24 months REW EARLSFIELD LTD. 266 UPPER TOOTING ROAD, LONDON, S.W.17 Tel.: BAL 7710 D0 yards from Tooting Broadway underground station.

THE NATURE OF SOUND PETER R. MILTON

CONTINUES HIS SPECIAL SERIES WITH A CLOSER LOOK AT LOUDSPEAKER ANALOGIES



In order to convert from one to the other it is necessary to apply a "Transduction Constant" to each value, changing inductance to capacitance and vice versa, transposing from the parallel form of the *equivalent circuit* to the series analogy. In the analogous circuit the voice coil appears as a resistor and a capacitor across the input, and in order to avoid confusion these will be omitted.

The power dissipated in an electrical circuit is simply:---

 $P=i^2.R$ i=instantaneous current. Following the analogy, the acous-

tical power radiated is:— $P=v^2.Ra$ v=instantaneous velocity.

When a loudspeaker is placed in an "infinite" baffle—mounted in a wall or a completely closed box—so that the radiation is from one side of the cone only, the radiation resistance at low frequencies is proportional to the square of the applied frequency. We may say, therefore, that:—

 $P = K. v^2.f^2$ Where K is a constant.

This implies that in order to maintain an output which is independent of frequency, the velocity of the cone must be inversely proportional to the applied frequency. This condition is satisfied above the resonant frequency where the rise in mass reactance causes the velocity and hence the amplitude of vibration to fall. Under these conditions the motion of the diaphragm is mass controlled.

Fig. 4, on page 23, is a graph of radiation resistance plotted against frequency and with its help we can predict the performance of a loudspeaker mounted in an "infinite" baffle. The main part of the curve will be level, as indicated in the preceding paragraph.

1502

1002

50n

RVC

to

Fig. 2. Impedance curve of a typical loudspeaker

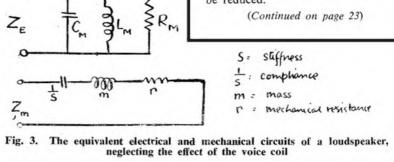
As the frequency of the applied voltage is lowered, the resonant frequency will be reached and the output will be limited only by the amount of resistance in the system. This could be in the form of radiation resistance, frictional losses existing in the unit itself and in the enclosure, or the damping effects due to the magnetic circuit and the amplifier, which in the analogous circuit appear across the input terminals.

Below resonance, the stiffness is the controlling factor and the power falls at the rate of 6dB per octave.

Above the point where the diameter of the cone is roughly equal to one wavelength the curve flattens out and the radiation resistance is approximately constant, given by Ra=42acoustical ohms per square centimetre of the cone area. Theoretically, therefore, the output should start to fall off.

The fact that it does not do so is because at about this point the radiation tends to be concentrated along the axis of the loudspeaker, counteracting to some extent the fall in treble response. Above this region the cone ceases to act as a perfectly rigid piston and its performance becomes very difficult to predict.

The first conclusion to be drawn is that for a good bass response the fundamental resonance should be placed at as low a frequency as possible. Under the condition of mass control, with the amplitude of oscillation increasing as the frequency is lowered, the coil may tend to move into the non-linear part of the magnetic field outside the air gap, causing severe distortion. Wide range is useless if it is accompanied by distortion and in order to obtain a reasonable power handling capacity it is necessary to make the coil longer than the air gap so that the number of lines of magnetic flux cutting the coil is constant down to the lowest frequency used. This is very sound in principle but the extra weight and resistance lowers the efficiency of the unit and the resonance has to be adjusted so that a balance is struck between power handling capacity and distortion. Thus it is usually unwise to lower the bass resonance arbitrarily unless it is also intended that the power input should be reduced.





WE'VE GOT WHAT IT TAPES **AT THE TAPE RECORDER CENTRE**

Every model, every make. Hundreds to choose from to put before you the most comprehensive selection of Tape Recorders and Hi-Fi equipments in Europe. Expert, honest advice to make sure you get exactly what you want. The most comprehensive catalogue ever published-88 pages, illustrated, absolutely FREE.

Tape Recorders Grundig Elizabethan Ferrograph Vortexion Brenell Reflectograph Simon Harting Telefunken Philips Spectone Sony

H.M.V. Veritone Stuzzi-Magnette Fi-cord Truvox Kurland Reps Wyndsor Audiograph Minivox Korting Stella-Cossor

Hi-Fi Equipment Microphones Speakers, etc. Leak Quad Rogers Armstrong Jason Dulci Pamphonic Stentorian Avantic S.M.E.

Collaro Goodsell Elpico Decca Philips Wright & Weaire G.E.C. Goodmans C.Q. Wharfedale Elac B.J. Garrard

Connoisseur Goldring T.S.L. Acos Lustraphone Cadenza Reslo Record Housing Linear Tannov Ortofon Auriol All makes in stock.

Lowther **Film Industries** Audiomaster Tape Emitape Scotch Boy BASF Grundig Telefunken Irish Philips Agfa All Accessories, Tapes, etc. by return of post.

CHOOSE IN PERSON- CHOOSE BY POST PE CHOOSE BY POST ECORDER The Tape Recorder Centre Ltd., Dept. T 447 Green Lanes, London N.4 Telephone: FITzroy 2316/7/8 Name NTRE Address BLOCK LETTERS PLEASE Central London: 82 High Holborn, W.C.1 CHAncery 7401

CHOOSE IN PERSON:

North London : 75 Grand Parade, Green Lanes, Harringay, N.4 FITzroy 2316/7/8

Only at these two Shourooms will you find the complete Tape Recorder Centre range!

THE WORLD OF TAPE . A NEWS ROUND-UP

RADIO SHOW 1961 "Milestones in recording"

AN extensive panoramic display tracing the history of sound recording from 1888 to 1961 will be a feature of the Audio Avenue at the Radio Show, Earls Court (August 23 to September 2).


Occupying some 500 sq. ft., this feature, *Milestones in Recording*, will be presented in conjunction with the E.M.I. group of companies.

Among the many vintage instruments featured in this display will be one of the earliest weight-driven acoustic recording machines, an Edison phonograph, and the microphones used exclusively by the Royal Family from 1924 to 1945. The modern era of recording will be represented by the latest type of studio tape recorders, stereo mixer consoles and other high-fidelity equipment.

Fourteen manufacturers of audio equipment will be exhibiting individually in the Audio Avenue. The wide range of products on show will include microphones, tape, tape recorders and tape decks, record reproducing equipment, audio amplifiers, speaker units, and tuners.

The Audio Avenue will be located in its usual position, in the balcony over the Philbeach entrance, and among the exhibitors will be:---

A.E.I. Ltd. (Sound Division); Audix B.B. Ltd.; Clarke & Smith Manufacturing Co. Ltd.; Decca Record Co. Ltd.; Easco Electrical (Holdings) Ltd.; Gramophone Co. Ltd.; Jason Electronic Designs Ltd.; Lee Products (Great Britain) Ltd.; Lowther Manufacturing Co.; Philips Electrical Ltd.; Portogram Radio Electrical Industries Ltd.; Standard Telephones & Cables Ltd.; Tape Recorders (Electronics) Ltd.; and Zonal Films (Magnetic Coatings) Ltd.



S. M. Wheatley's Notebook (Continued from page 11)

recorded again with and without the reflector. This demonstrated the very useful "gain", and, almost as valuable, showed how much extraneous sound from behind the reflector could be cut out or very much reduced.

The Sunday five-minute bell from the local church was another helpful source of sound. At about a quarter of a mile, and screened by high trees, the audible sound was just enough to hear on the tape but quite useless for a programme. It was frequently carried away entirely by the wind, but when the reflector was used the signal became strong enough to use.

To assimilate the little furry things in the undergrowth I set up the reflector and started the recorder. I then retired into the woods where I made the grunts, scufflings and sneezes one would expect from timid animals. These all came through usefully but would have been quite inaudible without a reflector.

THE NATURE OF SOUND

(Continued from page 21)

The second conclusion is that the right amount of damping should be applied in the form of high field strength and correct amplifier design. Without wishing at this stage to become involved in the controversy over the subject of loudspeaker damping, it is perhaps worthwhile to note that with a heavier magnet a loudspeaker tends to sound slightly deficient in bass amplitude (but not in range). This is an easily corrected characteristic, and the general sound is smoother, with crisper transients. (Not a word about small magnets and carpet beater bass!)

The third and rather surprising conclusion is that for a given cone velocity, two loudspeakers are four times as good as one, in respect of the power produced. For the same sound level, the distortion is also reduced and this may be a contributory factor in the enjoyment of stereophonic sound.

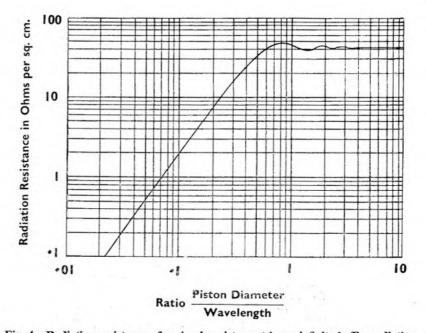


Fig. 4. Radiation resistance of a circular piston set in an infinite baffle, radiating sound into free space at normal temperature and pressure. To obtain Ra in acoustical ohms, divide the value given on the curve by the area of the piston. For Ra in mechanical ohms, multiply the value given on the curve by the area of the piston

Let us use commercial effects for the British Amateur Tape Recording Contest

THE aim of all amateur recording enthusiasts who submit an entry to the British Amateur Tape Recording Contest is to make a recording of good quality, which will also hold the interest.

One of the rules is that no extracts from "commercial recordings" may be used. I have taken this to mean that sound effects (crowd scenes, fire bells, explosions, etc.,) have got to be made by the contestant. Surely it is the way that the whole tape is put together that really counts.

The advantage of using *commercial* effects discs to add realism to a dramatic production is obvious, but if the balancing, mixing, and editing is bad, the entry would not get into the finals.

Radio and television producers have at their disposal every conceivable type of effect and music for use in their programmes, but even so, how often have we switched off because we have been bored with a programme?

It is difficult for the lone enthusiast with a *heavy* mains machine and *no* form of transport—these people do exist—to obtain atmosphere effects such as street sounds, railway stations, motor cars, etc.

sounds, railway stations, motor cars, etc. Commercial effects discs, free from copyright, are now available to the enthusiast. But what use is it for us to perfect on editing and mixing, and completing interesting tapes with the professional touch, if a completely *new* technique has to be used for the Contest entry.

I try to make realistic sounds at odd times throughout the year, but making just one effect that is realistic often takes as long to perfect, if not longer, than it takes to complete the actual contest entry.

JOHN HONE

London, W.12.

P.S.—Listening to the radio and watching new telefilms, video tapes, etc., on television recently, I have been astounded at the bad editing, fading, contrast in volume levels and sound and picture quality. And they call themselves *professional*!

Editor's Note: We would like to hear other readers' views on these points.

AIRMAIL SPOOLS

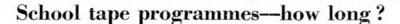
S. M. WHEATLEY recently asked if roughly one inch in diameter—to send a message in an airmail letter (*July 12 issue*.)

Although, as he said, 8mm. cine spools are too large, he may find it useful to trim away the flanges and ribs, leaving only the hub. I have done this very successfully, and have found the modification quite satisfactory, using the system to a large extent in my tape exchanges.

Alternatively, he can make a replica of such a hub out of balsa wood. Drill a hole through the centre and filing three slots. I hope he will find this advice use-

Wishing your journal every success. R. PRESTON

Maidstone, Kent.



THERE is no answer to Mr. Hyndman's criticism of the length of my tapes (*June 28 issue*). Each teacher should record a programme of length best suitable to his children and what they want to put on it,

Most of my own tapes are done on a school basis. A single class committee arranges the programme, but they can call in all the facilities of the schoolchoirs, recorder groups, verse-speaking groups, instrumentalists, dialect speakers and other people of general interest. In making a tape of this kind it is more difficult to decide what shall be left out rather than what shall be included. On long tapes we give a "natural break" about every fifteen minutes. for the sake of the receiving school.

I do not think Mr. Hyndman ought to sigh for a class of "higher intelligence" children. The less able children can put up a good effort if they are given enough encouragement and patience. I make a point of including as many

I make a point of including as many retarded children as possible on all my tapes. Most of such children can sing or read on off-rehearsed short passage. Backward children gain greatly in confidence if they are allowed to do. even in a smaller way, the same things as their brighter colleagues. One of my audiovisual tapes was done entirely by children of a remedial class.

ren of a remedial class. If we use only the brighter children on tapes this is rather like putting on a special show. I am always a little suspicious of any "perfect" tapes I receive. My own tapes have many shortcomings but they are at least representative of the children.

Some divergence of views among teachers on the subject of tapes is inevitable and, I think, helpful. What I am very pleased about is the rapid increase in the number of schools now exchanging tapes across the world. There is still a good deal of pioneering work to be done in this connection and the more views we have, the better the general progress will be.

I think a Schools Exchange Bureau is now required—especially for schools wishing to correspond overseas. I would certainly pay a shilling or two for a published list of this kind.

GORDON PEMBERTON Pudsey, Yorkshire.



IS THIS THE ANSWER?

W ITH reference to Mr. D. C. Comper's mystery (A mystifying and annoying phenomenon, May 31 issue) in which he described the pick-up of car ignition signals on his tape recorder; I haven't seen any explanation by other readers, so I venture to offer the following possibilities, based on similar experiences of mine.

Basically, any form of spark-producing machines (ignition systems, switches, doorbells / buzzers, commutator - type motors, etc.) are small transmitters and the radiated field will induce a wide-band signal in any conductor within its range. This includes the outer braiding on Mr. Comper's microphone lead.

Although this would normally be assumed to be at earth potential, the degree of "earthing" will depend upon the contact resistance between the microphone plug and socket and, as a minute film of dirt or oxide invariably builds up on such connectors over a period of time, the resistance is never zero and can often be several ohms, across which a signal voltage can be developed between the microphone lead and recorder chassis.

In addition, the oxide film will appear to the high frequency signal as a rectifier, as also will the bad contact of any possible "dry" soldered joint in the circuit, both of which will operate on the same principle as the copper-oxide disc rectifier, resulting in demodulation of the noise signal and the superimposing of the LF content of the noise on any other signal in the circuit.

The trouble can usually be cured by carrying out one, or more, of the following operations, depending upon the degree of interference. *I. Thorough cleaning of all rubbing*

1. Thorough cleaning of all rubbing contacts on plugs, jack sockets, etc. 2. Hundred per cent screening of all

2. Hundred per cent screening of all leads and circuits carrying low-level signals.

3. Verifying that no "dry" soldered joints exist anywhere in the input circuits. (Noise pick-up is seldom experienced after the input circuit, as such signals are removed by decoupling components.)

4. Connect a good, external earth to the troublesome equipment—as short as possible.

Hoping that the foregoing may help Mr. Comper to lay his spectre. A. BEAUTEMENT,

A. BEAUTEMEN Ashford, Middlesex.

Have you a			
or a bouque to us about			
publication			
publication	marked	be c	rearry

Letters to the Editor

STATISTICAL STATES CONTRACT STATES

Trade Association

MPEX would certainly welcome a central standards setting body and with the great amount of experience which this company already has with similar organisations in the United States, would be in a position to help it a great deal. There has been in past years much confusion, not only in the sound recording business, but also in the instrumentation field, due to varying standards and in many cases lack of standards. Such a body as Magnetic Recording Industries Association proposed by Mr. Spark would indubitably help in alleviating this state of affairs.

T. D. DALZELL, General Sales Manager, Ampex Great Britain Limited

Bouquets

MANY thanks for publishing (June 28 issue) my request for advice as to what equipment to buy. I have been most gratified with the response and I should like to thank all who wrote me.

I'm sure readers will be interested in a summary of the replies. There is good, reliable equipment on the market and I take extreme pleasure in handing on to the makers bouquets offered to:—

Fidelity Argyll, Telefunken, Tandberg, Brenell, Harting, Reflectograph, Garrard and Ferrograph... all fanatically urged on me by satisfied owners. One gentleman, a hotel proprietor, has worked a Ferrograph under adverse conditions daily for several years. He states, "I am a busy man but cannot shout the praises of Ferrograph too loudly."

All of which is very satisfying. I wish I could buy all of them.

On the other side of the picture, although I did not invite adverse criticism, several correspondents volunteered information as to unsatisfactory equipment to be avoided. I am advising the editor in a list hereto. I hope that he may see fit to inaugurate some sort of advice bureau which will not hesitate to publish its black list.

JARED WILLIAMS Shipley, Yorkshire.

WE regret that, owing to an error on our part, details of the Grundig TK 14 were published in our last issue in advance of the official date for release of this information.

We apologise for any inconvenience caused to Grundig (Great Britain) Limited, and to their dealers.

"Apply common sense to the matter of copyright fees"

THE letter from Messrs. P. Tucker, D. J. Garrett and R. A. S. Gouldsworthy (July 12 issue) indicates that, having run out of valid legal arguments, your correspondents are forced to fall back on abuse. We cannot expect your readers to be interested in a feud in which each side returns insult for insult, but there are in your correspondents' letter several inaccuracies which are so misleading that we feel it necessary to reply.

Your correspondents seem to imagine that the "research or private study" provision of the Copyright Act 1956 is contained in Section 2(6). In fact it is, of course, contained in Section 6(1), and we are fully aware that this provision applies to literary and dramatic works as well as to musical works. Our point is that the provision is so narrow in its application that it is of little use to the amateur tape recordist. Before judging our views on the expression "private study" to be "ridiculous" your correspondents should at least take the trouble to read the standard textbooks and look up the case law on the subject.

Your correspondents went on to state: "... BBC transmissions, except where they contain such copyright recordings as gramophone records, etc., may be recorded without copyright infringement, provided that they are replayed in private." This is quite incorrect, as they have overlooked the fact that a copyright musical work may not be recorded, even for private replay, from a BBC broadcast, unless permission is first obtained from the copyright owner.

It is essential to bear in mind the difference between a copyright *recording* and a copyright *work*; we ourselves are concerned with the recording of copyright musical *works*, and not of copyright *recordings*. Had Messrs. Tucker, Garrett and Gouldsworthy read the seventh paragraph of our previous letter with a little more care they would not have seen any reason to describe it as "monumentally ludicrous."

As they themselves acknowledge, your correspondents feel that the basis of the present controversy is the absolute prohibition on the reproduction of a recording. We merely went on to point out that a copyright musical work may not, without permission, be recorded from any source at all, even for private and domestic use. We would have thought that this statement was easy enough to follow, but in order to avoid any further misconstruction by your correspondents we would add that we have not forgotten Section 6(1), for what it is worth in this instance.

As we have already stated, the terms of your correspondents' proposed alteration (or, if they prefer another word, amendment) to the existing law would, we feel, be open to much abuse. As for their remarks on the nature of copyright fees, it is obviously impossible to convince them that it is necessary to apply elementary common sense to these matters; if they feel that they must have a grievance, by all means let them nurse it. They seem to have forgotten that the

They seem to have forgotten that the composer's works are his sole assets and, in fact, his private property. Your correspondents are spending a great deal of energy in protesting about the rights in property which simply is not theirs. It is a pity that an interesting correspondence has become so acrimonious;

It is a pity that an interesting correspondence has become so acrimonious; we see little point in the righteous indignation of Messrs. Tucker, Garrett and Gouldsworthy so long as it is untainted by accurate knowledge of the subject at issue.

B. DINNING

Mechanical-Copyright Protection Society Limited.

I WILL PAY UP!

S URELY Mr. B. Dinning of the Mechanical - Copyright Protection Society Limited, realises that every tape recorder owner, not only in this country, but all over the world, has recorded socalled copyright music, and will continue to do so. I am at a complete loss to understand how Mr. Dinning can do anything about it.

Nobody denies that the music is copyright—this is well established by the Copyright Act. But if Mr. Dinning wants to try to enforce the law, it is up to him and his society to do something constructive and practicable to make the law workable. He points out the difficulties but doesn't offer a solution. Thousands who own tape recorders have never heard of the Copyright Act.

Personally, I do not record musicmy tape interests lie in other fields. Nevertheless, I would gladly pay an annual fee of say 5s, for the legal right to record anything that I wished. I understand that there are about a million tape recorders in use in the country, and a fee of 5s. per year from them all would create great prosperity for the MCPS Ltd.

So, Mr. Dinning, don't just natter about it—make a sensible and workable suggestion for payment for copyright, and I for one will pay up at once.

TOM FIELDHOUSE,

Pudsey, Yorkshire.

Tape anchoring

IN reply to the criticism made by Mr. W. J. Tomlinson (May 17 issue) regarding "the fiddling business of feeding into the centre of the spool for anchorage".

age ". I would point out that the GEVASO-NOR tape spool has been designed to meet the needs of all users and incorporates features which enable the tape to be fed to the centre of the spool where it can be easily held.

Furthermore, this spool complete with tape and packing weighs only 2½ ounces. J. A. NOTLEY.

Gevasonor Tape Division, Brentford, Middlesex.

Equipment Under Test

THE REFLECTOGRAPH In a recent review in this journal, had cause to enthuse over a particubady for average over a particuter average over average over a particuter average over average over a particuter average over averag

my colleague, Alan Beautement, had cause to enthuse over a particularly fine example of the British tape recording manufacturers' work at its best, and to bewail the fact that he was able to have it in his possession for so short a time. He might well have been talking about the Reflectograph Model A (he wasn't!), for precisely the same feelings are in the mind of this reviewer concerning this, probably the finest tape recording machine available in this country under £120—the actual price is £110 5s.

This machine has more professional features than any other domestic machine at this price; indeed, the manufacturers call it a professional machine. A statement of this sort invites comparison with the machines used by broadcasting and recording organisations costing £500 each and more, and in fairness, as one might expect, such a comparison would show a number of points in favour of the more expensive machines. This is not to say, however, that this machine has any serious faults at all, it has not, and to repeat, this reviewer who frequently works with professional machines, would be very glad to possess one.

The basis of this recorder is the Multimusic tape deck. This deck incorporates, to quote the excellent instruction manual, "many novel features which provide for extreme reliability, simple operation and particular ease of tape editing." Two tape speeds are provided, $7\frac{1}{2}$ and $3\frac{1}{4}$ ips, and the machine will accommodate $8\frac{1}{4}$ inch reels of tape.

The deck is powered by three motors: two Garrard spooling motors with the spool hubs mounted directly on the motor spindles, and the famous heavy duty Papst capstan motor, the capstan itself being an extension of the motor shaft. The use of this particular capstan motor can almost be said to guarantee that the flutter figure will be low.

Tape tension is provided by driving the feed spool in the reverse direction to the take-up spool during recording and reproduction. This method is assisted by a pressure pad on the record head only, combined with guide posts which keep the tape wrapped round the head. Fast forward and reverse spooling is provided and this particular model took under 40 seconds to wind 1,200 feet of tape. One of the professional features of this machine is seen here in that the speed of fast wind is variable, one control giving an infinite range from maximum forward speed through zero to maximum rewind speed. By the use of this control, a particular passage from a recording can be found very rapidly and editing is made simpler.

The tape deck itself carries five controls, the first of these is the function lever, by the use of which the tape can be set in motion either for record, play or fast wind. The second control is the mains on/off switch for the complete equipment. Operating this switch turns on all the amplifiers and starts the capstan motor. The capstan motor is thus running continuously all the while the equipment is switched on and this enables the machine to accelerate the tape to full play speed in 1/10th second.

The third control is a large red pushbutton, which releases the solenoid holding the pinch wheel and tape guide post assembly in the record or play position and thus stops the tape moving. The machine should not be stopped by moving the function lever manually to the off position, except on fast wind when the red button is inoperative.

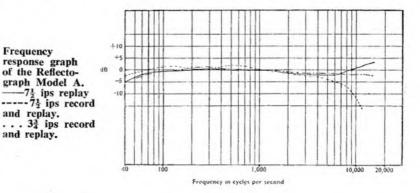
The fourth control on the tape deck is the tape speed selector knob and has three positions— $7\frac{1}{2}$, off and $3\frac{3}{4}$. The off position is necessary in order to prevent damage to the capstan motor, since the speed change is effected by switching of the motor windings. The fifth control is the speed control for fast wind. Also on the deck unit is a clock type tape position indicator.

From a description of the deck we move to the electronic part of the instrument, and here again many professional features are found. Two complete amplifiers are provided, the record amplifier feeding the record head and designed specifically for this function, and the replay amplifier fed from the replay head and feeding into a large Goodmans 10 x 7 inch high quality loudspeaker.

The provision of two amplifiers, one for record and one for play, not only enables each to be designed for maximum performance but provides monitoring of the recording from the tape whilst it is being made. The amplifier controls are mounted on a sloping panel below the deck controls.

From left to right, the first control is the record/playback switch which cannot be moved to the record position without pressing down the safety button alongside it thus preventing accidental erasure of a valuable recording. A further safeguard in this respect is that an electrical interlock exists between this switch and the function lever so that the tape cannot be rewound whilst the record/play switch is in the "record" position, again avoiding accidental erasure. A further safeguard exists in that indicator lamps are provided to show whether the machine is switched to record or play.

The second and third controls on the amplifier panel are the bass and treble tone controls, part of the replay amplifier. Cut and boost are provided on both these controls and both are marked with a "flat" position which gives the standard CCIR characteristic. The fourth control is the volume control for playback which has a calibrated skirt. This knob, of course, also controls the monitor level whilst recording. The remainder of the amplifier panel carries the record/ volume control, also with a calibrated skirt, and the input level meter. This is an edgewise mounted type and is exceptionally easy to read. It is provided with a screwdriver zero adjustment.



H. BURRELL-HADDEN

By -

Also on this section of the panel is the comparison switch which enables direct comparison between the incoming material and the output from the tape to be heard on the loudspeaker. Another screwdriver adjustment enables the level of these two feeds to be made equal for easy comparison.

Input sockets for a high impedance microphone at low level, and "radio" at high level are provided, no mixing facilities being available. Although it is not necessary to remove these plugs during playback, it is not possible to use the microphone socket if there is a plug in the radio input.

Two output sockets are available; the first of these is for connection of a high quality 15 ohm loudspeaker. Insertion of a jack plug in this socket mutes the internal loudspeaker. The second output socket provides a high impedance output to feed a high quality amplifier. and again inserting a plug in this socket removes the feed from the internal loudspeaker.


The whole equipment is elegantly styled and mounted in a frame with polished wood ends, one of which carries the loudspeaker. Easy access to the interior is available for servicing, by the removal of the front and bottom panels. The wooden side panels can be moved completely, if it is desired to install the equipment into existing furniture.

TECHNICAL TEST

The machine was subjected to the usual technical tests. Firstly, the replay response was checked, using the standard CCIR tape at $7\frac{1}{2}$ ips, and on the machine sent for review a marked dip of some 14 dB occurred at 10,000 cps. On checking the overall record/replay response this dip did not occur and the reviewer was led to the conclusion that the azimuth of the recording heads had been incorrectly adjusted, possibly due to a defective line-up tape used during the final setting up of the machine at the factory.

The procedure for this would be to use the line-up tape to set the replay head azimuth (to make sure that the head gap was at right angles to the tape), and after this had been adjusted, to set the record head azimuth by recording on another tape and listening on the previously adjusted head, thus setting the two heads at a similar angle.

It can be seen that the accuracy of this operation depends on the accuracy of the original test tape. If the azimuth is set at any angle other than 90 degrees to the tape, loss of high frequencies will occur when playing a tape such as the CCIR test tape which has been recorded with an azimuth set accurately at 90 degrees. However, if the record and replay heads are both set at the same angle, any angle, then the machine will replay perfectly satisfactorily recordings made by itself. This was evidently happening in the present case. The azimuth seals were therefore broken and the



heads set correctly in the manner described. A great improvement was now noted, and the frequency response curves are as shown in the accompanying graph.

The curves were taken with the tone control set at zero position, and the very slight discrepancies at the low frequency ends at $7\frac{1}{2}$ ips, and the high frequency end at $3\frac{1}{4}$ ips, could easily be compensated for by suitable adjustment of these controls.

The machine was well inside the manufacturer's specification, with wow and flutter fulfilling their quota of less than 0.2 per cent at $7\frac{1}{2}$ ips. A few adverse comments must be

A few adverse comments must be made about this machine, good though it is.

The front panel carrying the amplifier control is made of very thin aluminium. so that when operating the safety button on the record/play switch, the whole panel bends in an alarming manner: surely a "professional" machine would have such a panel made of metal something like an $\frac{1}{2}$ inch thick.

Secondly, it is necessary to remove a large number of screws in order to remove the head cover which can only be taken away with the whole of the deck cover. Surely, it would be more satisfactory to have the head cover mounted for quick removal so that head azimuth can be easily checked, a routine maintenance operation with all professional equipment.

Thirdly, the fast spooling control, although an excellent feature, works in the opposite manner to the way one might expect, in other words, turning it clockwise (to the right) makes the tape move to the left, and vice versa. Fourthly, I did not like the two

Fourthly, I did not like the two different operations required for stopping the tape when in the play and fast wind conditions; this would lead to considerable confusion with possible damage to the machine. Lastly, I would fault the machine from the professional point of view, in that it has not a 15 ips speed available, neither will it take professional size 10 inch spools with NAB centres.

The points mentioned above are all of them minor ones, mainly directed at the claim that this is a professional machine, and I would like to repeat that this machine is among the finest domestic tape recorders I have yet seen.

MANUFACTURER'S SPECIFICATION

Speeds: 71 and 31 ips.

Frequency response: $50-10,000 \pm 2dB$: and $\pm 3dB 30-50$ cps and 10,000-15,000cps. at $7\frac{1}{2}$ ips. 45-7,500 cps $\pm 2dB$ at $3\frac{3}{4}$ ips.

Wow and flutter: Better than 0.2 per cent at $7\frac{1}{2}$ ips.

Signal-to-noise ratio: -50dB (unweighted including hum).

Maximum spool size: 84 inches.

Power supplies: 200-250 volts, AC, 50 cycles.

Power consumption: Approx. 100 watts.

Dimensions: 20 x 16 x $10\frac{1}{2}$ inches. Weight: Approx. 50 lb.


Valves: Two ECC83. EF86, ECC82, 6BR8, EL83, EF91, and EZ80.

Loudspeaker: For monitoring 10 x 7 inch elliptical.

Motors: Direct drive synchronous capstan, and two Garrard side motors.

Counter: Clock type tape position indicator.

Makers: Pamphonic Reproducers Limited, 17 Stratton Street, London, W.1.



HAVE zealous attempts been made to record a church organ only to experience disappointing loss of majesty on playback? An answer might be found in some of the brief pointers outlining difficulties when recording the king of instruments, which, it is generally agreed, often proves to be a searching test of the recordist and his equipment.

It is interesting to know that usually the pipe organ is carefully matched to its environment in the design and installation procedure; for one thing, it can be described as being "loudly or softly spoken" depending on the absorption properties of the walk, roof and floor of the particular building. A readily appreciated simile can be drawn in the way in which a cabinet can affect loudspeaker response, or further, the manner in which the environment can play all sorts of tricks on the correctly cabinetted loudspeaker!

Much of the character and strength of tone of the organ can only be experienced by being present in the church where, with the large banked type, the lower diapasons can be *felt* rather than heard. It is not surprising then that widerange and powerful audio equipment is essential in order to reproduce the aural grandeur. In using such a playback system, only *then* can a verdict be passed on the fruitfulness or otherwise of the recording attempt.

Once more the question of microphone proximity is very important and the ratio MICROPHONE PLACING–9 **By Naomi Archer**

of direct to indirect sound pick-up is no mere guess figure. We can expect there to be any number of standing waves between the various hard surfaces in the church. The reverberation period is often long delayed—a few seconds or more, it may be more sustained in one place than another and it may vary with different notes. These important details should be investigated while the organist rehearses his most contrasting item.

Adding to the difficulties of recording will be narrow channels of sound emanating from the lips of some of the pipes and being reflected from the roof and similarly curved surfaces. These particular sounds need not necessarily contribute to the music. A further detail and perhaps one which is more obvious, is to sight the microphones well clear of the blower motors and pedal and stop mechanisms, although sometimes the latter cannot always be avoided. Therefore, directional microphones will be an advantage. During the rehearsals the recordist, by covering up one ear, can as near as possible simulate the monaural effect and will soon discover the extraneous noises.

In such reverberation conditions a single microphone pick-up may not be successful, for the simple reason that a balance cannot be created between the reverberant sound, the direct sound, and the breadth of field. Assuming that two or more microphones will be used then the object will be to place them in the previously selected positions arrived at during the earlier listening tests. Now with the best possible monitor set-up, each microphone's output is listened to in turn to ascertain that the range of sound is being adequately covered.

Where are these microphones likely to be placed? The commencing positions might be from ten feet and onwards in distance and the height might be a few feet from the floor or well up in the air, depending on whether the organ is a small free-standing type. or is large and incorporated into the building structure.

Because low frequencies are going to be encountered of large magnitude, the microphone stands should have adequate anti-vibration mounts. otherwise the lower signal outputs from the microphone will sound "guttural," or in more technical terminology. the diaphram "breaks up." As well as employing microphones of wide frequency range and low distortion under high sound level conditions, extra long stands should be envisaged except where slung microphones can be used to advantage from the roof. An old dodge of placing several microphones and listening to each in turn can save a lot of time in such circumstances.



BOSCH LIMITED have announced they have taken over the distribution rights in this country for the Uher range of tape recorders.

The present range of this West German company includes the Universal, a half-track model with tape speeds of $3\frac{1}{4}$ and $1\frac{2}{5}$ ips, and including the ultraslow speed of 15/16th ips, retailing at 83 guineas; and the four-track model 524, with facilities for adding a supplementary amplifier for conversion to stereo reproduction and synchronous parallel-track recording. This model is currently being reviewed, and a report will appear in the near future.

There is also the Uher 734, combining the advantages of four-track recording with three tape speeds, $7\frac{1}{2}$, $3\frac{3}{4}$, $1\frac{2}{3}$ ips, large 7 in. reels, and a maximum playing time of up to 16 hours. The price is 89 guineas.

Three stereo recorders are also available. First there is the 99-guinea Stereo One with four-tracks, three speeds and 7 in. reels; and the Stereo Two, a half-track model described as being built to the demands of the connoisseur. The price is 136 guineas and the features include four tracks, three speeds, 7 in. reels, a frequency response of 40-20,000 cps at $7\frac{1}{2}$ ips, facilities for superimposition, and tandem type two-channel stereo controls. There is an additional model, the Stereo Three which for ten guineas less provides four-track operation with the same specifications.

Bosch also announce a number of accessories for these recorders. For sound-operated start/stop control and tape operated synchronisation of slide projectors there is the Model 810 Synchro Akustomat at 14 guineas. This is suitable for use with the Universal, Stereo Two and Stereo Three recorders. For use with the Universal only, there is



the 680 Remote Control Unit, at 4 guineas, which provides hand operated remote start, stop and back-spacing facilities when the recorder is used for dictation purposes. A compact neatly-styled carrying case for the Universal is also available for 6 guineas.

Bosch Limited, 205, Great Portland Street, London, W.1.

Tape Mixing Ade

THE Tape Mixing Ade, has an extremely interesting application for amateur cinematography and considerably reduces the cost of providing a running commentary with background music on a tape recorder.

The makers claim that by plugging the Ade into any tape recorder one can record background noises, fading speech or music to a level best suited to the film, thus giving almost professional sound effects to the amateur cinematographer, and providing the benefits of a low priced cine camera with an inexpensive, but first class, sound system. The retail price of this equipment is

The retail price of this equipment is 5 guineas.

Electronic Ades (London) Limited, Alpha Road, Teddington, Middlesex.



Left: The 99-guinea Uher Stereo One, and above, the 83 guinea Uher Universal

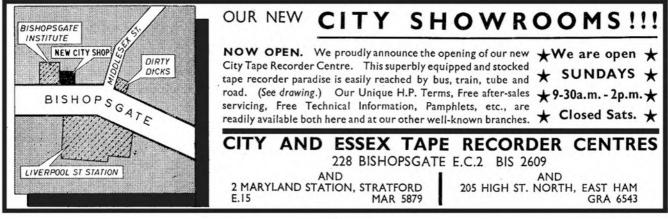
AUDIO TAPES

A UDIO Tapes, exact duplicates of the orginal stereo mastertapes, are now available in this country. For this announcement, Tape-Music Distributors described the tapes as of exceptionally high standard of recording, employing a frequency range of 16-25,000 cps.

The first six tapes to be released are "Louis and the Dukes of Dixieland," "Hamps Big Band," "Rome with Love," "Railroad Sounds," "Port Said," and "Per-cus-sive Cha Cha Cha." This final tape is said to be quite sensational from a technical point of view. The recording company, Audio Fidelity Inc., explains that this tape has been "doctored" for super stereo, and go to great length to explain the recording techniques.

They invite the listener to examine the frequency response on an oscilloscope. They state on the box: "While the total frequency range of 16-25,000 cps on this recording may not be within the range of ordinary human hearing, nevertheless, measurement with an oscilloscope and high-pass filters will show the upper dynamic frequencies. It is the opinion of the manufacturer that if these frequencies were omitted a certain warmth of tone that is felt and sensed rather than heard would be lost. For this reason and to achieve the ultimate in our 'Studies in high fidelity sound' we have gone to these extreme lengths."

Tape-Music Distributors, 33, Edgware Road, London, W.2.



29



In this feature you can check your nearest dealer who is a hi-fi specialist giving expert attention to tape equipment.



Leonard G. Francis presents— SHEEN TAPE RECORDER CENTRE LTD. Specialists in Tape Recorders and Accessories etc. THE CENTRE FOR FRIENDLY HELP - SALES - SERVICE HOME DEMONSTRATIONS. ANYTIME. MODELS FROM 19 GNS. PRE-RECORDED TAPE: LANGUAGES. DANCE . CLASSICS . JAZZ CALL-WRITE—PHONE 8 Station Parade, Sheen Lane, Sheen, London S.W.14. (next to Mortlake station, S.R.) Showrooms: PROSPECT 0985 10 a.m.-7 p.m.

* TAPE RECORDER HIRE * TAPE TO DISC 78 & LP * RECORDING STUDIO * TAPE RECORDER REPAIRS * SALES—EXCHANGES

MAGNEGRAPH

1, Hanway Place, London, W.1. Tel.: LANgham 2156







H-WEST

AFRICAN TAPE

(Continued from page 9)

staying. I went along "armed," of course, to investigate and found my driver playing one of the most battered guitars I have ever seen; and playing it as beautifully as any professional I have heard.

He and the other drivers were singing Creole songs. I spent an hour recording that music and would have gone on longer, but I was afraid of running myself out of batteries (I had not brought the charger out from England). Although the driver had never had a lesson in his life his playing was beautiful. I feel that there ought to be something I could do with those recordings to help him and maybe I will think of something. Although pure African, his name is Archibald Coker. Perhaps you will hear that name again some day.

I returned to England to face the mammoth task of editing. In this I was greatly helped by having two recorders and a wife who does not object too strongly to being a tape widow.

As I sifted through the tapes I was constantly reproaching myself for the material I missed. This brings me to a point, one of a number of tips gained from my experiences—when you go to a strange place, record, record, RECORD!

You will never regret it and if afterwards you decide the excess material is not wanted, it has, of course, cost you virtually nothing.

DO YOU HAVE TWO "SOUND" FRIENDS

We will be happy to send a FREE sample copy of

TAPE RECORDING FORTNIGHTLY

To two fellow recording friends of yours if you will just send us their names accompanied by this coupon.

Sent in by:
NAME
ADDRESS

Tape Recording Fortnightly."



I N our last issue, we mentioned a letter recently distributed to the locally organised clubs, asking for details of meetings, and the secretary's address, etc. We also mentioned the initial response, which was most complimentary considering the short time that had elapsed since the despatch of these cards.

Since then, we have heard from an additional thirty clubs, but this still leaves almost forty replies still to be received.

As outlined, the returned cards will be used to compile a comprehensive list of tape clubs, their secretaries, the regularity of meetings and similar details, providing a dossier available on request from these offices. The list of clubs so produced will also appear in the 1961-52 Yearbook.

Has YOUR club returned its card, or has it not received one? A change of address may mean our letter went to a retired member. This has happened in some cases, according to replies already received, and we wish to avoid this in future. If you have not heard from us, let us know and we will forward you the the list of details we require.

Nearly everyone takes for granted the gross exaggeration traditionally applied to Texans, but I wonder if any of our transatlantic cousins ever claimed to have seen a microphone diaphragm measuring 20×12 (feet, that is, not inches). This is a claim made by the treasurer of the **JOHANNESBURG** Tape Society.

It followed from his experience one morning when he gazed out of his office window. Opposite, and at an angle of 45 degrees, is a plate-glass window of said dimensions. He saw the reflection of a shunting goods engine through this window, and noticed that at each puff of the engine the window flexed and the reflection moved in and out.

reflection moved in and out. Writing in their latest newsletter, he adds, "If the window had a transducer fitted, the puff would have been transformed into electricity capable of being The amplified and fed to a speaker. noise of the train was such, in fact, that an amplifier might not have been required, except as an impedance matching device. Somehow I do not think a microphone of this sort is very sensitive and no doubt the distortion introduced would be somewhat high. But nevertheless, it does give one an idea, and I am thinking in particular of the tape recording enthusiast who wears spectacles. Just fix a piezoelectric crystal to each glass and you

have a dual purpose stereo microphone, with the nose as a baffle."

Not all of the Johannesburg newsletter is given to such thinking, however, and within the space afforded by six foolscap pages of their latest production, one can see the society is well-established on what the tape enthusiast should achieve at his club meetings.

at his club meetings. High up on their list are competitions. The latest is entitled "Why the chimes rang", and members have to compile a feature tape answering this question. The novice is not overlooked in such exercises —the members impose handicaps for the experts.

During one of their most recently reported meetings, the members heard a talk, delivered by Mr. Heywood. His subject was multiple speaker array, and for the demonstration he had no less than 22 bass speakers and six tweeters in operation. The enclosure had been built by Mr. Peach and the units were loaned by Messrs. Decsels, local dealers.

To follow, Derek Worman, past winner of the International Contest, presented a talk on the tape recorder and gave suggestions on what to buy for what purpose. Keeping it in the family. Mrs. Worman then addressed the members—her subject being "The trials of being a hi-fi/tape wife". She claimed to be well-qualified to speak on the matter, having "walked many miles collecting sounds with my husband".

That particular meeting ended with the playback of last year's "Tape of the Year", Norman Paul's *The Rest is Silence*, which had been recorded from a BRC broadcast.

The members of the WARWICK AND LEAMINGTON club have been devoting quite a large bit of their time recently to three new members. The three, Peter Greaves, Stan Mayes and Wilf Roberts, patients in the Midland Counties Home for Incurables, recently applied for membership, and having contacted them the members decided to do all they could to help them.

Being unable to attend the regular club meetings, the new members are kept in touch with activities by means of recorded extracts supplied by the club. One of the first such tapes was that compiled in answer to a tape received from the **Bath** club.

Although physically handicapped, the three new members are no novices at tape recording. During a recent League of Friends Fete, held at the Home, they organised a "Record your Voice" stand, and took charge of the public address system. Their technical know-how is said to leave many of the regular members way behind. Before they applied for membership, they had also arranged regular musical request programmes for their fellow patients, and recorded some of the Home's foreign staff singing their national songs.

Apart from supplying them with re-

31

corded extracts from club meetings, the Warwick members are also hoping to arrange extra club meetings at the Home, so that their new members may have a chance to take an active part in the proceedings.

Trevor Gilbert, their chairman, recently entertained members to an evening of stereo recordings. The tapes heard had been compiled on a machine built by Mr. Gilbert. This was their final meeting before the club disbanded for its annual holiday. They will resume with an active Winter Schedule all lined up, on September 6. The June 26 meeting of the COTS-

The June 26 meeting of the **COTS**-**WOLD** members took the form of a recording session, the first to be attempted at their new headquarters where they now have room to set up a larger array of equipment.

Maximum advantage had been taken of the excess space. On show and in action were no less than nine recorders and a multitude of microphones. Three Ferrographs and a Reflectograph were included in the impressive set-up, and a number of home-constructed microphone stands and mountings were also included. Eric Jones was in action with his homemade multi-channel mixer—" an object of great beauty".

Colin Woods was in charge of the operation, and he acted as "signal generator" giving the go-ahead to recordists and musicians. The object of the exercise was two-fold—to provide practical experience, and to provide material for their tape service *Hospital Roundabout*, now in its fifth edition.

This particular issue featured interviews with lady customers at a jumble sale, including some lively comment on this established custom, and sound pictures of the heat of the moment as a stall-holder tried to sell a set of false teeth.

A number of musical items are also included before the tape introduces Peter Scott who was interviewed by Peter Duddridge at the Wildfowl Trust, Slimridge.

Secretary Peter Turner, has also been attempting bird recordings. Two recent attempts to record the dawn chorus failed, although he succeeded in "bagging" a dog which chose that time of morning to bark outside his home.

Other tapes destined for future editions of the hospital magazine include those compiled during an outside location session, organised at their June 15 meeting. On this occasion, and armed with four battery recorders, the members divided into four groups and proceeded to set forth to search for recordable material.

Later in the evening, having reassembled in their "local" the members heard the evening's recording attempts played back on the secretary's Reps R30. They were joined by a number of the interviewed personages and the gathering developed into quite a party.

Another gathering of tape enthusiasts was meanwhile taking place a bit further south, where twenty members of the **TAUNTON** club were visiting the neighbouring club at **BRIDGWATER**.

Welcomed by the chairman Mr. T. Sanders and secretary Miss J. Sharman, the Taunton members spent an enjoyable evening listening and watching recordings and films produced by their hosts.

(Continued on page 33)

Classified advertisements

Rate—Sixpence per word (minimum 5s.); Trade, ninepence per word (minimum 10s.); box numbers, one shilling extra. Payment with copy. Copy should be sent to Advertisement Department, "Tape Recording Fortnightly," 1, Crane Court, Fleet Street, London, E.C.4.

MISCELLANEOUS

FRIENDLY FOLK ASSOCIATION, 87, Terrace, Torquay. Leading International Correspondence Hobby Club since 1943. Now included, facilities for Tapesponding. Details free.

WAL GAIN transistorised pre-amplifiers. Many applications, extra gain for Mics, Tape Heads, P-U's, etc. Mono version, £5. Stereo, £7 10s. WAL BULK TAPE ERASER, both tracks 8-in. reel erased 30 sec., £7 18s. 6d. WAL TRAK transistorised oscillator, 1,000 cps, indispensable for Service, £6 10s. Full technical literature sent, supplied through all leading dealers. Wellington Acoustic Laboratories Ltd., TRC Dept., Farnham, Surrey.

Recording Tape. Save up to 30 per cent. Send for list. Also 50 secondhand Recorders in stock. E. C. Kingsley & Co., 132, Tottenham Court Road, London, W.1. EUS 6500.

40 per cent below usual prices. Highest Grade Standard Recording Tape. Polythened, boxed and unconditionally guaranteed, brand new—7 in. reels 19s., 5 in. reels 12s. 6d. p. & p. on each tape Is. or free on four or more tapes. W.S.L. (Tape Dept.), 106, Greyhound Lane, London, S.W.16.

Ask your dealer for American Ferrodynamics "Brand Five" recording tapes: the best tape value!

ADVERTISERS and sponsors required for **BLIND BULLETIN** to promote its presentation and distribution to Blind Clubs. Admirable medium for TR manufacturers, agents, etc., willing to assist development of humanitarian project. Walter Gillings Sound Features, 115, Wanstead Park Road, Ilford, Essex. VALentine 9744.

Do you use the telephone? If so you will find a Dektron Telecon the most useful of all your recording accessories. The Telecon is not just a novelty but a unit which you will use frequently for both family and business purposes. You will be surprised by its efficiency. Just stand it behind the phone (no connection is necessary) and both sides of the conversation can be recorded, or, if you wish, amplified and broadcast to listeners in the room. The price—only 27s. 6d. post free. To ensure delivery by return post write today to Dektron, 2, Westbourne Road, Weymouth. Something to sell?—equipment for exchange?—looking for a job in the hi-fi tape field?—seeking a tape contact abroad?—tape-to-disc services to offer?—expert staff needed? A classified advertisement in Tape Recording Fortnightly will bring you quick results —cheaply.

TAPE PROTECTORS — Top-quality shaped polythene bags with generous closure—protect your tapes from damp and atmospheric change and prevent "sticking." Per dozen, 3 in.—1s. 6d.; 4 in. —1s. 8d.; 5 in.—1s. 9d.; 5¹/₄ in.—2s.; 7 in.—2s. 4d.; 8¹/₄ in.—2s. 8d. From your dealer, or from SWAIN'S Papercraft Ltd., Dept. 6, Buckhurst Hill, Essex.

WAL PRODUCTS. The new D-Mag Head Demagnetiser, nylon bushed probes, £2 10s. The new Hi-Gain Preamp, with tape equalisation, ideal for Ferrograph, Philips, etc. For monitoring, dubbing, playback, etc., £7 16s.

WAL BULK ERASER (for tape and film), £7 18s. 6d. MONO WAL GAIN £5, STEREO £7 10s. Professionally designed, professionally built, for professionals. WELLINGTON ACOUSTIC LABORATORIES LTD., Farnham, Surrey (6461).

BARGAINS IN TAPE RECORDERS slightly used for demonstration only:— Ferrograph 4AN, 72 gns.; Telefunken 75K-15, 39½ gns.; Grundig TK1, 25 gns.; Stella ST454 - Cossor 1602, 32 gns. Collaro latest Studio Decks, 10 gns. each. All fully guaranteed by us. Carriage paid England. N.R.S., 11 King's College Road, London, N.W.3. PRImrose 3314.

PRE-RECORDED TAPES

Unique 40-page catalogue listing all makes, Mono, Stereo, 7½ and 3½ ips. Send 2s. 6d., refundable on first tape record purchased. Dept. 6, Teletape Ltd., 33. Edgware Road, W.2. PAD 1942.

SERVICES

GRUNDIG sales/service in your area: High Wycombe phone 457, Newbury phone Thatcham 3327, Wallingford phone 3083, Orpington, Kent, phone Orpington 23816, New Malden phone Malden 6448, Watford phone Garston 3367.

TAPE-TO-DISC

JOHN HASSELL RECORDINGS. Tape/Discs. All Speeds. CCIR Studio, 21, Nassau Road, London, S.W.13. Riverside 7150.

TAPE TO DISC RECORDING

Reduced prices. Finest professional quality. 10-in. L.P.---30s. (32 mins.), 12-in. L.P---35s. (45 mins.). 7-in. EP 17s. 6d.

48-HOUR POSTAL SERVICE

S.a.e. for leaflet to Deroy Sound Service, 52, Hest Bank Lane, Hest Bank, Lancaster. Tel.: H.B. 2444.

FOR SALE

STEELMAN Transitape portable recorder, battery operated, almost new, £40. Box 424, *Tape Recording Fortnightly*, 1, Crane Court, Fleet Street, London, E.C.4.

TELEFUNKEN M24 KL. Studio tape recorder, new. Cost £212, accept £180. Smith, 89, High Street, Northfleet.

KORTING 4-track stereo, Boxed, Maker's Guarantee. £71 8s. 0d. New. £48 o.n.o. Clement Wain Ltd., Newcastle, Staffs., 64506.

SABAFON Automatic, Reversible, Maker's Guarantee. £82 19s. 0d. New. £59 o.n.o. Clement Wain Ltd., Newcastle, Staffs., 64506.

TAPE EXCHANGES

TAPE recorder owners who would like to make contact with others of similar interests to exchange news and views by tape are invited to send their name, address, sex, age and special hobby.

It will be assumed that all tape contacts will be made using a speed of 3³/₄ ips, on half-track tape. Maximum spool size only is given.

Clark, T. G. Cpl. (34) 23491263, H.Q. Company, 2nd Green Jackets, The King's Royal Rifle Corps, Wavell Barracks, B.F.P.0. 45. Interested in travel. $3\frac{1}{4}$ ips only. Message spools only. Contacts wanted in USA and Canada.

Daniels, Tony (17) 61 Darlington Road, Ferryhill, Co. Durham. Aviation, cars, and pop music. 7-inch spools. $7\frac{1}{2}$, $3\frac{1}{4}$, $1\frac{2}{8}$ ips. Contact anywhere.

Freeman, David "Seacroft," Chapel Porth, St. Agnes, Cornwall. Photography, motoring, melodious music. 7-inch spools. Contacts anywhere welcome.

Hadfield, D. A. (Male-27) 8 Barcombe Road, Heswall, Cheshire. French language. $7\frac{1}{2}$ and $3\frac{3}{4}$ ips. $8\frac{1}{4}$ -inch spools. Contacts in France required.

Hourston, Stanley (19) "Roslin" High Street, Sanquhar, Dumfries-shire. Pop music, philately. 3‡ ips. 5‡-inch spools, but message tapes preferred. Contacts anywhere, particularly female.

Howe, John W. P.O. Box 684, Detroit 31, Michigan, U.S.A. Tape exchanges in UK wanted. 3-inch reels.

Hunt, Alan R. (34) "Winton," Palmers Road, Wootton, Isle of Wight. Photography, colour transparencies and prints. 3-inch spools only. Would especially like to contact overseas enthusiasts, if possible Australia, but other countries most welcome.

Knight, Michael $(16\frac{1}{2})$ 220 Ringland Circle, Newport, Monmouthshire. Instrumental rock. $3\frac{1}{4}$ ips. 5-inch spools.

McCann, William (27) 7 Stebbing Street, London, W.11. Classical music (Russian composers). $3\frac{1}{4}$ ips. Prefers message spools.

Newton, Frederick R. (38) 74 Hill Road, Mitcham, Surrey. Classical music. Nature, country and sea. $7\frac{1}{2}$ and $3\frac{1}{4}$ ips. $8\frac{1}{4}$ -inch spools. Male enthusiasts only please.

News from the Clubs

(Continued from page 31)

Between the various items, the memmers discussed the progress made by each club, and after hearing of the successful hospital tape service and message service in operation, the visitors, now almost six months in formation, decided to explore the possibilities in their own town and surrounding districts,

A year of consolidation rather than specific progress was reported by the president at the June I AGM of the **RUGBY** society.

Reviewing the past year, Mr. Ban-nister spoke of the good relations being achieved with a great many of the city's other organisations and of the particular

help being given to the sick and aged. He described their success in joining the Rugby Twinning Committee (with Evereux in France), and outlined the hope that this would help them to become more actively concerned in the cultural life of the town.

Michael Brown, then reviewed the past twelve months as seen from his position as secretary. One of the great necessities of such a club he felt. was the need for an extensive practical programme. He also considered the club should have a technical group. In the following selection of officials, the present officers were reelected.

The meeting had started with the presentation of a cake bearing three iced candles. This was presented by American member Nelson Woerner to mark the third birthday of the club.

Keeping up their role of "busy bees". members of the WALTHAMSTOW society once again recently channelled their activities to assisting at a charity event. Held at the beginning of June, the Midsummer Fayre, organised by the League of Friends, gave them ample opportunity to broadcast the existence of their club and gain some further practical experience.

They operated the public address sys-tem. and organised a "Spot the tune" competition—the latter activity being publicised by means of a Dormobile van which, festooned with loudspeakers, was driven around the area with a broadcast appeal being made for competitors. Having entered the contest, visitors were asked to name twelve tunes, and, to eliminate the possibility of a tie, to estimate the number of pips at the end of the competition. Business was very brisk, and the funds raised brought a happy response from the officials. Apparently the decorated Dormobile impressed a visiting Fete Organiser, and the club has since been invited to a similar event later this year.

Contact with other clubs is still a feature of the society. and at their July 7 meeting, the members heard two tapes received from other societies. The first came from the Keighley club, and was replied to later, and then members heard a documentary entitled Waltham Abbey received from the liford members.

Another competition has been ranged. This latest is to encourage the production of sound effects, and members are asked to compile a tape using any means available including superimposition, speeding up, or slowing down, in an attempt to simulate a certain effect. Any sound effect may be chosen, and after they have been heard the produc-tions will be described and a jury will decide the winner. Playback date was scheduled for August 4. At one of their June meetings, the

members decided to join the Federation of British Tape Recording Clubs.

Incidentally, we have received a request from Fred Gazeley, a committee

member of this national organisation who wrote on behalf of a German enthusiast. He is 23-year-old Gohannes Straubinger of Neutorstrasse 41, Schweinfurt. Main, Western Germany, who wishes to exchange tapes with an Englishman. Mr. Gazeley informs us that his contact wishes to hear about our way of life, and to improve his English. Any interested persons are invited to contact him direct.

CLUB MEETING DIARY Is your club included in this list? If not, send details, on a

postcard please, including date of the next meeting.

ABERDEEN: 1st Tucsday in every month at 8, leer Road, Woodside. ACTON: Alternate Fridays at the King's Head, cton High Street. (Aug. 18.) BARNSLEY: Every Tuesday at YMCA, Eldon Dee

Act

BARNOLE I. Long Street. BATH: Aiternate Wednesdays at St. Mary's Church Hall, Grove Street. (Aug. 9.) BEDFORD: Final Tuesday in month at 131,

BETHNAL GREEN: Every Friday at Shoreditch

BETHNAL GREEN EVery Friday at Shoreduch Tabernacie, Hackney Road. BIRMINGHAM: Every Monday at the White Horse Cellars, Constitution Hill. BIRMINGHAM (SOUTH): Alternate Mondays at Stirchley Institute, Hazlewell Street, Stirchley.

Stirchley (Aug. 14.)

(Aug. 14.) BLACKBURN: 1st and 3rd Tuesdays at

BLACKBURN: 1st and 3rd 1ucsuays a. Blackburn YMCA. BLACKFOOL: Every Wednesday at "Habonim," Lonsdale Road, off Lytham Road. BOURNEMOUTH: 2nd and 4th Tucsdays at the Civil Defence Centre, Holdenburst Road. (No meetings until September) BRIDGWATER: Every Tucsday at Evis' Radio-Shop, West Street. BRIGHTON: Every Wednesday at The Bruns-wich Arms, 38. Ditching Road. BRISTOL: Alternate Wednesdays at Redcliffe Church Hall, Guinea Street, Redcliffe. (Aug. 9.) BRIXTON: Every Tucsday at The White Horse, Brixton Hill, S.W.9. CAMBRIDGE: Every Wednesday at the Mitre

CAMBRIDGE: Every Wednesday at the Mitre Hotel, Bridge Street. CARDIFF: 1st and 3rd Tuesdays at 46, Caroline

Stre

Street. CATFORD: Every Friday at St. Mary's C.E. School, Lewisham, S.E.13. CHESTERFIELD: Every 3rd Monday at the Yeliow Lion Inn, Saltergate. (Aug. 14.) COTSWOLD. Fortnightly, alternating Monday and Thursday at Bayshill Hall, Royal Well Lane. Cheltenham. (Aug. 10.) COVENTRY: Alternate Wednesdays at Holy-head Hotel, Coventry. (Aug. 16.) CRAWLEY: 1st and 3rd Mondays at Southgate Community Hut. DARTFORD: Every Thursday at 41, Winsor Drive.

Driv Drive. DONCASTER: Alternate Thursdays at Lancaster House, Westlaithe Gate. (Aug. 17.) DOVER: Alternate Mondays at The Priory Hotel, (Aug. 21.) DUBLIN: ist Monday at "Hardy House," 6.

DUBLIN: 1st Monday at "Hardy House," o. Capel Street. DUNDEE: Alternate Mondays at The Salvation Army Hostel, 31, Ward Road. (Aug. 14.) EASTBOURNE: Alternate Saturdays at Harting-ton Hall, Bolton Road. (Aug. 19.) EDINBURGH: 1st and 3rd Fridays at 22, Forth Street, Edinburgh 1. GRANTHAM: Weekly, 1st week in month Wednesday; 2nd, Monday; 3rd, Thursday; 4th, Friday at Grantham Technical College, Avenue Road. Road

Road. GRIMSBY: Alternate Tuesdays at the RAFA Club. Abbey Drive West, Abbey Road. (Aug. 15.) HARROW: Alternate Thursdays at St. George's Hall, Pinner View, North Harrow. (Aug. 10.) HINCKLEY: Alternate Wednesdays at The Wharf Inn, Coventry Road. (Aug. 16.) HUDDERSFIELD: Ring Huddersfield 5820 for details from S. Blackstone. Esq. HULL: Alternate Tuesdays at 281, Hessle Road. (Aug. 15.)

ILFORD: Every Tuesday at the RAFA Rooms,

LEPORD: Every Tuesday at Inc RAFA ANNUM, Cranbrook Road, IPSWICH: Alternate Thursdays at the Art Gal-lery, High Street. (Aug. 17.) JERSEY: Ist and 3rd Mondays at "Santa Barbaba" Maufant, St. Saviour. KEIGHLEY: Alternate Wednesdays at the South Street Sunday School Rooms. (Aug. 9.) KETTERING: 2nd and 4th Wednesdays at the Rising Sun, Silver Street. LEEDS; Alternate Fridays at 21, Wade Lane, Leeds 1. (Aug. 18.)

LEICESTER: Alternate Fridays at the Newarke Community Centre, Marsham Street, S.W.1. (No meetings in August)

LUTON: 2nd and 4th Tuesdays at Flowers Re-creation Club, Park Street West, Luton. MAIDS FONE: Every Thursday at the Ex-Services

MAIDSTURE: Every Annuel – Club, King Street, MANCHESTER: Every Saturday, 6 p.m., at 20, Naylor Street, Hulme, Manchester 15. MIDDLESBROUGH: Every Wednesday and Friday at 130, Newport Road. NORTHAMPTON: Tuesdays and Thursdays at 36 Spring Gardens.

NORTHAMP Holt: Jusseys and Jusseys and Sc. Spring Gardens. NORTH LONDON: Alternate Wednesdays from 1st Wednesday in month, at Bush Hill Park School, Main Avenue, Enfield. NOTTINGHAM: Alternate Thursdays at the Co-operative Educational Centre, Heathcote Street, (Ang 10)

Co-operative Educations, Complexity (Aug. 10.) NORWICH: 4th Tuesday at the Golden Lion, St. John's Maddermarket, PONTYPOOL: Every Monday at the Hospitality

PONT POOL: Every Monday at the Hospitality Inn, Crumin Road. PLYMOUTH: Alternate Wednesdays at Virginia House, Plymouth. (Aug. 9.) READING: Every Monday at Abbey Gateway. REDDITCH: 4th Thursday at The White Hart Hotel, Headless Cross. (Next meeting, September 28)

(Next meeting, September 28) RUGBY: Alternate Thursdays at the Red Lion. Sheep Street, (Aug. 10.) SHEERNESS: Alternate Fridays at 136, High Street. (Aug. 18.) SOUTHAMPTON: 2nd and 4th Thursdays at The Bay Tree Ina, New Road. SOUTH DEVON: Alternate Wednesdays at the Y.M.C.A., Castle Circus, Torquay. (Next meeting, September 13) SOUTHWEST (ANDON: Every Wednesday at

SOUTH-WEST LONDON: Every Wednesday at Mayfield School, West Hill, S.W.15, STAFFORD; Alternate Tuesdays at The Grapes, Bridge Street. (Aug. 22.) STEVENAGE: 1st and 3rd Tuesdays at the Tenants' Meeting Room, Marymead. STOCKPORT: 1st Friday at the Unity Hall, Crack Street.

Greek Street

SIDCRFORT ISI FIREY at the Only Lan. Greek Street. STOKE NEWINGTON: Every Wednesday at 53. Londesborough Road, N.16. SWANSEA: Every Monday at 65, Wind Street. URMSTON: Alternate Thursdays at Davyhulme Scout Hut, Barton Road, (Aug. 17.) WAKEFIELD: Alternate Mondays at York Street Hotel. (Aug. 14.) WALSALL: Every Wednesday at Bluecoats School, Springhill Road. WALSALL: Every Wednesday at Bluecoats School, Springhill Road. WALSALL: Every Wednesday at Bluecoats School, Springhill Road. WALFHAMSTOW: Alternate Fridays at 22, Orford Road, E.17. (Aug. 18.) WARE: 2nd Tuesday at the Old Brewery Tap, High Street.

WARE: 2nd Jucsung and High Street. WARWICK: 1st and 3rd Wednesdays in Room 18 of the Royal Learnington Spa Town Hall. (No meetings in August)

WEST HERTS: Fortnightly alternating at the Cookery Nook, High Street, Watford (Aug. 23) and Heath Park Hotel, Hemel Hempstead. (Aug. 9.) WEST MIDDLESEX: 2nd Thursday at the Railway Hotel, Station Road, Hampton, and 4th Thursday at Southall Community Centre, Bridge Road, Southall,

Road, Southall. WEST WALES: 1st and 3rd Fridays at The Meeting House, New Street, Aberystwyth. WEYMOUTH: Alternate Wednesdays at The Waverley Hotel, Abbotsbury Road. (Aug. 9.)

WINDSOR: Every Thursday at The Royal

Adelaide Hotel WINCHESTER: Every Friday at 45a, St.

Swithen's Street. WOOLWICH: Alternate Mondays at the North Voolwich. (Aug. 14.) ent Tavern, Spray Street, Woolwich. (Aug. 14.) YORK: Every Thursday at 2, Micklegate.

Unless otherwise stated, meetings start between 7 and 8 p.m.





The finest compromise in the world!

Facing the fact nothing in series production is made regardless of ultimate cost, every manufactured article is a compromise. What matters, is 'how much of one?'

There are better tape recorders than the new Brenell Mark 5 type M, but not many and not much. This new machine of ours is basically the well-established and highly-reputed Mark 5, but incorporates certain refinements and facilities which many an enthusiast will welcome. The fact that it is not a radical departure either in specification or functional styling, results from our policy of making a very good thing . . . and making it in such a way that by development even higher standards of performance and dependability may be offered.

88 gns. buys much more than the features listed. It buys integrity and craftsmanship in design, component manufacture and in-dividual assembly. The kind of quality these represent is so very close to perfection, yet so comparatively inexpensive, that one would need more affluence than critical concern in order to fault it.

A demonstration will show 'the finest compromise in the world ' to be a supportable and worthwhile claim. And if your demands or price inclination are more modest, the original Mark 5, at 64 gns, continues to be available.

Separate recording and replay heads and amplifiers. The replay amplifier may be used for tape monitoring during recording; the tape passes across the replay head a fraction of a second after recording.



MARK 5 Type M

88 GNS.

Frequency response:

40-20,000c/s	± 3dB at 15 ips
	± 3dB at 71 ips
40-13,000c/s	± 3dB at 3 ³ / ₄ ips
40- 7,000c/s	\pm 3dB at 17 ips

Amplifier reponse: 40-25,000c/s ± 3dB

Superimposing and mixing facilities

Recording level meter

Adjustable rotary tape guide to ensure even tape winding and which reduces drag on rewind

3 INDEPENDENT MOTORS including the hysteresis synchronous main motor with a balanced outer rotor and heavy statically and dynamically balanced flywheel.

WOW AND FLUTTER: Below .05% at 15 ips Below .1% at 7½ ips Below .15% at 3¾ ips Below .25% at 1⅔ ips

FREQUENCY CORRECTION at 15, 71, 31 and 17 ips

INTERNAL SPEAKER 9" x 5" elliptical

EXTRAS: Crystal microphone: £3 3s. 0d.

Ribbon microphone: £10 2s. 6d.

MARK 5: 64Gns. MARK 5 STEREO: £99 12s. MARK 5 DECK: 28Gns. 3 STAR: 58Gns. (‡ track model available). 3 STAR STEREO: 89Gns. (additional ‡ track replay facilities available at £12 extra). Send for leaflet T.R.G./I to sole manufacturers: BRENELL ENGINEERING CO. LTD., Ia DOUGHTY STREET, LONDON, W.C.I. Chancery 5809. Holborn 7358.

RECORDING TV PICTURES ON STANDARD TAPE A new exclusive series RECORDING **British Amateur** FORTNICHTLY **Tape Recording** Contest Winners announced

ALL THE all makes of TAPE RECORDERS and HI-FI EQUIPMENT BEST HP TERMS AVAILABLE **plus THE MOST COMPREHENSIVE STOCKS OF ALL MAKES** LATEST plus NEW FREE 88-PAGE CATALOGUE listing hundreds of Tape Recorders, Accessories and Hi-Fi Equipments CHOOSE IN PERSON – CHOOSE BY POST MODELS

Call at the Showrooms-Central London: 82 High Holborn, W.C.1 CHA 7401 North London: 75 Grand Parade, Green Lanes, Harringay, N.4. STAmford Hill 1146

or write or phone for the sensational FREE catalogue: TAPE RECORDER CENTRE Ltd. Dept. TFX, 75 Grand Parade, London, N.4. STAmford Hill 1146



ORDER HI





DON'T CUT THE CONT TOP OFF

A tape recorder is only as good as its microphone. If you cut a top note off in the mike, you can't blame the recorder if the note 1sn't there. If there's distortion at the start, there'll be a din in the end. Give your recorder a fair chance. Give it a balanced, wide-frequency input. Give it a good microphone. Give it an Acos microphone.





A crystal hand microphone of exceptionally attractive appearance. Extended frequency response; noise-free cable and die-cast liner to minimise hum and ensure excellent signal-to-noise ratio. Available with table-stands and floor stand adaptor. U.K. Retail price 3 gns. Other Acos microphones include the famous fold-away MIC 40 (35/-) the MIC 28 Lapel Microphone (50/-) and a superb new stereo microphone (\pounds 6.0.0)

Acos microphones are standard equipment with most British high-quality tape recorders.

also DOING THINGS IN STYLI

COSMOCORD LTD WALTHAM CROSS HERTS . TEL: WALTHAM CROSS 25206 (London subscribers please dial WS 25206).

* STURDY, * RELIABLE, * EASY-TO-USE, * QUALITY-BUILT, * SENSIBLY PRICED. This is it! lakes 1.2011. 1.p Socket Outlet for exciting range of accessories Spools plays for two hours Diano tey operation brilliant new moving Coil microphone G R n D 1 G FAST stop GRUNDI

-the sparkling new

PRICE 35 GUINEAS (INCLUDING MOVING COIL MICROPHONE)

TK 14

Simple, compact, easy to operate, thoroughly reliable—and yet providing very acceptable fidelity (a genuine 40-12,000 c/s \pm 3 dB) the TK 14 is *the* machine. It is built for the enthusiast, and for the family to enjoy; in fact, for anyone who wants solid, no-nonsense quality with enough of the 'luxury' facilities to ensure a good workmanlike performance all the time.

Definitely a sound buy, this new TK 14. A buy you'll never regret; no doubt about it, this is *it* ! —and it's by Grundig.


★ Takes 1,200 ft. L.P. spools **★** Piano-key operation **★** Plays for two hours **★** Brilliant new microphone **★** Socket outlets for exciting range of accessories. Find out more about it at your local Approved Grundig Dealer's showrooms—or fill in and post this coupon for colourful free literature—today:



	101	Duitain)	ITD					
GRUNDIG	(ut.	Britain)	LID,	39/41 NEW	OXFORD	STREET,	LONDON	, w.

Please send me my free copy of the TK 14 leaflet. NAME______ADDRESS______ NEAREST TOWN______ GS. TRG. 282

3





the brilliant <u>new</u> Wyndsor HERON is

with microphone 850 ft. of tape, spools and spare plug

P

only25gns complete!

At last it's an accomplished fact—a really smartlooking mains tape recorder with a performance quite unique at the price. The secret is an entirely new audio valve and a $7'' \times 4''$ speaker with 10,000 lines gauss (and if that means nothing you'll just have to hear the "Heron" for yourself). But that isn't all. The case is as modern as a space flight elegant and distinctive in blue-grained Swedish fibreboard. All in all an achievement in design which has to be seen and heard to be believed.

WYNDSOR RECORDING CO. LTD. Wyndsor Works, 2 Bellevue Rd., Friern Barnet, London, N.I I Telephone: ENTERRRISE 2226/7 Telegrams: WYNDRECO, LONDON

- ★ 3¼ i.p.s.
- * Output 3 watts.
- * $1\frac{1}{2}$ hours playtime.
- * Mic. and gram/radio inputs.
- * Monitoring through microphone.
- * Superimpose button.
- * Extension speaker and Hz outputs.
- * Magic-eye record indicator.
- ★ Pocket for microphone and leads.

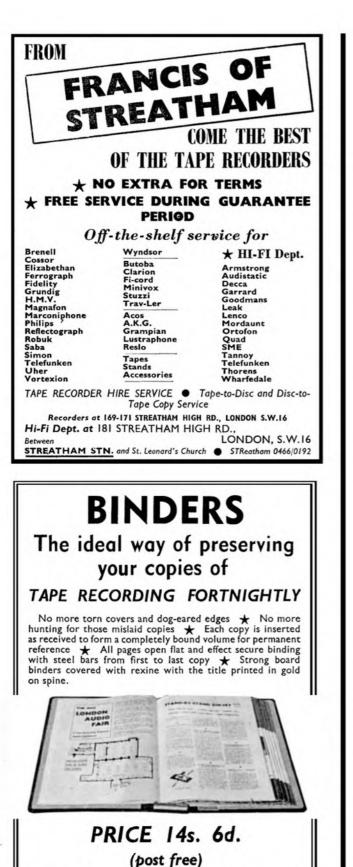
COUPON	To WYNDSOR RECORDING CO. LTD. Wyndsor Works, 2 Bellevue Rd., Friern Barnet,
Please send me full details of	
the Wyndsor HERON	NAME
and names of nearest	ADDRESS
stockists	TRFI



Mastertape is the result of more than 25 years research in the field of sound recording and reproduction. Its uniform quality and performance are ensured through immaculate conditions of manufacture and rigorous testing, unique to the MSS organisation. Throughout the world experts and technicians prefer Mastertape. Now available in 3 new grades and 7 spool sizes for your lasting pleasure.

mssMastertape

MSS RECORDING COMPANY LIMITED COLNBROOK BUCKS. Tel. Colnbrook 2431 A MEMBER OF THE BICC GROUP OF COMPANIES



From: Tape Recording Fortnightly, 7 Tudor Street, London, E.C.4



IN THIS ISSUE

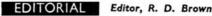
- We take the view . . . 8
- British Amateur Tape Recording Contest 9 Results
 - Tape and cine 10 Richard A. Margoschis
 - Tape in the schools 12 Geoffrey Hodson
 - Make way for the ladies 14 Vivienne Gooding
 - TV pictures on standard tape 16 Special new series by James W. Plowman
 - Problems of balance-3 18 Alec Nisbett
 - Practical guide to loudspeakers 20 Peter R. Milton
 - Microphone positioning 23 Naomi Archer
 - "Tape' visits the Soviet Exhibition 24
 - Equipment under test 26 K.G.M. Cinecorder
 - New products 29
 - News from the clubs 31
 - Tape exchanges 32

"Tope Recording Fortnightly" is published on alternate Wednesdays, by Print and Press Services Ltd., from 7, Tudor Street, London, E.C.4.

The Editor is always glad to receive articles, news items, illustrations, etc., intended for publication. When not accepted, material will be returned if a stamped addressed envelope is enclosed, but the Editor cannot accept responsibility for the safety of such material.

"Tape Recording Fortnightly" is available by a postal subscription at 45s. per annum, post free, or it can be obtained at newsagents, bookstalls and radio and music dealers. In the event of difficulty, write to the distributors.

Back numbers, if still in print, are available at 2s. 6d. per copy for issues up to November 1959, and 2s. per copy for later numbers.



Address all communications

7 TUDOR STREET, LONDON, E.C.4 FLE 1455-6

ADVERTISING

All advertising communications to I CRANE COURT, FLEET STREET, LONDON, E.C.4

FLE 0197

We take the view

NO other fact about this year's British Amateur Tape Recording Contest was as important and significant as that the "Tape of the Year" was of 8 minutes 7 seconds duration-although entered in section with a 15 minute limit.

A majority of the tapes the judges heard would have been vastly im-proved had they been much more severely edited.

The maximum durations given in the Contest rules are not intended to be a guide to the amount of time necessary to make an effective entry. They are simply what they are called -maxima. Too many entries sounded as if the competitors had "padded out" to reach the full time limit.

Terry Devereux's "Tape of the Year" was a well disciplined, terse piece of recording, using to the full the resources of his equipment, developing in a straightforward way a basically simple idea, never straining unduly for effect or seeking to be clever.

Its story was of a man knocked down in a street accident and taken to hospital; the natural process of the body fighting injury and infection are dramatised in military terms and the sound techniques employed are of a very high standard.

The Dundee Club, runners-up in the

A DIGEST OF NEWS, COMMENT AND EDITORIAL OPINION

Club Section, tackled something much more ambitious, did it well, yet did not produce so completely satisfactory a piece of recording.

It is to be hoped that the success of a Club in winning the Emitape Cup this year will play its part in stimu-lating a more intense and active club life throughout Britain.

Collective efforts

NOTHER striking fact about the 1961 Contest was the considerable superiority of collective efforts over the one-man (or onewoman) productions. If the club section had not produced the overall winner, then certainly the school section would have done.

The entries from Pennington, Hants, and Thurmaston, Leicester, were both exceedingly good, and both dependent absolutely upon team-work.

Pennington scripted, acted and recorded a narrative account of Life in 1801, bringing in all 32 children in the class, capturing their enthusiasm and gusto, using sound effects intelligently, and achieving a very good overall recording quality.

But one of the greatest virtues of the

tape was that it told its story very interestingly and effectively, with illustrations of many aspects of life as it was lived: child labour and toll gates, stage coaches and duels, coffee houses and public hanging, press gangs and gin shops.

Thurmaston, the runners-up, were equally successful in using a large num-ber of children to good effect. Their tape contained some beautiful singing and one item, "Children talking" extracts from casual conversations between children-was some, of the most effective recording, using all the unique potentialities of the medium, that one of the judges, at least, had ever heard. The Compositions section—the most

ambitious type of entry sought in the Contest — produced nothing of the quality of Mr. Norman Paul's last year's masterpiece, "The Rest is Silence." The "PUM 31," declared the winner, is a way good targe brilliontly essinted

is a very good tape, brilliantly scripted to convey humour of a peculiarly English character. Mr. Garrett and the three who assisted him with the production of the tape made the fullest possible use of their equipment.

First lady winner

IF the Compositions Section failed to show advance on last year, it can be said that the winning tape in the Music Section was probably the best that has ever been entered in this class. The music itself is an original composition and the composer's own band was

responsible for the performance. Mr. Pengelly did the recording. He had first-class equipment, and he pro-duced a first-class job. This tape shows craftsmanship of a high order.

One of the most fascinating entries was Mr. D. Affleck's "Experiment in Reversed Speech." The title states exactly what it is: an exposition of the effects obtained by playing recorded words backwards. The conception was bril-liant; Mr. Affleck did not, however, achieve the highest possible recording quality.

It is a delight to welcome the first It is a delight to welcome the first woman winner to the Contest roll of honour. Miss Goodwin's "Blackbird with Chaffinch, in a Storm" is a charming cameo of recording, involving no great originality of idea, but recapturing an enchanting moment in the way that tape recording makes possible for the first time to individuals. This was one of the

time to individuals. This was one of the tapes, however, that would have been even better had it been shortened. The 1961 British Contest was a good one in every way. It has not set sensa-tionally high standards; that was not possible, for the Contest had already produced in previous destances for the produced, in previous years, a few topquality productions.

But it has consolidated the position, and today we have an impressive collection of tapes that demonstrate the full and exciting possibilities of what recording means to an enthusiastic amateur.



8

BRITISH AMATEUR TAPE RECORDING CONTEST 1961

Club entry wins "Tape of the Year" award

WINNERS AND PRIZES

FOR the first time since the British Amateur Tape Recording Contest was inaugurated in 1957, the "Tape of the Year" has been produced by a tape recording club.

An eight-minute composition called "Just by Accident," submitted by Mr. T. J. Devereux on behalf of the London Tape Recording Club, was placed first in the Clubs Section and then went on to win the supreme award.

It wins the Emitape Challenge Cup, the Amphlett Shield and the ten guineas cash prize awarded by this magazine.

Winners in other sections of the Contest are as follows:----

COMPOSITIONS—D. J. Garrett (with members of "The Mutleyphonic Workshop"), 186, Hunt Road, Tonbridge, Kent, with a 15-minute fantasy called "PUM 31."

DOCUMENTARIES AND REPORTAGE—R. A. Margoschis, of 14, Victoria Road, Mancester, near Atherstone, Warwickshire, who submitted a 10-minute recording, "The Battle of the Brook."

MUSIC OR SPEECH—Albert Pengelly, of 64, Union Street, Plymouth, with a recording entitled "Final Curtain."

ACTUALITY—Miss A. M. Goodwin, Tanlake Cottage, Buckland St. Mary, near Chard, Somerset, who entered a four-minute recording called "Blackbird with Chaffinch, in a Storm."

TECHNICAL EXPERIMENT—Denis B. Affleck, of 248, Park Road, Peterborough, Northants, whose tape contained "Experiments with Reversed Speech."

SCHOOLS—Pennington Junior Mixed School (Class 4a), Pennington, Lymington, Hants., for a tape describing "Life in 1801."

Pennington Junior School wins the **Grundig Challenge Cup**, but the runners-up in this section, Thurmaston Junior School, Leicester, ran the winners so close that it has been decided to divide the cash prize; six guineas to Pennington and four guineas to Thurmaston.

The Acos Cup for the best entry in either Music/ Speech or Compositions classes goes to D. J. Garrett.

The **Irish Trophy**, awarded for the first time this year, for the best entry in the documentary section, goes to Richard Margoschis.

The **Wyndsor Gold Medal** for the best technical production is awarded to Albert Pengelly, for his winning tape in the music section.

Tape Recording Fortnightly ten guinea awards go to The Mutleyphonic Workshop, R. A. Margoschis, Albert Pengelly, Miss A. M. Goodwin, Denis B. Affleck and the London Tape Recording Club.

Apart from the very highly commended runner-up in the Schools section, three other tapes in the Contest were very highly commended by the judges and their entrants will receive special certificates.

They are:-

Robert H. Rendle, of 3, Sydall Crescent, Bramhall, Cheshire, for a documentary tape called "Jodrell Bank —Britain Leads the World";

Norman Paul, of 41, Woodland Rise, Muswell Hill, London, N.10 (last year's "Tape of the Year" winner), for a nine-minute dramatic piece, "Footsteps in the Dark" entered in the Composition section—one of the two stereo tapes entered this year.

Dundee Tape Recording Club, for a feature tape entitled "Sound Enquiry."

The entries were judged in a private session at the Hotel Russell, London, earlier this month by Jo Douglas, Timothy Eckersley, Assistant Head of Programme Planning (Recording) at the BBC, Stephen McCormack, Programme Controller of Anglia Television, Alan Stableford, Chairman of the Federation of British Tape Recording Clubs and Douglas Brown, Editor of *Tape Recording Fortnightly*.

Miss Mary Somerville, pioneer of BBC School Broadcasts in this country, was prevented by illness from being present.

Special winning entries' tape to be produced

The awards will be presented at a special party at the Cafe Royal, London, on Saturday, August 26, to which winners, judges and representatives of the industry will be invited.

Earlier the same day, Messrs. E.M.I. Sales and Service will be hosts to winners and judges at the annual Emitape Luncheon at the Savoy Hotel.

There will be no public playback of tapes this year. It is hoped that some extracts may be heard in the BBC Network Three programme "Sound" when it resumes in the autumn.

But plans are being made to issue a tape later this year containing the seven

winning tapes in their entirety, plus extracts from the judges' comments recorded at the time of the actual judging.

This tape will be in the form of a magazine programme about the British Amateur Tape Recording Contest, with linking narrative and many illustrations, and it will be invaluable to competitors in future contests, as well as of unique interest to those who have entered in this year's event.

Fuller details, including the price, will be published as soon as they are known.

From the seven winning tapes in the British Contest, the organisers will select six for submission as the British entries in the tenth International Amateur Recording Contest (CIMES), which will be judged in Berlin in October.

Below we print detailed information about the winners and the equipment they used:

T. J. Devereux, of 26 Nevern Place, Earls Court, London, is aged 27 and has been recording for six years. He is an artist-illustrator, whose work has been published in *Tape Recording Fortnightly*, and whose hobbies are script writing and science fiction.

(Continued on page 34)

Using a tape recorder to add

HIS summer a record number of L people will be using cine cameras -and tape recorders. If you have already linked the two activities I hope you may pick up a few tips from these articles; if you have not then I hope that my words will encourage you to " have a go." It is not so very difficult, and the methods I propose to discuss are considered from the viewpoint of an amateur, for that is precisely what I am in respect of both filming and recording. The effort involved in this work-and don't think that you can do it without some effort-is well repaid each time you see your film projected and, by means of your tape recorder, hear its sound track, whether it be simply background music, commentary or a combination of both.

METHODS OF SYNCHRONISATION

Neither filming nor recording can be called inexpensive hobbies, but the expense is what you make it. All enthusiasts put as much as they can into their hobby and, as a result, often find

BEAM

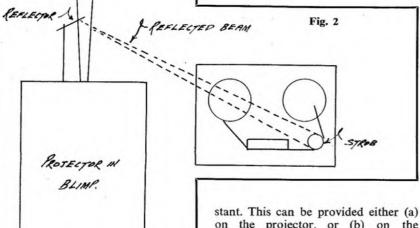
sound-track to film

difficulty in purchasing that extra bit of equipment which they require. You will have a cine camera, a projector and screen, and a tape recorder; now you may realise that you want that special little box of tricks which will link your projector and tape recorder to keep them in step, a process known as synchronisation (or just " sync.").

An excellent review of the different units available for this purpose appeared in Tape Recording Fortnightly, on June 15, 1960. Of course, they all cost money. For a few shillings and a little ingenuity you can, if you desire, adopt the method I use.

This involves the use of a small disc, divided into a certain number of black and white segments. When it revolves at a certain constant speed and is illuminated by AC mains light (which has a 50 cycle-per-second flash) the segments, or spokes, become clearly visible, and apparently stand still. This is known as a stroboscope (or strobe); it need be no more than a small piece of card with the required number of spokes drawn on it. (See Fig. 1.)

In order to use the strobe successfully it is necessary to have one con-



on the projector, or (b) on the recorder.

(a) The strobe can be mounted on one of the drive sprockets of the projector and the constant can be provided by the illumination-the 50 cycle-per-second flash of the AC mains.

(b) This is the method I prefer and use. The strobe is mounted on the recorder and its speed is constant; it is illuminated by light from the beam of the projector reflected on to it by a small mirror. A small piece of thin glass is used as a mirror-I use a 2 x 2 in. cover glass -and can be mounted on an adjustable bracket fixed on the front of the projector blimp. It reflects ample light for the purpose and yet does not interfere perceptibly with the light falling on the screen. (See Fig. 2.)

There are two ways of mounting the strobe on the deck of the recorder. In some cases (the Brenell Mark V is one) it is possible after removal of the head cover, to mount it directly on the capstan. It can be fixed to a short spindle made to be a push-fit into the hole in the centre of the capstan. It can then be removed when not required.

Where this is not practicable, a separate capstan can be mounted on a small bracket. This is then fitted on the deck, so that the tape can run around it at a point between the drive capstan and take-up spool. (See Fig. 3.) Such a capstan should be made of a material over which the tape will not slip-wood is very suitable. This latter method has the advantage that, by transferring the whole unit, the same strobe may be used on more than one deck. This is not the case where capstans of varying sizes are employed, as the different rpm will require a different number of segments on the strobe.

THE NUMBER OF SPOKES

The number of spokes on the strobe depends upon the frequency at which the light is flashing, and the number of revolutions per minute (rpm) at which the strobe is revolving. It is given by the formula:-

> Number of black spokes= Frequency per sec. × 120 r.p.m.

In the case of the projector-mounted strobe, the frequency per second will be 50 (that of the mains electricity), and the rpm is determined by the sprocket driving the film. It is possible to determine the speed of the sprocket simply by counting the number of revolutions it does in a given time, but to do this you must be certain that the projector is running at exactly 16 frames per second. This can be checked by using a measured loop of film, as described later, but a more certain way is to use the formula:—

Sprocket r.p.m. = 960

Number of teeth on sprocket

If you decide, as I suggest you should, to mount the strobe on the deck, then the position is reversed, for the rpm is the constant and the frequency of the light is the variable.

After drawing out your strobe you should check it in practice. First make up a loop of black leader film of exactly eighty frames and scratch a cross on one frame only. Run this through the projector, which should be at normal running temperature, and adjust the speed until the cross on the film flashes on the screen exactly every five seconds; your machine will then be running at the required 16 frames per second. Now adjust the reflector on the front of your projector to throw a beam of light on to the strobe turning on the deck. Theoretically, and if your calculations are correct, as the light from the beam hits the strobe it should suddenly appear to stand still, with the spokes clearly defined.

If the strobe appears to be turning clockwise it contains too many spokes; if it appears to be turning anti-clock-



To take rpm first, whether the strobe is mounted on the ordinary tape capstan or on an individual one, it can be obtained simply by counting the revolutions per minute (probably preferable in this case), or by the formula:—

$$r.p.m. = \frac{t \times 60}{pi \times d} \quad \text{where :}$$

t=tape speed in inches per second. d=diameter of capstan in inches. pi=3.1416

The frequency at which the light flashes depends upon the speed of the projector and the number of blades on the shutter of the projector. We know that the speed of the projector must be constant at 16 frames per second, and it is not difficult to count the blades on the shutter (it is situated just in front of the lamp) by turning the machines by hand. This shutter will revolve once for every frame projected; the frequency per second at which the projector beam flashes, therefore, is 16 times the number of blades on the shutter.

By using the above-mentioned formula you can now find the number of spokes required on your strobe. If it does not work out to an exact figure, take the nearest whole number. wise, it has too few. If such is the case, use trial and error methods to determine the correct number of spokes. Having done this, it is a good idea, if you can, to draw out your strobe to large scale and photograph it. The resulting print, made to the required size (about 2 in. diameter) will be much clearer than a small-scale drawing.




Fig. 1. A stroboscope

The main advantage of this method of synchronisation is its cheapness, but it also has the advantage of providing adjustment between the film and track. This can cover any slight error in the original synchronisation and any tape stretch which may occur. In addition, the two machines may be placed at different levels and some distance apart, according to the circumstances under which you are projecting, for there is no mechanical link.

An objection often raised is that it is necessary to have one hand on the projector control continuously. I find this is not strictly true; when my machines are properly warmed up I have been able to leave a half-hour film to run its entire length with hardly a touch of the control.

A word of warning: do not expect to obtain "lip sync." I think this is virtually impossible with this method, and I suspect that it must be extremely difficult, even with a mechanical link.

In my next article, I shall turn my attention to the film.

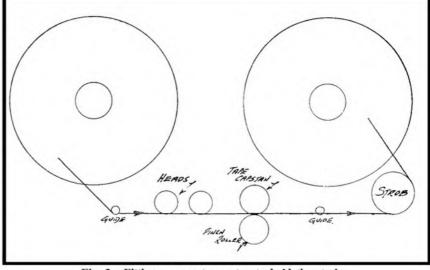


Fig. 3. Fitting a separate capstan to hold the strobe

SCHOOL TAPE CLUB

3. Lancastrian County Secondary (Chichester, Sussex)

The aim of this new series is to encourage schools interested in tape recording to form their own clubs through reading accounts of existing ones. Please let us know what you are doing.

"STAND by to record! Ten . . . nine . . . eight . . ." George Eld watches the second hand of his watch. Simon Frost stands ready to switch on the tape recorder. Raymond Oliver holds the gram' arm poised over a phrase of music. Outside the studio booth the announcer sits at a table on which stands "mic. 2." Grouped around "mic. 1," the boom microphone, stand the actors, holding scripts which have now ceased to rustle.

All eyes watch the red cue light. "Three . . . two . . . one . . ." Inside the booth George Eld fades in the music on the mixer, times it to the second, and fades it out again. Outside a second "The L.B.C. presents ' Magazine Programme ' light. . . . the third in the current series. In this programme you will hear . . ."

This is a typical scene in a local broadcasting station. However, it does not belong to the BBC. Indeed its members claim that it was putting out local broadcasts before the idea of local stations was proposed. For six years it has been serving the boys of the Lancastrian County Secondary School, Chichester, Sussex.

The Lancastrian Broadcasting Club was founded by Kenneth Methold, author of *Broadcasting with Children*, and is now a tradition at the school. On alternate Friday mornings, following the BBC's "Service for Schools," 700 boys expect to hear their own station broadcast, and are disappointed if examinations or other school business prevent them from doing so. Since its inception some sixty boys have passed through the

club, most of whom joined in the second year and stayed for Two of the ex-members are training to three or four years. become teachers and will eventually be running tape recording clubs of their own; others have joined the services as radio technicians; all have taken away with them a love of tape recording.

For the past four years the club has been run by Mr. Paul Groves, an ex-actor who trained at the Royal Academy of Dramatic Art. Having wide theatrical experience he has been able to help the boys put, what he calls, a "professional gloss" on their recordings. Under him they have learned such things as, expression, inflection, lengths of fades, and other technicalities which bridge the gap between the amateur, and the good amateur, broadcaster.

Broadcasts were originally recorded in a classroom, but it was found that by moving to the school stage a better quality recording could be obtained. A studio booth consisting of a timber framework with hardboard walls and a large glass panel was prefabricated and set up in the "wings" of the stage. This booth can be easily dismantled if required. It was found that by altering the position of the curtains, different backgrounds could be obtained for plays set indoors or outdoors. At present the equipment, bought from the capitation

allowance and profits from the school tuck-shop, consists of a Ferrograph tape recorder; a four-channel mixer; two Acos crystal mikes; gram; monitor speaker; four screened leads; a 12 ft. microphone extension lead; three sockets wired for microphones: cue lights; twenty assorted sound effects discs; and various manual sound effect devices, e.g., door knocker, bells.

The original design for the studio layout was by Mr. G. Wigens and is described in *Broadcasting with Children*. Mr. D. Hammond has acted as technical adviser for the past two years. Before entering teaching he worked in the research laboratory of Mullard Ltd., and the Radar Section of the R.A.F. He holds the Amateur Radio Licence. Under him



"Waiting for the cue." A disc sound effect is being used, with George Eld, Mr. Paul Groves and Raymond Oliver in the cubicle

some of the boys have learned to do minor repairs to the equipment.

The club has a nucleus of sixteen boys who are divided as follows:

Technicians: George Eld, Simon Frost and Raymond Oliver.

Actors: Paul Fraser, Keith Gompertz, Richard Hall, William Jutton, David Longlands, Christopher Morgan, Geoffrey Patterson, Trevor Roman, Michael Ross, Andrew Smith, Christopher Vidler, Peter Westgate, and Peter Woolgar.

Manual sound effects are shared by the actors-it's more fun that way-and other boys are called in for particular recordings. For instance, a skiffle group was co-opted to provide the background music for a play about John Brown, the American slave abolitionist, and to play a calypso in a magazine programme. Members of the school orchestra are sometimes called in for special effects, and volunteers are never lacking for crowd scenes. All recording is done out of school hours on Thursday evenings.

The most popular programmes are adventure plays, whether original, or adapted from books. Plays adapted from books in the school library are very popular. After this comes the magazine programme, which might consist of a good composition or story, selected letters written by classes on various given subjects, a musical item, and recorded sounds-to-beguessed.

The least popular, but nevertheless listened-to, are the serious programmes such as biographies or religious plays. Sometimes Mr. Groves. in his English lessons, requests boys who are good writers to write a script on a particular theme. Script writing is encouraged among the members. Those who have two scripts accepted do not pay the 2s. 6d, termly subscription.

The club looks back on its past six years internal broadcasting with pride. It has also gone beyond the bounds of its own school and exchanged tapes with Italy, America and Ghana.



Above, children of the Waterloo Junior School prepare a tape for a Commonwealth Exchange (see "Lazy boy" story opposite). Left to right are Andrew Tolson (producer), John Oxtoby (compere), Jill Brotton (commere), and John Robinson (recording engineer)

GEOFFREY HODSON edits the latest news — and comments

Audio-Visual conference described as "best ever"

 \mathbf{B} ETWEEN 600 and 700 educationists attended this year's Annual Conference organised by the National Committee for Audio-Visual Aids in Education and the Education Foundation for Visual Aids. By general consent it was the best ever.

In his report on a satisfactory year's work Dr. J. A. Harrison, Director of the National Committee and Education Foundation, laid particular emphasis on the information work done by the national organisation through Conferences, Courses, and publications. This information work would be aided by the investigation into research on visual methods throughout Europe currently being carried out by the National Committee on behalf of the U.S. Department of Education.

NEW AIDS CENTRE

The results of this investigation would also help to guide activities at the new National Audio-Visual Aids Centre which is to be operated by the national organisation.

Considerable interest was aroused by the session on "New Approaches to Language Teaching." A description of the use of the Tavor Aids system of French teaching (a series of filmstrips linked very closely to tape recordings) was presented with great humour by S. R. Ingram, who wrote on the subject in the July 12 issue of *Tape Recording Fortnightly*.

His talk was followed by an account of the use of the first permanent Language Laboratory in this country recently installed at the Ealing Technical College. This laboratory was designed and installed by the E.F.V.A. and uses Ferrograph tape recorders QUOTATION OF THE MONTH 'Twill be recorded for a precedent Portia, "Merchant of Venice," Act IV.1.218, Shakespeare

TAPE IN THE SCHOOLS

throughout. A fuller description will be given in the September 6 issue of this, and other similar installations. The promised discussion on the use of

The promised discussion on the use of the tape recorder in education did not materialise. After a lengthy session immediately before this item, delegates found the digestive resources of their minds and stomachs in inverse ratio to each other.

A number of tape recorder manufacturers were represented at the conference, among them such names as Brenell, Clarke & Smith, Ferrograph, and Specto.

Lazy boy starts tape exchange programme

A LAZY boy's suggestion gave a Yorkshire head teacher an idea which has led to the Waterloo Junior School at Pudsey winning connections with, schools in many parts of the Commonwealth.

The head, Mr. Gordon Pemberton, had children at his previous school writing letters to schools in Canada, the West Indies, Australia and New Zealand as part of a geography lesson. Eventually, one boy, who didn't like writing, suggested it would be easier to record the questions on tape.

"This apparently lazy idea set me thinking," said Mr. Pemberton. "I developed the basic idea and saw that it was full of educational possibilities."

Mr. Pemberton took his scheme with him when he moved to his present school; the children leapt at the idea. The tapes include local descriptions written and read by the children, music by the recorder group, poetry readings, samples of Yorkshire dialect, and singing by the school's four choirs.

Each year the school celebrates Commonwealth Day with an evening concert of singing, verse-speaking and country dancing in the local Town Hall. Part of the proceedings includes the rendering of their "Commonwealth Song", written and composed by Mr. Pemberton.

The Central Office of Information heard about this, and recorded the fourth year choir singing it. The C.O.I. also interviewed several children and the headmaster about their tape activities, and now copies are being distributed throughout the Commonwealth.

The Yorkshire children have also recently completed a tape which the Commonwealth Friendship Movement is offering to the Uganda Schools Broadcasting Service.

"The whole object of the exchange is for our children to gain knowledge of other Commonwealth countries while giving information on their own hometowns," explains Mr. Pemberton. D ID you remember to erase those BBC Schools broadcasts at the end of last term? If you didn't, I hope your conscience isn't too troubled as you laze on the beach, or strike off the umpteenth item from the wife's list of holiday jobs. No names, of course, but I have heard of a man who has stored two or three hundred of these programmes. Needless to say, he started some time before the relaxation of rules was introduced earlier this year.

What's the point anyway? Teachers are quite unanimous in their answers the sheer convenience of being able to play back the programmes when they like, and the important second point of allowing the class to hear the programme (or parts of it) two or three times.

But while we are grateful to the BBC for fighting our case for ns—and winning—we must remember that ultimately we would like permanent access to these programmes. Training Colleges have had this for some years in that they have been able to borrow gramophone recordings of selected programmes. In some cases too, they can borrow examples of children's followup work and tape recordings of their reactions.

T HERE are many good copyright reasons why this cannot be extended to schools, but having established the principle that copy recordings may be made for use over one term only, perhaps the way has been cleared for future extensions.

Not that the present term's grace is apparently as straightforward as it seems, however. A solicitor was telling me the other day that the copyright in a commercial gramophone recording used in a BBC Schools broadcast may belong to the gramophone company and may not be included in the details printed in the "Radio Times." It seems we still have to keep our fingers crossed.

* *

I some of the larger schools the actual act of recording a radio programme is presenting problems particularly when the radio receiver is locked in a room far away from the teaching rooms. Automatic time switches seem to be an answer, provided that they also disconnect the loudspeakers, too. We could do with some more information on this subject. A sharing of experiences would be most helpful.

À final point occurs to me. On the whole, I am not sold on the four-track machine in the classroom, except for storing archive material. School programmes obviously come under that heading, provided that your index system is reliable and accurate. How's your rev. counter these days?

DON'T have to search through the pages of my diary to find the most outstanding event, for I've been thinking of little else for weeks. Holidays. I'm one of those lucky people-I've yet to have mine. For a long while it seemed to be in the far distant future, and our much-talked over plans had no need for any immediate action. Now I'm stunned by the thought that we shall be on our way in less than a week and the time has come to turn our day-dreams into reality.

We're going up into the wild remoteness of the Scottish Highlands, a journey which to my romantic mind conjures up all manner of exciting prospects. Who could hear the tale of Glen Coe and remain unmoved? What of Macbeth and the spine-chilling incantations of the witches. The very name of Skye breathes the stuff of romance.

Two problems worry me. Firstly, shall we ever get there, and secondly if we arrive shall we be capable of



capturing at least something of the real spirit of the Highlands on tape? I want to record conversations with the local people, with farmers and crofters, with fishermen and weavers; I want to record the sound of the sea and the gulls, the wind screaming through the pines and the whisper of the burn as it bubbles towards the loch. Perhaps even the near-human cry of the young seal or the call of the deer. Shall we find anyone to sing folk songs for us in their native Gaelic? What prospects, what excitement!

A glance at the map left me wondering how there could be so few roads and so few habitations in such a vast expanse of country. Roads we must have because we're travelling by car; towns we shall shun like the very

NEW YEAR RESOLUTION

NO, I haven't got my dates muddled. I know quite well that this is not the accepted time of the year to be making Resolutions with a capital "R." To do the job properly they should be made around January the first-and broken definitely not later than January the second !

Why not, then, be different and make your resolutions in September and see if you can hang on to them at least until January? If you should succeed they'll by then almost have become habit and you'll be in real danger of finding yourself stuck with them

This isn't so silly as it sounds. Our recording year runs naturally from September on for twelve months, giving

three full seasons beginning with the autumn.

Think of all those things you were going to do during the summer-and didn't. Now is the time to resolve to do them during the autumn. The evenings will begin to draw in, so this is the time to plan your winter activities. How about the tape club that you were going to join but never quite got around to? September is the time to join when all the members will be back from their holidays and discussing future events.

If you want new equipment, now is the time to buy. You're more likely to get a bargain at this time of the year than later. Don't forget the Christmas shopping season starts as early as October! I can think of dozens of New Year Resolutions to make, and every one of them stands a much better chance of successful survival for being made on my own private New Year's Day, September 1st.

as to the probability of our arrival are almost certainly unfounded, but I'm afraid that Susie, our little Morris Mini-van is going to be strained to her well-oiled limits. The poor old gal has to transport five of us, and our eldest son is as big and as heavy as his father. But she also has to be loaded with a mountain of camping gear. Luckily the recording equipment

devil as we're planning to camp at

night in the wilderness. My doubts

will be featherweight by comparison; a couple of Fi-cords with spare batteries, tapes and microphones. I think we'll take a single folding microphone stand and extension cable as well as a ribbon microphone just in case we are able to record any vocal or musical performances indoors. Two cameras with all their accompanying paraphernalia and a good pair of field glasses will complete the technical side of our expedition. I nearly forgot a most important item-my typewriter!

Seventeen times around the earth in twenty-five hours. That's the startling achievement of Major Gherman Stepanovitch Titov the Russian cosmonaut. With Jennifer on a fivemonth voyage to Australia it seems that journeys are in the fashion and our own fortnight in Scotland could appear by comparison to be no more than a sedate family holiday in the best suburban tradition. I can envy Jennifer and I can acknowledge the magnitude of the Russian success, but neither can turn my mind from the road to the isles and all that we hope to find at its end.

 Generator on for twelve months, giving
 How about it?
 to find at its end.

 Image: A start of the start we hope to find at its end.
 to find at its end.

 Image: A start of the start we hope to find at its end.
 to find at its end.

 Image: A start of the start of the start of the start is the start is the start of the start is the start of the start is the start i



JENNIFER

THERE'S something very fascinating about taking a peep into other people's lives; is it because the grass on the other side of the mountain is always the greenest? I first different terms is always the greenest is the second secon mentioned Jennifer to you a few weeks ago and since then I've been trying to persuade her to talk to me for a "Person-ality of the Month" feature because I felt sure she had an interesting story to tell.

Jennifer is a very quiet, finely-spoken young lady who up to now has spent a great deal of her life travelling. Born in this country she went to Canada when very young. Perhaps this very first journey at an impressionable age was responsible for awakening in her the divine discontent of the inveterate globe-trotter. At all events she turned up a few years later in Australia then slipped back to England for a while, fitting in a couple of transatlantic voyages on the quiet and finally stepping ashore at Southampton last December. I found the exact sequence of trips rather confusing, but not half as confusing as my reception at her home in Barnes.

The front door was open, a stream of people coming and going. From inside the house issued a babel of French, German and Italian voices. For a moment, bewildered by the activity around me, I wondered if I had arrived at the right address when to my relief Jennifer's quiet and unmis-takably English voice filtered through the din. "I'm so sorry about all these people, but they're actually

just leaving. Do come in!"

As we made our way upstairs she explained. "We have a friend here who's brought along a German boy; he seems to have found himself some Italians and the boy; he seems to have found himself some Italians and the only common language amongst the whole crowd appears to be French which is a pity because I'm not very good at it. Anyway, don't worry because they're all of them leaving tonight for Spain. Do sit down and let me take your coat." I found myself in a large, comfortably furnished lounge on the first floor. A pair of massive speakers were correctly positioned at the far end of the room and between them stood the most costly array of privately owned equipment I've seen

the most costly array of privately owned equipment I've seen for many a long day. The Telefunken M24 is a machine I've dreamed of, Jennifer actually owns one. I didn't recognise the next machine at first glance, but that was hardly surprising when closer examination showed it to be an Ampex. I've not even dared to dream of equipment on that exalted level!

Ingeniously the Ampex deck had been fitted into a dinner waggon together with a Leak stereo control unit. The main amplifier stood on the lower shelf of the waggon. Jennifer deftly whipped out a number of plugs and showed me how the whole outfit could be wheeled about to any position. "This," I exclaimed, "is wonderful! But where does the

gramophone fit in?"

Over in the corner of the room stood an ancient, clockwork portable, its winding handle in position all ready to go. Jennifer laughed.

"As a musician I'm terribly particular about every aspect of sound quality, which is why I buy the best equipment I can afford. But when I really want to relax I put on an old 78 on the gramophone and really enjoy the absolutely beastly noise that comes out. Even its speed is hopelessly wrong but it doesn't matter. I can recommend it as an antidote for the hi-fi blues!"





Perhaps my fi isn't quite as hi as Jennifer's that I need such drastic treatment, for I was impatient only to hear what results she could get from this glittering array of recorders. Sensing my curiosity she put a tape on the Ampex and we sat back to listen.

My own equipment is all monaural and I've tended to treat the stereo fans with more condescension than understanding. But now I was listening to full-blooded stereo of such soulsearing brilliance that it left me quite breathless. I'm converted and convinced!

When I could tear myself away from this superb repro-duction Jennifer began to tell me about herself and of her travels. She told me how she had studied music in Australia and now composes in her spare time. At present she's working on a study for the flute.

Her interest in tape recording has been stimulated by an intense desire to explore the fields of electronic music and *musique concrete*. Already she has started painstakingly putting together the beginnings of her ideas, and she showed me one short length of tape with more than a hundred splices in it.

But other things were on Jennifer's mind that evening and it wasn't very long before another story came tumbling out.

She began almost apologetically. "I'm so glad you could come along now because it might have been too late in a few week's time. You see we've just been offered a passage for Sydney as working passengers aboard a three-masted schooner and we've got to make up our minds now because she sails before the end of the month."

gestured towards all the recording equipment.

"But what about all this? And what about your work?" "Oh, that's easy. If we go I shall take the lot and one of my two pianos as well. This ship has a sixty-foot saloon and we're told we can take up to ten tons of luggage if we want to

Jennifer went on to explain how her husband had answered an advertisement in a newspaper and following an interview with the owner they had been offered the chance to join what with the owner they had been offered the chance to join what I'm quite sure is going to be a simply wonderful trip. The journey is expected to take anything from three to five months and most of the time they hope to be under sail. Aboard will be eleven men and four women. They plan to make an easy start under "steam" (diesel) to give the novice sailors a chance to literally "learn the ropes." Jennifer's main concern at the moment is to check on the power supply on board because she has great hopes of using her equipment on the way. " I shall compose in any case," she added. "I'm so excited and thrilled when I think of all the possibilities—in fact I dare not think too much in case any last-minute snags prevent

dare not think too much in case any last-minute snags prevent us from going."

What a story that will be when she finally arrives in Sydney, and what an adventure she will have had.

TELEVISION PICTURES ON STANDARD TAPE PART 1

A REASONABLE PICTURE CAN ALSO BE CONVEYED VIA THE TELEPHONE OVER A CONSIDERABLE DISTANCE

THE equipment outlined in this series of articles will cover the more modest requirements of the amateur enthusiast who is anxious to record visual images on magnetic tape. There are, of course, further interesting experiments that can be carried out, the most obvious of these being transmission of these images over radio paths. The common domestic telephone line should, however, not be overlooked

The common domestic telephone line should, however, not be overlooked and preliminary experiments have shown quite a reasonable picture can be conveyed via the telephone line over a considerable distance. No direct access is required to the wires, of course, as reasonable results can be obtained by placing the handset microphone near the loudspeaker of the recorder which is " playing" the picture back. Conversely, at the other end the ear piece is placed near the receiving tape recorder microphone.

At the present time no experiments have been conducted using the inductive pickoff which rests at the rear of the telephone and feeds directly into the tape recorder. The use of the latter system would, of course, provide far superior results as diaphragm resonance in the receiver handset is avoided.

Experimenters keen in pursuing the subject more fully are recommended to consult a little booklet published by the British Amateur Television Club entitled "Slow Scan Television" by the author. This is available from the Club Secretary, Mr. D. S. Reid, M.A., 21, Silverdale, Sydenham, London, S.E.23.

In addition to the information outlined in this series of articles, the booklet contains details which will enable the interested amateur or experimenter to construct a slow scan pattern generator and a de luxe monitor or reader which is able to receive either AM or FM picture information.

+ 325 V REG. 120K 68 K 75 K 75 K IW 6SN2 LINE GAC7 6AC7 FIELD FREQ FREQ 100 K ß IOOK .01 \sim P LIN . IM IOM .05 ≷ 220K ₽ 41 100 K ≸ 47K IOOK S 25 K 1220 K 47 K Ş ₹ 47 K BOK 150 ≩ ≩ 2 W 1. 6H6 6 HE 47K 2w s .002 220K .002 4705 () (0 FIELD SAW TOOTH FIELD TRIGGER LINE TRIGGER LINE SAW'TOOTH FIELD INPUT INPUT OUTPUT OUT PUT DRIVE (NOT USE) Fig. 1. A common time base is employed for both scanner and monitor

WHILST the prime object of this short series of articles is to provide keen tape recording amateurs with a means of building their own equipment for recording images on domestic tape it will be necessary, at the outset, to deal with the mechanism of producing images, and it is to this end that Part I is devoted.

Early experiments to be described in this article are considered the starting point to the programme of image recording. This approach will allow the experimenter to get the "feel" of slow scan and enable his first efforts to bear the maximum fruit with the minimum of outlay.

Such a closed circuit equipment was illustrated in the December 14, 1960 issue of this magazine.

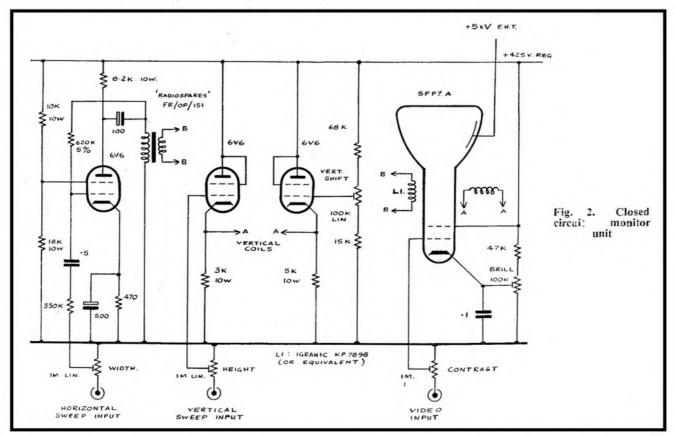
It can be seen that the scanner and rack monitor employ identical cathode ray tubes. Identical circuitry is also employed. The use of a P7 double lay phosphor screen for scanning may be somewhat confusing; however, the photo electric multiplier tube 931A has a

maximum spectral response at 4500a° which is very sharply discriminating in favour of the flash, and not the afterglow, of the 5FP7. For For readout the tables are turned, and the flash is suppressed by means of an orange/yellow filter er made Cinemoid," of a sheet pigmented gelatin filter commonly used in theatrical lighting.

Two scanning optical schemes may be employed, the simple and most common being the scanning of photographic slides or negatives by trans-mission of the focused scanning raster through the variable density translucency. A simplified approach to this is. of course, the placing of a photographic negative or slide directly over the face of the scanning tube. Due to considerable colli-

TELEVISION PICTURES ON STANDARD TAPE [PART 1]

You can record a television signal on your domestic tape recorder and "playback" a very acceptable picture. In this series of articles J. A. PLOWMAN, the first man in this country to build the necessary equipment, describes its construction.



mation error, however, the latter system would not be recommended except for the crudest of experiments.

Although slightly more complex, the most versatile system is the use of scanning by reflection. In this respect, the biggest advantage is, of course, that slides do not require previous preparation, some matt white postcard stock and a 2 or 3B pencil being the only requirements for the production of captions limited only by the artistic capability of the experimenter.

Transparency scanning, unless folded optically, tends to produce a rather long device. In view of this fact, added to the desirability of mounting the optics vertically in the rack, scanning by reflection was employed. The system illustrated scans the maximum of a postcard allowed by the 4:3 format, and results in an extremely compact assembly.

A common time base is employed for

both scanner and monitor, see Fir. 1. A phantastron circuit is employed for both line and field saw-tooth generators although excellent results have been obtained by using thyratrons in conjunction with devices linearising the sweep (see de luxe monitor circuit). The circuits utilise cathode follower outputs, and no difficulty was experienced from the loading of two identical amplifiers.

the loading of two identical amplifiers. The only P7 double layer screen cathode ray tubes readily available are the magnetic 5FP7, 7BP7. These tubes are cheap and in plentiful supply from Government surplus stores, although the penalty of power consumption of the drive circuits is considerable. An alternative tube, rarely available, is the CV838-5CP7A, an electrostatic device, far easier to drive, but suffering, nevertheless, from considerable screen curvature and an embarrassing overall length. More recently, a number of 3FP7 electrostatic tubes have become available. These would normally be considered too small for scanning use.

The line and field time bases are free running for closed circuit experiments; their long-term stability, however, is very good and drift over several hours is negligible. The use of regulated power supplies mitigates the likelihood of hum bars appearing on the scanning rasters, and in view of this, sweep locking to mains was found to be necessary.

Both scanning amplifiers, being identical. can be described together. Each chassis requires three valves.

The line amplifier is a single-ended stage employing a 6V6GT transformer coupled to the line coils of the scanning yoke by means of a standard domestic frame output transformer. Gross nonlinearity would be introduced where the anode current of the valve is passed through the transformer primary, due to

(Continued on page 25)

Getting a good piano balance is not too difficult says ALEC NISBETT, provided you know what to listen for. You need a room of the right sort, a reasonably good piano, at least moderately good equipment-and (perhaps rather surprisingly) a good pianist. But the main requirement is a pair of ears . . . YOUR ears.

THE first necessity with any balance is to know what sounds you want, and what you wish to avoid. So let's define these various sources for the piano. (I shall be dealing primarily with the grand, but this section applies equally to uprights.)

1. Wanted direct sound. This is not, of course, the sound radiating from the strings—mechanical coupling between a string and the air is very small—but that radiating from the soundboard. So the required sound is the full range of tones (from bass to treble and including harmonics) that the soundboard is radiating, plus the transients that occur as the string is struck—but again, as modified by the soundboard.

2. Unwanted direct sound: hammer (action) noises; pedal operation noises; pianostool squeaks, floor thumps, etc.

3. Wanted indirect sound: reverberation.

 Unwanted indirect sound: severe colorations.

5. Unwanted extraneous noises.

There are two basic types of piano balance. One is the "natural" balance, which uses the studio acoustics for reverberation; and the other uses a close balance

PROBLEMS OF BALANCE - 3 PIANO

and artificial echo. For most purposes the first of these will be preferable; the second is used largely for the case where the piano is being mixed into a multi-microphone balance, or where the studio acoustic is totally unsatisfactory, or for cases where you wish to emphasise the percussive effect of piano action rather than blend the transients in.

The closer the balance is, the more difficult it will be to control the sound; transients will easily overload and distort. With a more distant balance reverberation modifies the quality considerably and either a wider dynamic range may be recorded, or the overall level can be raised without increasing the risk of peak distortion correspondingly.

Circumstances (and the listeners' taste) vary so much that it would be unwise to be to specific about the best distance for your microphone.

The balance to listen for is one where you get plenty of reverberation—but not so much that the sound becomes muddy or coloured.

But the most favourable distance will in any case depend on the type of microphone



Semprini at the keyboard. A Neumann KM54 condenser microphone is being used here for speech. The polar diagram for this microphone is roughly cardioid —so it will also pick up a fair amount of sound from the piano; and the balance between the two may be satisfactory from the point of view of level. However, the quality of the piano sound will be tolerable only for short periods, and as soon as the "speech-over-music" is finished it will be better to crossfade to a more orthodox balance, if a transition can be made satisfactorily. Also, as it's so easy to pick up vibrations through a microphone stand of this sort, a suspended microphone would be preferred for a sound radio balance

you are using. If you are so lucky as to have a choice of microphones of reasonable quality, you should take one with a polar response suited to the acoustics of your studio. If the room is relatively dead (e.g., a normal domestic living room) an omnidirectional microphone may be used. But if the piano is in a music room or a public hall, or in fact any place where the acoustics are fairly lively, a bi-directional microphone such as a ribbon will be preferable.

When you are trying out your balance. listen also to check that bass, middle and top are all present in their correct proportions, and sound as though they are in the same perspective. With certain concert pianos the problem is to get rid of some of the bass. To do this a ribbon microphone may be placed at the tail of the piano (i.e., the end furthest from the keyboard) and angled to point towards the middle or upper strings. In most other cases the microphone can be moved round to the belly of the piano or to the top of the keyboard.

And it should of course be at such a height that it can "see" the strings (or rather, the soundboard). Though if this is inconvenient you may perhaps get a good balance by reflection from the lid, or even, if you have no carpet down, by the first reflection from the studio floor.

When a directional microphone is used, it is generally angled so that it picks up reverberation roughly equally from the three main dimensions of the room; and also a central position is avoided—which would seem to be justifiable on the grounds that in the middle of the room the even harmonies of the eigentones (the basic resonances of the room) will be missing. However, such simplifications tend to give an inadequate picture of the behaviour of sound in small rooms: much work remains to be done on this highly complex subject. In the meantime the only guide is trial and error. And if the sound is wrong wherever you put the microphone it will sometimes help if you move the piano!

And if the sound is wrong wherever you put the microphone it will sometimes help if you move the piano! From the amateur's point of view the question of position has a more practical aspect; having no professional extending stand or boom, how is he to mount his microphone?

Chairs and other movable furniture will generally be the wrong height for a direct balance, though by piling things up you may be able to get results. Perhaps the answer will be to use a few pieces of string and suspend the microphone, or to build a homemade boom with a broomstick. The result will probably sound a great deal more elegant than it looks.

gant than it looks. But in any case, places like alcoves, bookshelves and so on should be avoided; so indeed should mantelpieces or any other positions close to the walls. (If a nearby reflecting surface cannot be avoided, the microphone should be placed dead-side-on to the reflected sound, otherwise there will be interference between the two signals.)

PROBLEMS OF BALANCE

In the studio a balance may be found by putting up two microphones in likely positions and making a direct comparison of the two by listening to each in turn. The better balance is retained and the second microphone moved to another likely position and so on until no further improvement is found.

For the amateur some modification of this technique will be necessary. But even if you have only one microphone and no mixer you can still make comparison tests by recording short snatches of various balances and playing them back (preferably identifying each position by speaking over the music). Retaining the best of these, try again with a few more positions. The attempts that sound the best should be cut —or re-recorded—close together; it is very difficult to choose between two fairly similar sounds separated by a long pause, or worse, a totally different balance.

So far I have been referring to the case where the piano is solo. But a second instrument or a singer can often be balanced on the same microphone without too much difficulty. In many cases it will be best to get a good piano balance first and then place the second source accordingly: more balance test recordings will be needed for this, of course. It may prove necessary to have the piano lid in its lower position: but apart from this, you should find that if the musicians themselves are doing their own job properly, your problems will be half solved before you take your microphone out of its box. Remember, by the way, that two musicians often need to be able to see each other's faces, as well as your microphone.





BBC photographs

The studio manager angles the microphone used for a concert balance of the piano. This position will give a satisfactory ratio of direct to reflected sound

A slightly more tricky balance is one where the pianist himself also speaks or sings. In many cases a singer will wish to take advantage of the opportunity to use less voice than would be possible without a microphone. A more "intimate" effect is achieved, but at the expense of losing the internal balance between sound sources. Here a suspended microphone becomes essential. If a ribbon microphone is used, it should be placed about twenty inches from the singer (as for a speech balance) with its dead side towards the soundboard of the piano. It may be in front of the singer (tilted down), or round to his right. And if you find you are picking up an unidentifiable clicking noise, it could be finger nails tapping on the keys (yes, this can happen, and did quite recently in a balance of my own!). If you have a "uni-directional" ribbon

If you have a "uni-directional" ribbon microphone, use it in the same sort of way as a normal ribbon microphone. An omnidirectional microphone, on the other hand, will require a much closer balance of the voice, in order to discriminate against the piano.

The problems which arise with an upright are, essentially, just the same as those of the grand. Listen out for each of the wanted and unwanted sounds that I have listed, again watching particularly to see that the balance remains the same over the whole scale (although in some cases—for a lighter style of music—you may prefer to have "not too much left hand").

Lift the lid and try the microphone somewhere on a line diagonally up from the pianist's right ear—a good balance can generally be found in this position. But remembering that it's the soundboard that

Bringing the microphone down over the strings for the type of balance favoured in light entertainment productions. A "tight" sound is obtained with adequate separation from other instruments. Artificial echo can be added. is radiating, an alternative is to move the piano well away from any walls and stand the microphone on a chair at the back.

Of course, it goes without saying that you need only one microphone for a piano balance . . . or does it? I have heard recordings using as many as three microphones for a really close sound (with "echo" added); and a two-microphone set-up in the Concert Hall of Broadcasting House was one of the most pleasant and naturalsounding balances I have ever come across. For that one, the main microphone was at the normal tail position, and the second microphone, rather closer, was in the curve of the piano, pointing across to the bass strings--adding a little more clarity to that end of the spectrum.

POSTSCRIPT: A problem which sometimes crops up: you've made your recording and it sounds as though the sustained notes are wowing. You know the recorder is O.K. . . . so what is the cause? And what can you do about it?

Well, this sort of thing happens because, during the decay of the reverberation, energy flows back and forth between various resonant modes. If you make a loop of tape you will find a marked change of tone colour at the joint; and it can easily happen that the volume before the joint is greater than that after—in fact, your loop will sound no less natural if you play it backwards!

Solution: try another balance. In extreme cases try another piano in another studio. In a room with inherently poor diffusion, movement of the microphone may produce a marked improvement of the sound. But in a larger studio the eigentones would be lower, and resonances more evenly distributed throughout the audio range.

Stereo Notes

By D. W. GARDNER

INSTALLATION and servicing are usually treated as separate problems, but now that stereo is with us the distinction seems less sharp. The whole matter of effective functioning is no longer covered by bringing the equipment home and letting it go ahead until something breaks down. Expert advice and help is invaluable at the start, and an expert opinion on the standard of functioning is necessary periodically if you are to get the quality of reproduction that you originally paid for, all the time.

For this reason, I like the sound of the movement now current in America to provide "high fidelity doctors", operating individually or in small groups. They seem to be primarily devoted to servicing, but in view of the importance of correct installation in the case of stereo the system should serve equally well in that field, too.

The tendency is to make a service charge of something like five dollars for each half-hour in the home (plus one dollar for the first half-hour) and four dollars per half-hour for work carried out at the service workshop.

Many retail organisations in this country provide excellent servicing facilities, but many others are unable to cope satisfactorily with every branch of tape and disc servicing as well as television repairs. What is more, the servicing standard may suddenly change for the worse, or better, for no other reason than a change of personnel.

The situation is entirely different when servicing is the entire preoccupation of an individual or a group and their livelihood depends entirely on their public reputation in a given technical field.

Servicing which might be carried out in the home includes the tracing and eliminating of hum and noise, demagnetising heads, checking stylus wear and pressure, and checking for any general falling off in response. At the installation stage the engineer could check speaker and amplifier matching, phasing, speaker positioning, connections, and so on.

A few technicians specialising in various departments could run a first-class laboratory given an initial capital sum for testing equipment. What is more, it would be in the interests of the manufacturers to help well-managed groups as a means of checking the flow of machines that are returned to makers for defects that could be dealt with locally.

In particular I should like to see groups of this kind in all large towns with a public relations man hard at work plugging the importance of keeping audio equipment at maximum efficiency—and working also on the task of educating the public on the advantages of stereophonic sound.

A PRACTICAL GUIDE TO LOUDSPEAKERS

PETER R. MILTON CONTINUES HIS SPECIAL SERIES ON THE NATURE OF SOUND AND LOOKS AT THE CONSTRUCTION OF A LOUDSPEAKER AND ITS EFFECT ON SOUND WAVES

In the last article it was indicated that the frequency response of a loudspeaker could be divided into two well-defined parts. The performance in the region where the entire surface of the cone moves in the same phase is fairly easy to predict, but at high frequencies there are times when the movement of the cone bears no apparent relationship to that of the voicecoil.

A simple experiment which has been described previously will illustrate this. Take a piece of card such as a record sleeve, and hold it at one edge. Move it from side to side gently and note that the card moves at a complete unit. As the rate of movement is increased it will be seen that at first, the far edge will tend to remain stationary. After that the centre will remain still, the opposite edge moving in antiphase to the "driven" edge and any further increase in speed will result in an absolutely random motion of the paper, followed by complete exhaustion.

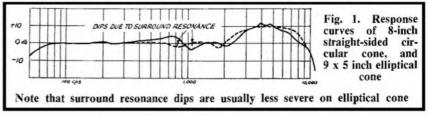
It is not reasonable to expect a thin and light material to be absolutely rigid and in fact if it were so, the fall in power due to the levelling of the radiation resistance curve would prove to be embarrassing.

A non-rigid diaphragm can be considered to be composed of distributed elements of mass and stiffness with a mechanical behaviour similar to that of an electrical transmission line. An impulse imparted at the neck of the cone travels outwards and is reflected back from the edge towards the centre where it tends to cancel or assist the outgoing pulses to a greater or lesser extent, depending upon their relative phases and amplitudes. The amount of attenuation of the reflected pulses is dependent upon the resistive losses due to the friction between the fibres and the power radiated as sound.

The effects of reflections are most serious when they arrive exactly in phase or antiphase. Standing waves are then set up, causing the surface of the cone to vibrate in set patterns with definite stationary regions (nodes) and regions of maximum vibration.

These effects are most noticeable in the case of a simple straight-sided cone because the reflections all arrive at the same time, causing a large peak in the frequency response. An elliptical cone spreads this peak over a wide area giving a much smoother result. (Fig. 1.)

Transmission line theory suggests that in order to eliminate standing waves it is advisable to employ a correctly terminated line. Thus neither a completely free edge nor a fixed one is completely satisfactory, except in certain circumstances and it is the normal practice in high quality loudspeakers to fit a foam plastic surround or to treat the corrugations in some way with a resistive impregnation. This has the added advantage that the



A PRACTICAL GUIDE TO LOUDSPEAKERS


resonance due to the cone surround itself and the consequent colouration of the output is considerably reduced.

It should be mentioned that the untreated straight cone can serve a useful purpose by providing an illusion of a good high frequency response and at the same time avoiding the reproduction of distortion which might be present in the signal.

The natural resonances in the cone structure can be observed by sprinkling the cone with a light dusting of french chalk or talcum powder and it will be seen that the powder will settle at the nodal points.

Radial or circular ribs can be moulded into the cone as required to help to control these resonances. A useful way of modifying the performance of a loudspeaker is to incorporate annular indentations into the body of the cone. These have the effect of dividing it into separate zones coupled together by predetermined values of compliance, depending upon the depth and formation of the indentation. The inner sections receive the drive direct from the voice coil as before, but the outer sections are effective at the end of a low pass filter. In this way the entire cone is driven at low frequencies, whilst in the upper register, the efficiency is increased because the mass acting on the voice coil is reduced, the outer parts being well decoupled. (Fig. 2.)

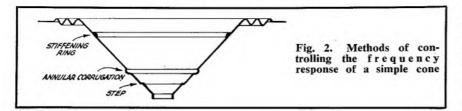
It is also possible to limit the frequency range of a loudspeaker by



which the force is applied by using a curved "profile." The profile is the side view of the cone.

At high frequencies the steep angle at the centre ensures that the drive to the cone is maintained, whilst the shallower outer portion is only operative at lower frequencies. The important feature of this principle is that only the correct amount of cone is radiated at any time and an excellent example of this is Goodmans 8 in. diameter "Axiette." (Fig. 3.)

The treble response of high quality loudspeakers is often improved by the use of separate high frequency cones cemented directly to the voice coil former. The bass cone is much softer



moulding indentations in the voice coil former just below the neck of the cone, providing, say, a sharp cut-off at 9,000 cps in order to avoid the line time-base whistle of a television set.

A smoother response is more easily obtained if the mechanical constants are graded instead of being "lumped" in the form of annular rings. It is possible, although rather difficult, to alter the thickness progressively but a better way is to alter the angle at than the "tweeter" and the greater cone mass together with the compliance at the cone neck provide a mechanical cross-over network.

Another very important variation which can be introduced is in the paper or other material from which the diaphragm is made. The mechanical properties of the paper depend upon the "stock" from which it is made and its subsequent treatment. With a given pulp it is possible to produce a very wide range of hardnesses by altering the lengths of the fibres.

A paper consisting of relatively short fibres is hard because of the closer knitting of the fibres. "Hard" and "soft" are not intended to describe the acoustic properties of a paper but are merely description of its texture. A useful illustration of a soft paper is blotting paper.

In general it may be said that the softer papers are useful where a restricted frequency range is required, and the harder papers with their greater strength and rigidity enable thinner and hence lighter cones to be made, increasing the treble range and the efficiency of the unit. The price paid for efficiency is often a certain raggedness in response, but careful choice of paper, profile, shape and size can result in a loudspeaker having any desired characteristic.

The real point of this article is in the last sentence. It is not enough to require a loudspeaker and fit the first one that comes to hand. The best results are obtained by deciding what is required and choosing the loudspeaker to suit the particular situation.

For instance, a loudspeaker which has a level axial response will not necessarily sound its best because the narrowing treble beam is spread through 360 degrees. The result will be an apparent deficiency in the upper register. A straight-sided cone with its otherwise objectionable peak is ideal in this application.


PIANO & FORTE Play Back Perfectly on

отсн

BRAND **MAGNETIC DAGNETIC DAGNETIC**

static, to give improved performance under any climatic conditions. The scotch Brand range of Acetate, P.V.C. and Polyester includes standard, extended and double-play tapes. So you can be sure of getting the right tape for the job when you specify scotch Brand.

ANOTHER (PRODUCT Made in Great Britain by Minnesota Mining & Manufacturing Co. Ltd., 3M House, Wigmore Street, London, W.1.



A PROLIFIC source for recording purposes is perhaps the choir in any form of its possible diversities, and even more encouraging is the interest and co-operation generally shown by choir members in recordings of their performances. The reason may be that a well-balanced recording gives them a good chance to hear the overall sound and their individual contributions.

A large number of able voices can cover a wide dynamic range and presents quite a recording problem, since at times a solo voice might suddenly be followed by a full-throated chorus; there might be either orchestral or organ accompaniment or even both to cater for, or only the piano.

The picture represents that choir with piano accompaniment, which is probably one of the more readily available arrangements for novices in this subject. Nevertheless, there is still a large repertoire ranging from sea-shanties and lullabies to small scale operas and oratorios.

To single out some of the recording problems with a large choir, firstly, the microphones cannot be put too close for the same reasons of the field pattern conditions as outlined in the organ article (August 9 issue); secondly, proper blending of the voices could be lost if microphones were placed close to cer-

MICROPHONE PLACING–10 **By Naomi Archer**

tain sections only; thirdly, the soloists should have a separate microphone or be situated near the main microphones, provided they are of the omni-directional type and suitably positioned for this purpose.

If the building is reasonably "dead" then the microphones can be taken with advantage some distance from the main body of the performers, bearing in mind that the piano will still require closemicrophones for introductions and interjections. Should the situation be reversed, considerable experiment will be required in using closer microphones in order to marry reverberation and blending of voices. This balance is obviously going to be more difficult to achieve, particularly in an attempt to record, for example, one of Mozart's canons in an empty church.

Sometimes though, a particular choral work requires the background and atmosphere of a church or cathedral to enhance the sound, and if a closemicrophone technique is used then almost certainly an "effects mic" (one placed further away to pick up echo, say half-way along or at the end of the nave) will be necessary and mixed in with the more personal effect of close voices.

One method is to pick-up all the direct choral sound in the hall and on returning home where there is more time to devote the whole attention to the question of balance, electronic echo—by means of a reverberation unit—may be mixed in to create cathedral magnitude ! A moot point, but it is often difficult to detect where original and artificial sound performances part company, especially in commercial recordings today.

Now let us consider a fairly straightforward recording of a small mixed choir performing in a very ordinary sort of church hall, there is a good piano, soloists, and the reverberation time is about two seconds at the choir end.

In the first case, the Choirmaster will probably not take too kindly to an array of floor microphones obscuring his view of the vocalists, although one floor stand may be permissible for the soloists. A microphone fixed in the roof or slung from a boom above the heads of the main choir would give fairly even coverage. If there is too much indirect sound pick-up from the omni-directional type, a directional microphone may be used, but raised a little higher in order to cover all sections, and fortuitously,

(Continued on page 28)

"TAPE" VISITS THE SOVIET EXHIBITION'S

Hall of Stereophonic Sound

MANY attempts have been made in the past to associate music and colour as a means of entertainment. The more successful of these have probably been those where the colour changes were produced by a human operator playing on some form of "Colour Instrument"; in fact, an elaborate electrical switchboard similar to that used in the theatre, with banks of dimmers controlling a number of sources of coloured light.

A good example of this type was seen at the *Daily Mail* Ideal Home Exhibition at Olympia earlier this year, where manual control of coloured light was used in a magnificent display of fountains, producing beautiful coloured patterns in sympathy with various recorded items of music.

A number of automatic devices have been produced in the past which would control coloured lighting equipment directly from recorded music without the aid of a human operator. The simplest of these consisted of three frequency selective amplifiers, one responding to low frequencies, one medium, one high, the outputs of which were used to control coloured light circuits of the three primary colours. An arbitrary decision determined which colour corresponded to which frequency band and some interesting colour patterns resulted. One of the difficulties of this simple

One of the difficulties of this simple system was that ordinary filament lamps take some time to cool down as the current through them is reduced, and so the equipment could not follow rapid musical changes. Furthermore, it was evident that the simple analysis of the music by frequency bands was not capable of producing as much light variation as was desirable if all the intricate variations of mood and tone colour of a large musical work were to be displayed.

work were to be displayed. The system of "Music in Colour" demonstrated at the Soviet Industrial Exhibition at Earls Court recently was more comprehensive than anything previously shown in this country, at least to the author's knowledge. Shown in the "Hall of Stereophonic Sound.", as an accompaniment to twin channel tape recordings, it was drawing large audiences during the period of the Exhibition.

The apparatus used was the outcome of over ten years' research and development. It consisted of an analyser, which produced a number of signals from the music output; and a computer, which processed the signals from the analyser, and produced further signals to control a specially designed group of coloured light projectors.

The audio signal, which can be either monophonic or stereophonic, is fed into the analyser section of the equipment, and this extracts two groups of signals. The first group is formed from informa-

H. BURRELL HADDEN reports on the Russian system of "Music in Colour"

"Music in Colour" was invented by Konstantin Leontievich Leontiev and developed by him under the direction of Professor Lerner in the Cibernetics department of the Institute of Automatics and Telemechanics of the Academy of Sciences of the USSR. Leontiev started work on the invention in 1953 when he was 22, and in 1957 the device was registered with the Soviet equivalent of the Patent Office. Detailed accounts of the equipment have appeared in leading Russian journals, and a book on the subject will be published later this year.

tion given by the instantaneous volume of the sound, and the rate at which this volume is changing with time. The second group consists of signals derived from information as to frequency content, frequency distribution over the audible spectrum, and the rate of change of frequency content.

of frequency content. The signals produced by the analysing equipment are then fed into the computer, which produces the control signals for the light projectors. The computer has been given the necessary information to enable it to decide which particular colour, or shade of colour, will correspond with the given musical tone colour. This information was obtained from a large number of psychological tests undertaken with the object of finding out what colours people associate with different sounds.

The colours used are not necessarily associated with particular instruments, but rather with the overall complex sound waveform.

The signals produced by the computer operate equipment controlling the intensity of illumination of a number of light projectors of different colours, and these different colours are mixed on the projection screen to produce the particular shade indicated by the music.

shade indicated by the music. A special high pressure "solar" lamp is used, giving an intense light, and the colours are produced by glass filters. The lamp is capable of being controlled very rapidly: in fact it can be switched 500 times per second if necessary. In this particular application it is not required to change from off to full brightness or full to off in a shorter time than 1/30 second. This, however, is considerably faster than would be possible with a normal lamp of 1,000 watts giving a similar light output.

The particular apparatus shown in London, although of considerable complexity, was not as comprehensive as the equipment used at similar concerts in Moscow. The Moscow equipment would have been too large and too complex to install in London. Because of this there was a tendency to flicker at times, which was rather trying on the eyes. The full equipment does not suffer from this effect. The sound equipment used in the Music in Colour demonstration consisted of twin loudspeakers, driven by a pair of 50 watt amplifiers. The amplifiers were fed from a professional stereophonic sound mixing desk, having provision for mixing five microphones, gramophone, and tape inputs, with two overall gain controls, one for each channel. The tape machines were professional models, which could run at either 15 or $7\frac{1}{2}$ ips. They were in fact used at 15 ips, and the frequency response of the whole system including loudspeakers was 40-15,000 cps flat.

In fairness one must say that the sound quality, in spite of the good equipment, was not as good as some demonstrations that have been heard in London, but the overall effect of Music in Colour was very interesting indeed.

Aurora Borealis

COLORSOUND, described as a revolutionary idea in home entertainment, will soon be introduced into this country by Bonochord Ltd., the electronic and acoustic engineers. Similar to the system described above, Colorsound is an interpretation of music or speech in the form of light patterns. It is the invention of an American electronics expert, Mr. Royal O'Reilly, who worked for a time in Alaska on the DEWLINE early warning system.

Up there, he and his friends used to while away off-duty hours watching the Aurora Borealis to a background of stereophonic gramophone records. They found it unusually soothing or stimulting, depending upon the music and the colour combinations, and this set the seed of an idea in Mr. O'Reilly's mind: to bring those strange waves of light seen in the Aurora Borealis into the home artificially.

(Continued on page 28)

TV Pictures on standard tape

(Continued from page 17)

the combination of abnormal frequency and limited primary inductance.

Parallel feed is, therefore, used, and the anode of the valve coupled to the primary via a blocking capacitor which can safely be of the electrolytic pattern, due to the low DC resistance of the transformer primary being able to handle any small leakage present. Fig. 2 gives the details of the monitor unit.

In addition to parallel DC feed, considerable AC voltage feedback is applied to the value, resulting in extremely satisfactory linearity. The penalty is, however, a rather high HT rail to overcome the IR drop encountered in the anode and screen feed resistors.

The equipment described is operating at an HT rail potential of 425 volts, which allows a slight reserve. Performance, as regards linearity and amplitude becomes marginal at about 390 volts HT rail.

A further two valves—both type 6V6 are used as cathode followers to feed the high impedance field coiks of the scanning yoke. The "active" valve of these two is direct coupled from the phantastron output, whilst the circuit is completed by a "lazy" arm, merely providing small shift potentials by operation of the "vert, shift" control.

The total consumption of each sweep amplifier unit is rather high—about 120 milliamps at 425 volts HT—the consumption being slightly reduced at 390 volts, but still exceeding 100 milliamps. If the circuit constants are adhered to, sufficient amplification is available to produce a raster 4×3 inches upon the face of the SFP7 monitor. A slight reduction in amplitude of scans is desirable for the scanner tube, as the size quoted above has slight cut-off at the corners due to tube face limitations.

The scanning unit contains a further valve, a double triode (see Fig. 3). This is required for "dotting" or "chopping" the scanner electron beam into a very large number of points too fine to be discernible to the eye. This provides a means of modulating the electron beam into high frequency pulses of light. The use of dotting techniques allows the signal from the photo-electric multipliers to be amplified simply and effectively without recourse to DC amplifiers or complicated modulators.

Two stages of pentode amplification provide more than adequate gain, and the output of the second pentode stage is fed directly to two Cockroft voltage doubler circuits in parallel, one positivegoing and the other negative-going.

The amplifier/rectifier stages are contained in the optical unit, as are the two photo multipliers and optical system (see Fig. 4, Part 11).

As an approximate guide, at maximum scanner brilliance, and with the lens aperture fully open at F/2, about 80 volts DC is obtainable from either rectifier/doubler, across a load of 1 megohms. This figure was obtained from a plain matt white reflection surface.

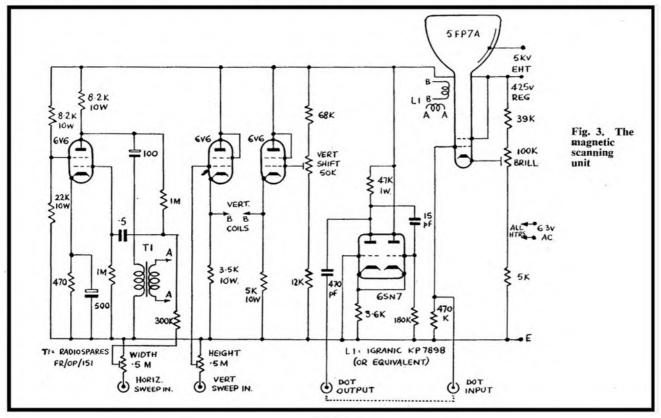
A word about the lens. The one employed by the writer is an F/2 Summitar, which is more than adequate for the job. It should be remembered, however, that a good lens is essential; it should be at least achromatic, preferably astigmatic, and have a reasonably large aperture.

High brilliance levels to counteract the disadvantages of a small lens defeat the higher resolution capability of the system by producing a larger spot. Higher amplification to counteract the same shortcoming can spoil the signal-tonoise ratio.

Whilst the type of line and field sweep generators are probably familiar to the average amateur, one or two points are worthy of note, namely, the use of a cathode follower output to provide a low impedence discharge path for the anode to grid decoupling capacitor as well as providing an extremely low output impedance. Another slightly unorthodox feature engineered into both time bases is a method of frequency variation. Normally, the method used is a variation of series "R" between the phantastron grid and the HT rail. The potentiometer method used precludes the use of extremely high ohmic value potentiometers and, due to this, provides long-term stability of a slightly better order. Sync or trigger isolation is afforded by the two sync diodes which do not require any variation of operate levels during normal working.

Unhampered by maximum band width criteria, the closed circuit system is capable of extremely fine results, and will allow the experimenter to familiarise himself with some of the techniques which may be new or somewhat unusual.

(To be continued in next issue)



A VISIT TO A JAPANESE HI-FI CONCERT

T HE concert took place in a spacious loft studio. In Japanese fashion, most of the audience sat on the floor; others stood leaning against the walls, or sat on wooden planks. Until the programme got under way, it was difficult to tell the audience from the performers, since the latter were stationed in various parts of the room. The first piece, or rather the first two pieces (to be played simultaneously), "For Strings No. 2" and "Music for Piano No. 4", began almost unnoticed.

The violinist, La Monte Young, crouched forward on a stool and moved his bow slowly across an open string, first up, then down. The grating monotone seemed to soothe the audience and, after a while, the sounds of the light Sunday evening traffic, inaudible a few moments before, penetrated the quiet room.

Soft footsteps were heard approaching the piano. It was the composer. Thoughtfully, Mr. Ichiyanagi reached inside the piano, grasped a piece of wood, leaned forward, and plunged the stick into the middle-register strings. Pressing down firmly, he pulled the stick toward the keyboard. Suddenly the audience was in a subway car, straining its way around a sharp curve, tracks and wheels emitting high-frequency screeches.

high-frequency screeches. Young moved to another open string and increased the pressure of his bow arm slightly. The composer attacked another section of the string bed and produced a metallic stutter as the wooden knife bounced over the strings . . . the piece ended quietly; the performers stopped playing, exchanged nods, and shook hands.

Reprinted from Johannesburg Tape Society Newsletter

Equipment UnderTest THE KGM CINECORDER

HE K.G.M. Cinecorder has been L expressly designed for adding a synchronised sound track to Cine films, with the facility of recording simultaneously from several sound sources. This also renders it a useful instrument for compiling "programme" type tapes. At the same time the introduction by Messrs. K.G.M. of perforated tape called "Cinetape" is instrumental in bringing lip-synchronised dialogue films within the reach of the amateur. The Cinecorder is not strictly speaking a hi-fi machine, and in fact it utilises the B.S.R. Monardeck. But it is capable of excellent recordings providing a good quality signal is fed into it.

Three interesting modifications have been made to the standard B.S.R. Monardeck Mk. 2 which are not found on any other tape recorder.

The first provides facilities of recording two separate tracks using a standard half track head by means of the patented "Shiftrack" control. This consists of a lever moving in a groove numbered 1 to 6 which raises or lowers the guide rollers at each end of the tape slot, thereby adjusting the width of tape passing over the recording head. By returning this lever to its normal position both tracks can be played back simultaneously.

Another lever called the "Tapelift" control lifts the tape clear of the erase and record heads. This permits additional sounds to be dropped into place on a programme type tape without any of the normal electrical clicks and bangs associated with starting and stop-

ping a recorder. The tapelift is used in conjunction with the very accurate tape timing device which will be described in a moment.

The third modification to the Monardeck is a remote control consisting of a relay which holds the rubber pinch roller just clear of the capstan and arrests the motion of the tape. Although at first sight this might seem to be a rather complicated pause control, it enables the Cinccorder to be operated at the flick of a switch perhaps from another room. This can be handy if you are making a movie film by yourself and using a camera at the same time. Power for the relay is obtained from a special winding on the mains transformer, fed to the relay winding via a bridge type rectifier.

The tape timing device is a completely separate unit and rather a unique one. Since it is tape driven by a special capstan it does not give false readings like the more usual belt driven numerical counter. The capstan is directly connected to a four-digit counter which indicates seconds with extreme accuracy. A rubber pinch roller holds ordinary tape in contact with this capstan, and also the special sprocket which is substituted when Cinetape is used. The counter can of course be quickly re-set to zero.

AMPLIFIER

The amplifier has been constructed without the aid of any printed circuits, and is exceedingly quiet and free from hum. The power unit, output stage, and bias oscillator are assembled on one chassis, and a two-valve pre-amplifier is mounted directly beneath the main control panel. This panel contains all the amplifier controls and input sockets, the sockets accepting standard tip and sleeve jack plugs.



Left: The special tape splicer and (right) the sprocket unit manufactured by K.G.M. for use with Cinetape.

26

·By JOHN ALDRED


Two volume controls permit mixing from four separate high impedance sources. Two sockets are connected to each volume control and selected by switches. These switches are not wired for "click" suppression and therefore the volume controls should be returned

to zero before operating them. When playing back volume 1 controls the tape and volume 2 remains alive for adding in further sounds if required. The converging beam type volume indicator has been thoughtfully placed adjacent to the volume controls. Bass and treble are adjusted on playback individually, and remain in circuit until the record button is engaged on the tape deck. They are intended only for altering the playback response, and the quality of the various sounds being recorded should be adjusted before feeding them into the Cinecorder amplifier. The bass control gives a 4dB rise at 100 cycles or a 7dB drop, and the treble gives a rise between 2,000 and 7,000 cycles or a drop of 10dB.

A separate volume control is fitted to the monitor circuit which can be used with headphones or a 15 ohm speaker. The control is only operative when re-cording, the monitor outlet receiving full volume on playback. Variable superimposition is a refinement missing on the majority of recorders today, but a record-ing bias control is fitted to the Cinecorder.

Sound couplers are normally made for use with plain tape, and a special K.G.M. sprocket must be fitted in order to make use of Cinetape. Several makes of 8 mm. projectors can be adapted, including Eumig, Bolex, Noris, Zeiss 8A, and Nizo. A sprocket must also be fitted to the tome times if it is interded to you the tape timer if it is intended to use this.

Before filming scenes with dialogue the camera drive must be calibrated



against the Cinecorder. A special five-second loop of double 8 film with a punch hole is checked against the tape The camera speed is adjusted timer. until the loop passes through the camera three times in 15 seconds, when direct synchronised sound can be recorded to the extent on one camera spring wind. By using the Cinecorder remote control, a small prick is made in the tape to identify each camera stop or change of shot

MAINTENANCE

The tape deck and amplifier are built as a single unit fastened to the case by two coin operated screws. The complete works can be easily lifted out for valve replacement or adjustments without any please note!) No circuit diagram is printed in the instruction book, but in case of difficulties a speedy repair service is operated by the manufacturers

Although the price is the highest for a recorder using the B.S.R. Monardeck, the comprehensive features of the Cinecorder must be taken into account when assessing its value. The layout of the control panel is quite practical, and one develops a sixth sense of the correct positions for the shiftrack, superimposition, and volume controls.

It is also a change to see pointer knobs and dials fitted as standard practice, en-

abling notes to be taken of all settings. If you are looking for a recorder to use with you are looking for a recorder to use with your Cine films, or for compiling programme tapes or plays, the Cine-corder should serve you well. Three push buttons select the amplifier

functions of playback, record, impose, each of which has a coloured signal lamp to indicate at a glance the con-dition of the amplifier. Two heavy duty toggle switches supply power to the amplifier and tape deck, and are wired to the mains socket on a rear panel. This also contains a voltage selector, remote switch socket, loudspeaker and monitor sockets, and provision for a pilot lamp or projector controlled by the tapedeck switch. The loudspeaker supplied is a 10 in. $x \in G$ in. elliptical mounted in the completely detachable lid of the recorder.

OPERATION

An instruction book written in nontechnical language explains the numerous uses of the Cinecorder, but one requires a little practice to become familiar with the effect of the various controls. One has to cultivate a habit of returning the levers on the tape deck to normal before playing back so that the full width of any composite track will be heard.

In practice the shiftrack control used with the tapelift lever is probably to be preferred to normal superimposition. The relative volumes of each recording can be adjusted without the loss of high frequencies which superimposition nor-

The overall frequency response from input socket on to Cinetape and playing back through the speaker is 60 to 8,000 cycles ± 3 dB. An improved high fre-quency response can be obtained by substituting certain brands of plain tape.

CINETAPE

This tape contains 16 perforations every 3³/₄ inches, can be used on two- or four-track recorders, and is designed to synchronise with a Cine projector running at 16 frames per second. The per-forations are not in any way used to transport the tape, merely to accurately control a projector by means of a special sound coupler.

MANUFACTURER'S SPECIFICATION

Voltage: 200 to 240 A.C.

Deck: B.S.R. Monardeck Mk. 2. Tape speed: 34 ips.

Maximum spool: 5¹/₄ inches. Amplifier response: 30 to 14,000 cycles

+ 3dB.

Recorded response: 60 to 8,000 cycles (using Cinetape).

Amplifier inputs (for 100 per cent modulation): Microphone 1—1.5mV at 1 megohm; Input 1—75mV at 1 megohm; Microphone 2—50mV at 1 megohm; Input 2—100mV at 1 megohm. Amplifier output: Four watts into 15

ohms.

Signal-to-noise: Better than 40dB. Valve lineup: EF86, EF86, ECL82, EL84, EZ81, EM84.

Dimensions: $16\frac{1}{4} \times 14\frac{1}{4} \times 9\frac{1}{2}$ inches. Weight: 45 lb. Price: 57 gns. (less tape and micro-

phone).

Accessories: Crystal microphone, 2 gns., moving coil microphone £3 15s., 150 ft. Cinetape, 18s. 6d., 600 ft. Cine-tape, £3 7s., Special sprockets, from 2 gns., camera timing loop, 2s. 6d., Cinetape splicer, 17s. 6d., jointing tape 5s. Manufacturers: K.G.M. Limit

Limited. Manufacturers: Bardolph Road, Richmond.

Aurora Borealis

(Continued from page 24)

For some years now equipment has been available to produce visual images of music through colour patterns. But, like that recently demonstrated at the Russian Exhibition in Earls Court, it has consisted of complex consoles and computers. This has restricted performances to largescale public exhibition.

This problem of size has now been overcome in the Colorsound Translator —a box of electronic equipment only a few inches in diameter. It can be adapted for use in radios, televisions, gramophones, juke-boxes or taperecorders.

Mr. James Traill-Hill, marketing director of Bonochord, recently summed up the achievement of the Translator by saying: "It makes possible, at last, the immediate moodinterpretation of music and speech in graduations of coloured light."

The American patentees of the Translator—Colorsound Manufacturing Co. Inc. of Altadena, California have modified the equipment for use in the fields of mental therapy and drugless tranquillisation. These applications will also be available in this country now.

A permanent display of Colorsound applications is being set up at Bonochord's showrooms at 48, Welbeck Street, London, W.1.

MICROPHONE PLACING

(Continued from page 23)

this will increase the amount of reverberation that will have been reduced by virtue of it's narrower field.

Follow the usual procedure for piano recording except that for the upright type, the microphone output may sound better from slightly behind the pianist's right shoulder. Thus with three microphones and a small mixer there should result a first-class piece of work.

Caution. If artificial sound delay is required, it is sometimes more effective if first introduced into the microphone circuit serving the choir. The edited tape may then have further reverberation or tape delay added to bring the soloists and piano into proper perspective. We can gather from this that when artificial reverberation is used indiscriminately, the result may sound ugly.

RADIO SHOW 1961 Where are the new models?

ONE of the biggest surprises at the forthcoming Radio Show, as far as the tape enthusiast it concerned, is bound to be the noticeable lack of new models. In previous years this annual exhibition has been noted for the number of new machines, and we have usually had advance information on this point. But, with one or two exceptions, this has not been the case this year. Of course it has been known for manufacturers to withhold information until the last moment, but we shall have to wait until the opening day to find out.



I bought it to stop him sulking after he didn't win any !

MAGNAVOX SHOW

MAGNAVOX ELECTRONICS LIMITED, manufacturers of the Magnavox TM800 tape recorder, have moved their head office to Magnavox House, Alfred's Way, Barking, Essex. Their new telephone number is Rippleway 5533.

Announcing this, they also state that they have booked the Tower Suite on the top floor of London's Carlton Tower Hotel, for a special exhibition during the Earls Court Radio Show, from August 22 to September 2. Admission will be by invitation only.

A number of new stereo instruments will be on show, in addition to tape recorders, and the venue for the show will afford one of the finest bird's-eye views of the capital. The first of the two exceptions will, we feel, create a great amount of attention at the Simon Equipment stand. Their "famous SP/4" will be joined there by the SP/5, which is a complete departure from normal design by this company. Outstanding features of this monaural recorder include the facility for conversion to stereophonic use—with the Simon Add-on unit—and the ability to handle $33\frac{1}{3}$ and 45 rpm disc records, although this latter feature is on export only models at this stage.

The second exception to the "no new models" rule is provided by Tape Recorders (Electronics) Ltd. In addition to their well-known current range, this company will be introducing and exhibiting four new recorders. The first of these is a single speed (3[‡] ips) two-track model, the "Slimline One-Two," at 32 guineas. There is a three-speed. two-track model, the "Slimline Three-Two" at 40 guineas. Both models will have four-track versions for an additional five guineas.

EXHIBITORS

In our last issue we published a list of those firms exhibiting in the Audio Avenue. There are a number of other firms which wil have stands in the main hall, and their names, with stand numbers, are provided below.

bers, are provided below. Acrialite Ltd. (6); Alba (Radio and Television) Ltd. (9); Cossor Radio and Television Ltd. (52); Daystrom Ltd. (111); Dynatron Radio Ltd. (27); E.M.I. Records Ltd. (52); Electric Audio Reproducers Ltd. (56); Elizabethan Tape Recorders Ltd. (56); Elizabethan Tape Recorders Ltd. (36); Kolster-Brandes Ltd. (8); Garrard Engineering and Manufacturing Co. Ltd. (36); Kolster-Brandes Ltd. (50); Multicore Solders Ltd. (65); Murphy Radio Ltd. (16); Pamphonic Reproducers Ltd. (58); Peto Scott Electrical Instruments Ltd. (26); Philips Electrical Instruments Ltd. (26); Philips Electrical Ltd. (10 and 15); Radio Gramophone Development Co. Ltd. (44); Regentone Radio and Television Ltd. (45): Saga Records Ltd. (118); Simon Equipment Ltd. (117) and Stella Radio and Television Ltd. (40).

BRITAIN'S LARGEST TAPE RECORDER REPAIR SPECIALISTS

Our Service Departments offer you the finest and most economical repair service available

CITY & ESSEX TAPE RECORDER CENTRES 228 Bishopsgate, E.C.2 BIS 2609 | 2 Maryland Station, Stratford, E.IS MAR 5879 | 205 High Street North, E.6 GRA 6543



MULTI-PURPOSE MODEL ANNOUNCED BY FERROGRAPH

"A LANDMARK in the company's history." This is the way the British Ferrograph Company describe the announcement of their Series 420a combined monophonic and stereophonic tape recorder.

In a preliminary announcement of the machine's capabilities, the company reiterates its considered policy of avoiding frequent model changes. Instead, it has been their regular practice by con-tinuous development to incorporate modifications and refinements into current models as and when practical ex-perience has proved them to be necessary and worthwhile.

The new model, illustrated above, in-corporates many facilities which have been developed as the direct result of a comprehensive field survey in which Ferrograph users co-operated.

Each instrument has four separate amplifiers—one for each recording channel and one for each playback channel—described as providing a maxi-mum degree of flexibility to enable the recorder to perform the most varied tasks.

These facilities include mono recording and playback on either track independently and with continuous monitoring; stereophonic recording and playback with continuous monitoring on both channels; and playback of four-track tape records.

It also facilitates playback on one track whilst recording on the other, and re-recording from one track to the other.

Whilst re-recording, additional signals may be superimposed through the simple mixing facilities provided, with instanRight: the new Ferrograph Series 420

taneous comparison of recorded and input signals being possible.

The Series 420 has N.A.B. recording characteristics, and selection, at will, of NAB and CCIR characteristics in playback.

Delivery is scheduled for September, and the price will be 110 guineas.

The British Ferrograph Company Ltd., 84, Blackfriars Road, London. S.E.I.

TEACH-U-TAPES

MORE pre-recorded tapes in the Teach-U-Tapes series are announced by K.L.P. Film Services. They comprise a Speed in Shorthand course, TUT num-bers 5, 6, 7, and 8, price 35s., or the complete course in advance £6; and TUT 9, Speaking in Public, price 35s. Each tape plays back at 34 ips. K.L.P. Film Services, 3, Queens Cres-cent, Richmond, Surrey.



NEW DOKORDER

A N improved version of the recently introduced Japanese manufactured Dokorder battery recorder is announced.

Dokorder battery recorder is announced. The new model, designated the PT-4K Kari-Korder, has an extended fre-quency response of 200-7,000 cps at the top speed of $3\frac{1}{4}$ ips., and 200-3,500 cps at $1\frac{7}{8}$ ips. There is also an increase in size and weight, it now measures $7\frac{1}{4} \times 3\frac{7}{8} \times 2\frac{1}{4}$ inches, and weighs 3.3 lb.

An additional feature of the new model is the rewind motor, which rewinds 300 ft. of tape within $3\frac{1}{2}$ minutes.

Complete with microphone, tape, earphones, black leather carrying case with shoulder strap, telephone pick-up, exten-sion lead, splicing tape, and polishing cloth, the PT-4K Kari-Korder retails at 49 guineas.

Samuel Lewis (City) Limited, 200a. Upper Thames Street, London, E.C.4.

Another 12¹/₂-guinea recorder

THE Hampden Company (Sales) Limited, a new name to appear in the tape recorder field, have recently an-nounced their acquisition of the distribution rights of a new Japanese transistorised tape recorder.



The Left: new SP/5, to be shown by Simon Equipment Limited for the first time at the Radio Show. This is a two-speed (3³/₄, 7¹/₂ ips) mon-aural recorder which can be converted for stereo use, or to play 333 and 45 rpm disc records. Further details will be published in our next issue

The new machine, the Technicord, weighs $2\frac{1}{2}$ lb., measures 9 x 6 x $2\frac{1}{2}$ inches, and sells at only 121 guineas.

No frequency response is quoted, the suppliers describing the machine as purely for dictation and normal speech work.

The speed is given as approx. 3³/₄ ips, the tape being driven by a reel turntable rim drive, and not capstan controlled. Three-inch spools are accommodated providing a playing time of 30 minutes using double-play tape, and a three-inch loudspeaker is fitted.

Controls are for record/replay/forward/stop/rewind, and volume. The price includes spool of tape, spare

spool, a high impedance microphone, and a battery for the motor as well as for the amplifier. An optional extra is a suction type telephone pick-up at 17s. 6d. A similar version of the Technicord, fitted with a foot control, is available for an extra $2\frac{1}{2}$ guineas. The machine is guaranteed for one

year, and the makers claim there are ample supplies of spare parts.

The Hampden Company (Sales) Limited, 42, Glasshouse Street, Regent Street, London, W.1.

A commentator records her impressions after an underwater exploration. Even when submerged she could describe the scene into a special microphone let into her face-mask.

BBC PHOTOGRAPH

Emitape goes down with BBC diver

Interviews in unusual or noisy situations often contain superfluous material. The BBC find Emitape perfect for editing and cutting. 'Dead' material can be eliminated, interviews kept lively and to the point.

Emitape, consistent and dependable: the obvious choice for a broadcasting organisation famed for its technical excellence. Year in, year out, the BBC send thousands of 'packaged programmes' to radio stations everywhere, spanning the world—on Emitape.



used by the BBC 9 times out of 10



When Emitapereturns from the studios to the BBC Central Maintenance Unit, it is re-serviced, passing through this 'washing machine'. A giant electromagnet finally wipes off any signals remaining on the tape.

EMI EMITAPE DIVISION, E.M.I. SALES AND SERVICE LTD, HAYES, MIDDLESEX



WITH their first actual entry in the club section of the British Amateur Tape Recording Contest the LONDON club have come out tops. Although in past years they have attempted to produce a tape for this section, not until now had they been satisfied with the result and entered.

And what a significant thing it is that they have won with a tape barely past the halfway mark of the allotted time limit. Of the tapes entered, and it is a record number this year, only two had used the splicer with great effect.

One particular club, before entering their tape had even asked if it mattered that their tape overran by three minutes. Learning that the judges could disqualify on this fact alone, they eventually cut back to just over 14 minutes. During the preliminary judging of the tapes it was found and agreed that at least a further three minutes of pure extended sound effect could have been omitted.

One or two clubs had submitted tapes that had obviously not been played back before despatch. Sudden jumps in volume, clicks and similar extraneous noises could quite simply have been cut out, or modified, to make much more pleasant listening.

I liked particularly the **DUNDEE** tape, A Sound Enquiry, the description of a wonderful machine which could create sound effects at the touch of a switch. They have obviously mastered the sound effect problem, it was delight to hear their interpretation of a Pipe Band leading a flock of sheep through a plate-glass window into a hail of machine-gun fire. Humour seems to be the keynote of the Scottish clubs.

The **GLASGOW** members were also in a happy mood with their playlet *It's Murder*, the story of a rather dishonest pair of detectives who were called to discover the murderer of a body found stuck to a ceiling.

stuck to a ceiling. Although the **BOURNEMOUTH** club members were unsuccessful with their entry in the club section of the BATRC, the members seemed to have had a great deal of fun gathering material. On one occasion, using a Grundig TK1 borrowed from Tape Recorders Limited of Westbourne, they were set upon from all sides during a visit to a fair-ground as the "barkers" vied with one another to shout the longest and loudest. "Frantic efforts" were made to complete their tape, and the final effect was achieved at 1.30 a.m.

They are still holding their fortnightly quizzes, and have been achieving great personal satisfaction from this, not to mention the three-inch reel of tape which are the prizes. A number of members have also been assisting the local aged. Their recent visit was to the Loxley Grange Home for the Aged, where they provided an entertaining evening including songs sung by a member's grandson.

A change of chairman is announced. The role previously filled by Mr. W. Meads has been taken over by Miss Doreen Slack.

The **SHEERNESS** club members are the latest to acknowledge the services to be provided by tape clubs. They are to visit the St. Laurence Club for the Disabled this month to record the members' greetings for eventual dispersion throughout the country. They will send the tapes off to various contacts, who will in turn play them back to the members' relatives.

This club is also currently engaged on producing a magazine which they plan to make available to residents in the Blackburn Home for the Aged. The **BRIXTON** club had a hectic time

The **BRIXTON** club had a hectic time at the Lambeth Festival in June. They had promised to record some of the side-shows and interesting personalities at this annual event, and eventually came



MR. F. C. JUDD, A.Inst.E., displays the equipment used during his recent Electronic Music demonstration at the British Recording Club headquarters. During his lecture Mr. Judd made clear the distinction between this newest form of creative composition and "musique concrete," with examples of both. The effects obtainable by sound filtering, extended echo, delay distortion, speed manipulation, reversed recording, and the use of tape loops were all effectively demonstrated, as were stereophonic effects and the movement of sound. The second half of his lecture was devoted to a recital of Electronic Music. away with over fifteen hours recorded material. A baby show, dog show, firework display, beauty queen contest, plays, jazz shows, band and talent contest all came before their microphones to provide what the secretary has described as their most ambitious programme to date.

When the material collected has been edited into programme shape a copy will be presented to the Mayor of Lambeth. This dubbing is then scheduled for playback to the local hospitals, schools and clubs.

Another of the recent activities, their tape on the 1961 Audio Festival, has received a fair reception from other organisations. It was incorporated in *Tape Magazine for the Blind*, edited by Charles Standen, who reports worldwide distribution.

Local fame came to the ABERYST-WYTH members recently following the success secretary Gareth Jenkins had when one of his tapes entered in the Curry's Make-a-Tape contest was breadcast on Radio Luxembourg. His recording was of the Aberystwyth University Male Voice Choir singing Laudamus.

He followed his successful recording with a visit to the small Nantymoch Chapel where, with Roy James, he taped the last communion service before the valley was flooded in accordance with a large electricity scheme. Faced with the problem of no electricity at that time, they used a Rotary converter. The successful recording is the only record of this service, and should most likely prove valuable in later years.

This club, now completing its second year, has made a speciality of this type of recording, and have successfully taped many historical and musical events in the town. They have also provided many musical programmes for the General Hospital nearby.

Perhaps not in either category, but equally as cherished is the recording owned by Percy Moore. This features his talking budgerigar reciting nursery rhymes in a most amusing fashion.

Another club keen to preserve the impressions of the modern day on tape is that in **ULSTER**.

At the beginning of June the members rallied with a vengeance to record the Bangor Walk, a five-mile hike from Dundonald to the coastal town. Secretary Charles Monaghan made arrangements to cover the route right from the start, and a team of reporters were stationed at points along the road. In addition, a member with a roving commission was assigned to talk to competitors as they walked.

Another recently recorded event was the Lord Mayor's Show. Members are currently collating tapes and editing these for the finished recording.

Although only in the preliminary stages, their latest exercise might prove interesting if successful. They plan to make recordings from beneath the sea, although there is no information at present as to the method they propose using.

A change of venue is announced for the **YORK** club, thanks to the kindness of Mr. H. Bridge, a professional photographer who has loaned the use of his studio.

Describing the new headquarters as 100 per cent, the chairman of the club

Classified advertisements

Rate—Sixpence per word (minimum 5s.); Trade, ninepence per word (minimum 10s.); box numbers, one shilling extra. Payment with copy. Copy should be sent to Advertisement Department, "Tape Recording Fortnightly," 1, Crane Court, Fleet Street, London, E.C.4.

MISCELLANEOUS

FRIENDLY FOLK ASSOCIATION, 87, Terrace, Torquay. Leading International Correspondence Hobby Club since 1943. Now included, facilities for Tapesponding. Details free.

WAL GAIN transistorised pre-amplifiers. Many applications, extra gain for Mics, Tape Heads, P-U's, etc. Mono version, £5. Stereo, £7 10s. WAL BULK TAPE ERASER, both tracks 8-in. reel erased 30 sec., £7 18s. 6d. WAL TRAK transistorised oscillator, 1,000 cps, indispensable for Service, £6 10s. Full technical literature sent, supplied through all leading dealers. Wellington Acoustic Laboratories Ltd., TRC Dept., Farnham, Surrey.

40 per cent below usual prices. Highest Grade Standard Recording Tape. Polythened, boxed and unconditionally guaranteed, brand new—7 in. reels 19s., 5 in. reels 12s. 6d. p. & p. on each tape 1s. or free on four or more tapes. W.S.L. (Tape Dept.), 106, Greyhound Lane, London, S.W.16.

REWARD £10 leading to recovery of one Philips Stereo tape recorder, type number EL3536. Serial number 31740. Complete with stereo microphone on chrome stand with black crackle base. Six reels of tape. One automatic repeating tape magazine model number U-310CC. Above stolen Wealdstone area Saturday, August 5. Box 425, Tape Recording Fortnightly, 1, Crane Court, Fleet Street, E.C.4. Something to sell?-equipment for exchange?-looking for a job in the hi-fi tape field?-seeking a tape contact abroad?-tape-to-disc services to offer?-expert staff needed? A classified advertisement in Tape Recording Fortnightly will bring you quick results-cheaply.

"BRAND FIVE" American Tape. Standard Play 5 inch (600 feet) 16s.; 7 inch (1,200 feet) 25s.; Long Play 5 inch (900 feet) 18s. 6d.; 5‡ inch (1,200 feet) 23s. 6d.; 7 inch (1,800 feet) 35s. Sent by return. Post Free! Watts Radio, 54, Church Street, Weybridge, Surrey.

A BINDER is the ideal way of keeping your copies of *Tape Recording Fortnightly* clean and ready for easy reference. Available, price 14s. 6d. (post free), from 7, Tudor Street, London, E.C.4.

PRE-RECORDED TAPES

Unique 40-page catalogue listing all makes, Mono, Stereo, 7½ and 3½ ips. Send 2s. 6d., refundable on first tape record purchased. Dept. 6, Teletape Ltd., 33. Edgware Road, W.2. PAD 1942.

SERVICES

GRUNDIG sales/service in your area: High Wycombe phone 457, Newbury phone Thatcham 3327, Wallingford phone 3083, Orpington, Kent, phone Orpington 23816, New Malden phone Malden 6448, Watford phone Garston 3367.

TAPE-TO-DISC

J & B RECORDINGS. Prompt Tape to Disc and Sound Effects Service. 14, Willows Avenue, Morden, Surrey.

TAPE TO DISC RECORDING Reduced prices. Finest professional quality. 10-in. L.P.--30s. (32 mins.), 12-in. L.P.--35s. (45 mins.). 7-in. EP 17s. 6d.

48-HOUR POSTAL SERVICE S.a.e. for leaflet to Deroy Sound Service, 52, Hest Bank Lane, Hest Bank, Lancaster. Tel.: H.B. 2444.

-Subscription Order Form-

TAPE RECORDING FORTNIGHTLY, 7, TUDOR STREET, LONDON, E.C.4

I enclose my subscription of 45 shillings for one year, post free (Subscription

to USA	4 and	Canada \$7)	beginning	with t	he issue	dated
--------	-------	-------------	-----------	--------	----------	-------

(BLOCK CAPITALS)

Mr., Mrs., Miss.....

"Tape Recording Fortnightly" is published on alternate Wednesdays, and is obtainable at newsagents, bookstalls, and music and radio dealers.

FOR SALE

A Brand New 3 inch spool Emitape given free, if you purchase my Grundig Cub, complete with accessories and new batteries, bargain at £14 10s. J. B. Rogers, East View, Hope Village, nr. Wrexham, Denbighshire.

Philips EL-3536 4-track Stereo Recorder, with microphone, £75 or swap for Tandberg. Towell, 107, Spilsby Road, Boston, Lincolnshire.

Grundig TK55 Tape Recorder for sale, immaculate condition, hardly used, will accept £65 o.n.o. Write, M. J. Parker, 69, Bruce Avenue, Hornchurch, Essex.

Enthusiasts complete recording equipment. Simon S.P.4 recorder, 10 watts output on wheeled trolley. Two Simon microphones, Cadenza Ribbon and Crystal. Unused Collaro Studio Deck with unassembled Heathkit TA/IM tape pre-amplifier with power supplies kit. Components, including speaker, for monitoring output. Over 30 7-inch tapes, mostly long play, in wooden carrying case. Bulk eraser, splicer, etc. All in mint condition. Cost over £220. Bargain £120. Cannot separate. Cobb, 6, Kenilworth Gardens, Westcliff, Essex.

TAPE EXCHANGES

TAPE recorder owners who would like to make contact with others of similar interests to exchange news and views by tape are invited to send their name, address, sex, age and special hobby. It will be assumed that all tape con-

It will be assumed that all tape contacts will be made using a speed of 33 ips, on half-track tape. Maximum spool size only is given.

Clark, T. G. Cpl. (34) 23491263, H.Q. Company, 2nd Green Jackets, The King's Royal Rifle Corps, Wavell Barracks, B.F.P.0. 45. Interested in travel. 3[‡] ips only. Message spools only. Contacts wanted in USA and Canada.

Daniels, Tony (17) 61 Darlington Road, Ferryhill, Co. Durham. Aviation, cars, and pop music. 7-inch spools. $7\frac{1}{2}$, $3\frac{1}{4}$, $1\frac{7}{8}$ ips. Contact anywhere.

Freeman, David "Seacroft," Chapel Porth, St. Agnes, Cornwall. Photography, motoring, melodious music. 7-inch spools. Contacts anywhere welcome.

Hadfield, D. A. (Male-27) 8 Barcombe Road, Heswall, Cheshire. French language. $7\frac{1}{2}$ and $3\frac{3}{4}$ ips. $8\frac{1}{2}$ -inch spools. Contacts in France required.

Hourston, Stanley (19) "Roslin" High Street, Sanquhar, Dumfriesshire. Pop music, philately. 3³/₄ ips. 5³/₄-inch spools, but message tapes preferred. Contacts anywhere, particularly female.

Howe, John W. P.O. Box 684, Detroit 31, Michigan, U.S.A. Tape exchanges in UK wanted. 3-inch reels.

News from the Clubs

(Continued from page

adds that VHF reception is very good, and, most important, the room has nine 13 amp power points.

In his latest letter he also makes an appeal for more members. At present the local enthusiasts are reticent probably on the grounds of technical inability, but Mr. Machen points out that all are welcome, that they would particularly welcome girl-friends and wives along. At one of their latest meetings members welcomed local dealer Mr. D. Parker of Messrs. Cussins and Lights Ltd. for a demonstration of his range of recorders. They are currently writing to other manufacturers for further demonstrations.

Via the cards that are still being returned to our office, we learn that two clubs have ceased to exist, and that another is closed temporarily while a search for new premises goes on. Mr. R. V. Huddlestone, who is cur-

rently engaged with the organisation of the UK section of Stereo International, writes to say that since he left Grantham the club seems to have disbanded altogether, and that the members have now formed as a radio club.

The second disappearance concerns the Portslade club where Roy Mitchell once held the reins. Although not in a position to console any Grantham enthusiasts, those in the Portslade area may find it worthwhile to contact Mr. Ralph Vivian of 37, Ditchling Road, Brighton, who is the secretary of the BRIGHTON club.

The club without headquarters is in Southampton. The secretary, Mr. Leonard C. Wallbridge, can however still be contacted at 110, St. Catherine's Road, Bitterne Park, Southampton.

A recent letter from the George Cross island gave news of an intended club formation.

The writer was A. Degorgia, 33, High Street, Hamrurn, Malta G.C., who had asked for information of the UK clubs. Any interested secretary is sure to achieve an interesting tape contact if they write to Mr. Degorgia. News of another club having been

formed, this time in Southall. Their first newsletter to be received contained news of an exhibition organised for the Southall Summer Fair during August.

This was a three-day Arts and Crafts festival held under canvas, and the club members arranged to erect a stand displaying their equipment and

describing the techniques of recording. The secretary is N. Robinson of 14, Hayes End Close, Hayes End, Middlesex.

Other recent letters received, include one from Mr. J. J. H. Stennings of 36 Shakespeare Crescent, Manor Park, London, E.1, who has been pondering on the idea of starting a tape club for those interested in languages and travel. He would be interested to hear from any persons who would consider this idea.

Secondly, a reminder for those sound effect experts. Mr. Eric Yardley of the Teddington Theatre Club wrote recently describing the activities of two of his societies' members who are responsible for the sound effects for their productions.

A recent script, Thornton Wilder's Our Tom, was full of all manner of effects, ranging from distant trains, clucking chickens, lawn mowers, and tolling bells. In addition background music was introduced to heighten the illusion, and so it became necessary to prepare a complete tape. Obviously, all these had to synchronise with the lines and action on stage, and the two technicians must have well satisfied with the tremendous been contribution they made to the final effort.

Other enthusiasts may well feel that such work would be an excellent outlet for their talents. Drama societies would certainly endorse these sentiments, and the Teddington Club would welcome such members.

Once again, any interested persons are invited to contact direct. Mr. Yardley's address is 7, Luther Road, Teddington, Middlesex.

CLUB MEETING DIARY

Is your club included in this list? If not, send details, on a postcard please, including date of the next meeting,

ABERDEEN: 1st Tuesday in every month at 8, beer Road, Woodside. ACTON: Alternate Fridays at the King's Head, scton High Street. (Sept. 1.) BARNSLEY: Every Tuesday at YMCA, Eldon treet D

Acton

BARTOLE I. LIGY Street. BATH: Alternate Wednesdays at St. Mary's Church Hall, Grove Street. (Aug. 23.) BEDFORD: Final Tuesday in month at 131,

BETHNAL GREEN: Every Friday at Shoreditch

BEHNAL GREEN Every Friday at Shorehen Tabernacie, Hackney Road. BIRMINGHAM: Every Monday at the White Horse Cellars, Constitution Hill. BIRMINGHAM (SOUTH): Alternate Mondays at Stirchley Institute, Hazlewell Street, Stirchley. (Aug. 28.)

LACKBURN: 1st and 3rd Tuesdays at

BLACKBURN: 1 bit and 200 Blackburn YMCA. BLACKPOOL: Every Wednesday at "Habonim," Lonsdale Road, off Lytham Road. BOURNEMOUTH: Alternate Tuesdays at the Queen's Hotel, Queen's Road, Bournemouth West (Sept. 19).

BRIDGWATER: Every Tuesday at Evis' Radio

BRIDGWATER: Every Tuesday at The Bruns-Shop, West Street, BRIGHTON: Every Wednesday at The Bruns-wich Arms, 38, Ditchling Road. BRISTOL: Alternate Wednesdays at Redcliffe Church Hall, Guinea Street, Redcliffe. (Aug. 23.) BRIXTON: Every Tuesday at The White Horse, Brixton Hill, S.W.9.

CAMBRIDGE: Every Wednesday at the Mitre Hotel, otel, Bridge Street. CARDIFF: 1st and 3rd Tuesdays at 46, Caroline

Stree

CATFORD: Every Friday at St. Mary's C.E. hool, Lewisham, S.E.13.

CAIFORD: Every Friday at oft. July of Chi-School, Lewisham, S.E.13. CHESTERFIELD: Every 3rd Monday at the Yellow Lion Inn, Saltergate. (Sept. 4.) COTSWOLD, Fortnightly, alternating Monday and Thursday at Bayshill Hall, Royal Well Lane, Cheltenham. (Sept. 7.) COVENTRY: Alternate Wednesdays at Holy-head Hotel. Coventry. (Aug. 30.)

head ead Hotel, Coventry. (Aug. 30.) CRAWLEY: 1st and 3rd Mondays at Southgate

Community DARTFORD: Every Thursday at 41, Winsor

DONCASTER: Alternate Thursdays at Lancaster louse, Westlaithe Gate. (Aug. 31.) DUBLIN: 1st Monday at "Hardy House," 6, Hous

Capel Street. DUNDEE: Alternate Mondays at The Salvation rmy Hostel, 31, Ward Road, (Aug. 28.) EASTBOURNE: Alternate Saturdays at Harting-

EASTBOURCE: Anternate Saturdays at Harting-ton Hall, Bolton Road. (Sept. 2.) EDINBURGH: Ist and 3rd Fridays at 22, Forth Street, Edinburgh 1. GRANTHAM: Weekly, 1st week in month Wednesday; 2nd, Monday; 3rd, Thursday: 4th, Friday at Grantham Technical College, Avenue Doad

GRIMSBY: 1st Monday at 21, Langton Drive,

GLASGOW: Fortnightly, alternating Tuesday and Thursday at the Christian Institute (Aug. 29).

HARROGATE: Every Wednesday at 4, Belford Roa

Road.
 HARROW: Alternate Thursdays at St. George's Hall, Pinner View, North Harrow. (Aug. 24.)
 HINCKLEY: Alternate Wednesdays at The Wharf Inn, Coventry Road. (Aug. 30.)
 HOVE: Every Thursday at 44, Hogarth Road, Hove

H

HUDDERSFIELD: 1st and 3rd Wednesday and Last Monday at the Public Library, Ramsden Street

HULL: Alternate Tuesdays at 281, Hessle Road. (Aug. 29.) ILFORD: Every Tuesday at the RAFA Rooms,

Cranbrook Road, **IPSWICH:** Alternate Thursdays at the Art Gal-lery, High Street, (Aug. 31.) **JERSEY:** 1st and 3rd Mondays at "Santa Barbaba" Maufant, St. Saviour. **KEIGHLEY:** Alternate Wednesdays at the South Street Sunday School Rooms. (Aug. 23.)

KETTERING: 2nd and 4th Wednesdays at the

Rising Sun, Silver Street. LEEDS: Alternate Fridays at 21, Wade Lane, Leeds 1. (Sept. 1.) LEICESTER: Alternate Fridays at the Newarke

LEICESTER: Alternate Fridays at the Newarke Girls' School, Imperial Avenue, (Aug. 25.) LONDON: 2nd and 4th Thursdays at the Abbey Community Centre, Marsham Street, S.W.1. (No meetings in August) LUTON: 2nd and 4th Tuesdays at Flowers Re-creation Club, Park Street West, Luton. MAIDSTONE: Every Thursday at the Ex-Services Club, King Street.

MAIDSTORE: Every Indisuay at the Experiment Club, King Street, MANCHESTER: Every Saturday, 6 p.m., at 20, Naylor Street, Hulme, Manchester 15. MIDDLESBROUGH: Every Wednesday and Friday at 130, Newport Road, NORTHAMPTON: Tuesdays and Thursdays at Schume Cardina

36 Spring Gardens

36, Spring Gardens. NORTH LONDON: Alternate Wednesdays from 1st Wednesday in month, at Bush Hill Park School, Main Avenue, Enfield. NOTTINGHAM: Alternate Thursdays at the Co-operative Educational Centre, Heathcote Street,

(Aug.

Aug. 24.) NORWICH: 4th Tuesday at "Lady Chamberlin [all," 38a, St. Giles' Street. PONTYPOOL: Every Monday at the Hospitality Hal

Inn nn, Crumlin Road. PLYMOUTH: Alternate Wednesdays at Virginia

FLYMOUTH: Alternate Wednesdays at Virginia House, Plymouth. (Aug. 23.) **READING:** Every Monday at Abbey Gateway. **REDDITCH:** 4th Thursday at The White Hart Hotel, Headless Cross.

(Next meeting, September 28)

RUGBY: Alternate Thursdays at the Red Lion, Sheep Street. (Aug. 24.) SHEERNESS: Alternate Fridays at 136, High Street. (Sept. 1.)

SHEERNESS: Alternate Fridays at 136, High Street. (Sept. 1.) SOUTH DEVON: Alternate Wednesdays at the Y.M.C.A., Castle Circus, Torquay. (Next meeting, September 13) SOUTH-WEST LONDON: Every Wednesday at Mayfield School, West Hill, S.W.15. STAFFORD: Alternate Tuesdays at The Grapes, Bridge Street. (Sept. 5.) STEVENAGE: 1st and 3rd Tuesdays at the Tenants' Meeting Room, Marymead. STOCKPORT: 1st Friday at the Unity Hall, Greek Street.

STOCKPORT: 1st Friday at the Unity Han, Greek Street, STOKE NEWINGTON: Every Wednesday at 53 Londesborough Road, N.16. SWANSEA: Every Monday at 65, Wind Street. URMSTON: Alternate Thursdays at Davyhulme Scout Hut, Barton Road. (Aug. 31.) WAKEFIELD: Alternate Mondays at York Street Hotel. (Aug. 28.) WALSALL: Every Wednesday at Bluecoats School, Springhill Road. WALTHAMSTOW: Alternate Fridays at 22, Orford Road, E.17. (Sept. 1.) WARE: 2nd Tuesday at the Old Brewery Tap, High Street.

High High Street. WARWICK: 1st and 3rd Wednesdays in Room 18 of the Royal Learnington Spa Town Hall.

(No meetings in August) WEST HERTS: Fortnightly alternating at the Cookery Nook, High Street, Watford (Aug. 23) and Heath Park Hotel, Hemel Hempstead. (Sept. 6.)

WEST MIDDLESEX: 2nd Thursday at the Railway Hotel, Station Road, Hampton, and 4th Thursday at Southall Community Centre, Bridge Road, Southall.

Road, Southall. WEST WALES: 1st and 3rd Fridays at The Meeting House, New Street, Aberystwyth. WEYMOUTH: Alternate Wednesdays at The Waverley Hotel, Abbotsbury Road, (Aug. 23.) WINDSOR: Every Thursday at The Royal Adelaide Hotel.

WINCHESTER: Every Friday at 45a, St. Swith

WINCHESTER: Drea, Andreas at the North withen's Street, WOOLWICH: Alternate Mondays at the North cent Tavern, Spray Street, Woolwich, (Aug. 28.) YORK: Every Thursday at 62, Micklegate. Kent (Aug. 28.)

Unless otherwise stated, meetings start between 7 and 8 p.m.



In this feature you can check your nearest dealer who is a hi-fi specialist giving expert attention to tape equipment.



Leonard G. Francis presents— SHEEN TAPE RECORDER CENTRE LTD. Specialists in Tape Recorders and Accessories etc. THE CENTRE FOR FRIENDLY HELP — SALES — SERVICE HOME DEMONSTRATIONS. ANYTIME. —MODELS FROM 19 GNS. PRE-RECORDED TAPE: LANGUAGES. DANCE . CLASSICS . JAZZ CALL—WRITE—PHONE 8 Station Parade, Sheen Lane, Sheen,

London S.W.14. (next to Mortlake station, S.R.) Showrooms: PROSPECT 0985 10 a.m.-7 p.m.



- ACCESSORIES AND HI-FI EQUIPMENT
 PART EXCHANGES AND SECOND-HAND MACHINES
 PROMPT AND SKILLED SERVICING
- RECORDING MACHINES LTD. 299 Commercial Road, Portsmouth Telephone: 23097

4 New Road, Southampton Telephone: 27092

NORTH-WEST



Lambda Record Co. Ltd. 95, Liverpool Rd., Liverpool 23 Sales, Service, H.P., Personal Export

GLASGOW Tape Recorder Specialists APPROVED AGENTS FOR:-PHILIPS - GRUNDIG - FERROGRAPH VORTEXION ETC. ALL MAKES OF TAPE RECORDERS SUPPLIED ACCESSORIES AND HI-FI EQUIPMENT PART EXCHANGES AND SECOND-HAND MACHINES PROMPT AND SKILLED SERVICING RECORDING MACHINES LTD. 60 St. Vincent Street, Glasgow, C. 2 Telephone: City 3847/8 Tape-to-Disc Services



When writing to manufacturers for information about new products, please mention that you saw it in "Tape Recording Fortnightly."

Results and report

(Continued from page 9)

His entry was recorded on a Baird machine, at $7\frac{1}{2}$ ips, using Scotch tape, a Reslo ribbon microphone and an Emitape Edi-tall block, with a Vortexion and a Ferrograph as additional recorders for sound effects and dubbing.

The tape was put together in two months last spring, with one assistant to help with the dubbing and various others taking parts in the play or lending equipment.

D. J. Garrett is one of the small group of enthusiasts who last year won the club section of the contest. As with that earlier success, the winning tape was made entirely with Gramdeck equipment—this time with three decks and two pre-amplifiers. Emitape was used, at $7\frac{1}{2}$ ips, with two Lustraphone LD61 and one Chitnis M62T microphones and a wide range of home-built equipment. Mr. Garrett is 20 and has been recording for two years.

Richard A. Margoschis is a 41-yearold Public Health Inspector, who was a prize-winner in the 1959 Contest. He has been recording for about seven years, and he has contributed articles to these colums, his latest appears on page 10.

Most of his entry had to be recorded out of doors and he used a Fi-Cord, with Reslo and Grampian microphones, Emitape and a Bib splicer. A good deal of home built equipment was used for the final mixing and dubbing, as well as Bradmatic and Brenell decks.

Mr. Garrett and Mr. Margoschis are the only two winners who have appeared in earlier Contest prize-lists.

Another of the newcomers this year is Albert Pengelly, a 36-year-old Plymouth company secretary. He has been recording for ten years and his winning tape was made in a lecture theatre at Plymouth City Library, using a Ferrograph 4 S/H, BASF standard tape at $7\frac{1}{2}$ ips, one STC 4038, one Reslo and two Simon Cadenza microphones, all fed into a home-built four-channel mixer. Home-made acoustic screens were amongst the other equipment used.

Miss A. M. Goodwin is a former Civil Servant and is the first woman ever to appear in the Contest prizelists. Her recording of bird-song was made in a barn in Somerset last May, using a Ferrograph recorder, Irish tape at $7\frac{1}{2}$ ips, an STC microphone and Bib splicer.

Denis B. Affleck, is a 55-year-old telephone engineer who has been recording for only ten months. He used a Truvox recorder and Emitape, at $7\frac{1}{2}$ ips, with a Bib splicer.

Pennington Junior School submitted their entry through Mr. R. B. Cruse. The children are aged 10 to 11 and have had one year's recording experience. Their entry was made on a Reps R40, using Triton tape at $7\frac{1}{2}$ ips, and an Acos 39-1 crystal microphone. The script was written in groups by the whole class of 32 children.



Tape recording goes mobile!

PHILI



STACECOOR





The portable recorder with the lifelike sound. At last you can capture any sound you want — from a military band to a bird in a tree, from touch-line commentaries to folk singing — play it over whenever you like. For this brilliant new Philips Battery Tape Recorder goes wherever you go; records or plays anywhere, any time — even while being carried; recreates each living moment with vivid reality. Light, easy to operate, completely independent of mains electricity, this is the tape recorder for you. See it at your dealer's, today!

BATTERY TAPE RECORDER

- Fully transistorised for economical battery operation and true-tolife reproduction.
- Easy to carry weighs only 8 lbs.
- Gives up to 20 hours' recording on six small, inexpensive batteries.
- Plays or records while being carried. Transparent plastic lid protects reels.
- Simple, error-proof controls. Accidental erasure is impossible.
- Dual indicator shows battery power and volume. Warns when batteries need replacing.
 Sensitive microphone fits in side
- recess for quick-action use.
- Maximum playing time: 2 x 60 minutes at tape speed of 1⁷/₈" per second.



Holland

Made in

Remember, for the best results, always use Philips' tapes-now in colour coded packs for easy identification

Another wonderful product from PHILIPS-the friend of the family

Philips Electrical Ltd.. Century House, Shaftesbury Avenue, London, W.C.2 (BTI09)