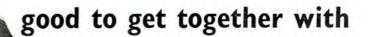
RECORDING FORTNICHTLY

TAPE RECORDING WITH CHILDREN

A schoolmaster describes the production of his contest-winning tape

IMPEDANCE MATCHING

> ByJAMES MOIR

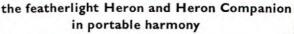


Following the world-wide success of the 'Heron' tape recorder, Wyndsor follow up with the 'Heron Companion' record player. Now everyone can enjoy records or tape or transfer one to the other at prices never before possible with matching equipment. No more duplicating equipment! The 'Heron' tape recorder scores in a less obvious rolefor in addition to putting your records on tape, you can play them through the remarkable amplifier and 7in. × 4in. speaker of the 'Heron' for smooth listening. Even when you walk out with your 'Heron' and 'Heron Companion' they're light to carry—and they match!

RECORDING CO.

LIMITED

1.11 Tel: Enterprise 2226/7 Cables: Wyndreco, London.



SPECIFICATIONS: HERON 3½ i.p.s. Output 3 watts. 1½ hours playtime, mic. and gram/radio inputs, monitoring through microphone tension speaker and Hz outputs. Magic-eye record indicator. Pocket for microphone and leads.

25gns. with mic. 850ft. of tape, spools and spare plug.

HERON COMPANION High Crystal light-weight pick-up, reversible sapphires. Continental plug connections, speeds: 78, 45, 33 and 16 r.p.m.

Price £8 2s. 4d. inc. P.T.



FIRST AND FOREMOST IN THIS FIELD

4th OCTOBER, 1961

ALTERNATE WEDNESDAYS



an absolute practical minimum of

and

WOW

That has been one of our main objectives since we started making tape decks and recorders and we feel that we have achieved this (along with many other notable features) in our present range of recorders. By the use of high quality components and fastidious precision assembly these "wow and flutter" figures are maintained:—

The Brenell Mark 5 deck at 28 gns. has greater precision and dependability than you are ever likely to find elsewhere at anywhere near the price.

IT'S A HEART THAT IS AS SOUND AS SOUND CAN BE

Abridged Specification: 3 INDEPENDENT MOTORS—
(Capstan motor—hysteresis synchronous)

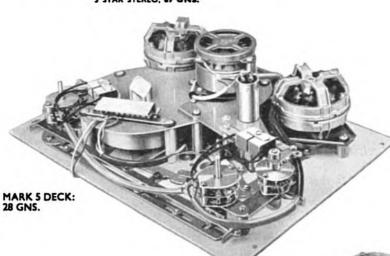
4 RECORDING AND PLAYBACK SPEEDS— I_8^2 , 3_1^3 , 7_2^1 and 15 ips.

FAST REWIND (1,200 ft. rewound in either direction in 45 secs.)

ACCEPTS 8½ in. reels PAUSE CONTROL INTER-LOCKED CONTROLS DIGITAL REV. COUNTER

PROVISION FOR EXTRA HEADS (Mono or Stereo)

TAPE RECORDERS: MARK 5 STEREO, £99.12.0.
3 STAR, 58 GNS.
3 STAR STEREO, 89 GNS.



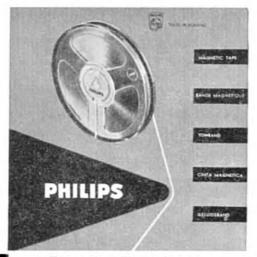


Full details and the address of your nearest stockist from the sole manufacturers: BRENELL ENGINEERING CO. LTD., IA DOUGHTY STREET, LONDON, W.C.I. Tel.: CHA 5809 and HOL 7358




MARK 5: 64 GNS.

G.D. 821



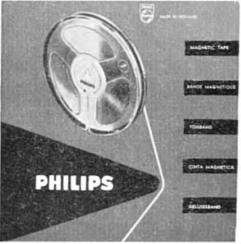
GREEN

For standard tapes



RED

For longplay tapes



BLUE

For doubleplay tapes

Fast, easy tape selection -with Philips

COLOUR coded packs

From now on, all Philips tape packs in the 3", 4", 5", 5\[\frac{1}{2}" \] and 7" reel sizes will be colour coded; green for standard tapes; red for long-play tapes; blue for double-play tapes. This entirely new packaging system ensures quick, easy identification of every size and type of tape. It eliminates the possibility of error when you change reels, makes selection easier when you're buying new supplies, helps you maintain your tape library with complete efficiency. And remember, Philips tapes are the best you can buy. They give you really lifelike sound—improve the performance of every tape recorder. Buy your Philips tapes in the new colourful packs today!



PHILIPS

the friend of the family

PHILIPS ELECTRICAL LTD • CENTURY HOUSE • SHAFTESBURY AVE • LONDON WC2
(PR3760)



WE'VE GOT WHAT IT TAPES AT THE TAPE RECORDER CENTRE

Every model, every make. Hundreds to choose from to put before you the most comprehensive selection of Tape Recorders and Hi-Fi equipments in Europe. Expert, honest advice to make sure you get exactly what you want. The most comprehensive catalogue ever published—88 pages, illustrated, absolutely FREE.

Hi-Fi Equipment Tape Recorders H.M.V. Collaro Grundig Microphones Veritone Goodsell Elizabethan Speakers, etc. Stuzzi-Magnette Elpico Ferrograph Leak Fi-cord Decca Vortexion Quad Philips Truvox Brenell Rogers Wright & Weaire Kurland Reflectograph Armstrong G.E.C. Reps Simon Jason Goodmans Wyndsor Harting Dulci C.Q. Audiograph Telefunken Pamphonic Wharfedale Minivox Philips Stentorian Elac Spectone Korting Avantic B.J. Sony Stella-Cossor S.M.E. Garrard

Connoisseur Lowther Film Industries Goldring T.S.L. Audiomaster Tape Acos Emitape Lustraphone Cadenza Scotch Boy Reslo BASF Record Housing Grundig Linear Telefunken Tannov Irish Ortofon Philips Auriol Agfa All Accessories, Tapes, etc. by return of post.

Sony Stella-Cossor S.M.E. Garrard All Accessories, Tapes, etc. by return of post. All makes in stock. CHOOSE IN PERSON— CHOOSE BY POST For free Catalogue, send this coupon to The Tape Recorder Centre Ltd., Dept. T 447 Green Lanes, London N.4 Telephone: FITzroy 2316/7;8 Name Address BLOCK LETTERS PLEASE S.M.E. Garrard All Accessories, Tapes, etc. by return of post. All makes in stock. CHOOSE IN PERSON— CHOOSE BY POST All makes in stock. CHOOSE IN PERSON— CHOOSE BY POST FOR THE TAPES ALL ACCESSORIES, Tapes, etc. by return of post. All makes in stock. CHOOSE IN PERSON— CHOOSE BY POST All makes in stock. CHOOSE IN PERSON— CHOOSE BY POST FOR THE TAPES ALL ACCESSORIES, Tapes, etc. by return of post. All makes in stock. CHOOSE IN PERSON— CHOOSE BY POST All makes in stock. CHOOSE IN PERSON— CHOOSE BY POST FOR THE TAPES ALL ACCESSORIES, Tapes, etc. by return of post. All makes in stock.

CHOOSE IN PERSON:

Central London: 82 High Holborn, W.C.I CHAncery 7401

North London: 75 Grand Parade, Green Lanes, Harringay, N.4 FITzroy 2316/7/8

Only at these two Showrooms will you find the complete Tape Recorder Centre range!





Session in Kensington . . . Party in Pimlico? Just the time to get it good on your tape recorder with GEVASONOR, the magnetic tape that's really got everything. For music, for voice, for sound whatever the source, you really must try GEVASONOR, the new tape manufactured by GEVAERT Ltd. Write for free descriptive leaflet.

GEVASONOR

MAGNETIC TAPE

GEVAERT LIMITED . GREAT WEST ROAD . BRENTFORD . MIDDLESEX GEVAERT TELEPHONE: ISL 2131




TRIVOX SERIES 80

a new range of

FOUR TRACK AND TWIN TRACK TAPE RECORDERS

Technically Luxurious"



Supplied with microphone, recording lead and 7" reel of Tape. 4 watt output.

Model R82 twin-track 55 gns. Model R84 four-track

59 gns.

Push-button controls, instant Mechanical braking, Fast Wind and Rewind, Auto-Stop, Speeds 71/2 and 31/4 i.p.s., Input mixing, Superimposition, versatile matching to other equipment. Frequency response 30—20,000 c.p.s.

also Tape Decks and Hi-Fi units *

For Technical Specification and Full Particulars write to:-

TRUVOX LTD. NEASDEN LANE. LONDON, N.W.10

Telephone: Dollis Hill 8011

*Deck with pre-amplifier mounted in attractive plinth.

Here is one expert's opinion of *

The BUTOBA



"The Butoba looks so good, is so cleverly designed, performs so well, that your reviewer had to be firm with himself to keep his superlatives within bounds."

- * Mr. John Borwick, Technical Editor of a leading tape recording magazine.
- Two speeds, 3½ and 1½, with frequency response of 50 to 13,000 cycles at 3½ ips, giving true mains machine high fidelity.
- Very high quality playback through large-sized 7" × 5" internal speaker, with full 1.2 watts output (not just milli-watts).
- Adjustable Treble Control operative on playback and record, giving high fidelity from widely different soundsources.
- Monitoring facility, with magic eye and 'phones, of mike or radio/gram. recordings.
- High sensitivity level-no lack of gain with this machine.
- Very low background noise level-lower than many mains machines 40 dB.
- Playback through radio or amplifier, with or without recorder's speaker operating.
- "Buy-anywhere" normal flashlight U2 batteries-not special radio-type batteries. Life up to 50 hours with standard cells.
- 5" reels of tape can be used, giving more than four hours with d.p. tape.
- Mains converter for home use.
- Prompt service facilities.
- Designed and engineered by an old-established firm which for years has produced precision clocks and watches, then clock-work tape recorders, and now, for the last five years, all-battery recorders. This valuable experience has culminated in the unique Butoba MT 5.

Send for full details of the machine and accessories to:

DENHAM & MORLEY LTD

Denmore House, 173-175 Cleveland Street, London, W. I. Tel. EUSton 3656-7



Anyone can operate the Garrard system. Controls have been simplified. There are three positions only. PLAY · RECORD · WIND.

2 MAGAZINE LOADING

No tape threading. No spilling. No anchoring of tape. Just place the magazine on the deck and it's ready to operate.

3 EASY STORAGE

The Magazine is the same size as an average book. It fits neatly on a bookshelf using the Library Storage Unit.

4 GARRARD TAPE POSITION INDICATOR

Gives precise and accurate indication of recordings on the tape.

CONTINUOUS—EASY TAPE RECORDING & PLAYBACK WITH THE GARRARD MAGAZINE METHOD

Garrard

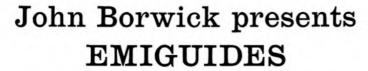
£ s. d

MAGAZINE TAPE DECK ACCESSORIES

		-			
Magazine containing 650 ft. Double Play Tape in conta	ainer	1	13	4	
Magazine only with one empty spool			8	0	
Reel of 650 ft. Double Play Tape		1	4	0	
Garrard Spool only			3	3	
Library Storage Magazine Container			3	6	
Tape Position Indicator		1	19	6	

THE GARRARD ENGINEERING & MANUFACTURING CO. LTD. SWINDON · WILTSHIRE





6 demonstration tapes that pave the way to better recording

John Borwick, the well-known writer and broadcaster on all aspects of tape recording, has devised, written and recorded six EMIGUIDES. With these, you can make your tape recordings as good as his.

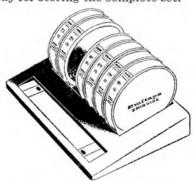
How are you on microphone technique? Ever tried trick recording? Whatever you want to know is almost certainly on emiguides, brought to you by the makers of emitape. On them, John Borwick illustrates the answer to every problem with examples: you hear the sounds you should be getting and those you shouldn't, learning as you listen, how to achieve the first and how to avoid the second.

All six tapes make a first-rate introduction to tape recording but each EMIGUIDE is available separately and is completely self-contained. Each spool can be used again for your own recordings, and is very good value at 8/6.



FREE OFFER

Start collecting your emiguides now. Every spool carries a coupon. Six coupons bring you free a special Emitray for storing the complete set.



EMIGUIDES BY

Emitape



EMITAPE DIVISION, EMI SALES AND SERVICE LTD, HAYES, MIDDLESEX, HAYES 3833



YOU CAN OWN A CARDIOID

Now, the smartly-styled D11 N joins the distinguished AKG family, with genuine cardioid performance at high fidelity. but at low cost.

D11 N was designed expressly for the discriminating amateur, and for general sound reinforcement appli-

D 11 N OFFERS:

- Cardioid pick-up pattern: lilters out sound from undesired directions (up to -15 db)
- Bass attenuation switch: cuts down excessive reverberation pick-up, adds clarity to speech (-8 db at 200 c)
- Both high and low impedance at the new international miniature 3-pin plug
- Built-in folding table stand
- Use with 3/8" floor stand, 5/8-27 adapters
- Wide useful frequency response
- High output: -51 db equivalent to 2.5 mv/ubar on HiZ
- Shielded twin conductor cord
- Impact, scull resistant and climate proof

Patents: US 2 848 561. British 755 143

POLITECHNA (LONDON) LTD. 3 PERCY STREET, LONDON, W.1

TELEPHONE: LANGHAM 6236 TELEX: 23894
CABLES: POLINDUST LONDON
Amalgamated Wireless (Australasia) Ltd., Sydney, Wellington
—Soundrite Ltd., Singapore, Penang, Kuala Lumpur — Hind
Industrial & Mercantile Private Ltd., Bombay—China Engincers Ltd., Hong Kong—Sandbach, Parker & Co. Ltd. Georgetown.



DEMONSTRATION

YOUR QUALITY DEALER FOR A



No. 20 Vol. 5

4th October, 1961

IN THIS ISSUE

We take the view . . .

Sam Wheatley's Notebook Advice for the battery portable enthusiast

> Tape in the Schools Making a contest tape

> > Tape Talk Alan Edward Beeby

Tape and Cine Richard A. Margoschis

> Stereo Notes 16 Douglas Gardner

Make way for the Ladies 18 Vivienne Gooding

Impedance Matching Technical advice by James A. Moir

Practical guide to loudspeakers Peter R. Milton

> Microphone positioning Naomi Archer

28 Equipment under test Winston Thoroughbred

30 Letters to the Editor

> New Products 33

News from the clubs 35

Tape exchanges 38

"Tape Recording Fortnightly" is published on alternate Wednesdays, by Print and Press Services Ltd., rom 7, Tudor Street, London, E.C.4.

The Editor is always glad to receive articles, news items, illustrations, etc., intended for publication. When not accepted, material will be returned if a stamped addressed envelope is enclosed, but the Editor cannot accept responsibility for the safety of such material.

"Tape Recording Fortnightly" is available by a postal subscription of 45s. per annum, including postage, or it can be obtained at newsagents, bookstalls and radio and music dealers. In the event of difficulty, write to the Publishers at 7 Tudor Street, London, E.C.4.

Back numbers, if still in print, are available at 2s. 6d. per copy for issues up to November 1959, and 2s. per copy for later numbers.

EDITORIAL Editor, R. Douglas Brown

Address all communications 7 TUDOR STREET, LONDON, E.C.4

FLE 1455-6

ADVERTISING

All advertising communications to

I CRANE COURT,

FLEET STREET, LONDON, E.C.4

FLE 0197

We take the view

'HE Consumers' Association, which raised such a furore earlier in the year with its test-reviews of tape recorders, has had another go. The current issue of its publication "Which" contains the results. (It is available only to members, who pay £1 a year and get 12 issues. The address: 14 Buckingham Street. London, W.C.2.)

Personally, I find the most surprising thing in this new article to be the revelation that half of those who use tape recorders to record music from a radio or record player do it using a microphone rather than a direct line. This is stated to have been established by a specially commissioned field survey.

I am sorry that the survey did not also reveal how many of those questioned were aware of copyright problems when they make such recordings! I am sure the Mechanical Copyright Protection Society would have been fascinated.

The new survey does not appreciably alter the conclusions the Consumers' Association reached after the earlier investigation, although some of the machines that came off badly then do better this time. The Association sticks firmly to its conclusion that the Cossor CR1602 is the "best buy".

It does, however, take account of criticisms made here and elsewhere of

A DIGEST OF NEWS, COMMENT AND EDITORIAL OPINION

its first report. This "best buy" recommendation, for example, is now qualified as being "for non-specialist listening" and account is taken of the fact that speech and music are two very different things when it comes to recording.

Experienced listeners

We are told that the new tests are based entirely on subjective listening by that odd (as it seems to me) panel of "people experienced in listening to tape recorders". We are assured that each machine was checked to see that it had not been used before and was in good working order. And it is explained that the Cossor which is now recommended as the best buy is fundamentally the same machine as is sold under two other brand names.

The new article will be of great interest to enthusiasts, though there are still some findings which I would myself accept only with considerable reservation.

For example, the two machines which I would buy above all others reviewed come in for criticism, although one of them is placed on its own as being "excellent" in reproduction and presumably loses its preeminence only when price is brought into consideration.

This time the tests have been made at $1\frac{7}{8}$, $3\frac{3}{4}$ and $7\frac{1}{2}$ ips—when these speeds were available-and one of the findings is that $3\frac{3}{4}$ ips gave results which were not significantly inferior to those achieved with 7½ ips. (All the tests were made, it should be added, using the internal speakers of the recorders.)

Another innovation this time was the use of an expensive microphone (usually this meant one costing about £10), as well as the microphone supplied with the machine. This comparison produced a surprising conclusion: that the expensive microphones did not give "substantially better" results than the cheaper ones.


Ageing tests

One encouraging feature was that the recorders aged well. Each was put through 77 record/rewind/replay/rewind cycles, which is stated to be equivalent of 100 hours use. This had no serious effect on them. One of them actually improved; two deteriorated slightly in quality of reproduction -this was out of 13 tested.

One of the most unsatisfactory things about this test-survey, I feel, is the evidence offered about troubles arising in use. In the first test last January, six out of 18 were troublefree. Four of those six developed faults in this second test. Three models which gave trouble in the first test were trouble-free this time. Four machines developed troubles on both

For my part, I should be much more chary of drawing sweeping conclusions from such conflicting evidence than are the Consumers' Association. With such small numbers of machines being handled, the element of chance can play a large part.

People take tape so much for granted that they cease to wonder at the complexity of the recorder, with its combination of electronics and mechanical engineering. It may be a long time before recorders can be counted upon to be as free from all initial troubles as a radio receiver or a washing machine.



Im Wheattey's NOTEBOOK



Underwater Recording

WHEN I was recently asked what had been my most exciting recording session, I had no hesitation in describing a recording made under the sea on the Mediterranean coast of France, near La Dramont. I was testing a new microphone fitted to a full diving mask at the time, and can still remember my first words after going in off the rocks there: "Here I am in the deep blue sea at last."

All the preliminaries had been done at home in covered baths and test tanks, but now I was going to inspect a sunken ship lying in 40-50 feet of water. My description of this forlorn wreck was a most satisfying experience, the culmination of many hours of trial and error with a means of recording never previously successfully used.

Since this could be a very interesting and useful extension of the hobby for tape enthusiasts, especially those with battery portables, I would like to devote this issue to diving and the use of microphones under water, outlining some of the problems.

HISTORICAL

Divers from the earliest times have been very much cut off from the surface once they have placed their copperhelmeted heads under the water. Once submerged they had to rely on crude signals affected by tugging on their safety lines to communicate with the surface vessel, and divers working together below had to bring their helmets close together and talk to each other in muffled jargon.

This tedious procedure was carried out for years until the introduction of microphone and amplifier gear changed the whole pattern of communications between divers and surface craft.

Because of the large amount of space in a diving helmet, it became possible to instal a robust microphone which also served as a loudspeaker. Connections to the amplifier and control gear above were incorporated in the safety rope and air line leading to the diving platform, enabling the diver to exchange essential orders with his crew on a rather slow "over to you" process. The system

still serves today for all full-suited heavy diving operations.

FREE DIVING

With the introduction of free diving by "frogmen" in light rubber suits, or "skin" divers, where the conditions are warm enough, mobility was greatly improved, but communication was completely eliminated. For naval purposes, the breathing mixture was mainly oxygen, the carbon gas expelled by the diverbeing purified and re-circulated. This method prevented tell-tale bubbles rising to the surface and broadcasting the position of the diver—an essential safeguard during offensive operations. Obviously no communications, apart from hand signals, were possible either.

At that time free diving equipment was restricted to Naval and Military personnel. After the war, when it was possible to equip civilians with "frogman" suits, a compressed air breathing apparatus which allowed the foul air to escape in the form of bubbles became available.

There are points for and against each system. From communication aspects, both had equally restrictive features. Each required a nose clip, and air inhalation was achieved through the mouth, the air taken from a flexible tube and flanged mouthpiece which was gripped

DRY CELLS and their uses

THE recent tragic news of the Central Brazil Expedition brought to mind a similar expedition organised for the BBC some while back. The expedition had been equipped with BBC portable recording equipment, including silver zinc accumulators which we used instead of dry cells for the E.M.I. L2 recorder.

On their return the members tendered a list of certain items, including a number of accumulators, which they had lost on their journey along the upper reaches of the Amazon. Explaining the loss of the cells, their leader wrote: "... they were lost due to being thrown at hostile Indians from whom we were escaping."

by the teeth. This was a mouthful indeed. Speech was quite impracticable because articulation was not possible without loosening the grip on the mouthpiece. When this was done water was let into the mouth.

It is here that I feel some readers will find a new interest in their hobby, both in the techniques of using their equipment or in the designing of suitable gear and its subsequent testing in the water.

SUB-AQUA CLUBS

To those who are contemplating extending their hobby in this direction, I would like to make one important statement. Although many thousands enjoy the hobby, even in cold waters, diving is a serious business. You must be properly instructed and trained to use reliable equipment. The best introduction is through a Sub-Aqua club. If you want to dive yourself, club instructors will make sure you are confident and able. If you are interested in the design of recording equipment for this purpose, you will require the help and co-operation of the club members in testing the gear under water.

It is important to remember that for adequate speech quality you will not be able to use the normal mouthpiece, and therefore a full face-mask is needed. This means that precautions have to be taken to prevent foul air accumulating in the mask. It is this feature that makes recording or speech communication by the diver more risky than otherwise. Safety First is the maxim of all good clubs in the underwater world.

EXPERIMENTS

All early experiments in underwater recording for the BBC around 1956 were made by myself, because it was my job to utilise portable recorders whenever they were the most suitable means of getting material for broadcasting. The E.M.I. L2 was the only instrument available at that time, and by present standards it was a bit heavy and on the bulky side. Anyone starting now has the advantage of using transistorised gear and the attendant benefits of small size and weight. From the broadcasting angle, immediate topicality is best served by a direct line from diver to surface, with either a radio link to the shore, or by direct line to the studio.

We have successfully accomplished quite a number of broadcasts including one for television concerning the Loch Ness monster, and one from the sea bottom at Worthing where Alan Dixon sat talking direct to the BBC Studio at Leeds. Of course, there is always a risk of failure on such occasions by reason of the weather, tides or cold fatigue. I think it would be fair to say that even professional engineers would not wish to do these shows regularly, however exciting the material available.

In my opinion recordings of underwater exploits are best attempted by trained divers who have a flair for descriptive reporting, and it is also a matter for discussion as to whether the

(Continued on page 36)

TAPE is a wonderful medium for bringing together drama, speech training, imaginative work and written expression, and that is what my class and I tried to do for Pennington Junor School's entry to the 1961 British Amateur Tape Recording Contest.

I should explain that I teach the "eleven-plus" class in a village school. Please don't get the picture of downtrodden waifs slaving at IQ tests in a hovel; we have a light and airy new room, and the children are as happy, healthy and energetic as one could wish.

My 1960-61 boys and girls were exceptionally pleasant children. I tore my hair at first over their three R's, but they soon showed remarkable talent in art and drama. So when

LIFE IN 1801

By R. B. CRUSE

basic work improved we were able to develop their dramatic powers.

Mrs. Shelley, our headmistress, has evolved some wonderful techniques in "music and movement", which she takes with my class once a week. When I saw a lesson I was struck by the way the groups of children worked out imaginative situations. They were really making up their own little plays without words, and miming them in perfect harmony

with the mood and time of the music. Obviously this ability could be used in other ways.

In previous years my classes had started projects in February or March; projects which entailed collecting things and writing booklets. This work was useful and interesting, but I felt a change was needed. I had started taking Tape Recording Fortnightly, and one of my first issues gave the results of the 1960 contest. The children were told that we might enter for the 1961 contest.

The school recorder, then less than a year old, is a Reps R-40; a large

SCHOOL TAPE CLUBS

In a previous article members of the Lancastrian Broadcasting Club were portrayed producing a tape recording for broadcasting to their school-fellows. In this, the first of three articles, PAUL GROVES, the Master-in-charge, describes his club's experiences with different broadcasting material

JUST as a club cannot run successfully if its recording equipment is faulty, so too it cannot flourish if its material lacks inspiration or is too stereotyped: a club which records the same type of programme at each meeting is doomed to failure.

The maxim at the Lancastrian School is: "any sound is worth recording-it may come in useful." visiting lecturers who come to the school are surprised, at the end of their demonstration, to find a microphone thrust under their noses and a small boy requesting that they repeat some particular effect; a most valuable tape of the instruments of percussion in the orchestra was obtained in this way. When the school Morris Dance Team celebrates May Morning in the playground, the tape recorder, on a long lead borrowed from the caretaker, follows them out to record the festivities for a "School News" programme; as the masters' football team, leaves the dressing room, on the occasion of an epic match with the school First Eleven, a club member will be there to interview some of the personalities; the sound of football boots on gravel and the cheers of spectators may also be recorded.

In this way a record in sound of events in the school year is kept, and valuable practice in the skills of interviewing and recording out-of-doors is obtained.

However, the club began in a modest way by recording biographies of Faraday and Galileo for the science master; other clubs would be advised to begin very simply so that the members gradually assimilate the techniques of broadcasting. It is a mistake to overlook simple material in the search for something exciting and dramatic.

One of the most successful tapes at the school was a short story written by the school captain, Chris Kettel. It began as a composition and was passed to the club by the Head of the English department, Mr. D. Harmsworth, as suitable script for broadcasting. Mr. Harmsworth sometimes sets his senior boys the task of writing stories suitable to the medium. This particular one was based on the author's holiday experiences of life on the farm. Chris Kettel read it himself, and with a rustic dance tune at the beginning and end it made an excellent ten minute programme.

While every boy or girl may not be able to write a short story, everybody in a school can write a letter. Broadcasting is at its best when personal views are expressed in a lively manner. Letter programmes, modelled on the BBC's "Dear Sir" and "Any Answers" are most popular at the Lancastrian School. Various forms are asked to write letters on specific topics. About twenty letters representing typical and unusual points of view are then edited into a programme linked with my comments. Clubs wishing to try this will find "Smoking," "Homework" and the "H-bomb" lively topics to begin with.

One of the aims of the club is to teach

its members the differences between good and bad broadcasting. All members are trained to look for suitable material and are encouraged where possible to write it up themselves. They know that there is much more satisfaction in broadcasting their own work than other people's; and then too, there is always the thrill of hearing their own names in the credits which feature at the end of every programme.

All ideas for programmes are discussed before they are scripted. The vital question is always: "Which is the best way to present this material?" The straightforward story has been mentioned, but it may be better to divide it up into parts or even voices. This latter method is a particularly suitable way of presenting documentary, biographical, religious and poetry programmes. The club has made successful tapes in this way on Louis Pasteur, parts of the Bible, prose and poetry anthologies on Spring and Christmas, and "The Pardoner's Tale."

This method (using up to eight voices) makes facts and figures and literature more palatable—always remembering that a good ten-minute tape is to be preferred to a mediocre twenty-minute one. Many schools will also find that a magazine or miscellany programme including a short story, some letters or poems, and the School News, linked by light-hearted music, is preferable to one long one on a single topic.

Interviewing has already been mentioned in connection with outside broadcasts. Since the Lancastrian Club began there have always been at least two members who have shown a particular flair for this, but even so, questions are always scripted for the interviewer and where possible the person interviewed is given notice of them.

Plays form fifty per cent of the content of programmes broadcast by the club. From experience the writing of these is left to members who show skill at this kind of writing. In the past year the burden has fallen upon David Longlands, Simon Frost and George Eld. The best script, called "A Trip to the Moon" was written by David Longlands.

(TO BE CONTINUED)

With his first entry in the British Amateur Tape Recording Contest the author gained first prize. In this article he describes the production of his award winning tape

and powerful instrument with the Collaro Mk. IV deck and an Acos crystal microphone. This was our total equipment—and we weren't at all sure how to use it in the best way, as no one in the school had produced any sort of creative work on tape. So when I broke off my narrative during a lesson in March to suggest a historical tape project we started more or less from scratch.

Of course, the class were as keen as could be; their immediate reaction was "Good idea, let's start straight away." They already had a fair background knowledge of Georgian history, and we had plenty of time and opportunity to develop our ideas.

First we decided on a number of brief episodes—a duel, a concert, gambling, a prize-fight and so on—each needing several lines of dialogue. Next the children split into groups to write the words, choosing their own sections. As far as we could manage it, everything had to be correct for a day in 1801. This meant some research, though we had to use imagination too; we couldn't get authentic street cries, for example, so we made up our own.

Occasionally there was a plaintive cry of "Please, sir, we don't know what to write," but most of the groups worked steadily to produce a reasonable script. We discussed each piece together, deleting inessentials and adding details.

I bought 1,200 feet of acetate tape (Triton, the most inexpensive I could find), and after a little practice the first group to finish recorded their section.

I still think this is the best bit of the tape. It describes the pressganging of a sailor; the callous midshipman, the drunken seaman, his distraught wife, and the ironic singing of the press-gang combine to make a most effective episode.



The "happy, healthy and energetic" children of Pennington Junior School

Next to be finished was a brief section portraying child labour in factories. This required the noise of machinery, and after some experiment we decided to record a few children rattling rulers against chairs and desks at $3\frac{3}{4}$ ips. Replayed at twice the speed this gave a realistic effect, and superimposing the voices was easy.

So for some weeks we spent perhaps half an hour a day on the recording, often when an art lesson or other work was in progress. We brought in a few more sound effects including the school fire bell; coconut shell from bird tables; and a toy trumpet for the coach horn—I found Alan Beeby's articles on sound effects most stimulating—and gradually we built up the tape.

We also recorded a number of crowd effects, and I now know that thirty-two children can make enough noise for a crowd of several hundred.

Meryl Adler made an excellent announcer. Nearly all the class had lines to say, and everyone tried so hard that it would be unfair to pick out any for special mention-except Andrew Lewis; he developed his vocal powers remarkably, and became a star performer. One boy-perhaps reared on too much televisionassumed a mock American accent when rehearsing. Two teachers' voices had to be used; Mrs. Selby took the part of an actress, and the depraved voice of a gin-shop proprietor was my own.

Although I had never spliced tape before, I assumed the responsibility of the editing. Before I could buy a splicing block a friend made me a grooved piece of wood which served perfectly for hundreds of splices. The editing sequence took three or four weeks to complete. We improved poor quality episodes by re-recording short sequences, and gradually cut down the tape until at last it ran for less than fifteen minutes.

The class heard the tape through several times during this period; in fact, they never tired of hearing it—though I did! At last, with myself by now feeling sick of the whole thing, the project was completed. I copied it on a neighbouring school's recorder, and sent it off quite convinced that it was crude, dull, and with no chance at all in the contest.

Was the effort worth it? Yes, very much so. Apart from the delight of winning a national contest and the value of the prizes, much was gained educationally.

The historical research and writing of the episodes meant a lot of valuable work and many facts were learnt which will be remembered. The children had the great satisfaction of carrying out a useful project; their interest did not flag throughout. Their acting ability could be seen to develop in a few weeks. I believe that nothing but tape could have done all this in such a short time.



SCOTCH BRAND MAGNETIC TAPES

When you record on scotch Brand Magnetic Tape, good equipment gives of its best. scotch (and only scotch has builtin silicone dry lubrication. This exclusive process reduces head wear and static, to give improved performance under any climatic conditions. The scotch Brand range of Acetate, P.V.C. and Polyester includes standard, extended and double-play tapes. So you can be sure of getting the right tape for the job when you specify scotch Brand.



ALAN EDWARD BEEBY'S. APE TALK

A NYONE for fish and chips? If so, you may be interested to learn that a brand-new fish-and-chip shop has just opened smack opposite the Beeby Residence. Know what it's called? Eh? "The Chippery"! Yes! "THE CHIPPERY"!!! Stone me, it's raised the tone of this neighbourhood a couple of notches, I can tell you! I mean, it does something for one's social status, don't you think?

Imagine a telephone-conversation with, say, the Duke of Dillwater: "We'll be round for cocktails about eight on Thursday then, Mr. Beeby. Number 88, did you say?" "Yes, that's correct, Your Grace; dead opposite 'The Chippery,' you know." What a farce! One squeak of this to the Lord Chamber-lain, and I've had it for the Buckingham Palace Garden Party this year! And another thing . . . Beg pardon? What's all this got to do with tape recording? I'll tell you what all this has to do with tape recording any important for the buckling name.

tape recording, my impatient friends!
This fish-and-chip shop opens five days a week at 4.30 p.m. Between then and 11.30 p.m. it is downright impossible to even think of doing any tape recording! People shouting and yelling, cars grinding to a halt just outside the front-door, engines running, car-doors slamming, brakes squealing, kids screaming and hollering, and now, if you please, a gang of leather-jacketed, skid-lidded herberts have made it their nightly rendezvous, complete with at least a dozen highpowered motor-bikes all going at fullthrottle!

Try what? Going into another room? Which room, pray! I've tried the sittingwhich room, pray! I've tried the sitting-room and the kitchen; I've tried the bed-room and the study, I've . . . Where? YES, I HAVE, MATE! It was too . . . well, it was too cramped, for one thing. And anyway, you feel such a daft nit, squatting on the floor in the pantry!

Anybody with a lonely, isolated cottage on the Cornish coast care to do a swop? Sounds of howling-wind, waves breaking on rocks and sea-gulls' cries not objected to: at least, they'll come in useful for

sound-effects!

-

Offering recommendations for suitable O"background" music items some time ago I pointed out that these record-ings (on disc) could be purchased only by members of the Institute of Amateur Cinematographers. I also promised further details of the conditions currently governing the use of the recordings by amateur enthusiasts.

I have now received a comprehensive, three-page leaflet on the subject from the Institute's Secretary which, I regret to say, is far too lengthy and involved to even attempt to boil down without leaving half the contents out. Nevertheless, from reading the leaflet in full, it seems clear that membership of the

Institute does offer many useful benefits to the serious-minded tape enthusiast, and I strongly advise those of my readers wishing to employ recordings of specially-composed "mood" music to contact the Secretary at 8 West Street, Epsom,

THIS MONTH'S RECOMMENDA-TION: For sea-scenes—waves, seagults, ships, coastline-panoramas, etc., "The Tall Ships" by Trevor Duncan. Obtainable from Inter-Art Music Publishers, 33 Crawford Street, London, W.I.

"CRY FROM THE HEART"
DEPARTMENT. "Please, please
give us quieter 'stop' buttons on our
tape recorders!" The plea comes from a
colleague of mine who recording school colleague of mine who recently sabo-taged the efforts of a BBC mobile recording-unit with his!

He was taking the opportunity of taping a theatre-organ recital at the same time as the BBC-boys when, halfway through the performance, his tape ran out unexpectedly. He pressed the "stop"

button . . . "BOINK! !!"

Yes, they had to do the whole lot gain! According to my (red-faced) again! colleague, the sound came up on play-back just like somebody slamming an iron door! Manufacturers, please note.

FROM time to time, queries reach me Concerning the purchase of blank-cartridge revolvers for use in amateur tape and cine productions: hence, the following few words of advice on the

First, remember that, except in the case of specially-built items in the .22-calibre range, you will require a Firearms Certificate to enable you to purchase a weapon. Application should be made

to your local police station.

Another tip: choose a gun which has the barrel blocked. Certificates are more readily granted here than for weapons capable of discharging bullets. In any case, an open-ended appearance of the barrel can usually be carried out for a

small extra charge.

Second-hand guns are, of course, the more economical buy, and thoroughly reliable in performance, provided you go to a reputable dealer. DON'T buy ancient, used revolvers from back-street, second-hand shops: such items have usually lain rusty and neglected for years, and are potentially dangerous. buying privately, insist on an expert check-up before completing the sale.

Messrs. Webley & Scott Ltd., Park Lane, Handsworth, Birmingham, 21, have

quite a reasonable selection of used, converted revolvers to offer from £6 upwards. A postcard to the secretary, Mr. B. J. Onions, will bring a copy of

the firm's current list.

O the Editor: "Dear Sir, With regard to your recent suggestion that I should interview comedian Harry Secombe on the subject of tape recording, I beg you to consider the fact—before taking any drastic steps—that I have a wife and a home to support! Well, sir, you're not going to believe this, but . . .

Me: Are you interested in recorders, Mr.

Secombe?

Harry: Definitely not, Jim! Bought one some time ago—dirty great thing with iron wheels, plastic knobs an' that. Couldn't get a squeak out of it!

Me: That's queer! What sort of tape did you use?

Harry: Tape . . . ?

Me: (Discreet cough) Have you any comment to make on wow and flutter...?

Harry: Best double-act in the business today, Jim!

Me: . . . And artificial reverberation? Harry: I'm trying to give it up!

Me: How about recording-heads? Harry: Couldn't say. Never had my

head recorded!

Me: (Mopping brow) Mr. Secombe, what are your views on the concentration of weak sound-impulses by means of parabolic-focusing and . .

Harry: Watch your language, Jim, lad! I've a good mind to report this to your Editor! What's his name?

Me: (Desperately trying to think straight) Er . . . Mr. Brown.

Harry: A likely story! Tell that to the marines! Look, there's one, sitting in the second row of the stalls at the London Palladium, where I am currently appearing in the all-electricallylit, foot-and-mouth-type entertainment entitled "Let Yourself Go," purely for the lolly!

Me: Mr. Secombe, that was rather an obvious "plug."

Harry: Ah, now-speaking of plugs-I'd be interested to know whether you are in favour of a more rigid programme of standardisation, having regard to the continually-increasing regard to the continually-increasing influx of foreign recording equipment into this country . . . Mr. Beeby, what are you doing? Please don't walk up my dressing-room wall like that . . .! Wipe the foam from your lips, and stop that sound type correspond screaming . . . !

THERE appears to be some con-fusion concerning the Numix mixer manufactured by the Nusound Recording Co. I've been asked several times if this item can be used with any make of tape recorder. The answer is no. The Numix was designed and built specifically for use with the Ferrograph recorder only.

FROM RECORDING TO CINE

Part four of a new series by Richard A. Margoschis

RECORDING THE SOUND TRACK

WE come now to the problems which face us when recording the sound track to accompany our film. In using tape we are fortunate, in that if we do make an error we can, at certain stages anyway, make corrections by editing, without having to make the whole recording again. This is not so with stripe on film, for it is impossible to cut out sound, physically, without removing some of the picture; this suggests that when using stripe it might be advisable to make the sound track on tape first and then, after checking with the film, to dub it on.

Referring to the four types of sound track mentioned in the last article (September 20 issue) we can consider first the preparation of a musical background. From your timed cue sheet, you will know the times at which certain music must begin and end; using this, you can cue in your various pieces against a stop-watch or seconds clock—again the dark room clock is

admirable for the job and big enough to be easily seen.

Where certain bars of music are to accompany certain pictures the timing is more critical, and it will be necessary to time from the beginning of the piece to the bars required; from this subtract the time from the beginning of the film sequence to the particular frames and your music must start that number of seconds after the start of the piece.

The second type we must consider is a plain commentary. This having been prepared in the form of a script, it must next be presented to the microphone in the best possible manner. Assuming that you are going to do this yourself, read it through until you know it well. I find it is a great help to read it aloud, in order to be sure that I am getting the correct intonation to each sentence.

When actually recording, it is necessary to have a visual aid to be able

to cue in the various parts of the commentary at the correct time. This can be provided by a suitable time-piece or by the film itself. I think that, in several respects, the former is preferable.

If you select this method, place the clock sufficiently far away from the microphone but in a position where it can easily be seen at a glance. Have your script, which should be typed or clearly written in double spacing, lying before you in single sheets; fan the sheets out on the table so that you can easily and silently remove one when you have finished it.

Start the clock and the tape running, volume control set at a previously checked level, and commence reading as the seconds finger comes on to zero. After finishing the first paragraph, wait for the seconds finger to arrive at the number of seconds indicated for the next paragraph to start and then continue your reading.

Stereo recording is easier than you think

STEREO recording is subject to the usual laws of growth, including the one about the egg and the chicken. If more people tried it there would be more ideas about what to do; and if there were more ideas about what to do more people would have stereo recorders.

I would appeal, above all, to tape enthusiasts with a taste for the fanciful to try their hands at the game. The fact that stereo is so much more realistic than mono is, surprisingly enough, a great asset when it comes to this sort of thing.

I am not quite sure why. Partly, it must be because some element of the remarkable is already present in the disembodied sound—as distinct from a sound in a box.

Norman Paul who is well on the track of something with his sounds from a second (mono) recorder and an extension speaker that can wander about (for creating special effects during the recording session).

People with technical leanings and

Stereo Notes

By D. W. GARDNER

equipment can contribute a good deal to this exploration of stereo possibilities. It is true, for example, that instruments will wander from side to side occasionally, even when they are not supposed to and the effect can be contrived by varying the balance controls during playback.

It should not be difficult to evolve a recording technique that will achieve as much movement of this kind as may be desired. Remember that sounds in the higher frequency range are easier to push around than the lower ones. You will also find that people vary in their capacity to localise accurately—although not many will fail to achieve reasonable separation.

Apart from the realm of pure fantasy, it does seem that one of the best introductions to stereo recording is through recording plays and excerpts from plays. Getting actors and actresses may be an

obstacle at first but this should not remain a difficulty for very long if you go the right way about it. For amateur acting is extremely popular and any dramatic group will tell you that they have great difficulty in finding parts for everyone.

Why not drop in on one of the groups in your area and see what can be organised? You could start by suggesting that they might like to hear a recording of a part of their current production; and once they have agreed you could ask for their co-operation over the special techniques involved in stereo recording. Before long, I am sure, a few of them would get really interested in the business and be pleased to take part in a whole series of experimental productions. Many of these types are also looking for opportunities to do some script writing and producing, which is just what you would probably need.

I wonder, by the way, if the Federation of British Tape Recording Clubs has a line of contact with the British Drama League. If not, I feel sure that they could help each other quite a lot, beginning with exchanging addresses of groups interested in the idea of combin-

ing forces occasionally.

Generally it is not necessary to watch the minutes on the time-piece, unless a break in reading extends for more than one minute; in such a case note on your script the time of the beginning and end of the break and be sure the seconds finger goes round the required number of times.

SYNCHRONISATION MARKS

When your recording is complete you will, no doubt, be eager to try it against the film. This is the next step in the procedure and it brings along the next problem—how to start the film and tape in perfect sync. Try the following procedure.

Splice on to the tape a coloured leader, the splice being exactly five seconds before the start of the sound track. Splice on to the film a good length of black leader and, about ten seconds from the film end of it, scratch away a small area of emulsion in the top right hand corner of a frame. The exact timing of this is not critical, as it is used only as a warning.

Now make a similar mark exactly five seconds (eighty frames) before the first frame of your picture. Run up the projector and recorder to normal working temperature—this is important—and, while doing so, adjust the reflector to throw the necessary light on to the strob, and adjust the projector speed to hold the strob steady. Stop both machines.

Load up the recorder and position the splice between leader and tape—which is really your tape sync. mark—against the play-back head. Load up the projector with at least twenty seconds to run before your warning mark appears. Switch on the recorder but hold the tape still by means of the pause control; without altering the speed control, start the projector.

Watch for the warning flash on the screen and then when you see the second flash, the film sync. mark, let go the pause control to start the tape. The two machines will then be synchronised. Because the projector now has a spool of film to move, however, it might run slightly slower, so adjust it against the strob immediately.

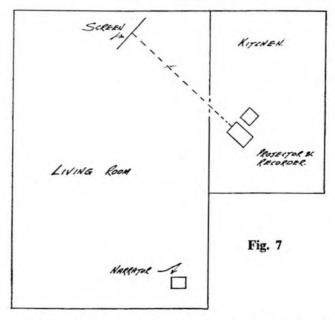
It is, of course, possible to reverse the order of starting the machines, but I think this undesirable because of the fact that the projector takes slightly longer to get up to running speed than the recorder, and you would not have a visible sync. mark on the screen.

As the film proceeds, watch the strobe. If it tends to turn clockwise, the film is running a little too fast, and vice versa. I think you will find it easier to correct a case of film-behind-sound than sound-behind-film.

You will now know whether or not your sound track is perfectly timed. If you think it is not, check it again before making alterations. If it is necessary you should be able to adjust the timing by cutting out, or splicing in, the necessary lengths of tape between sections of the commentary.

voice! It can be argued that when the film is shown you will hear the projector in any case, but I see no reason why its sound should be spread around the room by coming from your loudspeaker as well. Actually, 8 mm projectors have an advantage here, for they are quieter-running than the larger sizes.

Nevertheless, the difficulty can be overcome, and some modern house



Earlier, I mentioned that the sound track could be recorded against the film, in other words, as the film is being projected. My main objection to this method is that, unless you take special precautions, you will record the sound of the projector as well as your

designs actually provide a clue to the answer. To be successful, especially with the usual type of microphone, you really require the use of two rooms, and a serving hatch between a kitchen and dining-room can provide the required conditions.

Projector and recorder can be set up in the kitchen and the picture projected through the hatch into the dining room, a piece of plate glass being placed across the hatch to further reduce noise (see Fig. 7). So long as you can see the film, even if it is reversed through an opaque screen, such as a sheet, it will give you your cles.

Other problems arise because, in order to control the speed of the projector, the recorder will also have to be in the kitchen. So you require an assistant (wife or husband) to operate the machines or speak the commentary. In addition, a low impedance microphone will almost certainly be required, due to the length of lead necessary.

In the next issue, in the final article in this series, I shall discuss the more ambitious kinds of sound-tracks.



Now time

UTUMN. Clocks soon to be Achanged, muffins for tea-and evening classes. All over London schools have been opening their doors to the adult population at the beginning of the first term of the new school vear.

The range of subjects you can study is unbelievably varied, from basketry to boat-building, from languages to flower arranging. But will you find tape recording there?

If you had asked that question this time a year ago the answer would have been a regretful, "No." This year the answer for Londoners is thankfully, Yes.

NOMINAL FEE

Instruction is now available at a number of schools for a purely nominal feeseven shillings a term. If you're suffi-ciently keen it's up to you to find out where and inquire just what the activities of this particular class happen to be. Check in the L.C.C. booklet *Floodlight*, and see if there's a class anywhere near you. If there is, go along and see the principal and explain what you want. He'll most certainly introduce you to the tape recording instructor who can tell you exactly what his class does.

It may well be that you don't even need to have your own equipment. There might be scope for you if you're interested in recorded drama or production or even writing for sound features. Even if you think that your own particular interest is of little value and only indirectly connected with recording, go along and have a chat. You might be welcomed with open arms and find yourself introduced to an unexpected field of activity

that just meets your needs.

Ay Diary AST month when I was writing

up my diary for you. I was so full of holiday plans I could hardly stop talking about them. Now it's all over -we've been back home for three weeks and it's difficult to believe we were ever away.

But what a country Scotland is! Rain? It rained every day; oilskins, sou'wester and gumboots became our uniform dress. I don't mind the rain, but it did make recording very difficult. There was water everywhere; the sea in front of us, waterfalls cascading down the mountains behind us, rain sometimes as fine as mist and at other times pouring in torrents on top of us and finally oozing up through the waterlogged ground under us. Is it so surprising that many of our recordings are of the sounds of water?

I had no idea how many quite different kinds of sounds can all be made by water. From the bubbling of the burn to the throaty roar and rumble of the massive fall, from the tinkle of the wavelets over the sand at low tide to the full force of a night gale with lashing winds and the ominous trail in the sky of a distress rocket from some ship in danger out at sea. All so very different, yet all equally expressive.

We didn't record any seals, but we did see some basking on the rocks off the coast of Skye. I should dearly have loved to go ashore but the little thirtyfoot boat that was taking us up the Sound of Sleat was being tossed around like a matchbox and wouldn't have stood a chance amongst the breakers pounding against the shore.

I'm still kicking myself for missing another recording. One afternoon we

heard the most unearthly sounds echoing among the crags immediately above our camp. Stupidly I ran out to see what was happening without stopping to pick up the recorder. Searching the rocks through my glasses I spotted them; a magnificent pair of ravens.

Their cry is a weird croak, but with all the power of a klaxon behind it, and it was this that had brought me running from the tent. In a few seconds they were gone, and although I kept watch we didn't see them again.

That's part of the fun of recording. One never wholly succeeds-there's always something left to accomplish. A good, genuine recording of wild ravens is now a must on my list for the future.

Now it's a case of back to the common task, to dull routine. Dull? Only by comparison for life need never really be dull for anyone concerned with such a vital, exciting activity as recording living sound.

No one can deny but that we live in troubled times. The threat of war becomes daily more terrible. A great gentleman has gone proudly to prison, rightly or wrongly, for publicly demonstrating his belief. Countless others would be glad to follow. This is no place to argue either for or against the action that our fellow citizens are taking, but it definitely is the place to remind you that what happens today will be history tomorrow. Those of us concerned with the recording of life in our times are finding it anything but dull!

WHAT a wonderful thing it would be to be able to go into the jungle and see all the wild animals and to record the sounds of their voices. Some people do. Have you seen on television the films that they have taken? I think you must have to be rather brave to go and photograph a live lion and record the sound of his roar. I'm not sure if I should be brave enough, but I'd like to try if I had the chance.

If anyone ever does ask me to go into the jungle they're sure to say, "Have you ever recorded any animals before?" and if I have to say, "No!"

they'll probably look for someone else instead. So I've recorded lots of animals just in case. Have you?

My old cat was the first one I recorded. "Pushca" is his name and he's not very exciting. He doesn't make much noise either, and it took me a long time before I had recorded all his different meows and funny little purring noises. But he is a real animal and he can be quite dangerous if he doesn't get his food just exactly when he thinks he ought to have it. Have you got a cat, and if you have, have you tried recording him? tween you and me it isn't really as easy as it seems, but we musn't tell people that, otherwise they'll think we can't record the real wild animals.

Of course, a dog would do, too.

Mind he doesn't jump up and knock the microphone out of your hand, though! Some friends of mine have got some birds in a cage and I think I'll ask them to let me record their Even some very little anisinging. mals can be recorded.

Once I recorded a tiny white mouse. He squeaked and made all kinds of odd noises but I think he was a little bit wild too because in the end he bit my finger and made it bleed!

When you've recorded all your own pets I'm sure you'll find that some of your friends have other creatures you could record.

Then perhaps one day you might get the chance to go off on an expedi-tion to all the thrilling places that I've not been able to go to-yet!

18

Make way for the LADIES

Personality of the month—8 Mrs. Dorothy Brown

I WONDER how many of my readers really believe that women can be as interested in tape recording as men? I'm quite sure that at least some of the gentlemen who loyally invest their 18 pence every other week hastily turn to the next page when they come across the heading "Make Way for the Ladies." That's a pity, because I doubt if any of them would object to having a cosy chat with a Director of a company manufacturing some of the finest recording equipment made in Great Britain.

"I shan't keep you more than half an hour," I had told Mrs. Dorothy Brown, Director of Vortexion Limited, as I made my appointment for eight o'clock one evening. In fact it was nearly 11 o'clock that night when she waved good-bye after an interview that was more like a reunion between old friends.

Time and time again I have referred in these columns to the welcoming friend-liness I have met wherever I have gone to talk about tape recording. To be honest, I did wonder if something a little more formal might be expected from the top executive level of a concern whose reputation is almost legendary. A smile from Mrs. Brown and a rather large Martini appeared simultaneously to dispel my fears

"Why," asked Mrs. Brown, "aren't more women interested in tape recording?"

Now strictly speaking I was there to ask the questions and she was supposed to supply the answers, so I couldn't help giving a sly little grin to myself when I found the tables being turned. Astride my favourite hobby horse I explained how Tape Recording Fortnightly, the first magazine of its kind, is also the very first to cater specifically to the needs and interests of our sex.

"I believe the trouble is," said Mrs. Brown answering her own question,

Brown answering her own question, "women tend to be a little scared. A television set may be an even more complex piece of equipment electronically, yet these days there must be few women who would hesitate to switch one on, so

isn't it rather silly to be frightened of a tape recorder?"

I agreed, of course, as she went on. "The machines that my company produce are intended for use by either professionals or really serious amateurs, yet at the age of 11 my daughter was in sole charge of one at her school. She used to do all the recording work for the entire establishment without any help whatsoever!"

Even making allowances for an inherited family aptitude 11 years is pretty young to be playing around with top A new regular monthly feature

Edited by Vivienne Gooding

quality equipment. And to get consistently good recordings over a period of time as I've no doubt she did speaks volumes for the simplicity of its operation. Mrs. Brown was very quick to add that although naturally biased in favour of her own products she believed that almost any other intelligent child of the same age could operate almost any other make of machine equally as well.



When I asked her what private use she made of tape recorders she at once became the proud mother again.

"My daughter's 19 now and she's very keen on ice skating, in fact we have hopes that in a year or two she might be taking part in some of the international contests."

Congratulating her I asked what the connection was between recording and

ice skating.

"The recorder plays a most important part in Ann's training. All her movements on the ice have to be timed exactly to music, and so between us we work out a suitable programme which I record on tape, editing out any movements not required. As the sound reproducing equipment at the rink is limited to a 78 rpm turntable I have a disc cut from the tape and Ann takes it with her when she goes to practice. It's as easy as that!"

Mrs. Brown showed me the machine she uses, a perfectly ordinary (three-yearold) Vortexion model W.V.A. without any

special modifications.

"Ann's using it to learn Italian, too. I got hold of one of the 'language on tape' courses for her and I've been surprised how quickly she's managed to pick it up."

When speaking about her business activities Mrs. Brown was very modest, but I couldn't help feeling that her personal approach to commercial life must have contributed in no small way to her firm's success.

"I like to feel," she said, "that our customers are people who are as interested in sound recording as we are. We don't just deal in goods and money like a grocer selling packets of tea. We're very conscious of our position in the recording world and we're jealous of our reputation too. I wish you could see our service department—equipment comes in to us from all over the world for maintenance. It's not at all unusual for us to have to remove the remains of a family of bugs that have lived quite happily inside a machine during its five or six years' use in the tropics!"

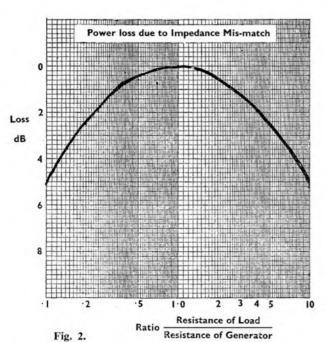
So much has been said recently about servicing difficulties with some kinds of machines that I couldn't resist the temptation to ask Mrs. Brown what the position was for private owners of her recorders.

"Servicing isn't really a problem for us," she replied. "Other manufacturers who perhaps cater for a rather different market probably have their own method of handling repairs. In our case we don't expect a machine to go wrong but if any attention is required we much prefer to check it over ourselves at our own works rather than have anyone else interfere with it. The occasional faults that do happen now and again can usually be put right by our specialised staff very quickly, but if some well-meaning enthusiast has had a go first . . .!"

How refreshing to hear a manufacturer speak like that, but then Mrs. Brown is a most refreshing and invigorating person. She hastened to add again that although this policy of personal service for the owner worked very well indeed for the hand-made equipment produced by her company it could lead to chaos for a firm mass-producing goods for the popular market. I suppose so, but there's something very NICE, very BRITISH about this policy of personal service which appeals to me immensely.

"Before you go I should like to mention one thing I've discovered. When you came in I asked why more women weren't interested in recording? I can tell you now, when you do get a woman interested, and by that I mean really interested, she's liable to become so thoroughly taken up with it that she'll leave the men standing!"

Why had a woman not won any of the tape recording contests? Neither of us knew at that time that Miss Goodwin was about to be declared a winner with her "Blackbird and Chaffinch in a Storm." Congratulations from me, Miss Goodwin, and I'm quite sure that Mrs. Brown would like to pass on her congratulations too.



HIGH fidelity amplifiers and even radio receivers without any pretensions to high fidelity, commonly have an indication in the instruction book that an extension speaker, if used, should have some specified impedance, very often 3 ohms. This is the commonest example of an "impedance matching" requirement, but there are many others. A 30 ohm microphone is specified for a particular tape recorder, or a piezo pick-up must be connected to an amplifier having an input resistance of not less than perhaps 2 megohms.

There is no one all-embracing reason for requiring an impedance match so it is worth examining the conditions under which a match is necessary. In practice a match may not always be possible, so that it is also useful to know just what happens when the equipment must be used, though an impedance match cannot be achieved.

Two circuits are matched when the impedance measured at the output terminals of the first circuit is equal to that measured at the input terminals of the second circuit as in Fig. 1. The basic reason for requiring a match is that it ensures that the maximum possible amount of audio power is transferred from one circuit to the other.

As a typical example, if the instructions supplied with your amplifier indicate that it

Only the simple example has been discussed. A perfect impedance match requires that the resistive components of the two impedances should be equal and the impedances should have conjugate phase angles. Of academic importance in this instance for the amateur cannot manipulate the phase angle of the load.

IMPEDANCE MATCHING

THERE is no better-known or more respected name in the world of audio than that of JAMES MOIR, M.I.E.E. He has had vast practical experience in the industry and is the author of the standard work "High Quality Sound Reproduction" Mr. Moir now joins our team of regular contributors and will contribute a special series of articles on fundamental problems of sound recording and reproduction.

has a power output of ten watts and requires a 10 ohm speaker, you can be assured that it will supply less than 10 watts to a speaker having an impedance of 7, 5 or 3 ohms.

This loss of power is a fundamental phenomena that has no special connection with sound reproduction equipment.

A power generator whether it be a bell battery, a dynamo, an alternator or a valve will deliver its maximum possible power to a load resistance equal to the internal resistance of the generator. For a load resistance either higher or lower than the generator's own resistance the available power output will be less than the maximum possible.

Fig. 2 indicates the power loss in dB due to a simple resistive mis-match between any form of power generator and the load.

The importance of impedance matching was first appreciated by the early telephone engineers. Being without amplifiers

to compensate for their line losses they found it necessary to take every possible step to ensure that the maximum power from the microphone reached the headphone at the far end of the line. Maximum efficiency requires that the microphone, line and headphone all have the same impedance, but for reasons that are too complicated to pursue at this point, this equality cannot be achieved. However, the impedance differences can be corrected at the junctions between microphone and line and between line and headphone by inserting impedance matching transformers at these junctions.

It may be shown that the insertion of a transformer having a turns ratio

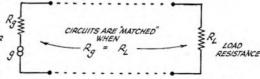
$$\frac{\text{Primary turns}}{\text{Secondary turns}} = \sqrt{\frac{\text{load impedance}}{\text{generator impedance}}} = \sqrt{\frac{R_{L}}{R_{Q}}}$$

will make a load of RL ohms connected to the secondary side, appear as an apparent load of Rg ohms at the primary terminals. The same technique is used in an amplifier, an output transformer of turns ratio

$$\int_{\text{loudspeaker impedance}}^{\text{optimum load for valve}} = \sqrt{\frac{R_{L}}{R_{S}}}$$

being used to match the low impedance speaker to a valve that requires a relatively high impedance load for efficient operation. Fig. 2 shows that the power loss due to an impedance mis-match is not very high provided the mis-match is not too serious. Thus a load impedance twice (or half) that of the generator will only result in a power loss of .5 dB. Unfortunately this simple arithmetic neglects an additional complication that is only important when valves, transistors or other non-linear devices are involved. Such non-linear devices generate harmonic distortion unless presented with their preferred value of load resistance, the distortion setting a practical limit to the amount of power that can be drawn in the mis-matched condition, well before the power loss becomes important. A typical example is shown in Fig. 3.

In the matched condition, a 4 k ohm load, the power output is roughly 37 watts and the third harmonic distortion about 1 per cent. A change to a 6 k ohm load reduces the power output by only I watt, but it increases the distortion by ten times to 10



CONDITIONS FOR MATCHING OF CIRCUITS

Fig. 1.

per cent. The rate of rise of distortion with mis-match is a function of the type of valve being used, pentodes and tetrodes used "straight" being much worse than triodes or tetrodes used in the ultra-linear or distributed load circuits.

Thus we now have two important reasons for requiring an impedance match. It ensures that we obtain maximum power, and, where valves or transistors are the power generators, it ensures minimum harmonic distor-

A matching requirement invariably appears at the input end of every tape recorder for the microphone input terminals will be marked "high impedance" or "low impedance," or, if you are fortunate, both high and low impedance terminals will be provided. All the professional quality microphones are of low impedance, 25/30 ohms, 250 or 500 ohms and, to do them justice, the specified input impedance must be provided by the tape recorder. Where low impedance input terminals are provided on the machine it is a straightforward example of impedance matching to ensure the transfer of the maximum amount of audio power from the microphone to the tape recorder. The power is generated by a linear device

The power is generated by a linear device and a mis-match will not result in any increase in harmonic distortion but it will

IMPEDANCE MATCHING

result in some modification in the frequency response of the system.

It is impossible to be precise in detailing the effects of a mis-match on the frequency response because this depends to a great extent on the actual design of the input ransformer in the tape recorder, but guidance can be given. A microphone having an impedance higher than that specified for the recorder will result in some loss of bass and top response, but at both ends of the range the loss will take the form of a slow "roll-off" rather than a sharp cut-off. Conversely, a microphone having an impedance lower than ideal will produce an extension of the bass end, but will tend to introduce a peak in the top end response without any significant extension of the top end range. In most instances a mis-match of two to one would be required to make any significant change.

Most tape recorders of the non-professional variety are only provided with a high impedance input circuit, the impedance being that of the grid resistor to the first valve, usually 1-2 megohms. These are intended for the direct connection of a piezo microphone using a few feet of screened lead. Matching is not involved, though there will be loss of bass if the input resistor in the tape recorder is below that specified by the designer of the microphone. Few of the cheaper piezo microphones have a satisfactory bass response and in most instances the use of an input resistor of half the required value will not introduce any significant additional loss.

If you are a real enthusiast you will eventually want to use one of the better quality low impedance microphones of the moving coil or ribbon variety, and the problem of impedance matching becomes important. Many tape recorders have sufficient gain to allow a moving coil microphone to be used directly connected to the high impedance input terminals, but in every instance the performance will be greatly improved by the addition of an input transformer between the microphone and the tape recorder.

The improvement is not one of frequency response; in fact, the response will be slightly worse with the transformer than without it, but the sensitivity and signal-to-noise ratio will be vastly improved. The gain in sensitivity is directly proportional to the transformer ratio and, as a ratio of 50:1 can easily be achieved (from a 30 ohm micro-

phone) the improvement in sensitivity can be very substantial. The improvement in signal-to-noise ratio is generally equally obvious. Noise due to the first valve and its circuit is roughly constant and, as the addition of a high ratio input transformer allows the amplifier gain to be reduced, the valve noise is reduced in about the same ratio. Alternatively the speaker can be allowed to stand further from the microphone, almost always a bad thing, but sometimes unavoidable in public address work.

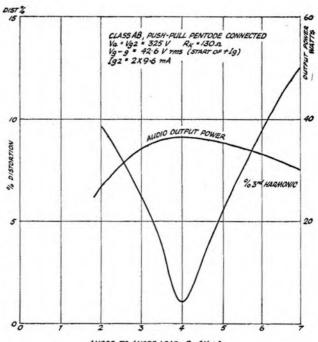
alvays a bad talk, our able in public address work.

Selection of the transformer turns ratio presents some difficulties. At first sight it would seem to be the problem of matching a microphone having an impedance of, say, 30 ohms, to the input resistor of the tape recorder, perhaps 1 megohm. Application of the simple formula given earlier will indicate that a ratio of

$$\sqrt{\frac{1.000.000}{30}} = 182:1$$

is required, but a rapid survey will show that such transformers are not available, for they cannot be designed or manufactured.

In fact, the problem is not one of impedance matching for the purpose of minimising power loss, for valves are voltage operated devices and the best performance is secured when the maximum signal voltage, rather than the maximum signal power, is supplied



ANODE TO ANODE LOAD R_L (K.S.) PERFORMANCE OF PUSH-PULL PAIR OF EL 37, PENTODE CONNECTED

Fig. 3.

to the grid circuit. Analysis shows that the maximum signal voltage is achieved by an input transformer of the highest possible ratio consistent with the achievement of the desired frequency range.

The design of input transformers will not be pursued, but it can be stated that the maximum ratio obtainable is, first of all, a function of the price that can be accepted. But there is another limit set by the impossibility of winding a transformer to have a secondary impedance greater than roughly 300,000 ohms. In practice, 100,000 ohms is a more usual limit.

Accepting this later figure, the maximum turns ratio that is practicable is

$$\sqrt{\frac{100.000}{30}} = 58:1$$

With high ratio transformers it is essential that the transformer be mounted as near to the tape recorder as possible, and, in fact, it should be mounted inside the machine with secondary leads as short as possible.

Thus, in this particular example, a matching transformer is used for yet another reason; to achieve maximum sensitivity or the maximum signal-to-noise ratio. Obtaining maximum signal power or minimising harmonic distortion does not enter the picture.

(Continued on page 36)

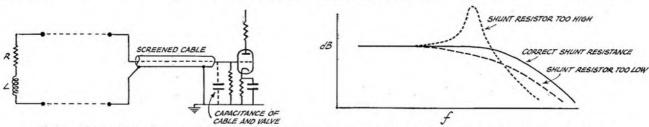


Fig. 4a (left) and 4b. Circuits of High Impedance Magnetic Pick-up effect of shunt resistance on frequency response



ROBUK RK3 THREE SPEED TAPE RECORDER

The most exciting tape recorder value ever offered at 36 gns., the Robuk RK3 has 7 in. spools—8 hrs. playing time plus 3 speeds. Separate input and gain controls for gram. and mic. . . . separate on/off switch, tone and volume controls, and many more unique items. Send for Robuk's FREE FUN BOOK which lists fascinating games and hobbies, and tells you all about the Fabulous RK3!

SEE THE ROBUK RK3 ON TV ADVERTISING MAGAZINES THROUGHOUT THE COUNTRY

To: ROBUK ELECTRICAL INDUSTRIES Ltd 559-561, Holloway Road, London, N.19	
Please send the Robuk Fun Book and full details of the RK3	The state of
Name	
Address	Reduction

BINDERS

The ideal way of preserving your copies of

TAPE RECORDING FORTNIGHTLY

No more torn covers and dog-eared edges \bigstar No more hunting for those mislaid copies \bigstar Each copy is inserted as received to form a completely bound volume for permanent reference \bigstar All pages open flat and effect secure binding with steel bars from first to last copy \bigstar Strong board binders covered with rexine with the title printed in gold



PRICE 14s. 6d. (post free)

From: Tape Recording Fortnightly, 7 Tudor Street, London, E.C.4

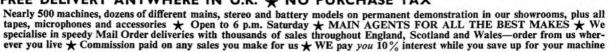
WE HAVE THE BIGGEST SALES IN THE COUNTRY! WHY?

BECAUSE WE GUARANTEE YOU THE BEST TERMS:

$\mathbf{R} + \mathbf{R} +$

★ Deposits From IO%—Any Machine ★ ★ No Interest Charges—2 Years To Pay ★

SPECIAL DISCOUNTS * FREE SERVICING—NO CHARGES FREE DELIVERY ANYWHERE IN U.K. * NO PURCHASE TAX



IF YOU WANT PROOF OF HOW YOU CAN SAVE MONEY BY BUYING FROM US WRITE, PHONE OR CALL IN NOW FOR FREE BROCHURES AND FULL DETAILS OF OUR TERMS:

RECORDERS

218 HIGH STREET · BROMLEY · KENT RAVensbourne 4477 and 4000



BBC TAPE MARATHON



Sound technicians of the De La Rue Film Unit use an E.M.I. RE321 during the making of a documentary film, on the Thames at Chiswick

AUDIO CONVENTION

THE British Sound Recording Asso-ciation has arranged a special wholeday Audio Convention to mark its Silver Jubilee Year. To be held at the Institute of Electrical Engineers, commencing at 10 a.m. on Saturday, October 14.

The programme will include the fol-The programme will include the following talks: Non-linear Distortion Measurement, by J. Somerset Murray, B.A., A.M.I.E.E.; Some Highlights in the History of Sound Recording, by H. A. M. Clark, B.Sc.(Eng.). M.I.E.E.; The Cocktail Party Problem, by Prof. Colin Cherry, D.Sc.(Eng.), A.M.I.E.E.; Studio Acoustics, by C. L. S. Gilford; and Recording and the Artist, by Peter Andry.

Registration for the Convention costs 30s. for non-members, or £1 for members of the Association. Tickets may be obtained from the Hon. Secretary, S. W. Stevens-Stratten, F.R.S.A., "Greenways," 40, Fairfield Way, Ewell, Surrey.

S IX 45 watt power amplifiers, two pre-stage microphone amplifiers and switching equipment is the basis for the Son and Lumiere production currently at Stirling Castle. Standard Telephones and Cables have installed the equipment which uses two-track recording applied through automatic switching circuits to four amplification channels.

Radiated through 5 ft. column loudspeakers at strategic positions throughout the castle, the narration, written by Eric Linklater, is spoken by James Mac-Kechnie for the production by Finley Macdonald.

MANCHESTER Art Gallery recently began a "listen as you look" service. Visitors are able to hear commen-

EVERY word and every sound at the three big party political conferences this autumn are being recorded by the BBC. Extensive installations-and the use of miles of tape-are involved, but experiments made last year proved convincingly that this "record everything" technique is an advance on the system used hitherto. Previously only speeches and debates selected in advance have normally been recorded on disc.

The new system means that the BBC News will be able to give more thorough coverage of these important conferences than ever before, although it does not mean that automation is taking over. Reporting staff attend every session to report the news and set the scene. Each "take" of actuality that they want inserted in their broadcasts is edited from what may total, by the end of the day, at least eight hours of almost continuous tape. In this way nothing of news significance should be missed.

At Edinburgh, where the Liberals met, the BBC was already equipped to make such extensive recordings. But at Blackpool and at Brighton, for the Labour and Conservative Party conferences, special offices and recording rooms have had to be constructed, and a mobile studio brought in for Overseas News broadcasts.

WHEN an unmanned electricity sub-station broke down recently, science sprang into action with a device which dialled "O" and went on to tell the telephone operator, by means of a recorded message, that mechanics should be sent to repair the fault,

The answer the recording got was another recording which said:
"You no longer dial 'O' for the operator. Please replace your re-ceiver and dial 100."

For all we know they went on like that for hours, each trying to din its message into the other.



BERT EBRALL, Manager of the 7Qt Broadcasting Company of Queenstown, Tasmania, interviews an engineer at one of the world's toughest mining projects situated 3,000 feet up on Mt. Lyell. Four million tons of rock have to be moved in an area where rainfall exceeds 100 inches a year. Manager Ebrall reports that the Fi-Cord works perfectly, even in these conditions.

Vicar puts "I Will" on tape

OUPLES marrying at the Cranbrook CRoad Baptist Church, Ilford, Essex, can have a tape recording of the ceremony for a £1 fee.

A tape recorder installed by the vicar, the Rev. Collin Weller, is also used to send messages of encouragement and church services to missionaries in all parts of the world. Said Mr. Weller:

"The tape recorder, paid for by contributions from parishionaries is serving. butions from parishioners, is serving a splendid purpose. Our missionaries also tape messages and send them to us and it really does make us feel we are in touch with everyone. Couples marrying in the church love to have a recording of the service and it is wonderful to think that in 20 to 30 years' time the tape can be played back and sound just like the original service.

NEWS IN BRIEF

taries on a selection of paintings in the permanent collection, relayed through pocket-sized radio receivers and lightweight earpieces from a bank of tape

recorders and amplifiers.

Mr. S. D. Cleveland, director of the gallery, said he hoped the 50 outfits, given by the Granada Group, would be particularly useful in special exhibitions.

ARE you the "burring type," the "howling type," the "machine-gun type" or the "motor-cycle type" of snorer?

Seeing the tragedy of a Japanese husband divorcing his young bride after one day because she snored. Dr. Ikematsu, a Japanese ear, nose and throat specialist has been studying snoring for over nine years, and has used a tape-recorder to help him with his research.

It is interesting to note that Dr. Ikematsu operated on the young divorced bride's snore later and cured it!

FOR about two hours recently a High-land Pipe Band sat listening to a taperecording of pipe music-played by 80year-old American citizen, Mr. Donald Sutherland, who emigrated to America many years ago, taking his love of pipe music with him.

The old piper recorded on tape all the pipe tunes he could remember and posted the recording to Brora's pipe-major, Mr. W. Cairn Sutherland.

Directional properties of a complete loudspeaker

In the last issue we considered the strength of the sound field radiated by first a single small sound source and then the effect which the proximity of an identical source has upon the pattern of the combined sound field. This pattern, which is known as the *Polar Response* is the acoustical equivalent to the lines of equal pressure on a weather chart. It is drawn so that the sound pressure at any angle off the main axis is proportional to the length of a line drawn from a fixed

BY PETER MILTON

ing force necessary for equilibrium, which is to place all the vectors head to tail and to complete the polygon. Figure 1b is the same as Fig. 1a redrawn in this manner.

The next step is to place a number of these sources in a straight line and, assuming that they are equally spaced and vibrating in phase, to calculate the net result.

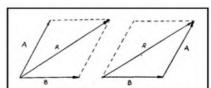


Fig. 1a (left) and 1b, which is simply a re-arrangement of Figure 1a.

Effective phase angle $\overline{\Phi}$, between radiators $P = 5 \text{ sm} \alpha$ $\alpha = \text{angle of axis of "observer"}$ $S = \text{Spacing botheren radiators in degrees} \left(S = \frac{2TT_{\text{adistance in cm.}}}{Wavelength m cm}\right)$ n = number of radiators $\frac{R}{2} = C \text{ sm } n \frac{\Phi}{2}$ $\frac{R}{2} = n C \text{ sin } \frac{\Phi}{2}$ $\frac{R}{2} = \frac{Sm }{2} \frac{n \Phi/2}{2}$ $\frac{R}{2} = \frac{Sm }{2} \frac{n \Phi/2}{2}$

The method is not as complicated as it would appear at first sight. First of all, the radiators are treated as pairs and the effective phase delay between them determined. This varies with the angle of "viewing", as shown last time. If these vectors are placed end to end it can be seen that they form chords of a circle, as shown in Figure 2.

The resultant is obtained by completing the polygon. The linking factor is the circle, so, by expressing the individual pressures and the resultant pressure in terms of the radius and the angle between radii, the polar diagram can be calculated.

This is no academic case, applying trigonometry for its own sake, because the practical application is to be found in many churches, cinemas and other public buildings.

Reference to Figure 3a will show that the beam width is narrowed considerably and the side lobes are suppressed by the use of spaced loudspeakers. If the line were vertical, the energy would be beamed in a horizontal dir-

point at the angle concerned. The length of the line indicates the strength of the sound field relative to the axis and it can be expressed as a percentage, or in decibels.

We also justified the idea of representing a sine wave as a vector, i.e., a line of length proportional to the maximum value of the wage, the angle relative to a fixed line or another vector being equal to the phase angle between them.

The addition of these vectors is achieved graphically by completing the rhombus in Figure 1a. The same result can be obtained by adopting the technique for finding the balanc-

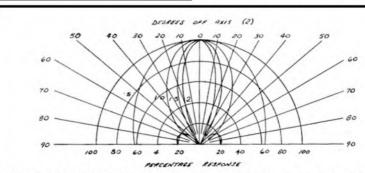


Fig. 3a. Directional characteristics of a straight line source for ratios of line length to wavelength. The side lobes of 1.5 have been omitted

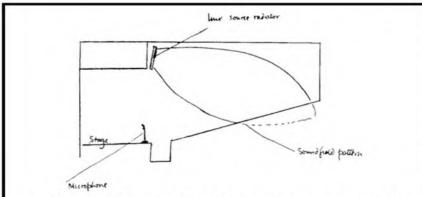


Fig. 3b. Section through a theatre showing a line source loudspeaker system situated just above the proscenium arch. Notice that the microphone is at a point where the sound field is virtually zero, reducing feedback problems

ection, although, looking from above, the field pattern would be circular. The horizontal beam could then be used to concentrate the energy where it is needed. Out of doors this means that a crowd can be addressed without wasting the effort involved in deafening any birds there might be over-

Relative interesty at angle of P[1] 2[cos(5 sin x)] sin (n ssina) n maistors sm (5 sin a) (gonomi case) Disc, raidius R

Table showing the directivity formulæ of types of acoustic radiators

head, and indoors, undesirable echoes (usually from the roof) can be avoided. Moreover, using this method of sound distribution, the rear section of an audience can receive the sound at substantially the same level as those seated at the front (see Figure 3b).

By a relatively simple mathematical manipulation, we can increase the number of radiators in the line and at the same time decrease the spacing between them until we have a sound source consisting of a straight line in-stead of a single point. The polar diagram can then be calculated. This formula could be used as a short cut, provided that there are more than four or five loudspeakers in the "line source.

Loudspeakers are not usually in the form of long straight lines and so the next development is to take a small strip of cone and rotate it, forming a thin disc. The complication here is that all the individual lines which could be said to compose this disc interact, causing the mathematics indiagram indicates the relative sound pressure at various frequencies, instead of various piston diameters. For the sake of comparison, we could use the angle off axis at which the sound pressure is halved as a criterion of distribution

At a frequency of 2kc/s, the wavelength of sound is 63 in., which is slightly greater than the diameter of the piston. Figure 5 shows the directional characteristics of a disc and, from this, we can deduce that, at an angle of 45 degrees, the pressure falls to half that on the axis. This is also the case in the loudspeaker of Figure 4. At a frequency of 4 kc/s, the diameter of the cone corresponds to 21 wavelengths, and we would expect to find that the pressure at an angle of 20 degrees is -6dB. In fact, this is only the case at 40 degrees, the angle to be expected from a $3\frac{1}{2}$ in. disc at this frequency.

Similarly, at 10 kc/s, we would expect an angle of about 10 degrees, and obtain 22 degrees—the same as for a 23 in. disc.




Fig. 4. Polar response of an eight-inch diameter loudspeaker

volved to take off into extremely high altitudes.

The Table summaries these formulae and it can be seen that there is a distinct family likeness between them.

Let us now relate the theoretical polar diagram obtainable from a thin disc to that of an actual loudspeaker. Figure 4 shows the polar diagram of a high fidelity 8 in. diameter unit having a piston diameter of 6 in. The

This indicates that, at higher frequencies, the outer portion of the cone is being decoupled progressively, until only the central portion is vibrating at the extreme end of the treble register. This effect is modified by the fact that the cone is not continuous at the centre and that the velocity of sound in paper is greater than in air.

In the next issue we will continue this topic under the heading "Practical Polars."

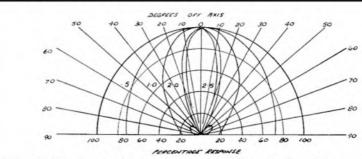


Fig. 5. Directional radiation characteristics of a circular piston set in an infinite baffle for various ratios of piston diameter to wave length. (Side lobes on 2.5 curve omitted for clarity)

THE recordist who favours concentrating on the more serious musical works usually performed by large orchestras and military bands—omitting for the moment chamber music, piano recitals or small works—has an advantage over the jazz and "popular" followers of requiring a considerably smaller number of microphones to record first-class tapes, providing that the technique is applied even more judiciously than that using several microphones. Why is this?

The aim of serious musical performances, be it military, orchestral, or grand choral, is that each musician plays a part and each part contributes to an overall effect. In other words, the efforts of the ensemble will transcend the efforts of the individual member of the orchestra, band, or group. Now, to itemise in this short article the requirements of different musical combinations would be much too lengthy, so I have prepared a table which by interpretation will give in general terms-but let it be understood general, the expected microphone requirements in order to make authentic recordings.

And for the sake of clarity, a purely representative military band is shown in the picture. The microphones can be seen to be over the band—one a little lower for the weaker reed section and the other a few feet higher to embrace all the sound so that the balance is given warmth from echo pick-up and creates "natural" distance

This is the general requirement for recording such bands, and orchestras and some choral works; the exact height and placement depending on the strength of any section and the acoustic reinforcement. Some conditions will permit the use of forward facing microphones set high in front of the musicians or mounted on fully extended floor stands, but in this case the two microphones must pick up the entire field without too much emphasis on the adjacent instruments.

MICROPHONE POSITIONING

NAOMI ARCHER uses models to represent problems of microphone placing for the eleventh article of an entirely novel series designed to create, describe and offer advice on microphone technique.

All this may come as a surprise to those who believe that the more performers there are present, the greater the microphone requirement, but the fact is that with, say, a symphony orchestra, the intention is that the sound should consist of a blend of the component instruments, and in a piano concerto the same blend of instruments merely compliments the piano which, in turn, is heard only slightly to the forefront.

A few words of explanation may be of help here. The effects mentioned in the table are the contributions made by, say, a wind machine, simulated cannon fire, distant bugle, chorus, etc., and, of course, many more effects are provided by the pit orchestra and these will require special microphones according to the circumstance. Whatever else is happening on stage there is often a good display of individuality in operas and musical shows and the likelihood of many microphones being required.

Comparing the requirements for recording a military band and those of a light or dance orchestra, a whole section might have a part to play where the mood is more personal and perhaps romantic, and being in the line of showmen it is common for the particular section to step forward to play their piece into microphones which are specially placed for this kind of sectional individualism.

Although a similar principle applies with a brass or silver band, the mood

is not personal but perhaps more serious and the players do not rise and move forward, therefore, a microphone will be required over each major section. The tone of a brass band is sweet but limited in colour and it is a good thing to back up the sections' microphones with one or two placed at a distance to induce a "rounding" effect.

In the case of certain military pieces, there can be either one or several soloists—a cornet trio, for example—and what is more they need not necessarily fall out of line to contribute their part, so some forewarning in this event is necessary and the precaution taken of having an overhead microphone. It is helpful, too, to have some understanding of the similarities and differences between bands and orchestras.

A string section is rarely found within the complement of a military band nowadays, and more commonly its combination consists entirely of wind instruments and percussion, including both brass and reed—the clarinets corresponding to the main strings of the orchestra. The basic difference between the military band and the brass band is the absence of reed instruments in the latter.

An opportunity to record a military band can often be sought through an official body such as the local council, who may have made such arrangements for civic functions, carnivals

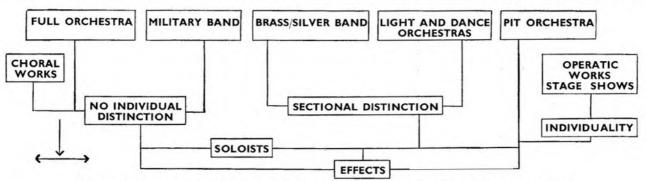




Chart suggesting expected microphone technique by interpretation for accepted auditory perspectives



etc. The brass band, however, is very popular with amateur players and there seems plenty of scope for the recording enthusiast, especially in holiday towns.

The foregoing has been but a brush

through the main body of our musical culture today. Naturally, there are many generalisations and the table and comments about usual effects is not meant as a rigid guide to all musical performances, but it is intended to show a line of attack in microphone placement. There will always be deviations on any general rule, but it is a good thing when called upon to record any work to have a line of action along which to experiment.



Compared Com

- ★ Dustproof laminated book style containers with printed index for book shelf or tape library.
- ★ Available in 3 new grades and 7 spool sizes.
- ★ Better-than-ever quality for faultless 4 track or stereo recording.
- ★ In daily use all over the world by leading experts including B.B.C., Admiralty, G.P.O. and other Government Departments.
- ★ High polish finish requires no artificial lubricant and achieves higher top response
- ★ A product of more than 25 years research and development in sound recording.

it pays to insist on MSS Mastertape

M.S.S. RECORDING COMPANY LTD. Colnbrook, Bucks. Tel: COLnbrook 2431

A MEMBER OF THE BICC GROUP OF COMPANIES

Equipment Under Test

THE Winston Thoroughbred tape recorder is a three-speed twintrack recorder incorporating the well-known Collaro Mk IV Tape Transcriptor, three loudspeakers and a versatile mixing panel. All these features make this recorder a somewhat bulky but none the less attractive instrument.

The cabinet is very soundly constructed of wood and covered with a tan pigskin-type covering with gilt finish to the speaker grills and fittings. At the rear there is a compartment which houses a three-core mains lead and crystal microphone, and next to this is a removable panel giving access to a fused mains tapping plug. To the left of this is another panel with extension speaker sockets and internal speaker muting switch. The instrument control panel is attractively finished in gilt with maroon knobs which match the push button controls on the Tape Transcriptor. The instrument is supplied complete with a 1,800foot spool of long playing tape and a good quality Acos crystal microphone.

The mixing panel incorporates various facilities, enabling home recording enthusiasts to put a professional touch to recordings. The use and operation of the mixing panel is simply explained in the comprehensive and well-written instruction manual, which is supplied with the instrument. One very useful section of the manual explains in simple language the reasons why the manufacturers choose a three-speed tape deck.

TAPE DECK

The Collaro Tape Transcriptor Mark IV deck is so well known that except for a few of the more important features a full description will not be attempted here.

Seven clearly identified push buttons provide control of all tape movements and amplifier switching. To avoid accidental erasure a safety lever must be actuated, before the record button can be depressed. Speed selection is obtained by turning the knob situated at the top rear of the machine.

On rewinding in both directions the tape is lifted clear of the heads to minimise wear on the head faces. The rewinding time of 2 minutes 40 seconds is rather slow compared with

THE WINSTON THOROUGHBRED

most other decks, but this is only a minor detail when one considers the advantages of being able to change from one track to another without having to remove and turn over the tape spools—a feature only found in two current tape recorder decks.

The braking system is efficient and operates at any point throughout a reel without any sign of tape spill. Other useful features are a three-digit tape position indicator and a pause control. Pulling the "Pause" lever towards the front of the machine halts the passage of the tape through the heads, whilst leaving the machine in the "switched on" position. The two heavy induction type motors fitted are smooth running and quiet in operation. One minor criticism of the machine reviewed was that tape spooling was rather uneven especially on the faster speed of 15 ips and during fast rewind in both directions.

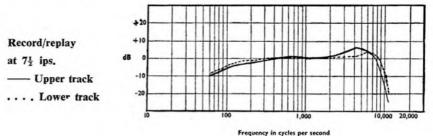
AMPLIFIER

The amplifier has been built around the tape deck, as an integral part of it, with the exception of the power supply which is on a separate chassis screwed to the rear of the cabinet. Full marks can be given for servicing accessibility.

The top cover of the tape deck is easily removed, giving access to three retaining wood screws. After removing these the tape deck, complete with amplifier, can be lifted clear of the cabinet. The multi-way connecting lead to the power supply is sufficiently long enough to allow this.

The amplifier is of the conventional record/replay type. Valves used are: 6BR7 first amplifier, 12AX7 second and third amplifiers, EM83 recording level indicator, EL84 audio output and bias oscillator, plus a 6 x 4 rectifier in a full wave circuit. There are two feedback loops one over the second and third amplifiers and the other over the audio output stage.

Three speakers are used—an unusual luxury in a recorder of this size—one 7 x 4 inch permanent magnet type mounted in the front, and two electrostatic treble units mounted one on either side of the cabinet.



....

D. ALLEN

A mixing panel provides two inputs via standard jack sockets. The first input is for a microphone or radio jack and the second for gramophone or radio tuner input, each input having its own separate volume control. Both of these inputs can be used simultaneously and mixing can be carried out by careful use of the separate volume controls. The tone control, incorporated with the mains on/off switch, is connected in the second feedback loop to provide variable top cut. This only operates on playback or when the recorder is



Signal-to-noise measurements were made using the tape supplied and with the eye just closing on the record level indicator a figure of -35dB was obtained. With the tape fully modulated at saturation point, the signalto-noise ratio was better than 40dB.

Replay response

E.M.I. test tape

. . . . Lower track

curves using

worse when using an external 10-inch speaker mounted in a cabinet of moderate dimensions.

Recordings were made at all three speeds of BBC programmes from an FM tuner as well as speech recordings via the microphone supplied with the recorder. The music recordings, especially at 15 ips were extremely good and, due to the excellent the response from electrostatic speakers, the high frequencies were reproduced with amazing clarity.

+20 -10

Frequency in cycles per second

corrected to CCIR CONCLUSION -Upper track

The Winston Thoroughbred tape recorder is certainly a solid and wellconstructed instrument, the standard of workmanship, and this includes soldering, is good, and the general layout of the amplifier is neat and tidy. However, the reviewer feels that in a machine costing £61 19s. some form of equalisation should have been provided for the different tape speeds. Also, in the recorder submitted for review the hum level was rather higher than one would have expected in a machine of this class.

being used as a straight-through amplifier. To the right of the tone control is the record/playback amplifier switch, all other amplifier switching is carried out by the tape deck push buttons. Immediately next to this is the monitor socket which is connected across the output of the third amplifier stage.

The monitor or output socket serves two purposes: to enable the user of the equipment to monitor a programme using either the microphone supplied or a suitable hearing aid earpiece and secondly as a high impedance output source to feed into the input of an external power amplifier, for public address work.

Frequency response checks were made on both lower and upper tracks using the tape supplied with the instrument. The response curves shown in the diagram were those obtained at a speed of 7½ ips. Further measurements were taken using the E.M.I. standard frequency test tape and the playback results plotted as shown for both upper and lower tracks.

Erasure was complete after the tape had been fully modulated at a frequency of 1,000 cps.

Slight wow was noticeable on a continuous tone at 7½ ips. But at a frequency of 1,000 cps this was a severe

Residual hum was noticeable from the internal speaker and was slightly

SPECIFICATION **MANUFACTURER'S**

Speeds: 15, $7\frac{1}{2}$, $3\frac{3}{4}$ ips. Frequency response: 50-16,000 cps at 15 ips; 50-12,000 cps at $7\frac{1}{2}$ ips; and 90-12,000 cps at 90-12,000 cps 7,000 cps at $3\frac{1}{4}$ ips.

Wow and flutter: Better than 0.1 per

Maximum spool size: Seven inches, providing over two hours per track using double-play tape.

Loudspeakers: One 7 x 4 inch elliptical, and two 3-inch electrostatic treble units.

Power output: Approx. 4 watts. External speaker sockets: 3 ohms impedance, switch to cut out internal speaker.

Microphone-2mV (Impe-Inputs:

dance ½ megohm); Gramophone-200 mV (Impedance ¼ megohm). Monitor socket—I v at 20 Kohms.

Valve line-up: 6BR7, 12AX7, EL84 and 6X4.

Tone control: Variable top cut and boost on playback. Pre-set equalisation on record.

Recording level indicator: Magic eye. Size: $17\frac{1}{8} \times 15\frac{1}{8} \times 9\frac{1}{8}$ inches. Weight: 48 lb.

Other features: Mixing, push button controls, drop-in tape loading, pause control, servo breaking and spool locking, digital rev. counter.

Makers: Winston Electronics Limited,

Govett Avenue, Shepperton, Middlesex.

The copyright problem and competition tapes

THE recent correspondence on the copyright question certainly seems to prove a case for the alteration or amendment of the Copyright Act. The Mechanical Copyright Protection Society Ltd., are rather like a record that's got stuck in a groove! They go on and on and on quoting the act as it stands.

Whilst I realise that this is their function in life, surely they must realise that tion in life, surely they must realise that a bad situation is gradually getting worse. The law is being openly flouted by tens of thousands of recorder owners. And instead of helping the composers and copyright owners, the MCPS is actually harming them by their unwillingness to

compromise,

Where this whole copyright question turns sour is over the problem of domestic recordings. I know that as the law stands it is wrong for me to hum, law stands it is wrong for me to hum, whistle, sing or play any copyright work into a microphone. But thousands of us do it and will continue to do it despite the MCPS, the Copyright Act, or anything else. It is this insistence on the "letter of the law" that turns most of us away from any consideration of the MCPS case. If they were willing to agree that domestic recording such as I have described does no harm to the composer financially, then perhaps more of us would pay more attention to their request for serious consideration of other breaches of the law.

Surely the MCPS is not trying to make us believe that the many hundreds of artistes who own recorders, and use them to improve their techniques, and in doing so use copyright works, actually apply for licences and pay fees to the MCPS.

If only the MCPS would allow a differential between domestic recordings for private use and outside recordings for outside use, then we should really be getting somewhere at last.

In this way they would be helping the composer; serious attention would be paid to their case; the law would become simpler and more easily understood; and a rather useless battle of words would turn into something constructive and useful. It is because the Copyright Act was passed long before the advent of widespread use of tape recorders that makes it so difficult to understand for the average recorder owner.

If any law or part of any law be thought stupid by the vast majority, then only fools will obey it and even greater fools try to enforce it. Witness what happened to the betting and licensing laws prior to their amendment,

All of us who do a great deal of recording wish to stay within the law. It is up to the MCPS and other similar bodies to help formulate laws that we can understand and with which we will comply.

Having aired that view, may I now pass to another point, raised by John Hone (August 9 issue). He proposed that we be allowed to use commercial sound effects in the British Amateur Tape Recording Contest, pointing out that not everyone has a battery portable. Whilst I agree with the second statement, I strongly disagree with his first proposition. One of the most entertaining things about making up a contest entry is either recording outside effects or else creating them artificially at home. In a previously published letter I also said that any "acting" should also be done by club members.

Surely if we are to engage first-class amateur actors and use commercial sound effects we will in effect become mere recording engineers. The creative aspect will be destroyed and more and more "dubbing" will be employed.

I would suggest that if Mr. Hone has not got a battery portable then he should join a club and borrow one. If there is no club in his neighbourhood, then he should form one. And if he cannot create his own effects at home then he should practice until he can! I am still hoarse from creating the flock of sheep for our contest entry, and I am quite sure the neighbours think I am stark staring nuts!

CHARLES AITKEN.

Secretary, Dundee Tape Recording Club.

A FTER reading the letter from Mr. John Hone in the August 9 issue of our magazine, I should like to observe that surely Mr. Hone has missed the whole point of the British Amateur Tape Recording Contest! As he stated, quite rightly, one of the rules of the competition is that no "commercial recordings" may be included.

To my way of thinking, if an amateur uses any part of a recorded disc, which is made by professionals, that part of his entry is clearly not the work of the amateur. Incorporation of a pre-recorded item is far simpler than having to make that item first and then incorporate it

into a tape,

Any amateur worth his salt would, I am sure, meet the challenge of making his own effects with gusto. Indeed, I feel that is the whole fascination in the creation of a tape. After all, a tape recorder is a creative instrument in its own right.

True, the finished tape may not sound ruly "professional," but why should it?
"Professionalism," if I may coin the
word, often results in the very boredom of which Mr. Hone complains! The amateur often finds an original approach to his subject, which stems from the simplicity of his ideas. I am rather of the opinion that the professional, as against the amateur, often scorns simplicity and introduces complications which are often unnecessary. In fact, they sometimes tend to "blind us with

I shall await with keen interest our next issue to learn what our brother amateurs have to say and I sincerely hope, Sir, that the "Letters to the Editor" section of our magazine continues to expand and flourish, I always find it follows the same of the section of the sectio find it full of interest.

RICHARD PHILBRICK,

Uxbridge, Middlesex.

Letters to the Editor

Casual treatment

I WAS rather shocked by the rather casual treatment Mr. H. Burrell-Hadden gave to the faulty alignment of heads in his review of the Reflectograph. doubt the expert can find these things out and set them correctly, but the wretched purchaser will make many recordings over the years and will only discover it when he has to buy a new recorder.

I speak with feeling as this happened to me, though the fault was in the frequency correction networks. Five years of recording have to be faked by fiddling with the amplifier controls.

Surely this is the sort of thing which makes the amateur feel tape recording is only for the expert.

G. W. ALLEN.

Wallingford, Berks.

BURRELL-HADDEN COMMENTS: Mr. Allen has raised quite a valid point, but the "casual treatment" in this review was due entirely to the fact that such misalignments are rare indeed. As I pointed out in the review, this lapse was most likely due to a defective linewas most likely due to a defective line-up tape and, in this particular model, hardly likely to recur. However, head alignment is a problem that should be checked on purchase. The way to achieve this is to play a tape, recorded on the machine being bought, on another machine in the shop.

Insure your equipment

BEING a keen reader of your excellent magazine and in particular material dealing with outside recording activities, I do feel that I should pass on a lesson that I unfortunately learnt last week.
While visiting my friends one evening

to demonstrate my newly-purchased Philips Stereo 3536 my car was broken into and all my treasured tapes, microphones and recorder were stolen. The total financial loss was roughly £130.

I have since found out that this sum

could have been easily insured for about 10s. per year. I would earnestly advise any person who has reason to take his equipment outside to consider such a wise investment and to obtain a policy that would enable him to replace his equipment if stolen under circumstances experienced by myself.

J. C. EVANS,

Hitchin, Herts. THE HEATEN PHENERIC STATE OF PRESENTATION OF THE PROPERTY OF T

Have you an idea, a complaint, or a bouquet to hand out? Write to us about it. Letters not for publication should be clearly marked

Singuistre in principal principalisation and in stration and i

Letters to the Editor

THE EXPERTS WERE WRONG

I MUST hasten to thank Mr. Alan Beautement for his letter (August 9 issue). Many of your readers should be helped by his advice, indeed none of us have been in the business so long we can't learn a great deal more.

However, without complicating a generally simple problem, we must remember that any conductor can be excited by stray inductances and, should the conductor be connected to a high gain amplifier the tiny voltages induced the control of the control may be delivered, quite indiscriminately, to the outgoing end as audible signals. The provision of screening may not cure the trouble and an efficient earth can aggravate it, and here I quote Herbert and Proctor on the subject. The earliest authority I seem to remember reading (some years later) which dealt with this problem was a paper delivered to the IEE by G. S. Hills in 1906.

We must take it that the interference is not caused by lax maintenance or poor workmanship and adopt the simplest, most reliable cure . . . move the machine through a 90-degree turn or to another room and avoid straight lengths of cable. If you indulge in the refinement of balance lines, as I have to, so much the better, but a little care is all that is usually needed.

A story apropos to conclude. Shortly after the Droitwich transmitter came into service a farmer who lived near Ledbury in Herefordshire complained that when he picked up his telephone earpiece during the evening all he could hear was some chap called Henry Hall playing dance music from an hotel in Scotland. The farmer was connected by a twin wire air-line of such length, straightness and direction that it formed a tuned aerial. Now that very short wavelength signals fill the air, a very short piece of wire with a capacitor in series can become quite accidentally, an efficient aerial, pointed in the right direction.

Next time you travel alongside a GPO multi-circuit overhead transmission line, notice how the pairs of wires seem to weave about from pole to pole. This optical effect is caused by the rotational transposition method of avoiding the pick-up of stray audio signals, and not just to make it difficult for the linesman to identify a particular pair.

But let us all take heart, even the experts can be wrong. Not so very long ago all the feeders to a new television studio extension had to be dug up again because they had been laid in neat parallel ducts, screened and balanced, and at high level, and the level of cross-talk was phenomenal. Re-laid with a few kinks here and there, the trouble disappeared.

D. C. COMPER.

Putney, London.

Two-or four-track and head cleaning

I HAVE taken your very good magazine since the first issue, and have taken a great interest in the two-track v. fourtrack argument which went on for some time and then ceased with neither side

At that time I had a Vortexion WVA model which was my second recorder. Before then I had owned a very large portable(?) machine with three speeds, 3½, 7½, 15 ips, ten watts push-pull, permanent magnet erase, and full track recording. The Vortexion was about $4\frac{1}{2}$ recording. The Vortexion was about $4\frac{1}{2}$ years old when four-track and stereo came upon the scene. I wanted to go over to stereo, but the cost for converting the Vortexion was too much for my pocket. For this reason I sought a demonstration of all the stereo recorders available, finally deciding on the Philips EL3536 which, complete with micro-phone and two speakers, was wonderful value. I use this machine with two en-closures with eight inch Goodman Axiette speakers.

After reading Mr. Phillips letter (September 6 issue) I feel tempted to tell him to have a demonstration of this machine, and he will never say anything against four-track again.

RUSSIAN TACTICS

WAS interested to read your reference to the Russian tape recorders We Take the View," July 26 issue), and whether the Russians are, in fact, mere copyists of Grundig, etc.

This is surely directly in line with the case of other "consumer durables "-e.g., small Opel car, the domestic Frigidaire. The Russian authorities, having apparently decided that their own engineers should be occupied with more important" matters, import representative western products, and adapt the design forthwith, thereby eliminating all research expenses—the Russian interpre-tation of patent right being absolutely in accord with this policy!

M. R. RATCLIFFE.

Bradford 7.

I have quite a few tape correspondents in America, one owning an Ampex stereo recorder, and they all agree that the quality of this recorder is excellent even

quality of this recorder is excellent even at the lower speeds, when using Andiotape, Irish or Phillips tapes,
One more suggestion for Mr. Phillips, try using Klenzatape. This is one product that every tape recorder owner should have, together with a defluxer, for keeping the heads clean.

Once again many thanks for a wonderful magazine, and please let us have some more articles on stereo—four-track for preference (let's keep looking forward).

HARRY LANGSTON.

East Ham, London.

WE always make a point of studying your Readers' Letters as it certainly keeps us in touch with the consumer point of view and many worthwhile suggestions have been noted,

However, we must take odds with Mr. G. C. Phillips on the subject of cleaning tape heads (September 6 issue). No matter how fine the bristle, it is more than likely that any brush would soon cause damage to the very delicate and sensitive playing heads. As a matter of fact, we even discourage the use of our own Metro-Brush for this purpose, stating this on the pack, even though it has feather-soft nylon bristles.

We would suggest that Mr. Phillips We would suggest that Mr. Phillips use the product we especially manufacture for the purpose of cleaning the tape heads the renowned Klenzatape, the only tape head cleaner approved and recommended by many of the largest tape recorder manufacturers in the world. The method of application ensures that the task is safely and efficiently completed in a matter of seconds withcompleted in a matter of seconds with-out removing the head cover. We regu-larly supply many of the British manufacturers with Klenzatape fluid for use in their own service departments.

S. COHEN. Manager, Metro-Sound Manufacturing Co. Ltd.

fair balance aim

HAVE read Tape Recording Fort-nightly since its first issue, and would like to see more hints for beginners on subjects such as "How to use a recorder" and "Tips on tape correspondence," and less space taken up by articles like "The Nature of Sound" and "Stereo Notes." After all, there are other hi-fi journals for those whose tastes and pockets go so

In spite of these, I still enjoy many of the items and will continue to keep my order running with my newsagent.

J. K. FREEMAN.

Wickersley, Nr. Rotherham.

EDITOR'S NOTE: In the issues of October, November and November 4, 1959, we published three articles on "Making friends by tape exchanges," and we are publishing at intervals the series by Denys Killick on using a tape recorder in the field.

Using the results obtained from our reader quiz early last year, we have aimed at presenting a fair balance on all aspects of tape recording. Our occasional technical features have been welcomed by many regular readers. We must, of course, continue to serve their require-ments, although not at the expense of those readers looking for creative tape recording articles.

We are always pleased to receive articles from any reader that may cover the points such as those raised in Mr. Freeman's letter.



MODIFICATIONS TO DOMINUS

DOMINUS (ENGLAND) LIMITED, manufacturers of the combined tape recorder and cine projector, have asked us to announce certain modifications relating to their model reviewed in our September 6 issue.

The current Dominus no longer uses "continental tracking" (left to right, bottom track), following the re-positioning of the recording, playback and erase heads. It is now possible to interchange with tapes made on another machine. Another modification makes possible the superimposition of speech on to a musical background. This can be achieved by simply inserting a jack plug into the extension loudspeaker socket when recording speech. This action only partly erases the previously recorded musical programme instead of complete erasure as would otherwise be the case.

Pointing out that their machine is issued with a Collaro microphone, not an Acos as published, the manufacturers also ask users to note their recommendation that the three-core mains lead supplied should be connected to a three-pin "earthed" plug. Careful attention has been paid to ring earthing the amplifier circuit to reduce hum level to the minimum and this feature is enhanced with an efficient earth through the three-pin power plug.

Some confusion may have resulted from the statement in our review concerning synchronisation, and the fact that it was noticed the tape speed drops when the projector is running with a full reel of film. This would only affect users who record on a second machine and transfer. the tape to the Dominus. Tapes recorded on the Dominus will, of course, play back at the recording speed. The recorder and projector are both operated by the same motor, and the makers intend programmes should be dubbed on to the Dominus from any second recorder. In this way any speed variation will be identical on recording and playback, and therefore not noticeable.

NEWS FROM THE TRADE

A SERIES of exhibitions are currently being held throughout the country by Truvox Limited. Displaying their new two- and four-track tape recorders, tape decks, and tape decks with tape preamplifiers, the show has already visited a number of towns in the south of England, and on October 4/5 will move to Lincoln.

From there it will move to the following towns: Manchester (Oct. 9/10), Liverpool (Oct. 11/12), Leeds (Oct. 16/17), Hull (Oct. 18/19), Bournemouth (Oct. 26/27), Northampton (Nov. 2/3), Glasgow (No. 9/10), Newcastle (Nov. 13/14), Middlesbrough (Nov. 15/16), and Norwich (Nov. 23).

Further details are available from Truvox Ltd., at Neasden Lane, London, N.W.10.

M ONO and stereo recordings of the same performance can be made simultaneously on a special type 17-channel audio mixing control console now being manufactured by E.M.I. Electronics Ltd. for Levy's Sound Studios of New Bond Street, London.

This latest development in mixing equipment, including console, rack-mounted units and special features designed by E.M.I. to meet Levy's particular requirements, will be used for making the highest quality master recordings on magnetic tape, for the production



Their introduction to the tape recorder market is announced by Bush Radio Ltd., with the TP50 tape recorder, illustrated above. This is a four-track single (3½ ips) speed machine priced at 40 guineas. Quoted frequency response is 80-10,000 cps, with wow and flutter given as less than 0.2 per cent. A B.S.R. Monardeck is incorporated accommodating 5½-inch reels, and providing a playing time of 91 minutes per track using double-play tape.

Bush Radio Limited, Power Road, London, W.4. of gramophone records, commercials and feature programmes. Cost of supplying and installation—around £9,000.

DESCRIBED as "an enthusiasts dream come true," the hi-fi department of the new showrooms at Fenham Radio, Newcastle, is said to have the largest selection of equipment on view in the North. The Northumberland dealers recently opened large showrooms in New Bridge Street, Newcastle, and to celebrate the opening are holding a "Meet the Makers" exhibition during the week commencing October 9. Many of the larger manufacturers will exhibit and provide demonstrators who will be available to discuss technical details with the general public. Among the highlights of the new showrooms will be continuous demonstrations of stereo sound, and some of the latest models exhibited at the recent Radio Show.

LATER developments at E.M.I. outdate the announcement in our last issue concerning the marketing of their sound equipment. The position now is that the British Radio Corporation will be marketing tape recorders and record reproducers under the H.M.V. and Marconiphone labels while the Gramophone Company will market their domestic sound equipment under the E.M.I. trademark. Within this latter group is the "Voicemaster," the two-speed tape recorder introduced at this year's Audio Festival.

We would like to apologise for an incorrect statement in the same issue regarding the domestic appliance activities of the E.M.I. group. The Domestic Appliance Division of the Gramophone Company was transferred on July 1 to a new company—H.M.V. Domestic Appliances Ltd., of 363, Oxford Street, London, W.1.—under a General Manager, Mr. A. F. Burton. Existing and new products bearing the H.M.V. mark will be sold mainly through retail channels. Mr. W. Roxburgh, Managing Director of Morphy-Richards (now a part of the E.M.I. group) carries the overall responsibility for domestic appliance acitivities within the group.

SHURE Electronics Limited has been formed to handle the sale of Shure products in the United Kingdom

The London Sales Office and Service Centre has been established at 84, Blackfriars Road, London, S.E.I. (Telephone: WATerloo 6361.) Mr. J. W. Maunder who has represented Shure in this country since 1960 has been appointed Managing Director.

ENGLISH NUMBERING LIMITED announce the introduction of a new tape position indicator, for use with the BSR TD2 tape deck. A complete pack comprising the counter with fixing screws, driving pulleys and belt, as well as a clip-in window may be obtained, price 36s.

English Numbering Machines Limited, 25, Queensway, Enfield, Middlesex.

New Products

STELLA ANNOUNCE BATTERY PORTABLE

S TELLA RADIO AND TELEVISION LTD. announce the introduction of a compact portable battery tape recorder, model ST470, which operates from six 1½-volt torch batteries.

The recorder, complete with a sensitive moving-coil microphone, three-inch reel of double-play tape, empty take-up spool, and screened connecting lead for recording direct from radio or replaying through an external amplifier, sells for 25 guineas and weighs 8 lb. The dimensions are $11\frac{1}{2} \times 7\frac{1}{4} \times 4\frac{1}{4}$ inches.

The operating controls and the tape deck are on top of the machine, thus making it easy to operate while carrying. The handle is detachable and an imitation pig-skin carrying case and shoulder strap (optional extras) facilitate easy trans-portation. The controls are limited to The controls are limited to push-buttons for start, fast wind and fast rewind, and a safety lock switch to prevent accidental erasure. Also incorporated is a combined recording level and battery voltage indicator, and a volume control for recording and playback.

Styled similar to a portable radio the casing is in light beige polystyrene with an ivory coloured plastic speaker grille. The microphone can be stored away in a special compartment at the side of the machine. A plastic cover is fitted to protect the reels and recording mechanism

when the recorder is out of doors.

With this plastic cover in position, the recorder will accommodate three-inch reels providing a playing time of 32



The new Stella ST470

minutes per track. With the cover removed, four-inch reels can be fitted and the playing time is doubled. Rewind time is approximately 100 seconds for 300 ft.

The quoted frequency response is 120-5,500 \pm 3dB at the single speed of $1\frac{7}{8}$ ips. Signal-to-noise ratio is given as better than -40 dB, and wow and flutter as less than 0.5 per cent.

Battery life is rated at about 20 hours, and the total output through the built-in four-inch loudspeaker is 250 mW.

Stella Radio & Television Company Limited, Astra House, 121-123, Shaftes-bury Avenue, London, W.C.2.



Above, the Magnavox TM840 four-track, three-speed recorder described in our last issue. Selling described in our last issue. Selling at 57 guineas, the TM840 incorporates an 8 x 5-inch elliptical loudspeaker providing 3½ watts output. Quoted frequency response is 40-14,000 cps at 7½ ips, with signal-to-noise rated at 40dB.

Magnavox Electronics Limited, Magnovox House, Alfred's Way, Barking, Essex.

The Sound Slimline One-Two

'Sound' introduce

four models

A S first announced in our August 26 issue, Tape Recorders (Electronics) Limited introduced four new recorders

Basically two recorders, each has a two-and four-track version. The first of these is the Sound Slimline Three-Two,

a two-track recorder selling at 40 guineas, and incorporating speeds of $7\frac{1}{2}$, $3\frac{3}{4}$ and $1\frac{7}{8}$ ips. The quoted frequency response is 80-13,000 cps $\pm 3\text{dB}$ at the top speed,

and the signal-to-noise ratio is given as 40dB minimum. Wow and flutter is rated as less than 0.2 per cent total. It has piano key operation with fea-

tures including facilities for super-imposition mixing, monitoring through loudspeaker, straight-through amplifica-tion magic eye recording level indicator,

pause control and rev. digital counter. The built-in loudspeaker provides an

Built around the Collaro Studio deck,

the Slimline Three-Two accommodates

seven-inch spools, providing 4½ hours playing time per track on double-play

at the Radio Show.

output of 3½ watts.

Inputs are provided for microphone (1.5mV peak into 2 M ohms), and radio/pick-up (200mV into 1 M ohm). A standard 3 ohm extension speaker socket is also provided, with a 100mV peak output. The valve line-up is EM87, EF86, put. The valve line-up is EM87, EF86, two ECL86, EM87, and a metal rectifier.

Mains supply is 200-250v, AC 50 cycles, with consumption rated at 100 watts. A 60 cycles model is available to order.

The dimensions are $13\frac{1}{2} \times 13\frac{1}{2} \times 5\frac{1}{4}$ inches, and the recorder is housed in a two-tone beige cabinet. The four-track version, Slimline Three-Four costs

45 guineas.

The second new model, the Slimline One-Two incorporates the BSR Monar-One-Iwo incorporates the BSR Monardeck. This has a single speed of 3½ ips and accommodates 5½-inch spools. Maximum playing available is 91 minutes per track using double play tape. The price is 32 guineas, and again there is a four-track version, Slimline One-Four, providing twice the total playing time, and costing an additional 5 guineas.

The size is 13½ x 11½ x 5½ inches. Features include superimposition facili-

Features include superimposition facili-ties, mixing and straight-through amplification. Output is rated at over 3½ watts from the built-in loudspeaker. features are as for the Three-Two model.

All the Sound Slimline models are supplied complete with microphone, spool of tape and all accessories.

Tape Recorders (Electronics) Limited, 784-788, High Road, Tottenham, London, N.17.

NEW BUILD-IT-YOURSELF KITS


SERIES of kits designed to enable A the home constructor build his own tape recorder are announced by Martin Electronics Limited.

Three basic types of constructional kits are offered, each based upon the "brick-by-brick" system, and developed to incorporate printed circuit amplifiers. They are assembled with valves, and individually tested, and supplied with wires cut to length and attached by one end to the relevant component part. Detailed instructions are included with each kit, and as an added facility there are case and loudspeaker assemblies offered, with or without the appropriate deck

The Martin Recordakits can build a three-speed two-track recorder using a Collaro Studio deck, or a four- or two-track recorder using a BSR Monardeck.

Prices range from eight guineas for Type 8312-M (for BSR half-track deck), to eleven guineas for Type 8311-V (for the Collaro deck).

Martin Electronics Limited, 155, High Street, Brentford, Middlesex.



RADIO · TELEVISION · ELECTRONICS

Including: Transistors; VHF/FM; Hi-Fi equipment; Computors; Servo-mechs; Test Instruments; Photo-electrics; Nucleonics; etc.

FOR ... Your Career... Your Own Business... An Absorbing Hobby Radiostructor—an organisation specialising in electronic training systems—offers a new self-instructional method using specially designed equipment on a "do-it-yourself" basis. You learn by building actual equipment with the big kits of components which we send you. You advance by simple steps, performing a whole series of interesting and instructive experiments—with no complicated mathematics! Instructional manuals employ the latest techniques for showing the full story of electronics in a practical and interesting way—in fact, you really have fun whilst learning! Fill in coupon below, for full particulars.

POST N	TO RADIOSTRUCTOR (Dept. G35) READING, BERKS.
	Please send brochure, without obligation, to:
Name	BLOCK CAPS
/ddress	(We do not employ representatives.) PLEASE 4/10/61

RADIOSTRUCTOR LEADS THE WORLD IN ELECTRONICS TRAINING

TAPE RECORDING HANDBOOKS


ADVICE ON BUYING A TAPE RECORDER

By J. F. Ling 2/- (2/6 inc. postage)

Designed to help the newcomer through the maze of technical terms, specifications and facilities found in manufacturer's literature, with a chapter on the important features to check during an actual demonstration of a recorder.

Available from: 7, TUDOR ST., LONDON, E.C.4.

То keep your tapes



in perfect order

use TAPE PROTECTORS!

Made from top-quality polythene, and having a generous "turn-over" closure, they protect your tapes from dust and atmospheric changes. Equally necessary for both pre-recorded and virgin tapes, they are the answer to "sticking."

3"-1/6d.; 4"-1/8d.; 5"-1/9d. 5\frac{3}{4}"-2/-; 7"-2/4d.; 8\frac{1}{4}"-2/8d. In packets of 12:

FROM YOUR DEALER; OR WRITE TO US, ADDING 66. POSTAGE

Swains

Dept. 6, TRADE Buckhurst Hill, INQUIRIES Essex. INVITED

Papercraft Ltd.

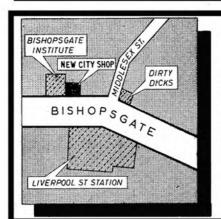
LOW-PRICE TAPE with a REAL GUARANTEE

7" 1200 ft. Acetate 17/6 **POST FREE** 7" 1800 ft. Polyester 29/-

Brand new, perfect, splice-free, attractively boxed.

GUARANTEE: If you are not completely satisfied, I undertake to refund the full price plus the cost of your return postage.

A. VILLIERS, I2A Horseferry Rd. Est., London, S.W.I. (Mail orders only, please)



OUR NEW CITY SHOWROOMS!!!

NOW OPEN. We proudly announce the opening of our new *We are open * City Tape Recorder Centre. This superbly equipped and stocked tape recorder paradise is easily reached by bus, train, tube and road. (See drawing.) Our Unique H.P. Terms, Free after-sales servicing, Free Technical Information, Pamphlets, etc., are * Closed Sats. * readily available both here and at our other well-known branches.

* SUNDAYS *

★9-30a.m. - 2p.m. ★

(City Showroom only)

AND ESSEX TAPE RECORDER CENTRES

228 BISHOPSGATE E.C.2 BIS 2609

AND 2 MARYLAND STATION, STRATFORD MAR 5879

AND 205 HIGH ST. NORTH, EAST HAM GRA 6543

News from the Clubs

As a result of the ever-increasing number of camplaints about poor service given to tape recorder owners, the FEDERATION OF BRITISH TAPE RECORDING CLUBS has decided that some action must be taken to protect its members. Accordingly, they are to set up an Approved Dealer Scheme.

A list is being compiled of dealers who are known to give prompt and efficient service, compiled from information received from local tape clubs. The list will be circulated to all Federated clubs with the advice that members deal only Approved Dealers. The scheme is in the hands of A. J. Rogers of the Anchorage, Lyon Road, Crowthorne, Berkshire, who welcomes applications from dealers to be placed on their list.

The above notice, issued in the latest Federation newsletter indicates yet again the concern the organisation, an entirely voluntary movement of amateurs composed of members drawn from the local clubs in the UK, has for tape recording enthusiasts. It is encouraging to see the efforts made along these lines by amateurs for their own good.

Further details of the Federation and applications for membership should be addressed to the Secretary Mr. E. Roger Aslin, of 211, Melfort Road, Thornton Heath, Surrey.

An old friendship was strengthened at the July 5 meeting of the COVENTRY club when Alan Stableford, Chairman of the Federation, visited the members to talk about the work of this national body. The meeting was of particular interest to the Coventry members, because exactly three years to the day the Federation had been formed in the city's Hotel Leofric.

Equipped with his Vortexion WVB, Alan presented a variety of tapes during the evening, including extracts from the British and International Tape Contests, entries. The members heard entries from Sweden, Germany, Holland, China and Great Britain. Among the tapes heard was the 1959 Tape of the Year, Norman Paul's The Rest is Silence. Afterwards, Alan answered questions about the contest, including the arrangements for the judging, what the judges looked for, and the rules to be observed when submitting an entry. Mr. Stableford was well qualified to answer, having been a judge for the past two years.

Earlier the members had heard that their offer to the International Friendship Committee of the Corporation had received an encouraging reception by one of the committee members, and was to be discussed at a meeting later that month.

The members then made final arrangements for the proposed Treasure Hunt scheduled for July 13. For this event the members were instructed to proceed from their headquarters with sealed instructions and follow the clues contained therein after reaching a predetermined spot. Unfortunately two of the members, Dan Woodcock and his wife, went astray along the route, and missed the final meeting place, and with it the drinks that were waiting for the exhausted members.

After discussing the evening's activities the members present were entertained to a tape produced by Roy Penfold on a Stuzzi Magnette during an excursion to the wilds of Warwickshire.

The Treasure Hunt was discussed at the July 19 meeting, and arrangements for a similar outing during September were made. The next item on the agenda was a demonstration of the Simon SP4 by Stan Day and Henry Hopfinger. Stan had made a tape detailing the features of this recorder, and later demonstrated the three-way mixing facilities, using a Chap-man FM Tuner, a transcription unit and a microphone. His presentation was followed by Ron Longmore's who had taken along his Saba TK35.

During the course of the demonstration the lighter mood was not forgotten and the members heard a rare recording on the activities of bird watching which included a skit on the hunt for a haggis.

Henry Hopfinger returned to the dais after the usual raffle, this time to give a talk on cine cameras. He was to continue his talk at their August 16 meeting, when members were also promised a demon-stration of the new Philips battery portable, and a tape from their American contact Kenneth Miller of Contact Microphone fame.

Also promised for the future are visits from B.A.S.F., Grundig and Fi-Cord.

Another recent sound hunt was organised by those past masters, the mem-bers of the **WALTHAMSTOW** club. The "sealed orders" routine was once

more in force, and the hapless chosen found they had been ordered to "take

a short train journey," "record sounds of a typical pub," or "ride on a bus." All of these assignments were successfully accomplished, including perhaps the most difficult—a visit to St. Mary's, the parish church. There, after making an excellent recording of a choir practice and interviewing a chorister, the group heard a voice which introduced itself as belonging to Elijah Cluckbucket (circa 1700 A.D.), and which proceeded to supply details of its owner's life in old Waithamstow. His earlier welcoming mood changed, he began voicing his pro-test at being "knocked up" and asked the members to replace his stone. To the accompaniment of creaks and groans, and the rattling of chains, the group obliged and the "ghost" vanished.

A unique tape exchange is currently being encouraged by the club. At the Soviet Exhibition in London some of the members heard that the Radio Club of Russia had a tape recording section keen to exchange tapes. A letter was sent off, and the club are now waiting for further developments. In his recent newsletter Ken Perks expressed the hope that the Iron Curtain was non-magnetic.

Another tape exchange has been effected, with a serviceman in Germany. Sergeant Tony Clarke, a local who applied for membership some while ago, was given honorary membership, and asked if the club could perform any services for him. Back came a prompt request for sounds of his town's High Street market Saturday afternoon.

Always willing to oblige, a society member armed with a battery portable collected recordings of stallholders crying their wares, a butchers' auction, and many amusing selections of sales patter. An edited version of the tape was sent to the Sergeant with a promise of another, made during a bus ride along the route the ex-bus driver once operated.

The society was invited to visit the Bethnal Green club on September 1. For that meeting the members were promised a stereo demonstration, and the chance to meet Catford club members who were

also to be in attendance.

Quizzes and guessing games also at one of the latest meetings of the SOUTH BIRMINGHAM club. Chairman Dennis Osborne and Brian Elliott had devised a tape of unusual sounds which in-cluded a bark of an Alsatian dog played back at quarter speed, and a coin being spun in a box. The tapes were heard on the Countess tape recorder which was later demonstrated by Brian Elliott.

(Continued on page 37)

Members of the Eastbourne club at their AGM. Second from left is the chairman, Miss Dee Harris



Photographs o f club groups ar always welcomeare in addition to any illustration of unusual activities



Classified advertisements

Rate-Sixpence per word (minimum 5s.); Trade, ninepence per word (minimum 10s.); box numbers, one shilling extra. Payment with copy. Copy should be sent to Advertisement Department, "Tape Recording Fortnightly," 1, Crane Court, Fleet Street, London, E.C.4.

TAPE-TO-DISC

J & B RECORDINGS. Prompt Tape to Disc and Sound Effects Service. Willows Avenue, Morden, Surrey.

TAPE TO DISC RECORDING Reduced prices. Finest professional quality. 10-in. L.P.—30s. (32 mins.), 12-in. LP—35s. (45 mins.). 7-in. EP quality. 10-in. L.r.—300. 12-in. LP—35s. (45 mins.).

48-HOUR POSTAL SERVICE S.a.e. for leastet to Deroy Sound Service, 52, Hest Bank Lane, Hest Bank, Lancaster. Tel.: H.B. 2444.

JOHN HASSELL RECORDINGS. Tape/Discs. All speeds. CCIR Studio, 21, Nassau Road, London, S.W.13. Riverside 7150.

MISCELLANEOUS

WONDERFUL SELECTION BARGAIN SECONDHAND RECORD-ERS completely overhauled and fully guaranteed from £12 always on display at all showrooms of Britain's Leading Tape Recorder Specialists. City & Essex Tape Recorder Centres. See page 34.

PRE-RECORDED TAPES

Unique complete catalogue listing all makes, Mono, Stereo, 7½ and 3½ ips, including World Record Club tapes. Call for FREE copy or send 1s. mailing fee. Dept. T.R.1, Teletape Ltd., 33, Edgware Road, W.2. PAD 1942.

RECORDING TAPE. See my advertisement on page 34. Nobody has yet asked for his money back. Villiers.

MISCELLANEOUS

FRIENDLY FOLK ASSOCIATION, 87, Terrace, Torquay. Leading International Correspondence Hobby Club since 1943. Now included, facilities for Transportation. Details for Tapesponding. Details free.

Recording Tape. Save up to 30 per cent, Send for list. Also 50 secondhand Recorders in stock. E. C. Kingsley & Co., 132, Tottenham Court Road, London, W.1. EUS 6500.

Ask your dealer for American Ferro-dynamics "Brand Five" recording tapes: the best tape value!

SERVICES

L. Bishop Ltd., Tape Recorder Services, 1708, Bristol Road South, Rednal, Birmingham. Telephone: Rubery 709. Grundig Specialists.

GRUNDIG sales/service in your area: High Wycombe phone 457, Newbury phone Thatcham 3327, Wallingford phone 3083, Orpington, Kent, phone Orpington 23816, New Malden phone Malden 6448, Watford phone Garston 3367.

FOR SALE

Brenell Mark 5 Tape Deck, amplifier with monitor meter, power unit, £40. E.M.I. Ribbon Microphone, low imp., suitable for boom suspension or stand, £10. Lustraphone LFV/59, low imp., moving-coil dynamic microphone, £5. Tolley, 14, Hathaway Hamlet, Shottery, Stratford-upon-Avon.

Potential Tape Student desires to be relieved of brand new, unused, "Connoisseur" turntable (Type B) with stereo arm (less head), £20 cash (carriage paid). D. Roylance, 27, Helsby Street, Warrington, Lancs.

Sabafon Tape Recorder, two years old, two-track, two-speed, automatic stop and reverse microphone, £40. Original cost, £93. Box 430, Tape Recording Fort-nightly, 1, Crane Court, Fleet Street, London, E.C.4.

Subscription Order Form

TAPE RECORDING FORTNIGHTLY, 7. TUDOR STREET, LONDON, E.C.4

I enclose my subscription of 45 shillings for one year, post free (Subscription
to USA and Canada \$7) beginning with the issue dated
(BLOCK CAPITALS)
Mr., Mrs., Miss.
Address

"Tape Recording Fortnightly" is published on alternate Wednesdays, and is obtainable at newsagents, bookstalls, and music and radio dealers.

Impedance Matching

The final example is the connection of a pick-up to your pre-amp. The simplest example, that of a piezo pick-up, can be dealt with in a few lines.

If the resistance appearing across a piezo pick-up is below the designer's specified value, the bass end of the frequency response will be attenuated. If the shunt resistance is above the specified value, the bass end will be improved, but generally the improvement is not very significant.

ment is not very significant.

The high quality magnetic pick-ups present a problem that is a little more troublesome. Their designers usually specify that they should be terminated in some particular value of resistance, 50 k ohms being a typical value. The effect of using a resistance of some other value depends on the internal impedance of the pick-up. In general, they are predominantly inductive but include some series resistance as in Fig. 4a.

When a generator having these characteristics is connected across a circuit having some shunt capacitance—the input circuit of your tape recorder or amplifier, for example

—a resonance will appear at a frequency determined by the circuit capacitance and the

pick-up inductance.

This resonance will be damped by the addition of a shunt resistor across the input circuit so here we have yet another reason for matching; the damping of a resonance. It will be obvious that the circuit capacitance should be minimised, for this will raise the frequency at which the resonance appears, and this minimises its effect on sound quality.

The effect of using values of shunt resistor other than the specified value can now be studied, if we assume that the designer chose a value that gave a flat response. Values lower than specified will result in the top end response rolling off at a lower frequency, but the roll-off will be gentle, approaching 6 dB per octave. The bass end response will not be affected.

A shunt resistor higher than the specified value will result in a peak appearing in the top response, without any significant extension of the frequency range. The bass end response will be unaffected. The general effect is shown in Fig. 4b.

This completes a rather elementary survey of the matching problem, from which it will be appreciated that there are many reasons for requiring an impedance match at the junction of two circuits.

The standard text-book explanation, minimising the power loss, is seen to apply in only one example, the connection of a low impedance microphone to a low impedance input circuit.

In every other instance some other reason is found to predominate. But there is one piece of advice common to all of the examples: "Follow the manufacturer's instruc-

S. M. Wheatley's Notebook

(Continued from page 11)

diver should be tied to his boat by the microphone line or have the recorder with him enabling freedom of movement. Some of the pro's and con's of this fascinating and very useful aspect of tape recording will have to be deferred until another time. Meanwhile you could contact you local subaqua club, or write to the editor of the Royal Naval Diving Magazine, H.M.S. Vernon, Portsmouth, Hampshire. This is a bright and breezy magazine which discusses all the latest developments in this field.

News from the Clubs

(Continued from page 35)

Secretary Bill Judd then took the floor for the recently inaugurated tape clinic This is the interlude when resession. corders are thoroughly inspected and overhauled when necessary. Heads can be demagnetised, aligned and cleaned for the sum of one shilling which is placed in the kitty.

The Clarion battery portable recorder was demonstrated at another recent meeting, when the chairman of the Warwick and Leamington club paid a surprise visit.

Activities for the winter months are now being discussed, and negotiations are progressing for the formation of a team for the proposed hospital service. Arrangements are already in hand to visit the Birmingham Hospitals Broadcasting Association during an actual broadcast, and the committee are also investigating

possible visits to the B.B.C. and I.T.V. sound studios.

Another visit scheduled for late September is to hear a programme organised by Gevaert entitled "Fidelity in sound and colour". The main topic at the opening meeting of the DUNDEE club's winter session was the British Amateur Tape Recording Contest. After "patting ourselves on the back by playing over our entry again," the members' thoughts turned to whether they are top of the Contest League. They certainly have many points in favour of this claim.

Secretary Charles Aitken was an individual runner-up in 1958; the club gained a first in 1959, in which year member Harry Ayres took first place in the Music Section; and this year they are again near the top of the list. "We are now the proud owners of four certificates from Tape Recording Fortnightly" they say, and defy (nay, forbid) other clubs to match this. For my part I am standing

well back.

They next turned to discussing next year's entry, and one wag mentioned the Power of Positive Thinking, and sug-gested they start a fund to pay for travel-ling expenses to London next year to collect their first prize in the club section of the Contest. The question of prizes was discussed and, being Scotsmen, they thought a twelve-guinea trip to collect the TRF ten-guinea cheque didn't quite balance out. Finance aside, they have now begun serious thinking on their next entry, taking for granted that the Club Section will once again be an open entry

for 15-minute tapes.

On this point we have reached the same position as in our September 7, 1960 issue, when I called for suggestions for a subject for the club section; the results of my plea were published in the November 2 issue. Regulars may recall the apathy last year, so now I will call for a really special effort from club secretaries regarding the subject to be used. Or should it remain open? Once again we will set a date and ask that ideas should be received by November 1 in this office.

The attitude of the Dundee club to the contest is served well by a letter, pub-lished on page 30, by their secretary. Last year Peter Holloway of West Herts wrote of the considerable effort put into their entry by his club, and their realisation of the planning and production needed for success. This year **London** members have won the Tape of the Year award, and their secretary has been invited to Berlin for the International Contest judging. Why not make next year YOUR success? Now is the time to prepare.

NORTHAMPTON: Tuesdays and Thursdays at

36 Spring Gardens.
NORTH LONDON; Alternate Wednesdays from 1st Wednesday in month, at Bush Hill Park School, Main Avenue, Enfield.
NOTTINGHAM: Alternate Thursdays at the Co-operative Educational Centre, Heathcote Street,

lct. 5.)
NORWICH: 4th Tuesday at "Lady Chamberlin all," 38a, St. Giles' Street.
PONTYPOOL: Every Monday at the Hospitality

PONTYPOOL: Every Monday at the Hospitality Inn. Crumlin Road.

PLYMOUTH: Alternate Wednesdays at Virginia House, Plymouth. (Oct. 4.)

READING: Every Monday at Abbey Gateway.

REDDITCH: 4th Thursday at The White Hart Hotel. Headless Cross.

RUGBY: Alternate Thursdays at the Red Lion, Sheep Street. (Oct. 5.)

SHEERNESS: Alternate Fridays at 136, High Street. (Oct. 13.)

SOUTHALL: Every Monday at Southall Community Centre.

munity Centre.
SOUTHAMPTON: Alternate Thursdays at South-

SOUTHAMPTON: Alternate Thursdays at Southampton University, (Oct. 5.)

SOUTH DEVON: Alternate Wednesdays at the Y.M.C.A., Castle Circus, Torquay, (Oct. 11.)

SOUTH-WEST LONDON: Every Wednesday at Mayfield School, West Hill, S.W.15.

STAFFORD: Alternate Tuesdays at The Grapes, Bridge Street, (Oct. 17.)

STEVENAGE: Ist and 3rd Tuesdays at the Tenants' Meeting Room, Marymead.

STOCKPORT: Ist Friday at the Unity Hall, Greek Street.

STOCKPORT: Ist Friday at the Unity Hali, Greek Street,
STOKE NEWINGTON: Every Wednesday at 53 Londesborough Road, N.16.
SWANSEA: Every Thursday at the YMCA Buildings, St. Helen's Road.
URMSTON: Alternate Thursdays at Davyhulme Scout Hut, Barton Road. (Oct. 12.)
WAKEFIELD: Alternate Mondays at York Street Hotel. (Oct. 9.)
WALSALL: Every Wednesday at Bluecoats School, Springhill Road.
WALTHAMSTOW: Alternate Fridays at 22.
Orford Road, E.17. (Oct. 13.)
WARE: 2nd Tuesday at the Old Brewery Tap, High Street.

WARE: 2nd Tuesday at the Old Brewery Tap, High Street.

WARWICK: 1st and 3rd Wednesdays in Room 18 of the Royal Leamington Spa, Town Hall.

WEST HERTS: Fortnightly alternating at the Cookery Nook, High Street, Watford (Oct. 25) and Heath Park Hotel. Hemel Hempstead. (Oct. 11.)

WEST MIDDLESEX: 2nd Thursday at the Railway Hotel, Station Road, Hampton, and 4th Thursday at Southall Community Centre, Bridge Road, Southall.

WEST WALES: 1st and 3rd Fridays at The Meeting House, New Street, Aberystwyth.

WEYMOUTH: Alternate Wednesdays at The Waverley Hotel, Abbotsbury Road. (Oct. 4.)

WINDSOR: Every Thursday at The Royal Adelaide Hotel.

WINCHESTER: Every Friday at 45a, St.

WINCHESTER: Every Friday at 45a, St.

Swithen's Street.

WOOLWICH: Alternate Mondays at the North
Kent Tavern, Spray Street, Woolwich. (Oct. 9.)

YORK: Every Thursday at 62. Micklegate.

Unless otherwise stated, meetings start between 7 and 8 p.m.

CLUB MEETING DIARY

Is your club included in this list? If not, send details, on a postcard please, including date of the next meeting.

ABERDEEN: 1st Tuesday in every month at 8, Deer Road, Woodside.
ACTON: Alternate Fridays at the King's Head, Acton High Street. (Oct. 13.)

BARNSLEY: Every Tuesday at YMCA, Eldon

BATH: Alternate Wednesdays at St. Mary's Church Hall, Grove Street. (Oct. 4.)
BATH (2): Alternate Wednesdays at 41, Herbert Road, Oldfield Park. (Oct. 4.)

BEDFORD: Final Tuesday in month at 131.

BELFAST: Every Thursday at 44, Dublin Road, Belfasi

Belfast 2.

BETHNAL GREEN: Every Friday at Shoreditch Tabernacle, Hackney Road, E.2.
BIRMINGHAM: Every Monday at the White Horse Cellars, Constitution Hill.
BIRMINGHAM (SOUTH): Alternate Mondays at Stirchley Institute, Hazlewell Street, Stirchley.

Stirchley Institute, Hazlewell Street, Stirchley. (Oct. 9.)

BLACKBURN: 1st and 3rd Tuesdays at

Blackburn YMCA.

BLACKPOOL: Every Wednesday at "Habonim,"
Lonsdale Road, off Lytham Road.

BOURNEMOUTH: Alternate Tuesdays at the Oucen's Hotel, Queen's Road, Bournemouth West (Next Nov. 14.)

BRIDGWATER: Every Tuesday at Evis' Radio Shop, West Street.

BRIGHTON: Every Wednesday at The Brunswick Arms, 38. Ditchling Road,

BRISTOL: Alternate Wednesdays at Redcliffe Church Hall, Guinea Street, Redcliffe. (Oct. 4.)

BRIXTON: Every Tuesday at The White Horse, 94, Brixton Hill, S.W.2.
BROMLEY: 2nd and 4th Thursdays at St. Mary's Church Hall, College Road.
CAMBRIDGE: Every Wednesday at the Mitre Hotel, Bridge Street.
CARDIFF: 1st and 3rd Tuesdays at 46, Caroline

Street.

CATFORD: Every Thursday at the Black Horse, Rushey Green, Catford, S.E.6.

CHESTERFIELD: Every 3rd Monday at the Yellow Lion Inn, Saltergate, (Oct. 16.)

COTSWOLD, Fortnightly, alternating Monday and Thursday at Bayshill Hall, Royal Well Lane, Cheltenham. (Oct. 5.)

COVENTRY: Alternate Wednesdays at Holyhead Hotel, Coventry, (Oct. 11.)

CRAWLEY: 1st and 3rd Mondays at Southgate Community Hut.

Community Hut.

DARTFORD: Every Thursday at 41. Winsor

Drive.

DERBY: Alternate Wednesdays at Osmaston
Park Hotel. (Oct. 11.)

DONCASTER: Alternate Thursdays at Lancaster
House, Westlaithe Gate. (Oct. 12.)

DUBLIN: 1st Monday at "Hardy House," 6,

Capel Street.

DUNDEE: Alternate Mondays at The Salvation

Ward Road. (Oct. 9.) Army Hostel, 31, Ward Road, (Oct. 9.)
EASTBOURNE: Alternate Saturdays at Hartington Hall, Bolton Road, (Oct. 14.)
EDINBURGH: 1st and 3rd Fridays at 22, Forth

Street, Edinburgh 1.
FRIERN BARNET: 2nd Friday at 7, Harmsworth
Way. N.20, and 4th Thursday at 146, Friern Barnet
Lane, N.20.

GRANTHAM: Weekly, 1st week in month Wednesday; 2nd, Monday; 3rd, Thursday; 4th, Friday at Grantham Technical College, Avenue

Road.

GRIMSBY: 1st Monday at 21, Langton Drive,
Nunsthorpe, Grimsby.

GLASGOW: Fortnightly, alternating Tuesday and
Thursday at the Christian Institute. (Oct. 5.)

HARROGATE: Every Wednesday at 4, Belford

Road.

HARROW: 1st and 3rd Thursdays at St. George's Hall, Pinner View, North Harrow.

HINCKLEY: Alternate Wednesdays at The Wharf Inn, Coventry Road. (Oct. 11.)

HOVE: Every Thursday at 44, Hogarth Road,

HUDDERSFIELD: 1st and 3rd Wednesday and Last Monday at the Public Library, Ramsden

HULL: Alternate Tuesdays at 281, Hessle Road.

(Oct. 10.)
ILFORD: Every Tuesday at the RAFA Rooms,

ILFO'RD: Every Tuesday at the RAFA Rooms, Cranbrook Road, 1PSWICH: Alternate Thursdays at the Art Gallery, High Street. (Oct. 12.)

JARROW: Alternate Mondays at Jarrow Central School. (Oct. 16.)

JERSEY: Ist and 3rd Mondays at "Santa Barbaba" Maufant, St. Saviour.

KEIGHLEY: Alternate Wednesdays at the Spencer Street School Rooms. (Oct. 4.)

KETTERING: 2nd and 4th Wednesdays at the Risine Sun. Silver Street.

KIDDERMINSTER: Alternate Wednesdays at the Town Hall. (Oct. 11.)

LEEDS: Alternate Fridays at 21., Wade Lane. Leeds 1. (Oct. 13.)

LUTON: 2nd and 4th Thursdays at the Newarke Girls' School, Imperial Avenue. (Oct. 6.)

LONDON: 2nd and 4th Thursdays at the Abbey Community Centre. Marsham Street. S.W.I.

LUTON: 2nd and 4th Tuesdays at Flowers Recreation Club. Park Street West, Luton.

MAIDSTONE: Every Thursday at the Ex-Services Club. King Street.

MANCHESTER: Every Saturday, 6 p.m., at 20, Navlor Street. Hulme. Manchester 15.

MIDDLESBROUGH: Every Wednesday and Friday at 130, Newport Road.



In this feature you can check your nearest dealer who is a hi-fi specialist giving expert attention to tape equipment.

LONDON

Leonard G. Francis presents-

SHEEN

TAPE RECORDER CENTRE LTD.

Specialists in Tape Recorders and Accessories etc.

THE CENTRE FOR-

FRIENDLY HELP — SALES — SERVICE HOME DEMONSTRATIONS, ANYTIME. — MODELS FROM 19 GNS. — PRE-RECORDED TAPE: LANGUAGES, DANCE . CLASSICS . JAZZ

CALL-WRITE-PHONE 8 Station Parade, Sheen Lane, Sheen, London S.W.14. (next to Mortlake station, S.R.)
Showrooms: PROSPECT 0985 10 a.m.—7 p.m.

- * TAPE RECORDER HIRE
- * TAPE TO DISC 78 & LP
- * RECORDING STUDIO
- * TAPE RECORDER REPAIRS
- * SALES—EXCHANGES

MAGNEGRAPH

1, Hanway Place, London, W.1. Tel.: LANgham 2156

THE SOUTH

PORTSMOUTH and SOUTHAMPTON

Tape Recorder Specialists

APPROVED AGENTS FOR:-PHILIPS - GRUNDIG - FERROGRAPH WALTERS ETC.

- ALL MAKES OF TAPE RECORDERS SUPPLIED
- ACCESSORIES AND HI-FI EQUIPMENT
- PART EXCHANGES AND SECOND-HAND
- PROMPT AND SKILLED SERVICING

RECORDING MACHINES LTD.

299 Commercial Road, Portsmouth Telephone: 23097 4 New Road, Southampton Telephone: 27092

NORTH-WEST



Lambda Record Co. Ltd.

95, Liverpool Rd., Liverpool 23 Sales, Service H.P., Personal Export

GLASGOW

Tape Recorder Specialists

APPROVED AGENTS FOR:-PHILIPS - GRUNDIG - FERROGRAPH VORTEXION ETC.

- ALL MAKES OF TAPE RECORDERS SUPPLIED
- ACCESSORIES AND HI-FI EQUIPMENT
- PART EXCHANGES AND SECOND-HAND
- PROMPT AND SKILLED SERVICING

RECORDING MACHINES LTD.

60 St. Vincent Street, Glasgow, C. 2 Telephone: City 3847/8

Tape-to-Disc Services

SSS Private gramophone record

Microgroove LPs from 12/6 Mobile Unit available for Weddings, Receptions Choirs, Meetings, etc. S.A.E. for full details:— John Leviss, Sunderland Sound Services. 28, Viewforth Terrace, Sunderland 57032

If you can hear it—We can record it!

-RAPID -Recording Service

78's and L.P's from your own tapes

Master Discs and Pressings

Recording Studio equipped with Bechstein Grand

Practising studios with or without accompanist

> Mobile Recording Van "Off the Air" Service

21 Bishop's Close, Walthamstow, E.17. COP 3889

When writing to manufacturers for information about new products, please mention that you saw it in Tape Recording Fortnightly."

TAPE EXCHANGES

T APE recorder owners who would like to make contact with others of similar interests to exchange news and views by tape are invited to send their name, address, sex, age and special hobby. It will be assumed that all tape con-

tacts will be made using a speed of 32 ips, on half-track tape. Maximum spool size only is given.

Allison, Clifford. 3, Robertson Avenue, Music. Seven-inch Contacts anywhere Music, Edinburgh, 11. spools 33 ips.

welcome.

Barrington, Ron (46). 9 Pickford Hill, Harpenden, Hertfordshire. Motoring, Hifi, Latin-American and Jazz instrumentals. 7-inch spools. $7\frac{1}{2}$ ips. All tape types anywhere.

Bone, Alan (23). 33 West Road, Avondale, Salisbury, Southern Rhodesia. Motoring. 7-inch spools. $1\frac{7}{8}$, $3\frac{3}{4}$, $7\frac{1}{2}$ ips, two- or four-track. Wishes to contact enthusiasts anywhere except British Isles.

Brown, Charles A. (33). 23, Edwards Close, Wigmore, Rainham, Kent. Motoring. Seven-inch spools, $7\frac{1}{2}$, $3\frac{1}{4}$, $1\frac{2}{6}$. Contacts anywhere welcome.

Devitt, David A. (15). 42 Addison Road, London, W.14. Philosophy, psychology, gymnastics, microscopy. 7-inch spools, but prefers message spools at first. $1\frac{7}{3}$, $3\frac{3}{4}$, $7\frac{1}{2}$ ips. Contacts anywhere welcome.

Edge, Brian (28). Station House, Whalley, Blackburn, Lancashire. Speedway and serious tape recording. 5\frac{3}{4}-inch spools. 34 ips only.

Howe, John W. (58). P.O. Box 684 Detroit 31, Michigan, USA. Travel. Prefers message spools first. Two-track only. Anyone, anywhere, no need to write first.

Kerridge, Mike (31). 73, Ampleforth Grove, Willerby Road, Hull, Yorkshire. Country, Western and Folk music. Seveninch spools, 17/8 to 15 ips, two- or fourtrack. Contacts anywhere, particularly battery portable owners.

Madden, William F. (33). 170 Daiglen Drive. South Ockenden, Romford, Essex. Perry Como records. 8¼-inch spools. All speeds, two-track only. Contacts wanted in all countries, particularly New York.

Milling, Peter J. (30). 74, Amhurst Park, London, N.16. Politics, philoso-phy and psychology. Wishes to contact enthusiasts in England, France and Israel.

Morris, Alan (17). 2 Falkirk Gardens, South Oxhey, Watford. Hertfordshire. Church work (Methodist), and Jazz. 7-inch spools, but message spools preferred. $1\frac{7}{8}$, $3\frac{3}{4}$, $7\frac{1}{2}$ ips, two- or four-track. English-speaking contacts anywhere.

Pender, Jes. (17). Flat 1, 12, Carlton Terrace, Portslade, Sussex. Rhythm 'ii blues, sport, occultism. 51-inch spools, 33 ips. Contacts anywhere.

Wade, J. 12 Dewsbury Close, Harold Hill. Romford. Essex. Grammar school boy learning French (not fluent). Foot-ball. aircraft, stamps and "pop" music. Wishes to contact French boy learning English.

ATTENTION! ATTENTION!

Bargain Offer - While they last

THE "COUNTESS"

The latest patented compact design 89 gns. TAPE RECORDER at a fraction of its original cost—limited quantity only. Compare these special features with any machine on the market at double the price. COMPLETE WITH 1,200 ft. of Scotch Tape, crystal microphone, spare plugs, fuse, main lead, manual and circuit diagram—a high-class instrument in every respect.

- 3 Unique Electro-Magnetic Heads.
- 3 Heavy duty motors.
- Fully interlocked push-button operation.
- Twin track, 2 speeds, 3³/₄ and 7¹/₂ i.p.s.
- Mixing, superimposing and monitoring facilities.
- Recording level indicator.
- Clock face spool indicator.
- Automatic braking.
- 2 separate inputs.
- Output for separate amplifier.
- Provision for external speaker with automatic muting switch.
- Attractive cloth covered case. SIZE $13\frac{1}{2}'' \times 11\frac{3}{4}'' \times 7\frac{3}{4}''$.
- Patented design for any size up to 7" spools—only one of its kind in Europe.
- High Fidelity Amplifier (60-12,000 c/s)—can be used straight through.

CAN NEVER BE REPEATED AT

Trade Supplied

BRAND NEW IN MAKER'S CARTONS

GNS. plus 10/- carriage

Obtainable only from

RADIO CLEARANCE LTD., 27 TOTTENHAM COURT RD., LONDON. W.I

Telephone: MUSEUM 9188

"COUNTESS"

SOUTH LONDON TAPE RECORDING AND HI-FI CENTRE

RENOWNED

PART EXCHANGE SPECIALISTS

and appointed agents for:

0	 				
FERROGRAPH 4AN	 81 gns.	TANBERG Series 6	 	110	gns.
FERROGRAPH 4SN	 88 gns.	BRENELL MK5	 	64	gns.
FERROGRAPH 808	 105 gns.	PHILIPS STEREO	 	92	gns.
REFLECTOGRAPH "A"	 105 gns.	TRUVOX R7	 	82	gns.
VORTEXION WVA	 £93.13.0	SIMON SP4	 	95	gns.
VORTEXION WVB	 £110.3.0	REPS RIO	 	59	gns.
VORTEXION WVC	£148 0 0	GRIINDIG TKM			ane

If you have outgrown your present tape recorder or hi-fi equipment and would like to own a more advanced machine, as used by professionals and serious tape recorder enthusiasts, contact us today for a free quotation.

We have thousands of satisfied customers throughout the British Isles. We also hold a large stock shop-soiled and second-hand machines at bargain prices. Ask for list.



FERROGRAPH 4AN, 81 gns.

Also in Stock:—
TRANSISTOR-BATTERY
Grundig TKI ... 29 gns.
Minivox B ... 30 gns.
Butoba MT5 ... 69 gns.
Steelman ... 55 gns.
Philips EL3585 ... 24 gns.

Amplifiers
Microphones
Transcription
Units

Speakers Pick-ups

THE BEST **NO INTEREST** TERMS

20% DEPOSIT BALANCE 12 MONTHS 18-24 MONTHS TERMS AVAILABLE


FREE SERVICING—FREE DELIVERY—FREE TAPE OFFERS—200 MACHINES ON DISPLAY—OUR MAIL ORDER DEPARTMENT WILL DEAL WITH YOUR ENQUIRY BY RETURN. WRITE—PHONE—CALL FOR A QUOTATION ON YOUR MACHINE. A LARGE SELECTION OF USED TAPE RECORDERS.

TELEPHONE: BALHAM 7710

REW

EARLSFIELD LTD. 266 UPPER TOOTING ROAD, LONDON, S.W.17

100 yards from Tooting Broadway underground station: Opposite Tooting Market





If you've seen "Ben Hur" or "The Guns of Navarone" you'll know what we mean. Both these outstanding films were recorded on Zonastripe—a fact worth remembering when you are buying tape and want to buy the best. Zonatapes are supplied in handsome case bound library containers and are obtainable from most high class radio, music and photographic shops.

ZONAL FILM (MAGNETIC COATINGS) LTD., THE TOWER, HAMMERSMITH BROADWAY, LONDON, W.6 · TEL: RIVERSIDE 8741

RECORDING **FORTNICHTLY**

BUILDING YOUR OWN PORTABLE RECORDER

Contest winners describe the construction of their equipment



A new series by Alec Nisbett

A B.B.C. EXPERT





Frequency varies





but **Emitape** is always consistent

EMI EMITAPE DIVISION, E.M.I. Sales & Service Ltd., Hayes, Middlesex.

FIRST AND FOREMOST IN THIS FIELD

8th OCTOBER, 1961

ALTERNATE WEDNESDAYS





Soundcraft Products are selected for the U.S. Space Satellites. Tyros I and II- (*Tyros II now transmitting on 108 and 108.03 M/cs.) and by all leading Hollywood Film and T.V. Production Companies in outstanding features such as:

- "BEN-HUR"
- "RAWHIDE"
- "HAVE GUN-

WILL TRAVEL"

- "PHILIP MARLOWE"
- "BORDER PATROL"
- "PORGY & BESS"
- "PERRY MASON"
- "WELLS FARGO"
- "HIGHWAY PATROL"

New from America-'SOUNDCRAFT', the quality Magnetic Recording Tape uniquely honoured by its makers being awarded a Hollywood Oscar for their work in magnetic oxides; proved best by millions of American recording enthusiasts.

Now, you can prove it best on your Recorder—prove that it gives more faithful reproduction than you have ever known. Life-long fidelity too.

Why? Because of the unique 'SOUNDCRAFT' 3-way Manufacturing process—pre-coated base: 'Uni-level' oxidation; Exclusive Micro-polish mirror finish. Gives you recording at its finest—a new recording experience that you must NOT miss.

HEAR THE DIFFERENCE-SWITCH TO-

RECORDING

On 'Mylar' (Polyester) Long Play and Double Play tensilised or Soundcraft Tri-Acetate. Standard and Long Play. Each in 3", 5", 53" and 7" reel sizes.


YOUR DEALER HAS THEM NOW!

FREE INTRODUCTORY OFFER

To celebrate the introduction of Soundcraft to this country, we are including, Free (while stocks last) with every 7" reel of tape, a supply of indexing Tabs - an exclusive 'Soundcraft' device to make identification and subsequent play-back of recordings easier than you've ever known.

SOUNDCRAFT MAGNETICS LIMITED, Haddenham, Bucks.

Manufactured by Reeves Soundcraft Corporation, Connecticut, U.S.A.



Young Roy's quite the star sports commentator since we got our Philips Family Tape Recorder. That commentary of his on his White Mice Derby, for instance... and his Cup Final imitation seems better every time we play it!

Roy has to take his turn, though—because there's no doubt about it being the family tape recorder. Mum's using it to rehearse her lines for the next show at the Amateur Dramatic Society. Janet's making terrific progress with her piano-playing now she can listen to her own efforts with a critical ear. And as for Dad—well, you'd almost take him for a Frenchman since he's been practising his accent.

In fact, the whole family's agreed about one thing: no other instrument in its class gives you such faithful reproduction and such simple, efficient operation as Philips Family Tape Recorder. Not to mention four-track recording that provides up to eight hours' sound from a single 7" reel of D.P. tape—Philips tape, of course!

ONLY 34 GNS. including microphone, 5" reef of tape, and 5" take-up spool. (Made in Holland)

There are countless uses for

PHILIPS FAMILY TAPE RECORDER

that may interest you, including these:

● Practising public speaking. ● Party games on tape. ● Non-stop music for parties. ● Sound-track for amateur films. ● Spoken letters to relatives

(PR3878



PHILIPS

FAMILY TAPE RECORDER

A PRODUCT OF PHILIPS—THE FRIEND OF THE FAMILY



WE'VE GOT WHAT IT TAPES AT THE TAPE RECORDER CENTRE

Every model, every make. Hundreds to choose from to put before you the most comprehensive selection of Tape Recorders and Hi-Fi equipments in Europe. Expert, honest advice to make sure you get exactly what you want.

Tape Recorders
Grundig
Elizabethan
Ferrograph
Vortexion
Brenell
Reflectograph
Simon
Harting
Telefunken
Philips
Spectone
Sony

H.M.V.
Veritone
Stuzzi-Magnette
Fi-cord
Truvox
Kurland
Reps
Wyndsor
Audiograph
Minivox
Korting
Stella-Cossor

Hi-Fi Equipment
Microphones
Speakers, etc.
Leak
Quad
Rogers
Armstrong
Jason
Dulci
Pamphonic
Stentorian
Avantic

S.M.E.

Collaro Goodsell Elpico Decca Philips Wright & Weaire G.E.C. Goodmans C.Q. Wharfedale Elac B.J.

Connoisseur
Goldring
T.S.L.
Acos
Lustraphone
Cadenza
Reslo
Record Housing
Linear
Tannoy
Ortofon
Auriol
All Accessories, Ta

Film Industries Audiomaster Tape Emitape Scotch Boy BASF Grundig Telefunken Irish Philips Agfa

Lowther

All Accessories, Tapes, etc. by return of post.
All makes in stock.

TAPE RECORDER CENTRE

Garrard

Central London: 82 High Holborn, W.C.I CHAncery 7401

North London: 75 Grand Parade, Green Lanes, Harringay, N.4: Fitzroy 2316/7/8

Only at these two Shourooms will you find the complete Tape Recorder Centre range!

There are two kinds of people who'll want this new



any better and the experienced because they don't know any better either: because there isn't any better than this brilliant new four track Grundig model. The new TK 24 makes no compromises. It doesn't ask you to choose whether you want high fidelity or long play - it gives you both! All the time! Six hours record/playback. It doesn't ask you to scrap all your existing conventional twin track 33 i.p.s. tapes - it lets you play them back as well (and how good

It doesn't expect you to have to make complicated arrangements to produce special trick effects - it allows two tracks to be recorded separately and then played back together. (Normally, of course, you would play them back separately to get the doubled playing time that four track gives you).

In fact it's the most accommodating tape recorder ever made-even by

No matter how much you know-or don't know-about Tape Recorders, go to your nearest Grundig Approved Dealer and have him demonstrate the TK 24.

the simplicity, the compactness, the styling, the really first rate performance of a new model that will stay 'new' for years.

PRICE 55 guineas (including Microphone)

GET THE MOST OUT OF LIFE GRUNDIG

GRUNDIG (Great Britain) LTD.

Advertising & Showrooms: 39/41 New Oxford Street, London, W.C.I. Trade enquiries to: Newlands Park, Sydenham, London, S.E.26. (Electronics Division, Gas Purification & Chemical Company Limited)

Please send me the free fully illustrated leaflet of the wonderful new TK 24 four track model tape recorder and the wonderful 20 page book, TOP STARS AND GRUNDIG.

Address.....

Nearest Town......GS.TG.235

You'll find it

at FRANCIS OF STREATHAM

RECORDERS-ACCESSORIES AND HI-FI WITH NO EXTRA CHARGES FOR CREDIT

BUTOBA COSSOR ELIZABETHAN FERROGRAPH FIDELITY GRUNDIG

FRANCIS OF STREATHAM have long been known to readers of tape recording journals as one of the foremost and liveliest suppliers of taperecorder and high-fidelity equipment in the country. This is the reflection of a policy of customer confidence gained from service and attention to detail GRUNDIG
PHILIPS
REFLECTOGRAPH
SONY
TELEFUNKEN
etc., etc.

dence gained from service and attention to detail no matter how large or how small your requirements. There are two well-stocked centres at your service—169-171 for recorders and everything for recording; 181 for hi-fi where you can choose from the best of everything from a stylus to stereo gramophone/recorder/radio set-up.

QUAD, LEAK, ROGERS, WHARFEDALE, DECCA, ORTOFON, SHURE, GARRARD, LENCO, ARMSTRONG, MORDAUNT, THORENS, etc.

Hire-Service Tape-Disc and Disc-Tape Copy Service

Recorders at 169-171, STREATHAM HIGH RD., LONDON, S.W.16
Hi-Fi Dept. at 181, STREATHAM HIGH RD., LONDON, S.W.16
Between STREATHAM STN. and St. Leonard's Church ● STREATHAM 0466/0192



DYNAMIC MICROPHONE

LD/66

TAKES THE **GUESSWORK**

OUT OF RECORDING



Frequency range substantially flat from 80 to 11,000 cycles.

With rear folding support, or special stand mounting stirrup.

Details of this and LUSTRAPHONE models on request.

Fine quality reproduction of speech and music awaits the user of this superbly designed general purpose microphone by LUSTRAPHONE. Its sensitivity, wide frequency range and sound-pattern enable excellent recordings to be made with absolute assured results. Its rugged design and modern style housing ensure safe working under rigorous conditions. Available in high or low impedances. Plastic housing. Complete with cable.

Low impedance

£4.2.6

High impedance £4. 12. 6 Stand mounting swivel 7/-.

LUSTRAPHONE LTD.

ST. GEORGE'S WORKS, REGENT'S PARK ROAD, LONDON, N.W.I

THE NEW Tandberg

TAPE RECORDER

model 3B PRICE **76** gns (including carrying case)

the name that fulfils the promise of the most superb recording now offers you an outstanding

> 2 tracks 7" reels 3 speeds $7\frac{1}{2} - 3\frac{3}{4} - 1\frac{7}{8}$ 3 watts output 5" x 7" speaker Instant stop - Bass lift

2 track monaural portable

Also available:

Model 6 Stereo Tape Deck. 4 tracks - 3 speeds - 3 heads. Booklet of reviews on request. Price 110 gns.

Tandberg GB ELSTONE ELECTRONICS LIMITED. Edward St., Templar St., Leeds 2. Telephone: Leeds 3-5111 (7 lines)



FOR THE MAN OF PARTS

A tape recorder is only as good as its owner. You can learn to drive on an E-Type Jaguar. Or snap the kids with a Bolex H16. Similarly it is possible to keep tabs on the top twenty with an Elizabethan Major.

But like the Jaguar, like the Bolex, the Major looks for more exacting ownership. For here is a superb precision-built electronic instrument tailored to the needs of the serious recordist...created for the man of parts.

On versatility alone, the Major is unmatched by any other recorder. Superimposition. Built-in independent mixing. Monitoring. Independent bass and treble control. A meter for recording level. The important 3 speeds. Now, besides the standard twin-track model there's even a 4 track version. How many laymen could exploit-or even understand-the immense range of recording possibilities and permutations that all this offers? Yet these are some of the reasons that place the Major in a class of its own.

Tape recording has advanced by leaps and bounds over the past decade. The Major takes advantage of this fact, Avoiding untried "gimmicks" it nevertheless incorporates every genuine major recording development that has occurred during these discovery-packed years.

And the ultimate result—the 1961 Major—must be seen, heard and tried to be appreciated. Study the specification printed here. If you are a serious enthusiast...if your recording needs are deep and

diverse . . . then postpone all buying decisions

until you've examined the Elizabethan Major.

Available in either twin or 4 track versions

65 gns excluding microphone

MAJOR SPECIFICATION

NO. OF TRACKS
NO. OF MOTORS
OPERATING SPEEDS
WOW AND FLUTTER
LONG TERM SPEED
STABILITY
TAPE POSITION
INDICATOR
HEADS
FREQUENCY
RESPONSE

AMPLIFIER OUTPUT SIG/NOISE RATIO VALVES BIAS FREQUENCY REPLAY CHARACTERISTIC RECORD LEVEL INPUTS

Two or Four Three 4-pole induction motors $7\frac{1}{2}$. $3\frac{1}{2}$. $1\frac{7}{2}$ inches per second Not greater than 15% at $7\frac{1}{2}$ ips

Better than .5%

Digit Counter
One Record/Play (3 micron gap) One erase
7½ ips — 50 –20 kc/s±3dB
3½ ips — 50 –14 kc/s±3dB
1½ ips — 50 –14 kc/s±3dB
6 watts push-pull
43dB unweighted
1×8D8, 3×ECL82, 2 metal rectifiers
64 kc/s 64 kc/s

CCIR M/C Meter 1: Mic. 2 millivolts at 1 Megohm 2: Gram. 200 millivolts at 100-300K

ELIZABETHAN (TAPE RECORDERS) LTD · ROMFORD · ESSEX

OUTPUTS

TONE CONTROLS SAFETY INTERLOCKS

SWITCHES

LOUDSPEAKERS MAINS SUPPLY RECOMMENDED MIC.

1: Hi-Fi 100 millivolts at 100K
2: External L/S 15 ohm or headphones Independent Mic. and Gram. controls Separate bass and treble
(a) Fast re-wind inoperative on record (b) Record play safety device SI: Internal loudspeaker. On/off S2: Superimposition/Equalisation 10°×6° 10,000 lines, 4-inch tweeter 200-250 or 110 volts, 140 watts E.A.P. Studio Ribbon £7.17s 6d.

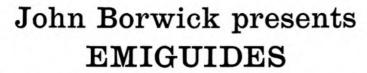
SEND FOR FREE BROCHURE NOW

To Elizabethan (Tape Recorders) Ltd · Romford · Essex Please send me your full colour brochure

NAME

ADDRESS





6 demonstration tapes that pave the way to better recording

John Borwick, the well-known writer and broadcaster on all aspects of tape recording, has devised, written and recorded six EMIGUIDES. With these, you can make your tape recordings as good as his.

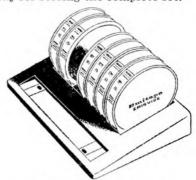
How are you on microphone technique? Ever tried trick recording? Whatever you want to know is almost certainly on emiguides, brought to you by the makers of emitape. On them, John Borwick illustrates the answer to every problem with examples: you hear the sounds you should be getting and those you shouldn't, learning as you listen, how to achieve the first and how to avoid the second.

All six tapes make a first-rate introduction to tape recording but each EMIGUIDE is available separately and is completely self-contained. Each spool can be used again for your own recordings, and is very good value at 8/6.



FREE OFFER

Start collecting your emiguides now. Every spool carries a coupon. Six coupons bring you free a special Emitray for storing the complete set.



EMIGUIDES BY

Emitape



EMITAPE DIVISION, EMI SALES AND SERVICE LTD, HAYES, MIDDLESEX, HAYES 3838

"MAKE-A-TAPE" STARTED AGAIN

The most successful Radio Competition ever broadcast

Let millions hear you on the air through Currys great competition. All you have to do is to send in a tape which you think would make good listening on Radio Luxembourg. This competition is not confined to stage or musical acts. Anything entertaining from your baby's first words to a full symphony orchestra stands a chance of being broadcast and also of winning you valuable prizes. The tapes will be judged by leading experts in the radio and entertainment world. FREE TAPE & SPOOL Currys will supply tape and spool free for use in this competition.

OVER 200 TAPES WILL BE BROADCAST

Listen to "Make-a-tape" every Sunday at 10.30 p.m. on Radio Luxembourg

PRIZES

14 DAYS TRIP to PARIS, ROME and **NEW YORK** for up to four people*

by AER LINGUS VISCOUNT and luxury **BOEING JET**

plus a personal appearance in cabaret in each city and an audition with a leading record company

MANY OTHER PRIZES

米If a group of more than four win, then a prize of equal value will be offered.

POST TODAY FOR ENTRY FORM giving full particulars of "Make-a-tape" Competition

NAME.

ADDRESS

To CURRYS LTD "Make-a-tape" Dept. TF Head Office: 77 Uxbridge Road, Ealing W.5



or ask for Entry Form at your local Currys branch

320 BRANCHES THROUGHOUT GREAT BRITAIN



Vol. 5 No. 21 18th October, 1961

IN THIS ISSUE

- We take the view . . .
 - Tape and Cine Richard A. Margoschis
 - Tape in the Schools Geoffrey Hodson
- Build a portable recorder 16 A "do-it-yourself" feature
 - EDITING 18 Alec Nisbett
- Practical guide to loudspeakers Peter R. Milton
 - Microphone positioning Naomi Archer
 - Equipment under test 24 Truvox R7
 - Stereo Notes 24 Douglas Gardner
 - 27 Letters to the Editor
 - New products
 - News from the clubs
 - Tape exchanges 34

Back numbers, if still in print, are available at 2s. 6d. per copy for issues up to November 1959, and 2s. per copy for later numbers.

EDITORIAL Editor, R. Douglas Brown

Address all communications

7 TUDOR STREET, LONDON, E.C.4

FLE 1455-6

ADVERTISING

All advertising communications to

I CRANE COURT.

FLEET STREET, LONDON, E.C.4

FLE 0197

[&]quot;Tape Recording Fortnightly" is published on alternate Wednesdays, by Print and Press Services Ltd., rom 7, Tudor Street, London, E.C.4.

The Editor is always glad to receive articles, news items, illustrations, etc., intended for publication. When not accepted, material will be returned if a stamped addressed envelope is enclosed, but the Editor cannot accept responsibility for the safety of such material.

[&]quot;Tape Recording Fortnightly" is available by a postal subscription of 45s. per annum, including postage, or it can be obtained at newsagents, bookstalls and radio and music dealers. In the event of difficulty, write to the Publishers at 7 Tudor Street, London, E.C.4.

We take the view ...

PRELIMINARY reports suggest that the public reception of tape records now that they are being offered on a substantial scale with an assurance of regular new issues is very good. Much as we wish it were otherwise, and do our best to see that it becomes so, the fact remains that tens of thousands of recorders in homes up and down the country are insufficiently used. It has always seemed to us common sense that the firm that made a really big bold bid to provide the wherewithal to turn these under-used recorders into music-players in regular use would do themselves and the tape recording industry a power of good.

It looks as though the moment has arrived, and we rejoice. We shall shortly be re-introducing into our columns a regular feature reviewing all new issues of tape records. It is some years since we pioneered these reviews of tapes and they were a regular feature of this magazine for a long period, until the supply of records coming forward proved insufficient to sustain a regular column.

Long-play (?) tape

If tape records are, at last, to "get off the ground," there

A DIGEST OF NEWS, COMMENT AND EDITORIAL OPINION

is one plea I should like to enter without delay. It is that items should not be "coupled" on a single tape, except in cases where they have a natural link.

With discs, it is inevitable that—unless a large part of a disc is to be wasted—two quite unconnected pieces of music have often to be issued together.

It is a system that offers the recording company some obvious advantages. For example, if one side of a disc carries a recording by a top pops singer, it makes good commercial sense to put on the other side some relatively unknown but promising artist whom the company wishes to promote.

This is fair enough. What I like less is the coupling of two major works of classical music by different composers.

The arguments in favour of doing this with discs are easily understood; with tape they do not apply.

Let us not be tied rigidly to 5-inch reels. There are many works which, recorded at $3\frac{1}{4}$ ips, could be accommodated on the two tracks of 175 feet of standard tape, on a 3-inch reel, with a satisfactory natural break for

changing tracks. Where this is possible, it should be done.

There have been several attempts by tape recording clubs, individual enthusiasts and some of the smaller firms to market instructional tapes designed to improve the understanding and technique of recording amateurs.

Now the first full-scale effort to provide a set of instructional tapes has been made, with the appearance of six "Emiguides".

John Borwick, one of the best-known writers and lecturers in the audio field, is the man mainly responsible, and that ensures that a good job will have been done—though, at the time of writing, I have not had a chance to hear the tapes.

The six titles are explanatory of the field covered: Getting the quality right, microphone technique, tape editing, outdoor recordings, trick recording and sound effects, and producing feature tapes.


Apart from verbal explanations, the tapes contain practical demonstrations—they let you hear the sounds you should get, and those you shouldn't.

I expect these tapes to sell well and they should stimulate interest and improve the standards of entries in the annual Amateur Recording Contest. They cost 8s. 6d. each.

Berlin tapes

TALKING of Contests, by the time you read these words I shall be back from the International Recording Contest and the Congress of the International Federation of Sound Hunters in Berlin. Terry Devereux, who produced this year's "Tape of the Year", will be flying there with his wife to observe the proceedings—a guest of E.M.I. Sales and Service. Alan Stableford will be with me there to represent Britain on the judging panel.

Those who may have heard Mr. Devereux's "Just by accident" when I included it in a recent BBC "Sound" programme will wait impatiently to see how it compares with the best that Continental enthusiasts can offer. I hope to report on the International event and to broadcast some of the winning tapes in the "Sound" programme on October 29.



BY day a ladies' hairdresser; by night a stage personality. That's the story of Bruce Allan—thanks to his tape recorder.

It started with a school party when Bruce was fifteen. He teamed up with a pal and together they mimed to a record. Unfortunately, the day before the party, they dropped and broke the record. They managed to piece it together and play it on the turntable. They did their party piece—but ruined the pick-up. This episode taught Bruce Allan a lesson—next time he'd use his tape recorder.

Before the next time a number of things had happened. He'd left school, done his piece for private parties, seen a number of miming acts on television—and decided he could do better himself. As events proved, he was right.

At his first attempt he won a talent contest at a Manchester social club—and so impressed the owner that he got him a couple of appearances in London night clubs. He was offered professional status in London but preferred to stay a partimer and continue his hairdressing work during the day.

His act is divided into six minute sec-

Good for a laugh!

F. J. G. HODGE

tions and each section forms a complete sketch in itself. On average there are about 104 snippets of spliced tape in the final six-minute tape used for the performance and most of these are made up of special effects—odd words—short sentences—pistol shots—a few bars of music—and similar sound effects taken from records. He first decides in his mind just what the finished sketch will be about and what shape it will take, then he starts sorting through some of his collection of three hundred or more records to find the most suitable and fitting sound or effect to express his precise meaning.

Having found the material he then records the snatches of the various records on to a master tape. When all the pieces are recorded he puts them into some sort of order by cutting the tape up and then splicing the segments together again in their correct sequence. This is his usual practice for each of his sketches. These spliced tapes are then dubbed on to a clean tape at a speed of $7\frac{1}{2}$ ips. This final tape is then put on a spare reel and coloured leader tape is used to separate the different sketches.

With the sound side to his liking Bruce then has to rehearse the actual miming. In the case of one particular sketch (where he parodies Westerns) rehearsal time took some six and a half hours in front of the mirror trying to fit the miming to the timing of the sound. Altogether it took more than four months of development to get that sketch ready for presentation—and even after all that time Bruce wasn't satisfied with it and feels it could be improved—yet his audiences love it!

The first tape recorder he had was a Philips, but later he bought a Ferrograph and then added a Reflectograph to his equipment. His microphone is a Reslo Ribbon and a Quad amplifier feeds a Goodmans Axiom 400 speaker, with double cone, which is mounted in a specially designed cabinet. Most of this equipment is taken with him when he goes to the various clubs to present his act

How good is Bruce? Does he turn in a better performance than others who mime to tape? The manager of Manchester's Embassy Club certainly thinks so—and he's seen and heard most mime acts. But, be that as it may, there's no doubt at all that 18-year-old Bruce Allan can truly be called a "recording" artist.

Sound education for teachers

TWENTY students from places as far apart as Durham and the Channel Islands attended the third Summer School on the use of the tape recorder in school organised by the Educational Development Association at Trinity College, Carmarthen, in August.

The tutor in charge was John Weston who, assisted by Harry Walding, stressed the importance of sound in all branches of education and emphasised the essential need for an "ear" for languages and music. Practical demonstrations were given, including examples showing the creative response of children to such methods, and tapes of poetry, plays and music made up and recorded by children of various ages.

The syllabus included basic electronics and acoustics, recorder care and maintenance, auxiliary equipment, microphone technique, scriptwriting, programme construction, dubbing and editing, and the preparation of aural aids.

Feature tapes were planned and produced by groups of students following

STOLEN

THIEVES who entered the factory of Simon Equipment Ltd., on the night of October 2, made off in a Simon van with, among sundry items, a vanload of 54 Minstrelle and six Cymbal tape recorders.

The Simon van was later found emptied and abandoned after it had been reported for causing an obstruction.

Simon Equipment Ltd, have a record of the serial numbers of the missing recorders.

their own particular interests. Among the programmes successfully presented were: The Great Fire of London, A Visit to the Globe Theatre in 1606, Elizabeth Fry at Newgate, Paul and Silas in Prison, the 1940 Invasion of Guernsey, and the Assassination of President Lincoln. Many students brought their own recorders, and repairs and adjustments were carried out during maintenance sessions. Additional equipment was loaned by Messrs. Grundig, and Clarke & Smith.



Brenell recorders for electronic music

LUCIANO BERIO (right) well-known Italian composer and founder of the famous Milan Studio of Electronic Music, instructing a team of composers in the art of creating electronic music. The photograph was taken at the Summer School of Music, Dartington, Britain's number one school of music.

11

FROM RECORDING TO CINE

ADDING A MUSICAL BACKGROUND

HAVING dealt in detail with single, straight-forward commentaries for linking with cine films, I want now to consider something more ambitious.

How do we go about adding a musical background? If you have mixing facilities, this should not be difficult, but at least two recorders are required. The original track is fed from recorder one to a mixer, to which is also fed the music from whatever source is available, the mixed signal being passed on to recorder two for rerecording.

MONITORING

The problem of monitoring now arises, because you must be able to hear the commentary, in order to cue in the music correctly. Most modern recorders have facilities for hearing, on their own loudspeaker, the signal which is going to the head for recording. This will give the necessary cues and an indication of the levels of commentary and music after mixing, but before recording.

If neither of the recorders available has this facility then it might be possible to hear it from the one which is reproducing the commentary (recorder one) but you would not then hear the mixed signal before it was recorded. Nevertheless, a satisfactory result can be achieved in this way, providing you first carry out tests and note the correct levels for music and commentary at the various stages of the sound track. In fact, it is very necessary to make these tests, whatever method you are using.

It is, of course, a great help when making any recording of this nature to be able to hear immediately the signal which has been recorded. This requires the provision, on the recorder, of a third head, complete with its own replay amplifier, a facility now provided by several domestic recorders, and available as an extra on others.

Before passing on from this type of sound track I wish to discuss its preparation with the use of only one recorder. In doing so I want to assume that we are starting from the beginning, rather than adding music to an already-recorded commentary.

SUPERIMPOSITION

The method is to *superimpose* one signal over the other, rather than *mixing* them. This requires that the tape be passed through the recorder twice, first to record one sound and then to record the other sound.

Now obviously, unless special arrangements are made, the second pas-

tary or the music?" and to find the answer we must consider several points.

The first recording is likely to suffer some loss in quality when the second is superimposed; which then is the most important, the commentary or the music? I would say, generally, the commentary, as the music is to be background only.

The process is simplified if the timing of the music is not critical and if it is kept at a constant and subdued level. Bringing its level up slightly

RICHARD A. MARGOSCHIS concludes his series of articles on using a tape recorder to add sound to cine with advice on mixing the commentary and musical background

sing of the tape will cause the first signal to be erased. Many recorders achieve the required condition by means of a special button or knob marked "superimpose" or, in some cases, I believe, "trick," the use of which cuts off current to the erase head and prevents erasure.

If you do not have the facility, you might be able to produce the same result by placing a small piece of thin card over the erase head—sufficient just to hold the tape away—but be careful that it does not affect the tracking of the tape over the recording head, or present any sharp edges to the tape.

Now the recording head itself has a slight erasing effect, due to the high frequency "bias" which has to be fed to it to make it record at all, and this will cause a slight lowering in the level of the first recording when the tape is passed again to accept the second recording.

After tests, you will know how much allowance to make for this when making the first recording.

We may now pose the question "Which to record first-the commen-

during breaks in the commentary can increase your timing and cueing problems. On the other hand, recording the commentary after the music robs you of the freedom to adjust the timing by editing the tape to fit the film; you will not be able to cut without upsetting the musical background. Commentary timing, therefore, is important.

MIXING

Many recorders are now able to accept and mix a signal from a turntable, or other similar source, and from a microphone; it is possible, then, to record commentary and background at one go. If you are presenting the commentary you will require an assistant to look after the recorder and music.

Provided with a copy of your script, marked up with the music required, your assistant can cue it in and look after the recording level. This is, in fact, similar to the previously-described idea of adding music to a prerecorded commentary, except that you and the microphone take the place of the first recorder.

One point to remember here is that, with a live microphone, any monitoring must be done with headphones to prevent "howl round."

If you are working with one recorder, and have difficulty in cueing because you are unable to monitor, two other suggestions are worth consideration.

If your machine is provided with a reliable counter to indicate the amount of tape that has passed the head, this can be used for cueing and, with practice, will give some degree of accuracy.

If you have no such counter, use a visible mark on the tape; such a mark can be made by the use of chinagraph pencils or stickers. Self-adhesive labels for titling 2 x 2 colour transparencies are useful, as they are just the right width, though I believe special ones are now made for use on tape. When finished with, always remove them from the tape and dust with a little French chalk to eliminate residual stickiness on the tape. Different colours, of both pencil and stickers, can be employed to indicate difference operations.

MUSICAL BACKGROUND AND/OR EFFECTS

Having achieved some measure of success with the simpler types of sound track you will, no doubt, consider that certain shots in your film could have more impact if sound effects took the place of the musical background. This is possible with the strobe method, provided the sound does not require critical synchronisation.

For example, a shot of a man using a hammer requires the same critical synchronisation as one of a person talking and my earlier remarks apply; but a shot of machinery working or a noisy street scene can very well be improved by the addition of a sound effect.

In some scenes, a particular action may require a certain sound at a precise moment—as in the street scene, for instance—but if you are dubbing in the "general" sound of the street you might well get by although that particular sound has to be omitted. In doing this, you are relying upon the natural leniency of the human eye and

If sound effects are used, they will either replace the musical background



The author seen with his impressive range of equipment, all of which is carried on a trolley. In the foreground and on top is a Bradmatic deck and home-built recording and replay amplifiers (separate) with mixing facilities, contained within a single case. Beyond is a Brenell Mk V, with a Bradmatic replay head only, and pre-amplifier tone control, again in its own case. Below is a turntable and beyond that CJR record and replay pre-amplifiers. Power packs and the main output amplifier is carried in the lower space

for the entire length of the film or for certain portions of it. The methods suggested for recording the other types of sound track can be adapted or extended to cover this further addition, though the method selected will finally depend upon the recording equipment available.

Three separate items have to be dealt with: commentary, musical background and sound effects. If three recorders and mixing facilities are available, an edited tape carrying music can be placed on one and a tape carrying edited effects on another, both these machines and a microphone being fed through a mixer to the third machine for recording the mixed sound.

On the other hand, when only one machine is available my earlier suggestions can be adapted by splicing tape carrying the effects into the tape carrying the music before the commentary is superimposed. To make the best of such a procedure I think it would be advisable to bring the music to a conclusion before the effect and restart it again afterwards.

If possible, such effects should not start and finish abruptly at full level. I find them less jarring to the listener if quickly faded up and quickly faded off. In order to make the effect last the correct time, this might be difficult without copying, but by carefully lifting the tape off the erase head at the marked spot—with a pencil or nonmagnetic tool—and dropping it back at the next spot it is possible to produce the desired result. (Practice first with unwanted sounds!).

LEVELS

This brings me to my final point. If a commentary is your primary aim, be sure that your musical background and effects do not over-ride it; they are there to *support* it.

Alan Edward Beeby has written in Tape Recording Fortnightly about sound effects and I would particularly refer my readers to his articles in the issues of July 27 and August 10 last year.

At the beginning of this series I said I hoped to be able to encourage those who had not already done so to "have a go." I repeat my plea, especially to "lone workers" like myself.

There is nothing like variety. Think for a moment of the variety of this job and the credit titles you could give yourself on your film—cameraman, film editor, sound recording, sound editor, mixing, narrator and producer—but do not forget your assistant, for she, or he, is just as important.

Have a go.

Recording from books

EVEN HUNDRED boys sit intent, Seven Hombaco co, sale from listening to a recording made from a classic book-a book which would perhaps otherwise remain collecting dust in the school library. The wind howls, setting the desolate atmosphere in the Essex marshes. The boys, identifying themselves with young Pip in Great Expectations as he confronts the fearsome escaped convict, wince at the words " . . . keep still you little devil or I'll cut your throat.'

Of all forms of playwriting for broadcasting, book adaptation is the simplest for schools. First of all find a book which is full of dialogue and which you think will make interesting listening, pick an excerpt, and introduce it in this

1. (Music-Italian Symphony, Mendelssohn, Disc 8.) Fade.

- 2. 1st Narr. I say, you there! Yes you. Don't turn round! Have you read any good books lately?
- 3. 2nd Narr. The Lancastrian Broad-casting Club presents "Have you read any good books lately?" a programme in which we hope to whet the appetite of you, the listener. Today we present dramatisation from Great Expectations by Charles Dickens. So, settle down comfortably and listen to the strange adventure that befell the hero of this book.
- 4. Fade in. (Musi Holst, Disc 21.) Fade. (Music-Planets Suite,
- 5. Old Pip. My father's family name being Pirrip, and my Christian name Philip, my infant tongue could make of both names nothing longer or more explicit than Pip. So I called myself Pip, and came to be called Pip. . . . (as book until) . . . Ours was the marsh country, down by the river, within as the river wound, twenty miles of the sea.

6. Fade in. (Wind-Disc 3.)

7. My first vivid and broad impression of the identity of things seems to me to have been gained on a memorable raw afternoon towards evening At such a time I found out for certain that this bleak place, overgrown with nettles, was the churchyard, and that the small bundle of shivers growing afraid of it all and beginning to cry,

8. Convict. Hold your noise, keep still you little devil or I'll cut your throat. 9. Pip. Oh! Don't cut my throat, sir.

Pray don't do it sir. . .

The great advantage of the tape recorder over other forms of dramatic presentation is that you can prepare a finished article in a very short time. The above is an excerpt from the Lancastrian script used in the recording, and is taken from Chapter One which consists mainly of dialogue. This 15-minute tape took a boy one evening to adapt, and it took the club one two-hour session to record.

It was broadcast to the school the following day, so, including the typing

In his second article on "Recording in School" PAUL GROVES discusses the classics, and how they can be used for programmes on tape

of the scripts, preparation and rehearsal, the whole thing was over in a week. Yet the recording was followed as intently as the school play which takes

months of preparation.

One of the mistakes made by children in playwriting is that the narrator interrupts about every third line of dialogue. This mistake can also be made in book adaptation where the dialogue is broken by frequent passages of description. If the same pattern used by the novelist is used as a broadcasting script the dramatic continuity is ruined and it is far better to invent dialogue than to have continual interruption for narration. Here is an excerpt from *The Invisible Man* by H. G. Wells:

· The stranger came early in February, one wintry day, through a biting wind and a driving snow, the last snowfall of the year, over the down, walking from Bramblehurst Railway Station, and carrying a little black portmanteau in his thickly-gloved hand.

He was wrapped up from head to foot, and the brim of his soft felt hat hid every inch of his face save the shiny tip of his nose; the snow had piled itself against his shoulders and chest, and added a white crest to the burden he carried. He staggered into the "Coach and Horses" more dead than alive, and flung his portmanteau down. "A fire," he cried, "in the name of human charity! A room and a fire!"

He stamped and shook the snow from off himself in the bar, and followed Mrs. Hall into her guest parlour to strike his bargain. And with that much introduction, that and a couple of sovereigns flung upon the table, he took

up his quarters in the inn.

In the Lancastrian broadcast, which began with the same introduction as Great Expectations, this became:

4. (Music.)

5. Narrator. The stranger came early . . (same as book until) . . . and flung down the bag he carried.

6. (Wind-Disc 3. Door slam mic. 1.) 7. Invisible Man. A fire! In the name of human charity a fire. (Stamping and shivering.)

8. Mrs. Hall: Good evening sir. 9. I.M. A fire, woman. A fire!

10. Mrs. H. You want to stay sir? 11. I.M. Of course I do. (Shivering.) 12. Mrs. H. Well, sir, what kind of 13. I.M. Here's money woman. Now

14. Mrs. H. Oo! Two sovereigns! Oh

yes, sir. This way, sir . . . In this excerpt dialogue has been invented both for the Invisible Man and Mrs. Hall, yet the atmosphere of the original has been retained. Care must also be taken to keep the dialogue in character: here the curt manner of the Invisible Man which adds to the mystery at the opening of the story is kept throughout and speech suitable for a simple countrywoman is invented for the landlady.

As a point of interest, for this production recorded music was dispensed with in the time pauses in the play and instead the club made its own "concrete music" by recording some chords played on a zither which were played back at half speed; this gave the eerie

effect that was needed.

Providing the right books are chosen, secondary school children will soon learn the skill of book adaptation. In the Lancastrian Club most of the boys now writing original material began in this way; it gives them both material and plot and an insight into dramatic dialogue. It can be thoroughly recommended to other clubs.

(TO BE CONTINUED)

Unity of Learning

"UNITY of Learning" was the title of a course for Junior school teachers held in Eastbourne last month. One of the three course sections was called "Sound" and it was led by Glyn Harris—well known to readers of this

The whole course was concerned with finding out how to establish the right atmosphere in a Junior school, so that the children could be led to find out things

for themselves.
The "Sound" people were invited to use their ears exclusively for a while and to look and listen round the town for people and places, imagining they were taking a class of children round. Then they retraced their steps with tape recorders.

It was an exercise in gathering material and no importance was laid on the end product. Some technical instruction on operating equipment, drama technique, and editing was given. Nearly all eighteen were new and sceptical towards tape recording at first, but gradually be-came excited and convinced of the possibilities.

STAFF ROOM NEWS

P. J. Kingston, headmaster of Stanground V.C. School, Peterborough, has retired after 23 years with Hunts Education Committee. His school were the 1960 Schools Section winners of the British National Tape Recording Contest.

Glyn Harris has been appointed headmaster of Cooper's Lane Primary School in London.

room would you be wanting . . .?



These were the best!

GEOFFREY HODSON comments on the school tapes in the 1961 B.A.T.R.C.

Tape British Amateur Recording Contest Schools' Section this year showed a leap ahead in quality, compared with previous years. Apart from the winners, there was real evidence that tape work in the schools is becoming more sure of itself. There was a spirit of adventure about the entries that the Editor passed over to me as a sample check which I found most stimulating. Faults there were, of course, but they were all forgivable because some real attempts had been made by the children to explore sound.

Strangely, once more Junior entrants swamped the Secondary schools. Are the Secondary schools really so busy they can't enter? What a pity, because there is some very good work going on which deserves a wider hearing.

As you will have read, the winning entry was submitted as a first-time effort by both the teacher and class concerned. Life in 1801 sweeps through fifteen scenes with pace and life. One can sense the enjoyment the children have had in preparing their script and then recording it.

But the most remarkable thing about the production, for me, was their grasp of the medium. So often one hears presented as tape material written essays being read aloud, or plays which have not thrown off the stage. But Pennington Junior Mixed School, of Lymington, in Hampshire, entered the realms of sound with ease.

The scenes cunningly included historical facts and employed the whole class as actors. True, the class was an "A" stream, top class, but the results passed the 11-plus examiners at the Russell Hotel!

The two main technical blemishes were poor balance of announcer and piano at the beginning, and some very abrupt fades. In a letter, the teacher (R. B. Cruse) tells me that the dubbing

was not quite true to pitch either; this I did not detect.

There was some lively work from the runners-up, Thurmaston Junior School, Leicestershire. Their magazine programme had variety and it was well presented. I particularly liked the extract from their library discussion, "Children Talking." The topics included pocket money, "what irritates you most about adults," and helping in the home. H. J. Fox used the montage technique, and he could really have had a child doing his own narration spot.

Quotation of the month A LEADER IS BEST

Witter Bynner, The Way of Life According to Lao tzu

The highly-commended entry, Moses—the baby saved from the River, was the sound text to accompany a film-strip made by the children. Here again the virtues were direct story-telling, economy of effects, and spontaneity. Again an "A" stream class, this time seven-year-olds. H. J. Walding, their teacher, joins with me in amazement at the nonchalance of the children's microphone technique. They achieved radio acting effects that some of my adult students have never done, even after sweat and blood.

Next year Mr. Walding has 4B, and he is wondering if their results will have less clarity and more inhibitions. "When they are encouraged, it seems to come naturally to seven-year-olds to talk freely and have feelings of security in the class room."

Stanground V.C. Primary, of Peterborough (last year's winners), used an imaginative approach to the theme 400 Years Ago. The tape was not quite so flowing and spontaneous as their previous entry, but once again I

was delighted to hear a lot of children working and enjoying themselves.

Two Yorkshire entries chose their themes from nature. Cottingham Primary Boy's School, from the East Riding, tried an interesting experiment Tom Lives at Beck Farm. As the entry only lasted 3 mins. 15 secs., they gave the judges two versions! After a short descriptive narration, spoken by one boy, the rest of the class then imitated the dawn chorus of birds and animals, leading up to Tom being woken by his mother. The accuracy of some of the imitations was good.

Market Street Junior School, of Hoyland, Barnsley, after only one month's experience with the tape recorder, sent a piece of work which was good from the education side, but dull as a piece of listening, because there was no variety in presentation. A Visit to Elsecar, King's Wood was presented by a narrator introducing a topic, followed by group comments. Thus four birds were mentioned and four or five children read their sentence about them. Other topics included tree shapes, on the ground, in the air, the magic atmosphere, trees, sounds, the sky. One particularly good moment was when three children said what it felt like to jump over a

Last year's runners-up, Lee Manor Primary School, of London, went to town with what I can only describe as a Braden show manqué. It was most amusing in places, although the gag book was a little musty. The Headmaster Regrets it was called. No further comment.

Now we must look ahead to next year. Of course, some Junior teachers are doubtful about the value of competition tapes anyway. The batch I heard this year satisfied me that they can have value, provided that the needs of the children are constantly kept in the forefront of the teacher's thinking.

One final technical point. The biggest difficulty is maintaining constant levels when recording in short bursts, possibly in different rooms. What can we do about this?

Oh yes, and one other point—look at this month's quotation.



Members of "The Mutleyphonic Workshop gained first prizes in the 1960 and 1961 British Amateur Tape Recording Contest.

In this article they describe the design of the portable recorder with which they produced their winning tapes.

THE advantages of a portable taperecorder, independent of a mains supply, are obvious. Unfortunately, many people will have been deterred from acquiring one because of the price, which is generally comparable with the mains recorder they already own. For such people, here is the design of a portable recorder which we have been using for the past year.

It utilises the Gramdeck tape table and pre-amplifier, worked by a clockwork gramophone, the case of which contains all the equipment, apart from the microphone. Recordings can be made in any position—even upside-down—simply by plugging the microphone into an external socket, and releasing the brake.

The proud owner of a miniature battery recorder is likely to scoff at such crude arrangements, but it is worthwhile to consider the relative merits. Our greatest disadvantage is the need to rewind the motor every three to four minutes, which limits the length of individual recording sequences. However, there are no batteries to be continually replaced, and the deck can take five-inch spools, even with the lid closed. At the normal recording speed of $7\frac{1}{2}$ ips (turntable speed of 78 rpm) using standard tape, this means 15 minutes recording time without a spool change. At this speed, the frequency response will be (according to the manufacturer's brochure) up to 10,000 cps \pm 3 dB. As regards "wow and flutter," the heavy ten-inch turntable keeps this to a very low level. Not having the necessary equipment, I am unable to quote figures, but we have made recordings of church bells that would satisfy the most critical

Another disadvantage is the weight. Although it is far lighter than many so-called "portable" mains recorders, it is still too heavy to carry for more than a few hours, and if your interests lie in recording "A Day at the Seaside" or "A Week's Holiday in Southend" you will just have to buy an expensive miniature portable.

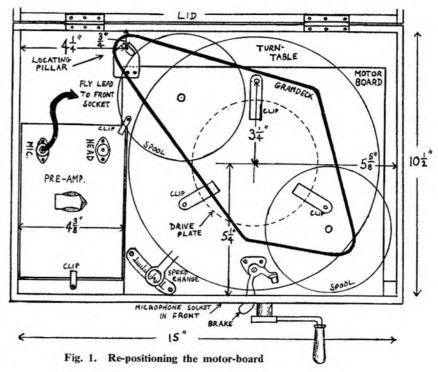
The advantages that I would rate most highly are the low cost (around £12, excluding the clockwork gramophone, which can generally be found in Grandma's attic) and the complete absence of recorded hum on the tape.

The conversion of the gramophone is fairly straightforward, involving mainly woodwork. All the innards are removed; the arm and horn being discarded. For ease of operation, the lid is re-hinged on one of the long sides. The re-positioning of the motor board

(see Fig. 1) needs to be fairly accurate if the turntable is to miss the box of the pre-amplifier, and the lid to miss the spools.

All the dimensions shown are the minimum possible (at least, for five-inch spools) with a tolerance of about ½-inch. The depth of the box allows generous vertical clearances, but as will be seen later, it is as well to mount the motor as low as possible. A new hole will have to be made for the winding handle, with a brace and bit, and the brake must be re-positioned, so that it can project outside the case through a slit cut with a fretsaw.

At this stage a hole should be cut in the front of the case to take a socket for the microphone plug. A



CONSTRUCT YOUR OWN CLOCKWORK RECORDER

co-axial fly lead is taken from this socket to plug into the microphone socket on the pre-amplifier. This is held in place by means of small metal clips. For the locating pillar, which prevents the tape deck from rotating

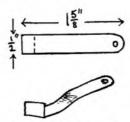


Fig. 2. Tape deck clips

with the turntable, we used an $\frac{1}{8}$ -inch diameter knitting needle, fixed into a hole in the bottom of the case, and held by a metal bracket from the motor board.

This completes the alterations to the case, but remember, it is worthwhile to check the clearances of the turntable and spools at each stage. It is also worth covering the case with rexine or plastic sheeting to improve the appearance

The tape-recorder can be used in this state, provided it is not held on its side, when the tape deck will fall off the turntable, and yards of tape will festoon the interior. In order to prevent this (advisable) three clips are cut according to dimensions in Fig. 2, preferably from springy brass. These are fixed to the turntable by bolts, so that when the Gramdeck is placed on it, they can be swivelled round to grip the circular drive plate. (Shown dotted in Fig. 1).

However, the spools can still fall off, and it took us some time to evolve an efficient method of holding them, especially as the take-up spool is rotated via a felt washer, its weight providing the necessary friction. Fig. 3a shows the solution. The Gramdeck spindles are drilled out with a hole $\frac{3}{16}$ -inch diameter, and we found that a bolt could be fixed in these, carrying two washers and a spring to bear on the spool. If you enjoy tapping threads

in holes, go ahead; this is the surest way of fixing the bolts.

For others, like us, whose metal working facilities are small, there are two alternatives. The first is to find a small nut and bolt, and force the former into the hole. The second is more aesthetically attractive. The bolt is made a force fit, although removable.

Starting with a bolt approximately 4-inch diameter, we turned the thread off by clamping a hand drill in a vice, putting the bolt in the chuck, turning the handle with the left hand, and wielding a flat needle file in the right. This is tedious, but it saves buying a lathe. Finally, the bolt is tapered to

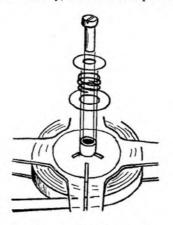
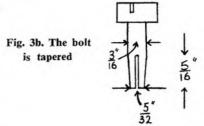


Fig. 3a. Spoolholding washers

the dimensions shown in Fig. 3b, the end sawn off, and cut along its length to provide the necessary resilience. The spring is wound from wire, and should be carefully adjusted to press no hard-

er on the spool than necessary. Failure to do this will shorten the running time, and in extreme cases, lead to "wow."



Once the tape recorder has been set up, recording is simple. If the preamplifier is kept switched to "record" (as the battery lasts 600 hours, this is not very wasteful) there is no need to open the lid except to change the spools.

But in order to be sure of good recordings every time, it is worthwhile taking some extra precautions. As the Gramdeck erase consists of putting the tape over a permanent magnet, it is susceptible to jolts, and it is advisable to erase the tape beforehand, preferably with a bulk eraser.

Another annoying tendency is for the tape to get caught below the record head. In this position, it still winds on quite normally, but no recording is made. This generally occurs if the tape from the supply spool is slack when the motor is started. This can easily be remedied: always keep the pressure springs in place when moving the tape recorder.

Finally, don't wake Grandma when you rummage around her attic.

MODIFICATIONS

TWO modifications in the electrical side of this recorder have been made since the article was written. These now make it into a self-contained unit, and are as follows:—

A 10 K ohm potentiometer volume control has been fitted in the "fly-lead" from the external input socket to the pre-amplifier. They have also installed a one watt transistor playback amplifier in the Gramdeck pre-amplifier case, and running off the same battery. This is heard through an 8 x 3 inch elliptical loudspeaker, mounted at the back of the cabinet, partly beneath the turntable. This enables the monitoring of recordings on headphones as they are made and checking afterwards.

SHOULD one start an article on tape editing by an attempt to justify what must seem to the amateur to be an awful waste of tape? Certainly, as a professional, I don't have to pay a penny a foot cash down for every scrap that goes into the waste bin. But the fact remains that although intensively edited programmes are my bread and butter, very little tape is lost in their production—and I wouldn't be at all popular if it were.

But even so, I do waste a little more than the amateur needs to; for after all, there gets to be a stage where the professional's time is more valuable than the tiny scrap of tape that he is reclaiming. For me the criterion is a simple one: if it's the sort of edit where I mark both ends of a fluff or hesitation before cutting, then the length is not worth reclaiming; whereas if spooling or replay is needed to get from the "out" to the "in" I play the cut off on to a special reject spool.

Spools of tape made up from the longer cuts are virtually as good as brand new tape, provided the joints are well made—though the amateur may like to copy what the BBC does when reclaiming tape, and go through such spools to replace all "temporary" joints by "permanent" ones. I wouldn't say that for the amateur

EDITING: I

A LEC NISBETT takes the view that editing is as important to the amateur as it is to the professional—and that little tape need be lost even in extensive editing. In this, the first of a new series, he concerns himself first of all with the problem of reclaiming edited tape, and then describes the best means of reducing the need for extensive editing.

this is strictly necessary, but it does give the reclaimed tape the additional aesthetic quality of looking new.

The value of reclaimed tape made up from short lengths naturally depends rather more on the quality of your editing. (I once had a recorder which automatically detected bad joints by tearing them apart—though this was not a facility intended by the machine's makers!) But it's not at all difficult to make adequate joints, and the truth is that you can go on using the tape pretty well until it's so full of edits that it's an odds on chance

that your next cut will go into a previous one. Or, if you feel that it is a bit of a risk using a much cut tape for your most important recordings, it is still of value for recording rehearsals or short programme inserts, for sound effects or for making copies of material that is to be sent through the post.

TAPE CHARACTERISTICS

One thing to remember here is that all material for a particular programme should if possible be recorded on the same sort of tape. To have to deal with tape of different physical characteristics is inconvenient (more particularly for reclaiming the tape afterwards) but editing together tape of different electrical characteristics is certainly to be avoided—and if the tape is used again without separating out the different parts will result in jumps in level, and possibly to a lesser extent, changes in quality. Where this has inadvertently happened it will be necessary to copy part of the material and adjust its level. But this is a pitfall which it is easy enough to avoid. And as far as the editing itself is concerned, I have found that in the course of say, half a day's concentrated editing, making perhaps a hundred or more joints, it need not be necessary to throw away more than a few feet of tape.

I know there are a lot of people that these reassurances won't reassure. But I think it's worth pressing the point that other writers in this magazine have made: that the most important single advance that the amateur recordist makes is when he takes a razor

At work. First mark the tape with Chinagraph pencil over the replay head (lift the pressure pad off for a moment). Place the tape in the editing block and draw the razor blade along the cutting groove. Play off unwanted material on to the reject spool, mark and cut again. Join up (as here) and that's it. When editing out tiny fluffs keep the short scraps of tape (piled one on another, so that you will know which was the last) until you are quite sure they will never be needed again.

EDITING: I

This series of articles is complementary to the description of the equipment and basic techniques which will appear in the 1961-62 "Tape Recording Yearbook."

TO EDIT OR NOT?

blade and for the first time cuts a tape with the intention of improving its recorded content.

As I write. I have just returned from a short collecting trip to the midlands town of Kenilworth, with something like ninety minutes of interviews and actuality—and all for a programme which will last 13 minutes and 45 seconds, including studio narration, when complete. (This is for a programme called "Postmark, UK" which has been going out every Sunday for over ten years on CBC, in Canada).

PROGRAMME BUILDING

By selection and much careful editing I hope to distil from my recordings a strong flavour of the town's past, present and, if possible, future. In the course of a great deal of talk, both on and off the tape, I have built up in my mind the story that the programme will tell; and from my palette of voices this story will emerge with as much economy in the linking as possible. And, incidentally, I did tell all my interviewees how I intended to construct the programme; explaining (i) that I would be cutting out my own voice from the interview, and (ii) that I would then select from the clearest and most natural part of what they had recorded. Not a single word of what I recorded was read from a script, or prepared in any other way.

Obviously, this method, in which editing plays a major creative role, isn't the only way of building programmes—and it is not the only way of using a tape recorder, either. Some amateurs go in for tape recording because they enjoy playing about with bits of wire and electronic components, and it's more fun to do this if the end product actually does something; other people buy tape recorders simply as a means of storing sounds. I certainly wouldn't decry either of these activities—but neither of them, it seems to me. adds up to making an "amateur tape recordist."

RECORD WITH THE EDITING SESSION IN MIND

Nearly all recordings will benefit from, at the very least, just a little tidying up; and at all times when recording this should be borne in mind. But don't expect the razor blade to accomplish the impossible: it will make things a lot easier if right from the start of the first recording, you are constantly



All ready to go. A useful sort of layout, this, with the editing machine on a table that is rather below standard height, and all the tools ready to hand on one side. For me, the simplest sort of splicer is the best; and this one is fixed permanently to the deck. Note also that the front part of the protective head cover is removed —editing is easier without it. On the table; a spool for reject tape (no need to throw any but the shortest lengths away), a Chinagraph pencil, a spool of jointing tape (some is cut up ready for use), and the script. In the drawer; leaders, spacer, and trailer tape. Missing: one razor blade

checking in your mind what might be needed at the editing session.

There are lots of things to be watching for: just what these are, depends on the type of programme. For example, in a talk, will it be possible to edit that fluff, or would a retake be advisable? (And, of course, always retake from earlier than is necessary and carry on well beyond the fluff, in order to give a choice of points to cut at.)

ESTABLISH IDENTITIES

In a discussion between several people, ask yourself whether the various voices have identified each other and the things they are going to talk about sufficiently clearly. If not, record a round of names and subject pointers in each voice so that these can be cut in where necessary. Watch for continuity of mood: if the point you are likely to join up to ends with a laugh, try to start the new take with something to laugh about (which can be cut out). Discreetly discourage phrases such as "as I've just said," and retake if they are not cleanly editable. And so on.

If in doubt about "pauses" that you think you may want, get everybody to sit still and record ten seconds of atmosphere (though this is a request which is probably more impressive than it is necessary—as atmosphere for pauses can generally be picked up quite easily from hesitations between words at other points on the tape). If you are going to record atmosphere for this purpose it is best to do it while your speakers are still there: after they have gone the sound of this may be slightly different.

of this may be slightly different.

If much editing is going to be required, don't be too clever in your control of levels: this can make for difficulties with the background atmosphere. And if the background is heavy, record a spare track of perhaps twenty seconds: this may be needed later for

fades or for "looping" under continuity. At a music recording session it is once again useful to record a few seconds of atmosphere at the end of each item in order to have something to join up to the start of the next piece. This should be recorded at the time (and if necessary record an extra ten seconds or so of "silence" at the end for cutting in at points where there proves to be insufficient). There should be enough for a fade-out at the very end (or a fade-out should be recorded at the end of the session, ready to cut on to the end of the last item at the point where reverberation has died away).

Music retakes should be recorded as soon as possible after the original, so that the performers can remember the exact intonation at the link point, and also so that the physical conditions of the studio should be as close to the original as possible (an orchestra quite literally warms up; its tone changes appreciably in the earlier part of each session in a studio).

LEARN BY EXPERIENCE

These are lessons which are learned very quickly by experience: there is nothing more frustrating than to have a programme made untidy by failure to record something which would have taken ten seconds if it had been attended to at the right time. A little forethought can make all the difference between amateurish lack of finish and a smoothly professional programme.

In this article I have considered two extremes of editing. In either case the reader will notice that editing serves the programme: I am not much in favour of such jolly exercises as distorting the meaning of a speaker by cutting out a word here or there, or by cutting together phrases out of context—except, perhaps, to prove to oneself how dangerously easy this can be.

The importance of reflectors

BY PETER MILTON

In the two preceding articles we dealt with the reasons why a loud-speaker or combinations of loud-speakers have a sound distribution pattern which varies according to the frequency of the sound being radiated. The shape of the ideal polar diagram depends upon the purpose for which the loudspeaker is intended, but apart from public address work, the main application where the polar response is important is in stereophonic sound reproduction.

It has been shown that it only requires a difference of intensity of between one and two decibels to produce a perceptible movement of the image. Figure 1 shows the polar diagram of the eight-inch loudspeaker cited in the last issue, redrawn in the conventional manner. It can be seen that even allowing for a 3dB change in pressure, the useful angle over which the response remains fairly uniform is only about 40 degrees.

This is not so important as it would appear at first sight, since under normal domestic conditions the loudspeakers are so angled and spaced that optimum results are obtained over the relatively small area required. In fact the author has demonstrated stereophonic sound to very large audiences using perfectly standard forward-facing loudspeakers.

A uniform response in the horizontal plane can be achieved by mounting the loudspeaker on its back, using the ceiling and walls to diffuse the sound.

The result is pleasantly spacious and airy, but when used in a stereophonic system, upward-facing loudspeakers usually tend to make the "sound stage" appear to curve behind them. This may be due to the delayed signals arriving from the images of the

omni-directional units and also by the effect of distance caused by a reduction in the strength of the middle register.



Burne-Jones "Top C" tweeter

With a forward-facing system the stage extends in a straight line between the loudspeakers. This is very noticeable in an anechoic chamber. There is of course no vertical information and if the position of the units themselves is below that of the ear, the "best seat in the house"

becomes a seat in the gallery. Beautiful stereo, played by the pint-sized musicians.


It is a widely held view that the pattern of sound distribution should lie somewhere between the extremes of omni-directional and the normal narrowing-with-frequency beam. This gives considerable scope for experiment and the following outline of some of the methods used may be of assistance to "Do-it-yourself" enthusiasts who wish to improve their loudspeaker systems.


The first step is to prevent reflections from the rear walls of the room by either absorbing the sound or directing it away from them. If the room is fairly heavily furnished, reflections from the opposite wall should present no problem, but if this wall could be fitted with a curtain of acoustic tiling, an advantage would be gained.

Reflecting the sound in a controlled manner is a useful way of broadening the sound pattern. The "blunderbuss" method of placing a cone over the speaker directs the "energy" away from the ceiling although a lot of it is wasted on the walls at the rear.

Perhaps the ideal configuration would be a unit mounted at an angle of about 15 degrees with a suitably shaped reflector mounted just above it







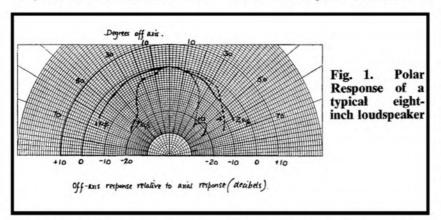
The main objection to this arrangement would be the amount of the space it would require, but a preliminary set of experiments (carried out with the aid of bent aluminium and sticky tape) indicated that the method has posibilities. Any reflector should be acoustically dead.

One way of ensuring this is to form it out of aluminium or lacquered card and to fill it with plaster of paris. The dimensions are obin which the reflector also has the effect of horn loading the cone to some extent.

A less common way of modifying the polar response is the use of an acoustic lens. The principle involved is very simple. When a parallel series of waves strikes a flat obstacle, at right-angles to it, the instantaneous pressure at the surface is uniform, since parallel, i.e. non-divergent waves have a plane wavefront. It

the edge causes the waves to diverge. There are a few drawbacks to this idea unfortunately. Reflections between the cone, the rear surface of the baffle and the back of the box are set up, emphasising some notes and suppressing others, giving rise to unnatural reproduction. This may be partially overcome by suitable lagging. In addition to this, extra loading will be applied to the cone, having the effect of raising the bass resonance of the complete system. This will be tackled more fully in later articles.

The last way of obtaining divergent sound is to place an obstacle directly in front of the loudspeaker, such as a wooden sphere. This is not the same thing as using a "phasing plug" (cf. Messrs. Lowther). In the author's own opinion the forward-facing diffuser, unless carefully evolved under laboratory conditions, is more ornamental than useful, and could do more harm than good by setting up standing waves, causing peaks and troughs in the frequency response. This accusation could be levelled at any structure near and around the cone but it is even more true of an object placed at the centre of the loudspeaker.



tained by deciding upon the frequency at which it is to become operative. At low frequencies the loudspeaker is omni-directional and the sound travels round the reflector. Reference to Figure 1 will show that the beam width starts to narrow between 2,000 and 4,000 cycles. This will occur at proportionally lower frequencies in larger loudspeakers.

The reflector should be comparable in size to the wavelength of the sound to be radiated, so in order to be effective at 2,000 cycles it should be between six and eight inches wide. In order to spread the treble evenly, the radius of the curvature of the reflector should decrease as it intercepts the higher frequencies. A neat example of an omni-directional tweeter is the Burne-Jones "Top C,"

follows that waves emanating from a point source have a spherical wave-front. A parallel beam can be made to diverge by delaying the outer parts progressively, so that the wave-front—the points of equal amplitude—lie on the surface of a sphere.

This can be achieved by placing a series of slats across the beam forcing the outer section to travel a greater distance than those at the centre. The most convenient application for this is in the mouth of a horn, although it has been used with considerable success, when reduced to its barest essentials, in the form of a few highly-polished slats mounted vertically edgewise on, in front of the loudspeaker.

If sound waves are caused to pass through a narrow slit, diffraction at B.B.C. "Sound" Programme
A magazine for radio and recording

enthusiasts


2.40 p.m. October 29


INTERNATIONAL CONTEST


The Editor reports on the Berlin judging and plays extracts from the winning tapes.

"Sound" is broadcast on alternate Sundays on Network Three

The next programme is on November 12







The World's LOWEST COST PRE-RECORDED TAPES 3\(^2\) i.p.s. FROM 12/6 MONO & 15/6 2 TRACK STEREO



Dixieland One-Step; Livery Stable Blues; Clarinet Marmalade; Mournin' Blues; Tiger Rag; Skeleton Jangle; Bluin' The Blues; Sensation Rag. Playing time 20 minutes. R200(S) Stereo 3½ i.p.s. 15/6, 7½ i.p.s. 25/6. R200(M) Mono 3¾ i.p.s. 12/6, 7½ i.p.s. 21/-.



The fabulous slow tempo Gal sings: JaDa; Won't You Do, Do, Do, Do; Pretty Baby; Blow Gabriel Blow; Everybody's Doin' It; Scrub Me Mama; Stout Hearted Men. Playing time 20 minutes. R100(S) Stereo 3 ½ i.p.s. 15/6, 7½ i.p.s. 25/6. R100(M) Mono 3½ i.p.s. 12/6, 7½ i.p.s. 21/-.



Lenny Herman and His Band sing and play: Grandfather's Clock; The Band Played On; Sweet Rosy O'Grady; After the Ball; I'll Take You Home Again Kathleen; Song of India and many others. Playing time 30 minutes. R201(M) Mono 3½ i.p.s. 17/6, 7½ i.p.s. 25/-.



Enrico Torres, the most fascinating voice of the age sings in English and Spanish. Huayno Cucarumba: La Burja: etc. Playing time 20 minutes. R102(\$\fo\$) Stereo 3\fo\$2 i.p.s. 15/6, 7\fo\$\fo\$2 i.p.s. 25/6. R102(\$\mathbf{M}\$) Mono 3\fo\$\fo\$2 i.p.s. 12/6, 7\fo\$\fo\$2 i.p.s. 21/-.



How We Hear; Sound Vibrations; Frequency Range of Human Ear; Pitch And The Mel Scale; Intensity; Standing Waves; The Decibel; Doppler Effect; Echo And Reverberation; Delay Distortion; Fundamentals And Overtones; Quality; Filtered Music and Speech. Playing time 45 minutes. BTI01(M) Mono 3½ i.p.s. 21/-, 7½ i.p.s. 35/-.



15 favourites played on the Caliope. Moulin Rouge; Around The World; Que Sera, Sera; When I Dance With You; Papaverie E Papere; Ronde d'Amour; Wonderful Copenhagen; Rio Rita; Lily And The Puppets; Domino; Sanctuary Of The Heart; Vaya Con Dios; etc. Playing time 30 minutes. TA01(M) Mono 3½ i.p.s. 17/6, 7½ i.p.s. 35/-.



Played by the 'All Star' Concert Brass Band, conducted by Harry Mortimer, O.B.E. Hungarian March; Intro Act III Lohengrin; Sousa On Parade; Hindu Song; Slavonic Dance; Egmont Overture; To A Wild Rose; Trumpet Tune and Air—Purcell; Hallelujah Chorus; and many others. Playing time 40 minutes. BB01(M) Mono 3\(\frac{3}{4}\) i.p.s. 21/-, 7\(\frac{1}{2}\) i.p.s. 35/-.



Prelude To Carmen; Blue Danube; McNamara's Band; Tavern In The Town; When Irish Eyes Are Smilin'; I Want A Girl; Daisy Bell; The Bowrey; Entry Of The Gladiators; March Militaire; etc. Playing time 20 minutes. S102(M) Mono 3\(\frac{3}{2}\)i.p.s. 12\(\frac{6}{2}\), 7\(\frac{1}{2}\)i.p.s. 21\(\frac{1}{2}\). S102(S) Stereo 3\(\frac{3}{2}\)i.p.s. 15\(\frac{1}{2}\)6, 7\(\frac{1}{2}\)i.p.s. 25\(\frac{1}{2}\)6.

FREE 3" REEL OF TAPE WITH EVERY 3 TAPES BOUGHT NOW!

TAPE OF THE MONTH CLUB has been created to bring to you the World's greatest value in pre-recorded tapes. Month by month you will be able to build, at fantastically low cost, a complete library of your favourite music—classical, popular, jazz and novelties.

TAPE OF THE MONTH tapes are made on the finest equipment in the World and duplicated in U.K. on Ampex duplicators. Each tape is packed in a plastic covered box with an attractive picture lid. All tapes are available at 3\frac{3}{2} and 7\frac{1}{2} i.p.s., many being available in Mono and Stereo.

Orders for 3 tapes or more entitles you to a FREE 3in. reel of tape.

TAPE OF THE MONTH GLUB

GUARANTEE

TAPE OF THE MONTH CLUB will replace, without charge, or refund money, on any recording issued by it that suffers from any physical or manufacturing defect, provided the faulty tape is returned within seven days.

22 COASTAL CHAMBERS, BUCKINGHAM PALACE ROAD, LONDON. S.W.I

ORDER FORM

To TAPE OF THE MONTH CLUB

22 Coastal Chambers, Buckingham Palace Road, London, S.W.1.

Please enrol me as a Member of the Tape of the Month Club. I enclose 5s, covering 12 months' subscription. I agree to take a minimum of FOUR further tapes during the next 12 months, selected from the lists you will send to me.

I enclose Cheque/Postal Order/Money Order for......in settlement for the tapes selected and 5s. annual subscription.

Mark M for Mono or S for Stereo in the square beside the titles of your choice. CROSS OUT the box indicating the speed you do NOT require. Send remittance for all tapes chosen and include 1/6 to cover postage and packing. Write your name and address in BLOCK CAPITALS.

Write your name and address in BLO	CK CAPITALS.
EVER LOVIN' MISS LEE	DIXIELAND
THE SOUND OF THE STEAM ORGAN	TOP BRASS
SOUND ADVENTURE	MERRY-GO-ROUND
DANCING TIME FOR SQUARES	EXOTIC LOVE MUSIC OF PERU
SPEED $3\frac{3}{4}$	$7_{\frac{1}{2}}$ Delete the speed NOT required
Name	



It is often a deligit to relate the simpler modes of early days, to the days when magnetic recording and radio were probably just one of the dreams of a futurist. All the same, the clockwork and spring and ratchet mechanism was a highly exacting craft, and it is comforting to think that it could have proved as much a headache to the repairer as our audio

equipment does today!

Many of us have never heard or seen a street piano—now inappropriately called "barrel organ," and there is not the gradation of tone which gave the pianoforte its name, but the title is probably befitting since there is more semblance of the piano than a mechanical

organ.

The task of seeking out these musical entertainers of over one hundred years ago may be made easier for the portable recorder owner, but it depends on the kind of results required. There are indeed a number of working street pianos still to be found, certainly in the London area, and also in a number of outlying counties such as, Hertfordshire, Kent and Suffolk. The late Canon Wintle was a collector and an exponent of the craft and, in fact, he himself made several street pianos of a very high quality; today one of these famous instruments may cost around £100.

Once having found your piece of historical treasure, be it a street piano, hurdy-gurdy, or music box, it would pay dividends to record it inside a building

NAOMI ARCHER uses models to represent problems of microphone placing for the twelfth article of her series offering advice on microphone technique.

because, although they were originally played out of doors for collections, much of the character of the instrument is lost in free air. The hurdy-gurdy would be easier to manage inside a building as it used to be carried, rather than pushed on a cart, and the mechanism was more

akin to the music box.

The model shown in the picture represents the important details of a street presents the important details of a street piano. The handle on the left is turned to operate a pin-studded wooden barrel and as it revolves it lifts certain hammers which strike the strings. The microphone should not be placed too close to the handle end of the instrument as it will be spoiled. This is one of the main problems of recording mechanical and clockwork musical instruments of any kind. Therefore, position the microphone to the right facing the front. Sometimes it helps to have the lid lifted but do not go so far as to remove covers and casings because they serve as the sound box, and the music is mellower when they are left in place. Also, it would be difficult not to pick up *all* the mechanical noise as well as the tune change-over action.

There are usually ten tunes on one barrel and there is a resounding crash as the barrel slips along so that the hammers are in line for different pins. We consider that these sounds contribute to the character of the street piano but as the microphone is directionally sensitive and not selective, it would be a pity to emphasise the mechanical noise which is not generally heard above the hub-bub in the street. Your choice of type of microphone will again depend on the building, but if you are forced to make the recording out of doors then a wise choice would be in the cardioid type.

If you are fortunate enough to contact a genuine owner who still uses his music in the street, complete with the pet to attract attention, then as likely as not there will be a store of tales that he can tell about his life, his acquisition of the instrument, who made it and how old it is: all this is an interesting prelude to a cheerful jangly sound mixed with deeper tones to mark a milestone of an era. It is no wonder that some of the older folk have a nostalgic interest when they hear the recordings which prove to be immensely popular and more worthwhile as time goes by.

There are other kinds of ancient musical novelties which have peculiar prob-lems for recording, and outstanding among these is the old-time fair organ— but that is another tale.

Equipment Under Test

THE name of Truvox has been connected with sound reproduction for the past 38 years and they were one of the first British manufacturers to produce tape recorders. Today they can claim ten years experience in the manufacture of high quality tape recording equipment and consequently each new recorder incorporates the latest technical advance in a fast growing industry.

The Truvox R7, has classical styling in three tone blue/grey with contrasting knobs and silver trim. The dimensions are 16 by 16½ by 10¼ inches high, including the lid, and it weighs 45 lb complete with all accessories. With the recorder there is a full seven-inch reel of tape, an empty seven-inch reel, a good quality crystal microphone and a spare lead fitted with a jack plug. The microphone and spare lead are housed in a small storage pocket in the rear of the cabinet together with a three core mains lead.

Fitted with a two-speed tape deck, $(3\frac{1}{4})$ and $7\frac{1}{2}$ ips), which uses three motors, it will record and replay in both directions, thus there is no need to change the spools over when reaching the end of a tape. Track change is achieved by just turning a switch. This feature is made possible by the use of twin tape head assemblies. The

THE

TRUVOX R7

E. A. RULE

reversal in tape direction is almost instantaneous, less than two seconds being taken up by the change over.

The deck is fitted with an auto stop. digital counter, direction indicators and a pause control. Eight other controls are provided: track selector. to select the track required and also change the direction of the tape; Tape control, selecting fast wind, record or replay; Stop, to return the tape control to a neutral position at the same time stopping the tape; Record, a push button which has to be pressed before the Tape Control can be turned to the record position, thus preventing accidental erasure; and Speed selector, to select either type speed, and which also has a neutral position.

Separate bass and treble controls are provided, with the bass control arranged in the circuit to provide automatic bass compensation depending on the setting of the volume control. The volume control is a slider type and enables smooth "fades" to be obtained. Both tone controls are out of circuit on record, when the bass control is used as a monitor volume control.

Three input sockets are mounted along the right hand edge of the deck and these can be used for microphone or other signal sources. Another input jack socket is mounted at the rear of the recorder and is matched for a radio tuner or crystal pick-up. A socket is also provided for an external speaker, the internal speakers are automatically muted when this is in use.

In addition to the recording and reproduction of tapes, the amplifier can be used on its own as a high fidelity radio or gramophone system.

No painless switch for trained monophonists

STEREOPHONIC sound has been with us now for quite a time—long enough one would think to give most people who are interested in sound recording and reproduction time to weigh it up fairly and decide whether they, personally, want it or not.

The fact is, however, that hundreds of people are being totally unfair to stereo, forming a prejudice against it on a brief acquaintance and refusing to give it a fair trial. And the most astonishing thing about this, at first sight, is the fact that many of the worst offenders seem to be people with highly-developed musical senses, people who have been going to concerts all their lives and who are familiar with all the subtle differences that can make or mar a performance.

It is the people with fewer preconceived ideas who take to stereo like ducks to water. They usually prefer it right from the start, given a reasonable

Stereo Notes

By D. W. GARDNER

demonstration. They feel quite sure it is a better sound—often before anyone has told them that they are listening to stereo equipment.

Some salesmen even find that they can sell stereo equipment to the new-comer to sound reproduction much more easily if they keep quiet about the fact that it is stereo until the customer has practically made up his mind to buy it. Quite a number of people, apparently, are puzzled and put off by the idea of it, and possibly prevented thereby from listening to it in a normal, relaxed way.

This is one important clue to the resistance that can be put up to stereo. Instead of accepting the sound simply as a musical performance, there is a tendency on the part of a person hearing stereo for the first time to assume that there is an obligation to play at instrument spotting. After making this mistake they may well go off in a huff complain-

ing that all they want to do is listen to music and not bother about where the instruments are.

We are becoming aware, however, that there are more important and more excusable factors about anti-stereophony, factors which quite logically affect the experienced musical listener more than the comparative newcomer.

The basis of it is this. The experienced and highly-developed music-lover often has a remarkable capacity for remembering what instruments and combinations of instruments should sound like, and they use this ability to supplement deficient reproduction as far as possible. This process of interpretation and improvement by imagination can become a very fine art in relation to the individual's own equipment, or the type of equipment (usually mono) to which he has become adjusted.

It follows that any change at all is likely to upset the somewhat delicate process—and it can be quite a long time before a similar degree of adjustment has been restored.

(Continued on page 32)

It has a rated power output of ten watts and on test the measured distortion at this output was only 0.5 per cent, a very low figure indeed. In fact even when recording a signal at maximum modulation level as indicated on the magic eye and then replaying at ten watts output the distortion was still only 2 per cent. This is so far the lowest of any recorder with a complete amplifier system that I have yet measured.

Two Rola-Celestion Hi-flux loudspeakers, an 8 x 6 inch elliptical and 4 inch round with cross-over are fitted in an acoustically designed cabinet, and when replaying some recordings made from a VHF tuner gave a very good account of themselves.

The main amplifier consists of pushpull EL84s in ultra linear driven by an ECC83. Negative feedback is used. The rest of the tape amplifier consists of two EF86 pentodes used as pre-amplifiers on record and replay and an ECL82 triode-pentode used on a modified Hartley circuit, and has a clean wave form. Auto stop is provided by insulated tape guides, and when the metal strip attached to the tape passes over these, a DC bias voltage which is fed to an EN91 is removed, thus increasing the current through the valve and closing a relay in its anode circuit which in turn stops the tape and returns the Tape Control to neutral.

There are many interesting points about the R7, but due to the need to conserve space only the

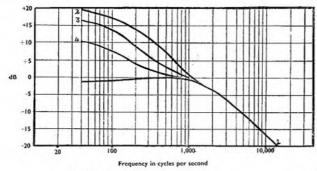
main features have been mentioned.

The recorder was put through all the usual tests and checked to see if it met with the manufacturer's specification. Without exception the Truvox R7 met all claims made. Examination of the internal construction



of low noise valves and components as well as careful wiring. All transformers are vacuum impregnated and of generous size.

The recorder was left on for several hours and although the ambient temperature was high there was no excessive heating anywhere in the recorder. The R7 is without doubt a well-designed unit and can be recommended as a reliable tape recorder. For a unit in this class it is excellent value.



Effect of tone controls on the replay response of the Truvox R7 using EMI Test Tape at 7½ ips

1: Maximum treble cut

2: Bass at maximum, volume at minimum
3: Bass at maximum volume at + 3

3: Bass at maximum, volume at +3
4: Bass at maximum, volume at +6

With volume at maximum there was no bass boost

record. The pentode section provides a constant current feed to the record head. Modulation level is indicated by an EM84 ragic eye and an OA81 diode rectifier. The circuit used has a "fast rise slow decay" and therefore the peak level is shown without the fluttering normal with this type of indicator.

Bias and erase voltage is obtained from a triode connected EL84 used in showed a well engineered recorder built to last, with good quality parts throughout. A recorder of this type with ten watts output could prove very useful in schools, etc, or as part of a high fidelity system.

Recordings made from VHF and the microphone supplied were excellent, the measured signal-to-noise ratio when used as an amplifier was over 60 dB, due no doubt to the use

MANUFACTURER'S SPECIFICATION

Speeds: 7½ and 3½ ips.

Frequency response: 30-17,000 cps \pm 5dB, 40-15,000 cps \pm 3dB at $7\frac{1}{2}$ ips; 40-10,000 cps \pm 5dB, 50-9,000 \pm 3dB at $3\frac{1}{4}$ ips.

Wow and flutter: 0.1 per cent total at $7\frac{1}{2}$ ips; 0.2 per cent at $3\frac{3}{4}$ ips (RMS).

Signal-to-noise ratio: — 45dB.

Motors: Two separate B.T.H. for fast winding. Capstan motor; capacitor run, two speeds, reversible.

Speed variation: Less than one per cent at either speed.

Loudspeakers: 8 x 6 inch elliptical and four-inch round.

Inputs: Two high impedance, two low impedance. Sockets 1 and 2 — 4mV at 2.2M ohms (7½ ips); 2½mV at 2.2M ohms (3¾ ips); Socket 3 — 40mV (7½ ips), 25mV (3¾ ips) at approx. ½M ohm; and Socket 4 — 250mV (7½ ips), 150mV (3¾ ips) at approx. ½M ohm.

Output: Low impedance 15/16 ohms. Output power: 10 watts push-pull.

Valve line-up: Two EF86, ECL82, ECC83, Three EL84, EM84, EN91, EZ81. Power consumption: Not exceeding 170

Power consumption: Not exceeding 17 watts.

Dimensions: $16\frac{1}{2} \times 16 \times 10\frac{1}{4}$ inches.

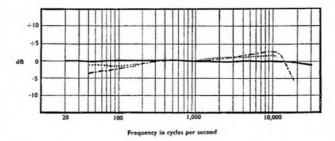
Weight: 45 lbs.

Price: 82 guineas (including tape and crystal microphone).

Makers: Truvox Limited, Neasden Lane, London, N.W.10.

ing EMI Test Tape at 7½ ips.

Amplifier only, radio input socket.



FREE H.P.

YOU PAY THE CASH PRICE ONLY—OVER 24 MONTHS!



WE HAVE THE BIGGEST SALES IN THE COUNTRY! WHY?
BECAUSE WE GUARANTEE YOU THE BEST TERMS

They include:

DEPOSITS FROM ONLY 10% \$\dim 2\$ YEARS TO PAY \$\dim \$\text{SPECIAL FREE}\$ OFFERS AND CUSTOMER DISCOUNTS \$\dim 12\$ MONTHS FREE SERVICING—NO CHARGES \$\dim \text{FREE}\$ DELIVERY ANYWHERE IN U.K. \$\dim \text{NO}\$ PURCHASE TAX \$\dim \text{CHEAP}\$ CHEAP SECOND-HAND MACHINES \$\dim \text{COM-MISSION PAID ON SALES YOU MAKE FOR US \$\dim \text{10}\%\$ INTEREST PAID ON YOUR DEPOSIT \$\dim \text{ and lots more besides.}

As THE MAIN AGENTS for ALL the best makes, our Mail Order Department specialises in orders by post with thousands of sales throughout the whole of England, Scotland, Wales & N. Ireland—order from us wherever you live—you get cheaper terms, faster delivery, better service from us.

Nearly 500 machines in stock—dozens of different mains, battery and stereo models—both new and second-hand on permanent demonstration in our show-rooms.

If you want proof of how you can save money by buying from us, write, phone or call in NOW for free brochures and full details of our terms:

HOWARD
TAPE RECORDERS

1	
	Please rush me full details of your Terms and Tape Recorder brochures:
	Name
ı	Address
	Name below any models or price range you are particularly interested in:

218 HIGH ST., BROMLEY, KENT · RAVensbourne 4477 & 4000

LETTERS TO THE EDITOR

STEREO-from a mono disc?

LWOULD be interested to know if any of your readers have heard stereo played from a mono record on a stereo deck with the balance control fully operating on one speaker in another room, the other speaker still being attached to the deck pressed up against a wall. I doubt it!

Yet this was the set-up I was proudly shown recently. My friend asked me what I thought of stereo. Naturally I was completely flabbergasted.

It took me some time to convince him that he was wasting his money buying mono records for his newly acquired stereo table. However, I broke the news to him as gently as possible and frantically re-positioned the furniture, set the balance etc., and almost had to force him into the sound area to hear what stereo really sounds like using a stereo record.

Previously he had really believed he had a stereo set-up. How many others may think like he did?

I must admit my own "conversion" was not sudden. Even though I have made many recordings of my own dance band on mono and have been studying

WELL, HOW ABOUT THAT!

I BUY and sell second-hand electrical goods—tape recorders, radios and such. The other day a young lad came into the shop with a small battery tape recorder which he wished to sell. I asked him if he had his parents' permission to dispose of it.

At that the lad switched on the machine and a woman's voice said: "This is my son's tape recorder and he wishes to sell it." The voice went on to state the price required.

Rather taken aback I recorded a reply saying how much the machine would be worth to me, and told the boy to take it home.

He soon returned and once again the "mystery voice" came from the machine, this time accepting my offer.

Thus the deal was settled. I am afraid this scientific age is getting too much for me.

J. A. SIRRELL,

Reading, Berkshire.

A.F. amplifier design, loudspeaker design, and instrument harmonics for some years, it was not until I casually flicked the switch to "S" on my newly acquired TK60 that I realised I had been using only one ear.

Norman Paul's "Footsteps in the Dark" article (September 20 issue) was an almost identical account of my own experiences.

Now I too am up half the night busily converting my mono tapes.

CORPORAL TOMS

Doncaster, Yorkshire.

WEI HARRY by rich



"Placing my foot in the right stirrup I eased myself into the saddle and . . ."

Brickbats and bouquets!

RECENTLY realised my ambition to have the hi-fi outfit that I have always dreamed of—nearly £300 worth. I got for my money:—

A battery portable tape recorder costing over £70 that failed on the first evening. Three machines, and four weeks later, I am still having trouble with it.

A stereo amplifier that cannot stand up to the maker's claims by a long shot.

A very well advertised stereo-arm that is still not delivered, although I was assured of immediate delivery.

Another arm, reputed to be the finest of its type in the world, that failed after only six hours' use, and for which the supplier now wants £5 10s. to repair in spite of the fact that the failure was not due to mis-use.

And you ask us to stop sniping at the manufacturers. You've got some hopes.

On the other side of the balance sheet, let me tell you something of the people that made the less expensive items in my pay out the less and WAI

new outfit—Jason and WAL.

I ordered a Jason JTV/2 locally and was quoted six weeks delivery. I then had a word with Jason's direct, and in no uncertain manner. In the face of their reply I could do nothing but apologise. They accepted the fact that it was poor service, apologised, guaranteed delivery in three days' time, and actually supplied within two! That is the first time I have known a British maker to say he could be at fault.

For sheer service, though, how about this from Wellington Acoustic Laboratories Ltd.

I had a WAL Stereo-Gain, and believing there to be a fault in one channel sent it to WAL, quoting facts, symptoms, etc. It arrived at their factory on a Monday, was checked, tested, fault found, repaired, tested and arrived back here again the following day. On the Thursday I received a personal letter of apology for causing me inconvenience from no less than the Directors. Brother, those people can inconvenience me any time they feel like it, and I will not make a peep.

Now, if these two companies can put up that kind of show, why can't the others?

DAVE WISEMAN

Acton, London, W.3.

CONGRATULATIONS

In the August 23 issue of Tape Recording Fortnightly I read the list of prizewinners in the British Amateur Tape Recording Contest of 1961.

As a fellow competitor (though not a winner) I offer my congratulations to the winners. I have taken the closest interest in the progress of this competition, and have been impressed by the obvious care and thorough coverage by its sponsors, in the magazine. My warmest thanks for their encouragement.

Praise, too, for the judges, who must have had quite a task in their selection, and from your brief accounts of the various winning tapes it is obvious that every care was taken in the final choice.

I shall look forward indeed to purchasing a copy of the winning tapes when your suggested magazine tape becomes available. May I say that I think this is a brilliant idea, and thoroughly bears out my conviction that Tape Recording Fortnightly is sincerely interested in promoting the Art of tape recording in its best sense.

"More power to your elbow," and with very best wishes.

RICHARD PHILBRICK.

Uxbridge, Middlesex.



Are you putting your TAPE RECORDER to it's FULLEST, MOST EXCITING use?

Join in "WORLDWIDE TAPETALK"
For full details send stamped, addressed envelope to:
WORLDWIDE TAPETALK, (TRF),
35 THE GARDENS, HARROW, MIDDLESEX

THE IDEAL GIFTS
FOR ALL
TAPE ENTHUSIASTS



THE

METRO-SOUND

RANGE OF TAPE RECORDER ACCESSORIES

KLENZATAPE—for cleaning Tape Recorder Heads—Complete kit, 12/6; Fluid Refills, 3/11.

METRO-SPLICER—for both Recording Tape and 8 mm. Cine-Film—Complete with Film Emulsion Scraper and spare Cutting Unit, 15/-; Spare Scrapers, 1/-; Spare Cutting Units, 2/6.

The Original METRO-TABS—for making positive identification of Recordings AT A GLANCE—3/11 complete with Index.

Tape Deck Cleaning Brush-made from specially shaped feathersoft non-scratch Nylon, 2/6 each

The above items complete with many spares making a total value of £2 4s. 9d.

NOW AVAILABLE IN THE METRO-SOUND TAPE ACCESSORIES SET LAVISHLY MOUNTED AND LUXURIOUSLY PACKAGED FOR ONLY £2 2s.

Sole manufacturers:

METRO-SOUND Mfg. Co. Ltd.

19a, Buckingham Road, London, N.I. (CLIssold 8506/7)



Alive to every sound

Like the ears of a wary fox, the Grampian DP4 microphone is sensitive to an extremely wide range of sounds. With its uniform frequency response from 50 to 15,000 c/s, the reliable, medium-priced DP4 will greatly improve the standard of your recordings.

Grampian)

DP4

- also for broadcasting, public address and call systems

Low Impedence microphone complete with connector and 18 ft. screened lead £8.0.0 Medium and high impedance models £9.0.0 A complete range of stands, swivel holders and other accessories is available.

GRAMPIAN—sounds like the real thing! Write or phone for illustrated leaflets:

GRAMPIAN REPRODUCERS LTD Hanworth Trading Estate, Feltham, Middlesex. Feltham 2657



ROBUK RK3 THREE SPEED TAPE RECORDER

The most exciting tape recorder value ever offered at 36 gns., the Robuk RK3 has 7 in. spools—8 hrs. playing time plus 3 speeds. Separate input and gain controls for gram. and mic. . . separate on/off switch, tone and volume controls, and many more unique items. Send for Robuk's FREE FUN BOOK which lists fascinating games and hobbies, and tells you all about the Fabulous RK3!

SEE THE ROBUK RK3 ON TV ADVERTISING MAGAZINES
THROUGHOUT THE COUNTRY

To: ROBUK ELECTRICAL INDUSTRIES Ltd 559-561, Holloway Road, London, N.19	
Please send the Robuk Fun Book and full details of the RK3	The see
Name	
Address	The state of the s

LOW-PRICE TAPE with a REAL GUARANTEE

7" 1200 ft. Acetate 17/6 7" 1800 ft. Polyester 29/-

Brand new, perfect, splice-free, attractively boxed.

GUARANTEE: If you are not completely satisfied, I undertake to refund the full price plus the cost of your return postage.

A. VILLIERS, I2A Horseferry Rd. Est., London, S.W.I. (Mail orders only, please)

TAPE RECORDING HANDBOOKS

ADVICE ON BUYING A TAPE RECORDER

By J. F. Ling 2/- (2/6 inc. postage)

Designed to help the newcomer through the maze of technical terms, specifications and facilities found in manufacturer's literature, with a chapter on the important features to check during an actual demonstration of a recorder.

Available from: 7, TUDOR ST., LONDON, E.C.4.

AUTOMATIC RECORDER | New Products

ANNOUNCED BY SYMPHONY

UNIQUE fully-automatic tape re-Acorder capable of switching itself on and off at pre-determined times has been announced by Northern Radio Services.

The instrument comprises basically the Telefunken Model 75T tape unit allied



The Symphony Auto Recorder

with a special electric clock/time switch and an 0-30 minutes process timer. It is mounted with a high-flux 9 x 5-inch elliptical loudspeaker in an attractive rexine-covered portable cabinet.

The function of the machine, as modified, is to make it possible for radio programmes, for example, to be recorded in the absence of an operator. The controls can be set so that the instrument will switch itself on at a pre-determined time, sufficiently in advance of that time to allow for "warming up"; and will also switch on the radio set, or tuner. At the pre-set time the machine will record the broadcast and at the end of the time will switch itself, and the radio set, off. A tape mechanism disengages the tape transport from the capstan and tape heads immediately the mains is switched off, whether the tape is fully played or not. This prevents any "flats" being worn on the capstan or the heads being magnetised by the tape.

No loss of recording quality is in-curred at the beginning of automatic recordings by the warming up process achieved by the built-in process timer which can be pre-set to any warming up period from 5 to 30 minutes.

The price of the Auto Recorder, incorporating the two-track, 3\(\frac{1}{4}\) and 1\(\frac{1}{8}\) ips, Telefunken 75T, is 69 guineas. Also available are versions incorporating the four-track Telefunken 76T for 79 guineas, and the four-track stereo model 77T at 99 guineas.


It can be supplied in a variety of polished wood table and console cabinets or the parts can be supplied without any cabinet for customers' own cabinets. cabinet for fitting

Radio Services Limited, Northern 11, King's College Road, London, N.W.3.

M.S.S. TAPE RACK

PRACTICAL, attractive, and in-A expensive means of storing tapes of various sizes has ben announced by MSS, the Mastertape tape manufacturers. Illustrated below, this rack is made from strong, welded-steel finished in abrasiveproof plastic, with rubber feet to protect the furniture, and weighs only a few

It will accommodate up to twelve tapes of any of the usual sizes between 31 and 8 inches, each box resting securely in its own compartment with the title panel clearly visible.



The price is 18s. 6d., and it will be available from any radio shop or store, or direct from the manufacturers.

Our photograph also shows the new Mastertape "Book" packs, and the special gift wrapper in which 5 and 5½-inch tapes will be available at Christmas.

M.S.S. Recording Company Limited, oyle Trading Estate, Colnbrook, Poyle Buckinghamshire.

Philips introduce mains supply unit

PHILIPS ELECTRICAL LTD. have now introduced a mains supply unit designed for their new battery tape re-corder, the EL3585 described in our July

The two-unit device consists of a plastic tube which fits into the battery compartment of the recorder and a metal encased transformer and rectifier. The metal encased unit measures 6 x 3½ x 3 inches and the full unit weighs just under only 3 lb.

The recorder can be powered from the mains by this device which operates on 110, 127, 200-250V AC, 50 cycles. The price is £5.

Philips also announce the addition of a new supplementary piece of equipment. This is a pre-amplifier, type EL3774/00, designed for the monophonic EL3541 and EL3542 tape recorders, enabling among other facilities, playback of pre-recorded two and four track stereophonic tapes.

For stereo playback, or simultaneous playback of two separate mono tracks the pre-amplifier is plugged into the stereo outlet already provided on the recorder and connected to the pick-up sockets on a radio, or an amplifier with a loudspeaker system. This will form the right hand reproducing channel whilst the tape recorder forms the left.

For the enthusiast, probably the most popular use of this will be its facility for listening to the playback of one track on headphones and being able to make a synchronised recording on the other track. This facility is particularly suitable for synchronising musical items, play rehearsals, speech and background music for film commentary and trick effects.

On some of the earlier versions of these two tape recorders slight modifications may be needed in order that the low DC operating voltage for the pre-amplifier can be applied. The pre-amplifier costs £6 10s. and if modification is needed it can be carried out at small cost by the local dealer.

The pre-amplifier is enclosed in a $6\frac{1}{3}$ x $3\frac{1}{2}$ x $1\frac{5}{3}$ inch cabinet in grey plastic with foam plastic base. Output voltages are: 5-pin DIN socket, approx. 1 volt across 150K ohms; and 2-pole socket, approx. 200mV across 1K ohms.

Quoted frequency response is 60-10,000 cps (5-pin socket) and 60-4,500 cps (2-pole



Philips pre-amplifier (top) and mains supply unit for their battery portable

socket). Transistors are two OC75 and one OC44.

Philips Electrical Ltd., Century House. Shaftesbury Avenue, London, W.C.2.



SCOTCH BRAND MAGNETIC TAPES

When you record on scotch Brand Magnetic Tape, good equipment gives of its best. scotch (and only scotch has builtin silicone dry lubrication. This exclusive process reduces head wear and static, to give improved performance under any climatic conditions. The scotch Brand range of Acetate, P.V.C. and Polyester includes standard, extended and double-play tapes. So you can be sure of getting the right tape for the job when you specify scotch Brand.

ANOTHER (EM) PRODUCT

Made in Great Britain by Minnesota Mining & Manufacturing Co. Ltd., 3M House, Wigmore Street, London, W.I.

News from the Clubs

"T APE clubs and their purpose" was one of the subjects of a meeting attended by members of the clubs in and around London at a recent meeting in the heart of the metropolis. The question had arisen during the first of a series of quarterly meetings organised and attended by representatives from the clubs in Friern Barnet, Ilford, London, Reading, Walthamstow, 'West Middlesex and Woolwich.

Alan Stableford of the Federation presided, and when I visited, those present were deep in this vexed question.

I was surprised to hear that a number of those represented placed the social service type of activity far above that of the creation of feature tape. It was even asked "what is the use of a programme on tape once it had been produced?", although only from a secretary who had been asked this question himself.

As far as this column goes, I am on the touchline in such a debate. However, I cannot help feeling, as did Mr. Stableford, that the prime function of a tape club is the extension of the chosen hobby including the manipulation of sounds and of ideas and the use of the equipment through which both of these may be expressed in a concrete form. To such an end, the production of feature tapes is ideal.

Of course, the social service provides a humane touch to any tape or similar club, and it certainly provides publicity towards the search for a greater membership. But let us not lose our sense of proportion. As the chairman said, any of these services can be achieved by other more experienced organisations.

When the cine, cycle, car and similar type of clubs meet, they concern themselves with their own particular interest. Then let the tape clubs do likewise. Let the members get down to serious, or even semi-serious recording if they are so inclined, but get them producing feature tapes. Stop me if you have heard this

before, but ask any of the older clubs. They place the emphasis in the right direction, that is why they are "old clubs."

The question is an important one for club members, and no doubt many would like to hear other views on it. We will gladly publish any letters on the subject.

Apart from all this, the general trend of club activities seems not to be in too dogged a line. And it is encouraging to see the increase of inter-club meetings such as that mentioned above.

Other inter-club contacts have been achieved by the members of the RUGBY society. At their July 13 meeting they heard a tape by and about the Bournemouth club, and played the Transistors



Don Fisher of the Harrow club seen with the golden microphone awarded to him as first prize in a competition organised by The Voicespondence Club of America

tape produced by the members in West Middlesex. To supplement this tape, president John Bannister had taken along a wide selection of transistor radios which members examined and discussed for the rest of the evening. A fortnight later blind member Jack Willis spoke on

his hobby of tape exchanges, and his methods of using a tape recorder. Edited illustrations to his talk were played on his Ferrograph. The editing perfection achieved by Mr. Willis on his machine seemed incredible to those present, so he explained his success was achieved with judicial use of the pause control.

Nelson Woerner, who uses the same technique, also spoke on his tape exchange experiences, and called upon the support of his Grundig stereo machine. He also gave advice on postal rates for tape mailing. The third machine demonstrated during the evening was a Wyndsor Viscount, shown by Charles Wilkinson.

Secretary Mike Brown visited the York society during his holidays, extended even further their club contact list. A similar intended visit, to the Wakefleld club, to see his old friend Mike Storey, was not realised. Says Mr. Brown: "Many of the ambitions of my holiday were not realised, even my Stuzzi remained in its case the whole time." Fancy admitting that!

Latest activities of the club included a visit to the Coventry Herbert Art Gallery on September 14 to a lecture by Fred (Mr. Electronic Music) Judd entitled Experiment in Sound, and a talk/demonstration on the Development of tape recording, presented by Mr. Bannister at their September 21 meeting.

Earlier in the month Nelson Woerner. Ken Morris and Charles Wilkinson recorded a wedding service and part of the reception, and afterwards watched the local apprentices annual "Rag" procession, where they recorded interviews with some of those taking part, Altogether, a not unsuccessful day.

Having just attained their first birth-day, the members of the BRIXTON club have been looking back on their achievements during the year. With meetings held first of all in the organiser's small flat, they soon grew up into a membership of 21 and held meetings in the saloon bar of the White Horse pub in Brixton Hill. Like many of the tape clubs, they have been inundated with requests for assistance by local associations and clubs.

At present membership has decreased to just ten active members, but these have chalked up quite a number of recording successes during the past twelve months, including programmes for a Tape for the Blind magazine, with items being produced individually or in groups. They have also produced feature tapes on the Audio Festival, and the Lambeth Festival, interviewed local and national personalities, and recorded concerts by local musical groups and church choirs. In addition to these, and the regular demonstrations and practical sessions at their fortnightly meetings, the members also produce a bi-monthly competition with a silver cup for the eventual winner.

(Continued on page 33)

BRITAIN'S LARGEST TAPE RECORDER REPAIR SPECIALISTS

Our Service Departments offer you the finest and most economical repair service available

CITY & ESSEX TAPE RECORDER CENTRES

228 Bishopsgate, E.C.2 BIS 2609 | 2 Maryland Station, Stratford, E.15 MAR 5879 | 205 High Street North, E.6 GRA 6543

Classified advertisements

Rate—Sixpence per word (minimum 5s.); Trade, ninepence per word (minimum 10s.); box numbers, one shilling extra. Payment with copy. Copy should be sent to Advertisement Department, "Tape Recording Fortnightly," 1, Crane Court, Fleet Street, London, E.C.4.

TAPE-TO-DISC

J & B RECORDINGS. Prompt Tape to Disc and Sound Effects Service. 14, Willows Avenue, Morden, Surrey.

TAPE TO DISC RECORDING
Reduced prices. Finest professional
quality. 10-in. L.P.—30s. (32 mins.),
12-in. L.P.—35s. (45 mins.). 7-in. EP
17s. 6d.

48-HOUR POSTAL SERVICE
S.a.e. for leaflet to Deroy Sound Service,
52, Hest Bank Lane, Hest Bank,
Lancaster. Tel.: H.B. 2444.

MISCELLANEOUS

WONDERFUL SELECTION OF BARGAIN SECONDHAND RECORDERS completely overhauled and fully guaranteed from £12 always on display at all showrooms of Britain's Leading Tape Recorder Specialists. City & Essex Tape Recorder Centres. See page 31.

FRIENDLY FOLK ASSOCIATION, 87, Terrace, Torquay. Leading International Correspondence Hobby Club since 1943. Now included, facilities for Tapesponding. Details free.

RECORDING TAPE. See my advertisement on page 28. Nobody has yet asked for his money back. Villiers.

MISCELLANEOUS

Ask your dealer for American Ferrodynamics "Brand Five" recording tapes: the best tape value!

Would any enthusiast, with good studio/mixing facilities, be interested in co-operation with script writer preparing Amateur Variety Show, London? Mr. Healey. KNI 2240.

"BRAND FIVE" American Tape. Standard Play 5 inch (600 feet) 16s.; 7 inch (1,200 feet) 25s.; Long Play 5 inch (900 feet) 18s. 6d.; 5½ inch (1,200 feet) 23s. 6d.; 7 inch (1,800 feet) 35s. Sent by return. Post Free! Watts Radio, 54, Church Street, Weybridge, Surrey.

TAPE SPLICING is easy and accurate wih EASYSPLICE tape splicer 5s. Patented, guaranteed. Over 6,000 sold. Easysplice, 30, Lawrence Road, Ealing, London, W.5.

PRE-RECORDED TAPES

Unique complete catalogue listing all makes, Mono, Stereo, $7\frac{1}{2}$ and $3\frac{1}{4}$ ips, including World Record Club tapes. Call for FREE copy or send 1s. mailing fee. Dept. T.R.1, Teletape Ltd., 33, Edgware Road, W.2. PAD 1942.

SERVICES

GRUNDIG sales/service in your area: High Wycombe phone 457, Newbury phone Thatcham 3327, Wallingford phone 3083, Orpington, Kent, phone Orpington 23816, New Malden phone Malden 6448, Watford phone Garston 3367.

SITUATIONS VACANT

SHOP MANAGER required, also service engineer, by North London tape recorder specialist. Please phone SIL 4139 any day before 10 p.m.

When writing to manufacturers, please mention that you saw it in "Tape Recording Fortnightly"

Subscription Order Form

TAPE RECORDING FORTNIGHTLY, 7, TUDOR STREET, LONDON, E.C.4

I enclose my subscription of 45 shillings for one year, post free (Subscription

to USA and Canada \$7) beginning with the issue dated
(BLOCK CAPITALS)
Mr., Mrs., Miss.
Address

"Tape Recording Fortnightly" is published on alternate Wednesdays, and is obtainable at newsagents, bookstalls, and music and radio dealers.

STEREO NOTES

(Continued from page 24)

Our music lover, in fact, has developed the subconscious habit of interpreting the monophonic message into an approximation of stereophonic terms and he is seriously disconcerted for some time when he finds that this job is being done for him. The fact that this is being done better by stereo—with all due respects to the musician's memory and imagination—and that it is really more pleasureable and less fatiguing not to have this extra work, cannot compensate at first for the fact that the hearing apparatus is now trying to do the same job twice, in two different ways.

Quite a long period of re-education may be necessary—a matter of several weeks before the adjustment is finally made to the improved conditions.

A penetrating reader may ask if mono plus the imagination of the highly-developed musical mind may not be a superior alternative to stereo. This suggestion is acceptable, I feel, only if we take it to the logical conclusion and decide that the trained imagination is altogether superior, that concert-going is eventually superfluous and that all the apparatus of music reproduction should be passed on to less fortunate souls.

The truth is that music lovers of experience, pretty well to a man, are very grateful for all that properly used high-fidelity equipment can bestow; and those who have taken the time and trouble to adjust themselves to stereo are, in the end, those who appreciate it more than anyone else.

TAPE TIME CALCULATOR



The Tape Recording Fortnightly accessory, gives playing times for any size reel or length of tape.

A simple, read-at-a-glance device for any speed from 15ths to 15 ips. Orders can now be accepted at the address given below.



Price 2/6d

(3/- including postage)

Order from:

Tape Recording Fortnightly 7, Tudor St., London, E.C.4

News from the Clubs

(Continued from page 31)

Recent activities of the CATS, the Cambridge club members have also been varied. Besides journeying nine miles to an Old Folk's Home, to present some of the club's recordings, they have also recorded two weddings, organised their own autumn exhibition, arranged a film show and begun work on their proposed tape on Cambridge.

Residents of the Willingham Old Folk's Home were delighted to see Chris Lindsay and secretary Mike Renshaw when they went along to present a number of the tapes recorded by members

during the past year. September 29 was the date fixed for their three-day autumn exhibition, and a number of local dealers, as well as manufacturers were represented and organised displays. The members themselves displayed a number of home-constructed items of equipment, and arranged an exhibit which publicised the advantages of membership of a recording club. Admission was free, and prizes were given for various competitions.

presented by The film show was Wilmex Limited who visited the club on July 12. Mr. P. G. Stenning took along Objective Perfection, the Irish Tape film which shows the complicated and exacting process in the manufacture of magnetic tape.

At another meeting, Mr. D. Sleight gave a report on the Radio Show, and compared the quality of a number of recorders, with practical demonstrations. Useful tips on recording techniques were also given, and a number of these were put to effective use on July 5 when the members visited the main line railway station to collect material for their documentary tape on Cambridge, A variety of portable recorders were available to the members, including the onlyrecently announced Philips transistorised machine, and most of the day was spent collecting sound effects.

Another recently formed club has quickly got into the swim of tape club

activities, and have recently accomplished their first "public showing.

The occasion was the FRIERN
BARNET Summer Show, and the members of the local club were present for two days to demonstrate their equipment and techniques, A Record-your-voice stand was also organised.

Practical demonstrations are a regular feature of their meetings, being presented by Mr. F. Inman (recording and recorders), and Mr. J. Neal (splicing).

A competition has been arranged for the best five-minute feature tape. As an added incentive Mr. J. Fulton has presented a Cup, and Mr. Neal, a Plaque. The members are currently preparing their tapes, which will be judged at Christmas,

We publish below the latest list of club secretaries available. It has been compiled from information received from clubs and, where details were not supplied, from our files. Check that your club is correctly mentioned, and advise us accordingly. This list is also being used in our 1961-62 Yearbook.

DIRECTORY TAPE CLUB

ABERDARE: Michael Rogers, 13, Stuart Street, Aberdare, Glamorganshire.

ABERDEEN: Ronald C. Miller, 136, Crown

ABERDEEN: ROBBIG C. PHILES, 150, COM-Street, Aberdeen.
ACTON: Dave Wiseman, 8, Woodhurst Road, Acton, London, W.3.
BARNSLEY: Eric Clegg, 12, St. Bart's Terrace, Park Road, Barnsley, Yorks, BATH: K. W. J. Gingell, 9, Norfolk Crescent, Path, Samesset.

BATH (2): M. Blake, 41, Herbert Road, Oldfield

BATH (2): M. Blake, 41, Herbert Road, Oldneld Park, Bath. BEDFORD: W. Summerfield-Turner, 131, Lon-don Road, Bedford. BELFAST: Mrs. Hazel Jordan, 36, Sandymount Street, Stranmillis Road, Belfast 9, Northern Ireland.

BETHNAL GREEN: H. Challer, 82a, Mortimer oad, Dalston, London, N.I. BIRMINGHAM: D. Brown, 133, Pool Lane,

Oldbury, Birmingham.
BIRMINGHAM (2): Mrs. Dawn Knee, 3,
Knifersley Road, Sutton Coldfield, Warwickshire,
BLACKBURN: David Birtwistle, 7, Manor Road,

BLACKPOOL: Miss B. P. Wainwright, "Heathwood," 36, St. Chads Road, Blackpool.
BOLTON: J. H. Graham, 186, Greenmount

Lane, Bolton.
BOURNEMOUTH: Mrs. J. L. Lawson, 8, Dolphin Avenue, Northbourne, Bournemouth, Hants.
BRIDGWATER: Miss J. Sharman, 34, Lakeside,
Taunton Road, Bridgwater, Somerset.
BRIGHTON: Ralph Vivian, 37, Ditchling Road,

BRIGHTON: Ralph Vivian, 37, Ditchling Road, Brighton, Sussex, BRISTOL: M. E. Hollier, 27, Dean Lane, South-rille, Bristol 3.
BRIXTON: R. G. Garrett, 56, Rattray Road, Brixton, London, S.W.2.
BROMLEY: David A. Cornett, 110, Prince's Plain, Bromley, Kent, CAMBRIDGE: Michael E. Renshaw, 6, St. Vincent's Close, Girton, Cambridge.
CARDIFF: Mrs. R. E. Hill, "Gedrys," Gwaeloy--Garth, Nr. Cardiff.
CATFORD: Derek C. Harter, 62, Barmeston Road, Catford, London, S.E.6.
CHESTERFIELD: R. J. Darby, 191 Highfield Lane, Newbold, Chesterfield, Derby.
CLACTON: A. C. Ings, 18, Coopers Lane, Clacton-on-Sea, Essex.
COTSWOLD: Peter D. Turner, Cave Cottage, Oakridge Lynch, Stroud, Gloucestershire.
COVENTRY: L. S. Day, 41, Moseley Avenue, Coventry, Warwickshire.
CRAWLEY: R. C. Watson, 32, Southgate Drive, Southgate, Crawley, Sussex.
DARTFORD: E. H. Foreman, 117, Westgate Road, Dartford, Kent.
DERBY: R. J. Cartledge, 40, Balaclava Road, Derby.
DEWSBURY: Alec Mercer, 31, North Park

DERBY: R. J. Cartledge, 40, Balaciava Road, Derby,
DEWSBURY: Alec Mercer, 31, North Park
Street, Dewsbury, Yorkshire.
DONCASTER: Charles K. Young, 28, Chelmsord Drive, Wheatley, Doncaster, Yorks.
DOVER: E. Gilbert, 67, 0ld Dover Road, Capele-Ferne, Nr. Folkstone, Kent.
DUBLIN: Barry J. Hardy; "Hardy House," 6,
Capel Street, Dublin, Ireland.
DUNDEE: Charles W. Aitken, 59, Strathmartine
toad, Dundee.

EASTBOURNE: Brian Whattingham, 2, Mill-stream Gardens, Wannock, Nr. Polegate, Sussex. EDINBURGH: Mrs. Margaret Evatt, 25, Gay-field Square, Edinburgh 1. ETESSA: A. C. A. Howard, c/o, Local Room Details — G.P.O, Cable and Wireless — Electra House, Victoria Embankment, W.C.2. ..FRIERN BARNET: A. S. Andrews, 13, Hart-land Road, Friern Barnet, London, N.11. GLASGOW: George Dryden, 43, Daisy Street, Glasgow, S.2.

GLOUCESTER: K. G. Jones, 41, Bamwood

GLOUCESTER: K. G. Jones, 41, Bainwood Road, Gloucester. GRAVESEND: E. P. Herbert, 39, St. George Crescent, Gravesend, Kent. GRIMSBY: G. H. Leighton, 21, Langton Drive, Nunsthorpe, Grimsby, Lines. HALIFAX: D. Gray, Mount Pellow Vicarage, Halifax, Yorkshire.

HARROGATE: Dennis Bryer, 2, Park Side,

Follifoot, Harrogate.
HAROW: Leslie Bouldstridge, 10, Towers
Road, Hatchend, Middlesex.
HASTINGS: John Aitchison, 62, Vicarage Road,

astings, Sussex. HEREFORD: J. Pegg, 58, Homestead, Putson,

HINCKLEY: Keith Smith, 117, Wykin Road,

Hinckley, Leicestershire. HOVE: Bert H. Guernsey, 44, Hogarth Road,

HOVE: Bert H. Guernsey, 44, Hogarth Road, Hove 3, Sussex.
HUDDERSFIELD: George Parks, 175, Newsome Road, South Newsome, Huddersfield, Yorkshire.
HULL: Ken Fulston, 17, Lowfield Road, Anlaby, Hull, E. Yorkshire.
ILFORD: David Bolton, 13, Gloucester Road, Manor Park, London, E.12.
IPSWICH: Malcolm Wilding, 31, Darwin Road, Ipswich, Suffolk.
JARROW: John Rippington, 30, Breamish Street, Jarrow, Co. Durtham,
JERSEY: Graeme A. Ahier, "Santa Barbara," Maufant, St. Saviour, Jersey, Channel Islands.
KEIGHLEY: F. A. Double, 11, Ash Mount, Exley Road, Ingrow, Keighley, Yorkshire.
KETTERING: A. Webb, 93, Regent Street, Kettering.

KELLERATURE AND AND ASSESSED ASSESSEDA ASSESSED ASSESSED ASSESSED ASSESSED ASSESSED ASSESSED ASSESSEDA

Leicester.
LONDON: Terence Devereux, 32, Windmill Lane, Southall, Middlesex.
LUTON: James Conway, 12, Whipperley Ring, Luton, Beds.

uton, Beds. MAIDSTONE: A. H. Winn, 190, Loose Road,

MAIDSTONE: A. H. Winn, 190, Loose Road, Maidstone, Kent. ManChESTER: John Kerr, 20, Naylor Street, Hulme, Manchester 15, MEDWAY: Charles A. Brown, 23, Edward's Close, Wigmore Estate, Rainham, Kent. MERTHYR TYDFIL, Colin Francis-Griffiths, 4, Garden City, Penydarren, Merthyr Tydfil. MIDDLESBROUGH: G. W. Brian Harrison, 27, Tennyson Street, Middlesbrough, Yofks, MILLOM: Kenneth H. Thompson, "Freya," Haverigz, Millom, Cumberland. MITCHAM!" S. Bailey, 41, Manship Road, Mitcham, Surrey.

NORTHALLERTON: C. F. Clegg, 5, Friarage Mount, Northallerton, Yorkshire. NORTHAMPTON: Jack Harrison, 36, Spring Gardens, Northampton.

NORTH LONDON: Richard Collinson, 30, Ridler Road, Forty Hill, Enfield.
NORWICH: D. F. G. Spinks, 82, Rider Haggard Road, Heartsease Estate, Norwich, Norfolk.
NOTTINGHAM: Brian L. Harris, 40, Chetwynd Road, Bilborough Estate, Nottingham.

Road, Bilborough Estate, Nottlingham. PENRITH; Malcolm Leggett, 38, Milner Mount, Scaurs Estate, Penrith, Cumberland. PLYMOUTH: John Baker, 8, Braudreth Terrace, Keyham Road, Devonport, Plymouth. PONTYPOOL: G. A. Owen, 10, Coedcar Terrace, Pontypool, Monmouthshire. READING: D. M. Noyes, 4, Froxfield Avenue, Readling Berks.

Reading, Berks.
REDDITCH: Miss Barbara J. Wiggett, 3,
Yvonne Road, Crabbs Cross, Redditch, Worcester-

Yonne Road, Crabbs Cross, Redolten, Worcestershire.
RICKMANSWORTH: Len Hart, 2, The Greenery, Rickmansworth, Hertfordshire.
RUGBY: Michael Brown, 219, Clifton Road, Rugby, Warks.
SHEPPEY: C. D. Bushnell, 19, Harps Avenue, Minister-in-Sheppey, Kent.
SOUTHALL: N. Robinson, 14, Hayes End Close, Hayes End, Middlesex.
SOUTHAMPTON: L. G. Wallbridge, 110, St. Catherine's Road, Bitterne Park, Southampton.
SOUTH DEVON; Mrs. J. Pletts, Bridam, Kents Road, Wellswood, Torquay, Devon.
SOUTH-WEST LONDON: Vivienne Killick, 6, Disraeli Gardens, Fawe Park Road, Putney, London, S.W.15.
STAFFORD: Mrs. M. Tasker, 7, Creswell Grove, Stafford, Staffordshire.

Stafford, Staffordshire, STEVENAGE: L. T. McGregor, 42, Marymead Drive, Stevenage, Herts. STOKE NEWINGTON: Edward Horne, 53, Londesborough Road, Stoke Newington, London,

Londesborough Road, Stoke Newington, London, N.16.

SWANSEA: Norman Whitlock, 18, Trafalgar Place, Brynmill, Swansea, Glamorganshire.
TOTTENHAM: R. Finch, Rowland Hill School, Lordship Lane, London, N.17.
URMSTON: William R. Firth, 29, Kirkstall Road, Davyhulme, Urmston, Lancs,
WAKEFIELD: Stephen C. Gaunt, 13, Willow Drive, Sandal, Wakefield, Yorks,
WALSALL: Mrs. Joan Walford, 41, Mill Road, Pelsall, Walsall, Staffs.
WALTHAMSTOW: Ken Perks, 9, Third Avenue, Walthamstow, London, E.17.
WARWICK AND LEAMINGTON: Miss Eileen Jones, 26, Hampton Street, Leamington Spa.
WEST HERTS: Peter Holloway, 29, Fishery Road, Boxmoor, Hemel Hempstead.
WEST MIDDLESEX: H. E. Saunders, 20, Nightingale Road, Hampton, Middlesex.
WEST WALES: D. Gareth Jenkins, 5, Glyndwr Road, Aberystwyth.

WEST WALES: D. Gareth Jenkins, 5, Glyndwr Road, Aberystwyth.
WEYMOUTH: Gordon Butler, 53, Chapel Hay Heights, Weymouth, Dorset.
WHITSTABLE: T. Robinson, "Crefello," 17a, St. Anne's Road, Whitstable, Kent.
WINCHESTER: J. H. Beck, 127, Stanmore Lane, Winchester, Hants.
WINDSOR: William A. C. C. Smith, 73, Kings Road, Windsor, Berkshire.
WOOLWICH: F. J. Blaby, 331, Rochester Way, Eltham, London, S.E.9.
YORK: H. C. Edwards, 45, Thoresby Road, Acomb, Yorks.



In this feature you can check your nearest dealer who is a hi-fi specialist giving expert attention to tape equipment.

LONDON

Leonard G. Francis presents-

SHEEN

TAPE RECORDER CENTRE LTD.

Specialists in Tape Recorders and Accessories etc.

THE CENTRE FOR-

FRIENDLY HELP — SALES — SERVICE HOME DEMONSTRATIONS. ANYTIME. — MODELS FROM 19 GNS. — PRE-RECORDED TAPE: LANGUAGES. DANCE . CLASSICS . JAZZ

CALL—WRITE—PHONE

8 Station Parade, Sheen Lane, Sheen,
London S.W.14. (next to Mortlake station, S.R.)
Showrooms: PROSPECT 0985 10 a.m.—7 p.m.

- * TAPE RECORDER HIRE
- * TAPE TO DISC 78 & LP
- * RECORDING STUDIO
- * TAPE RECORDER REPAIRS
- * SALES—EXCHANGES

MAGNEGRAPH

1, Hanway Place, London, W.1. Tel.: LANgham 2156

THE SOUTH

PORTSMOUTH and SOUTHAMPTON

Tape Recorder Specialists

APPROVED AGENTS FOR:—
PHILIPS - GRUNDIG - FERROGRAPH
WALTERS ETC.

- ALL MAKES OF TAPE RECORDERS SUPPLIED
- ACCESSORIES AND HI-FI EQUIPMENT
- PART EXCHANGES AND SECOND-HAND MACHINES
- PROMPT AND SKILLED SERVICING

RECORDING MACHINES LTD.

299 Commercial Road, Portsmouth Telephone: 23097 4 New Road, Southampton Telephone: 27092

NORTH-WEST



Lambda Record Co. Ltd.

95, Liverpool Rd., Liverpool 23
Sales, Service, H.P., Personal Export

SCOTLAND

GLASGOW

Tape Recorder Specialists

APPROVED AGENTS FOR:—
PHILIPS - GRUNDIG - FERROGRAPH
VORTEXION ETC.

- ALL MAKES OF TAPE RECORDERS SUPPLIED
- ACCESSORIES AND HI-FI EQUIPMENT
- PART EXCHANGES AND SECOND-HAND MACHINES
- PROMPT AND SKILLED SERVICING

RECORDING MACHINES LTD.

60 St. Vincent Street, Glasgow, C. 2 Telephone: City 3847/8

Tape-to-Disc Services

Private gramophone record made from your own tape

Microgroove LPs from 12/6
Mobile Unit available for Weddings, Receptions
Choirs, Meetings, etc. S.A.E. for full details:—
John Leviss, Sunderland Sound Services.
28, Viewforth Terrace, Sunderland 57032

If you can hear it—We can record it!

RAPID Recording Service

78's and L.P's from your own tapes

Master Discs and Pressings

Recording Studio equipped with Bechstein Grand

Practising studios with or without accompanist

Mobile Recording Van "Off the Air" Service

21 Bishop's Close, Walthamstow, E.17. COP 3889

When writing to manufacturers for information about new products, please mention that you saw it in "Tape Recording Fortnightly."

TAPE EXCHANGES

T APE recorder owners who would like to make contact with others of similar interests to exchange news and views by tape are invited to send their name, address, sex, age and special hobby.

It will be assumed that all tape con-

It will be assumed that all tape contacts will be made using a speed of 32 ips, on half-track tape. Maximum spool size only is given.

Allison, Clifford. 3, Robertson Avenue, Edinburgh, 11. Music. Seven-inch spools 3½ ips. Contacts anywhere welcome.

Barrington, Ron (46). 9 Pickford Hill, Harpenden, Hertfordshire. Motoring, Hifi, Latin-American and Jazz instrumentals. 7-inch spools. 7½ ips. All tape types anywhere.

Bone, Alan (23). 33 West Road, Avondale, Salisbury, Southern Rhodesia. Motoring. 7-inch spools. $1\frac{7}{8}$, $3\frac{1}{4}$, $7\frac{1}{2}$ ips, two- or four-track. Wishes to contact enthusiasts anywhere except British Isles.

Brown, Charles A. (33). 23, Edwards Close, Wigmore, Rainham, Kent. Motoring. Seven-inch spools, $7\frac{1}{2}$, $3\frac{3}{4}$, $1\frac{7}{8}$. Contacts anywhere welcome.

Devitt, David A. (15). 42 Addison Road, London, W.14. Philosophy, psychology, gymnastics, microscopy. 7-inch spools, but prefers message spools at first. $1\frac{7}{3}$, $3\frac{3}{4}$, $7\frac{1}{2}$ ips. Contacts anywhere welcome.

Edge, Brian (28). Station House, Whalley, Blackburn, Lancashire. Speedway and serious tape recording. 5\(\frac{1}{4}\)-inch spools. 3\(\frac{1}{4}\) ips only.

Howe, John W. (58). P.O. Box 684 Detroit 31, Michigan, USA. Travel. Prefers message spools first. Two-track only. Anyone, anywhere, no need to write first.

Kerridge, Mike (31). 73. Ampleforth Grove, Willerby Road. Hull, Yorkshire. Country, Western and Folk music. Seveninch spools, $1\frac{7}{8}$ to 15 ips, two- or fourtrack. Contacts anywhere, particularly battery portable owners.

Madden, William F. (33). 170 Daiglen Drive. South Ockenden. Romford. Essex. Perry Como records. 8½-inch spools. All speeds, two-track only. Contacts wanted in all countries, particularly New York.

Milling, Peter J. (30). 74, Amhurst Park, London, N.16. Politics, philosophy and psychology. Wishes to contact enthusiasts in England, France and Israel.

Morris, Alan (17). 2 Falkirk Gardens, South Oxhey, Watford. Hertfordshire. Church work (Methodist), and Jazz. 7-inch spools, but message spools preferred. $1\frac{1}{8}$, $3\frac{1}{2}$, $7\frac{1}{2}$ ips, two- or four-track. English-speaking contacts anywhere.

Pender, Jes. (17). Flat 1, 12, Carlton Terrace, Portslade, Sussex. Rhythm 'u blues, sport, occultism. $5\frac{1}{4}$ -inch spools, $3\frac{1}{2}$ ips. Contacts anywhere.

Wade, J. 12 Dewsbury Close, Harold Hill. Romford. Essex. Grammar school boy learning French (not fluent). Football. aircraft, stamps and "pop" music. Wishes to contact French boy learning English.

ATTENTION! ATTENTION!

Bargain Offer — While they last

THE "COUNTESS"

The latest patented compact design 89 gns. TAPE RECORDER at a fraction of its original cost—limited quantity only. Compare these special features with any machine on the market at double the price. COMPLETE WITH 1,200 ft. of Scotch Tape, crystal microphone, spare plugs, fuse, main lead, manual and circuit diagram—a high-class instrument in every respect.

Obtainable only from

3 Unique Electro-Magnetic Heads.

3 Heavy duty motors.

- Fully interlocked push-button operation.
- Twin track, 2 speeds, 3³/₄ and 7¹/₂ i.p.s.
- Mixing, superimposing and monitoring facilities.
- Recording level indicator.
- Clock face spool indicator.
- Automatic braking.
- 2 separate inputs.
- Output for separate amplifier.
- Provision for external speaker with automatic muting switch.
- Attractive cloth covered case. SIZE $13\frac{1}{2}'' \times 11\frac{3}{4}'' \times 7\frac{3}{4}''$.
- Patented design for any size up to 7" spools—only one of its kind in Europe.
 High Fidelity Amplifier (60-12,000 c/s)—can be used straight through.

CAN NEVER BE REPEATED AT

Trade Supplied

BRAND NEW IN MAKER'S CARTONS

GNS. plus 10/- carriage

RADIO CLEARANCE LTD., 27 TOTTENHAM COURT RD., LONDON. W.I


Telephone: MUSEUM 9188

THE

"COUNTESS"

TAPE RECORDING HANDBOOKS

These pocket-sized guides to tape recording should find their way into the hands of every tape enthusiast. Definitely a MUST for the newcomer



ADVICE ON BUYING A TAPE RECORDER

J. F. Ling 2/- (2/6 inc. postage)

INTRODUCTION TO THE TAPE RECORDER

Charles Langton 3/6 (post free)

HI-FI FOR THE MUSIC LOVER

Edward Greenfield 3/- (post free)

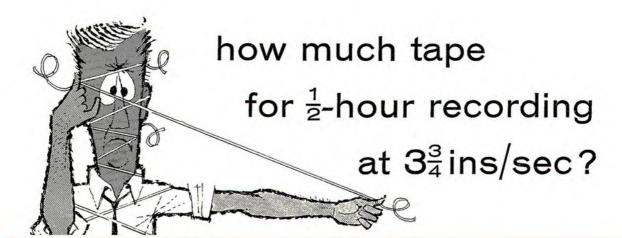
TAPE AND CINE

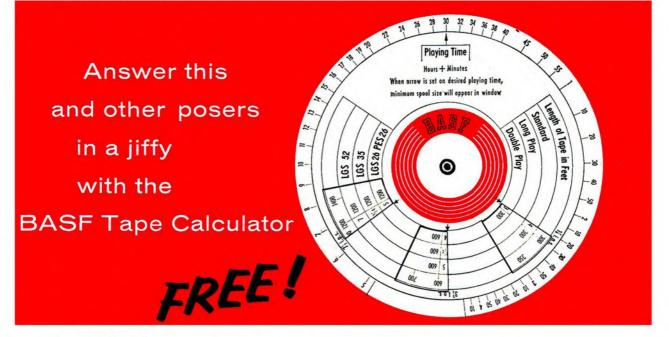
John Aldred 3/- (post free)

HOW TO RECORD WEDDINGS

Paul Addinsell 3/- (post free)

Available from "Tape Recording Fortnightly", 7 Tudor Street, London, E.C.4







Here's the BASF Tape Calculator that gives you all the recording data you'll ever want—in seconds.

No more time-wasting, head-splitting calculations; playing times, tape lengths, spool sizes... just dial for information you know is correct. There's a BASF Tape Calculator for you—FREE. Write 'Tape Calculator' on a postcard, with your name and address, and send it to BASF today.



the magnetic recording tape that gives **Authentic Sound**

BASF CHEMICALS LIMITED 5a Gillespie Road London N5