

### **IN THIS ISSUE**

Professional advice on producing sound effects • Focus on tape recording accessories

recording in New Zealand 

Drama productions on tape 

Equipment tested

News of new products • News from the clubs



5" 31/-, 53" 38/6, 7" 55/-.

Also Three Tape Library Boxes containing:

Three 5" L.P. Tapes-84/-. Three  $5\frac{3}{4}$ " L.P. Tapes—105/-. Three 7" L.P. Tapes—150/-. New DOUBLE PLAY tape Library Boxes:

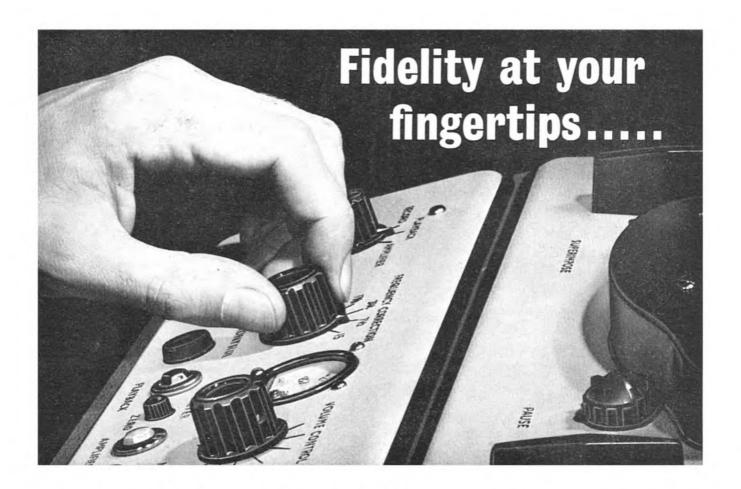
Single Tape  $5''45/-, 5\frac{3}{4}''58/6, 7''82/6$ . Three Tapes 5" 126/-, 5\frac{3}{4}" 165/7" 232/6.

SYMBOL OF AUTHENTIC SOUND

BASF CHEMICALS LTD.

5a Gillespie Road, London, N.5. Telephone: CANonbury 2011





### .... with a BRENELL tape recorder



The immediate, unerring response to the controls of a Brenell tape recorder only goes to emphasise the precision engineering and clever electronics which are built into each machine.

Record and playback performances are as impeccable as the following specification conveys:—

### MARK 5 Series 2

Four record/playback speeds  $1\frac{7}{8}$ ,  $3\frac{3}{4}$ ,  $7\frac{1}{2}$  and 15 ips: frequency correction at all speeds: three independent motors (capstan motor-hysteresis synchronous): exceptionally low 'wow and flutter' content: double gapped ferrite erase head to minimise erase noise: narrow gapped record/playback head for extended frequency response: pause control: superimpose control: recording level indicator (meter available): up to  $8\frac{1}{4}$  in. diameter reels (Mark 510 Series 2— $10\frac{1}{2}$  in. diameter N.A.B. and standard reels): fast rewind (1,200 ft. in 45 seconds): digital rev. counter.

For full details of the complete range of mono and stereo models write to the sole manufacturer: -



PLEASE NOTE OUR NEW ADDRESS



BRENELL ENGINEERING CO. LTD. 231/5 Liverpool Road, London, N.I

Telephone: NORth 8271 (5 lines)



# $\frac{\text{introducing the}}{TRUV0X90}$

# introducing the TRUVOX 90

### A NEW THOROUGHBRED SERIES FROM A FAMOUS BRITISH MARQUE

Clinically professional in every line. Crisply precise in operation. Full and faithful in reproducing sound . . . this sums up the new Series 90—the finest yet from Truvox.


No concessions here to mass-market "styling". No fancy plastic moulding; no pretty-pretty cover fabrics. No "cosmetics" at all. Instead—clean, rugged and functionally austere, the new Truvox looks every inch what it is... a thoroughbred instrument for the enthusiast. For the man who wants a real tape recorder; not a gilded toy on the one hand, nor a status symbol on the other.

Among the outstanding features of the Series 90 are:

- \* "Piano Key" operation.
- \* A cathode follower output.
- \* Recording level meter.
- \* Positive lock reel carriers.
- \* 4 digit counter instant reset button.
- \* Hinged editing panel.
- \* 'No-tape' autostop.
- \* Mixing facilities.
- \* Superimposition.
- \* Forward facing Rola-Celestion loudspeaker.
- \* 3 tape speeds  $-7\frac{1}{2}$   $3\frac{3}{4}$   $1\frac{7}{8}$  ips.
- \* 3 motor drive Papst capstan motor.

R.92 2-track recorder R.94 4-track recorder Each 69 gns. (U.K. only) Complete with moving coil microphone and first-class reel of tape.







PD.97 2-track stereo tape unit. PD.99 4-track stereo tape unit. Each 79 gns. (U.K. only).

These nandsome self powered tape units, in superb Afrormosia plinths, polyester finished, provide an ideal means of adding tape to the existing Hi-Fidelity system at a very economical price. They can be used with any amplifier at present available and be operated horizontally, vertically or any angle between.

To enable purchasers to make their own personal choice of microphone and tape, we do not supply these items with any tape unit.

TRUVOX LTD., Neasden Lane, London, N.W.10

Tel: DOLlis Hill 8011 (8 lines)

\* Elizabethan, Fidelity, Wyndsor and other famous makers fit MASTERTAPE!



MASTERIAPE


Nationally distributed by Vidor and available now at your local radio shop.

.... there is a Mastertape to suit your requirements. Just compare these prices for the most popular sizes:  $5\frac{3}{4}$ " 900 ft. Standard Play (P.V.C.) 20/-;  $5\frac{3}{4}$ " 1200 ft. Long Play (P.V.C.) 25/-; 7" 2400 ft. Double Play (Polyester) 55/- and our 10 minute Mini-Voice Letter at 2/8d. — the best quality and value in high grade recording tape!

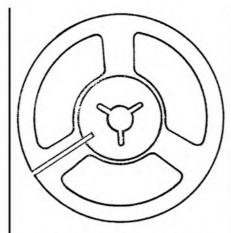
\* Always have a spare reel for that unexpected recording session!

Manufactured in England by

M.S.S. RECORDING CO. LTD. Colnbrook, Slough, Bucks. Tel: Colnbrook 2431 (8 lines)



### THE TAPE **RECORDING EVENT OF 1964**



PHILIPS GIVE YOU THE MAGNIFICENT NEW TAPE RECORDER WITH **AUTOMATIC AND MANUAL** RECORDING CONTROL (MODEL EL3552)

This is the tape-recorder for 1964. A real jet-age job in style and sound. The Model EL3552 has Philips world-famous quality and reliability with a big plus-Automatic Recording Control! Whatever the volume, every sound is faithfully reproduced without distortion. Sound goes in undistorted and comes out undistorted. Automatic Recording Control takes complete charge if you want it to. When you prefer manual setting, just press a button and take over.

- Twin track recording and playback at 33 i.p.s.
- Push-buttons give instant selection of record, playback, fast wind, fast re-wind, tape pause and stop. Record button has safety interlock.

- Variable controls for on/off, volume and tone.
- Magic Ribbon recording level indicator functions for both Automatic and Manual operation.
- Socket for connection to Hi-Fi amplifier, second tape recorder or radio.
- Gives over 3 hours playing time with 53" reel of DP tape.
- Supplied complete with movingcoil microphone, 5" reel of LP tape, 5" empty spool and screened connecting lead.

ALL THIS FOR ONLY 24 GNS

To get the best from your Philips Model EL3552 use the tape that is made for it-Philips Tape. Best for every tape-recorder in colour coded packs for easy identification.

GREEN standard-play RED long-play double-play BLUE triple-play

GREY






LIPS – the friend of the family

(PTROO36A)

### The Incomparable

# Ferrograph





THE FERROGRAPH COMPANY LTD 84, BLACKFRIARS ROAD, LONDON S.E.I Telephone: WATerloo 1981



no other portable tape recorder so versatile...

UHER 4000 REPORT-S

Two tracks to international standard • reel size: up to 5" ■ four tape speeds:  $7\frac{1}{2}$  ips,  $3\frac{3}{4}$  ips,  $1\frac{7}{8}$  ips,  $\frac{15}{16}$  ips • frequency response (+ 3 db): 40-20,000 cps at 7½ ips, 40-17,000 cps at  $3\frac{3}{4}$  ips, 40-10,000 cps at  $1\frac{7}{8}$  ips, 40-4,500 cps at 15 ips = contrast ratio: 55db = wow and flutter: + 0.15% at 7½ ips (audible frequencies only) - output power: 1 watt (push-pull power stage) - power supply: five flashlight cells (1.5 volts each) or "dryfit" storage battery model Z 211 or model UHER Z 111 mains-operated power unit and battery charger or an automobile battery via automobile adaptor cable inputs: Micro 0.1 mV at approx. 2kΩ; Radio 1 mV at  $47k\Omega$ ; Phono 25 mV at 1 meghohm • outputs: 2 volts at 4 ohms: 1 volt at  $15k\Omega$  • operating time: intermittent operation of approx. 12 hrs: continuous operation and intermittent operation respectively from the "dryfit" storage battery -approx. 10 hrs. • dimensions approximately: 11" x 8" x 3" ■ weight without batteries approximately 6lbs.



Ask your dealer to demonstrate the UHER 4000 REPORT-S. If you do not see this amazing Portable tape recorder displayed in your area, write for illustrated leaflet and further information to:

**BOSCH LIMITED** Domestic Appliance Division 205 Gt. Portland Street, London W.1 Tel: LANgham 1809



The same quality magnetic coating used for the magnificent sound recording of "THE VICTORS" is available to you... offers you a fidelity in recording limited only by the capability of your tape recorder. Choose from 4 types: Diacetate or PVC Standard Play, Polyester Extra Play and—just released—Polyester Double Play. Wound on distinctive coloured spools, clear, red, green and blue for easier identification. Supplied in attractive, durable book-type containers. Stocked by all the best hi-fi and radio shops.

New—a comprehensive range of Zonatape accessories, including coloured printed leader and timing tapes...multi-purpose coloured leaders... and metallic stop and sensing foil.

### BRIEF SPECIFICATION OF ZONATAPE TYPE 700 POLYESTER EXTRA PLAY

Intrinsic Coercivity Hci. Rententivity Br.

Bia

Peak signal to basic noise ratio Reel to reel variations Ultimate tensile stress 310 Oersteds (high) 1200 Gauss 6.3 milliamps

— 71 dB

 $\pm$  1 dB at 1000 cycles 8 lb.

### ZONATAPE



### **CLEARLY THE BEST FOR RECORDING SOUND**

### ZONAL FILM (MAGNETIC COATINGS) LTD

ZONAL HOUSE, WESTFIELDS ROAD, ACTON, W.3. ACORN 6841

### 33 GNS BUYS FINGER-TIP CONTROL-AND 15 LUXURY FEATURES!




## ULTRA Features the most

TO: ULTRA RADIO & TELEVISION LTD.
TELEVISION HOUSE, EASTCOTE, RUISLIP, MIDDLESEX

Please send me free colour leaflet on the Ultra tape recorder

Name

Address



# QUALITY PORTABLE RECORDERS NEED Mallory batteries last far longer than ordinary batteries. They deliver their power uniformly without fading for lack of rest. And they keep their energy until it's needed —you get all you pay for when you want it. It's sound sense to insist always on Mallory the quality batteries.

sense to insist, always, on Mallory, the quality batteries for your equipment.





Five standard size Mallory Manganese batteries and a range of miniature Mallory Mercury batteries enable you to put lasting, stable power into your portable recorder.



for new ideas in batteries

MALLORY BATTERIES LIMITED CRAWLEY SUSSEX Crawley 26041

You're guaranteed a better deal when you EXCHANGE

TAPE RECORDER or HI-FI EQUIPMENT

### with R.

A friendly welcome awaits you at our recently extended showrooms where you will find a large array of fine equipment at all price levels. With a comprehensive service geared to your personal satisfaction we can provide generous part exchange facilities, immediate delivery andif you cannot visit us-a fast and friendly Mail Order Service. Remember, your guarantee of a better deal is in the name and reputation of R.E.W. (Earlsfield) Ltd.

### MACHINE OF THE MONTH



### **UHER 4,000S TRANSISTOR**

4 speeds,  $7\frac{1}{2}$ ,  $3\frac{3}{4}$ ,  $1\frac{7}{8}$  and 15/16 i.p.s. Reel size up to 5 ins. Push button controls. Remote Control. Combined Record level/Battery Meter Indicator. Operated from rechargeable "Dryfit" storage Battery, or 5 U2 batteries, or Mains operated Power Unit. Complete with Dynamic Remote Control Microphone and 5 in. Tape.

93 Gns. TERMS: £10 13 0d. deposit & 12 monthly payments of £7 5 0d.

### Bargain Basement!

We have an unrivalled stock of leading makes of new and used machines at unbeatable bargain prices -30%-60% reductions on original prices! Make a point of asking for our Special Bargain List.

You're guaranteed maximum satisfaction with the R·E·W

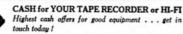
- Generous part exchange allowances.
- No interest termslowest deposits.
- Off-the Shelf delivery from the biggest range
- under one roof. Free servicing and free delivery.
- Optional personal insurance.

#### INTEREST FREE TERMS!

Take your pick from our wide range and have any machine you want for 10% deposit, balance twelve months and no interest charged. (18-24 months H.P. terms also avail-

OPTIONAL INSURANCE at nominal rates against Unem-ployment, Sickness or Accident during term of H.P. Agreement,

LOWEST DEPOSITS



Home demonstrations in the London area gladly arranged. By return enquiry service. Agents for all makes.



(EARLSFIELD) LTD.

Mail Order Department 266/268 (TRM) Upper Tooting Road, London, S.W.17 Telephone: BALham 9174-5

RECORDING MAGAZINE

Vol. 8

No. 9

September 1964

IN THIS ISSUE

Tape trends and tape talk

Writing a tape script Roy Russell

349 Focus on tape accessories Norman Paul

351 Tape recording in New Zealand John E. Hyndman

An enthusiast's outfit for only £60

Sound effects 354 Alec Nisbett

An important tape recording conference 357 John Borwick

> Dramatape Miscellany By Perspective

> > 360 Test Bench

Sabafon TK230-S and Fidelity Playmaster Major

Tape records reviewed Edward Greenfield

> Jazz on tape 365 Mike J. Gale

New Products 366

News from the clubs 369

Tape Exchanges 370

Advertisement Inquiries Service 373

COVER PHOTOGRAPH: Regular contributors to "Sound" the BBC Network Three programme for tape enthusiasts meet to record the last programme of the present series (see editorial view, page 346). Left to Right are: John Borwick, John Gilbert, Donald Aldous, Peter Walker, producer Richard Keen (standing), Douglas Brown, H. Burrell Hadden, and Fred Judd.

"TAPE Recording Magazine" is published on the third Wednesday in the month, by Print and Press Services Ltd., from 7, Tudor Street, London, E.C.4.

"TAPE Recording Magazine" is available by a postal subscription of 25s. per annum (U.S.A. §3.75) including postage, or it can be obtained at newsagents, bookstalls and radio and music dealers. In the event of difficulty, write to the Publishers at 7, Tudor Street, London, E.C.A.

Back numbers, if still in print, are available at 2s. 6d. per copy.

Address all communications

7 TUDOR STREET, LONDON, E.C.4

FLE 1455

EDITORIAL

### ADVERTISING

Editor. R. DOUGLAS BROWN

Advertisement Manager, MISS PAMELA DURHAM

Assistant Editor, FRED CHANDLER

### Tape trends and tape talk

### By the Editor

A PARIS TOURIST agency has added an exciting prize to the list for the International Recording Contest (CIMES) this year. It is a return voyage from Le Havre to the United States on board the liner "France" next Spring.

British competitors who produce the six best tapes in the British Contest are in line for this, as well as for any other prize in the International event.

The closing date for the British Contest was July 31, but on that date the postal services had not returned to normal after the disorganisation caused by the postmen's dispute. In these circumstances the Organising Committee decided to ignore the rule about closing date and all tapes received by mid-August will participate.

Further, in the case of tape recording clubs, entries may be sent until Friday, August 28.

In this way, there is no danger that anyone will lose his or her chance because of the postal difficulties.

The final judging will take place in the Mullard Theatre in London on September 10 and the results will be announced soon afterwards.

The British entries will then be sent forward to the International, which is to be judged in Lausanne, Switzerland, and the results announced on October 27.

The British Organising Committee will then organise a big party in London's West End on the evening of Friday, November 6, when winners will be presented with the prizes in the British Contest

and any which have been won in the International event.

WHEN THE INTERNATIONAL Federation of Sound Hunters holds its Congress in Lausanne in advance of the Contest judging, invitations will be extended for the venue for the 1965 International judging.

I can reveal that, unless one of the national organisations with a stronger claim announces that it wishes to invite CIMES 1965, an invitation will be issued for the gathering to take place in London.

It was held here in 1959, but at that time the British Contest was only just established and we had a lot to learn. When next the tape recording amateurs of Europe come to visit us, we hope we shall be able to organise a great international rally.

IT IS PARTICULARLY unfortunate that, with this prospect ahead, the "Sound" programme should have been shelved by the BBC. But the latest news is that the programme has been "suspended"—not abandoned.

It seems probable, however, that if it is to be brought back, it will have to justify itself in the Home Service, which means, I imagine, that it will have to have a wider and more popular appeal.

I repeat the suggestion I have made often before: that the BBC should learn from the French radio and should organise regular audience participation, by building the programmes around the efforts of tape amateurs and having the amateurs in the studio to play their work and to discuss it with experts.


Quite a few people have rung me up or written to say that they have written to the BBC Director of Sound Broadcasting urging that "Sound" should be reprieved. I hope that the pressure will be maintained.

I can report that we had a happy gathering of regular contributors at Broadcasting House when the last programme was recorded: John Borwick, the first compere, Peter Walker, a frequent contributor, Donald Aldous, John Gilbert, Burrell Hadden, Fred Judd and myself.

A photograph of the occasion, showing the producer Richard Keen giving us guidance, forms our front cover this week.

Incidentally, I should like to pay tribute to the great work done by the three producers of "Sound" during its run: the late Mrs. Marguerite Cutforth, who devised the programme, Richard Keen and George Angell. Each contributed an immense amount to the programme. Their service to audio amateurs was impressive.

### LAUGH WITH JEEVES



"I bet you never noticed there were some pages missing from this book of plans."

In his guidance to practical scriptwriting series, the author continues last month's all important subject: shape and structure.

### Working on tape script

### by ROY RUSSELL

LAST month we considered the all-important opening sequence of a script: its rôle to immediately create interest, to introduce the programme, and finally to lead-in to the second sequence.

Sequences are to the script what paragraphs were in preparing our school essays. Each one should therefore contain a complete idea. They are not perhaps so easy to see as a whole because they contain several paragraphs (sometimes hundreds in a full-length script) within them. But proportionately they are the script's "paragraphs."

A good rule is to ensure that each sequence progresses the plot forward by one complete step. And when we refer to a plot this is not applicable only to dramas and thrillers of the fictional world. A documentary must be held together with a plot-like "story-line' although this is not to say that it must proceed chronologically or in continuity

of action.

On the contrary, give your audience variety and surprise; as Shakespeare did, by cutting away to another part of the forest, and from the serious to the flippant scene. But as the opening leads one to the second sequence, so the second must lead in to the third and so on. If it doesn't, linkage should be inserted, as unobstrusively as possible. Each sequence must make a definite contribution. Something must develop or be fully-pictured in every one, justifying the follow-on of the next sequence. sequence.

This development is the most important aspect of the sequence. If it is substituted by such other essentials such as the imparting of interesting imformation, filling in the background, of development of character, or planting detail necessary in advance of a

following sequence, the programme will flag.
All these aspects should be written in such a way that the story is moving forward. Not "The average age of the Rovers is 23" but "The Manager was worried at the inexperience of his youthful team. Their average age. . . " Not "It is raining quite hard." but "Will this driving rain make the ball too slippery for the superior skill. . . .

If you wish to impart information in your script, there must be a justification. Bring the justification into play in the way you bring the information in. If there is no justification, the sequence has no place in your programme. It is irrelevant and should

Each sequence therefore must be examined to see that it does its job, not coldbloodedly, but in action. It must be the logical successor to the previous sequence, and lead consequentially to the next. If any of these tests fail, the sequence has to be altered in part or whole, or cut out altogether, or replaced, or made to fit into place by dovetailing in another sequence

before or after it.

But the added sequence must also be written in subject matter worthy of inclusion in its own right. It must pass these same

Supposing, in our imaginary tape programme "The Village," following on from the first two sequences we imagined last month, the vicar ends his interview " the stained glass window catches the evening sun and floods the church with beauty." Say the next actuality we want to bring in was made in the post office. Continuity could be "Mrs. Johnson has seen this lovely sight at Evensong since she was a girl and has been postmistress at the Village shop for nearly as long." Cut to interview with postmistress. It's short, simple, unobstrusive, adequate. There are probably better ways, if one worked on it. A longer passage of linkage may for some reason be desirable. It depends on the programme's treatment and shape.

Obviously there can be no rules for the linking up of sequences and in different programmes different considerations effect your decisions. In a factory programme, manufacturing sequence dictates the order; in a history programme chronology may rule. But one rule governs all: the sequences should point towards and eventually build

up to the climactic sequence.

This is known in drama as the obligatory scene. In a documentary it is the crux of the whole story. In general terms it is the "big moment" of the script. It may come

in the final sequence, or in the penultimate sequence. In the latter case the last sequence's rôle is that of an epilogue.

After the "big moment" nothing new should be embarked upon. Yes, it is done sometimes. Shakespeare did it in the trial scene in "The Merchant" when after the defeat of Shylock the rings are given in defeat of Shylock, the rings are given in payment and a new story begins. But a genius gets away with it by sheer magic of

If the climatic sequence is penultimate, the final "paragraph" should round off the programme, crystallising what has gone before. The shining example which springs to mind are the final lines of "Saint Joan": O God that madest this beautiful earth, when will it be ready to receive Thy saints? How long, O Lord, how long?"

As a further Shavian example of the art of script writing, note that he makes Joan say "earth" in preference to "world." Particularly in this context, there is all the difference between these words of similar meaning. Be precise and accurate in your choice of the important words in your

I don't want to give the impression that it is necessary to madly cut and chop your script and/or tapes about in order to get a good structure. If you have the equipment, the copyright clearance and your basic idea calls for it, you can go the whole hog and do a Jack Jackson but that is only one Treatment. Much as his is to be admired, there are others.

A fast read-through will often give a good idea as to where reshaping is necessary. Whilst making such a test, resist the temptation to stop to make minor alterations. This can be done later when they will again occur to your critical faculties. Once you are happy with the general shape, all sorts of improvements in detail can be made without disturbing the overall framework.

Some very minor surgery is often necessary on interview material, even if it is only a question of topping and tailing or both.

Many people, faced with answering to a microphone, reply at first with some embarrassment and are inarticulate, but end up beating their favourite hobby-horse to a point of ineffectiveness. Topping and tailing the tape after careful weighing-up of where and when (with accompanying heartaches) is usually the answer, although there may be the exceptions where the inarticulation or the overdone or repetitious tub-thumping may be used to good effect.

In general, only reshape or cut if the result is going to improve your programme. On the other hand never shrink from excising anything which has merit in itself but is obstructing the general flow of your

story-line.

It is disappointing to have to severely criticise tapes entered in competitions or heard during visits to tape-recording clubs when there is so much that is good in them. The technical achievement, both in use of the final recording, the demonstrable patience and skill of the production team in editing, etc., may all be of a high order.

Yet, overall assessment is not at all high because "It seemed to go on too long" or "The idea was not properly developed" or "It ended abruptly" or "It got lost half-way through" or "The interest flagged in

Unfortunately, however high the other qualities, these phrases are far more important, and they are adverse reflections on the shape and/or treatment of the script and go back to the early days of conception and development of the idea. This is when competitions are won or lost, when tape programmes are made or still-born. Get these fundamentals right and, if you have the resources, success must follow because you are working on sound basic ideas.

Of course, there are problems in the dialogue-writing stage, too. Next month we will get down to working on dialogue in detail and some of the practical ways we assist ourselves in this fascinating work. As a clue, never use an exercise book. We'll talk about "why" in our next "sequence."

TAPE RECORDER MAINTENANCE LIMITED

### WHAT HAS TRM GOT?

HE UNIQUE MONO AND STEREO INTERCONNECTING LEAD SYSTEM

EASONABLE PRICES

PLUS A

ASSIVE RANGE OF DRIVE BELTS, PLUGS & SOCKETS.

For details contact

TAPE RECORDER MAINTENANCE LTD. 323, KENNINGTON ROAD, S.E.11

Telephone: RELiance 5252



### tape accessories set

Tape Accessory sets carded as shown and containing Klenzatape, Metro-Splicer, Metro-Brush 28/6 each

KLENZATAPE

Price per Kit 13/6. Refill fluids 3/11 per bottle.

Replacement tapes 6/-

METRO-SPLICER

Splicer Kit complete with Film Emulsion Scraper and Spare Cutting Unit—12/6. Spare Scrapers 1/3 each. Spare Cutting Units 2/6 each.

METRO-TABS 3/11 per set complete with Index.

METRO-BRUSH 2/6 each.

METRO-STOP 17/6 per set.

metrosound manufacturing company limited bridge works · wallace road · london · n.l tel: canonbury 8641 (3 lines)



### Always in stock an unrivalled selection of

- Tape Recorders
- Hi-Fi Equipment
- Tapes
- Microphones

Free demonstrations : Honest advice



### COMPLETE STEREO TAPE RECORDERS (4 TRACK)

Sony 521-71 and 31 ips		 £130.4.0
Akai M6-71 and 31 ips		 £136.10.0
Pair extension speakers for above		 £31.10.0
*Telefunken M97-71, 31 and 17 ips		 £99.15.0
*Tandberg Series 7-71, 31 and 12 i	ps	 £97.13.0
Sony 464 CS-71 and 31 ips		 £98.14.0
Philips EL.3534-71, 31, 12 and 15/1	6 ips	 £96.12.0
OUTSTANDING TWO TRACK TELEFUNKEN M98 — SEPARAT HEADS — ALL FACILITIES	STERE	ECORDER D/REPLAY £99.15.0

### STEREO TAPE UNITS

*Ferrograph 422 U, 2 track 71 and 31 ips	£115.10.0
*Ferrograph 424 U, 1T playback 71 and 31 ips	£115.10.0
*Tandberg Series 6, 2 or 4 track 71, 31 and 12 ips	£115.10.0
Sony 464 (one replay amplifier) 71 and 31 ips	£75.12.0

### FOUR TRACK MONO TAPE RECORDERS

*Telefunken M.96-72, 33 and 17 ips		£72.9.0
Philips EL.3549-71, 31, 17 and 15/16 ips		£65.2.0
Philips EL.3541-31 ips only		£37.16.0
Philips EL.3541/H-31 ips only		£44.2.0
Elizabethan LZ.29 (illustrated)-71, 31 and	17	
ips		£37.16.0
Elizabethan Popular 400-31 ips only		£26.5.0

### TWO TRACK MONO TAPE RECORDERS

*Reflectograph Model A (3 head system)—7½ and 3½ ips	£110.5.0
*Vortexion WVB (3 head system)-71 and 31	
ips	£110.3.0
*Vortexion WVA standard system-71 and	
3‡ ips	£93.13.0
*Ferrograph 5A/N (modernised)-71 and 31 ips	£89.5.0
*Telefunken 85 " The Classic "-71 and 31 ips	£87.3.0
*Telefunken 95-71, 31 and 12 ips	£61.19.0
Elizabethan LZ.30-71, 32 and 12 ips	£33.12.0
Optacord 403 (with monitoring)-32 and 12 ips	£47.5.0
Elizabethan Popular 200-37 ips only	£23.2.0
Sony TC.103-71 and 31 ips with built-in	
medium wave radio	£66.3.0
*Telefunken "Automatic" with automatic	
modulation control	£52.10.0

### ALSO AVAILABLE -BATTERY RECORDERS

*Butoba MT.5—3} and 17 ips			 £69.6 0
Optacord 414 (inc. Mains)-32	ips o	nly	 £49.7.0
Philips EL.3585—17 ips only			 £25.4.0
Stella ST.470—12 ips only			 £26.5.0

\* Microphones EXTRA

### HI-FI IN STOCK

- Quad Leak • SME
- Garrard Rogers, etc.
- **TAPES** BASF Telefunken Philips Scotch ● EMI, etc.

All types of Microphones

For free delivery-competent demonstrations, good after sales service and the best of Hire Purchase terms call at:-



The Tape Recorder Centre Limited

82 High Holborn, London, WCI.

Open from 9 to 5.30 weekdays-close 12.30 Saturdays Telephone: CHAncery 7401

## A lone tape recorder not enough

By NORMAN PAUL

WITHIN a few weeks of buying your first tape recorder, and after the initial novelty of recording and hearing your own and your friends' voices has begun to pall, there is little doubt that subconsciously you will begin to search round for some way in which to expand your recording activities. You will quickly discover that a tape recorder on its own is not enough. This, of course, is assuming that you did not buy your recorder in a sudden rush of inexplicable recklessness and it is now lying forgotten in the cupboard under the stairs. As you are a reader of this magazine this is obviously not the case.

It will become increasingly clear that if you are to widen your sphere of recording work, the cheque book is going to be pretty active. Do not let this deter you! If the tape recording bug has well and truly bitten you, nothing will stop you spending money on the blighter and you might as well capitulate with an easy conscience.

Seriously though, there are quite a few items of useful equipment which can be purchased reasonably cheaply.

The first on the list is probably a splicer. This is an essential instrument, and no recording enthusiast should be without one. There are those, mostly new to the game, who look at you with terror in their eyes if you suggest they should cut their precious tapes. This is short-sighted policy and if you have never attempted to edit your tape recordings, you are missing half the fun of the hobby. That "fabulous recording" you made at the children's party will be improved one hundredfold by some judicious cutting here and there.

To do this satisfactorily you need a splicer. There are various makes on the market, ranging from a simple metal

groove in which the tape is placed, to the more complex affairs fitted with clamps and cutters and a built-in roll of adhesive tape to fix over the cut. Generally speaking the simple types are equally as effective as the more ambitious and are usually less "fiddling." They are used extensively by the BBC, and it is a lesson in itself to watch the speed with which a BBC technician can, with a cheap splicer, deal with a reel of tape.

This type of splicer is usually provided with screw holes for fixing to the tape deck. Once again, the thought of drilling holes in a brand new tape deck causes consternation among the less adventurous, but it really is an advantage to have the splicer firmly fixed in the most useful position-and also to know

exactly where it is!

In addition to the splicer you will need leader tape of various colours, and some jointing tape. It is important that you only use adhesive tape specially manufactured for this purpose. The sticky tape used for packing up parcels and suchlike is quite unsuitable. In time the adhesive oozes out and spreads over successive layers of tape, so that each layer catches on the subsequent one resulting in a series of jerks as each splice breaks away from the revolving feed reel. As can be imagined, this does not improve either the recording or the playback quality.

Different coloured leader tapes are used for fixing to the beginning and end of tape lengths being made up on to separate spools, which so often happens if you are editing a complicated programme. The usual procedure is to use green for the start of the reel, and red for the end. White and other colours can be used for splicing into the main portion of the tape if you wish to isolate various sequences. This is particularly useful if you are compiling an effects tape for a stage play and wish to identify the various cues. The cue number can be written on the coloured leader tape with a suitably coloured chinagraph pencil. These are specially made for writing on shiny surfaces and are obtainable in various colours. For editing purposes they are indispensable, as you must know the exact point to cut the tape, and you can only do that by marking it. If you really do not wish to cut the tape you can buy small adhesive labels which can be fixed to the tape itself, and are easily removed.

All the items mentioned so far may be obtained quite cheaply. A complete editing set, with splicer, coloured leader tapes and jointing tape is available for under £2, or, of course, each article may be purchased separately. Chinagraph pencils cost no more than a few pence.

Moving into the slightly expensive scale, a most useful accessory for the recording enthusiast is a bulk eraser. This piece of equipment, when plugged into the mains, produces a strong magnetic field and, on holding it against a reel of tape, it completely removes the signal from the whole reel within a matter of a few seconds. This is particularly useful when a clean tape is required and one does not wish to waste time by running the tape through the recorder in the usual way. A bulk eraser may be obtained for as little as £2, the more expensive models running


Have you ever noticed that after your recorder has been in use for a few months, the background hiss becomes more distinct? This means that the record/playback head has magnetised. A magnetised head not only records poor quality sound, but can also damage an existing recording when the recorder is in the playback position by gradually removing the shorter wavelengths from the tape. If, therefore, your friend has lent you a pre-recorded tape he will not thank you when you return it to him if the head in your machine is magnetised.

A simple remedy is to use a defluxer. This unit is plugged into the mains, and demagnetises the head in a few seconds simply by being held against it. This is an essential piece of equipment for the serious amateur recordist and well worth the few pounds it costs.

Moving further up the scale, a really useful accessory is the mixer. These come in all shapes and sizes, ranging in cost from a few pounds to a sum equal to, and sometimes exceeding the cost of the recorder itself.

A mixer opens up wide vistas to the

(Continued on page 356)



### What does this mean to you?

What do you read in this baby's expression?

He's just found out Daddy is NOT using SCOTCH Magnetic Tape to record baby's first words. Put these

words into his mouth and you could win yourself a valuable prize in the scotch Magnetic Tape Sound & Vision Contest.

The best entry will win a complete Hi-Fi outfit or a complete set of photo- MAGNETIC TAPE Pad — worth 2/6d.)

graphic equipment. Each worth £200.

Buy a reel of SCOTCH Magnetic Tape from your nearest stockist and find out full details of these and many more valuable prizes.

Entryforms are in all 5", 5\frac{3}{4}" and 7" boxes.

(You can't lose. Every entrant gets
a free scotchbrite Household Scouring

MINNESOTA MINING AND MANUFACTURING CO., LTD.

3M, SCOTCH and SCOTCHBRITE are trademarks of Minnesota Mining & Manufacturing Company.

### TAPE RECORDING IN NEW ZEALAND

### By John E. Hyndman

NEW ZEALAND has seen the odd tape recorder scattered through the community since the late 1940's, these being single-track machines usually of German origin. It was not until the mid-1950's that tape recorders were seen more frequently and since then many machines have been sold throughout the country. Many of these were bought for their "gimmick" value, but the owner soon found that interest flagged and the machine began collecting dust in the corner.

Down through the years various well known makes of tape recorders have been available. Collaro, Philips, Grundig, Telefunken, Ferrograph, Truvox, Brenell, Tandberg and Wyndsor are popular, and more recently Akai, Elizabethan, National Robuk and Sony models have been obtainable.

With an upsurge in interest in TV and a degree of buyer resistance to tape recorders, importers are using available funds for the importation of TV components. As a result the selection of imported tape recorders available for purchase is rather limited and much effort is often required to obtain a desired model. desired model. However, several tape recorders have been produced by New Zealand manufacturers, in some cases using imported decks such as the BSR and Collaro Studio, although one company has manufactured the complete machine. This is the MRI made by Mowat Radio Industries. Other New Zealand-made models in the medium price range (£70-£90) are the Ultimate made by Ultimate Ekco Ltd., and the La Gloria manufactured by Dominion Radio and Electrical. This firm also produces the Dreco which is in the low price range (below £50).

To buy a good tape recorder is quite a financial outlay to the average person. Sales tax, freight charges, and profit margins make New Zealand prices often more than double the UK retail price. The following are typical examples: Akai M7 £235; Grundig TK60 £220; Elizabethan 200 £51.

#### MAGNETIC TAPE

The majority of magnetic recording tape is imported from Europe and America but some Japanese and Australasian tape is sometimes available. It is possible to obtain Agfa, EMI, BASF, Scotch, Mastertape, Irish, Zonatape and Sony makes. Tape is made in Australia and New Zealand by the Rola Company but is not as readily available as some of the well-known European

Prices for standard-play seven-inch reels are EMI, Scotch, Sony 46s., Agfa 56s., Rola 49s. 6d.

#### TAPE EXCHANGE CLUBS

There are at least two tape recording clubs operating in New Zealand. Both have their headquarters in Auckland, but have affiliated branches in many parts of the country. These two clubs are the New country. These two clubs are the New Zealand Tape Recording Club, P.O. Box 7060, Auckland, W.1 and the New Zealand section of World Tapes for Education, P.O. Box 878, Auckland. Both clubs have steadily increasing memberships, and through the efforts of these clubs, more and more persons are daily making contact with other enthusiasts in all parts of New Zealand and all over the world.

#### TAPE RECORDERS IN SCHOOL

The first use of a tape recorder in a classroom was noted about 1955. Articles

published in "National Education," a teachers' magazine, by Mr. John Mac-Donald described how he had used a tape recorder quite successfully in a small country school just outside Auckland City. The education authorities realised the great value of a tape recorder as a teaching aid, and were prepared to subsidise locallyraised fands to a maximum amount of £40 on a shared basis with the school.

This subsidy is used to obtain desirable articles, cine and film strip projectors, play-ground equipment, radio receivers and library books, etc., for our schools. Within a few years it has been estimated that fifty per cent of New Zealand schools have obtained tape recorders. Some are using these with success, but others, like many private owners, have not realised the potential of the machine, and are only using them

occasionally.

In addition to the Education Department subsidy, a machine declared as being used for educational purposes has the sales tax excluded from the final price to schools. One large importer of tape recorders was able to sell machines retailing at £109, for £47 to schools via the education authorities. When subsidised, the total price for the school became £23 10s. Tapes are also included in this sales-tax exemption, and the purchase of long-play tape on a seveninch spool means a saving of ten shillings.

The Wellington Education Department has a Supervisor of Teaching Aids, and since 1956 he has periodically distributed Tape Recorder newsletter and Exchange Directory. With the circulation limited to a mailing list of schools interested in tape recording, this newsletter has included hints on taping; uses for a tape recorder in the classroom, with articles sent in by teachers; as well as a directory of schools willing to undertake class exchanges. Schools on the mailing list have each received a copy of John Weston's booklet "The Tape Recorder in the Classroom" and also a booklet com-piled from hints printed in newsletters. The "Broadcasts to Schools" section of

the National Broadcasting Corporation has each week for many years broadcast singing lessons over a network of radio stations covering the whole of New Zealand. Teachers are able to obtain a dubbing of the piano accompaniment of all the songs taught in a year by sending a reel of tape to the National Film Library where copies are made and the tape returned to the school for classroom use. There is now the hope that this service will be extended to include dubbings of documentary programmes which could be held in this library.

### **BOOK REVIEW**

LOUDSPEAKERS. By E. J. Jordan. Published by Focal Press. 227 pages, price

THIS is one of six books forming a com-prehensive survey of the whole field of sound reproduction. The Editor and Authors of the series were able to meet and discuss the entire project before setting pen to paper and the result, if it can be judged by this work, is an important contribution to the art (and science) of audio engineering.

E. J. Jordan is a well-known writer and lecturer on the subject as well as an accomplished engineer and it is not surprising that this book should be written with the idea of dispelling the notion that loudspeaker design is compounded of black magic and mathematical mystique.

Nine chapters cover the technique of loudspeaker design, starting with the con-sideration of the "ideal" piston set in an infinite wall and going on to the derivation of the complete electro-mechanical analogy. A refreshing feature of the book is that the mathematics involved are not relegated to an appendix but form an integral part of the text. Moreover, each stage is explained fully with none of the sudden jumps into the realm of rarefied theory so dear to the "advanced" textbooks.

It is generally agreed that there is no

completely satisfactory way of predicting the performance of a cone and its associated suspension but the author gives a good account of the properties of the various materials he has at his disposal and the means he uses to control them.

The section on loudspeaker design closes with chapters on multiple systems, crossover networks and the specialised units which are required by the industry. need for tailor-made units will be readily appreciated by anyone who has used a commercial tape recorder with a high fidelity loudspeaker.

The second part of the book is concerned with the design of suitable enclosures and the emphasis here is on the presentation of sufficient data and an approach to design rather than specific examples. Listening rooms and distribution systems are considered and also included is a chapter on the electrostatic loudspeaker written, I suspect, with a certain amount of love.

This is not a book for bedtime reading; there is hardly a superfluous word and no anecdotes. Perhaps the severity of presentation could have been softened by the inclusion of a few photographs and the scope widened to cover current manfacturing techniques but these are small criticisms. This is a welcome addition to the bookshelf of the serious amateur and the audio engineer.

P. Milton.

#### OTHER USES

In addition to tape recorders being used by club enthusiasts and teachers, machines are used for many other purposes here.

Speeches at conferences are recorded and filed for reference purposes; while those of notable personalities are kept for their historical value.

Many religious sects circulate tapes of sermons among their adherents while societies interested in certain fields of activities also circulate tapes and tape-slide

Tape recording has been used experimentally to record Court proceedings; and of course, many machines used in office equipment, such as dictating machines and automatic telephone-answering devices.

A Language Laboratory is operating at Victoria University in Wellington to teach English to Columbo Plan Students while at major airports automatic recorders record all messages passed between aircraft and control towers.

### DO-IT-YOURSELI

By J. B. COX

### An enthusiast's outfit for only £60

I WANTED a large console containing tape recorder, FM tuner, quality amplifier, record player complete with speakers all for £60.

How this was achieved is described in the sincere hope that it may prove encouraging to my enthusiast friends.

#### THE RECORDER

To begin with, a recorder costing no more than about £30 was required and it was decided that a single-speed model would be suitable provided it had a fair frequency range. These requirements were found in the 29-guinea Fidelity Argyll recorder, which has since proved itself to be a reliable little stayer.

A slight modification was found to be necessary to the recorder as a suitable output with which to feed the amplifier was not provided. Since an extension speaker was not required it was decided that the socket would make an ideal outlet.

The two cross-headed screws either side

of the deck were first removed which allowed the whole recorder to be lifted from its case. Next the two wires connected to the extension socket were removed and a no blocking capacitor was required.

Fidelity Radio Ltd. were most helpful in supplying me with a circuit which made for easier working but this modification can be completed, quite easily, from the above instructions.

There are numerous recorders on the market now which would serve equally well but do make sure the one selected has a fair frequency range of from about 50 to 10,000 cps and also a reliable deck such as the B.S.R.

length of co-axial cable was connected from the socket to the outers of the volume control (screen to earth's end). It was decided to take the output from across the volume control for two reasons, firstly, the output was required to be constant with the recorder control at zero and secondly, since there is no D.C. present at this point

Don't be guided too much by the appearance of a machine, after all, gilt push

buttons and rev. counters are not musts and are not heard anyway.

#### THE AMPLIFIER AND SPEAKERS

Previous experience indicated that an amplifier with about ten watts output was necessary in order to reproduce a nice "full bass" and a kit was purchased from R.S.C. (Leeds) type A11 for eight guineas. A ready built unit is available for an extra

The amplifier is rated at from 12 to 14 watts with a frequency range of from 30-30,000 cps which was quite adequate. There are two inputs with separate volume controls, bass and treble lift controls and also an output socket from which H.T. and L.T. supplies can be taken to supply the tuner.

The output transformer is constructed with tappings which make for a simple cross-over filter when using two three-ohm

The twelve-inch bass speaker used was made by Plessey and costs about 30s. whilst the six-inch one was obtained from a disused radio set. There are three outlets on the amplifier for speaker connection, the centre and one outer being used to supply the small speaker whilst the large speaker was connected between the other outer and centre.

A 12 μf paper capacitor was connected in parallel with the large speaker in order by-pass the higher frequencies, the smaller one behaving quite nicely on its

Again, there are many amplifiers on the market from which to choose but the one used was considered best value for money.

#### THE TUNER

Lasky's Radio offered a printed circuit version of the Osram F.M. plus tuner for seven guineas in kit form which was chosen mainly for simplicity of construction. At the time of purchase the instruction book was out of print but the suppliers included a copy and the tuner was completed with little trouble. All the components are soldered directly on to the printed circuit which occupies most of the chassis

It did occur to me that care was necessary to ensure that coils were correctly placed before soldering, as once the tags were passed through the board and soldered, removal was only possible by heating all four tags at once!

Alignment of the completed unit is quite straightforward provided the instructions are followed and a friend with a signal generator will usually help out. The drift on this unit was very little and only slight refinement of the tuning was required after

about five minutes from switching on.

The dial is large and clear and provided a small lamp is used for illumination a little current can be stolen from the L.T. supply.

#### THE RECORD PLAYER

An old 78 rpm type turntable unit was used in conjunction with a die cast pick-up by Acos at 26s.

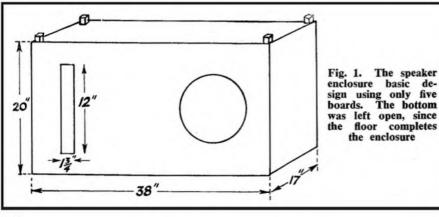
The turntable was purchased secondhand for a few shillings and when regulated down to 45 rpm remained quite stable; although at 33 rpm it was unsatisfactory.

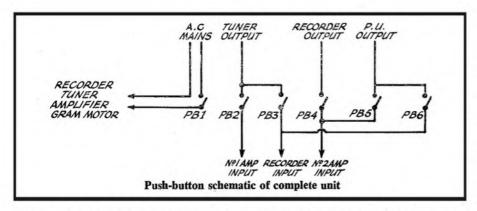
For the more exacting constructor I would recommend the Birmingham Sound Reproduction T.U. 9 unit complete at 90s.

#### THE CABINET

The speaker enclosure was considered the most important feature; it had to be as large and solid as was practicable in order to preserve the lower frequencies.

The material chosen for the whole





cabinet was \(\frac{1}{2}\)-inch "Weyroc" which being of a resinous nature was fairly heavy and easily drilled for assembly purposes.

The boards were ordered cut to size and cost £6 and about twenty-five of 1½-inch square planed timber was obtained to enable the boards to be screwed and glued at the corners.

Enough contact adhesive material of wood grain design was purchased to cover the complete cabinet including the inside of the lid but further economy was effected by leaving the back uncovered.

Please note that the dimensions may have to be modified if equipment other than that described is used.

The speaker enclosure was built first using five boards as shown in Fig. 1, the bottom being left open since the floor completed the enclosure. The square wood used in the corners was deliberately left an inch long in order to provide a location for the top half of the cabinet. It was easier to cut the speaker and bass vent hole after the enclosure was built, its own weight preventing movement.

All screw holes were filled, a coat of size applied and the whole thing given a rub down with glass paper.

The speaker was next screwed in position and the two wires from it brought up through a hole drilled in the top near the right-hand corner. Front and sides were now covered with the wood-grain material, leaving an inch or so to turn over the top and under the bottom.

The final touches were given by covering speaker and vent openings with suitable material, using some picture moulding for framing.

The top half of the cabinet (Fig. 2) was constructed using eight boards including the lift up top in a similar way to the lower half, care being taken to leave the corner wood one inch short at the bottom.

Front, back and sides were first screwed together with a partition placed centrally in the top to a depth of  $8\frac{1}{4}$  inches. Two boards were then lowered in to each half to a depth of  $7\frac{1}{2}$  inches on the left and  $3\frac{1}{2}$  inches on the right. Some small blocks screwed to the inside served as a stop for the boards.

The compartments were now formed for recorder and record player.

An  $18\frac{1}{2}$  x 6-inch cut-out was next made at the lower edge of the front being for the control panel made from a piece of  $\frac{1}{8}$ -inch black faced hardboard. The control panel

was made slightly larger than the cutout as it was to appear on the in-A hole was side. cut in the now front behind which would be fitted the small speaker. The convenient most position was below the gram motor board 2-3 inches from the right right edge. A couple of hinges were fitted to hold the top which together with front and sides was processed and covered as the lower part.

A final word on the cabinet, when ordering your boards make sure that the sizes calculated allow for the \(\frac{3}{4}\)-inch overlap at the corners.

#### FINAL ASSEMBLY

Having placed the speaker enclosure where required, stand the FM tuner and amplifier centrally on the top about two inches apart. If the control panel is offered up to these it will be apparent as to where drilling and cutting is required. Space will be left in the top right hand corner for a row of six single pole push buttons with which to select operations (see schematic).

The buttons may be labelled left to right as follows: On/off; tuner/amplifier; tuner/recorder; recorder/amplifier; pick-up/amplifier; pick-up/recorder.

The upper part of the cabinet may now be lifted into position, the control panel screwed to the inside and the wiring completed from switches to units. Access can now be obtained by lifting out compartment boards. I recommend the use of coaxial for inter-connecting as screened wire tends to a high capacitance with a slight high frequency attenuation. Should the output from the recorder be a little high for the amplifier a 220K resistor soldered behind the control buttons from recorder output to earth will effect a cure.

Make sure all your screening is commoned and to earth and the hum problem will not arise.

If you do decide to build it, may I wish you all the luck that I had!

# One of the really outstanding USERS price range, the DP/4 is enjoying unparalleled success. Small wonder, for the DP/4 is

enjoying unparalleled success. Small wonder, for the DP/4 is wonderfully reliable and sensitive to an extremely wide range of sounds. Uniform frequency response 50 c/s to 15 kc/s.


It is in world-wide use for highquality broadcasting, recording and public address both by the amateur and professional.

The Parabolic Reflector is its natural partner; it focuses a distant sound-source onto the microphone head, greatly amplifying it without loss of realism and without unwanted side-noises.

Low impedance microphone, complete with connector and 18 ft. screened lead £8. Medium and high impedance models £9. Parabolic Reflector 2 ft. diameter complete with microphone holders £65s.

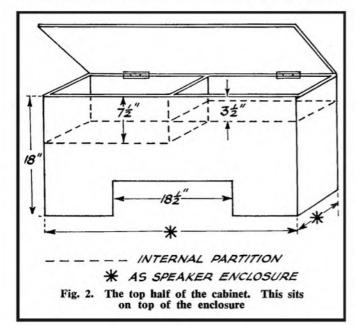
FURTHER DETAILS FROM YOUR DEALER OR FROM:—

GRAMPIAN REPRODUCERS LTD., Hanworth Trading Estate, Feltham, Middx. FEL 2657



RONG





### SOUND EFFECTS



SOUND effect is a building brick, A not a finished article. It fulfils its purpose only when it is combined with other sounds, and (usually) speech. It is not a picture in its own right.

When we think of using a sound effect in a programme we can consider it in relation to its context, in seven different ways:

1. NECESSITY. Do we want it at all? Does it really add to the programme? And only when the answer is yes do we move on to:

2. TECHNIQUE. How do we create the illusion of the sound (i.e. the effect"), and physically get it into the programme? Do we do so manually or by using a recording; and if the latter, do we play or cut it in? If only a poor representation of the sound is possible, go back to square one. If some means other than using the actual sound is to be employed, consider next:

3. CHARACTER. Are the simulation and the original similar in both frequency content and the way in which volume changes with time? Do we want them to be, or would we prefer to emphasise one characteristic at the expense of another? This must be considered in conjunction with:

4. LOUDNESS. The sound may be one which would normally lie outside the

The last of three articles on sound effects by ALEC NISBETT in which he concentrates on techniques for giving the professional touch to some of the more commonplace effects.

Left: Water effects for "The Enemy Below." But however convincing the Korvettenkapitän, the sound effect could endanger the illusion. A rectangular tank of this sort may produce a recognisable water-tank sound. When simulating one sound by another, listen particularly for such things as the tinny colorations and dimensional resonances that could occur in this case

dynamic range of our equipment, or-just as important outside the range of volume levels which is acceptable to the listener. we must decide the most suitable new level for the sound, and also how to alter the effect to compensate for the change. Volume of the relative effect to other pro-

gramme material we consider together with: 5. ACOUSTIC AND PERSPECTIVE. If wrong these will confuse the picture or destroy the illusion.

6. TIMING. If wrong this will at best disturb the flow; at worst make nonsense of

7. EMOTIONAL COLORATION. Natural objects are "neutral" but the words we use to describe them may be emotionally charged. A cigarette might be referred to as a fag (indicating casual familiarity), a drag (addiction), or a cancer stick (bravado). Similarly an effect may be changed in some way to indicate our attitude towards it. (But remember that in general the style of a piece should be consistent.) The most obvious case is the funny "cod" effect, all out to help along the laugh. Another subjective attitude we may have towards a sound is total lack of interest—in which case we return full circle to item one.

Now, obviously, it would be nonsense to sit down and analyse every effect in detail before trying it out-we'd never get anything on tape. It's much more important to develop a sense of what is right. But this takes time. Monophonic sound is a sophisticated medium; one's senses have to be schooled. (Oddly, this is perhaps less true of stereo, which more closely approaches the natural.)

But if you are self critical you may decide that your own effects are in some way different from those you hear on the radio—in particular that yours draw attention to themselves more, and so emphasise other defects which may not be your fault at all, but due to limitations in your sound making equipment. Then is the time to ask making equipment. Then is the time to ask

yourself why, and to consider the sound

analytically.

Similarly, analyse effects you hear on the radio according to the same criteria. this over a number of plays (some producers may use more effects than others.) Sometimes even a deliberate "mistake" in technique is employed for a special reason. For example—one particular effect may be example—one particular effect may be stylised when others are kept naturalistic—a stylised when others are kept naturalistic—a case might be footsteps that are given a mechanical, dragging, ringing quality to denote the fatigue of a long journey, heard against normal street sounds. Here we have a deliberate inconsistency of style, which may or may not succeed in its purpose.

But leaving aside such refinements, which all too easily divert us from our study, concentrate on the more elementary qualities listed above and it should soon be possible to isolate the cause of an yelly offert. to isolate the cause of an ugly effect.

Of course, for many effects, several of the questions on our list present no problem, while others arise in a particularly acute form. In previous articles I have taken the examples of footsteps (question 1), doors (questions 1 and 6), opening a letter (question 3) and horses' hooves (questions 2 and 3). One that we haven't yet met in a big way is number 4: whether the loudness of an effect is to be natural, or much louder

or softer.

The case of the too-quiet sound is relatively easy. We can take a close-up, as it were; see it from a point close to the presumed source of the sound. Slight exaggeration of something we would normally see, but which makes little noise (e.g. the door opening) is generally desirable in any case. But if exaggeration would be ludicrous we can cut the effect completely and rely on reaction ("Quiet! What was that?").

But the over-loud sound is a problem.

But the over-loud sound is a problem. Let's take the case of a gun-shot. The natural sound of a close shot would be unobtainable on most reproducing equip-ment. The loudest sound that could be made would be heavily distorted, and would possibly break up. Moderate distortion might not be too serious though only a limited volume would be acceptable to an A.M. radio transmitter.

One partial solution is to persuade the listener to set his volume control higher than normal by recording everything else low. The effect will then be say, 10 dB more than would normally be possible (though again risking distortion at the output end. Now, at least, our noise is moderately loud, though still not when com-

### SOUND EFFECTS

pared with natural sound. But tape hiss and amplifier noise, etc., will be correspondingly higher, so that the remaining available dynamic range will be severely limited.

dynamic range will be severely limited.

More serious than this, we shouldn't really want to impose such a loud sound on the unsuspecting listener. The natural sound would alarm him, or at least make him jump. It's bad enough for this to happen in real life; if it happens in supposedly controlled conditions, the listener's resentment may be turned on you. Or with a milder shock the result may merely be to "wake him up," that is, shake him out of the semitrance in which his imagination was fully occupied by the programme.


So we need to study the character of the sound and see if by modifying this we can make an acceptable noise at lower volume.

Basically, a gunshot is a single, very large pulse of sound. In fact it's a shock-wave, but since the loudspeaker or microphone diaphragm which will reach the speed of sound has yet to reach the hi-fi shops we won't be able to reproduce that quality of the sound anyway. However, let's see how close we can get.

In mathematical terms we have a single pulse square wave of great amplitude and short duration. And the mathematical analysis of that gives us a sound in which all frequencies are present—in other words, noise. If we were to amplify the sound of say, a noisy valve, this would give us the right sort of quality, though it would of course be continuous and not a pulse of sound, unless we were to switch it quickly on and off.

But even this will not solve the problem, because such a pulse, if controlled to acceptable volume, will remain just a puff of noise, not a bang but a click. Indeed the same will probably be true of a real gunshot recorded at a level which does not go off the meter. The replay is likely to sound like an apologetic cough. However, if we continue to experiment with, say, a starting pistol, we may eventually be able to make it sound somewhat like a gun. For a start, take it out of the room that the microphone is in, preferably to some reverberant room such as a bathroom or music room. If the microphone is directional turn it dead side to the door, which is then partly closed (using it as an acoustic volume control). Then shoot to record.

This gives us a clue to our next step in gunshot simulation. We define reverberation time as the time a single pulse of sound takes to decay through 60 dB—about the time a loud handclap takes to die to inaudibility. On a very quiet sound we do not get the full benefit of reverberation, as inaudibility is reached in only a fraction of the time. But a very loud sound gives us double value—reverberation may be audible for more than twice the normal reverberation time of a room. And out-of-doors the sound is powerful enough to wake echoes



An electronic gunshot generator that will provide anything from single pistol shots to a machine-gun. The left-hand switch gives a variety of shots, some with ricochet; the right-hand switch is a filter. Press button to fire

(BBC photographs)

that may join together to give a single dying echo.

This then is the vital, identifying characteristic which we can use. If we design an electronic noise generator it means that what we need from it is not a single burst of white noise, but a sharp leading edge and gentle decay (the time of decay can be varied electronically).

We can apply the idea to any other short, sharp noise source. A slapstick, or a cane struck on a chair seat might, if the reverberation is handled correctly, get us somewhere on the way. Even the sharp flick of a gramophone needle plus acoustic reverberation might do it. The difficulty is that most such sources produce sound which does not have the purity of the gunshot pulse; and most smaller rooms which are available for long reverberation also produce distinctive coloration—a bathroom effect

In earlier articles I concentrated on effects that are technically easy to produce. Let's round things off by taking an example of something which is technically difficult: a railway crash. And let's assume that the only subjective attitude we want to project into it is the normal one of dramatic excitement. The same principles apply when we consider the effect as a whole, but before we reach this we must consider the sound, element by element.

First we have to have the normal train running (heard from inside or out, as appropriate); without this the crash would be meaningless. The initial crash itself is followed by individual breaking noises and crashing sounds. The first impact would presumably be a very loud metallic noise and what follows might just be loud and confused. I say "presumably," because, like most people, my only experience of a major crash is the fictional film version. In terms of real life experience all I can offer is a rather mild derailment (in Spain) which was over before I'd realised it; and I wouldn't recommend that one as a sound effect to anybody. All I remember now of the occasion is that the line in my Pocket Polyglot phrase book that I'd voted least likely to be useful suddenly came into its own, as I was able to announce to the company: "El tren ha descarrilado."

In that case what had happened was not obvious from the noise. In our case it must be. Our crash needs a few changes. First, the listener must be prepared. If the sound effect of constant running has been there all along try to alter its quality very slightly, and lift it in volume. If we want to pile on the agony at this stage, add a metallic scream of braked wheels and possibly a hiss representing the vacuum system in operation. As a final preparation for the crash put in a wait-for-it dip in the volume—such a dip also helps to separate the preliminary sounds from the crash.

The impact sound will have to be constructed according to the principles outlined for the gunshot—with the difference that it must have heavy metallic coloration. To follow, a few additional clunks at lower level and with different coloration will be needed; also a few distinctive tearing-ofwood sounds and heavy thumps, spread irregularly in time, but with more separation towards the end. Add also the heavy hiss of escaping steam, possibly after a slight pause.

At this point I have a confession to make. And this is that for once I'm not writing from experience: I've neither made up a rail crash in this way nor seen it done. True. I have made a car crash according to roughly similar principles and that worked well, but not a rail crash. In fact when I wanted one recently to go with a still of a splendid artist's impression of the Kentish Town collision of (I think) 1867, I turned to the BBC recorded effects library. Unfortunately, however, the best they could offer was not as good as I could have wished, but there was no time to make or find any alternative.

It would obviously take a great deal of both patience and equipment to get a good sound. But if any reader cares to try it he may have the satisfaction of knowing that

few professionals have made a success of it.

On the other hand if there's anyone who thinks this is all really too easy, he could try building a family of crashes, trying to anticipate variations in the possible demands made by a script. Include a funny one, that would fit into a comedy show situation leading up to the phrasebook gag, "Senores e Senoras, el tren ha descarrilado."

### A lone tape recorder is not enough

(Continued from page 349)

recordist. It enables him to combine the signals from two or three microphones and direct inputs on to one track of tape. With a mixer he really assumes the role of the sound engineer. If he is recording a group he can, by manipulating the controls, maintain the correct balance between singer, electric guitar player, drummer and bass player. If he is recording a wedding he can pick out the responses of the happy couple, the majesty of the organ, and the singing of the choir, independently, or mix in one with another.

When investing in a mixer you are strongly recommended to buy an electronic model. There are cheaper jobs on the market costing only a pound or two. These consist merely of two or three volume controls, and the results obtained are not to be compared with those of the precision made electronic apparatus—which, alas, costs considerably more.

The speaker in an average sized recorder is fairly small and, accordingly, the reproduction necessarily restricted. Try plugging a good speaker into the extension sockets of your machine and you will be surprised at the improvement in quality. Your recorder has put the signal on to the tape, but the internal speaker is incapable of reproducing it to its full value. A good extension speaker does just this. But be sure the speaker impedance matches the output of your

recorder. Your dealer will advise you on this.

Microphones, too, should claim your attention. Although the microphone provided with your machine is no doubt adequate, it stands to reason that a really good microphone costing around the £20 mark is going to make a vast difference to the quality of your recordings. Here again, consult your dealer before buying.

Returning to the other end of the scale again for a moment, did you know that for a pound or so you can convert your tape recorder into a radio? A radio jack plugged into the microphone socket does the trick and, of course, if you wish you are able to record the programme while listening to it.

No doubt, in due course, you will be considering combining tape with cine or transparencies, and you will now begin to wonder which is the accessory, the tape recorder or the various pieces of ancillary equipment you are gathering around you. And what wide vistas would open to you with two tape recorders, not to mention a battery model for location work!

As you were warned at the beginning of this article, if you are a true amateur recording fiend you will be continually reaching for your cheque book. You will, however, be mighty pleased with the improvement in quality you are achieving by the acquisition of your bits and pieces, not to mention the widening horizons you will be witnessing.

Oh no, a lone tape recorder on its own is not enough!

### Learning to answer the phone with a tape recorder

### By H. CHARLES

LARGE commercial organisations which aim to keep on good terms with the public find it is essential to have a first-class telephone service staff. They must be intelligent, have a flair for the work, and be well trained in using the telephone. A lot of harm can be done to the prestige of a firm if incoming calls are not well handled; every reader must, at some time or other, have had aggravating experiences of indifferent service to inquiries made by telephone.

I work for an organisation that is fully aware of the danger of poor telephone representation and all employees engaged on dealing with inquiries or complaints are given special training.

For this type of course we have produced at our training centre a number of recorded telephone conversations on tape which are designed to stimulate group discussion, as well as a talkie filmstrip on the technique of using the telephone and making and receiving calls. Part of the course is devoted to the commercial aspects of our organisation and the necessary technical information which the trainee must have in order to be able to do the job.

After each trainee has heard her own voice the rest of the time is spent on the practical use of the telephone by the trainees themselves. To get the maximum benefit from the exercise, we use two telephones on a closed circuit, with an amplifier and loudspeaker, and a tape recorder connected into it. Thus it is possible for the telephone conversation to be overheard and recorded.

We use a classroom which has a small annexe with a kiosk in it for the incoming calls, equipped with a telephone, chair, table and writing pad. A trainee is detailed to man the kiosk and the instructor makes the call from the classroom where the rest of the group is sitting listening to the conversation over the loudspeaker.

The calls are typical of the work they will be doing eventually, and are intended to test the ability of the trainee in giving accurate information in a pleasant, efficient and helpful manner.

During the conversation, the trainees in the classroom are expected to make notes of any points of criticism they would like to make during the discussion which will follow at the end of the call. When the "customer" has rung off, the trainee rejoins the group and produces a written message which is checked for accuracy.

Then follows a general discussion when points are raised regarding the trainee's manner, approach, and attitude towards the "customer." This discussion is usually brisk and constructive, but frequently there is divided opinion among the group as to what was actually said, and it is at this time that the tape recording is played. The trainee is often surprised to hear what she said and how she said it, and hearing herself in action helps her in making an assessment of her own efforts.

As the exercises proceed, with everyone in the group taking part, the standard of the telephone technique improves, and at the passing-out test at the end of the course the results are usually very good.

### UNIMIXER

mixing unit is an indispensable accessory for good quality tape recorders if owner's ambition extends beyond speech and solo performance recordings to small orchestra, organ-accompanied choir, theatrical, sound effect recordings. (9 gns.).

Join AUDIO SUPPLY ASSOCIATION (7s. 6d. p.a.) for free advisory service on audio equipment and for special terms of supply. Your inquiry may save you precious time and (of course) money.

60 page photographically illustrated (non-advertising) catalogue of latest high-fidelity equipment and accessories 4s. 6d. (post free).

We are also noted for producing high quality LP records from your precious tapes and for publishing records for fund raising.

SOUND NEWS PRODUCTIONS
10, CLIFFORD STREET, NEW BOND STREET, LONDON, W.I. REG 2745

### TUTOR-TAPES AVAILABLE AT REDUCED PRICES



Elementary Courses—£2 10s. (3¾ i.p.s.)

Comprehensive Courses—£5 (34 i.p.s.)

Prices include one copy of handbook

Full details sent on request. Free demonstration at our premises.

TUTOR-TAPE CO. LTD.

2 REPLINGHAM ROAD, LONDON, S.W.18 (Opposite Southfields Station) Tel: VAN 8787

### An important tape recording conference

JOHN BORWICK reports on the "International Conference on Magnetic Recording" held recently at the Savoy Place headquarters of the Institution of Electrical Engineers and organised jointly by the IEE, IERE, and IEEE.

NO less than 64 papers were presented at this Conference which was probably the most important recording symposium ever held, and which I attended in company with some 400 delegates from 14 countries. Mr. Quintin Hogg, Minister for Science and Education, formally opened the Conference, and then it was "brows knitted" for five days of technical talk and discussion.

Many new techniques were described and, while they were more directly interesting to professional engineers (in television and industrial recording as well as sound), we shall not doubt see the effects of these deliberations spreading out as ripples on the surface of domestic tape recorders too.

#### TAPE IN BROADCASTING

The BBC contributions gave an idea of The BBC contributions gave an idea of the huge scale of tape operations in broadcasting. It seems that about three-quarters of our sound radio and TV programmes now come from magnetic tape, and more than eighty per cent of recorded programmes, require editing, five joints per tape being the average.

The BBC runs a tape reclamation service, using special machines to locate splices and other flaws which an operator can cut out and reweld. It appears that one operator can reclaim about £160 worth of tape a week, and the total value of tape

of tape a week, and the total value of tape reclaimed in 1963 was £63,384. As my own contribution to these statistics, I have just worked out that this corresponds to 21,8621 miles of tape. And this is just the tape they manage to salvage and plough back into the

system.

The BBC's own design of bulk eraser was also described. This looks for all the world like a chip fryer, with its perforated rollback lid. You simply pop the tapes under this lid, still in their cardboard boxes, and they are erased in fifteen seconds. Bulk erasing is the final stage in tape reclamation, and is also carried out on all tapes not being and is also carried out on all tapes not being held in "archives," as a part of the copyright contractual agreements at the end of a stated period from recording.

We also heard of a new BBC system

for automatic stop and sequential control of tape reproducers. Much use is made of short tape inserts in radio and television programmes, to supply sound effects and incidental music or speech, and it is often necessary to cue in several sounds simultaneously or find a new cue in double quick

The new device first evolved relied on the reflection of a light beam from small pieces of metal foil strip (of the type often used for automatic stop on domestic recorders). A special assembly consisting of a lamp and a cadmium sulphide cell is mounted on the tape path, and effectively stops the tape after tape path, and effectively stops the tape after each insert, while leaving the operator free to concentrate on starting other cues in time with the production. The next insert on each tape is automatically brought to rest ready for cueing in when required.

But an important advance on this technique has now been pade. By scraping

nique has now been made. By scraping away a short portion of the oxide coating, it away a short portion of the oxide coating, it is possible to direct a bright light through the clear base film and so get automatic stop action during fast winding, if required, and in addition activate an insert counting mechanism. The stop action is inhibited during searching for a given insert, the operator running the tape forward or back through as many digits on the counting through as many digits on the counting mechanism as he knows are necessary.

#### EDITING WITHOUT CUTTING

A delegate from Netherlands Radio described a fascinating system they have developed for editing sound tapes without cutting. The first reason for this research was to avoid the wastage of tape caused by normal cut-and-join editing, but they have found that the new technique has reduced the editing time per hour of real programme from twenty to about 4.5 hours.

The method implies the dubbing or copy-

ing of tapes, of course, and uses a very accurately driven stroboscope disc. The procedure to cut some words out of a sentence, for example, is roughly as

A copy is made of the whole sentence from Machine A to machine B.
 Machine A is set to the first word after the cut, and B to the last word before the

3. Both tapes are wound back a certain number of turns of the strobe disc, say five.

4. Both machines are started in Replay and, after five turns of the disc, B is switched to record. Tape B then carries the edited version as required.

There are other refinements, such as a tape lifting device that moves the tape smoothly on and off the erase and record heads, and special circuitry to eliminate clicks on switching on and off.

#### EQUALISATION

The subject of equalisation, to counteract the inherent frequency distortions in magnetic recording, was discussed by a delegate from French Radio. At present, as most readers will know, various standards exist and though the differences are small they make it difficult to interchange tapes between Europe and America, etc. Expressed as a time constant the slope of the replay as a time constant, the slope of the replay characteristic for  $7\frac{1}{2}$  ips is 50 microseconds (American—NAB), 100 microseconds (European—CCIR and BSI) and since 1962 there has emerged a new European standard of 70 microseconds (IEC and CCIR).

The French delegate made a convincing plea for a universal 50 microsecond standard, to give the best compromise between background noise and saturation distortion. This gave rise to a wide-ranging discussion Inis gave rise to a wide-ranging discussion from the floor, though we must wait to see whether one standard characteristic will ever be agreed. For 3½ ips, where a 200 microsecond replay slope has been unofficially in operation, the IEC recommendation (and DIN Standard No. 45513) is 140 microseconds.

#### TELEVISION RECORDING

Video recording had an important place Video recording had an important place at the Conference, and a number of new TV recorders were on permanent display. No domestic TV sound-and-vision recorder has so far appeared, following the brief demonstrations of the Telcan machine some months ago, but at least Philips broke through the £1,000 price barrier at the Conference. Their new recorder is directed at the increasing outlets for closed-circuit telethe increasing outlets for closed-circuit television in industry, banks, hospitals, police, security and even babysitting.

It uses one-inch wide tape, running at 7½ ips and has a single record/replay video

head on a rotating drum. The turning speed is fifty revs per second, so that a complete picture frame is recorded on each slanting track.

This helical scanning method was used on the Japanese Sony TV recorder at the Conference too, and of course on the portable video recorders marketed by Ampex of America. It means that you can do something with a TV tape machine that you cannot do with sound. If you stop the tape, but leave the drum rotating, you can actually keep viewing a single frame for minutes ally keep viewing a single frame for minutes at a time. Or you can move the tape slowly forward and back and single out any part of the recorded picture you like. This stop and slow motion facility on replay is very useful for studying x-rays, machine pro-cesses, etc. And it is in sharp contrast to our ordinary sound recorders, where if you stop the tape, the sound stops too!

The Ampex team were well represented in the papers presented at the Conference, as befits the originators of simultaneous recording of sound and vision. Indeed, in the week preceding, I had attended another four-day Conference organised by Ampex themselves, to which they had invited over 100 representatives from all over Europe.

Clearly these are stirring times amongst the professional makers and users of magnetic tape. And equally clearly we shall see in turn their effects on the domestic recording scene.

### FRANCIS OF STREATHA

#### NOW IN STOCK-THE NEW B. & O. STEREOMASTER \*Telefunken 97 Stereo... \*Telefunken 98 Stereo... superlative instru-Truvox R.92 2 Tr. Recorder RD.94 4 Tr. Recorder PD.93 2Tr. Deck PD.95 4Tr. Deck PD.97 2Tr. Stereo Deck PD.97 4Tr. Stereo Deck Vortexion WVA Vortexion WVA Vortexion WVB Wortexion CBL 69 gns. 69 gns. 59 gns. 59 gns. 79 gns. 79 gns. £93.13.0 £110.3.0 \*Brenell STB/I Stereo. Brenell Mk.V.Model M Brenell Mk.V.Series 2 Cossor 4 Tr. 1604 2Sp... Cossor 4 Tr. 1603 Elizabethan Popular ... Elizabethan LZ.29 ... 88 gns. 69 gns. 39 gns. 62 gns. 28 gns. 23 gns. Cossor 4 Tr. 1603 28 gns. Elizabethan Popular 23 gns. Elizabethan LZ.29 38 gns. \*Ferrograph Series V 85 gns. \*Ferrograph 422 or 424 110 gns. Fidelity Playmaster 2Tr. 20 gns. Fidelity Major 35 gns. Grundig TK6 65 gns. Grundig TK14 35 gns. Grundig TK18 Magic Ear 39 gns. Grundig TK18 Magic Ear 39 gns. Grundig TK40 75 gns. Grundig TK40 75 gns. Grundig TK41 75 gns. Grundig TK41 75 gns. Grundig TK41 75 gns. Fundig TK40 75 gns. Grundig TK40 75 gns. Fundig TK40 77 gns. 33 gns. **BATTERY PORTABLES** \*Butoba MT5 ... Philips Portable Clarion Phonotrix \*Fi-Cord 202 ... 66 gns. 19 gns 66 gns. 26 gns. 26 gns. 47 gns. 93 gns. 26 gns. 36 gns. Stella ... ... ... Stuzzi Memo-Cord ... Loewe Opta 414 Bt./Mns. Uher 4000/s ... ... Cossor ... Sanyo •Microphone extra 000/s ... ... Also Decks by Brenell and Wright and Weaire MAINS POWER PACKS Philips, Cossor, Stella... £5.12.0 Uher 4000 \*Tandberg Series 7 ... \*Telefunken 85 de-luxe 93 gns. 83 gns. 69 gns. TAPE TO DISC SERVICE

### LEADING STOCKISTS OF EQUIPMENT FOR

### TAPE and HI-FI

. . . and NO EXTRA FOR CREDIT TERMS

- \* Minimum Deposit
- ★ No Interest or Service Charges on H.P. up to 18 months
- \* Free Service during Guarantee Period

Prices subject to alteration as announced by manufacturers

### MICROPHONES, MIXERS etc. MICROPHONES, MIXERS etc. Grampian Reflector ... £6.15.0 Grampian Ribbon ... £11.10.0 Grampian DP/4 Dynamic £8.0.0 Lustraphone Ribbon ... £7.17.6 Lustraphone LFV/59 ... £8.18.6 Simon 'Cadenza' Ribbon £10.10.0 Reslo Ribbon ... £10.2.0 Reslo Pencil Ribbon ... £8.0.0 A.K.G.D.19c.Mic. £17.10.0 A.K.G.D.19c.Mic. £17.10.0 Simon 'Cadenza' Ribbon £10.10.0 Reslo Ribbon ... £10.2.0 Reslo Pencil Ribbon ... £8.0.0 A.K.G. Stereo D.77 a Low Z £15.10.0 A.K.G. K.50 Headphones £7.10.0 Grundig Stereo Mixer £2.7.6 Microphones by ACOS. and TSL 3 Channel Mixer £2.7.6 Microphones by ACOS, and TELEFUNKEN All Walgain Products. Brenell and Eagle mixers. Philips Pre-Amp £6.10.0

TAPES & ACCESSORIES
Standard, Double Play, Long Play and
Triple Play in all sizes by all leading makers.

- Defluxers by Walgain, Wearite.
- Pre-recorded Tapes by Columbia, H.M.V., Saga, Music on Tape, etc.

Bond and E.M.I. splicers. Matching transformers, sockets, etc.

### -Hi-Fi Dept.-

- AMPLIFIERS
   Quad Scott Chapman
   Tripletone Aveley Leak
   Rogers Armstrong B. & O.
   H.M.V. Pye Eagle
- TUNERS by Quad Rogers B. & O. Chapman Leak Armstrong Pye H.M.V. Tripletone
- LOUDSPEAKERS
  Quad Pye W.B. Wharfedale
  Goodmans MK.II Tannoy Leak
  Lowther Kef Rogers Mordaunt
  Elac Eagle Kelly Mini
- MOTORS, PICKUPS, Garrard Tannoy
  Goldring-Lenco Connoisseur
  Shure Decca Stereo
  A.D.C. Decca "Deram"
  Philips Acos Ronette B. & O.
  E.M.I. SME Mk. II Ortofon Thorens Pickering Eagle BSR

All types of Diamond and Sapphire styli, stereo and mono. Microlits, Garrard, Goldring, Acos Pressure Gauges; Disc Prenner, Acos Dust Bag CABINETS Record Housing

Please note our only address as below

### 169-173 STREATHAM HIGH ROAD, LONDON, S.W.16

Between St. Leonard's Church and Streatham Station

STReatham 0466/0192

### TAPE RECORDING YEARBOOK 1964

The latest edition of the ever-popular TAPE RECORDING YEARBOOK is now on the bookstalls, or available direct from the publishers using the form below.

### CONTENTS INCLUDE

★The only available up-to-date catalogue of every tape recorder on the market with full specifications, price, etc. plus photographs.

\*A review of tape developments during the past year

\*A chapter on the basic facts concerning tape recording

\*Technical, creative and organised activity


\*Glossary of technical terms, "at-a-glance" tabulated catalogues of microphones, radio tuners, mixer units and associated equipment

\*Manufacturers, dealers and club secretary addresses

### PRICE 7s. 6d.

	7, Tudor Street, London, E.C.4.
Please send me	copy(ies) of Tape Recording Yearbook 1964 at
7s. 6d. a copy(includ	ing postage) (\$1.25), I enclose remittance herewith.
Name	Address

DOCT MONAL TAPE Recording " Magazine "



# Dramatape miscellany

### By PERSPECTIVE

WATCH the actors on a stage. They light cigarettes and mix drinks . . . these simple actions are known as "business."

For dramatapes, business can only be audible — hence the term "audible business." As a dramatape producer, you can often invest a play with "audible business" and bring it to life. But it's best if you practise "lining up" this business before the winter production-session.

Start by recording simple actions if you're a newcomer: winding a clock, filling a hot water-bottle, sharpening a pencil. You'll be surprised at the surplus noise you create. A struck match, for example, will often suffice for "lighting a pipe." We don't want your rustling sleeve and jingling pockets! That's why ordinary "stage action" is generally unsuitable for drama-in-sound. You'll soon appreciate this when you decide to include slightly more complex business.

He crosses the room to sideboard. He pulls a cork, pours a drink and returns.

Typical, isn't it? But what happens if you

perform such business as if on a stage?

Well, listen to the playback . . . the footsteps, perhaps, are marvellous. But the cork-pop is a shade too soft. And, inexplic-

ably, the drink-pouring is far too loud!

In short, all the sounds are in disparity to each other—unless you're very lucky. Also, there are too many sounds: you only need about one-third. You should, therefore, modify "stage action" if you want to

produce perfect dramatapes.

Begin like this. Select a strict minimum of sounds to convey the action. "Pouring a drink," for example, might need a mere six units of sound. Write them down as a numbered list: (1) Footsteps to sideboard; (2) Twisting corkscrew; (3) Cork-pop; (4) Drink poured; (5) Bottle put down; (6) Footsteps returning.

Now make your first recording of the plot. (In theatrical jargon, your list is called "a plot.") Take your time. Pause as long as you like between your actions. Surplus tape can always be cut out afterwards—a truism I can't hammer home too often.

But don't try to be too clever. Be content to start with ordinary "stage action." You can then modify it in successive "takes." So listen carefully to this first recording and analyse the disparity on an audition chart. This has three columns for "correct modulation," "too loud" and "too quiet." Each unit of sound, as heard, is entered in its appropriate column.

Ideally, all six units should run down the first column. Your job is to transfer them to it—one by one. Consider each unit as a recording in itself, each requiring (possibly) several "takes." Apply to them the different methods of achieving correct modulation. You have a choice of four. They are:
(a) adjusting the gain-control; (b) adjusting the microphone-distance; (c) adjusting the acoustics; (d) modulating the sound-source (i.e., pouring the drink into a small glass).

Finally, splice the best "takes" into place—and cross out the units as you successfully transfer them. Your reward: pleasure in an artistic exercise. You'll also know, from the data, exactly how to line up the business for the subsequent production.

But results are always a compromise, depending on conditions and equipment. A cheap crystal microphone, for example, can't reproduce certain sounds with fidelity. But an audition chart does help to minimise (and exploit) its deficiencies.

And no matter how good your equipment, an audition chart serves a principle you can't ignore. All sound-effects should be constructed in logical order.

Or do you think this too fanatical? Do you prefer to rattle the cutlery and hope for the best?

### TALK IS ON DRAMATAPE

I'm now arranging my first lecture series, on a small scale, for the coming winter. I shall widen its scope, if successful, subject to the exigencies of work. I've already been obliged to rent an attic as a sort of dramatape bureau! One room overlooks the sea and is quite bohemian—here I bury myself each night to prepare slides and gadgets.

Of the groups I shall visit, however, I'm afraid there won't be any tape-clubs. None of them, to date, has responded to my offer (July issue) of a lecture. Does this confirm my view that tape-clubs are not interested in dramatapes? Possibly they are more committed to social work; and their interest, outside this, is in maintaining their equipment.

All the response, in fact, is from sources already known to me. And here's the curious thing. Drama groups express an understandable interest. But I'm astonished by the interest shown by almost all my cine acquaintances.

Dramatapes and cine can certainly go hand-in-hand, as I suggested in the Cine Camera of October last year. But the cine man's interest is chiefly aroused by aural mime. He welcomes a lecture on the subject and sees it as a separate hobby. This gives me much food for thought. Do sound-effects, as a hobby, belong primarily to the world of cine?

Despite this suspicion, however, I hope next year's tape-clubs will discover an interest in making aural mimes. It's a most absorbing pastime, second only in fascination

to making dramatapes.

The sketch "Oh, Sir Jasper!" (May issue) has puzzled many people, owing to the disceffect printed before the opening line. Needless to say, it shouldn't be there. My apologies.

### Two-minute tape sketch by David Haines

THESE monthly sketches are not necessarily complete in themselves. Mostly, they're portions from longer sketches. The intention is to give you a basic idea to work on. "The speaker," for example, can be old or young, male or female. Build extra dialogue for him by rehearsing extempore.

You only need three sound-effect discs—HMV 7FX7, HMV 7FX8, HMV 7FX12. The "tearing" effect is *made spot*—simply tear off a strip of emery cloth.

### AT THE GARDEN FETE

[Open-air applause rises and subsides.]
Speaker: (brightly, close - microphone)
Thank you, ladies and gentlemen. I have
much pleasure in declaring this garden fête
well and truly open. [distant thunder] I must
say, the weather doesn't look too promising.
Still, it's very nice to see such a splendid
turn-out—sales of work, penny bazaars and
a fair amount of donkeys. [thunder, nearer]
You people really are the backbone of the
party, especially, if I may say so, in this
particular area—which is, of course, my—
ah—constituency. [thunder, very near] So do

spend as much as you can. It's all in a good cause, remember. Ha, ha! [thunder overhead] My goodness . . did you see that flash? Must be right overhead. I wonder if it's going to rain? [drumming rain begins] Oh, what a shame! I wonder if we should adjourn to the marquee? Is there a marquee? [dramatic tearing of canvas, followed by gigantic thunder] Oh, no marquee. Well, perhaps one or two of you ladies would like to share my umbrella? [immediate ripping of cloth, plus savage clap of thunder] Oh, no umbrella. . . .

# CITY & ESSEX BRITAIN'S FINEST TAPE RECORDER REPAIR SPECIALISTS RECORDER CENTRES 228 BISHOPSGATE, ECZ • 2 MARYLAND STATION, STRATFORD, EIS • 205 HIGH ST. NORTH, EAST HAM, E6





### **SABAFON TK230-S**

### By John Borwick

THE Sabafon TK 230-S is a full stereo/mono, four-track recorder with the popular speeds of  $7\frac{1}{2}$  and  $3\frac{1}{4}$  ips. Its price of 95 guineas puts this new machine in the class favoured by serious tape users and critical lovers of recorded music. But I would say that the handsome design, the high standard of technical performance and the versatile choice of record/replay facilities will give the owner a pride of possession that fully justifies the cost.

The name of SABA will not be new to many readers; some earlier recorders and the Saba Regiemixer have been imported for years. The "Schwarzwälder Apparate Bau Anstalt" originated as clockmakers over a hundred years ago, and have now made arrangements under the name of Saba Electronics Limited to introduce a range of high fidelity radiograms, etc., into the UK.

#### LAYOUT

All the controls on the Sabafon TK 230-S, except the speed selector/mains switch, are arranged on a matt metal platform forming the front half of the deck. Push keys are used for all functions, the symbols being covered in clear plastic to avoid wear, and these are flanked by a pair of dual concentric knobs for volume, mixing and mode selection.

The inner left-hand knob controls the recording level from pick-up (Phono) or the second track during trick recording; and the outer left-hand knob selects playback or one of several record modes. The inner right-hand knob controls the recording level from microphone or radio; and the outer right-hand knob is for loudspeaker volume

during record or replay. The push keys give the usual play, stop, fast wind and rewind conditions, there being extra keys for "Pause" and record safety lock.

Track selection is also by keys and, although the conventional layout of the four tracks is used, they are numbered 1, 4, 3, 2 instead of the 1, 2, 3, 4, reading from the top of the tape which is usually adopted on British machines.

The three-digit tape position indicator has a re-set to zero slide switch; and another slide switch symmetrically placed alongside



the magic eye level indicator is a top-cut tone control. Spinning tape guides are fitted, and another unusual but valuable feature is a tape cleaning pad which bears against the coated side of the tape during fast winding. You may judge the usefulness of such cleaning from the fact that I found a considerable quantity of oxide dust had collected on this pad (instead of on the heads) after two or three weeks of normal use. The measured fast wind and rewind times were within the claimed times, being 3 ft. 18 in. and 3 ft. 43 in. respectively for the 1,800 feet spool of long play tape supplied.

#### CONNECTIONS

Continental five-pin sockets are used for all inputs, wired to cope with stereophonic recording as well as mono from all sources. Recording from a record player via the Phono socket for instance, the two pick-up or pre-amplifier outputs for stereo will automatically be recorded in stereo if you push down both track selector keys. On the other hand, a mono disc or the output from a mono pick-up will be recorded on one track (or simultaneously on two tracks if you wish) according to which track selection you make.

It is the same for recording from radio via the radio socket, though the circumstances in which you will have a twin stereo radio signal are limited at present to the BBC experimental transmissions.

There are two microphone sockets, to allow you to record from a pair of mono microphones for spaced stereo or simultaneous mono on two tracks. But each socket is wired for stereo, so that you can plug a stereo microphone into either socket, the only difference between the two being that the left and right channels are wired in the reverse sense.

Three-pin reversible sockets are fitted for left and right external speakers; turning the plug enables you to mute the internal speaker or not as required. The output power is greater than one usually finds on portable tape recorders. A pair of ECL8000 valves in each channel gives ten watts mono or 5+5 watts stereo. The two 6 x 3½ inch elliptical built-in speakers are mounted at opposite sides of the chassis.

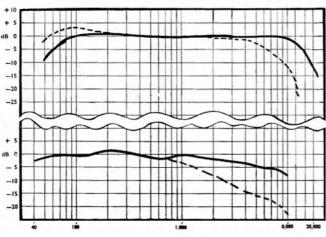
They give acceptable reproduction on mono, and it is possible to get a fair stereo effect by standing the recorder in a corner of the room so that the sound bounces forward off the two walls. But for better stereo, and to do justice to the wide frequency response of the machine, separate loudspeakers, of as good quality as you can afford, are obviously desirable.

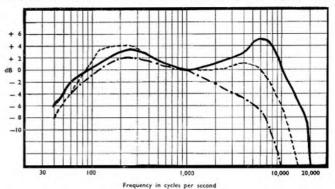
Even adding one hi-fi loudspeaker is a vast improvement, as I discovered, muting the appropriate internal speaker. It is then possible to space the speaker and recorder for stereo; but I naturally found that adding a second matched speaker, suitably positioned, gave the best reproduction of all.

There is an auxiliary output on the radio socket, to permit recording and playback via a radio, many Continental radios and radiograms being fitted with special sockets for this purpose (British manufacturers please copy).

### VERSATILE

The mixing and trick recording possibilities on the Sabafon TK 230-S are extremely versatile. The two control knobs allow you to mix any inputs to the microphone or radio sockets with the phono input. And





Left: Sabafon TK 230-S. Fig. 1 (top) Record/replay response via radio socket. 7½ ips ——; 3½ ips - - . Fig. 2 (bottom) Replay response, via socket, at 7½ ips. Tone switch in: - - . Above; Fidelity Playmaster Major. Record/replay response at 7½ ips ——; 3½ ips - - .; and 1½ ips — . —.

the latter can also be fed, for example,

from another tape machine.

If you are nervous about getting the right balance between music and speech, say (or perhaps one of the sounds is one that you cannot repeat), you can, of course, make the recording on twin-track. Replaying both tracks simultaneously will let you hear the mixed effect and, if there is some mistake, you simply rewind the tape and correct

the second track.

A "Pb" position on the selector switch allows you to listen to one track on headphones or loudspeaker while recording the other. This gives plenty of scope for recording soloist and accompaniment separately, etc.

But there is a multi-playback device which extends the possibililities even further. You can re-record the second track on to the first track, superimposing it on the first recording, while you monitor on the loudspeakers and control the volume as necessary. You now have both recordings blended on track 1, and you can then make a third synchronised recording on the second track (erasing No. 2). This can then be superimposed on track 1, and so on.

#### PERFORMANCE

I put the machine through an exhaustive series of recording tests in all the above modes, using a selection of amateur and professional microphones. The operations were easy to perform, though a fair supply of different connecting leads is necessary. The quality of reproduction was excellent. The inherent lack of bass, which must be a feature of all built-in speakers on portable recorders, meant that recordings sounded slightly top heavy. But this soon disappeared when external speakers were used. Background noise is inaudible on normal listening, indeed the gaps between musical passages produced the best "silence" I have heard on any machines reviewed for this magazine. It is also to the credit of the mechanical precision that wow and flutter have been reduced below the level at which they can be detected on music.

I checked the frequency response in the usual way. Fig. 1 shows the record/replay performance plotted by recording and reproducing tones from a test oscillator via the radio socket. The responses at 7½ and 3½ ips are shown and are seen to be effectively flat over a very wide range. The tone key is not included in the signal sent to the low level radio output (nor is the volume control, so that one employs the controls on the radio when replaying in this manner) therefore I also show in Fig. 2 the replay response obtained at one of the external speaker sockets (loaded with 7.5 ohms) when reproducing E.M.I. test tape TBT1.

To sum up, the Sabafon TK 230-S is well designed and capable of good quality reproduction of mono or stereo. The multi-track recording facilities make the machine very flexible in use and suitable for the serious recording enthusiast.

#### MANUFACTURER'S SPECIFICATION

Speeds: 7½ and 3¾ ips. No. of tracks: Four.

Maximum Spool Size: Seven-inch.

Magnetic Heads: Standard quarter track giving mono, stereo, or simultaneous two track recording and playback.

Power Supply: Switchable 117/220/240 volts AC

Audio Output Power: Ten watts mono, 5+5 watts stereo.

Frequency Range: 40-20,000 cps at 7½ ips, 40-15,000 cps at 3\frac{3}{4} ips.

Inputs: Microphone (0.1 mV/200 ohms); Radio (10 mV/100 K ohms); Pick-up (200 mV/1 M ohm).

Wow and Flutter: ± 0.15 per cent at 7½ ips;  $\pm$  0.25 per cent at  $3\frac{3}{4}$  ips.

Signal-to-Noise Ratio: 48 dB.

Dimensions:  $16\frac{1}{4} \times 14\frac{1}{2} \times 7\frac{1}{2}$  inches. Weight: 30 lbs.

Accessories included: seven-inch spool of long-play tape, empty spool, two-pin mains plug, spare fuses, pad for cleaning heads, speaker plugs and fine-pin microphone/ radio lead.

Price: 95 guineas.

Distributors: Saba Electronics Limited, Eden Grove, Holloway, London, N.7.

### FIDELITY PLAYMASTER MAJOR

### By H. Burrell Hadden

THE Fidelity Playmaster Major is a moderately priced mains-operated tape recorder, housed in an attractively styled wooden case with a grey leather cloth finish. Its dimensions are 19½ x 16 x 8 inches, and it is quite easily portable. The machine will accept tape reels up to seven inches in diameter, and will operate at three speeds,  $7\frac{1}{2}$ ,  $3\frac{3}{4}$  and  $1\frac{7}{8}$  ips.

This recorder operates on the four-track principle, and using the slowest speed, 17 ips, and a full reel of double-play tape,



over sixteen hours of recording are possible. Fast forward and rewind are provided, and a seven-inch reel of standard tape (1,200 ft.) took three minutes and ten seconds to rewind. The rewind was tight and even, in my view a much more important consideration than high

The amplifier has four valves and one transistor, and delivers five watts into the 9 x 5inch elliptical loudspeaker, for a total mains consumption, including the deck, of ninety watts. The mains lead is stored in a large compartment at the rear of the machine, accessible by the removal of the whole rear panel, which is held on spring clips. The compartment is large enough to carry, in addition to the mains lead, the crystal "stick" type microphone, in its own clip, the lead for radio or gramophone input, and two reels of tape.

All the operating controls and input and output connections are accessible immediately the top cover of the machine is re-moved. They are all mounted on the deck

plate itself. Two input sockets are incorporated, one for the microphone having a sensitivity of 2mV, the other for radio or gramophone pick-up, with a sensitivity of 200mV, both at high impedance. Two output connections are provided, one for extension loudspeaker and the other enabling the output of the second half of the fourtrack head to be used-with an additional amplifier—for the playback of stereophonic tapes. Insertion of a plug into the extension speaker socket mutes the internal loudspeaker. An unfortunate omission is a socket to feed a high fidelity amplifier; I wonder why this was forgotten. The plugs for all these input and output sockets are of the small "phono" type.

The tape deck employed is the new BSR three-speed unit. This is operated by means of only three controls. On the right-hand side is the now familiar BSR joystick control, allowing for "play," "fast forward," and "rewind" conditions. On the left-hand side is a lever giving the "record" condition, and this has to be constrained in condition, and this has to be operated in conjunction with the joystick control to set the machine recording. Spring-loaded inter-locks are provided in order to prevent the accidental erasure of valuable tapes. tape position indicator is of the digital

type.

The amplifier controls are all arranged along the front edge of the deck plate, in a readily accessible position. From left to right, the first of these is the push-button track selector, and this is followed by the microphone gain control, used on record only. Next comes the radio/gram gain control for recording, which is also the playback volume control when the machine is reproducing. Thirdly, there is the bass tone control, operative on playback only, and with this is combined the mains on/off switch. Next is the treble tone control on playback, which operates as the monitor volume control on record. Lastly, there are two more push-buttons, which serve to switch in the superimpose facility. All the rotary controls are of the edgewise thumboperated type. Record level indication is by means of an easy to read, centrally mounted meter.


The Playmaster Major responded well to the usual series of practical and technical tests. The quality of reproduction of music was very good for a machine in this price range. The record/playback frequency response at the three speeds is shown in the accompanying diagram, the curves being taken at the setting of the tone controls which produced the most level response. The treble tone control produces a peak in in the response curve, and in each case I would have liked this peak to occur at a would have liked this peak to occur at a somewhat higher frequency, when an extended high frequency response might have been possible. In fairness, however, the makers do not make wild claims for frequency response, and the machine tested was well within their specification. The signal-to-noise ratio fell somewhat short of the specification, at 40 Db, but this is fairly good for a machine in this price range. good for a machine in this price range.

The microphone supplied with the machine is of the crystal "stick" type, and once again I have to say that the quality of the machine is rather better than that of the microphone. The combination should, however, give good results on speech, with a fair reproduction of music.

All in all, for 35 guineas, the Fidelity Playmaster Major is a machine that I can recommend for the newcomer to the art of tape recording, and a machine which can give very rewarding results.

Fidelity Radio Limited, 11-13, Blechynden Street, London, W.1.

# IS HALE YOUR TAPE RECORDER WASTED




The performance of a portable tape recorder is severely limited by the space available for its internal loudspeaker.


The connection of a high quality external speaker will reveal hidden detail in your recordings, and the Wharfedale PST/8 is an ideal choice.

This unique, patented enclosure design gives optimum results with Wharfedale 8" unit. Impedances are easily matched by fitting the WMT2 transformer, costing only 13/6.

Descriptive literature FREE on request including Cabinet Construction Sheet



PRICES—£10 10s. 0d. in a choice of polished walnut or mahogany veneers or oiled teak. Oak finish (light, medium or dark) available to special order. In whitewood £7 10s. 0d. Recommended units 8" Bronze/RS/DD 84/6 inc. 19/6 P.T. Super 8/RS/DD 134/2 inc. 19/2 P.T.



WHARFEDALE WIRELESS WORKS LTD. IDLE, BRADFORD, YORKS.

Tel. Idle 1235/6 Grams ' Wharfdel' Bradford

### De-flux your head!

By M. J. PITCHER

MUCH has been written in these pages, and elsewhere, about the need for clean recording and erase heads. Most readers will be aware of the

### Letters to the Editor

I READ with interest N. A. Bargery's article "Starting Tape" (March issue), particularly as I am familiar with the three

tape decks mentioned.

There is a fourth tape deck giving excellent results, especially with music at the lower speeds; namely the Planet U1. I use this deck now as a main recording source, and a Magnavox Studio for copying. The Planet is quite suitable for the Mullard C Pre-amplifier, and similar equipment to that mentioned by Mr. Bargery. I have been well pleased with its performance over the last eighteen months.

RON BARRINGTON.

Harpenden, Hertfordshire.

WITH great excitement I read in a recent issue of Tape that the BBC and Council for Nature are sponsoring a competition for recordings of natural sounds of British wild life. But I am very disappointed to learn that one of the conditions of this competition is that all tapes must have been originally recorded at a minimum speed of  $7\frac{1}{2}$  ips, and this must also be the minimum recording speed at which entries are submitted.

Many of us can manage to buy a battery/ mains model as a second as long as we are content with a maximum speed of 3½ ips, but battery/mains portables with a speed\_of 7½ ips costs from 66 guineas upwards. For many of us it is financially impossible to undertake such a large, additional expendi-

ture.

I live in a most beautiful country area where, within a radius of a few miles, wild life sounds can be heard in abundance, but life sounds can be heard in abundance, but these few miles also separate me from the nearest "power point," so instead of encouraging me, this challenging competition has left me disappointed and frustrated and I am wondering if any other enthusiasts are sharing my feelings.

MRS. JOAN SHOVELTON.

Chipping Campden,
Gloucestershire.

SHORTLY after taking delivery of my new Ferrograph 5A, the paint on the selector-switch control panel started to strip off whenever the plate was touched by finger nails.

I wrote to Ferrograph asking for some touch-up paint. They replied offering to send me a new plate, complete with Allen keys, and including full and precise instruc-

tions on how to fit it.

This I regard as being first rate after-sales-service and a very good example which could be followed by more than one firm of manufacturers.

PETER L. BASTIN.

Barbourne, Worcester.

dangers of bringing a permanent magnet near them and will ensure that moving coil microphones and loudspeakers are kept at a safe distance. The result of having a magnetised head is to impose noise on the tape in the form of an extra noise signal that was not present before the tape passed over the faulty head.

If the reader wishes to listen to noise produced in this way he should unwind a few feet of tape and draw it slowly over the pole piece of a magnet. On playback you will hear "DC noise," and it is this noise which a magnetised head produces.

If, like me, you have a recorder in the 65-guinea class you too may fondly hope that all will be well and your heads cannot become magnetised. Nothing can be further from the truth. The best commercial method of producing a magnet is to put the specimen of steel in a coil of wire and pass a current through the coil. This is precisely the arrangement we have in our recording heads. The high frequency bias and erase currents are there specifically to magnetise the heads. If they die away slowly the head is left demagnetised, but if they cease abruptly there is a very good chance that the head will be left magnetised. This results in DC noise being added to all tapes then passing over them during playback.

If therefore you find that a tape which at one time had very little background noise suddenly develops it, pause, stop, and con-sider. If your machine has a separate oscillator valve and can operate the loudspeaker whilst recording, the trouble should not be DC noise. But if your machine uses the same valve for both functions, so that you switch from record to playback in one

operation, beware.

Examination of the manufacturer's circuit diagram for my recorder shows that operation of the deck controls changes the connections to the output valve very abruptly from the recording to the playback condition. Other circuits using a single record/ playback button show the same thing, and all must leave the heads in varying states of

magnetisation. There is however a simple remedy. It works like magic. With your machine switched on, remove the tape, and depress the record button. There is now a high frequency current in the heads which you frequency current in the heads which you can reduce slowly to zero by simply switching the mains supply to the machine off. The oscillating valve produces a decreasing current during the time that its heater is cooling and the HT smoothing condensers are discharging, and this will very effectively de-magnetise the heads. The machine should not then be switched on for two or three minutes, and the stop button should not be depressed during that time: but for not be depressed during that time; but for heaven's sake (and the sake of your machine) don't go away without depressing it after the time interval.

Machines with two sets of heads, such as fitted in the Collaro Transcriptor, should have the de-fluxing process applied to each set of heads in turn. It would be good practice to carry out the procedure when switching off after every recording session.



In this feature you can check your nearest dealer who is a hi-fi specialist giving expert attention to tabe equibment.

### LONDON

### Lee Electronics

THE TAPE RECORDER & HI-FI AUDIO SPECIALISTS 400, EDGWARE ROAD, LONDON, W.2 London's leading Stockists of High-Fidelity and Audio Equipment. Many Bargains in new and reconditioned Equipment

SEND FOR FREE LISTS OF RECORDING TAPES, RECORDERS, AMPLIFIERS, ETC.

All Machines demonstrated for performance on Record and Playback. All leading makes of Hi-Fi equipment from stock

PADDINGTON 5521

- \* TAPE RECORDER HIRE
- ★ TAPE TO DISC 78 & LP
- ★ RECORDING STUDIO
- **★** TAPE RECORDER REPAIRS
- ★ SALES—EXCHANGES

### MAGNEGRAPH

1, Hanway Place, London, W.1. Tel.: LANgham 2156

### **★ PART EXCHANGES WELCOMED ★**

- ALL MAKES Hi-Fi and Tape Recorders supplied
- **★ PART EXCHANGES.** Terms 12, 18 or 24 months
- SONY Specialists. Full Range Stocked
- GUARANTEED Recorder Repair

### MAC'S CAMERA SHOPS LIMITED

250-252 KING STREET, HAMMERSMITH, LONDON, W.6 RIV 8581-2 Hours 9-6 Thursday 9-1

### YOUR LOCAL DEALER

### LONDON

### Masseys of sound

West London's Hi-Fi Tape Recorder Specialist
—Demonstration Room with Comparator

APPOINTED FERROGRAPH DEALER

### AT CHISWICK, W.4

Accessories, All Kinds—Servicing—Pre-Recorded
Tapes Mono/Stereo
121-123 High Road—10 a.m.—7 p.m.

◀ TEL: CHI 2082 ▶

(not closed for lunch)

### ---- SHEEN ----

#### TAPE RECORDER HI-FI CENTRE

— The Centre for —
FRIENDLY HELP—SALES—SERVICE
DEMONSTRATIONS ANY TIME—ALL PRERECORDED TAPES—STEREO—MONO
LANGUAGES—DANCE—JAZZ—SHOWS
CLASSICS, etc.—2 and 4 TRACK—STOCKISTS
OF ALL MAKES AND MODELS OF RECORDERS
AND HI-II—Add sound to your movies with
Synchrodek—WE ARE STOCKISTS OF
SYNCHRODEK
TERMS—EXCHANGES, ETC.

8 STATION PARADE, SHEEN LANE SHEEN, LONDON, S.W.I4 (Opposite Mortlake Station, S.R.) Showroom: PROspect 0985 10a.m.—7 p.m.

### WIMBLEDON'S

TAPE RECORDER CENTRE

Agents for:

FERROGRAPH, VORTEXION, SIMON, BRENELL, GRUNDIG PHILIPS, COSSOR, ETC.

GET IT TAPED THE EXPERT WAY

—By letting us install your apparatus

### TEL-LEE-RADIO

220 The Broadway, Wimbledon, S.W.19 LIBerty 4946

### **MIDLANDS**

-STOCKPORT-

### FAIRBOTHAM & CO. LTD.

47 Lower Hillgate STO 4872

FERROGRAPH, REVOX, TANDBERG, BRENELL, SIMON, TRUVOX, SONY, PHILIPS, MAGNAVOX, GRUNDIG, TELEFUNKEN

All models on comparison demonstration Evening demonstrations by appointment

### Tape records reviewed

### At last, sleeve notes with tapes



By Edwar Greenfiel

BRUCKNER. Symphony No. 4 (Revised Version). Vienna Symphony Orchestra conducted by Franz Konwitschny. WRC (TCM 52), 3\(^3\_4\) ips, mono, 29s.

Anyone who still thinks of Bruckner as a long-winded old bore and wants to be converted should certainly try this tape. This is the most approachable of Bruckner's symphonies, though not the shortest, lasting an hour as it does. The nickname "Romantic" may be misleading in that all Bruckner's symphonies are romantic and this no more than the others, but it may provide an added indication of its vivid contrasts and memorable ideas. For all his length, Bruckner, particularly in his first movements, is a great one for spreading a whole range of different attractive ideas before the listener. At first hearing they may sound disjointed and badly organised but repeated hearings show the essential strength and continuity behind the diversity.

Konwitschny gives a vigorous and convincing performance on this tape, not always quite as polished as it might be. The recording (from the continental firm of Ariola) is a little restricted but there is some background atmosphere to make amends. Bruckner made many revisions of his symphonies, and it is sometimes hard for the non-specialist to find out exactly which version is which, but Konwitschny uses the revision of 1889 which was published during Bruckner's lifetime.

The note by Peter Gammond is most helpful, and I hope other companies issuing tape will follow WRC's new example of giving the sort of information a disc would have on a sleeve-note.

WALTON. Shakespeare Film Scores for Henry V, Hamlet, Richard III. Philharmonia Orchestra conducted by Sir William Walton. Columbia (TA-33CX 1883), 33 ips, mono, 40s.

Walton's collaboration with Sir Laurence Olivier on his three Shakespeare films produced some of the most attractive and memorable film music ever written. These extracts stand up remarkably well on their own, not exactly for musical argument but certainly in their colourfulness and immediate attraction.

The Henry V music was the first written, and that remains the most strikingly memorable with the atmospheric music to go with the shots of the Globe Playhouse, the touching passacaglia for Falstaff's death, the charge and battle of Agincourt and the final rousing chorus on the Agincourt Song. The one disappointment here—apart from the lack of Olivier's voice in the relevant

places—is that the terrifying sound of arrows being fired in a concerted volley has not been reproduced as it was on an earlier recording.

The Hamlet Funeral March, a magnificently stately ending to the film, sounds even better when people are not rushing for cinema doors around one, and the Richard III music, though it has passages of self-imitation, again has the attraction of the best ceremonial light music. The recording—of very recent vintage—is first-rate with a very good transfer.

HANDEL. Water Music complete. Bath Festival Orchestra directed by Yehudi Menuhin. HMV (TA-ALP 2028), 33 ips, mono, 40s.

Those who know Handel's Water Music merely from Harty's arrangement for modern orchestra will be surprised at the riches they have been missing. Harty admittedly did select most of the more immediately attractive items out of the full suite written by Handel for the King's progress down the river, but by no means all.

In all on this tape you have eighteen items divided into three separate suites, compared with the six which Harty selected. In addition there is a clarity about the original version that Harty for all his skill in orchestration did not achieve. The allegro which Harty chose to open his suite is here given by Menuhin a stylishness very hard if not impossible to achieve with a full orchestra. This is one of the very finest of Menuhin's Bath Festival recordings, and it is good to have it on tape. The transfer has been well done to give the right bloom to the important oboe solos.

PUCCINI. Tosca—Highlights. Callas, Di Stefano, Gobbi, La Scala Chorus and Orchestra conducted by Victor de Sabata. Columbia (TA-33CX 1893), 34 ips, mono, 40s.

These lengthy extracts from Puccini's vivid opera are taken from a recording made originally over ten years ago. Callas had then achieved her peak vocally and already she was displaying the searing intensity of characterisation that has made her unapproachable in this part of Puccini's jealous opera-singer. Di Stefano was at his best, too, with a hint of the charm of a budding Gigli (something which he has, alas, not fully followed up) and Gobbi, also at the peak of his vocal powers, provided another incomparable performance.

incomparable performance.

Since then the engineers have refurbished the original master-tape, and the sound on this 3½ ips transfer is astonishingly forward with the right bite on the voices. The very opening on an unaccompanied remark "Dami i colori" by Cavaradossi just before his aria Recondita armonia hits the ear almost brutally, but it is a fault on the right side. As for the performance, one could go on listing its beauties and excitements almost indefinitely, and this selection has been very well made with generous stretches and not just the set-numbers. The label, however, is misleading; the more so when EMI still fails to give any notes on the music (surely the sleeve-note could be turned into a leaflet). From the information here you would not know that from

The tapes reviewed this month are issued by the following companies: "Columbia" and "HMV," Lt., 20, Man-

"Columbia" and "HMV," Lt., 20, Manchester Square, London, W.1.

"Recotape": Esoteric Productions Ltd., 22, Coastal Chambers, Buckingham Palace Road, London, S.W.1

Road, London, S.W.I.

"WRC": The World Record Club Ltd.,
Box 11, Parkbridge House, The Little Green,
Richmond, Surrey.

Act 3 you have not merely Cavaradossi's E lucevan le stelle but the whole love duet following it which brings some of Callas's very finest singing.

# This tape will bring back memories



JAZZ

By Mike J. Gale

THE DORSEY LEGEND (Vol. 2). Tommy Dorsey and his Orchestra. WRC (TT 283), 3½ ips, mono. 29s.

Tommy Dorsey was born in Pennsylvania, USA, fifty-nine years ago. He died in 1956. In his span of fifty-one years he achieved great commercial success and, together with Miller, Goodman, Whiteman and a few others, his name became a household word.

In the early thirties he recorded I'm Getting Sentimental Over You and it was this number which led both to his nickname ("Sentimental Gentleman") and characteristic style. Over the following years he associated on and off with his brother, Jimmy, forming in 1933 the famous Dorsey Brothers Band which lasted almost two years. He played, basically, a dance band type of music with a slight trace of jazz.

By 1947, Hollywood had contributed to the legend by manufacturing "The Fabulous Dorseys" before, in the mid-fifties, their own TV series reached the ultimate in audience saturation.

Constantly in the limelight with their public clashes of rivalry, the brothers completed the legend, sadly and dramatically, when in 1956 Tommy choked to death and his brother died of cancer the following year.

This recording, from the 1944 period, has a very vague and distant relationship with jazz. Personally, I dislike the vocal groups of the forties, and On The Sunny Side Of The Street with "The Sentimentalists" (of course) made me wince.

The main interest for me was the individual talents, principally Stoller's dynamic drum efforts and Shaver's rich trumpet work. 'Accepting the unabashed commercialism, what is left? A reflection of the war years and the desire to escape from troubles, or, if nothing else, a showcase for Dorsey and his complete mastery of his instrument.

Among the other titles are: Song Of India, Swanee River, Losers Weepers, There Is No Breeze To Cool The Flame Of Love, Minor Goes Muggin', Well Git It, Rest Stop, I'm In Love With Someone, and That's My Home.

If you like Dorsey you will like this, but it leaves me cold.

PEE WEE RUSSELL PLAYS PEE WEE RUSSELL. Personnel: Pee Wee Russell, clarinet; Nat Pierce, piano; Steve Jordan, guitar; Walter Page, bass; George Wettling, drums. WRC (TT 308), 3¾ ips, mono. 29s.

Born a year later than Dorsey, Pee Wee Russell (real name Charles Ellsworth) studied at the Western Military Academy and the University of Missouri. By 1927 Russell had made his first recording but unlike Dorsey, his career remained unspectacular for pearly thirty years.

tacular for nearly thirty years.

It was only in 1957 that Russell was finally recognised to be the great jazz musician his talent deserves; appearing on an experimental TV programme "The Sound of Jazz" he shrugged off the Dixieland image and emerged to critical acclaim. Within a few years he headed the International Critics Poll as the finest clarinet player in the business in 1962 and again in 1963.

I like Russell very much and I value this album because as far as I can check, this is the first time any of his own compositions have been released in this country.

Powerful in impact, fluent in execution and widely contrasting, Russell displays his talent with great ease gliding through developed solos and extended improvisations. And all the time, the rhythm section works away without any harsh sounds.

There are not any really weak compositions on this album, and *Pee Wee's Song* is exceptionally interesting and well worth analysis. A word of praise for Wettling: imaginative and enriched, he adds a lot of strength to this session.

It seems a pity that so many years were wasted.

The titles include: Muskogee Blues, Pee Wee's Song, Exactly Like You, I'd Climb the Highest Mountain, Over The Rainbow, I Would Do Anything For You, I'm in the Market for You, The Lady's in Love.

NEW ORLEANS DIXIELAND. Esoteric. Personnel: Rosie McHague, clarinet and sax; Tommy Thunen, cornet; Warner Smith, trombone; Larrie Marcus, piano; Lew Drummond, drums. (RML 230), 3\frac{3}{2} ips, mono, 30s.

A raw and unsophisticated album played in a warm style with little contrast, but, nevertheless, a valuable addition to any jazz collection.

The compositions are among the most famous in the world, and although they are almost too well known, it does not do any harm to hear them as they were played in the early days.

YOUR GETTING TO BE A HABIT WITH ME. Personnel: Ruby Braff, trumpet; Don Lamond, drums, Don Eliot, vibes; Mundell Lowe, guitar; Milt Hinton, bass; Hank Jones, piano; Nat Pierce, piano. WRC (TT 312), 33 ips, mono, 29s.

Ruby Braff is yet another musician who started at an early age, when in 1936 at the age of nine, he got his first professional job with Whistling Sam, the Piano Man.

Although very much an individualist, he has been strongly influenced by a wide range of people, especially Armstrong, Goodman and Getz, and with such a mixture, his style is immediately recognisable. His outstanding quality is a wonderfully relaxed technique which keeps the melodic line refreshingly clear.

You'd be so Nice to Come Home To is a fine example of Braff at his best, quietly romantic, full of charm and stopping short of cliches.

The group is exceptionally well blended with Hank Jones earning a special word of praise for his remarkable ability to blend with any rhythm group and yet not lose

with any rhythm group and yet not lose his identity.

Other titles are: Someday Sweetheart, When Your Lover Has Gone, Your Getting to be a Habit with Me, Let's do It, Swing that Music, You'd be so Nice to Come Home To, Taking a Chance on Love, Cabin in the Pines, Lazy, and If Dreams Come True.

### YOUR LOCAL DEALER

### MIDLANDS

### SOUND BUSINESS

Specialists in

Sound Reproducing Equipment Stockists of Butoba, Grundig, Sony, Tandberg, Vortexion, etc.

Backed by a First-Class Service Department

### TYSONIC

W. M. Tyson, M.Brit.I.R.E. 41 Russell St., Learnington Spa phone 24935

### THE SOUTH

Guildhall tape recorders

BRENELL GRUNDIG COSSOR ELIZABETHAN
 FI-CORD
 SIMON

LOEWE-OPTA SONY VORTEXION QUAD PHILIPS TRUVOX LEAK ROGERS

33, GUILDHALL STREET FOLKESTONE TEL: 55881

### HAMILTON ELECTRONICS

TAPE RECORDER
AND HIGH FIDELITY
SPECIALISTS

35 LONDON ROAD SOUTHAMPTON

TELEPHONE 28622

**PLYMOUTH** 

### TOM MOLLAND LTD.

102 CORNWALL STREET

Phone: 69282

FERROGRAPH, REVOX, TAND-BERG, SIEMENS, AKAI, UHER, SONY, B & O STEREOMASTER, FI-CORD, AND

The largest selection of Hi-Fi equipment in the West

### YOUR LOCAL DEALER

### THE SOUTH

### SOUTHAMPTON

Tape Recorder Specialists

APPROVED AGENTS FOR:—
PHILIPS - GRUNDIG - FERROGRAPH VORTEXION, ETC.

- ALL MAKES OF TAPE RECORDERS SUPPLIED
- ACCESSORIES AND HI-FI EQUIPMENT
- PART EXCHANGES AND SECOND-HAND MACHINES
- PROMPT AND SKILLED SERVICING

### RECORDING MACHINES LTD.

79 Queensway, Southampton

Telephone: 27092

SOUTHERN ENGLAND

HI-FI AND RECORD CENTRES

J. F. SUTTON

SALISBURY
18 QUEEN STREET

SOUTHAMPTON 421 SHIRLEY ROAD



### TAPE RECORDERS

(Bournemouth) (Exete

Southern England's
Biggest Centres for
PHILIPS . FERROGRAPH

GRUNDIG . TELEFUNKEN
BRENELL . AND ALL LEADING MAKES

Accessories by return

Call, write or phone

### THE TAPE RECORDER PEOPLE

874 Christchurch Rd., BOURNEMOUTH
3 Seamoor Road, WESTBOURNE
1 Sidwell Street, EXETER Tel. 75

Tel. 45096 Tel. 64292 Tel. 75779

### WORTHING TAPE RECORDER CENTRE

22 New Broadway, Tarring Road,
West Worthing, Sussex
TAPE AND HI-FI SPECIALISTS
Agents for Vortexion, Ferrograph,
Fi-Cord, Truvox, Philips, Revox,
Butoba, Wyndsor, Elizabethan,
Brenell, Loewe-Opta, Grundig,
Leak, Quad, Armstrong, Shirley,
S.T.C., Reslo, Uher.

REPAIRS. TERMS. EXCHANGES Telephone: WORTHING 9260

### **NEW PRODUCTS**

### FIVE JAPANESE RECORDERS IN EAGLE RANGE

FIVE tape recorders, a range of dynamic microphones, and various tape recording accessories are included in the range of Eagle Products manufactured in Japan and imported by B. Adler and Sons (Radio) Ltd.

First on the list is a two-speed, battery-operated tape recorder, Model TP703, selling at £21. Accommodation for three-inch spools provides a playing time of twenty-six minutes on each of the two tracks using triple-play tape at 3½ ips. Twice this amount of playing time is available using the second speed of 1½ ips. Push-button operation, powered rewind (1½ minutes), and a battery life of ten hours continuous use, and a signal-to-noise ratio quoted as -49 dB are among the features of the TP703. Other facilities include remote control switch on the microphone, VU meter recording level indicator, earphone, and an output of 150 mW.

Six transistors, one diode, and a thermistor are included in the tube line-up. The TP703 measures 9 x  $8\frac{1}{8}$  x  $3\frac{1}{8}$  inches, and weighs  $4\frac{1}{2}$  lb.

Four transistors, diode push-pull amplifier and built-in dynamic speaker are incorporated in the £8 19s. 6d. Model MT1000 battery-operated machine.

This features a playing time of fifteen minutes for each of its two tracks. It measures  $7\frac{1}{4} \times 6\frac{1}{2} \times 2\frac{1}{2}$  inches and weighs only 2 lb. The similarly-priced Model TC601 measures  $10\frac{1}{2} \times 3\frac{5}{8} \times 2\frac{1}{4}$  inches. This two-track battery model also incorporates four transistors, and has a single function control for rewind, stop, playback, record, with a second volume control.

Two other recorders are the TR563 (fourteen guineas) and UN406 (ten guineas).


First of their microphones is the Model SM. D100 stereo dynamic unit selling at nine guineas. This has a quoted frequency range of 50-15,000 cps, with the output impedance of 50 K ohms, and sensitivity rated at -60 dB.

It measures  $8\frac{1}{4}$  inches high, the microphone is  $2\frac{1}{4}$  inches wide, and it stands on a  $4\frac{1}{2}$ -inch diameter detachable table base. At fourteen guineas there is the unidirectional microphone Model UD. 19HL. The frequency range is given as  $100\text{-}14,000 \pm 15$  dB, and sensitivity as -75 dB  $\pm 3$  dB at 600 ohms; and -55 dB  $\pm 3$  dB at 50 K ohms; 0 dB  $= 10\mu$  Barr.

It is ten inches long and 1½ inches in diameter.

Other microphones include the DM 17HL and DM 16HL, both dual impedance (50 ohms and 50 K ohms) dynamic units at seven guineas. The quoted frequency is 40-15,000 cps, and sensitivity is -52 dB and -62 dB respectively. The former measures 7½ x 1½ inches and the latter is 6½ inches high, 1½ inches wide, and 2 inches deep.

The DM 11 dynamic omni-directional microphone with base sells at five guineas, has a quoted frequency response of 60-12,000 cps, sensitivity rated at -54 dB and high impedance (50 K ohms) only. It



is nine inches long, two inches diameter at the head tapering to  $\frac{3}{4}$ -inch. The stand is five inches in diameter.

Full details of each of these units, plus the wide range of accessories including microphones, desk stands, stereo headphones, mixer units, plugs and sockets are available from the UK Agents.

B. Adler & Sons (Radio) Limited, 32a, Coptic Street, London, W.C.I.

### DANSETTE ANNOUNCE THEIR LATEST MODEL

THE latest addition to the Dansette range of tape recorders will be shown for the first time at the Radio Show.

The new model, illustrated below, is the Empress, a four-track three-speed recorder which incorporates the new BSR TD10 tape deck.

Accommodation for up to seven-inch spools is available, providing a playing time of 64 minutes per track, using standard-play tape at  $3\frac{1}{4}$  ips. The other tape speeds are  $7\frac{1}{2}$  and  $1\frac{7}{8}$  ips.

Among the features are independent microphone and radio controls, meter recording-level indicator, recording light



indicator, facilities for superimpositon, monitoring and straight-through amplifica-

Spool storage is provided, and an unusual feature is the availability of legs (two guineas extra) which screw into the base of the cabinet.

The Empress operates on 220-250 volts, AC only, and is available in a wide variety of two-tone colour schemes. Further details regarding performance are not obtainable

as we go to press.

Dansette Products Limited, Dansette
House, Honeypot Lane, Stanmore, Middle-

### SHOWTIME IN LONDON

### A round-up of the exhibitions

### being held later this month

**D**URING the period of the National Television and Radio Show this year, a number of individual trade shows are being held at nearby venues, and some manufacturers have arranged a group exhibition for leading distributors of imported

To enable readers to plan their visit to these previews next month, the following list of the various exhibitions has been compiled.

The National TV and Radio Show is to be held at Earls Court, London, S.W.5. Trade previews: August 24-25 (11 a.m. to 7 p.m.) August 26, 27, 28, September 1, 2 and 3 (9.30 to 11 a.m.). Open to the public August 26 to September 5 (11 a.m. to 9 p.m.).

9 p.m.).

The exhibitors (with stand numbers in brackets) will include: Alba Radio & TV (70); Amalgamated Electric Services (27); Belling & Lee (16); BBC (78); British Radio Corporation (42); Bush Radio (59); CWS (35); Cossor Radio & TV (36).

Dansette Products (58); Daystrom (32); Decca Records (39); Dynatron Radio (60); E.M.I. Tape (55); Ekco Radio & TV (68); Ever-Ready (75); Ferguson Radio Corporation (67); Ferranti Radio & TV (13); Fidelity Radio (74). Fidelity Radio (74).

Garrard Engineering (5); G.E.C. Radio & TV (15); GPO (63); N. Goldsmith (47); Kodak (28); Kolster-Brandes (19); Mullard (38); Murphy Radio (34); Philips Electrical (21 and 61); Pye (76); Radio & Allied Industries (14); R.G.D. (4); Regentone Radio & TV (12); Stella Radio & TV (69); Tape Recorders Electronics (65); Ultra Radio & TV (41) and W. Wood & Sons

(48).

International Radio and Electrical Trades Exhibition, Prince of Wales Hotel, De Vere Gardens, London, W.8. August 24-29 (10 a.m. to 8 p.m.). Among the exhibitors here will be Welmec (showing the Telefunken range of equipment); Tellux (Sony); Celsa Electric (Dual); Argelane (Clairtone/Braun); TAK Continental Importers (Nordmende); Lee Products (Hitachi); United Africa Co. (National); Marubeni-Iida (Sanyo); Hall Electric (Toshiba) and Denham & Morley (Standard).

Bosch Ltd., 205, Great Portland Street, London, W.1. August 24-28 (9 a.m. to 8 p.m.).

8 p.m.).

Brown Brothers Ltd., Bailey's Hotel,
Gloucester Road, London, S.W.7. August
24 (2 p.m. to 10.30 p.m.), August 25 to
September 4, except Sunday (9 a.m. to

10.30 p.m.).

Celestion Ltd., Rembrandt Hotel, Thurloe Place, London, S.W.7. August 28 (noon to 9 p.m.); August 29 (10 a.m. to 9 p.m.); September 4 (noon to 9 p.m.) and September 5

tember 4 (noon to 9 p.m.) and September 5 (10 a.m. to 9 p.m.).

Daltrade Ltd., May Fair Hotel, Berkeley Suite, Berkeley Square, London, W.1. August 24 to September 3 (including), Sat. and Sun. (9 a.m. to 7 p.m.).

Elizabethan (Tape Recorders) Ltd., May Fair Hotel, Monte Carlo Suite, Berkeley Square, London, W.1. August 24-29 (9 a.m. to 9 p.m.).

Grundig (Great Britain) Ltd., London Hilton, Park Lane, London, W.1. August 25-29 (10 a.m. to 10 p.m.).

Highgate Acoustics, Kensington Palace Hotel, De Vere Gardens, London, W.8. August 23 (4 to 7 p.m.); August 24-28 (10.30 a.m. to 9.30 p.m.) and August 29 (10.30 a.m. to 4 p.m.).

Lugton & Co. Ltd., Café Royal, Regent Street, London, W.1. August 24-27 and August 31 to September 3 (9.30 a.m. to 9 p.m.).

Saba Electronics Ltd., Dorchester Hotel, Park Lane, London, W.1. August 25-27 (10 a.m. to 10 p.m)... St. Aldate Warehouse Ltd., Carlton Tower Hotel, Cadogan Place, London, S.W.1. August 24-29 (9 a.m. to 8 p.m.).

### **NEWS FROM** THE TRADE

THE Sony Corporation of Japan announce that St. Aldate Warehouse Ltd., who recently expanded to handle the Danish Bang & Olufsen hi-fi equipment, will take over the distribution of Sony equipment as

over the distribution of Sony equipment as from September 1.

Tellux Ltd., will continue to implement the guarantee and provide service and spares for Sony until August 31. Tape recorders, radios and all future Sony products to be introduced into the UK market will be included in the new agreement.

THE combination of industrial activities Gevaert Photo-Production N.V. and Agfa A.G. into a single unit, announced earlier this year, is now effective. Two new operating companies, in which the respective parent companies are participating, on a fifty-fifty basis, have taken over the business previously conducted by these firms.

FIVE Grundig tape recorders, and 150 Grundig tapes will be the prizes in a competition organised by Grundig and Columbia Pictures to tie-in with the H. G. Wells epic "First Men in the Moon," just released on the Rank Circuit.

A booklet containing artist's impressions of scenes from the film will be handed to competitors who will be asked to select seven objects beginning with the letters that spell Grundig. Also in the foyer of each cinema will be a TK14 relaying the unusual sounds and striking music from the film. The first prize is a Grundig TK41, and four TK14s go to the runners-up. Fifty tapes carrying the sound-track of the film will be given as consolation prizes.

### YOUR LOCAL DEALER SCOTLAND

### **GLASGOW**

**Tape Recorder Specialists** 

APPROVED AGENTS FOR:— PHILIPS - GRUNDIG - FERROGRAPH VORTEXION, ETC.

- ALL MAKES OF TAPE RECORDERS SUPPLIED
- ACCESSORIES AND HI-FI EQUIPMENT
- PART EXCHANGES AND SECOND-HAND MACHINES
- PROMPT AND SKILLED SERVICING

### RECORDING MACHINES LTD.

60 ST. VINCENT STREET, GLASGOW, C.2 Telephone: City 3847/8

### THE NORTH



### TAPE RECORDER CENTRE (Halifax)

stock all the best tape recorders and hi-fi equipment. Agents for Revox, Tandberg, Ferrograph, etc. Demonstrations by expert staff. Two years' free service on recorders over £35.

30 King Cross St., Halifax. Phone 66832

### Tape-to-Disc Services

### RAPID-**Recording Service**

78s and L.Ps. from your own tapes. (48 hour service). Master Discs and pressings. Record-ing Studio. Mobile Recording Van.


Associated Company-

### **EDUCATIONAL RECORDINGS LTD.**

Specialists in Sleep-learning and Audio Learning. Tapes on Mind Management; Positive Personality; Memory Training; How to Pass Examinations. Manufacturers of the "Sleep-matic Unit" to be used with our Sleep-learning tape. Foreign language courses available for sleep-learning.

Brochures on request from:-

RAPID RECORDING SERVICE (Dept., TRG) 21 Bishops Close, Walthamstow, E.17 COP 3889





### plug bound...or location bound?

The FI-CORD 202 high fidelity recorder lets you off the lead for on-the-spot recording

No bigger than a satchel and just 63 lbs. the Fi-Cord 202—now available using rechargeable batteries-combines all the advantages of full size equipment with absolute portability. Hand-built to professional standards, this is the recorder chosen by major broadcasting companies throughout the world. No other equipment offers such flexibility at such modest cost.



CORD 202

#### BRIEF SPECIFICATION

- \* Wide frequency response: 50-12,000 c.p.s. ± 3 d.b. at 71 i.p.s.
- \* 2 speeds: 71 and 32 i.p.s.—giving up to 48 minutes of recording per track using standard 4" spools
- \* Vu-meter and battery indicator.
- \* Constant motor speed with wow and flutter figure of less than 0.3 r.m.s. at 7½ i.p.s.
- Twin output sockets for any microphone with an impedance from 20-1000 ohms. Two microphones can be used simultaneously.
- \* Separate batteries operating motor and electronics to reduce motor noise to a minimum.
- \* Remote control socket for greater versatility.
- \* Built-in speaker for monitoring.
- \* Size: 9" x 61" x 41".
- \* Fast forward and fast rewind.
- \* Many extras available including black calfskin carrying case, microphones, headphones, amplifier/speaker unit and transistorised mixer.
- \* NOW AVAILABLE WITH CHOICE OF FOUR POWER SYSTEMS
  - 1 Long life mercury batteries
  - 2 Rechargeable batteries with charging unit
- 3 Power Pack for use with 12v car battery
- 4 Power Pack for use with AC mains 110-240v

For full details and brochure, write- FI-CORD INTERNATIONAL 40A DOVER STREET · LONDON, W.1 · HYDe Park 3448

FOR ALL MUSIC LOVERS AND HI-FI ENTHUSIASTS

### Today's outstanding home entertainment is Hi-Fi

YOU SAVE £££\$ BY CONSTRUCTING THESE FINE KITSETS

See Heathkit Hi-Fi on STAND 32 at THE RADIO SHOW, Earls



A wide Range of Stereo and Mono Hi-Fi Amplifiers

Prices from £10.19.6 to £27.19.6 (kit) HI-FI STEREO 9W AMPLIFIER, Model S-99 A de-luxe high performance model. £27.19.6 (kit)

Many more models in range. Send for details

A Tape Recorder requires a quality Tuner

HI-FI FM TUNER Model FM-4U
Available in two units. Tuning unit (FMT-4U
£2.15.0 incl. P.T.). I.F.-amplifier (FMA-4U £13.3.0
Printed circuit for I.F. Amplifier and Ratio detector
whole-in nower supply, 7 valves. Tuning own built-in power supply, 7 valves. Tuning range, 88-108 Mc/s. Both units req. unless a 10.7 Mc/s. I.F. Amp is available.



Total Price £15.18.0 (kit)

FM TUNER



HI-FI AM/FM TUNER Model AFM-I. Also available in two units: Tuning heart (AFM-TI £4.13.6 inc. P.T.) and I.F. amplifier (AFM-AI £21.16.6) Both units req. unless a 10.7 Mc/s. I.F. Amp is available. Total Price £26.10.0 (kit)

The mono version, TA-IM, can be modified to the stereo version, TA-IS, by the modification kit TA-IC. Special features include bias level control, recording level indicators, printed circuit boards. TA-IC £6.15.0. TA-IM £19.18.0. TA-IS £25.10.0 (kits)

TAPE AMPLIFIERS Models TA-IM and TA-IS



TA-IS

We guarantee that without any previous experience—you can build any of our models All orders delivered free U.K. 

ALL MODELS AVAILABLE ASSEMBLED—PRICES ON REQUEST 

Deferred terms available U.K. over £10

HI-FI EQUIPMENT CABINETS

A range of equipment cabinets is available including kits, ready assembled cabinets or assembled and fully finished cabinets. Why not send for full details free of any obligation?

Prices from £7.7.0 to £37.16.0

TRUVOX D93 TAPE DECKS igh quality stereo Tape D93-2 ½ track for higher fidelity £36.15.0





MALVERN

D93-4 (identical presentation Without obligation please send me FREE BRITISH HEATHKIT CATALOGUE Full details of Model(s) ..... Address. (Block capitals please)..... T.9

### A wide range of Speakers and Systems

Price from £1.8.6 to £23.4.0 (kit) HI-FI SPEAKER SYSTEM, Model MFS. For those who require the best possible performance in the smaller room. 3 speakers cover 30-20,000 c/s. Floor area used 16½in. x 14in., height 36in.

Only £23.4.0 (kit)



COLLARO "STUDIO"
TAPE DECK
This stylish tape transcriptor is by far the best "buy" in its price range, with 3 speeds 12, 32, 71 i.p.s. £17.10.0.

Send for FREE British Catalogue. There is a model to suit your requirements.

Dept. T.9 Gloucester, England.



#### BOSTON

During the second AGM of the Boston Soundhunters club, members discussed their first venture into charity work for the blind and local hospitals. Plans were also laid to seek co-operation with a local drama group to experiment with Dramatape possibilities

group to experiment with Dramatape possibilities.

Apart from official activities, club members have been active recording open-air madrigals, pop groups for a national talent competition, and a mammoth recording of the Triennial Choir Festival of 1,350 voices in Lincoln Cathedral.

Earlier, members welcomed Mr. Pontzen of Lustraphone Ltd., who demonstrated his company's products, and described the design, performance, and application of the various types of microphones. Of particular interest to the Boston Soundhunters were a ribbon stereo, a noise-cancelling model, and a prototype miniature ribbon. Mr. Pontzen concluded his demonstration with a tour by Radiomic of the fitteenth-century Guildhall, in the Old Council Chamber of which the meeting was held. The differing acoustics from the claustrophobic cells where the Pilgrim Fathers were imprisoned, to the entrance hall and antique staircase, were most fascinating and illuminating. A competition for battery-portable owners, set in the annual May Fair, was won by Ian Charlton, who had recorded the fairground organ.

Secretary: Philip P. Towell, 107, Spilsby Road, Boston, Lincolnshire.

#### BRIGHTON

Experiments to see how many tape recorders can be fed by one microphone, so reducing the number of microphones needed for some recordings, were made at a recent meeting of the Brighton tape club.

ings, were made at a recent meeting of the Brighton tape club.

A signal was fed through a mixer to the input sockets of three tape recorders, and it was found the system worked satisfactorily. The technique was later used when members recorded at the Fiftieth Anniversary of the Sussex Organists' Association. Fair results were obtained, including a separate stereo recording.

The club was to visit the printing works of the local newspaper Evening Argus on August 13.

On July 1, member E. Savage gave a talk on the various types of microphones in use today; this was followed on July 8 with another talk, when he spoke about' output meters as applied to tape recorders.

Secretary: K. W. Upton, 47, Kingsley Road, Brighton 5, Sussex.

#### CARDIFF

The Cardiff club members are currently engaged in producing a documentary tape entitled "A sound picture of Cardiff." They have already made recordings at the Central Fire Station and the City Hall, and have successfully recorded the Cardiff City Police Choir singing at the Law Courts. Secretary: A. J. Mansfield, 94, Moorland Road, Splott, Cardiff, South Wales.

#### CATFORD

A change of meeting place is announced for the members of the Catford tape club. They now meet weekly on Thursdays at 8 p.m. at 104, Fordel Road, Catford, S.E.6.

May saw members preparing their entry for the B.A.T.R.C. They also organised a get-together between five local clubs to propose the formation of a group to exchange taped productions, exchange programmes, and produce a monthly tape magazine. Discussions on these proposals are now taking place at each of the clubs represented,

### **News from the Clubs**

Earlier, members had removed to the garden shed of one of their mem-bers. This was being converted to a control room; the studio being in his front room. Members busied themselves

front room, Members busied themselves installing cables so that they can run a microphone, talk-back system, cue light and monitor system between the control room and "studio."

One of the more recent practical recording sessions included the production of a news item for local broadcasting. A "reporter" interviewed five persons involved in a flooded village. The interviews were then edited to give a five-minute spot for the news. We

The interviews were then edited to give a five-minute spot for the news. We have no news of the success or otherwise of exercise." Operation Flood."

Members have also compiled a tape entitled Calling Australia. This programme described the workings of the tape club, and also included two feature tapes produced by its members. Other contributions came from individual members.

members.

Secretary: B. W. Blakeney, 246, Ar. gowan Road, Catford, London, S.E.6.

A major change in the organisation of the Cotswold society results from its admission as a section of St. Mark's Community Centre, Cheltenham. The club's HQ has now moved to the new venue. Meetings are to be held there on alternate Mondays (next: August 31). One of their most recently reported meetings was an evening devoted to a

One of their most recently reported meetings was an evening devoted to a demonstration given by Mr. D. Wise of Modern Radio, local dealers. The latest Revox Model 736 and Quad amplifiers were used for a stereo tape demonstration. For the loudspeaker demonstration Mr. Wise showed the Radford BLS, the KEF Slimline, and the Redford Auditorium.

the Radford Auditorium.

During the second part of the evening, member Ray Tingley demonstrated ing, member Ray Tingley demonstrated his home-made transistorised, transformerless amplifier. It more than held its own when compared to a commercially produced amplifier of similar design. Members' stereo tapes were played, and one by Colin Woods—a jazz ensemble—was notable for the depth and spread of the stereo effect. This was followed by a recording of a church organ which effectively showed the greater realism obtainable from stereo tapes. stereo tapes.

stereo tapes.

Other recent demonstrations have included a visit by representatives of Daystrom Ltd., who presented their range of tape deck, amplifier, speaker, turntable, and pick-up kits. Stereo was demonstrated throughout on equipment issued in standard form in the company's kits. Messrs. Alan Evans, D. Smith, and P. Eldridge were thanked for their show, and members learned that this had been the first occasion when Daystrom had been able to demonstrate their tape equipment. The Truvox Series 90 deck was used with the Heathkit TAI tape amplifier.

Secretary: Peter D. Turner, Frampton Mansell, Stroud, Gloucestershire,

#### FERROGRAPH OWNER'S CLUB

News of the formation of the British Ferrograph Owner's Club is received from Cheshire. The club is independent of but recognised by the Ferrograph Company who have offered any technical assistance required.

Open to any owner of a Ferrograph coorder. Further details are available

Open to any owner of a Ferrograph recorder. Further details are available from the Secretary.

Secretary: R. D. Littler, "Kingswood," Silverne Drive, Ellesmere Port, Wirral, Cheshire.

#### LEEDS

The Leeds members are planning a beginners' course for tape recording for the month of September. On alternate Friday evenings they will present illustrated talks covering basic principles and including live recording sessions. Further details are available from the

Secretary.

During July, members were given a tape/slide show by Ernest Pease; and a talk on programme compilation by

chairman Mike E. Plant. been devoted to the planning, scripting, and recording of a programme on the history of the Yorkshire Federation

clubs.

A three-minute tape competition held during May brought a comical but moving sermon on the nursery rhyme "Little Bo Peep" (shades of Johnny Stanley), preached ably by W. H. Rowe. The producer states the fact he is a member of the Methodist Preaching team had nothing to do with his choice

of subject.
Secretary: W. H. Rowe, 34, Bristol
Road, Leeds 7, Yorkshire.

### LONDON

At the July meeting of the London tape club, Roger Aslin one of the founder members, spoke about the history of the club since its formation in November 1957. He illustrated his talk with recordings from the archives, including excerpts from the very first meeting. meeting.

Ken Blake then described his prac-

Ken Blake then described his practical use of a tape recorder, a talk held over from the previous meeting.

During July, members attended a Grand Fête in Luton. Both recordists and film enthusiasts were in evidence to record and film the proposed Donkey Derby. The club intended to collect material for use in a documentary programme to be entered in the British Amateur Tape Recording Contest. Contest.

the British Amateur Tape Recording Contest.

At an earlier meeting, BBC producer Richard Keen visited the club to offer advice and criticism on the tapes entered in the McManus Cup competition. First place went to Pat Stavenhagen for his tape Hot Money. Ron Tucker took second place with Mr. Lane, and the third prize went to Ken Blake and Statistics. Visiting the club for the first time in three years was Frank McManus who first suggested the competition, and who presented the cup to be awarded annually.

During May, members were invited to visit the Central Office of Information for another practical recording session. During their visit, the club devised, produced and recorded a sixty-minute continuous programme. Secretary: Douglas J. Morris, 80, Tangier Road, Richmond, Surrey.

#### MIDDLESBROUGH

A change of secretary is announced for the Middlesbrough club, with Irene E. Goodhall taking over from John Allan.

Freak July rainstorms which flooded Freak July rainstorms which flooded many parts of the town kept the crowds away from their "showrooms" in the Settlement Community Centre for the club's Audio Fayre, organised on the lines of last year's highly successful "Audiorama."

Those who attended were treated to a

comprehensive display of tape recorders and equipment complete with owners to demonstrate and answer questions. to demonstrate and answer questions. The stereo demonstration was a new feature for the club, and a new slide and cine show, compiled from members' holiday material, took visitors on a tour of Paris, London, and Switzerland. A synchronised commentory was provided by G. Stephenson, G. W. B. Harrison and D. Trubshaw, while J. Wintringham operated the film controls.

A. Smith was in charge of the curio corner, which featured a seventy-year-old gleaming horn gramophone complete with wicker carrying case and a box of cardboard records.

Plans are now under way for

box of cardboard records.

Plans are now under way for recording sessions in and out of their studios. Battery-portable competitions, play recordings, film shows, tape quizzes, demonstrations and practical nights are also proposed. Their new season starts in September, and interested readers are invited to drop in any Friday at 130-132. Newport Road. Secretary: Irene E. Goodhall. 8, Ottawa Road, Middlesbrough, Yorkshire.

### NORTH MANCHESTER

The North Manchester Soundtrackers celebrated their first anniversary on

May 23 with a cocktail party, prior to their AGM. Both events were held at the secretary's home, and during the afternoon awards were presented to the year's competition winners. During his annual report the secretary spoke of the many activities of the club members. Festivals, exhibitions, dramatapes, and the regular competitions were particularly mentioned, and their tapes, and the regular competitions were particularly mentioned, and their monthly sound journal Concord continues to be issued. A reorganisation of the club's production groups was planned during the evening.

planned during the evening.

The secretary also spoke of the interclub contacts achieved during their first
year in formation. Urmston club members are regularly contacted, and Mr.
Lomas invited further contacts from
other club secretaries.

During August, the chairman, J. B.
Cartmell, and secretary are to tour the
Scottish western islands on a motoringrecording expedition armed with a
Grundig TK6.

Secretary: A. Lomas, 2, Hamer Hill,
Chapel Lane, Blackley, Manchester,
Lancashire.

#### RUGBY

RUGBY

Extracts from some of his famous radio ballads were played by Charles Parker during the evening of the Rugby tape club's convention held in June. The Ballad of John Axon, about a runaway train crash in the Peak District in 1957 in which the driver was killed; The Song of the Road, about the construction of the MI motorway; The Body Blow, dealing with polio victims; The Big Huer, coalmining; and The Travelling People, about the life of the gipsy and tinker, were among the tapes played.

Earlier in the evening, those attending, heard Trevor Gilbert describe some of the activities of the Midland Association of Tape Recording Clubs, Len Stevens used his Vortexion WVB to record the proceedings for the club library. Playback facilities during the evening were provided by Bob Pick's Brenell Mk. V recorder, the club's Paralline speaker unit, and Bob's home-made speaker unit. The following meeting, held on June 18 was the club's AGM, and this was followed on July 2 by the first meeting of the new club year.

For this, members welcomed Mr. H. J. P. Fell, a G.P.O. executive engineer of the Post Office ship-to-shore radio service. Mr. Fell described the eleven coastal radio stations and spoke about the function of this service. He used diagrams to illustrate his talk which covered weather bulletins, regional navigational and medical assistance, and world-wide communications.

During the latter part of the evening, members discussed arrangements for a

communications.

During the latter part of the evening, members discussed arrangements for a visit to the Warwick and Leamington club, scheduled for July 15. The meeting was concluded with John Bannister's demonstration of the new Philips EL3300 cartridge-loaded tape

Secretary: Michael Brown, 219, Clif-ton Road, Rugby, Warwickshire.

### WORLD TAPE PALS

WORLD TAPE PALS

The AGM of the U.K. Section of WTP, whose parent body is World Tapes for Education, of Dallas, Texas, was held on May 30, at the Sutton Coldfield home of one of the members. After the business side of the meeting the members were entertained with a tape/slide show from the Texas home of Harry Matthews, the club's founder. This was followed by a preview of the tape/cine film "This is Britain" which is being prepared by the tape and cine section for viewing by friends abroad. Finally, there was on show a very fine stamp exhibition prepared specially for the occasion by the Director of the Stamp section.

Stamp section.

The U.K. Section of WTP hold their annual meetings at various venues each year to encourage different members to attend, and also to foster local pride of

achievement.

Secretary: John N. Davies, 19,
Wythenshawe Road, Sale, Cheshire.

### CLASSIFIED **ADVERTISEMENTS**

Rate.-Sixpence per word (minimu 56.): Trade, ninepence per word (minimum 10s.); box numbers, one shilling extra. Payment with copy. Copy should be sent to Advertising Department, "TAPE Recording Magazine," 7, Tudor Street, London, E.C.4.

### TAPE EXCHANGES

TAPE recorder owners who wish to contact others with similar interests, to exchange news and views by tape are invited to fill in and return the form provided below giving their name, age, address, special hobby or interest for this section.

for this section.

Details given here also include speeds and spool size to be used, name of recorder, and special area to be contacted.

Booth, John (37). 11, Rose Gardens, Neston, Cheshire. Photography, pop music of the 1940s, 7½, 3½ ips. 7-inch spool. Brennell Mark 5. Female con-tacts only preferred in Manchester.

Brown, Chas. (36). Studio One, Woodland Avenue, Birchington, Kent. Electronic organ, records of Ella Fitzgerald, Peggy Lee, 15, 7½, 3½, 1½, 15/16 ips. 4-inch spool. Brenell Mark 5, series two; Mark 5, deck and Three-star recorder.

Buck, Ronald (29). 41, Newry Road St. Margarets, Middlesex. Sound 8mm cine films. 32, 12 ips. 7-inch spool Stella ST458, four-track.

Casson, David (22). 15, Cameron Drive, Northampton. 8mm photography, music, cinema. 7½, 3½, 1½ 195. 7-inch spool. Grundig TK20, Telefunken 96. UK, Continent.

Dutton, K. B. (22). Male Nurses Home, All Saints Hospital, Birmingham 18, Warwickshire, Pop music, reading. 3½, 1½ ips. 7-inch spool. Civic T72, Philips EL3548. Female contacts preferred in England and Canada.

Froud, W. (49), 34, Woburn Avenue, Theydon Bois, Essex. Motorcycle racing, camping, music. 7‡, 3‡, 1‡ ips. 7-inch spool. Sony 521, Stella recorder. Male contacts preferred in UK and USA.

Hadley, Don (34). 19, Salterns Avenue, Milton, Southsea, Hampshire, Radio, cars and music. 74, 34, 14 ips. 5-inch spool. Civic recorder, Female contacts preferred in UK and Europe.

Howe, John (61). 84, Sproat Detroit, Michegan, USA. Documentaries, organ music. 7½, 3½ ips. 7-inch spool. Telectro-Wollensak 2/4T.

Kaye, Frank (35). 13, Edinburgh Road, Walthamstow, London, E.17. Jazz and r & b music. 1‡ ips. 4-inch spool. Philips EL3585, battery portable. Female contacts only in Scandinavia and USA.

Lane, J. (25). 33, King's Close, Thame, Oxfordshire. 7‡, 3‡ ips, 7-inch spool. Telefunken recorder. Japan, Russia, UK.

MacDonald, John (24), 2, Bethel Road, Sevenoaks, Kent. Photography, travel films and pop music. 7½, 3½ jps. 7-inch spool. Simon SP5. USA, Australia, UK.

May, David (44). 16, Marsh Road, Wilmcote, Stratford-on-Avon, War-wickshire. Electronics, music. 15, 7‡, 3½, 1½ ips. 7-inch spool. Phonotrix 88, Sound 777.

Mooney, Everard (32). P.O. Box

7416, Johannesburg, South Africa. Christian messages, music. 7‡, 3‡ ips. 7-inch spool. Grundig TK42, two-and four-track.

Morris, Leonard (34). 37, Woodcote Lane, Omagh, Northern Ireland. Photography, skin diving. 3½ ips. 5-inch spool. Grundig TK20.

Newport, John (20). 98, Ridsdale Road, Anerley, London, S.E.20. 7½, 3½ ips. 7-inch spool. Sony TC200.

Phipps, Eric (20). 31, Quentin House, Fitz Hugh Estate, London, S.W.18. Chess, walking, pop music. 7½, 3½, 1½ ips. 7-inch spool. Cossor, four-track, Civic De-Luxe, two- and four-track. Female contacts preferred in IIK. in UK.

Powell, Barry (20). 219, St. George's Avenue, Sheerness, Kent. Sound effects, guitar playing, pop music, The Shadows. 3½ ips. 3-inch spool. Robuk 3. UK.

Russell, Ken (37). The Square, Stockton, Rugby, Warwickshire, Tropical fish. 3½ ips. 5-inch spool. Grundig TK24, four-track.

Russell, Ronald (20). 6, Blythswood Road, Tyseley, Birmingham 11, Warwickshire. Photography, scooters and pop music. 7½, 3½, 1½ ips. Robuk RK4. USA, UK, Australia. All tapes answered.

Sims, Ron (42). 30, Admiralty Street, Keyham, Plymouth, Devon. Photography, all music. 7‡, 3‡, 1‡ ips. 7-inch spool. Tanberg 64 Stereo, ‡-track. Male contacts only in UK.

Sinclair, Thomas (26). 1, Glencairn Road, Langbank, Renfrewshire. Theology, photography, reading, music. 7½, 3½, 1½, 15/16 jps. 7-inch spool, Philips EL3549. Letters first

Wymore, Philip (32). 60, Edinburgh Gardens, Windsor, Berkshire. Books, people, theatre, music. 7½, 3½ ips. 8½-inch spool Truvox P993. Male contacts only in UK, USA, Continent. Letters first, please.

#### TEENAGE EXCHANGES

Fong, Tommy (19). 53, Hull Road, York, Yorkshire. Thrillers, comedy and pop music. 31, 11 ips. 7-inch spool. Cossor CR1604. Hong Kong, New Zealand.

Hall, Peter (17). 30, Manor Road, Worthing, Sussex. 16mm photography, driving, cinema, pop music. 3½ ips. 7-inch spool. Philips EL3541. Female contacts preferred in UK, USA and the Continent.

Odell, Jeffery (15), 117, Hancock Road, Alum Rock, Birmingham 8, Warwickshire. Satire, politics, and The Rolling Stones. 7‡, 3‡, 1‡ ips. 7-inch spool. Elizabethan LZ29. France and USA.

FAMILY EXCHANGES

Adams, John (30). 30, Grayshott
Road, Southsea, Hampshire. 3‡ ips.
5‡-inch spool. Grundig TK23, fourtrack. Commonwealth countries. No letters please.

Tape recorder owners wishing to make contact with oth invited to complete and return this form. (BLOCK LE	TTERS PLEASE)
Name	
Address	
Special interests	
Speeds to be used Maximum s	pool size
Recorder owned	
Special areas to be contacted	

### MISCELLANEOUS

A BINDER is the ideal way of keeping your copies of TAPE Recording Magazine clean and ready for easy reference. Prevents for covers and documented edges. Each copy is inserted. reference. Prevents forn covers and dog-cared edges. Each copy is inserted as received to form a completely bound volume. Price 14s. 6d. (post free) from TAPE Recording Magazine, 7, Tudor Street, London, E.C.4.

About Whisper Teaching—the book essential for all go-ahead people. Send 6s. 6d. to York House, Huddersfield.

energetic tape recording club An energetic tape recording club celebrating first anniversary wishes to expand. How about joining them? For free details, apply by tape or letter to Lomas, 2 Hamer Hill, Blackley, Man-

CAN YOU PRE-SET your recorder to give a fully warmed-up perfect recording of a chosen Radio Programme automatically in your absence, with complete freedom from "flats"? If not you need one of our Symphony Tape Timers, Full details from N.R.S., 16, Kings College Road, London, N.W.3. PRI 3314.

HIGHEST CASH PRICES offered for good quality Tape Recorders and Hi-Fi. See our advert, page 345 this issue. R.E.W., 266-8, Upper Tooting Road, London, S.W.17.

Recorder need repairing? City and Essex Tape Recorder Centres do it for you expertly and economically.

SOUND EFFECTS. 45 rpm EP CASTLE & CONTRAST records 7s. 6d. plus 6d. stamp each. Mixed effects. Animals. Trains, Electronic Sounds and Music, etc., 3d. stamp for list to Recorded Tuition Ltd., 174, Maybank Road, South Woodford, London E. 18. London, E.18.

Speedy and Expert Tape Recorder and Hi-Fi Repairs by England's leading Hi-Fi Specialists.—Telesonic Ltd., 92, Tottenham Court Road, London, W.1.

#### TAPE EXCHANGES

FRIENDLY FOLK ASSOCIATION, Torquay (Est. 1943). Social introduc-tions, Pen-friends, Book-lovers, Stamps, Photography. Tapesponding. Members 100 countries.

Make interesting new friends UK and overseas, all ages. Join Victory Club, 34, Honeywell Road, London, S.W.11. Details free. Established 20 years.

### NEW EQUIPMENT

TAPE RECORDERS. SAVE FROM 30 per cent to 60 per cent on the original price. Large stocks of second-hand, new, shop soiled machines. All guaranteed. Obtainable on our NO INTEREST TERMS. Best part exchange allowances on your existing equipment. CALL, WRITE, PHONE today for free list. Quotation and details. Our Mail Order covers the whole Country.—R. E. W. Earlsfield Ltd., 266, Upper Tooting Road, London, S.W.17. Balham 7710.

### TAPE TO DISC

Tape to Disc Recording Service photographic sleeves with all recordings. High speed tape copying. E.R.S., 162, Shirland Road, London,

J. & B. RECORDINGS. Tape/disc, Mobile unit. Quality recording. 14, Willows Avenue, Morden, Surrey. Mitcham 9952.

JOHN HASSELL RECORDINGS. Tape to Disc. Studio and mobile services.—21, Nassau Road, London, S.W.13. Riverside 7150.

TAPE TO DISC RECORDING Finest professional quality. 10-inch LP—42s. (32 mins.), 12-inch LP—48s. (45 mins.), 7-inch EP—21s.

40 FT. RECORDING STUDIO S.a.e. for leaflet to Deroy Sound Ser-vice, 52, Hest Bank Lane, Hest Bank, Lancaster. Tel.: H.B. 2444.

### MAGNETIC TAPE

A UNIQUE BUY! Recording tape top brand, 5½ in., 1,200 ft., 19s. 6d.; 7 in., 2,400 ft., D.P., 28s. 6d. P. & P., 1s. 6d. per spool. Bargains in all sizes. S.A.E. for list. E. C. Kingsley & Co., 132, Tottenham Court Road, London, W.1. EUSton 6500.

"Brand Five" Recording tape at reduced prices. Extra high grade Acetate: 900 ft. 5-inch, 13s.; 1,200 ft. 5]-inch, 16s. 6d.; 1,800 ft. 7-inch, 24s. 6d. Mylar, 1,200 ft. 5-inch, 26s. Discount on quantities. All post free. Spectron (Dept. T/R), 6 Bingham Road, Radcliffe-on-Trent, Nottingham.

LAFAYETTE TAPE CHEAPER!
Polyester Base: 7 in., 2,400 ft., 22s. 6d.; 5\(\frac{1}{2}\) in., 1,800 ft., 19s. 6d.; 5 in., 1,200 ft., 13s. 6d.; 7 in., 1,800 ft., 18s. 6d.; 5 in., 900 ft., 10s. 6d.; 7 in., 1,200 ft., 1s. 6d.; 7 in., 1,800 ft. (Acctate), 14s. 6d. P. & P., 1s. 6d. Refund guarantee. S.A.E. list. LEDA TAPES, 12, Montague Road, London, E.11.

### TAPE RECORDS

PRE-RECORDED TAPES. Unique complete catalogue listing all makes, Mono, Stereo, 74 and 34 ips, including World Record Club tapes. Call for FREE copy or send 1s. mailing fee.—Dept. T.R.I., Teletape Ltd., 33, Edgware Road, W.2. PAD 1942.

### INDEX TO ADVERTISERS

Page

	rage
A. Brown & Sons Ltd	375
Agfa Ltd Back	
B.A.S.F. Chemicals Ltd	334
Bosch Ltd	341
Brenell Engineering Co. Ltd	335
City & Essex Tape Recorder	
Centres	359
Cussins & Light Ltd	367
Daystrom Ltd	368
Educational Recordings Ltd	374
Fairbotham & Co. Ltd	364
Fi-Cord International Ltd	368
Francis of Streatham	358
Harvey Electronics Ltd	374
Global Products	374
Guildhall Tape Recorders	365
Grampian Reproducers Ltd	353
Hamilton Electronics	365
Highgate Acoustics	371
Howard Tape Recorders	375
J. F. Sutton	366
Lee Electronics	363
Mac's Camera Shops Ltd	363
Magnegraph	363
Mallory Batteries Ltd	344
Massey's Centre of Sound	364
Metrosound Manufacturing Co.	***
Ltd.	348
Minnesota Mining and Manu- facturing Co. Ltd	350
M.S.S. Recording Co. Ltd	338
Multicore Solders	375
Philips Electrical Ltd	339
Pullin Optical Co. Ltd	372
Rapid Recording Service	367
Recording Machines Ltd 366,	
R.E.W. (Earlsfield) Ltd	345
Sheen Tape Recorder Centre Ltd.	364
Sound News Productions	356
Tape Recorders (Bournemouth)	366
Tape Recorder Centre (Halifax)	367
Tape Recorder Maintenance Ltd.	348
Tel-Lee-Radio	364
The Tape Recorder Centre Ltd.	348
The Ferrograph Co, Ltd	340
The Recorder Co	372
Com Molland Ltd	365
Truvox Ltd 336,	337
Tutor-Tape Co. Ltd	356
Tysonie	365
Ultra Radio and Television Ltd	343
Wharfedale Wireless Works Ltd.	362
Worthing Tape Recorder Centre	366
Ional Film (Magnetic Coatings)	200
Ltd	342



## Tape Recorders

### FOR PERFECTION IN SOUND

### **OPTACORD 414**

With the first-ever high frequency motor ensuring long life and constant speeds. Unsurpassed for a portable tape recorder. Single speed 3\frac{3}{4} ips. Twin Track. For use on mains, batteries and car batteries.

47 GNS.

### OPTACORD 414 DIA

As the OPTACORD 414, with built-in Synchronisation with Automatic Slide Projector. **57** GNS.



## THREE - IN - ONE MAINS — BATTERIES — CAR BATTERIES

### HIGHGATE ACOUSTICS

Telephone: MUSeum 2901/5

71/73 GT. PORTLAND STREET, LONDON, W.I

Approved Loewe-Opta Stockists

Alexanders, Holburn St., Aberdeen.	Bristol & Cardiff Tape Recorder Centres.	Gilbert Pianos Ltd., 37, Southchurch Road, South- end.	Joplings Ltd., John Street, Sunderland.	Piercy's, 63, Lupus Street, S.W.1.	G. H. Steel, 141, St. George Road, Glasgow.
J. J. Allen Ltd., The Quadrant Bournemouth.	A. Brown & Son Ltd., 24/28, George Street, Hull.	Grimes Ltd., King Street, Wigan, Lancs.	Kendal Milne & Co., Deansgate, Manchester 3.	Rackhams Ltd., Corpora- tion Street, Birmingham 2.	Tape Recorder Centre, 82 High Holborn, W.C.1.
Arding & Hobbs Ltd., Clapham Junction, S.W.11.	Brown, Muff's Bradford, 1.	Guildhall Tape Recorders, 33, Guildhall Street, Folkestone.	John King Ltd., East Street, Brighton.	Recording Machines Ltd., 119, Victoria Street, S.W.1.	Tape Recorder Centre, 30 King Cross Street, Halifax
Audiocraft, 20, Kettering Road, Northampton.	Camera Thorpe, 6/8, Osmaston Road, Derby.	J. E. Hargreaves Ltd., 1, Ralway Road, Blackburn.	R.S. Kitchen Ltd., 22, King Edward Street, Leeds 1.	Tom Reekie Ltd., 10, Bridge Street, Stafford.	J. H. Tate & Co. Ltd., 45, Crowtree Road, Sunder- land.
Barkers Ltd., 31, Oxford Road, Worthing.	Campkins Audio, 21, Harkett St., Cambridge.	Harveys, High Street, Guildford, Surrey.	Lancashire Hi-Fi Ltd., Tape Centre, 8, Deansgate, Manchester 3.	REW Earlsfield, 266, Upper Tooting Road, S.W.17.	Tele-Sales & Service Ltd., 9, Alexandria Drive, St. Annes, Lancs.
Barretts of Canterbury.	Chelsea Record Centre, 203, Kings Road, S.W.3.	Hamilton Electronics, 35, London Rd., Southampton.	Leech & Haig Ltd., 112, London Road, Oxford.	Ryland Huntley, 15, Old Bond Street, Bath.	Teletape, 33, Edgware Road, W.2.
Battys (Rhyl) Ltd., Rhyl (Tel.: 2621).	Chiesmans Ltd., Lewisham, S.E.23.	J. Harris, 231, Baker Street, N.W.1.	Massey's, 121/3, High Road, Chiswick, W.4.	Selfridges Ltd., Oxford Street, W.1.	The Recorder Co., 188, West End Lane, N.W.6.
James Beattie Ltd., Radio Dept., Wolverhampton.	City & Essex Tape Recorder Centres, 228, Bishopsgate, E.C.2.	House & Son Ltd., Blake Street, York.	James McKenzie Ltd., Grange Road West, Birken- head.	Sheen Tape Recorder Centre, 8, Station Parade, Sheen, S.W.14.	Turners Photographic Ltd., 9, The Walk, Ipswich.
Bon Marche, Northgate Street, Gloucester.	Courtney Davies, 12, Station Road, Harpenden.	Howard Tape Recorders, 218, High Street, Bromley, Kent.	Misons, Hi-Fi Specialist, Citadel Row, Çarlisle.	Sheffield High Fidelity, 10, West Street, Sheffield, 1.	University Audio, 1, Peas Hill, Cambridge.
Leonard Booth, 35, South Street, Eastbourne.	Croasdales (Nelson) Ltd., 41 & 58, Every Street, Nelson, Lancs.	R. H. O. Hills Ltd., Bank Hey Street, Blackpool.	Nicholsons Ltd., High St., Bromley, Kent.	J. Smith & Son, 184, The Rock, Bury, Lancs.	Lloyd & Keyworth, 26, Downing Street, Farnham.
Bourne Radio, 4, Albert Road, Bournemouth.	Dingles, Royal Parade, City Centre, Plymouth.	Imhofs Ltd., New Oxford Street, W.C.2.	Olympic Electronics, 40, Queensway, W.2.	Stanwood Radio Ltd. (All Branches.)	Bristol-Hi-Fi, 28, Upper Maudling Street, Bristol.
EWE 😂 OPTA	Francis of Streatham, 169, Streatham High Road, S.W.16.	Jones & Higgins, 1-41, Rye Lane, Peckham, S.E.15.	Paish & Co., 130, Union Street, Torquay.	Sport & Radio, 26/29, Aldwich Road, Bognor Regis.	J. W. Mansfield, 18, Liver- pool Road, Worthing.

### THE RECORDER CO

for best machines on advantageous terms

		De	pos	it		Mon	thly	Cash Price		De	pos	it	12 A			Cash Price
		£	s.	d.			d.	Gns.		£	s.	d.	£	s.	d.	Gns.
4-TRACK STEREO	M	01	NA	UR	AL				4-TRACK MONAUE	AL						
Sony TC 500		11	6	0	8	6	8	106	Grundig TK40	8	0	0	5	17	11	75
		11	12	0	8		2	110	Reps R10	7	5	0	5	8	8	69
			12	0	7		7	99	Fidelity Major de Luxe	3	13	6	2	15	2	35
		10	0	0	7	9	7	95	Philips EL3549	6	12	0	4	17	6	62
		10	ō	0	7		10	94	Truvox R84	6	4	0	4	12	11	59
		9	16	0	7	9	5	93	Grundig TK23	4	15	0	3	10	10	45
		9	16	0	7	4		92	Philips EL3541/H	4	12	0	3	5	10	42
				-			-	-	Truvox R64	4	2	0	3	1	5	39
3 TRACK STERES		_							Elizabethan LZ29	4	0	0	2	19	10	38
2-TRACK STEREO								20.002	Philips EL3541	3	15	8	2	16	9	36
		12	0	0	9	0		£120	Ferguson 3202	3	10	0	2	11	11	33
				0	8	13	2	110	Philips "Star Maker"	2	16	9	2	2	7	27
Telefunken 98		10	0	0	7	9	7	95								
									BATTERY							
MAINS TWIN-TR	AC	K							Uher 4000S	9	16	0	7	6	5	93
Brenell 5 Type "M".		9	5	0	6	18	7	88	Ficord 202	7	0	0	5	3	10	66
		8	19	0	6	13	10	85	Butoba MT5	7	0	0	5	3	10	66
Telefunken 85		8	15	0	6	10	8	83	Stuzzi Magnette	6	4	0	4	12	11	59
Grundig TK41		8	0	0	5	17	11	75	Optacord414Bat./Mains	4	19	0	3	14	0	47
D		7	15	6	5	16	7	74	Grundig TK6	6	17	0	5	2	4	65
Brenell 5/2		7	5	0	5	8	8	69	Philips EL3586	2	12	6	- 1	19	5	25
Reps RIO		6	4	0	4	12	11	59								
Telefunken 95		6	4	0	4	12	11	59	TRUVOX HI-FI TA	DE		NIT				
		5	15	6	4		8	55					-			
TICLO		4	2	0	3	1	5	39	TWIN-TRACK	£		d.	£	S.	d.	£
		7	5	0	5	8	8	69	PD.82 Standard	4	4	0	3	.3		42
en in mich c		3	13	6	2		2	35	PD.87 Stereo	6	6	0	4	14	6	63
		3	10	Ö	2	11		33	FOUR-TRACK							
		-	-	3	2	10		32	PD.84 Standard		12	•	3	9	-	46
Elizabethan LZ30		3	7								12	0			0	

H.P. also over 18 and 24 months

Open Saturday 6 p.m.-Friday 6-30 p.m.

If unable to call, write for free brochure, or send deposit now for quick delivery

INTEREST FREE TERMS

FREE DELIVERY PART EXCHANGE

The Month's Whatever the time-Wherever you areyou're completely independent with the NEW-UHER 4000 S Price 93 gns.

Ever-ready leather carrying Case—9 gns. extra


4 speeds, 7½, 3¾, 1½ and 15 16 i.p.s. Reel size up to 5ins. Push button controls. Remote Control. Combined Record level Battery Meter Indicator. Operated from rechargeable "Dryfit" storage Battery, or 5Uz batteries, or Mains operated Power Unit. Complete with Dynamic Remote Control Microphone and Sin. Tape.

We will be pleased to demonstrate this fine model or send full details

Tape Recorders available for hire including Leevers Rich Synchropulse.

T) 188, WEST END LANE, WEST HAMPSTEAD, LONDON, N.W.6

Telephone: SWI 4977



AKAI Model 345.4 track, 2 speed, full stereo or monaural, fully automatic operation, protected circuit, automatic re-play device, total output 20 watts, V.U. meters, remote control. Basic price \$208,19.0. Remote control \$8,10.0 £6.10.0

accessories are available for all models.

AKAI Model 707. 2 track, 2 speed monaural, V.U. Meter, single touch speed control, automatic shut-off device. Total output 6 watts, Complete with microphone, recording tape, empty reel, reel caps, service cables, and full instructions. £88.4.0

... the most important contribution to the development of recording equipment has been made

4-TRACK TAPE RECORDER

THE WORLD'S FIRST 'X'-FIELD TAPE RECORDER

Sound . . . sheer quality of vivid **AKAI** sound. From the lucid treble notes of the piano to the brave and brassy blare of the trumpet, AKAI tape recorders will faithfully repro-duce your favourite sound time and time again-at your command.

AKAI Model M-7. 4 track, 3 speed, full stereo or monaural, twin amplifiers, cross - field recording head, total output 12 watts, V.U. meters. Com-plete with microphones and accessories £139.13.0.


AKAI Model 903. 2 track, 2 speed monaural with mixing facilities, V.U. meter, monitoring switch, Instant Stop device, supplied complete with microphone. Reel of tape, spare reel, reel caps, 50 cycle adaptor and splicing tape. 284.0.0

Twin speaker systems are available for all AKAI machines and range from the SS 50 at £31.10.0 through the SS 55 at £37.10.0 and the SS 70 at £38.17.0 to the SS 100 at £43.14.0 and a full range of

If the Akai M-7 is not yet at your usual dealer, write for literature and detailed information to:-

PULLIN OPTICAL COMPANY LIMITED, U.K. Marketing Organisation for the World's Finest

Ellis House, Aintree Road, Perivale, Greenford, Middlesex. Tel: ALPerton 1541/7 Visit our London Showrooms at 93-97 New Cavendish Street, W.1.



How would you get on to tape the sound of a storm at sea? . . . or a ghost in a haunted house? . . . or a man splashing through a sea of mud?

Answers, in simple language, to these and many other sound effects problems are given by Alan Edward Beeby in

### SOUND EFFECTS ON TAPE

the latest in our series of handbooks for the tape recording enthusiast.

PRICE 3s 6d (post free)

(USA \$0.75)

### Others in the series

### ADVICE ON BUYING A TAPE RECORDER

J. F. Ling 2/6 (post free) (U.S.A. \$0.65)

### INTRODUCTION TO THE TAPE RECORDER

Charles Langton 3/6 (post free) (U.S.A. \$0.75)

### HI-FI FOR THE MUSIC LOVER

Edward Greenfield

3/- (post free) (U.S.A. \$0.70)

### TAPE AND CINE

John Aldred

3/- (post free) (U.S.A. \$0.70)

### **HOW TO RECORD WEDDINGS**

Paul Addinsell

3/- (post free) (U.S.A. \$0.70

**AVAILABLE FROM 7, TUDOR STREET, LONDON, E.C.4** 

#### ADVERTISEMENT INQUIRIES should like further information about the I should like further information about the SERVICE ..... **...** ...... ....... This is a special service for readers of (product) mentioned on page.....of the TAPE Recording (product) mentioned on page.....of the Magazine. It enables you-without cost-to get ..... issue of TAPE ..... issue of TAPE Recording Magazine. fuller information about those Recording Magazine. products in which you are particularly NAME ..... NAME ..... interested. Fill in one coupon below ADDRESS ..... ADDRESS ..... for each inquiry, with your name and address in block capitals in each case. Then cut out the whole of this section, following the dotted line, fold as indicated overleaf and post to us. June 1964 June 1964 I should like further information about the I should like further information about the I should like further information about the ...... ...... ....... ....... (product) mentioned on page.....of the (product) mentioned on page.....of the (product) mentioned on page.....of the ..... issue of TAPE ..... issue of TAPE ..... issue of TAPE Recording Magazine. Recording Magazine. Recording Magazine. NAME ..... NAME ..... ADDRESS ..... ADDRESS ..... ...... June 1964 June 1964 June 1964

### TAPE RECORDING AND HI-FI

By the Editor of TAPE Recording Magazine

The best available introductory guide
160 pages, 40 illustrations. 13s. 3d. (including postage)
from Tape, 7, Tudor Street, London, E.C.4

### GLOBAL PRODUCTS

Send for our interesting catalogue of tape recording accessories.

Bulk Eraser Mk. 1: £2 10s. 3d. Bulk Eraser Mk. 2: £5 2s. 0d.

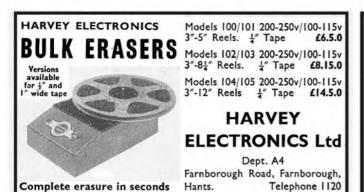
Including postage and packing.

Global Tape Head Assembly Cleaning Tool. 5/3 inc. p. & p. Canadian "Bel Cleer" Recording Tape. Standard. 5" 600' 12/6. 7" 1200' 18/6. Long Play. 5" 900' 15/-. 5\frac{3}{4}" 1200' 18/6. 7" 1800' 25/-

Long Play. 5" 900' 15/-. 5\frac{3}{4}" 1200' 18/6. 7" 1800' 2.

Postage 1/- per spool. Three or more post free.

14. UNDERWOOD ROAD, ROTHWELL, NORTHANTS.



No clicks, bangs or shadows left 🛨 Will demagnatise your watch too!

### COMPLETE "SLEEPOMATIC" UNIT FOR ONLY £20

Comprising transistorised tape machine, auto timeswitch, microphone, batteries, and under-pillow speaker.

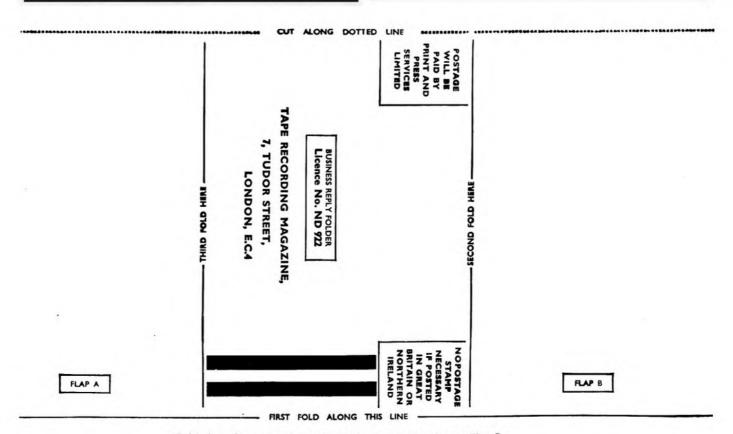
### INTERESTING FREE BOOKLET

and details of our range of tapes, discs, and equipment gladly sent on receipt of postcard.

(We are the pioneers of Automated Sleep-learning in Gt. Britain)

EDUCATIONAL RECORDINGS LTD., (Dept. T.G.)

21 Bishops Close, Church Lane, London, E.17



Fold along lines as indicated and then tuck Flap A into Flap B

RECORDER COVERS



... 63/-... 52/6 ... 55/-... 55/-... 60/-... 63/-... 63/-... 63/-... 35/-... 60/-... 65/-... 55/-... 55/-

... 57/6<sup>†</sup>

... 63/-... 63/-... 63/-... 70/-... 57/6

24-28, GEORGE STREET, HULL

A. BROWN & SONS LTD.

Philips 8108 ... 8109 ... EL3538

EL3542 EL3536 EL3515

Smart, waterproof cover to give complete protec-tion to your tape recorder. Made from rubberised canvas in navy, wine, tan, grey and bottle green with white contrasting pipings, reinforced base, handy xip microphone pocket and name panel.

2007/12/2019			
Cossor 1602			57/6
Stella ST455			63/-
			63/-
., ST454			57/6
Sala MK.5			57/6
Stuzzi Tricorder			58/-
Saba			63/-
Wyndsor Viscou			55/-
Victor			60/ <b>-</b> °
Elizabethan Princ			60/-
Avor			60/-
Esco			57/60
Majo			63/-
FT.I			66/-
FT.3		***	†
FI-Cord			52/6
Korting (4 track	ster	eo)	63/-
Harting Stereo			66/-
Fidelity Argyle			55/-
Walter 101			55/-
Simon SP4			63/ <b>-</b> °
Clarion (compl	ece	with	
strap)			52/6
Brenell Mk.5			77/-
3 star			69/-
Minivox			+
• Without p			
† Price to be		ounced	

Tel: 25413, 25412



SAVBIT ALLOY

saves wear on

soldering iron bits

The world-famous copper loaded alloy containing 5 cores of noncorrosive flux, that saves the soldering iron bit. Ersin Multicore Solder is also available in high tin quality alloys. 60/40 in 22 s.w.g. for printed circuits, transistors,

### TAPE SPLICER

Gives a professional touch-A handy precision tool allows quick and accurate editing-no wastage or post-editing clicks.
Can be mounted direct on the tape deck. It uses all your odd lengths of tape.

18/6 each



### THE HANDY DISPENSER

Easy to find in the tool box-simple to use. Virtually a third hand for tricky soldering jobs.14 feet 5-core 18 s.w.g. ERSIN MULTICORE SAVBIT alloy in a continuous coil used direct from free-standing dispenser. 2/6 each

### **BIB WIRE STRIPPER** AND GUTTER

Strips insulation without nicking wire, cuts wire cleanly, adjustable tomostthicknesses. Splits extruded plastic twin flex. 3/6 each

മ

MULTICORE SOLDERS LTD.

MULTICORE WORKS · HEMEL HEMPSTEAD · HERTS. (BOXMOOR 3636)

### SUMMER SALE!

### OF UNSOLD STOCK

		S	OL ALE		CF			9	OL ALE		CF
Elizabethan Popular 200	Save £6		£18			Stella 459	Save £11	 	£54		
Elizabethan Popular 400	Save £6		£20	5	0	Grundig TK/41	Save £11	 	£67	15	0
Elizabethan LZ/27	Save £8		£20	7	0	Grundig TK/40	Save £12	 	£70	19	0
Ferguson 3206	Save £6		£21	6	0	Sony 200	Save £23	 	£59	19	0
Wyndsor Trident 2-T	Save £8		£26	13	0	Uher 4000/S	Save £15	 	£82	13	0
Wyndsor Trident 4-T	Save £8		£28	15	0	Sony 801	Save £29	 	£64	9	0
Butoba MT/7	Save £6		£33	18	0	'Q'-Cord 203	Save £11	 	£24	14	0
Philips EL3541	Save £8		£29	16	0	Sony 500	Save £15	 	£99	9	0
Grundig TK/14	Save £6		£30	15	0	Ferrograph 424	Save £16	 	£99	10	0
Elizabethan LZ/29	Save £6		£33	18	0	Sony 600	Save £35	 	£108	17	0
Cossor 1604	Save £7		£33	19	0	Vortexion CBL	Save £28	 	£132	0	0
Luxor MP. 423	Save £24		£53	14	0	Sony 777A	Save £38	 	£128	19	0

All complete with Manufacturers' Guarantee Cards, etc. H.P. terms possible. Write for List:

If you want brochures on normal-price equipment, please indicate interests:

TAPE RECORDERS Mono under £50 Mono over £50 **Amplifiers and Tuners** Speakers and enclosures Turntables and Arms Portable Radios and Grams HOWAR

TAPE RECORDERS . HI-FI

218 HIGH ST. BROMLEY. KENT. RAV. 4000

Agfa tape is specially made to take all the knocks and wear of constant playing. The magnetic emulsion is bonded to the polyester base—for good. Heads stay clean and free from iron oxide deposits. That's why you'll get the most consistently perfect reproduction you've ever heard. Agfa tape is really special (yet it's the same price as ordinary tape).

One thing Sir Lancelot can't resist is Magneton Illustrated – our colour magazine, all about recording – and you don't have to enter the lists to get a copy – they're free. Write to Agfa Ltd. 27 Regent Street, London, S.W.1. (REGent 8581). Agfa PE Recording Tapes, Longplay, Double-play, Triple-play are available in shatter-proof plastic cassettes (5", 5\frac{3}{4}" and 7" spools).

## Agfa tape is extra tough



Products of Agfa-Gevaert AG