

#### **IN THIS ISSUE**

Do-it-yourself kit for recording TV programmes
 British Tape
 Recording Contest
 Making a feature tape
 Adding sound to cine films
 Layman's guide to electricity
 The design and function of amplifiers
 Suppressing unwanted noise
 Equipment tested
 New products
 Club news



# QUALITY PORTABLE RECORDERS NEED Mallory batteries last far longer than ordinary batteries. They deliver their power uniformly without fading for lack **QUALITY BATTERIES-MALLORY**

of rest. And they keep their energy until it's needed -you get all you pay for when you want it. It's sound sense to insist, always, on Mallory, the quality batteries for your equipment.






Five standard size Mallory Manganese batteries and a range of miniature Mallory Mercury batteries enable you to put lasting, stable power into your portable recorder.



for new ideas in batteries

MALLORY BATTERIES LIMITED CRAWLEY SUSSEX Crawley 26041



When you give a magnetic tape a new coat that:

- is shiny black
- eliminates oxide rub-off
- cuts down cleaning
- increases tape life fifteen times
- ensures intimate head-totape contact

what do you call it?

# "Superlife"

It's shiny black and it is on all polyester tapes throughout the range of 'SCOTCH' Magnetic Tape.







YOU GET THIS 5" REEL of I mil. (900 ft)

POLYESTER TAPE AND ANY 2 OF THESE 3<sup>3</sup>/<sub>4</sub> i.p.s. MONO TAPES for **40** 

TWO TAPES FOR

THE PRICE OF

Tapecraft :

TAPECRAFT brings you examples of techniques, cycles per second, frequency response response, equalisation, balance, and host of other information which cannot be learned in

any other way. All there is to know about tape—on tape. Mono only, 35/



ADVENTURE provides a unique glance into the way sound is put to work for the benefit and pleasure of mankind, it deals with intensity,

Echo, Reverberation, Fundamentals and Overtones, and a host of other things of interest to the amateur recordist.

Mono only, 27/6

YOU GET 62/6 VALUE for 30/-

# "NEW TAPE" SPECIAL











An exciting recording A Mighty Wurlitzer of percussion instru- played by Jackie ments. Fascinating Brown, Lovely ararrangements of rangements of Far arrangements of Easter Parade, Sleigh Ride and five others. Mono and Stereo TAPE No. 103

Away Places, April in Paris, and m a n y more. Mono only **TAPE No. 210** 

Harry Mortimer and the "All Star" Brass Band. Intro. Act 3 Lohengrin, Music for Royal Fireworks, Trumpet Tune and Air and nine others. Mono only TAPE No. 204

Recapture childhood memories while the Fair Organ plays When I Dance With You, Wonderful Cop-enhagen and many more. Mono only TAPE No. 203

Fabulous pianist George Feyer brings La Vie en Rose, Trois Cloches, April in Portugal, La Mer, Domino and many Mono only TAPE No. 200











gle, Sensation I and five others. Mono and Stereo TAPE No. 102

Dixieland Jazz played Morens Ellegaard, one A by dedicated men and of the world's leadbring in g accordionists, M accordionis plays Ritual
Dance, Toccata
Fugue in D r
Finlandia, and
others. Mono only TAPE No. 201

Steam Caliope A Steam Caliope — unique — playing March Militaire, Mc-Namara's B a n d, There's a Tavern in the Town, When Irish Eyes are Smilin' and many others. Mono only TAPE No. 205

Overture 1812 and Overture 1812 and Polovstian Dances, recognised as the finest tape of this work so far issued. Vienna Symphony Orchestra and Chorus of Vienna State Opera. Mono and Stereo TAPE No. 208

Authentic Hungarian Gipsy interpretations of Liszt's Hungarian Rhapsody No. 2 and Brahms's Hungarian Dances, all played in most exciting man-ner. Mono and Stereo TAPE No. 209

2 TRACK STEREO 5/- EXTRA 4 TRACK STEREO 2/6 EXTRA

make this special offer to enable you to sample, at RECOTAPE a huge reduction, the outstanding quality of this new Polyester base tape and at the same time enjoy any two of these fascinating music tapes. The usual retail price of the 900 ft. 5-in. reel of POLYESTER tape is 28/-, and the music tapes sell from 27/6 to 35/-. giving you up to 73/- value for 40/- (plus 1/6 postage and packing). All tapes offered are at 3\frac{3}{4} i.p.s., Mono and Stereo. You can purchase any two, or all, of the tapes offered. With each two purchased you will receive a 900 ft. reel of I mil. POLYESTER tape.

### POST THIS ORDER FORM TODAY

tapes selected	write the NUMBER of the d in the appropriate box litional 5/- for every 2 Track for every 4 Track Stereo o. here
RML	MONO
2RSL	2 Track Stereo

RML	MONO
2RSL	2 Track Stereo
4RSL	4 Track Stereo
Put an X if y	ou require

Tapecraft and Sound Adventure

To: ESOTERIC PRODUCTIONS LIMITED, 10 Wells Avenue, Southend on Sea, Essex
Please send to me, at the address given below, the tapes noted in the box at the side of this order. I enclose £
NAME
ADDRESS
TRM-I
EVERY TAPE UNCONDITIONALLY GUARANTEED

# If you're looking for the best buy in stereo...

# play it by ear



TSA. 100 Transistorised Stereo Amplifier:

- \* Fully compatible with any reputable equipment on the market \* Transformerless output stage eliminates inefficiency, Loudspeakers of any impedance can be used without adjustment of
- equipment
  \*Amplifiers and controls are integrated in one handsome light
- \* Can be built-in or left free-standing in its attractive Afromosia plinth-No input matching problems

PD.97 & PD.99-1 track and 1 track Stereo Tape Units:

- Complete voltage and impedance matching for playback Cathode follower outputs
- · Output voltage variable from zero to IV
- Twin recording level meters Track to track copying · Editing panel with splicing groove
- Fully interlocked piano keys · Autostop
- 3 tape speeds-71, 31, 11 ips.

79 gns

LS. 100 Loudspeaker System:

- Ideal for connection to any first class equipment on the market
- · Twelve-inch bass speaker with a roll surround and ceramic magnet logether with the famous Rola Celestion pressure unit of high flux density

  Non-resonant - Heavily lagged internally.
- Matching Afromosia cabinet.

25 gns ea.

### ruvox

WRITE FOR FULL COLOUR LEAFLET AND THE NAME OF YOUR NEAREST STOCKIST TO TRUVOX LTD . NEASDEN LANE . NW10 TELEPHONE: DOLLIS HILL 8011



Your equipment may be simpler; but your tape can be the same—if it's Kodak T-100 Tape.

# Now you can use *professional* tape, even if you're not in the business

Kodak T-100 Standard Play Tape is a true professional tape. It's used by recording studios all over the world. Now, the *identical* product (not just an amateur version) is available to the enthusiast.

Use it for your really important recordings at the higher tape speeds. Its characteristics have been specially planned to deliver the highest possible quality at speeds of  $7\frac{1}{2}$  i.p.s. and above.

#### Unique combination

When you use this superlative professional tape you'll be getting the benefit of a unique combination of features. Generous output level with low distortion. High sensitivity. Better high-frequency response. Higher signal-to-noise ratio.

You may be certain that Kodak T-100 tape will improve the quality of your recordings, whatever tape you are using now.

#### Unrivalled uniformity

Years at the top of the film business have enabled Kodak to develop the world's most advanced emulsion coating techniques. That's why the coatings on T-100 and other Kodak tapes are accurate to within *millionths* of an inch. Compare the output uniformity of Kodak T-100 tape at 10 Kc/s and see for yourself.

#### The right base

Kodak have chosen triacetate as the base material for this professional Standard Play tape. And for a very good reason. The superior

elastic-stretch properties of this material mean that, should it break through a recorder fault, it will break cleanly, and can therefore be spliced without signal loss. Only triacetate, with its built-in stretchresistance offers you this important advantage, together with a high degree of permanence.

#### Play it soon

Next time you need tape, try a reel of Kodak T-100 Tape (or its long play equivalent, V.150 Tape) and judge for yourself. But when you buy, be prepared for a surprise. The price is no more than you pay for premium quality *amateur* tapes.



### Kodak T-100 Standard Play Tape



# TOP QUALITY

TOP QUALITY DOES NOT NECESSARILY MEAN TOP PRICES. We offer you all the best makes in Tape Recorders and Hi-Fi Equipment on the lowest possible terms—10% deposit and the balance up to 12 or 18 months with NO INTEREST CHARGES. Why pay more? Why pay Interest?

WE SPECIALISE IN MAIL-ORDER, WHICH MEANS YOU CAN ORDER FROM US IN COMPLETE CONFIDENCE, WHEREVER YOU LIVE. DELIVERY IS FREE ANYWHERE IN THE U.K.

Servicing can be an additional expense. We give you I2 months' FREE service on all new equipment—if it goes wrong, we make no charge.

If you want to know more about our philanthropic institution, write or phone us now for Free Brochures and Free Details of all our Terms. (If we don't convince you that we offer the best terms in Gt. Britain, you can always go elsewhere.)

Please indicate interests:

TAPE RECORDERS

Mono under £50 
Mono over £50 
Stereo Battery 
HI-FI

Amplifiers and Tuners 
Speakers and Enclosures

Turntables and Arms ☐ Portable Radios & R/Players ☐ HOWARD

TAPE RECORDERS . HI-FI

218 HIGH ST. BROMLEY. KENT. RAV. 4000



See the April issue of this magazine, or, if you can't wait, look out for the giant announcements in the National Press on Friday, March 12th.

# THE RECORDER CO.

## for best machines on advantageous terms

		Deposit				12 Monthly Payments							
		£	s.	d.			d.	Price Gns.					
4-TRACK STERE	OMO	10	AN	UR	AL								
P. & O. Stereomaste		2	0	0	8	16	0	112					
Ferrograph 424		1	12	0	8	13	2	110					
Sony TC 500		1	9	0	8	11	8	109					
Grundig TK46	1	0	12	0	7	15	7	99					
Philips EL3534		9	16	0	7	4	8	92					
Sony TC 200	•••	8	6	0	6	4	5	79					
2-TRACK STERE	O/MC	10	AN	UR	AL								
Revox Model 736	1	3	4	0	10	11	8	124					
Brenell STB I		2	0	0	9	0	0	120					
Ferrograph 422		1	12	0	8	13	2	110					
B. & O. Stereomaste		2	0	0	8	16	0	112					
Telefunken 98	1	0	0	0	7	9	7	95					
MAINS 2-TRACK													
Brenell 5 Type " M'		9	5	0	6	18	7	88					
Ferrograph 5A/N		8	19	0	6	13	10	85					
Telefunken 85		8	15	0	6	10	8	83					
Brenell 5/2 (Meter)		7	15	6	5	16	7	74					
Brenell 5/2		7	5	0	5	8	8	69					
Truvox 92		7	5	0	5	8	8	69					
Reps RIO Mk. 2		6	4	0	4	12	11	59					
Telefunken M55		4	10	6	3	7	9	43					
Grundig TK18		4	2	0	3	1	5	39					
Grundig TK14		3	13	6	2	15	2	35					
Wyndsor 707-11		3	9	0	2	5	0	29					
Philips EL 3552 Auto		2	14	0	1	17	6	24					
Elizabethan Auto 2		2	16	6	2	0	10	26					
Ferguson 3206	:	2	16	6	2	0	10	26					
Open Saturda	y 6 p.	m		Fric	lay 6	-30	p.m						

		D	eþo:	sit	12 Pa	Cash Price		
MAINS 4-TRACK		£	s.	d.	£	S.	d.	Gns.
Grundig TK40		8	19	0	6	3	4	79
Done DIA ML 2		7	5	0	5	8	8	69
Truncas DOA		7	5	0	5	8	8	69
Dhili El 2640		6	12	0	4	17	6	62
C		4	15	0	3	10	10	45
Elibb 1 720		4	2	0	3	1	5	39
DL:1! E1 2E 40		4	2	0	3	1	5	39
Ferguson 3204		3	10	0	2	11	11	33
Elizabethan Auto 4		2	19	0	2	4	1	28
Fidelity Playmaster .		2	12	6	ī	15	11	23
SPEC	TIA		0	EE	EDI			

"SPECIAL OFFER!

"STANDARD" UNICORDER

Battery or Mains 2-speed Portable

No external mains unit required, completely selfcontained. Two built-in L/speakers. Remote
Control. Capstan Drive. Battery/Modulation
meter. Up to 2 hours' playing time using 3"
Triple play tape. Brand new. Latest model.
Guaranteed. Supplied complete with Leather
carrying case, shoulder strap, microphone, tape,
2 recording leads and earphone. List price 2 recording leads and earphone. List price 36 gns. Reduced to 24 gns. Limited supplies. Deposit £2.14.0. 12 monthly payments £1.19.5.

	Wyndsor 707-11 Philips EL 3552 Auto		3	9		2	17	6	29 24 26	Uher 4000S		10	17	0	8	2	2	103
	Elizabethan Auto 2			16				10	26	Grundig TK6	•••	6	17	ő	5	2		65
	Ferguson 3206	•••	2	16	6	2	0	10	26	Butoba MT5		6	4	ŏ		12		59
Open Saturday 6 p.m.—Friday 6-30 p.m.								Telefunken 300 National Voice Or		6	17	0	4	12	11	59 46		
	H.P. also	over	. 18	an	d 24	mor	nth	s		Philips EL3586			16	6		0		26
1	If unable to ca or tel									or send depo							deli	very

Separate record and replay amplifier. 3 separate mixing controls. 3 speeds—7½, 3¾, 1½ i.p.s. Fully transistorised. 8 watt. output per channel. Echo multi-play and synchronising facilities. Synchronous motor. Housed in attractive, contemporary Danish designed teak cabinet. Available in 2- or 4-track versions. II2 gns. Also available as a suitcase model. 117 gns. (Deposit £12.17.0; 12 payments of £9.3.4).

AMPLIFIERS
Armstrong 222 Stereo 20w.
Truvox TSA 100 Stereo 20w.
Rogers HG88MK Stereo 24w.
Leak Stereo '30' 20w.
Tripletone Major 12-15w. 27 51 10 9 40 49 15 18 Armstrong 224 FM ... Armstrong 223 AM/FM ... 22 10 0 28 15 0 TUNER/AMPLIFIERS 52 15 0 26 10 0 37 10 0 Armstrong 227 Stereo ... Armstrong 127M 5w. ... Armstrong 127 Stereo ... LOUDSPEAKERS Wharfedale W3 ... Wharfedale W2 ... 39 39 29 27 10 ... ... Goodmans Eleganzia II ... Goodmans Maxim... Mini B ... 17 10

B. & O. STEREOMASTER

£12.0.0

We will be pleased to demonstrate these fine models

Luxor SH/314 14in. Elliptical Teak or Oak


or send full details.

(DEPT. T) 188, WEST END LANE, WEST HAMPSTEAD, LONDON, N.W.6

Telephone: SWI 4977

FREE DELIVERY PART EXCHANGE

#### THE RECORDER CO





#### plug bound...or location bound?

The FI-CORD 202 high fidelity recorder lets you off the lead for on-the-spot recording

No bigger than a satchel and just 6½ lbs. the Fi-Cord 202—now available using rechargeable batteries-combines all the advantages of full size equipment with absolute portability. Hand-built to professional standards, this is the recorder chosen by major broadcasting companies throughout the world. No other equipment offers such flexibility at such modest cost.




#### -1-CORD 202


#### BRIEF SPECIFICATION

- \* Wide frequency response: 50-12,000 c.p.s. ± 3 d.b. at 71 i.p.s.
- \* 2 speeds: 7½ and 3¾ i.p.s.—giving up to 48 minutes of recording per track using standard 4" spools.
- \* Vu-meter and battery indicator.
- \* Constant motor speed with wow and flutter figure of less than 0.3 r.m.s. at 7½ i.p.s.
- \* Twin output sockets for any microphone with an impedance from 20-1000 ohms. Two microphones can be used simultaneously.
- \* Separate batteries operating motor and electronics to reduce motor noise to a minimum.
- \* Remote control socket for greater versatility.
- \* Built-in speaker for monitoring.
- \* Size: 9" x 61" x 41".
- \* Fast forward and fast rewind
- \* Many extras available including black calfskin carrying case, microphones, headphones, amplifier/speaker unit and transistorised mixer.
- \* NOW AVAILABLE WITH CHOICE OF FOUR POWER SYSTEMS
  - 1 Long life mercury batteries
  - 2 Rechargeable batteries with charging unit
  - 3 Power Pack for use with 12v car battery
- 4 Power Pack for use with AC mains 110-240v

For full details and brochure, write- FI-CORD INTERNATIONAL 40A DOVER STREET • LONDON, W.1 • HYDe Park 3448



**Lawrence of Arabia** 



# **The Yellow Rolls Royce**

Who put the sound and fury into 'Lawrence'?

Who taped the purr of 'The Yellow Rolls Royce'? Zonal.

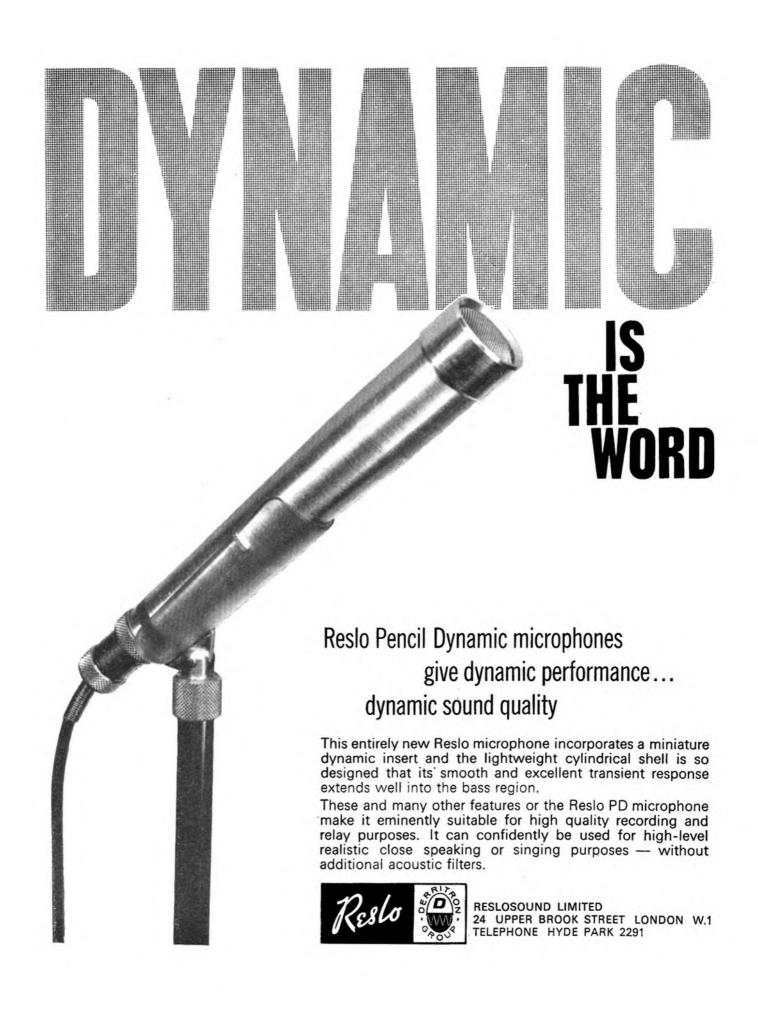
They both sounded pretty good.

You can get recording tape of the same professional quality in most hi-fi shops and a good many radio stores. You ask for Zonatape, and you get results to match.

It's made by Ilford, the photographic people.

ILFORD LIMITED liford, Essex

The new symbol of the liford Group



# For a REALLY high standard of performance...

... buy a Brenell tape recorder. Whether you choose the basic MARK 5 Series 2, the more advanced MARK 5 Type M or the STB1, with its many features and facilities, all are capable of giving magnificent results combined with the famous Brenell reliability.

Compare these specifications with any other tape recorder on the market:—



#### Mk 5 Series 2

4 tape speeds 17, 32, 71 and 15 i.p.s. ' frequency correction at all speeds · 3 motors (capstan drivehysteresis synchronous) · low wow secs.) · digital rev. counter.



#### Mk 5 Type M

as Mk 5 Series 2 PLUS:-Separate record and playback heads and amplifiers recording level meter tape monitoring while re-cording separate bass and treble controls superb finish.



#### STBI

Especially designed for use with external High Fidelity amplifiers. Mono/stereo record/playback facilities with twin recording and twin playback pre-amplifiers immediate comparison of original and recorded signals adjustable bias level playback facilities for ½ and track mono/stereo tapes · soundon-sound facilities 2 edgewise meters for recording level, tape output level and bias level.


For full details of these recorders write to the sole manufacturers:—



#### BRENELL ENGINEERING CO. LTD

231/5, Liverpool Road, London, N.I. Telephone: NORth 8271 (5 lines)

Please note our new address



"I knew you'd get a 'Ferrograph' in the end!"

"Yes, I must admit it's simply superb. Y'know, when you told me that the 'Ferrograph' was really outstanding, I was just a little sceptical. Now I'm not. You were absolutely right—it's a first-class engineering job. These 'Ferrograph' people certainly know their stuff."

"They should do-they manufactured the very

first British tape recorder way back in '48."

"Well, it's obvious that they built a lot of knowhow into this machine: its performance is everything you said it would be—and more."

"Fine! I've had my 'Ferrograph' for years and it still gives me the same high performance as when I first bought it, so I knew I'd be safe in recommending the 'Ferrograph' to you."

# The Incomparable Ferrograph

THE FERROGRAPH COMPANY LTD., 84 BLACKFRIARS RD., LONDON, S.E.1. WATerloo 1981



## modern homes need modern sounds

Hear and compare the world's finest sound producing equipment for the home. The top loudspeakers, amplifiers, tape-recorders, pick-ups, tapes and accessories have been brought together under one roof to give you a superb Festival of Sound. Both newcomer and expert... and everyone who takes pleasure in using and listening to Hi-Fi equipment must visit this International Audio Festival & Fair.

# to obtain complimentary tickets,

just ask at your nearest Audio, Record, Radio or Music Shop, or write direct (enclosing stamped and addressed envelope) to: AUDIO HOUSE, 42 MANCHESTER STREET, LONDON, W.1.



Vol. 9

No. 3

March 1965

IN THIS ISSUE

Tape trends and tape talk 96

By the Editor

Producing a feature tape 97
Peter L. Bastin

British Tape Recording Contest 98

Entry form and details

Tape and Cine 101

Peter Ryde

Do-it-yourself VIDEO 102
Peter L. Bastin

This electricity: putting it to use 104

Charles Norman

Tape in his knapsack 105

The design of amplifiers 106
Peter Milton

Tape and Noise 108
B. E. Wilkinson

Book reviews 109

Test Bench II0

Magnetophon 96

New Products 112

News from the clubs 115

Tape exchanges 115

Tape Bookshop 117

Advertisement Inquiries Service 121

COVER PHOTOGRAPH: John Cordeaux, Head of Sound Broadcasting in Thomson Television (International) Ltd. uses his Uher 4000 Report stereo battery model to record an interview with an "officer-in-charge-of-camels" in the South Arabian Desert. See also "Tape in his Knapsack" on page 105.

"TAPE Recording Magazine" is published on the third Wednesday in the month, by Print and Press Services Ltd., from 7, Tudor Street, London, E.C.4.

"TAPE Recording Magazine" is available by a postal subscription of 25s. per annum (U.S.A. \$3.75) including postage, or it can be obtained at newsagents, bookstalls and radio and music dealers. In the event of difficulty, write to the Publishers at 7, Tudor Street, E.C.4.

Back numbers, if still in print, are available at 2s. 6d. per copy.

Address all communications

7 TUDOR STREET, LONDON, E.C.4

#### EDITORIAL

FLEet Street 1455

ADVERTISING

LUDgate 9088

Editor, R. DOUGLAS BROWN Assistant Editor, FRED CHANDLER

## Tape trends and tape talk

#### By the Editor

THE VALUE OF TAPE recording in education now seems to be beyond reasonable challenge and most education authorities have now accepted that schools should be able to requisition for recorders as essential equipment.

Evidence of the importance now attached to a proper understanding of these new teaching aids comes in the form of a course and an exhibition which has just taken place in West Suffolk. The county's Education Committee closed every school in its area to make certain that all teachers should attend. The National Committee for Audio-Visual Aids in Education and the National Union of Teachers helped in the organisation and about 600 teachers were present.

The response to the invitation to the recording industry to participate in the exhibition was very impressive. The course and the exhibition covered visual as well as audio aids, of course; but tape has now found its appropriate place in the scheme of things.

It is impossible to over-estimate the value of getting children accustomed to tape recording activity while they are still at school

THE ARRANGEMENTS FOR the holding of the Congress of the International Federation of Sound Hunters and of the judging of the International Recording Contest in London next October are going forward very well, I understand.

There are encouraging signs of BBC interest in the events and good reason to hope that CIMES 1965 will indeed be a milestone in the progress of amateur tape recording in Britain.

With a government department charged with special responsibility for encouraging the constructive use of leisure, the International may even hope for the sort of official government encouragement that it has been given in some other countries, notably France.

Talking of CIMES, Ray King, who walked off with the Grand Prix in last year's Contest for his "Sink Symphony" tape, tells me that he has now heard that his prize trip to the United States will embrace the whole country from New York to San Francisco. He hopes for special opportunities to meet tape enthusiasts on the other side of the Atlantic. You'll be hearing about it from him when he gets back.

Full information about the British Tape Recording Contest 1965 was issued to the press at a recent gathering in London. The Contest has now blossomed into an all-industry exercise and the unique relationship which this magazine has had with it, as its originator and organiser for many years, has ended. The committee now hopes that the Contest will have the active support and stimulus of every publication which claims to serve the tape industry.

We shall continue to regard the Contest as the most important event promoting amateur tape activity in this country and it will be given the space and attention which this merits. In this issue we publish, as in previous years, the full rules and entry forms.

Next month we shall offer advice to competitors on the sort of points the judges look for when they come to select the winning tapes.

Recently I was invited to join the jury which picked the winners of a "Sound and Vision" contest organised by the 3M Company, the manufacturers of Scotch tape. In this contest, entrants were not called upon to do anything as difficult as produce a feature tape. But they did have to produce evidence that they had purchased a reel of tape.

The fact that there were 3,600 entries, therefore, was an encouraging indicator of the way in which amateurs

are now buying tape.

It may be ambitious to hope for an entry in the British Tape Recording Contest on that scale (the judging of so many tapes would present a really formidable problem!), but we do hope for and expect a much bigger entry in the BTRC this year than ever before.

Tape recording clubs should make a point now of approaching their local retailers to make certain that they are displaying a poster advertising the Contest and that they have entry forms available. If not, let us know.

And every tape recording club should aim to enter a tape as a club, as well as at least one dozen tapes from individual members. The rules have been adjusted this year to make it easier to enter and the creation of a special novices class means that anyone can feel he (or she) has a fair chance.

WITH ALL THIS TALK about the need to hold down prices, I wonder what will be the effect of a legal judgment recently which frees British manufacturers from the obligation to pay patent royalties on transistors to America.

It seems that British makers and users of transistors have been paying about £1,500,000 a year in royalties to an American firm for the past 16 years. These royalties are stated to have added between  $2\frac{1}{2}$  and 5 per cent to the invoice price of many items of equipment which have incorporated them.

A writer in the *Daily Telegraph* hopefully greeted the court decision with a forecast that "widespread cuts in prices of radios, television sets, tape recorders and other equipment" would result. I wonder. In fact, of course, transistors have not yet been widely adopted in British-made recorder design.

It is, however, reasonable to expect increasing use of transistors in recorders and associated equipment. The judgment, therefore, should help to offset what seems the normal tendency for production costs to rise.

#### LAUGH WITH JEEVES



"This 1800 ft. reel of tape you sold me; it only measures 1723 feet 4½ inches."



PETER L. BASTIN who won the Philips Shield\* for the best entry in the Documentary and Reportage section of the 1964 British Amateur Tape Recording Contest describes the preparation and production of his successful tape "The Devil Undone"



# Imagination and patience are required for a feature tape

THE big problem was what to do. A gripping, cliff-hanger story, a bit of folksy stuff about charwomen, a documentary about turret-lathe operators, or four minutes of the lesser swallow-tailed swallow? No, all these had been done before, in countless different and indifferent ways. A friend suggested I stick to the dramatised documentary, with which I had had some success in the past. This meant a hefty search to find a suitable subject, and it proved to be the most difficult part of the whole thing.

It took me from Christmas until about March to hit upon the right material, discarding in passing some half-dozen different stories, legends, folk tales and so on. Even so, the legend which I eventually settled upon needed some careful scripting and re-writing to lend itself to dramatisation.

Fortunately a basic script emerged fairly rapidly. Douglas Brown, in a broadcast last year, confirmed the approach to a documentary which I have always considered to be the right one: simple, direct, with a punch in the right place. So the working script began to take shape, and I went into close co-operation with myself to work out the best means of putting the thing over.

The story opened at the present time and developed as a sort of "flashback." The idea was for a car to draw up at an old country pub, for me to get out and launch into the story. So one day, while out in the country, I found a layby where there was an enormous tip of ashes. I stuck the microphone of my Philips battery portable in the grit, switched on, shot off in the car, came back got out and recorded the opening words of the script. Only the latter half of the recording was used, of course.

I then needed footsteps on gravel and the opening of an old wooden door. Footsteps on paving slabs and the clattering of our coal-store door had to do. All this was carefully sorted out, dubbed on to one of my Ferrographs and put on ice until it was needed for integration in the master recording.

Some time in May I started on the recording. I recorded the opening sequence followed by the "narrative" track—the basic story of a cobbler who said he would sell his soul to the devil for a pot of gold, then turned the tables on the devil 1½ minutes from the end of the tape. This narrative track had gaps in it for other voices, effects and so on, and sounded quite silly when played back.

The next job was to record a second track with the voices of the devil and the cobbler on it. This was to be one of those split-second timing jobs and caused a good deal of paint to blister in my studio. The cobbler had a simple and indeterminate West Country accent, but it was some time before I evolved the right kind of voice for the devil.

I felt that this unsavoury character should have not only an unsavoury voice but something in it or about it that was sinister and comical at the same time. I tried everything I could think of, from cardboard tubes to double and half speed recordings. At last it came. I connected my microphone into an electric guitar amplifier of dubious fidelity, turned the tremolo half way up and there was the quavery old devil, large as life!

Now I sat back and reviewed the situation. I had the opening sequence and the narrative on tape. What I now had to do was to insert the cobbler's voice and the devil's voice into the spaces in the master tape. Not only that, I had to clip or expand their dialogue to fit the times in the spaces. I managed to do this with some cursing and recorded them with ten seconds between each. It was then comparatively simple to cue them into the master tape. I think I should say at this point, at the risk of promoting some argument, that I never edit my tapes by cutting: I don't believe that

\* We would like to offer our apologies for incorrectly stating last month that Richard A. Margoschis was awarded the Philips Shield for his Contest tape "The Songster's Fantasia." In fact he was awarded the Kodak Shield presented by Kodak Ltd.

it is really necessary to cut tape when you have two or three machines at your disposal. It costs money, anyway!

I played the master tape over innumerable times but, despite the fact that I had recorded at  $7\frac{1}{2}$  ips on two Ferrographs, I was beginning to get a little worried about possible future loss of quality. Whatever anyone may say, there is a distinct dip in the quality of a recording after even the first dubbing, and here I'd dubbed over from one Ferrograph to the other more than once. As I saw it, I still had two more dubbings to do—the assorted background noises and a "linking track" which I had decided should be music of some sort.

I felt it was impossible to do a multitrack of both effect noises and the linking music, so I put on the effects first. A barroom background of voices and clinking glasses was on an old tape loop, multirecorded with my own sweet voice to produce an unintelligible babble. Horses' hooves were easy enough—a mouth "clocking" noise.

So I came to what I considered to be one of the most important tracks of the tape—the musical link, the means of "punctuation" and emphasis, the mood-setter and similar Hollywood expressions. I used an electric guitar, hooked directly into the receiving Ferrograph. Unfortunately I did not have my reverberation unit at the time, which may have been a pity—I don't know. I had umpteen musical dry runs, using chords, glissandos and what I imagined to be haunting melodies behind the narrative. Not being a very good musician, I made up the music as I went along, discarding quite considerably over the numerous dry runs. Eventually I was ready, and taking hold of the guitar in a murderous grip, I switched on. Fine.

I had left the music track until the last for two reasons. Firstly because it is impossible to gauge the mood of music required until the master tape is completed, and secondly because there would be very little deterioration of the quality due to dubbing. Speech can be dubbed several times without noticeable effect, but music can be ruined after two or three dubbings.

The tape was now complete but I had forgotten one thing. The original timing had been mucked about and I was not at all sure that I was still within limits. But I was, by 15 seconds! So there it was. One masterpiece completed. I was not too happy about the sound quality in parts, due to a good deal of dubbing, which is another point, I suppose, to the splicing enthusiast. On the other hand, you tend to listen to your own tapes with considerably more critical attention than another listener. I played the tape back some weeks later and the quality sounded perfectly adequate so I packed it up and sent it off.

It is said that you learn something every day and so you do. I know that you learn something every time you make a feature tape, something which helps you to make a better one next time. For example, I have learned that the essence of a good tape is a simple story, put over in such a way that the audience's attention is captured from the very beginning. A note of mystery in the opening statement makes people listen and say "Now what's all this going to be about?"

Music is also very important but not always necessary. A clock ticking or a roar of traffic may be just as effective, but the purpose is the same. Good tapes can be made with care, technical know-how and above all, imagination, and a great deal of enthusiasm and patience.

# THE BRITISH TAPE RECORDING CONTEST

1965

The 1965 British Tape Recording Contest is organised in three sections: for Novices who have never entered a Contest before and who have less than a year's experience of the hobby; for Amateurs, with more experience but for whom tape recording is only a hobby; and, for the first time this year, for professionals—those who are, or have been, employed in professional studios.

Thus, for the first time, it gives the opportunity for enthusiasts at every level to compete on a basis which gives everyone a fair chance. The award-winning tapes will represent the best

in tape recording activity in Britain at every level.

While the scope of the Contest has thus been broadened, in other ways its rules have been greatly simplified in order to make

it easy to enter.

Once you have decided your status, i.e., novice, amateur or professional, your entry will automatically be submitted in the appropriate section of the Contest. It may be of any kind and on any subject; there are no limitations of any kind on content or technique. The only condition you must be careful to fulfil is the time limit.

Tapes sent by Novices must not exceed four minutes' duration. The limit for Amateurs is ten minutes, and for Professionals it is fifteen minutes.

The rules are printed in full on the opposite page.

Entries may be submitted by schools, clubs or other groups, as well as by individuals.

The best tape in each of the three sections will win a £25 cash prize and a Silver Trophy. And the best of the three section winners will be chosen as "Tape of the Year" and, as such, will be awarded an additional £50 cash and a special Silver Trophy.

Entrants in any of the three classes will have a fair chance of winning the top prize. All tapes submitted will be judged by a panel of distinguished tape recording experts. As well as hearing the tapes, they will study the entry forms and will make appropriate allowance for the capabilities of the equipment used, so that no one is handicapped by modest resources.

The entrant who demonstrates exceptional skill or ingenuity with a cheap recorder will stand a better chance than the professional with the most expensive equipment if he produces an unimaginative or pedestrian recording.

This is essentially a *Recording* contest and the prime aim of competitors should be to produce the best recordings they and their machines can give.

# THE PRIZES

The Prize List for the 1965 British Tape Recording Contest includes:—

£50 and a SILVER TROPHY for "The Tape of the Year."

£25 and a SILVER TROPHY for the best tape entered by a Novice with less than one year's experience of recording.

£25 and a SILVER TROPHY for the best tape entered by an Amateur with more experience.

£25 and a SILVER TROPHY for the best professional recording.

In addition, there will be many other handsome silver trophies for outstanding entries.

The best Amateur British tapes will be considered for entry in the International Recording Contest, in which they may win further valuable prizes.

Winners will be brought to London for a special celebration party at which they will receive their awards and have the opportunity to meet the Contest judges and organisers.

Three months to make your tape

The closing date for entries is Monday, 31st May, 1965. (Please note, this date is earlier than in previous years.)

All tapes, together with completed entry forms, must be submitted to reach British Tape Recording Contest, 7, Tudor Street, London, E.C.4, by that date. Stamps to cover return postage must be included.

JUDGING: Judging will take place in June. Names of Judges and other information about the Contest will be published as available.

ENTRY FORMS: You will find an entry form opposite. Further entry forms may be obtained from your local dealer or the secretary of your tape recording club.

secretary of your tape recording club.

COPYRIGHT CAUTION: Tapes must be original recordings. They must NOT contain any material from radio programmes or commercial recordings. If any copyright material is used (for example, if you play or sing a 'pop' song) full authorisation for its use must be submitted with the tape. For advice on copyright, you can consult the Mechanical Copyright Protection Society Ltd. at Elgar House, 380 Streatham High Road, London, S.W.16.

SPONSORS: The British Tape Recording Contest is sponsored by an Organising Committee representing the leading firms marketing magnetic tape in this country: Agfa, BASF, Emitape, Kodak, Mastertape, Scotch, Philips and Ilford-Zonatape.

INTERNATIONAL CONTEST (CIMES) 1965: Since its inception in 1957, the British Contest has been linked with the International Recording Contest (CIMES), and this link will continue. The best entries in the British Contest will be eligible for consideration when a choice of six British entries for the International Contest comes to be made. This choice, and the submission of the tapes to the International event, is the responsibility of the Federation of British Tape Recording Clubs, which is represented on the Organising Committee of the British Contest. The International Contest rules vary from those of the British Contest, mainly in that entries must be made in one of half a dozen different classes. Those who are interested in having their entries considered for both British and International events should study the fuller explanation opposite.

#### ENTRY FORM

#### **British Tape Recording Contest** 1965

Name and Address (in block letters)
AgeOccupation  How long have you been doing amateur recording?
Special interests
Data on the attached recording:—  1. Title—if there is one  2. Exact duration  3. Category in which you wish it to be entered (Novices, Amateur or Professionals)
8. When and where was the recording made
9. Titles of works used. Names of authors or composers, duration etc.
10. Names of any assistants and how they helped in making the recording
DECLARATION (cross out whichever is inapplicable)  *I declare that the enclosed tape is entirely my own work, and tha I have not included on the tape any copyright material from radio commercial recording, or any other source.  *I declare that I hold documentary authorisation to use any copy right material included on the enclosed tape.

Signed.....

#### BRITISH TAPE RECORDING CONTEST 1965 RULES

1. Classes of entrants will be as follows:-

Novices.—Those who have owned tape recorders for under one year and have never entered a tape recording contest before. Maximum playing time for entries: four minutes.

Amateurs,—Those who have owned tape recorders for more than one year but for whom tape recording is only a hobby. Maximum playing time for entries: ten minutes.

Professionals.—Open to those who are or have been employed as professional sound recordists. Maximum playing time for entries: fifteen minutes.

If recordings are of singers, players, actors, etc., the quality of their performance in these roles will not affect judgment of tapes.

- in these roles will not affect judgment of tapes.
  3. No tapes submitted may contain anything taken from radio or TV transmissions or commercial recordings. Any competitor who has fully or in part used any literary or musical production of which he is not the author or composer and which is still in copyright, must obtain authorisation from the author, composer or organisation owning or controlling the copyright and must produce proof of such authorisation. This proof must be submitted with this form and must state expressly that the author, composer or the organisation owning or controlling the copyright forgo any payment by the broadcasting organisations which transmit the recording. (This does not imply that, in the countries where they apply, the normal rights of payment arranged by the organisations owning or controlling the copyright are relinquished.)
- 4. Tapes must not include any matter other than that which forms the entry. The programme must commence at the beginning of the tape and only one track may be used (when judging, there will be no reversal of spools to hear second tracks). Tape should be prepared between white or coloured "leader" tapes.
- 5. Recordings must be made on \(\frac{1}{2}\)-inch tape at either 15, 7\(\frac{1}{2}\), 3\(\frac{1}{2}\) or 1\(\frac{1}{2}\) inches per second. Stereo recordings may be entered.
- 6. The British entries in the International Recording Contest (CIMES) will be selected from among the winning tapes in the British Tape Recording Contest. The rules of the two Contests, however, vary in some important respects and if you wish your entry to be considered for both British and International Contests you should write for a copy of the International Rules to 7, Tudor Street, London,
- 7. All tapes will be returned to competitors, provided adequate return postage is sent with entries. But the Contest organisers will retain copies of the winning tape and of the runners-up tapes. Copyright of these will be the property of their owners, but the Contest organisers reserve the right to arrange for the publication of the whole, or parts, of any or all of them, by radio, disc or tape, or by any other
- The Contest is open only to residents in the U.K. The decision of the judges will be final and no appeal may be made, nor correspondence entered into.
- 9. The closing date for receipt of tapes will be Monday, 31st May, 1965. No entries received after that date can be considered in any circumstances. The winners and the runners-up will be notified immediately judging is completed and a complete list of awards will be circulated to all entrants.
- 10. Every tape entered must be adequately packed and properly stamped and must be addressed to the British Tape Recording Contest, 7, Tudor Street, London, E.C.4. An entry form, fully completed, and return postage, must be included with the tape. Name and address should also be written on a small label firmly affixed to the tape spool and to the containers, and the title of the entry written on the leader tape.

#### INTERNATIONAL RECORDING CONTEST (CIMES) 1965 SUPPLEMENTARY RULES

- The International Contest is open only to bona fide amateur recordists and the production of tapes submitted must be entirely the work of entrants both as regards recording and editing.
  - 2. The International Contest is open to entries in six sections, as follows:-A. Compositions (radio plays, drama, sketches, etc.). Entries must not exceed 15 minutes' duration.
  - B. Documentaries and Reportage. Entries must not exceed 10 minutes' duration.
  - C. Music or Speech (solo singer or player, orchestras, choruses, poems, etc.) Entries must not exceed four minutes' duration.

    D. Actuality ("snapshots" of unusual sounds or historic moments). Entries must not exceed four minutes' duration.

  - E. Technical Experiment (electronic music, trick effects, etc.). Entries must not exceed four minutes' duration.
  - F. Schools (feature tapes on any subject and of any type). Entries must not exceed fifteen minutes' duration.
- (Note.—Any tapes produced by amateurs to comply with the conditions of the International Contest in classes B, C, D and E would automatically comply with the rules of the British Tape Recording Contest 1965. But tapes intended to be eligible for classes A and F of the International Contest would have to be limited to a maximum duration of ten minutes if they were also to be entered in the Amateur section of the British Tape Recording Contest 1965.)

I should like my tape to be considered for the International Recording Contest (CIMES) as an entry in the ..... section. I declare that I have no professional status as a sound recordist.

Signed .																															
----------	--	--	--	--	--	--	--	--	--	--	--	--	--	--	--	--	--	--	--	--	--	--	--	--	--	--	--	--	--	--	--


E. Rorbaek Madsen World famous authority and chief of B & O's Electro-acoustic Laboratory and Sound-film Division.






#### ...when Quality is the First Consideration


## Bang & Olufsen—a brilliant combination of advanced Danish Radio Engineering and modern Scandinavian design




Master 900 K, all-transistor mainsoperated stereo radio. This set was awarded a prize at the 1964 Hanover Fair and introduces a new concept in radio styling. L.W., M.W., Marine, F.M. wave bands. Power output 2 x 6 watts. Dimensions 5.7" high, 29.3" long, 8.8" deep. 59½ gns.



The Beolit 611 De Luxe, a superb high fidelity portable radio, 4 wave bands L.W., M.W., S.W., and F.M. Push-button operation. "Floating Touch" duplex dial drive. Automatic frequency control circuit on FM. Large high-quality speaker. Unsurpassed sensitivity, reliability, and battery economy. Built in radicator gives positive tuning. Excellently suited as a car radio (lockable car mounting bracket available as an extra accessory). 34 gns.



Beomaster 900 RG De Luxe, the first fully transistorised stereophonic radiogram from Bang & Olufsen. The Beomaster 900 RG de Luxe offers a new concept in stereophonic sound reproduction. Housed in an elegant low modern console are two superb instruments: the new all-transistor Beomaster 900 stereo radio and the internationally acclaimed B & O stereo record player with the sensational B & O pick-up. Built-in B & O pressure-chamber speakers provide rich tonal beauty. Space is provided for installation of tape recorder. There is also storage space for records and tapes. 159 gns.



Beocord 2000 K, prize-winner at the 1964 Hanover Fair, a supreme example of B & O audio engineering. The first all-transistor hi-fi stereo tape recorder with a professional specification which has been acclaimed in international trade and tape-amateur circles for its carefully planned design, advanced features, and outstanding performance. The BEOCORD 2000 K is the ideal tape recorder for the enthusiast whose only interest is perfection. Available in a 2-track and a 4-track version. 112 gns.

Bang and Olufsen products are available only at authorised quality dealers

#### BANG & OLUFSEN U.K. SALES DIVISION

EASTBROOK ROAD, EASTERN AVENUE, GLOUCESTER. Tel GLOS 25634. Telex 43/215. Grams DEBLEC Gloucester

Northern Ireland Distributors: Messrs. Solomon & Peres Limited, Belfast 1.

Distributor for Scotland: Bryterlite Electrical Co. (Glasgow) Limited, Glasgow, C.2.



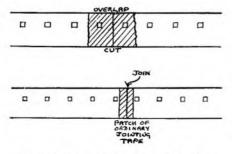
TAPE AND CINE. The fourth article in our new series giving advice on the exciting possibilities when tape is linked with cine photography. This month our expert describes the use of perforated tape to maintain exact synchronisation of sound and picture.

# Perforated tape is best for exact sync.

By PETER RYDE

FOR most straightforward film sound tracks, you will find normal quarterinch wide recording tape quite adequate, at any rate to begin with. But as soon as you progress to more complicated tracks which are of greater technical intricacy, you will find it easier to work with perforated tape. This is more costly, but it gives you completely reliable synchronisation, which plain tape does not, and it also makes it a great deal easier to do all kinds of special jobs such as cutting to music.

The reason why you need perforated tape to ensure 100 per cent accurate synchronisation is quite simple. With plain tape, the drive can only be by friction, and you cannot rule out the possibility that the tape will slip between the capstan and the pinch roller. This does not matter in the recorder, but it matters very much at the synchroniser. For 100 per cent lip-sync., the synchronisation of speech with lip movements, or of spot sound effects with their screen cues, requires the sound and picture to be synchronised accurately to within about a twentieth of



Joining perforated tape. Top: Cutting. Overlap one complete frame, register the holes and cut halfway between them. Bottom: Joining. Perforated jointing tape is not required.

a second; the smallest amount of slip is therefore sufficient to upset lip-sync., although the same inaccuracy would pass undetected in a loosely synchronised commentary-and-music track.

It is also possible that the tape may stretch

in time. With plain tape, this stretching would cause the sound to get progressively further and further behind the picture as a cumulative error developed during the film.

For use with perforated tape, the normal synchroniser capstan is replaced by a sprocket wheel whose teeth engage with the holes. It is thus impossible for the tape to slip in the synchroniser. Perforated tape is unlikely to stretch, because it has to be made from standard play base—with thinner bases the perforations would tear. But if it does stretch, no sync. error results, because the engagement of the teeth in the holes provides a positive registration, and no cumulative error can arise. It would be virtually impossible for the tape to stretch enough to prevent the synchroniser sprocket engaging with the perforations.


Several kinds of perfotape are available. All are quarter-inch wide, but the pitch and size of the perforations varies from type to type to suit different purposes and equipment.

For amateur work, the most convenient type is Cinetape A. This has 16 perforations per 3½ inches of tape, so that with the film running at 16 fps, and the tape at 3½ ips, 16 frames of film and 16 "frames" of tape are used per second. Thus although the linear measurements of the tape and film are quite different (16 frames of 8 mm = 2.4 inches) it is easy to establish a 1:1 relationship between them, since an equal number of frames of each are used in a given time. For example, if you want a length of tape which will run for exactly as long as a particular shot in the film, you simply count the number of frames in the shot and cut a length of tape with the same number of frames. Or again, if you find that a particular screen cue begins at, say, the 94th frame of a shot, the sound for it must start on the 94th frame of the corresponding tape.

Since this 1:1 relationship is the basis of most of the special effects you will want to try, you need to equip yourself with some device for counting the frames of tape and film. The counter illustrated is for 16 mm film, but versions are available for 8 mm or for perforated tape. Ideally, one needs a counter each for the film and the tape, but at £5 a time, this is costly. A compromise is to have one counter with both tape and film sprockets on the same shaft. Alternatively, one can prepare table-edge scales against which lengths of tape and film can be measured by hand. These are adequate where only short lengths are involved.

To make a film scale, you need a piece of white lead or scrap film; this can be marked with blooping ink or a chinagraph pencil, and taped to the table edge. There is no need to number every frame—alternate frames, or even every fifth one will be adequate. A tape scale can be made from a length of perfotape in the same way, but as it is very flimsy, it pays to stick it to a piece of stout card first.

Apart from the fact that the perforations reduce the area available for use, there is no difference between plain and perforated tape from the recording point of view. No modifications of any kind whatever are needed to the recorder, and you simply proceed as usual, except that you cannot use all the tracks. With Cinetape A, the perforations occupy the space of one-quarter track: according to which way up you use it, this can be either track 2 or track 3. Many people prefer to have the perforations in track 2, since this enables them to play tracks 1 and 3 in parallel. On twintrack machines, the perforated track has to



The Thomas frame counter. Available to suit all film sizes, and perforated tape.


be lowest, and you can only record on the top track of the tape.

Unfortunately, not all synchronisers can be converted to take perforated tape, because the circumference of the plain tape capstan may not be equal to a whole number of tape frames and therefore it may be impossible to replace it by a sprocket wheel. However, the Eumig is readily convertible, and so is the Synchrodek, a separate unit which can be used with virtually any projector. Special conversions can be arranged for a few other machines with built-in synchronisers. In case of doubt, you should consult K.G.M. Electronics Ltd., who supply the special sprocket wheels, and whose address is given on page 102.

Once you have got yourself equipped to use perforated tape, all sorts of things become possible. You can even produce films with lip-sync. dialogue—though this must be left to a later article. For the time being, here are some more straightforward ways in which perforated tape can help you, apart from merely giving you more accurate sync.

Since the correspondence between the frames enables you to establish and maintain a sync, relationship between the tape and film even when they are not locked together by the synchroniser, you will find that it is no longer necessary to do all the recording after the film is edited. You may find it much more convenient to record the commentary, or parts of it, at the editing stage, and then build up the sound and picture together. This is particularly useful where the timing has to be very accurate.

(Continued on page 102)



### DO - IT - YOURSELF

# VIDEO

THIS was to be the first time that I had seen a video recorder. I'd heard about them, about the £35,000 Ampex, the lost-and-gone-forever Telcan and the £1,000 Philips machine. But this was different: a video recorder for the enthusiast, costing very much less than anything so far produced.

This machine which comes in a kit form at £97 10s. or assembled at £150, was designed by Bill Rundle and is marketed by Wesgrove Electrics of Nash House, Nash Street, Worcester. Mr. Jack Jones, who handles the marketing of the recorder explained to me that the machine has taken five years to develop but that research and experimentation stretches back a good deal longer than that.

The VKR500 uses the well-known

#### TAPE AND CINE

(Continued from page 101)

It is very difficult to achieve split-second timing when recording the commentary direct to the picture, or even when you are using a pilot. But if you have a difficult sequence to cope with, you can now record the comentary first, and then, by simple, if rather tedious, counting of frames, you can do the final cutting of the picture to match the recorded tape.

the recorded tape.

Any number of sequences can be prepared separately in this way and joined up later, but if the rest of the film does not require this special accuracy, you could join up the remainder and record the commentary for this in the usual way, direct to the picture, or by using a pilot. The lengths of tape and film for the special sequence would then be cut into the main rolls at the appropriate points.

In order to establish the correct points for the insertion of the additional lengths, you would have to wind the film through the counter from the start mark down to the insertion point and note the number of frames. By running the tape through its own counter for a similar number of frames,

you would discover where to cut the tape. Another method, using a Synchrodek, would be to run the tape and film together from the start until the insertion point was reached, and then stop the film. The tape would be juggled back and forth until the needle showed zero (thus correcting any error which might arise on stopping) and the cuts would be made opposite the gate and the replay head. If the film had not stopped with the cutting point exactly in the gate, allowance could be made when cutting

the tape.

A totally different approach to the use of perfotape would be to edit the film first and then record the commentary wild. By using blank perfotape as spacer, you could now edit the speech tape until it was in perfect sync. with the picture. Music could be added to the completed commentary by any of the methods described last month.

A more elaborate trick is cutting to music, which in its extreme form is known as Mickey-Mousing, a term used to describe very close correspondence between the action and the rhythm of the music, whether in live or cartoon work. It can be sickening if overdone, but when used in moderation with suitable film material, it can be very effective.

The technique is to record the music first

of all, on perforated tape. You now play it through and mark the back of the tape at the end of every phrase in the music where the shot is to be changed. Now wind back the tape and count the number of frames between the first two marks. The first film shot is cut to this number of frames, and the start of the second shot joined to it. The length of the second shot is reckoned up in the same way, and so on until the sequence is complete. On replay, all the shot changes occur rhythmically in time with the tempo of the music. More elaborate work, in which the action within the shots is also in time with the music ranks as lip-sync., and belongs in a later article.

shots is also in time with the music ranks as lip-sync., and belongs in a later article.

One final word of warning about editing perfortape and film together. When joining tape that has perforations, you make a butt join half way between the holes, instead of at the frameline as with film. Thus the tendency is to either gain or lose a frame of tape at the join. You have to keep a watch on this, otherwise all your careful calculations will be upset.

The address of K.G.M. Electronics Ltd.,

The address of K.G.M. Electronics Ltd., from whom tape sprockets and Cinetape A are obtainable, is 2-4, Bardolph Road, Richmond, Surrey. Cinetape is also available from Zonal Film Facilities, Westfields Road, Acton, London, W.3.

direct recording principle used in normal audio recorders, recording with a band width of 2 M/cs on ordinary magnetic tape. Standard, long-play, double-play, triple-play and quadruple-play are all suitable. The circuits are entirely transistorised, employing twenty-four silicon transistors and six diodes on a single printed-circuit board. Non-integrating sync. regeneration is employed for the stable operation of the machine.

The video track records the spectrum up to 2 megacycles and is 70 mls wide on the outside edge of the tape. Inside this track is the FM carrier sound track, 20 mls wide. The vision system is direct recording of a pre-distorted video wave-form with a unique system of sync. recovery in the replay mode.

The VKR500's magnetic flux density at any point along the recorded track corresponds to the magnitude of the video waveform at that point. The tape is pre-magnetised in one direction by a permanent magnet before recording which not only erases the tape but has the effect that any further magnetisation of the tape during recording must be relative to this point which is not in the linear section of the tape. Therefore the recording signal-feed to the head must include some form of bias in the form of direct current. The synchronising pulses are not fed into the recording head in their original form but are differentiated. The video signal is fed into the recording head from a special head driver unit which contains the driver transistor and critical inductive components which pre-distort the video signal. This unit is supplied with the kit. The sound recording section consists of a frequency-modulated multivibrator which drives a conventionally-designed sound head.

The same head is used for both sound and vision record and replay. The vision signal from the head passes into the replay preamplifier then into an integrator stage with a non-linear input circuit which has an important effect in tilt correction. The signal then passes through a number of stages of amplification with a critical low frequency cut feature. After sync. re-insertion, the output is fed into the TV receiver. The audio replay signal passes through a four-stage amplifier and limiter to a diode pump demodulator and out to the reproducing compensating stage.

The VKR500 may be used to record direct signals from the audio and vision stages of a conventional TV receiver. Slight modifications are necessary to the receiver which do not in any way interfere with its performance. A TV camera may also be used which would, of course, give sharper pictures. Wesgrove Electrics hope to be able to market a suitable camera in the £100 price range. Replay may be made on either a 405 or 625 line receiver and can be taken through any channel setting. It is also possible to run a monitor receiver to check the recorded signals.

The machine I saw was mounted in a simple box for display purposes. The deck is about 24 by 14 inches but the large reels overlap both deck and casing by about four inches. A factory-assembled unit is properly cased, resembling in some way the cabinet of a Ferrograph recorder. There are four controls on the deck—Start/stop, record/replay, azimuth and contrast on replay. The head system is not covered which makes for ease of threading the tape. Reels are supplied and for half an hour's record-

ing  $11\frac{1}{2}$ -inch reels are used at the lowest tape speed of  $7\frac{1}{2}$  feet per second. The reels contain 12,000 feet of tape which Wesgrove Electrics hope will be marketed by them at about £7, although it is quite possible to use reels down to three-inch in size without distortion.

The VKR500, in kit form is obtainable direct from Messrs. Wesgrove Electrics and Mr. Jones assured me that delivery time is not likely to exceed 3-4 weeks. Spares are readily available and it is interesting to note that new heads cost as little as 55 shillings and are likely to cost less as production increases. The life of the heads is estimated at about 100 hours. Assembly of the kit should take an enthusiast with average experience about five or six evenings.

Mr. Jones explained, with a great deal of enthusiasm, his plans for future developments. He hopes to market a portable battery-driven outfit which will include recorder and built-in eight-inch replay screen and camera. He also has plans for a replay unit in the £40 price range which will play

#### PETER L. BASTIN

reports on the latest effort to market a video recorder for the amateur enthusiast; describes the Wesgrove Electrics equipment; and discusses its design and performance.



Opposite: The VKR500 tape recorder in operation, showing the quality of picture obtainable. Above, a close-up of the head lay-out system.

pre-recorded video tapes—very much on the lines of the pre-recorded tape system now operating. The problem affecting this last enterprise concerns the marketing of the pre-recorded video tapes: no one has yet set up any organisation for the commercial exploitation of vision entertainment.

#### **NEXT MONTH-**

The latest developments and a special new series on recording television images on tape

When I visited the showrooms, Mr. Jones explained that he could not carry out a direct comparison test, due to rather bad interference on TV reception. He did, however, play a demonstration tape of material which he said he had recorded previously. This was an American programme, which I suspect was one of their more inferior video recordings. The replay results were fairly good, although it was difficult to judge honestly whether the flashings and slight distortions were due to replay or the original TV signal. The picture was equivalent to the sort of picture seen on industrially-installed closed circuit TV. I think it may have been unfortunate that the demonstration tape was of inferior orginal quality and I would have liked to see, in the absence of a comparison recording, something taken from a familiar TV production or something taken by camera.

Sound quality was good and the amount of control on the video replay via the azimuth and contrast controls seemed satisfactorily elastic. The controls were easy to handle and braking was positive. I found that the noise of reels whipping round at  $7\frac{1}{2}$ , 10 or 12 feet per second was a little disturbing and would no doubt be highly inconvenient if the machine were used in proximity to a microphone in any direct recording. There was no apparent hum or distortion on audio replay but the machine needs to run for several minutes before optimum video quality is attained.

The deck is workmanlike in appearance and the whole machine has a confident look and feel about it. The electronic unit is quite small, due to the transistorised circuit used, and mounts conveniently underneath the deck. The machine cannot be used vertically, which is no inconvenience, and can be described quite honestly as portable. For those enthusiasts who would like to convert to, or add, video resources, this machine, at less than £100, would represent a very sound investment.

SPECIFICATION

Sound: Frequency response: 50-10,000 cps. Tracking: dual. Output: 1v RMS. Input: 1v RMS.

Vision: Scanning: Linear. Tracking: dual. Output: 4v DAP. Input: 1v DAP. General: Tape speeds:  $7\frac{1}{2}$ , 10 and  $12\frac{1}{2}$  feet per second. Consumption: 200 watts. Maximum reel size:  $11\frac{1}{2}$  inch: Maximum playing time: Thirty minutes per side at  $7\frac{1}{2}$  fps.

The final article of a series explaining the mysteries of electronics to the layman. Below the author describes how sound is converted into electricity, amplified and re-converted through a loudspeaker.

## This electricity: Putting it to work

#### By CHARLES NORMAN

OVER the last five months we have seen something of the value of electricity and some of the things it can do. Although we have just skated round the edge of the subject we should know enough to take a look at the way in which a tape recorder can pick up your raucous voice, store it on a plastic tape, and later inflict it on the ears of patient friends.

Before we start to discuss this we need a note. Any old note will do, but let us pick middle C on the piano. Assuming that we manage to strike the right key, a little hammer hits a stretched wire, making it vibrate 256 times per second.

This number, which is called the fundamental frequency of the note, is what gives it its pitch. High frequencies give high notes and low frequencies give low notes, which is all very logical and convenient.

The vibration of the wire makes all the air in the room vibrate in time with it, producing a sound wave which eventually hits you right in the ear and makes your eardrum vibrate in turn. This travels on to your brain, if any, which immediately pipes up: "You are hearing middle C on the piano." And so you are!

Our first problem is to convert the sound wave into something that we can use in a tape recorder. Electricity seems a good bet, but how do we set about it?

Well, last month we saw that we could produce electricity by moving a magnet inside a coil. This is a starting point, but even if we could manage to tie a magnet on to the end of a sound wave, we could hardly expect the poor little thing to waggle

a hefty great chunk of iron about. So we have to be a little more circumspect in our approach.

There are umpteen different ways to convert sound into electricty, but one will do to be going on with. Take a look at Fig. 1. This is supposed to be a thin, corrugated metal ribbon sitting between the ends of a bent magnet. Wires lead off from each end of the ribbon, which is so light that even the tiny power of a sound wave causes it to vibrate. And as it must vibrate in time with the force that is moving it, these vibrations will occur 256 times per second. So we have a conductor moving inside a magnetic field, which is just another version of the electrical generator we examined last month.

As the movement must produce electricity, we get a voltage varying in time with the sound wave. The whole contraption is called a moving ribbon microphone. So far, so good, but the voltage is so small that we must make it a lot bigger before we can think about using it.

This is where the clever stuff begins. We feed that voltage into a valve or transistor amplifier, which is a much simpler contrivance than it is supposed to be. Whether we use a valve or transistor is immaterial so long as we get the right answers, so let us choose a transistor. It is not so heavy to carry about.

A voltage applied to the input of a transistor causes a small current to flow. Because of the fiendish cunning with which the things are made, this causes a current to flow in the output too. What is more, this current is about fifty times larger than the input current. The output resistance is

about four times as great as the input resistance. So if we use our loaves and Ohm's law we see that the voltage at the output is in the region of two hundred times that at the input. This is all an amplifier does.

We can put the tiny voltage from the microphone through two or three amplifiers in a row. As it comes out of each bigger than it went in, we finish up with a reasonably hefty voltage.

This solves the first problem, but now we need a bit more clever stuff to enable us to hold down this varying voltage and store it. Putting salt on its tail is not the best way to go about this. Instead we use another of the properties of electricity.

Last month we saw that when a current is passed through a coil with a soft iron core a powerful magnetic field is created. When the current is switched off the magnetic field dies away at once and the iron becomes demagnetised. But a steel core stays magnetised after the current has ceased to flow.

With this in mind, we move along to the right-hand side of Fig. 1, which is labelled "Recorder Head." This is a coil wound in two halves round the arms of a nearly closed loop of soft iron. All the magnetic field produced by a current is then concentrated in the narrow gap between the two ends of the loop. In this way even a small current can produce quite a powerful field. The coil of the recording head is fed by the output of the recording amplifier which, provided we are still thumping away at that battered old middle C key, is varying at the rate of 256 cycles per second. So the magnetic field must vary at the same rate.

Very close to the core gap is a tape which is being steadily wound from one spool on to another. Just for the sake of argument, we will assume that it is moving at the rate of one foot per second. This is not a common or garden tape; it is coated with a plastic composition containing millions of tiny particules of a steel-like substance which can be permanently magnetised.

Now we have got just what we wanted. The amount of magnetism on the tape at any point will depend upon the strength of the coil current at the instant when the tape passes the gap in the coil. As the current is going through a complete change 256 times per second and the tape is moving at one foot per second, every foot of that tape will be printed with 256 variations of magnetism. As this is fixed, we have managed to tie down the sound on to the tape.

So we can make a magnetic recording of middle C or any other sound that happens to be around when we put the microphone into action. This is all very well as far as it goes, but miles and miles of magnetised

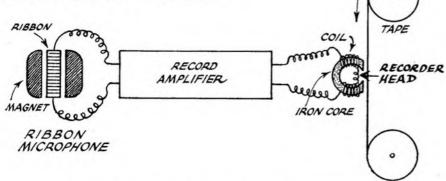


Fig. 1. Simplified lay-out of the recording sequence.

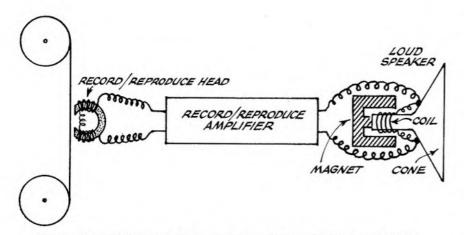


Fig. 2. A modified version of Fig. 1; showing the reproduction system lay-out.

tape is not particularly decorative and will do us no good at all unless we can scrape off the sound and shoot it at the ears of a few unoffending listeners. This is the next problem.

But this is a fairly easy one because we already know what, in the nicest possible way, we can do with a coil, a piece of soft iron, and a magnetic tape. Fig. 2 shows how easy it is to reverse the process.

By a little diabolically clever switchery we take the input current away from the coil, and connect the wires leading from it to the front end of the amplifier we used to do the recording. So our recorder head is promoted to the position of Record/reproduce head and the amplifier becomes the Record/reproduce amplifier. Then we wind back the tape with some more tricky switching and finally pass it back over the gap in the head at the same speed it was moving while we were recording.

We should not need telling by now that when we move a magnet in a coil we get a current. Well, we are not moving a magnet in a coil, but we are moving a magnet which varies in power along its length very close to a piece of soft iron. As a magnetic field will magnetise the iron this means that the core will change in magnetise trength as the varyingly magnetised tape glides past it. This is just the same as pushing a magnet in and out of the coil, so we get a small electric current. And as the tape is moving at the same speed as the recording speed, this current will vary 256 times per second.

The current produces a voltage which is fed to the amplifier and magnified many times, but although we can give ourselves an electric shock in time to the music we still have not produced a sound—except perhaps a cry of agony if our whiskers get caught up in the works.

Again though, the problem is fairly easy to solve. At the right-hand side of Fig. 2 is the loudspeaker. This is a coil of wire wound on a light former, one end of which is fixed to a stiff paper cone. The coil sits inside a gap in a powerful magnet and is suspended so that it does not touch the sides. To the ends of this coil we connect the output from our amplifier.

You should be able to see that this is a variety of electric motor. The coil must move in and out as the current through it changes, so it must move the cone. The cone in turn must move the air with which it is in contact and this must move all the

air in the room at 256 cycles per second. Oh goody! We have made a sound wave!

Just one more little problem. We can record; we can reproduce. But what about

the tape when we have used it once. Not very many of our recordings will be so good that we want to hand them down to posterity. It would be much nicer if we could use a tape more than once. So we have to know how to wipe off the recording.

To do this we put another head on our recorder and pass through it a current alternating many thousands of times per second. This sort of current produces a magnetic field which has the power to demagnetise steel, so as the tape passes it it wipes off the recording. So, either by operating a separate control or by using yet more switchery which brings this head into operation automatically as you record, you can use the same tape as often as you please. Strangely enough, this head is called the erase head.

This completes our present prying into the habits of the electron, but it is only fair to give warning that, subject to the whims of providence and editors, there may be more in due course. In the meantime, now that you are all expert in the technique of tape recording, there is only one thing left to say.

Welcome to the club!

#### TAPE IN HIS KNAPSACK

(See front cover)

A CCOMPANIED by his ubiquitous Uher (the 4000 Report Stereo model), John Cordeaux has visited ten of the Commonwealth's smaller broadcasting stations during the last twelve months. As Head of Sound Broadcasting in Thomson Television (International) Ltd., he has been particularly concerned with the radio side of broadcasting in the developing countries—territories where TTI is very actively helping to bring television to the people for the first time.

A year ago, John joined Thomson's after seventeen years in the BBC. During his time with the Corporation he has been an announcer and newsreader, a producer on the "Today" and "Ten O'Clock" programmes and, ten years ago as Overseas Instructor in the Staff Training Department, virtually started BBC training for broadcasters from all parts of the Commonwealth. He has personally trained staff from twenty-four different countries, and now (wearing, as he says, both his Thomson hat and his BBC tie) he is constantly meeting up abroad with all his old broadcasting friends and former students.

At the radio stations he visits, John is asked to advise on policy matters, he also records and produces many local programmes and, perhaps above all, he trains staff—whether in a makeshift classroom on a tropical verandah or "on the job" in the studio or in the field, bush, desert or jungle.

John tells us that recording is not only an important part of his work, but also an absorbing hobby—and it has been since, as a boy of ten, he acquired a little tracking gadget to fit on his clockwork gramophone and a number of aluminium discs: resulting in some rather nasty noises—albeit recorded ones.

In 1959, when he and his wife Shirley (now a producer in the BBC's African Service) ran a BBC training course in Grenada for Caribbean broadcasters, John took with him one of the first production models of the Fi-Cord 1A. He returned home with some eight hours of calypsos and West

Indian life on tape. He tells us that the BBC refused to believe the recordings were made on such a diminutive machine as the Fi-Cord (which they'd never seen before and were conservatively a little contemptuous of). A year later, though, when he was in the Far East, seconded by the BBC as Head of Programmes, Radio Sarawak, he learnt that the BBC had purchased 150 Fi-Cords!

Nowadays, though, John is very much a "stereo-type." One of his last jobs in the BBC was when he made all the actuality stereo recordings for the BBC's first (and, so far, only) Actuality stereo feature—"Barnet Horse Fair," which was introduced by Wynford Vaughan Thomas and produced by Douglas Cleverdon in December 1963.

Today, with his stereo Uher machine and a Revox at base, John has acquired a unique library of songs and sounds—in stereo—from all parts of the Commonwealth. Either with the Uher stereo microphone or a pair of excellent Beyer cardioids, his recordings include the British Guiana Police Male Voice Choir (at the height of the "troubles"); inebriated (slightly) "Sega" singers on a beach in Mauritius; the calypsonian, Lord Radio of Barbados, with a special calypso in honour of a visit by the Duke of Edinburgh; Palm Sunday High Mass in the cathedral of St. Mary the Crowned in Gibraltar; "Rock'n'Roll" hymn singing conducted by a Bishop Moses in a church in Nassau; and, as you can see from this month's cover photo, an "officer-incharge-of-camels" in the South Arabian Desert.

Under the title "The more we are together"—a collection of songs and sounds from some of the warmer countries of the Commonwealth, John will, incidentally, be presenting a selection of his recordings in the BBC Home Service in April. The programmes, broadcast on Thursdays from 11.30 a.m. to 12 noon, can be heard on April 8, 22 and 29. The programmes are to be recorded in stereo for future use, but will be broadcast originally, of course, in mono.

In a future edition of TAPE Recording Magazine, John Cordeaux hopes to recount some of his adventures, technical and otherwise, in getting the tropics taped.

THE main task of an amplifier is to convert the minute signals provided at the input into a version of the original sufficiently powerful to drive a loudspeaker. There are various estimates of the power required, based on the listening preferences of a large number of observers for particular sound levels. In general, men prefer their music louder than women, musicians louder than the general public, and engineers louder than anybody.

The power required is also influenced by the efficiency of the loudspeaker, the size of the room and the amount of sound which is absorbed by the furnishings. The dynamic range has to be considered in order that the amplifier be capable of handling sudden peaks without distortion to overloading. The minimum power which is considered adequate is about 24 watts and the normal figure lies between ten and twenty watts. Provision of a reasonable power output is a relatively easy matter but distortion and frequency response have to be taken into account.

Any deviation from the original sound is to be regarded as distortion. It is therefore important to decide how much is permissible, since we cannot hope for complete perfection.

It could be said that if distortion cannot be heard, then it is not objectionable. In a quiet home, the noise level is 33 dB above the threshold of hearing. In other words, the sound pressure level is a little over forty times greater than the smallest sound which can be heard under ideal conditions. The maximum level likely to be encountered is 100 dB or 100,000 times greater than the threshold, meaning that the permissible distortion should be 100,000 divided by 40, or 0.04 per cent. Fortunately, the presence of one sound tends to reduce the effectiveness of another and the lesser sound has to be increased, in level in order to make it appear as loud as it would otherwise have been. This effect is known as "masking" and in raising the threshold of hearing, has the effect of increasing the amount of distortion which can be tolerated. Observations made by H. Olson indicate that in the case of music, 0.7 per cent is just perceptible, whilst Alons and Slot have shown that even experienced listeners cannot distinguish less than 0.3 per cent distortion of chords under ideal conditions.

If the maximum distortion is fixed at between 0.25 per cent and 0.5 per cent the system will be satisfactory. Background noise is assessed in much the same way. This is the contribution made by the amplifier which bears no relationship to the music and includes mains hum and noise generated by the circuit elements.

PETER MILTON examines the problems associated with domestic sound reproducing equipment and, in the light of these, establishes a specification by which the performance of an amplifier may be assessed.

# The design and function of amplifiers

It is a characteristic of the ear that it is less sensitive to very low frequencies and so it might be possible to accept a greater amount of hum due to lack of smoothing or "pickup" on the leads. This would be permissible if it were not for the fact that the harmonics of the mains frequency usually give the most trouble since the ear is more sensitive to them.

Most modern amplifiers give less than 0.1 per cent distortion and background noise, leaving more latitude for imperfections in the loudspeaker, motors and interconnections.

It would be reasonable to expect the power output to remain constant regardless of the frequency of the signal, provided that the input level remains unchanged. There are practical limitations, in that losses in the iron of the output transformer limit the bass, whilst interwinding capacitance limits the treble. At the low end of the frequency spectrum

it has been shown that except for the special case of the church organ, the harmonics of most musical sounds are more prominent than the fundamental. Furthermore, the ear has the ability to detect the pitch of a note even when the fundamental tone has been suppressed.

Taking the size of a normal room into account (where very low notes would hardly be reproduced anyway) there seems little point in extending the response beyond 40 cps, provided the power response falls away smoothly below this point. At the upper end of the scale the range is governed by the presence of the harmonics, and it has been observed that in the case of cymbals these are stronger than many other instruments. Also, persons who are deaf to frequencies above 12,000 cps can discern the effect of a filter at 15,000 cps.

It would seem reasonable to specify that the power response should be main-

#### OHM'S LAW—a definition

Definitions will be given in these articles as technical terms are met and it is hoped that at the end the reader will have a reasonable chance of making a satisfactory choice between the many amplifiers which are

at present available.

First, a definition of Ohm's Law. Let us assume that in a given material, the electrons are caused to flow in one direction under the influence of an electromotive force (e.m.f.). The flow depends on the magnitude of the force and the number of electrons which are able to pass from one atom to another along the material. In other words, the current is proportional to the e.m.f. and inversely proportional to the resistance in the circuit. This is Ohm's Law and is one of the foundations on which the science of electronics is built.

The rise in temperature due to the movement of electrons is proportional to the e.m.f. and to the current, the product of the two giving the power dissipated in the circuit. Power is the expression of the rate of change of energy from one state to another and in this case is the change of electron movement into heat.

Expressed in symbols, the fore-going statements become:—

$$E = I \cdot R$$
 or  $I = \frac{E}{R}$   
 $P = I^2 \cdot R$  or  $P = \frac{E^2}{R}$ 

where E is e.m.f. in volts I is the current in amperes R. is the resistance in ohms P is the power in watts.

tained to at least this figure, falling off thereafter at a rate of not greater than 3 dB per octave. The phrase "power response" has been used deliberately because although the voltage/frequency response can be made level when measured on a meter, the waveform could well deviate from the original when viewed on an oscilloscope.

The complete amplifier consists of two main sections, the power amplifier and the preamplifier. The power amplifier has the task of driving a loudspeaker when fed with a small voltage, usually of the order of one volt, and the preamplifier converts the signal appearing at the input into a form suitable for power amplification.

The functions of the preamplifier can be summed up in the words selection, equalisation, tone correction and amplification. The first function is self explanatory. The preamplifier must act as a junction box, selecting the appropriate input, usually pickup, tape, radio or microphone. It is not so important to have a microphone input as it would appear at first sight, since this, is usually incorporated in the tape recorder. A suitable microphone input would have to have provision for bass attenuation to give a reasonable sound balance on speech and this would then bring the system into the category of public address equipment. The most important point about switching the inputs is that there should be no break-through between them. Cross talk can be avoided if the unused inputs are earthed and some manufacturers disconnect the h.t. line of the tuner when it is not in use.

Pick-ups can be divided into two main types, crystal and magnetic.

The output from a magnetic pick-up is dependent on the recorded stylus velocity. This is the movement at right angles to the groove and is not to be confused with the speed of the disc. There is a definite relationship between velocity and frequency laid down by British Standard 1928 and it is therefore relatively easy to design a circuit having the inverse characteristic, matching the low impedance of the pick-up. The output from the crystal types is dependent on the amplitude of the groove excursion and when using records cut to B.S. 1928 can be made independent of frequency. The correct input would be flat and of high impedance, preferably one megohm or greater.

The primary function of the preamplifier is equalisation. The fact that voltage is proportional to rate of change of magnetic flux causes the output of a tape head to fall off at low frequencies and the finite length of the gap causes a corresponding fall in the treble. The preamplifier has to have a response tailored so that it is the inverse of the tape head. In

this way the net result would be independent of frequency. No two tape heads are alike and for this reason most amplifier manufacturers leave the equalisation to the tape preamplifier and provide a flat input suitable for a high impedance source.

An output from the preamplifier should be provided to feed the tape recorder, preceding the volume control so that recordings can be made with the rest of the equipment silent. A vital point to watch when connecting the recorder is that the low input resistance of some machines, particularly the continental types, can shunt the volume control, with consequent loss of signal.

Opinion is sharply divided as to the tone control facilities which should be provided. It seems reasonable to use a slight amount of bass lift to allow for the fall in bass characteristic of today's loudspeakers, provided a high pass filter is used to cut out the extreme bass, in order to avoid overloading due to motor noise. It is often necessary to use a slight amount of treble lift to compensate for the absorption of high frequencies by the furnishings and for the deficiency in treble due to the listening position. It may also be necessary to employ a low pass filter in order to cut out distortion in the extreme treble, leaving the overall balance unaltered. This would not be achieved simply by turning the treble tone control down.

Tone controls and their use are largely a matter of taste and are seldom used at their extreme limits.

To summarise, the requirements of a domestic high quality amplifier would be set out in a specification as follows:

Power: between 2½ and 20 watts.

Distortion: better than 0.25 per cent. Total noise: better than 52 dB down.

Pick-up input: choice of flat at high impedance or low level, low impedance for magnetic types.

Radio: flat, high impedance about 100 mV sensitivity.

Tape: flat, as for radio.

Microphone: flat, as for radio. All unused inputs to be earthed.

Tone controls, bass and treble: 12 dB at 50 and 15,000 cps.

Filter: steep cut at 7,000 cps (at least 12 dB/octave slope).

Rumble filter: 30 cps (at least 12 dB/

octave slope).

Output: tape output, low impedance,

unaffected by volume control setting.

This is only a basic specification and is exceeded by the majority of amplifiers.

exceeded by the majority of amplifiers.

In subsequent articles we will examine each part of the amplifier in detail shows

each part of the amplifier in detail showing the design steps and indicating the methods of overcoming some of the problems encountered in constructing domestic equipment.

# AN ESSENTIAL REFERENCE BOOK FOR TAPE ENTHUSIASTS

WHAT was the most significant development in the field of tape recording during last year? The question is raised by Douglas Brown, the Editor of TAPE Recording Magazine, in the review of 1964 which he contributes to the new edition of "Tape Recording Yearbook," now on sale at 7s. 6d.

I shall not give his answer, but the discussion of the subject is one of the most interesting things in this new and essential reference book, now well established as a necessary "buy" for every keen amateur.

Mr. Brown has surveyed a year's developments in each edition of the Yearbook since it first appeared in 1958 and there is no doubt that a collection of these surveys today provides the most complete and most authoritative account of how tape recording has developed in the last exciting decade. If you have not bought previous editions of the Yearbook, start collecting them now; those who know it from the past will need no persuasion.

As befits a Yearbook, most of the content is factual and is intended for easy reference. The heart of the book, of course is the catalogue of tape recorders and associated equipment available in this country: the most complete and up-to-date catalogue of the sort available, valuable to those who are contemplating the purchase of new equipment, invaluable to dealers and others who need to hand the fullest information in the most compact form.

As well as details of the various recorders, decks, microphones, mixers and radio tuners, there is a detailed price list for all popular brands of magnetic tape and directories of manufacturers' addresses and of tape recording clubs.

This basic material, perhaps, is taken for granted. What distinguishes "Tape Recording Yearbook" are the special articles which are included to inform newcomers to the hobby and to stimulate those who are already engaged.

This year four of the best-known writers on tape recording contribute their advice: John Borwick on "Tape Recording as a Group Activity," Alec Nisbett on "How to use Acoustics—and when not to," Norman Paul on "Producing a Feature Tape," and Harry Mack on "Function, Maintenance and Design."

Between them, these four articles add up to one of the best general introductions to tape recording activity that has been published. At 7s. 6d., this Yearbook, which has 132 well-illustrated pages, is unchallengeably a "best buy."

G.H.

# TAPE AND NOISE

#### B. E. WILKINSON discusses the various sources and causes of extraneous noise in recording systems, and offers advice on its suppression.

USING quite moderately priced equipment, almost anyone can, with a little practice, make tape recordings of a high standard. Faults which can mar a record can be divided into those concerning the presentation and arrangement of the programme material and those of a technical nature. One of the more frequent sources of trouble in the latter category is that of noise.

Noise can be defined as unwanted sound, which as far as tape recording is concerned can be introduced in many ways. Firstly, the complexity of the mechanical drive demands moving parts which are a potential source. The amount of energy derived from the record is very small, so that noise in the early amplifier stages can become significant. Any noise which might be added to the tape during recording is added to the noise generated by the system at replay. Then of course, there is the introduction of noise at the microphone itself.

If mechanical noise is present, it will occur both at record and replay, since mechanically, these functions are identical-the tape is drawn across the head assembly at a closely controlled speed. We can subdivide mechanical noise into that occurring above the deck and that being generated below. Above deck, the tape transport system can give trouble when moving reels or tape foul the deck or other stationary parts. Distorted reels are a common source, the lower flange of the reel being either bent down so that the edge touches the deck, or bent up, when it makes contact with the incoming or outgoing tape. The result is an irritating once-per-rev scrape, which is cured by replacing the faulty reel or bending it straight.

The pressure pad, usually a small square of felt which holds the tape against the record/replay head would hardly seem capable of causing any noise. But friction between pad and tape may make the latter vibrate longitudinally, emitting a high-pitched whistle

which sounds almost electrical in origin. This fault is due to the accumulation of oxide particles thrown off by the tape, and impregnated in the pad. The powder can be cleaned out using the point of a needle to scratch the surface of the pad.

Below deck, there are several sources of mechanical noise. Slipping clutches are fitted to the reel platforms to accommodate the change in reel speed as tape is wound on or off, and squeaks are sometimes generated by an accumulation of powder worn from the clutch faces. Where the recorder functions are provided by a single motor, belt and pulley systems are employed so that the drive may be switched to the capstan or either reel.

Belts are subjected to changes in temperature due to the warming up of the equipment, and stretching due to the starting torque of the motor-particularly where the capstan and its associated inertia wheel are belt driven. Belts may also pick up oil or grease flung off by other rotating parts and the overall effect is that after a considerable time, they tend to bow outwards when running. In such a compact assembly as a tape recorder, a stretched belt may foul other components and cause intermittent noise. A ringing noise in one of my own machines turned out to be due to an elongated belt striking a spring. Bearings that have dried out through lack of lubrication may squeak at first and later develop a slight "rumble" when sufficient side play has been worn. However, a small drop of oil at infrequent intervals will prevent any squeak and minimise

Mechanical noise can sometimes find its way on to a recording when the microphone is placed close to the recorder, or on the same hard surface, thus providing a transmission path. Microphonic valves may become troublesome in this respect, as may be the sensitive lead which has somehow become bent so that it rubs against a rotating part such as the fly-

Electrical noise like mechanical noise is likely to increase with age. It should be remembered that the decrease of signal-to-noise ratio is a gradual process and may go unnoticed until an overhaul is carried out, or until the performance is compared with something better. There is never a complete lack of noise in the amplifier, due to the passage of electrons through resistors, particularly in the grid circuits of early stages.

This type of noise takes the form of a background hiss which is random in nature covering the whole of the audio spectrum, and therefore cannot be filtered out. In modern mains-driven recorders, however, this form of noise is not likely to be unreasonable unless a grid resistor becomes faulty. Inexpensive transistor portables, where four, or even three transistors are driven hard to provide an acceptable level, are more likely to generate a background hiss. The answer seems to be to keep the gain down as low as possible consistent with making an acceptable recording.

Noise due to the mains supply, ultimately seems to creep into equipment in the shape of a 50 cps hum which can get into the systsem in two ways-via the amplifier input and via the power supply. There is the possibility of pick-up if the recorder is placed close to some mainsoperated device. The replay head for example is essentially sensitive to magnetic fields.

During record, mains hum can be introduced to the input via the input lead. Dynamic, low impedance microphones are sensitive to magnetic influences and to place such an instrument on top of the refrigerator, the radio or any equipment which may not be adequately screened, is to risk making a poor record. The higher impedance microphones, such as crystal and condenser types, are voltage sensitive and may respond to static electricity or high-voltage discharges.

Probable sources are fluorescent lighting, television receivers, ignition systems, etc. It goes without saying that input leads should be screened and kept away from mains leads.

In order that the power derived from the mains can be used to drive the amplifier, the alternating current is rectified and the resulting direct current smoothed. The smoothing circuit, consisting usually of a choke and two electrolytic capacitors is necessary to eliminate the AC ripple. The life of an electrolytic capacitor is not indefinite, and ultimately the DC is not completely ripple-free and a hum becomes noticeable. If the recorder has given lengthy service, an overhaul of the smoothing circuit and replacement of the capactors will reduce the persistent hum. Where other mains driven equipment is being used with the recorder, the earth leads should be taken to a single earth point. Potential differences between earth terminals may be sufficient to introduce hum.

Noise can find its way into the recorder from the tape, where it can be present due to external magnetic influences, or derived from the recorder when the record is made. Tapes which are accidentally submitted to extraneous magnetic fields either from permanent magnets or electric-driven machinery, may exhibit a rushing sound of a cyclic nature, occurring once-per-rev of the supply reel. The increasing use of permanent magnets in the home (cupboard door catches, etc.) is a hazard in this respect, and while the ideal storage is in metal cans, tapes should not be placed near magnetic influences. Tapes that have been moved in or out of alternating fields will suffer partial erasure.

Some battery portables employ permanent magnetic or DC driven erasure which erases the signal by completely swamping it, thus orientating the oxide particles in one direction. The "erased" tape is far from magnetically neutral and can introduce as much as 6 dB of hiss into the replay system. Transistors, as has been mentioned, tend to introduce hiss, and the combination of these sources can be quite irritating. I have found that records made on machines of this type can be considerably improved by using AC-erased (magnetically neutral) tape and ensuring that it misses the permanent magnet erase system.

Again, some portables do not provide record bias from an oscillator, but superimpose the record signal on a direct current. After considerable service, the core of the head may become magnetised, and while this is not sufficient to erase tapes, it may introduce background noise. Residual magnetism should be removed periodically, using a mainsdriven defluxer.

#### **BOOK REVIEWS**

# STEREO: All practical problems are solved in this important book for recordists.

PRACTICAL STEREOPHONY by H.
Burrell Hadden. Published by lliffe Books
Ltd. 159 pp., 120 diagrams. Price 37s. 6d.
THERE are few owners of stereophonic

THERE are few owners of stereophonic tape recorders who have not been disappointed with their attempts to record even the simplest sound picture. Problems of microphone matching and positioning seem unsurmountable and after a few recordings of drama groups, parties and trains, the machine is regarded purely as a status symbol and used only to play back prerecorded tapes.

H. Burrell Hadden is a prominent member of the BBC and as a contributor to this magazine, needs no introduction. His timely book on stereophony covers all aspects of the art and gives in a practical and non-mathematical form, information which should interest professional workers in the field of sound recording and broadcasting and enthusiastic amateurs interested both in improving their recording technique and achieving realistic sound reproduction.

Theories of hearing and methods of creating a stereophonic effect are discussed in detail and the history of the subject is given. It may surprise readers to know that in 1881 a patent was granted to a system whereby telephone subscribers could receive binaural relays of plays or operas direct from the concert hall.

Suitable equipment for use in the recording studio, including practical layouts is described. The most important chapter is that devoted to microphone technique and treatment of the recording studio, since this is where the essential art, gained by long experience, is most distinct from the practice indicated by pure electronic theory. The various systems of broadcasting and recording stereophonic signals are discussed and there are chapters covering domestic stereophonic reproduction, including some remarks on loudspeaker positioning and listening room treatment.

This book answers every question which is likely to be asked about stereophony except the one most often asked: "When are we going to have regular stereo broadcasts?" Verdict: An important book and well worth the price asked.

RADIO RECEPTION by H. Henderson. Published by the Focal Press. Price 42s. THIS book continues the series on the technique of sound reproduction edited by John Borwick. It is intended for the serious amateur or the technical student who is interested in finding out how radio receivers work. Although the author points out in his preface that it is not a book for the designer or service technician, it is very likely that the clear explanations and adequate diagrams will earn it an honoured place beside the works of reference in many engineers' libraries.

The first section deals with basic AC and DC networks and the use of the valve and transistor as an amplifier The properties of impedance, selectivity and voltage magnification are explained and use is made of numerical examples in order to clarify the text. An important feature is that a description of the appearance and construction of

the components introduced is given together with a key to the system of encoding their type and value.

The main part of the book consists of a logical progression of chapters each dealing with the main stages in a receiver, starting from the radio frequency stage and ending at the detector. Audio amplification is not discussed since this is covered in the companion volume on amplifiers by H. Lewis-York. The sequence within each chapter is identical in that the first part deals with valves and the second part with transistors. In this way the reader is given an opportunity to compare the two techniques.

A chapter describing the general approach and method of alignment of FM and AM receivers draws together the theory of the preceding chapters and concludes with a description and circuit diagrams of several current high quality receivers.

current high quality receivers.

This is a well balanced book, covering every aspect of radio reception from aerials to stereophonic decoders in a thoroughly readable manner and is a worthy addition to the Focal Press series on sound.

AERIALS by D. J. W. Sjobbema. Part 3 in the series of Philips Paperbacks, distributed by Hiffe Books Ltd. Price 10s. 6d.

THE development of a radiogram seems to fall into four distinct phases. First, the tame artist employed by the company dreams up a cabinet acceptable to the Managing Director (and his wife) and the Drawing Office fits a slightly modified version of last year's chassis into the prototype.

Next the acoustic engineer struggles to get the best possible sound from the few cubic inches allotted to him while the radio engineer tries to offset the effects of acoustic feedback due to the improved loudspeaker response. Then, somebody, usually the Works Manager remembers that most receivers require an aerial and so the regulation two-foot-six lengths of metalled strip are hastily folded and tacked around the cabinet.

With the introduction of FM and television broadcasting the aerial has become more and more important, especially since ghosts, poor definition and interference can be associated with defects in the aerial itself or in the downlead to the receiver.

This book covers the basic theory of electromagnetic wave propagation in fairly simple terms and introduces the reader to the various types of aerial, indicating the situation where each particular type is of most use. The Yogi array, "V" reflector and helical aerial are discussed and formulae and curves are given enabling directivity patterns and bandwidth to be estimated. There is an extremely useful chapter on the practical aspects of aerial siting and erection and chapters on attenuators, connection of the aerial to the receiver and the treatment of several receivers connected to the same aerial.

connected to the same aerial.

This book is possibly only of "fringe" interest to the tape recordist but it will be invaluable to all those who wish to improve the performance of their receivers or are engaged in aerial rigging.

P. MILTON.

#### YOUR LOCAL DEALER

# Lee Electronics

THE TAPE RECORDER & HI-FI AUDIO SPECIALISTS 400, EDGWARE ROAD, LONDON, W.2 London's leading Stockists of High-Fidelity and Audio Equipment. Many Bargains in new and reconditioned Equipment

SEND FOR FREE LISTS OF RECORDING TAPES, RECORDERS, AMPLIFIERS, ETC. All Machines demonstrated for performance on Record and Playback. All leading makes of Hi-Fi equipment from stock

PADDINGTON 5521

- \* TAPE RECORDER HIRE
- ★ TAPE TO DISC 78 & LP
- \* RECORDING STUDIO
- \* TAPE RECORDER REPAIRS
- ★ SALES—EXCHANGES

#### MAGNEGRAPH

1, Hanway Place, London, W.1. Tel.: LANgham 2156

# Masseys of sound

West London's Hi-Fi Tape Recorder Specialist Demonstration Room with Comparator APPOINTED FERROGRAPH DEALER

#### AT CHISWICK, W.4

Accessories, All Kinds-Servicing-Pre-Recorded Tapes Mono Stereo 121-123 High Road—10 a.m.—7 p.m.

▼ TEL: CHI 2082 ►

(not closed for lunch)

#### ---- SHEEN ----

#### TAPE RECORDER HI-FI CENTRE

- The Centre for -— The Centre for —
FRIENDLY HELP—SALES—SERVICE
DEMONSTRATIONS ANY TIME—ALL PRERECORDED TAPES—STERED—MONO
LANGUAGES—DANCE—JAZZ—SHOWS
CLASSICS, etc.—2 and 4 TRACK—STOCKISTS
OF ALL MAKES AND MODELS OF RECORDERS
AND HI-FI—Add sound to your movies with
Synchrodek—WE ARE STOCKISTS OF
SYNCHRODEK
TERMS—EXCHANGES, ETC.

\$ STATION PARADE, SHEEN LANE SHEEN, LONDON, S.W.14 (Opposite Mortlake Station, S.R.)

Showroom: PROspect 0985 10 a.m.-7 p.m.





### **MAGNETOPHON 96**

#### By H. Burrell Hadden

THE Magnetophon 70 is a proper amains-operated tape recorder, opera-THE Magnetophon 96 is a portable ting on the four-track system. In addition to the numerous monophonic facilities provided, the machine will play back stereophonically in conjunction with any stereophonic amplifier system, or radio receiver equipped to receive stereophonic programmes. Considering the many facilities provided, the machine is very compactly designed, its overall dimensions being only 8 x 16 x 11½ in., and its weight approximately 24½ lb.

The equipment operates at three tape speeds,  $7\frac{1}{2}$ ,  $3\frac{3}{4}$  and  $1\frac{7}{8}$  ips, and will accommodate spools up to seven inches in diameter, giving a maximum playing time of more than sixteen hours, using doubleplay tape. The rewind time for a full reel of standard tape, 1,200 ft., is three minutes. This may seem a trifle slow, but the wind is very even, an essential feature if stereophonic tapes are to be preserved for any length of time. Any unevenness of wind will cause the edges of the tape to be damaged, with consequent deterioration of the stereophonic

The controls on this machine consist of four rotary knobs and six large push buttons, together with stop bar, and two smaller buttons which select the required track. A thumb wheel operates a tone control on playback. The rotary controls are, from left to right; three position track selector; mains on/off switch, combined with the recording level control; pause control, and replay volume control. The large push buttons operate the tape handling mechanism, and provide for the selection of the various inputs available. Inputs switchable in this

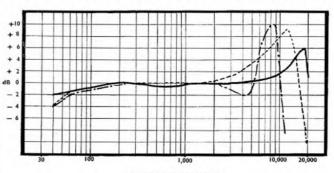
way are radio, phono, and microphone, and the three other buttons are the normal "start" or replay button, the record switch, and the "trick" or superimpose switch. An ingenious combination of switching allows the "stop" bar to be used as the switch controlling the fast forward rewind operations.

The two smaller buttons, one grey and one red, situated on the top of the head cover, control the selection of the appro-



priate recording track, and in conjunction with the "synchro" output socket, the stereophonic output. Record level indication is by means of the now familiar ribbon-type magic eye, and a digital tape position indicator is provided.

Five input and output sockets are conveniently grouped together on the right hand side of the machine. These are all of the now almost universal DIN type. From front to back they are as follows: firstly the microphone socket, then the usual socket providing two-way operation, record and replay, from a suitably equipped raido receiver, then a socket for a pair of monitoring headphones, available as an accessory. Next is the "synchro" socket, used for stereo playback, and when recording from one track to another, for example in the making of sound tracks for cine films. The last socket is for an extension loudspeaker of 5 ohms impedance, with the



Record/replay frequency response chart for the Magnetophon 96 stereo recorder 7½ ips -34 ips -----

17 ips - · - · - · -

Frequency in cycles per second

possibility of disconnecting the internal speaker if required.

The machine was subjected to the usual practical tests, and in every respect came up to the manufacturer's specifications. It was given extended listening tests using tape records, both monophonic and stereophonic, and performed well, either on its own internal loudspeaker, or on external high quality equipment. stereophonic reproduction was well balanced, and the excellent signal-to-noise ratio made the tape hiss the only audible background. Wow and flutter were inaudible at 7½ ips, and at 3¾ ips the machine still gave a good account of itself when reproducing a piano, a very exacting test.

The accompanying graph shows the record/replay response at the three available speeds. These were measured at the feed point for a high fidelity amplifier, at which point the tone control is inoperative. In each case there is a rather high peak at the high frequency end, but since no tolerance limits are specified by the manufacturers there was no means of telling whether this is normal for the machine in general, or whether it only occurred on this particular model. A standard replay tape showed no sign of this effect, so that the fault, if any, would seem to be in the record section of the amplifier. It was, in any case, possible to equalise this effect as far as the internal loudspeaker is concerned with the tone control provided, and with the tone controls on any external amplifier. The signal-to-noise ratio at 7½ ips was 55 dB, an excellent

The Magnetophon 96 is supplied with a very good instruction manual, and a complete service sheet giving circuit diagram and components layout. It is a pity that more manufacturers do not see fit to supply this information, and Telefunken are to be congratulated on this. No microphone is supplied, but various types to satisfy a number of requirements are available from the manufacturers. The machine can be linked to a slide projector for the automatic changing of the slides.

All in all I found this machine to be excellent value for money at £45 3s., especially because of the varied number of uses to which it could be put. I can thoroughly recommend it.

#### MANUFACTURER'S SPECIFICATION

Tape speeds:  $7\frac{1}{2}$ ,  $3\frac{3}{4}$ ,  $1\frac{7}{8}$  ips.

Recording sense: Four-track left to right.

Maximum spool size: Seven inches.

Frequency range: 30-18,000 cps at  $7\frac{1}{2}$  ips; 30-16,000 cps at  $3\frac{3}{4}$  ips; and 30-9,000 cps at  $1\frac{7}{8}$  ips.

Signal-to-noise ratio: 50 dB at  $7\frac{1}{2}$  ips; 46 dB at  $3\frac{1}{4}$  ips; and 42 dB at 1 ips.

Wow and flutter: 0.15 per cent at  $7\frac{1}{2}$  ips; 0.2 per cent at  $3\frac{3}{4}$  ips; and 0.3 per cent at 1 ips.

Distortion: Less than five per cent.

Inputs: Radio (2 mV in 47 K ohms); microphone (2 mV into 2 ohms).

Outputs: Radio (One volt from 18 K ohms); earphones: (0.5 volt loaded with 5 K ohms; stereo output—synchro socket (two 1 V loaded with approx. 18 K ohms).

Loudspeaker: 10 x 3 inch elliptical.

Power output:  $2\frac{1}{2}$  watts per channel. Power supply: 110, 127, 220 and 240 volts, 50/60 cycles, AC.

Tube line-up: EF86, two ECC83, EL95, and an EM84.

Power consumption: Approx. 80 watts. Dimensions: 16 x 11½ x 8 inches.

Weight: 24½ lb.

UK Agents: Welmec Corporation Limited, 27, Chancery Lane, London, W.C.2.

# Letters to the Editor TAPE EXCHANGES IN ESPERANTO

AM interested in contacting enthusiasts who can speak or who are learning Esperanto from any country. If they are stamp-collectors, so much the better.

G. STEPHENSON.

"Hazelwood," Langshott, Horley, Surrey.

Readers wishing to contact other enthusiasts are invited to avail themselves of our "Tape Exchange feature (page 115) which lists, without charge personal and equipment details for the information of other readers. Just fill in and return form on page 118, and your name will appear in the first available issue. In answer to past questions, names are not repeated unless additional forms are received.—EDITOR.

#### SAJA SPARES AND SERVICE OFFER

WE have recently been inundated with requests for spares for the Saja range of tape recorders. It would appear we are now the only source for Saja spares in this country, and our stock will continue to be available for some years.

The range of Saja machines is no longer available, but we are, and will continue to hold comprehensive stocks of spares for the MK50 de luxe, M5 "Export," M40, M42, and M45.

We can also undertake to service these machines at our 266 Waterloo Road address.

COLIN BRADDOCK.

C. Braddock Ltd., Blackpool, Lancashire.

#### YOUR LOCAL DEALER

#### LONDON

#### WIMBLEDON'S

TAPE RECORDER CENTRE

Agents for:

FERROGRAPH, VORTEXION, REVOX, BRENELL, GRUNDIG, TRUVOX, PHILIPS, COSSOR, ETC.

GET IT TAPED THE EXPERT WAY

—By letting us install your apparatus

#### TEL-LEE-RADIO

220 The Broadway, Wimbledon, S.W.19 LIBerty 4946

#### MIDLANDS

STOCKPORT -

#### FAIRBOTHAM & CO. LTD.

47 Lower Hillgate STO 4872

FERROGRAPH, REVOX,
TANDBERG, BRENELL, SIMON,
TRUVOX, SONY, PHILIPS,
MAGNAVOX, GRUNDIG,
TELEFUNKEN

All models on comparison demonstration Evening demonstrations by appointment

#### SOUND BUSINESS

Specialists in

Sound Reproducing Equipment Stockists of Butoba, Grundig, Sony, Tandberg, Vortexion, etc.

Backed by a First-Class Service Department

#### TYSONIC

W. M. Tyson, M.Brit.I.R.E. 41 Russell St., Learnington Spa phone 24935

#### THE SOUTH

#### HAMILTON ELECTRONICS

TAPE RECORDER
AND HIGH FIDELITY
SPECIALISTS

35 LONDON ROAD SOUTHAMPTON

TELEPHONE 28622

#### YOUR LOCAL DEALER

#### THE SOUTH

PLYMOUTH

#### TOM MOLLAND LTD.

102 CORNWALL STREET

Phone: 69282

OGRAPH, REVOX, TAND-SIEMENS, AKAI, UHER, B & O STEREOMASTER, FI-CORD, AND FERROGRAPH, BERG, SONY,

The largest selection of Hi-Fi equipment in the West

#### SOUTHAMPTON

Tape Recorder Specialists APPROVED AGENTS FOR:-PHILIPS - GRUNDIG - FERROGRAPH VORTEXION, ETC.

- ALL MAKES OF TAPE RECORDERS SUPPLIED
- ACCESSORIES AND HI-FI EQUIPMENT
- PART EXCHANGES AND SECOND-HAND MACHINES
- PROMPT AND SKILLED SERVICING

#### RECORDING MACHINES LTD.

79 Queensway, Southampton

Telephone: 27092

(Bournemouth)

(Exeter)

Southern England's **Biggest Centres for** PHILIPS **FERROGRAPH** 

GRUNDIG TELEFUNKEN BRENELL . AND ALL LEADING MAKES

Accessories by return

Call, write or phone

#### THE TAPE RECORDER PEOPLE

874 Christchurch Rd., BOURNEMOUTH 3 Seamoor Road, WESTBOURNE 1 Sidwell Street, EXETER Tel. 64292 Tel. 75779

Tel. 45096

#### SCOTLAND

#### **GLASGOW**

**Tape Recorder Specialists** 

APPROVED AGENTS FOR:-PHILIPS - GRUNDIG - FERROGRAPH VORTEXION, ETC.

- ALL MAKES OF TAPE RECORDERS SUPPLIED
- **ACCESSORIES AND HI-FI EQUIPMENT**
- PART EXCHANGES AND SECOND-HAND MACHINES
- PROMPT AND SKILLED SERVICING

#### RECORDING MACHINES LTD.

60 ST. VINCENT STREET, GLASGOW, C.2 Telephone: City 3847/8

#### **NEW PRODUCTS**

# **AKAI INTRODUCE BATTERY/MAINS** STEREO MODEL

HIGHLIGHT of the month's new products, and destined to create great interest in tape recording circles is the introduction to this country of the new stereo battery/mains tape recorder manufactured by Akai in Japan.

The first of the production models was received at our office straight from Japan at the beginning of February, and is now being reviewed for inclusion in our April number.

The new recorder, designated Akai X-IV, is a four-track, four-speed completely transistorised machine capable of stereo and mono recording and playback from AC mains or batteries. Outstanding feature of this 135 guinea machine is the quoted frequency response of 40-25,000 cps at the top speed of  $7\frac{1}{2}$  ips (40-20,000 cps  $\pm$  3 dB). Other responses (all  $\pm$  3 dB) are 40-17,000 cps at  $3\frac{1}{4}$  ips, 30-11,000 cps at  $1\frac{7}{8}$  ips, and 30-5,500 cps at 15/16 ips.

Wow and flutter is given as less than 0.16

per cent, 0.17 per cent, 0.28 per cent, and 0.35 per cent at the respective speeds. The 0.35 per cent at the respective speeds. signal-to-noise ratio is rated as 40 dB below the recorded signal level, and channel separation as better than 60 dB at 1,000 cps.

The X-IV illustrated top right, will accommodate up to five-inch reels, pro-viding a playing time of 32 minutes per track using standard-play tape (600 ft.) at 34 ips. Rewind for 600 ft. being achieved within 75 seconds.


Among the many features are a pause control, digital rev. counter with a quick reset to zero button, two VU recording level meters which also serve as battery life indicators, push-button operation, and a combined AC mains adaptor which serves as an automatic charging device, power conversion circuit and main amplifier of the right-hand channel.

The machine operates from AC power supply with voltage selection from 105, 120, 135, 225, and 240 volts; a rechargeable battery, capable of providing six hour's continuous stereo recording; or four 11-volt torch batteries.

Other features include special terminals which provide for connection from the recorder's own pre-amplifier to an external main amplifier, and from the X-IV's main amplifier to external loudspeakers. Stereo earphones provide quality monitoring.

A 5 x 3 inch oval loudspeaker is included in the smart all-metal case, and this handles one channel of the two watts per channel power output. The transistor line-up includes six 2SB302, four 2SB75, three 2SB370, a 2SB77, and a 2SB89 for the re-corder; plus two 2SB370, a 2SB77, and a 2SB89 for the combined mains adaptor/ amplifier.

Included in the price are two high sensitivity dynamic microphones complete with adjustable table stand, floor stand mounting, or lavalier neck halter, five-inch reel of tape, spare spool, vynil cover, two connecting cables, splicing tape, and the most carefully designed transportation packing yet seen





for a tape recorder. The machine arrived in a wooden box, with eight springs anchored to each corner of the box suspending the recorder in mid-air.

Optional accessories include a durable leather carrying case, with storage section for microphones; a remote control footswitch; and a seven-inch extension reel adaptor for rewinding tape on to a five-inch reel.

The Akai X-IV is 10 inches deep, 94 inches wide, and 4 inches high. It weighs 11 lb. (12½ lb. complete with batteries and case).

Also announced this month from Akai are two further stereo machines selling at 110 and 151 guineas. Details and photographs will be published next month.


Pullin Photographic, 11, Aintree Road, Perivale, Middlesex.

#### **NEW TRANSISTORISED** UNIT BY BANG & OLUFSEN

T. ALDATE WAREHOUSE recently Sintroduced the latest transistorised tape recorder from the Danish firm of Bang and Olufsen.

The new recorder, designated the Beocord 1500, is similar in design to their earlier Stereomaster tape recorder (now known as the Beocord 2000).

Three tape speeds are incorporated on the new machine (illustrated below) which will



retail at 89 guineas. The quoted frequency response is 40-16,000 cps at  $7\frac{1}{2}$  ips, 40-14,000 cps at 3\frac{1}{8} ips, and 50-6,000 cps at 1\frac{1}{8} ips, all

± 2 dB. Signal-to-noise ratio is given as better than 50 dB; wow and flutter as better than 0.075, 0.011, and 0.018 per cent respec-Channel separation is quoted as better than 45 dB.

The Beocord 1500 will accommodate spools of up to seven inches, providing a playing time of 32 minutes per track using standard-play tape at  $7\frac{1}{2}$  ips. The recorder can be simply adapted by the user for twoor four-track mono or stereo operation.

Among the features are meter recording level indicators, pause control, automatic tape end stop, safety erase lock, separate record and replay heads, separate bass and treble cone controls, and a digital rev. counter.

Unlike the Beocord 2000, it does not include facilities for mixing or an output replay amplifier. The Beocord 1500 is described as being more suitable for use with an existing hi-fi set-up.

The new model measures 17<sup>1</sup>/<sub>4</sub> x 14 x 10

inches, and weighs 33 lbs.

St. Aldate also announce a change of address for their After-Sales Service Deparment. This is now at Eastbrook Road, Eastern Avenue, Gloucester (Gloucester 25634), and is responsible for spares and technical data for the servicing of equipment by Bang and Olufsen and the Japanese company of Sony.

St. Aldate Warehouse Ltd., Electrical and Radio Division, Innsworth Lane, Gloucester.

#### FI-CORD INTRODUCE NEW **BEYER MICROPHONES**

FOUR new Beyer microphones have been introduced by Fi-Cord International. All designed for amateur and professional use, the first of the new units is the M55.

This is an omni-directional microphone

housed in an elegantly shaped die-cast zinc housing. The quoted frequency response is



70-16,000 cps and the deviation of sensitivity is given as ± 2 dB. The output impedance is 200 ohms and 80 K ohms. It sells at £6 17s. 6d.

The second unit is the cardoid M80 (illustrated on a stand in our photograph). With an output impedance of 200 ohms and

80 K ohms, it has a quoted frequency response of 50-16,000 cps. The price is

Both the above microphones are fitted with folding table stands, and can be supplied with three-pin continental plugs complete wth matching transformer for use with continental tape recorders.

The third Beyer unit is the M110 dynamic directional microphone (illustrated with a lavalier neck halter secured) which is designed for theatrical use. The quoted frequency response is 60-12,000 cps and the impedance is 200 ohms. It retails at

The final new introduction is the Beyer M610 (illustrated top left of our photograph). This features a built-in music/ speech (bass attenuation) and an on/off switch making it suitable for use under unfavourable acoustic conditions. This cardioid instrument is available with an external matching transformer bringing the impedance up to 50 K ohms. For public address applications, the M610 is available in 37.5 ohms impedance with a balanced line. Variations in price are as follows: 37.5 ohms with 16 ft. lead, £22 19s.; 200 ohms with 41 ft lead, £22; and 50 K ohms with transformer and 12 ft. lead, £26 12s.

Fi-Cord International, 40a, Dover Street, London, W.1.

#### **BAIRD ANNOUNCE** THEIR LATEST RECORDER

**B**AIRD have announced a further increase in their range with the introduction of the Varsity (Model 101). This is a fourtrack three-speed machine selling at 33 guineas.

accommodation for seven-inch reels, it provides a playing time of 64 minutes per track using standard-play tape (1,200 ft.) at  $3\frac{1}{4}$  ips. Other speeds are  $7\frac{1}{2}$  and  $1\frac{7}{8}$  ips. Rewind for 850 ft. of tape is

achieved within 21 minutes.

Among the features are facilities for parallel track recording prior to superimparaties track recording prior to superimposition, three digit rev. counter, neon recording level indicator, independent bass and treble controls, and a built-in 8 x 5-inch elliptical loudspeaker. The power output is rated at 3½ watts maximum. Inputs are provided for microphone (1-mV, 20 K ohms), radio/gram (200 mV into 250 K ohms) with mixing facilities provided. Outputs include high impedance for external amplifier, and low impedance (3-5 ohms) for external speaker with muting switch for internal unit incorporated.

The tube line-up includes an ECL86, EM87, EL84, and OC44 transistor, OA81 diode, and a C3B bridge metal rectifier. Mains supply required for operation is 210 250 volts AC, 50 cycles only. Power con-

sumption is rated at 30 watts.

The Varsity measures  $16\frac{1}{2} \times 16 \times 8$  inches, and weighs 24 lb. Supplied with the recorder is a magnetic

stick microphone and stand, spool of tape,

spare spool, and recording lead.

Baird TV Distributors Limited, Empire House, 414, High Road, Chiswick, London,

#### THE NORTH



#### TAPE RECORDER CENTRE (Halifax)

stock all the best tape recorders and hi-fi equipment. Agents for Revox, Tandberg, Ferrograph, etc. Demonstrations by expert staff. Two years' free service on recorders over £35.

30 King Cross St., Halifax. Phone 66832

#### Tape-to-Disc Services

#### RAPID **Recording Service**

78s and L.Ps. from your own tapes. (48 hour service). Master Discs and pressings. Record-ing Studio. Mobile Recording Van.

Associated Company-

#### EDUCATIONAL RECORDINGS LTD.

Specialists in Sleep-learning and Audio Learning. Tapes on Mind Management; Positive Personality; Memory Training; How to Pass Examinations. Manufacturers of the "Sleep-matic Unit" to be used with our Sleep-learning tape. Foreign language courses available for sleep-learning.

Brochures on request from:-

RAPID RECORDING SERVICE (Dept., TRG) 21 Bishops Close, Walthamstow, E.17 COP 3889

#### IF QUALITY AND DURABILITY MATTER

(especially with LPs from your precious tape recordings) consult Britain's oldest transfer

service.

If minimum 20 identical copies are required, we can manufacture hard-wearing compressings with your own labels. (Ex fund-raiser.)

... also consult Audio Supply Association for unbiased information on reliable recording and reproduction equipment to sult your specific requirements. Members receive information on latest products and also benefit from special bulk purchases of tapes, equipment, acces-sories. (Membership 7s. 6d. p.a.). Please specify requirements. Sixty-page Hi-Fi catalogue 4s. 6d.

#### SOUND NEWS PRODUCTIONS

10, Clifford Street, New Bond Street, London, W.1. REG 2745.

### A WHOLE WORLD

price range, the DP/4 is enjoying unparalleled success. Small wonder, for the DP/4 is wonderfully reliable and sensitive to an extremely wide range of sounds. Uniform frequency response 50 c/s to 15 kc/s.

It is in world-wide use for highquality broadcasting, recording and public address both by the amateur and professional.


The Parabolic Reflector is its natural partner; it focuses a distant sound-source onto the microphone head, greatly amplifying it without loss of realism and without unwanted side-noises.

Low impedance microphone, complete with connector and 18 ft. screened lead £8. Medium and high impedance models £9. Parabolic Reflector 2ft. diameter complete with microphone holders £65s. FURTHER DETAILS FROM

YOUR DEALER OR FROM:-

GRAMPIAN REPRODUCERS LTD., Hanworth Trading Estate, Feltham, Middx. FEL 2657

# One of the really outstanding OF USERS CAN'T BE WRONG!




Arampian

#### SPECIAL OFFER \* \* \* \* \* \* HALF PRICE BARGAIN

tem by a famous manu-facturer. Usually sells for 18 gns. NOW offered at the 18 gns. NOW offered at the astoundingly LOW figure of only:

FREE delivery 30-mile radius London, otherwise add 15/-per unit.



General specimeations:-

Dimensions: 23" × 13½" × 7½". Finish: Walnut. Vertical or horizontal mounting. Full range, 40—12,000 cps. Power handling, 8-10 Watts. ImpEdance, 15 oams. Contains 8" high flux unit and 3" tweeter.

**EQUIPMENT CASE** (exclusive to K. J. ENTERPRISES)

"UNIVERSAL"

ONLY 63/-

P and P A wooden plinth designed to take almost all Tape Decks, Gramophone Turntables and Trans. Units. Finished in 2-tone grey or walnut Rexine. Dimensions: 18" × 18" × 4". Clearance below board: 3½".

Satisfaction or money refunded

K. J. ENTERPRISES (Dept. T.I) Masons Avenue, Wealdstone, Middx. HAR 0395. (Closed Saturday afternoon)

#### \* SPECIAL OFFER \* HALF-PRICE BARGAINS

Tape Head Demagnetisers. Essential for any enthusiast! Reduces background noise and permits improved recordings. Ready for immediate use. Full give and instructions. Worth 50/-. Only 27/6; p & p: 1/6.

Gevaert TAPE—brand new-Boxed. 600 ft. on 5½" reel. Only 10/6; p & p: 1/6. Or 3 for 30/-; post free.

Agfa TAPE—brand new. Full leader; polythene sealed. 1200 ft. on 7" reel. Normally 35/-. Only 19/6; p & p: 1/6.

# NOW AVAILABLE TAPE RECORDING YEARBOOK 1965 Price 7s. 6d.

Latest edition on sale at bookstalls or direct from publishers using coupon below.

#### Features include

- \* Review of tape developments during the past year.
- \* Function, maintenance and design of tape recorders.
- \* Advice on correct use of Acoustics.
- \* Producing a feature tape. \* Recording as a Group activity.
- \* Manufacturers, dealers and Club Secretaries' addresses.
- \* GLOSSARY of technical terms, "at-a-glance" tabulated catalogues of microphones, radio tuners, mixer units and associated equipment.
- \* The ONLY available up-to-date catalogue of EVERY TAPE RECORDER on the market with full specifications, price, etc., plus photographs.

ì	OST THIS COUPON NOW!
	To: TAPE Recording Magazine, 7 Tudor St., London, E.C.4
	Please send mecopy(ies) of TAPE Recording YEAR BOOK 1965 at 7s. 6d. a copy (incl. postage) (\$1.25). I enclose remittance.
i	NAME





#### AYLESBURY

A change of secretary is announced for the tape recording section of Hazell's club, the social society of an Aylesbury printing works. The new secretary is R. J. Johnson of 83 Abbey Road, Aylesbury, Berk-

#### BRIGHTON

BRIGHTON

The first meeting of the New Year for the Brighton club saw members listening to the playback of tapes made during the Christmas recess. Chairman R. Vivian took the chair first playing his recordings of carol singers who called at his home. Another member, Mr. Shanks, then produced the winning tape in last year's BATRC. Ray King's "Sink Symphony" was greeted with mixed feelings, most popular being amazement at the simplicity of the whole programme with a minimum of recorded material; but later all members felt that this year's contest should see a greater number of entries from the club.

At the following meeting many mem

At the following meeting many members were prevented from attending due to extremely bad weather. Those that attended were entertained to a tape received from a contact in Singapore by secretary Ken Upton.

The January 27 meeting saw the completion of a lecture by Mr. Shanks on the theory behind an equalisation circuit for use with a transcription deck. Earlier Mr. Vivian played a selction of stereo tapes recorded in various local churches, including one particularly well-recorded tape of a fourteen strong choir.

Secretary: K. W. Upton, 47 Kingsley Road, Brighton, Sussex.

#### CATHOLIC TAPE RECORDERS

A change of address for the U.K. Representative is announced for the tape exchange organisation known as Catholic Tape Recorders, International.

Catholic Tape Recorders, International, With a membership open to anyone, the club reports a successful year with U.K. Membership increasing by 250 per cent during the past year. Feelers are now out to tap the continental field for membership, and already new conquests have been made.

Among the activities of the society are required to him to the society are required to him to reason.

Among the activities of the society are round-robin tapes, slide shows, and taped discussion groups, and a service for the blind. The U.K. branch is at present organising the transference of copies of the American library to this side of the Atlantic. With the introduction of competitions, this should grow to be of great help to members.

The first of two marriages announced

The first of two marriages announced is month comes from CTRI, who

### News from the Clubs

report that Maura Warren, previous U.K. Representative for CTRI, married the club's president and foundermember Jerome Ciarocchi after visiting him in America. They now live in San Antonio, Texas.

U.K. Representative: A. Dudley Chadwick, 91 Manor Drive, Upton, Wired Cheshire.

Wirral, Cheshire.

#### COTSWOLD

The most recent meeting of the Cotswold society was devoted to a live recording session, designed to assist members without experience or elaborate equipment. Colin Woods and Eric Jones organised the session, the object of which was to obtain an accurate recording of one item rather than record a whole programme. Bill Martin at the piano and Ray Tingley at the electronic organ acted as "signal generators".

Later in the evening Bill abandoned the piano in favour of the clarinet, and the session terminated with a short "jam session" for organ and clarinet. Secretary Peter D. Turner, Pike

"jam session" for organ and clarinet.
Secretary: Peter D. Turner, Pike
Cottage, Frampton Mansell, Stroud,
Gloucester, Gloucestershire.

#### GLASGOW

The opportunity to make some live recordings was offered to members of the tape section of the Radio Club of Scotland when the producer of a local Scotland when the producer of a local amateur drama group invited members to rehearsals. The idea was for the tape members to provide the actors with recordings of their Christmas show rehearsals to rectify speech and retrieves. timing errors.

snow renearsals to rectity speech and timing errors.

During recent meetings, Gordon Calder demonstrated his home-built tuner/amplifier, Peter Douglas lectured on the art of interviewing, and John Wood presented his programme "The Best of Spotlight". This was a review of the best items from the last six issues of the club's sound magazine "Spotlight".

Arrangements have been made for club members to visit the Cloch Lighthouse on the Firth of Clyde. This exercise on location recording is just one of the many outside recordings to be planned for the first half of the year.

Secretary: J. A. Douglas, 113 Novar Drive, Hyndland, Glasgow, W.2, Scotland.

#### ILFORD

Members of the Ilford tape society recently spent the evening discussing essential facilities for a tape recorder designed for live recording and quality playback for less than £100.

It was finally decided the "Ilford recorder" would require two speeds, 7½ and 3½ ips, a minimum spool size of seven inches, three inputs and three output sockets, and separate record and

output sockets, and separate record and playback heads giving monitoring facilities. Exceedingly fast rewind was considered the least desirable feature.

A large party of members visited the International and Continental telephone exchange at Faraday House in the City of London recently. There they were entertained by GPO representatives who described the STD equipment using

animated pictures and telephones to illustrate the lecture. Some amazement was shown by members who witnessed operators connecting with New York and Sydney in less time than it takes to connect a local call.

Later in the month, the club welcomed

Later in the month, the club welcomed Messrs. Truvox along for their third club demonstration. Mr. K. C. Smith demonstrated the new Series 90 equipment, and the first of the Truvox amplifiers, the TSA100. Of particular interest was the head covering on one machine which hinges back to provide a splicing block.

When the committee organised a prize of a spool of tape for the best publicity poster, some 27 entries were submitted from the 21 members. Brian Heard's winning design will be displayed at prominent spots in the Boryunoh Borough.

Secretary: Dave Bolton, 97 Seventh Avenue, Manor Park, London, E. 12.

#### IPSWICH

A talk on the history and development of tape and disc recording was given to the members when Mr. A. G. Griffith the Recording Manager of the World Record Club visited the Ipswich club on January 21. Details of the techniques used at recording sessions were described to members who were also entertained to mono and stereo demonstrations using both forms of recording.

Earlier, members had invited Mr.
A. W. Dakin of Elstone Electronics
Ltd., who spoke about and demonstrated
the Tandberg range of equipment. the Tandberg range of equipment. Again, mono and stereo recordings were heard, using the Tandberg recorders in conjunction with a Scott stereo amplifier and Tandberg dual-concentric loudspeakers.

At the December 17 meeting, David Lockwood presented his tape and cine show of travel films he had produced, This was followed on January 7 by a show of travel films he had produced. This was followed on January 7 by a very successful social evening and buffet dance attended by more than fifty members and guests.

Secretary: Malcolm Wilding, 31 Barwin Road, Ipswich, Suffolk.

#### NATIONAL FEDERATION

A change of address is announced for the secretary of the British Federation of British Tape Recording Clubs. With the change of address is noted an increase in annual membership decided at last year's AGM. The new rate for club is two guineas; with the fee for Associate members set at

Some forty clubs now are registered with the F.B.T.R.C., and since last year's Audio Fair, over 80 Associate members have been enrolled.

Increased success is reported by the

Increased success is reported by the secretary regarding the Federation's copyright agreement with the Mechanical-Copyright Protection Society. This allows member clubs and Associate members to record copyright material for use in club rooms, members homes, for charitable purposes, and for programmes entered in local, national and international competitions. The annual international competitions. The annual fee remains unchanged at 30s. for clubs (5s. Associate members).

Secretary: E. Roger Aslin, 53 White-house Avenue, Boreham Wood, Heri-

#### NORTH LONDON

NORTH LONDON

Ron Goodwin, newly-elected chairman of the North London tape club performed his first official duty at the annual Christmas party on December 9 when he presented a pewter tankard, the trophy for the club's "Tape of the Year" to Sinclair and David Scott. Their pre-Christmas activities include a special edition of the club's newstape for the blind "Enfield Microphone". Included were seasonal greetings from the Mayor of Enfield together with messages from local newspaper columnist L. E. Eastwick who also read his own column "Townsman's Notes" on to tape, and Miss Paula Loosmore, the current Miss Enfield, and Father Christmas from a Enfield, and Father Christmas from a

local store.

The following edition, issued in the

New Year included an introductory peal of bells of St. Alban's cathedral. The Enfield Scooter club have undertaken a new round of four listeners for the programme.

Secretary: John Wilson, 50 New Kent

Road, London, S.E.I.

#### U.I.T.R.C.

News of another tape exchange organisation is received from Mr. J. Riley of the Unitas International Tape Recording Club.

The club forms part of the Unitas Social club, organised by a large insurance company in the City of London. Among their activities is the compila-tion of quizzies for social evenings, dubbing exercises, and tape exchange

Further details are available from the

Secretary: T. Maloney, 30 Alexandra Street, London, S.E.14.

#### WORLD ROUND-ROBIN CLUB

The international tape exchange organisation, World Round-Robin Club, announce the introduction of stereo tapes to their circulation. Already in circulation are two and four-track international round robins.

Included in the usual programme of news and information is information concerning members wishing to establish tape contacts.

Secretary: John Page, 45 Elgin Avenue, Belmont, Harrow, Middlesex.

#### WORLDWIDE TAPETALK

Another marriage sparked off through an exchange of tapes is announced by Worldwide Tapetalk. RAF Sergeant Geoff Abbott, stationed in England, established contact with Sue, WWTT's "Girl with the Golden Voice," who was resident in Paris, through the organisation's directory of members, Friendship ripened into romance, a a meeting was arranged, and Sue and Geoff were married at the British Embassy in Paris.

Sue has recently been appointed

Embassy in Paris.

Sue has recently been appointed European Representative for WWTT, and readers resident outside the U.K. interested in talking and listening to the tape-talking world at large are invited to contact Sue at 20 Rue de Seine, Thomery (S-et-Marne), France.

Secretary: Charles L. Towers, 35 The Gardens, Harrow, Middlesex.

#### TAPE EXCHANGES

TAPE recorder owners who wish to contact others with similar interests. I contact others with similar interests, to exchange news and views by tape are invited to fill in and return the form on page 118 giving their name, age, address, special hobby or interest for this section.

Details given here also include speeds and spool size to be used, name of recorder, and special area to be contacted.

Ainsworth, Eric (28). 61. Queen Street, Clayton-le-Moors, Accrington, Co. Durham. Hi-fi, magic, classical nusic. 74, 34 ips. 7-inch spool. Grundig TK830/3D. USA, UK.

Artingstoll, Trevor (38). 3A, Egcrton Road, Blacon, Chester, Cheshire. Astrology, classical music. 31, 11 ips. 31-inch spool. Japanese National 1-inch spool. Japanese National vattery portable. Female contacts pre-

Ashcroft, George R. S. (34). 4, Wilson Grove, Garston, Liverpool, Lancashire. Church bells, bugle bands, music. 7‡, 3‡, 1‡, 15/16 ips. 7-inch spool. Stella ST459.

Ault, Charles (40). 85, Dale Road, Crayford, Kent. Sound effects, fair-ground organ music, musicals. 34 ips. 54-inch spool. Grundig TK18. Scot-land and Copenhagen.

Brown, Charles A. (37). 18, Handel Street, Liverpool 8, Lancashire. Boxing, folk and C/W music. 74, 34 ips. Seveninch spool. Truvox RE15. USA, UK, Commonwealth.

(Continued on page 118)

YOU GET MORE FOR YOUR MONEY with




-without doubt the lowest cost high grade tape available today! Full range of Standard, Long, Double and Triple Play available at realistic prices.

Nationally distributed by Vidor and available at your local Radio Shop

Manufactured in England by M.S.S. RECORDING Co. Ltd., COLNBROOK, SLOUGH, BUCKS.

# IS HALF YOUR TAPE RECORDER WASTED




The performance of a portable tape recorder is severely limited by the space available for its internal loudspeaker.

The connection of a high quality external speaker will reveal hidden detail in your recordings, and the Wharfedale PST/8 is an ideal choice.

This unique, patented enclosure design gives optimum results with Wharfedale 8" unit. Impedances are easily matched by fitting the WMT2 transformer, costing only 13/6.

Descriptive literature FREE on request including Cabinet Construction Sheet



PRICES—£10 10s. 0d. in a choice of polished walnut or mahogany veneers or oiled teak. Oak finish (light, medium or dark) available to special order. In whitewood £7 10s. 0d. Recommended units 8" Bronze/RS/DD 84/6 inc. 19/6 P.T. Super 8/RS/DD 134/2 inc. 19/2 P.T.



WHARFEDALE WIRELESS WORKS LTD. IDLE, BRADFORD, YORKS.

Tel. Idle 1235/6 Grams ' Wharfdel' Bradford

# UNREPEATABLE BOOKSHOP OFFER!

Colossal Price Reduction on World Famous fully transistorized

# SIEMENS STEREO

We have purchased a large quantity of these top grade machines and FOR A LIMITED PERIOD ONLY can offer these three models at staggering low prices. Post the coupon NOW to reserve your machine—but hurry! Demand will be enormous!



CASH OR INTEREST-FREE

Model 14 in Teak cabinet suitable for any Hi-Fi system. ORIGINALLY 89 gns.

## OUR PRICE 49 gns

SAVE 40 ans! TERMS. Min. deposit £6.9.0. 12 monthly payments of £3.15.0.

Model 12 a portable, completely self-contained stereo tape recorder with two built-in speakers. ORIGINALLY 94 gns.

## OUR PRICE 59 gns- SAVE 35 gns!

CASH OR INTEREST-FREE TERMS. Min. deposit £6.19.0. 12 monthly payments of £4.11.8.

Model 10 a very neat portable with a built-in speaker. ORIGINALLY 89 gns.

#### OUR PRICE 55 gns- SAVE 34 gns!

Mirt. deposit £6.15.0. 12 monthly payments of £4.5.0.

#### **Brief Technical Specification**

Tape speeds	Frequency response	± 2dB	Wow and Flutte (RMS)
7½ i.p.s.	45—20,000 c/s	50—18,000 c/s	0.13%
3½ i.p.s.	45—12,000 c/s	50—10,000 c/s	0.16%
1½ i.p.s.	45—8,000 c/s	50—6,000 c/s	0.20%

Any model supplied complete with Dynamic Microphone 4 gns. extra, with spool of tape I gn. extra.

#### Post this Coupon NOW!

I enclose £	Cash/Deposit for Siemens Model
Name	
Address	
R.E.W. (Earlsfield) Ltd., London, S.W.17.	Dept. TRM, 266, Upper Tooting Road, Telephone: BALham 9174/5

#### 7, TUDOR STREET, LONDON, E.C.4.

NORMAL RETAIL PRICES NO CHARGE FOR POSTAGE

Advice on Buying a Tape Recorder by J. F. Ling (1963).

Which! What! How! Where! Why! The answers are given and the comprehensive book contains chapters on Preliminary Considerations, The Tape Deck, The Amplifier, and Testing Tape Equipment.

A to Z in Audio by Gilbert A. Briggs (1960). 224 pages, 140 illustrations. 15s. 6d.

A first class book of reference. Cabinet Handbook by Gilbert A. Briggs (1963). 112 pages, 90 illustrations.

Intended for the do-it-yourself man, and contains vital information on design and acoustic principles particularly in relation to

compact enclosures which are now so popular for stereo. Hi-Fi for the Music Lover by Edward Greenfield (1959).

Mr. Greenfield, well-known music critic of the "Guardian," sets out to help musicians and music laws and music laws and music laws are sets out to help musicians and music laws are sets out to help musicians and music laws are sets out to help musicians and music laws are sets out to help musicians and music laws are sets out to help musicians and music laws are sets out to help musicians and music critic of the "Guardian," sets out to help musicians and music lovers to cope with the baffling technicalities of recorded sound. He aims at giving the music lover at least a basic know-how to become a hi-fi enthusiast

without developing into a hi-fi maniac.
High Fidelity Pocket Book by W. E. Pannett. 304 pages. 40s. Clear explanations of each item in the chain of a high fidelity installation are accompanied by practical hints for the enthusiast. How to Record Weddings by Paul Addinsell. 32 pages,

Covers in great detail this important event—Preparatory Work-Microphone Positioning—Equipment, etc.

Loudspeakers (5th edition) by Gilbert A. Briggs (1963). 336 pages, 230 illustrations. 25s.

All aspects of the design and performance of loudspeakers and enclosures are dealt with in non-technical terms.

Practical Hi-Fi Handbook by Gordon J. King. 224 pages. 25s. A guide to choice, installation and servicing of equipment, for dealer, engineer, and amateur enthusiast.

Practical Stereophony by H. Burrell-Hadden (1964). 159 37s. 6d. pages.

The author, an instructor at the B.B.C., has been actively engaged for many years in research in this field. As a result the book is mainly directed towards those who make this art their profession, but there is much for the amateur enthusiast as well. Sound Effects on Tape by Alan Edward Beeby. 66 pages. 3s. 6d. How would you get on to tape the sound of a storm at sea, or a ghost in a haunted house, or a man splashing through a sea of mud? Answers in simple language to these and many other sound effects problems are given in this first-class little

Tape Recording and Hi-Fi by Douglas Brown (1961). 160 pages.

This interesting, informative and down-to-earth book by the Editor of "TAPE Recording Magazine" is now available as a paperback.

Transistors Work Like This by Egon Larsen (1962). 10s. 6d.
In the "Science Works Like This" series the book is wellillustrated and intended for the youngster.

You and Your Tape Recorder by Norman Paul (1962). Very good value by a past winner of the British Amateur Contest. Introduction to the Tape Recorder (Revised edition 1964-65) by Charles Langton. 48 pages, many diagrams. 3s. 6d. Best possible value for the newcomer. The technician, however, has not been left out and the radio service apprentice studying for the R.T.E.B. Radio Servicing Certificate will find in the text sufficient material to progressively support his class work.

Tape Recording Yearbook 1965. Just out! 7s. 6d.

The 1965 edition contains all the well-known facts and figures of earlier editions, revised to date, as well as important contents vital to all interested in this field. Features include Club Secretaries addresses, Recording as a Group activity, Glossary of Technical terms, etc. Only available up-to-date catalogue of EVERY TAPE RECORDER on the market. Compiled by the staff of "TAPE Recording Magazine," this Yearbook

★ REMITTANCE MUST ACCOMPANY ALL ORDERS. Cheaues ar should be made payable to PRINT AND PRESS SERVICES LTD.

TAPE BOOKSHOP MAIL ORDER ONLY LONDON, E.C.4. TUDOR STREET

# CLASSIFIED **ADVERTISEMENTS**

Rate.-Sixpence per word (min 5s.); Trade, ninepence per word (minimum 10s.); box numbers, one shifting extra. Payment with copy. Copy should be sent to Advertising Department, "TAPE Recording Magazine," 7, Tudor Street, London, E.C.4.

#### TAPE EXCHANGES

(Continued from page 115)

Rayburne, J. (50). Safari Kwisha, Harnwood Road, Salisbury, Wiltshire. Colour photography, history, travel, Loom Society. 34 jps. 54-inch spool. Grundig TK23. Overseas only.

Redgrave, Clive (26). 40, Marston Street, Iffley Road, Oxford, Cinema, theatre, 7‡, 3‡ ips. 8‡-inch spool. Ferrograph 4A/N.

Richards, Michael (26). Lantivet Bungalow, Lanteglos, Fowey, Cornwall, 3½ ips. 7-inch spool. Philips EL3541. Overseas only.

Overseas only.

Robson, Clifford (24). 32, Prince Park, Chaulden, Hemel Hempstead, Hertfordshire. 8 mm and 35 mm photography, hi-fi, sound effects, amateur video recording, travel, gimmick recording, radio, TV, cars, films. Popular music. 7½, 3½, 1½ ips. 8½-inch spool. Sony TCS00, four track stereo; Vortexion CBL, stereo, Philips EL3585 battery portable. Four-track stereo tapes only. tapes only.

Schilder, Jon G. (27). 24, Windsor Avenue, Clacton-on-Sea, Essex. Phi-lately. 12 ips. 4-inch spool, Philips EL3585 battery portable. France.

Seward, Miss E. Maude. 16, Longley Street, Newcastle upon Tyne, 4, Northumberland. Humour, films, Baptist Church, pop music. 7½, 3½ ips. Seveninch spool. Philips battery, Philips EL-3542, Simon SP5 stereo. UK, USA, Congo.

Shackleton, Michael John (20). 42, Barwell Road, Sale, Cheshire. 35 mm photography, philately, hi-fi, trad jazz and classical music. 34 ips. 54-inch spool. Fidelity Playmaster Major, four-track, and Standard Unicorder. track, and Standard Australia, New Zealand. Standard

Sidwell, H. Frederick (53). 9, Springfield Road, London, E.6. 35 mm photography, light and classical music. 7½, 3½, 1¼ ips. 7-inch spool. Philips EL3549. four-track. UK, Denmark, USA, Canada.

Smith, Peter W. (21). 1, Meadow View, Crockenhill, Swanley, Kent. Driving, pop music. 3½ ips. 7-inch spool. Philips recorder. Female contacts preferred in UK.

Stang, Norman (21). 9, Monkton House, Pembury Road, London, E.5. Photography sport, music. 74, 34, 14, 15/16 ips. 7-inch spool. Stella ST459, four-track.

Sullivan, George E. (38). 466, Gillott Road, Birmingham 6, Warwickshire. Photography, walking sport, music. 3½ ips. 52-inch spool. Fidelity recorder.

Turner, Rev. Gordon A. (37). 158, Alcester Road, Studley Warwickshire. 8mm cine and 35mm photography, Church work. 7½, 3½, 1½ ips. Seven-inch spool. Philips, Alba and Trav-ler battery portable.

Walsh, Patrick J. (38). 6, Cabra Park, Dublin 7, Eire. Photography, travel, French language, music. 15, 71, 34 jps. 7-inch spool. Baird recorder. France, French Canada.

Wren, M. (45). 3, Hallgate, London, S.E.3. Freelance figure photography. 3½, 1½ ips. 7-inch spool. Philips EL 3548. USA and Commonwealth only.

Wymore, Philip (33), 11-20 Bryanston Street, London, W.I. Theatre, books, people, music. 7½, 3½, 1½ ips. Seven-inch spool. Truwox PD93. Male contacts only in UK, USA, Continent,

#### TEENAGE READERS

Anderson, Robert (17). 60, Thomas Street, Aberbargoed, Bargoed, Glam-organ, South Wales, Hi-fi recording, 7½, 3½, 1½, 15/16ths ips. Seven-inch spool. Philips EL3549, four-track. Female contacts, similar age, in Wales and USA.

O'Cainte, Noel A. (18). 17, Trimleston Gardens, Booterstown, Dublin, Eire. Travel, French language, reading. 34 ips. 54-inch spool. Grundig TK23, four-track. France, USA, UK.

Robinson, John D. (19). 4, Brier-ville, Durham City, Co. Durham, Pipe organs, classical music. 3½ ips. 5½-inch spool. Bush TP50, four-track.

Rushmore, Jennifer (17), 13, East-view, Yaxham Road, Dereham Nor-folk, Photography, reading, pop music, 3½, 1½ ips. Five-inch spool. HMV, four-track. Norway, Greece, Australia.

Squires, Jack (19). Chapelcott, Plumstone Road, Acol, near Birchington, Kent. Travel, motor-cycling, camping, discs. 71, 32, 14 jps. Seven-inch spool. Challenge 44 stereo. Overseas contacts preferred

Watts, Robert (18). 54, Red Lane, Kenilworth, Warwickshire. Swimming, ballroom dancing. 3½ ips. 5½-inch spool. Grundig TK14. Female contacts pre-

#### **FAMILY EXCHANGES**

Garbett, Mr. and Mrs. Arthur and Eileen (45/43). 81, Haybarnes Road, Small Heath, Birmingham 10, Warwickshire. 24-inch photography, classical music. 74, 31 ips. 81-inch spool. Ferrograph 5A/N.

Jones, Mr. and Mrs. D. E. (35/26).
31, Swallow Dale, Kingswood, Basildon, Essex. 8mm. cine and 35mm. photography, geography, art. 74, 34, 14 ips. Seven-inch spool, Robuk RK44. Europe, Australia, USA.

Worsley, Mr. and Mrs. Joan and Duncan (30/37). 1, Marlborough Drive, Walton-le-Dale, near Preston, Lancashire. 74, 34, 12 ips, Seven-inch spool. Elizabethan LZ29, four-track.

#### **OVERSEAS READERS**

Jolley, Arthur J. (38). 8765, Innsdafe Avenue, Spring Valley, California 92077, USA. Photography, medicine, 7½, 3½ ips. Seven-inch spool. Roberts tape recorder. Not USA.

Wahl, John E. (27). Room SS4, 1126 East 59th Street, Chicago, Illinois, 60637, USA. Photography, travel, 2001ogy, camping, folk music. 15, 7‡, 3‡ ips. 10‡-inch spool. Magnacord 728, two- and four-track. UK, Australia.

×	••••
Tape recorder owners wishing to make contact with others of similar interests invited to complete and return this form. (BLOCK LETTERS PLEASE)	
Name Age	
Address	
Special interests	
Speeds to be used	
Recorder owned	
Special areas to be contacted  (Unless otherwise stated, I am prepared to accept tapes from any part of the wo	

#### **NEW EQUIPMENT**

JAPAN, internationally advertised TAPE RECORDERS, RADIOS, CAMERAS.—Contact ASIAN MAILWAY, BOX 162, YOKOHAMA.

TAPE RECORDERS. SAVE FROM 30 per cent to 60 per cent on the original price. Large stocks of second-hand, new, shop soiled machines. All guaranteed. Obtainable on our NO hand, new, shop soiled machines, All guaranteed. Obtainable on our NO INTEREST TERMS. Best part exchange allowances on your existing equipment. CALL, WRITE, PHONE today for free list. Quotation and details. Our Mail Order covers the whole Country.—R. E. W. Earlsfield Ltd., 266, Upper Tooting Road, London, S.W.17. Balbam 7710.

#### MISCELLANEOUS

About Whisper Teaching—the book essential for all go-ahead people. Send 6s. 6d. to York House, Huddersfield.

HIGHEST CASH PRICES offered for good quality Tape Recorders and Hi-Fi. See our advert, page 117 this issue. R.E.W., 266-8, Upper Tooting Road, London, S.W.17.

Speedy and Expert Tape Recorder and Hi-Fi Repairs by England's leading Hi-Fi Specialists.—Telesonic Ltd., 92, Tottenham Court Road, London, W.I.

#### TAPE RECORDS

Globe-Trotters. Business Men. Students and Holidaymakers, learn languages on Tape with LANGUATU-TOR. Wby? Because our experienced Tutors and Nationals teach you to speak the language naturally, without effort, and with the correct pronunciation, in the shortest possible time. Send Now for the Free Brochure on French - German - Italian - Russian and Spanish, to: Languatutor Recordings Ltd. (Dept. RM2), Milton Street, Brixham, S. Devon. Trade Enquiries also S. Devon. Trade Enquiries also

MUSIC ON TAPE LTD. Catalogue of tape records, and nearest stockist, on request. Music on Tape Ltd., 9, Kew Green, Richmond, Surrey.

PRE-RECORDED TAPES. Unique rae-recomplete TAPES. Unique complete catalogue listing all makes, Mono, Stereo, 7½ and 3½ ips, including World Record Club tapes. Call for FREE copy or send 1s. mailing fee.—Dept. T.R.I., Teletape Ltd., 33, Edgware Road, W.2. PAD 1942.

#### TAPE EXCHANGES

FRIENDLY FOLK ASSOCIATION. FRIENDLY
Torquay (Est. 1943). Social introduc-tions, Pen-friends, Book-lovers, Stamps, Photography. Tapesponding. Mem-Photography. Tap bers 100 countries.

Make interesting new friends UK and overseas, all ages. Join Victory Club, 34, Honeywell Road, London, S.W.11. Details free. Established 20 years.

"TAPEMATES INTERNATIONAL" opens the world to you! Club and recording booths, 6 p.m.-10.30 p.m. except Mondays. 6, Holland Park Avenue, W.11.

#### FOR SALE

BEST offer secures Grundig TK1 Portable. Good condition. Micro-phone, batteries. Box 452.

DSR1-HMV Tape Recorder (7½, 3½ ips, third head). Rarely used over 4 years. Original price £50, Highest offer

Pre-Sleep Study. Learn difficult lessons or parts or improve your mental powers while you sleep! Sead now for Price List of materials including the perfect Tape Machine, Time Switch, Pillow Speakers. Endless Tape Cassettes, Pre-recorded Tapes for learning or Therapy, Language Courses, etc.—Psychology Tapes Limited (TRM), 16, Kings College Road, London, N.W.3. PRI 3314.

Simon Automatic SP4 for sale—excellent condition—£40. Alan—RICHMOND 6466,

#### MAGNETIC TAPE

A UNIQUE BUY! Recording tape top brand, 7-inch 2,400 ft. DP, 25s.; 54-inch 1,200 ft., 19s. 6d. P & P Is. 6d. per spool. Bargains in all sizes. S.a.e. for list. We repair, buy and sell recorders. E. C. Kingsley & Co. Ltd., 132, Tottenham Court Road, London, W.1. EUSton 6500.

LAFAYETTE" INTERNATIONAL"
TAPE. Polyester: 7-inch 2,400 ft.
22s. 6d.; 5½-inch 1,800 ft. 20s.; 5-inch
1,200 ft. 14s.; 7-inch 1,800 ft. 19s.;
7-inch 1,200 ft. 12s. Acetate: 7-inch
1,800 ft. 14s. 9d.; 5-inch 900 ft.
10s. 6d.; 5-inch 600 ft. 8s. Refund
guarantee. "Bib" Tape Splicer,
14s. 11d. We also have a full range
of Message Tapes and Triple Play
Tapes all at lowest-ever prices.
P. & P. 2s. per order. S.A.E. list,
Leda Tapes, 27 Baker Street, W.1.

#### TAPE TO DISC

Tape to Disc Recording Service, photographic sleeves with all recordings. High speed tape copying. E.R.S., 162, Shirland Road, London,

J. & B. RECORDINGS. Tape/disc. Mobile unit. Quality recording. 14, Willows Avenue, Morden, Surrey. Mitcham 9952.

JOHN HASSELL RECORDINGS. Tape to Disc. Studio and mobile services.—21, Nassau Road, London, S.W.13. Riverside 7150.

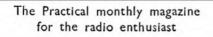
SOUNDTRACKS LTD. High Speed Tape-to-Tape copying. Soundtracks Ltd., 9. Kew Green, Richmond, Surrey. RIChmond 4518.


TAPE TO DISC RECORDING

TAPE TO DISC RECORDING
Finest professional quality. 10-inch
LP—42s. (32 mins.), 12-inch LP—48s.
(45 mins.), 7-inch EP—21s.
40 FT. RECORDING STUDIO
S.a.e. for leaflet to Deroy Sound Service, 52, Hest Bank Lane, Hest Bank,
Lancaster. Tel.: H.B. 2444.

#### INDEX TO ADVERTISERS

Adastra Electromes Liu	14.
A. Brown & Sons Ltd	119
Agfa Ltd Back (	Cove
Agfa Ltd	120
Bang & Olufsen UK Sales Div	100
Berean Forward Movement	122
Brenell Engineering Co. Ltd	93
C. Braddock Ltd	123
City & Essex Tape Recording	
Centres	120
Cussin's & Light Ltd.	113
Data Publications Ltd	119
Daystrom Ltd	123
Educational Recordings Ltd	122
Esoteric Productions Ltd	84
Esoteric Productions Ltd	
Fairbotham & Co. Ltd	111
FI-Cord International	89
Francis of Streatham	119
Global Products	122
Grampian Reproducers Ltd	114
Grundig (Gt. Britain) Ltd	88
Hamilton Electronic	111
Howard Tape Recorders	87
Howard Tape Recorders	
Ilford Ltd 90 and International Audio Festival Fair	d 91
International Audio Festival Fair	95
Kodak Ltd	86
K. J. Enterprises	114
Lee Electronics	110
Magnegraph	110
Mallory Batteries Ltd	82
Massey's Centre of Sound	110
Minnesota Minkig & Manufactur-	***
ing Co. Itd	83
ing Co. Ltd	
M.S.S. Recording Co. Ltd	115
Rapid Recording Service	113
Recording Machines Ltd	112
Reslosound Ltd	92
R.E.W. (Earlsfield) Ltd	117
Sheen Tape Recorder Centre Ltd.	110
Tape Recorders (Bournemouth)	
Ltd	112
Tape Recorder Centre (Blackpool)	113
Tape Recorder Centre (Blackpool)	113
Tape Recorder Centre (maintait)	
Tape Recorder Centre (Halifax) Tel-Lee-Radio The Ferrograph Co. Ltd.	111
The Ferrograph Co. Ltd	94
The Recorder Co	89
Tom Molland Ltd	112
Truvox Ltd	85
Tysonic	111
Wharfedale Wireless Works Ltd.	116
	-10





TWO SHILLINGS & THREEPENCE

MARCH issue, on sale
Ist March, features
The "OSCAR"
Subminiature
RF Signal Generator
by W. Studley

FROM YOUR NEWSAGENT

Data Publications Ltd., 57 Maida Vale, London, W.9

# TAPE RECORDER COVERS



Smart, waterproof cover to give complete protection to your tape recorder. Made from rubberised canvas in navy, wine, tan, grey and bottle green with white contrasting pipings, reinforced base, handy zip microphone pocket and name panel.

Grundi	g TK.14, 1	8 & 23		59/6	
	TK.I				
**	TK.5			55/-	
	TK.6			67/6	
**	TK.8			63/-	
	TK.20			52/6	
**	TK.24			55/-	
	TK.25			55/-	
	TK.30			60/-	
	TK.35	***		63/-	
	TK.40 &	41		66/-	
	TK.46	***		82/-	
**	TK.55			63/-	
**	TK.60			75/-*	
	TK.830/	3D			
	Cub				
Telefun				65/-	
**		& 76K		55/-	
	95 & 9	96			
Philips	8108	***		57/6	
**	EL3538	***			
**	EL3542	***		63/-	
**	EL3536	***		70/-	
**	3534			87/-	
	Δ	RRC	71	NN	1

Philips 35	49		79	6
35	85		57	1-
35	14		66	1-
	3515		57	16
	3541/15		57	
	41H		72	
Cossor 16			57	
1//			63	
144			79	
1.44			84	
Stella ST4				
			63	
ST4		***	57	
,, ST4		***	79	
ST4	59		84	
Saba	****	***	63	
Elizabetha			75	
	FT.1		66	
"	FT.3		75	-
	TT.3		75	
Fi-Cord I A			52/	6
Fidelity Ar	gyll		55	-•
Clarion (w	ith strap)		52	6
Brenell Mk			77	
., 3 s			69	
Robuk RK.			67	
Sony 521			90	
Ferrograph			80	
			84	
Optacord 4			63	
Optacora .	112 0 717	•••	03	_
• • •	ithout poo	ket.		

A. BROWN & SONS LTD.

24-28, GEORGE STREET, HULL

Tel.: 25413, 25412

# FRANCIS OF STREATHAM

# 

*Telefunken 97 Stere *Telefunken 98 Stere	o i T	r. 95	gns
Truvox		900	-
R.922 Tr. Recorder		69	gns.
RD.944 Tr. Recorder		69	gns.
*PD.93 2Tr. Deck		59	gns.
*PD.95 4Tr. Deck		59	gns.
*PD.97 2Tr. Stereo D	eck	79	gns.
*PD.99 4Tr. Stereo D	eck	79	gns.
*Vortexion WVA		£93	3.13.0
*Vortexion WVB		£II	0.3.0
*Vortexion CBL			£160
Wyndsor Trident		33	gns.

#### BATTERY PORTABLES

BAI	TER	r PO	RIA	3LE	2
Grundig				65	gns.
*Butoba	MT5			59	gns.
Philips I				25	gns.
Clarion		otrix			gns.
*Fi-Cor	d 202			66	gns.
				26	gns.
Stuzzi N					gns.
Loewe (		14 Bt./	Mns.	47	gns.
Uher 40	00/s			93	gns.
Cossor					gns.
Sanyo				36	gns.
	• Micr	ophone	extra		

Also Decks by Brenell and Wright

#### MAINS POWER PACKS

MAINS P	OAA	CK P/	4CK2
Philips, Cosso	r. Ste	lla	£5.12.0
Butoba			II gns.
Fi-Cord			£7.10.0
Uher 4000			16 gns.
TAPE TO	DISC	SEL	RVICE

#### LEADING STOCKISTS OF EQUIPMENT FOR

#### TAPE and HI-FI

... and NO EXTRA FOR CREDIT TERMS

- \* Minimum Deposit
- No Interest or Service Charges on H.P. up to 18 months
- \* Free Service during Guarantee Period

Prices subject to alteration as announced by manufacturers

•MICROPHONES,	MIX	ERS etc.
Grampian Reflector		£6.15.0
Grampian Ribbon		£11.10.0
Grampian DP/4 Dynai	nic	£8.0.0
Acos Stereo		6 gns.
Reslo Pencil Dynamic		10 gns.
Simon 'Cadenza' Ribb	on	£10.10.0
Reslo Ribbon		£10.2.0
Reslo Pencil Ribbon		£8.0.0
A.K.G.D. 19c.Mic		£17.10.0
A.K.G. Stereo D.77 a	Low Z	
A.K.G. K.50 Headph		£7.10.0
Grundig Stereo Mixer		18 gns.
Philips Pre-Amp		£6.10.0
TSL 3 Channel Mixer		£2.7.6
Eagle Mixer		£2.19.6
Microphones by ACO		
TELEFUNKEN. Bre	nell a	nd Eagle

●TAPES & ACCESSORIES
Standard, Double Play, Long Play and
Triple Play in all sizes by all leading
makers.

Defluxers by Walgain, Wearite.

Pre-recorded Tapes by Columbia,
H.M.V., Saga, Music on Tape, etc.

Bib, Bond and E.M.I. splicers.
Matching transformers, sockets, etc.

#### -Hi-Fi Dept.-

●AMPLIFIERS
Quad Scott Chapman
Tripletone Aveley Leak
Rogers Armstrong B. & O.
H.M.V. Pye Eagle

TUNERS by Quad Rogers B. & O. Chapman Leak Armstrong Pye H.M.V. Tripletone

DOUDSPEAKERS
Quad Pye W.B. Wharfedale
Goodmans MK.II Tannoy Leak
Lowther Kef Rogers Mordaunt
Elac Eagle Kelly Mini

GABINETS RECOMD STORM ACOND TO SUPPORT A CONDING A CONDI

Please note our only address as below

#### 169-173 STREATHAM HIGH ROAD, LONDON, S.W.16

Between St. Leonard's Church and Streatham Station STReatham 0466/0192

# BRITAIN'S

#### LARGEST SPECIALISTS



As Britain's largest tape recorder specialists, we have on display over 300 models ranging from £15-£250. We are specialists in REVOX, FERROGRAPH, VORTEXION, BRENELL, AKAI, BANG and OLUFSEN, SONY, TANDBERG and every other leading make of recorder available today.

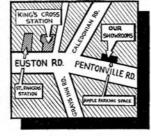
Our Staff of keen recording enthusasts offer expert assistance and friendly advice based upon many years experience in selling the finest and best tape recording equipment available.

Our Central London showrooms are easily reached being close to famous Kings Cross and Liverpool Street Main Line Stations. If you are unable to call send today for our FREE 24 PAGE BROCHURE detailing the tremendous selection of recorders we stock and recommend.

#### CENTRAL LONDON SHOWROOMS

242/4 PENTONVILLE ROAD, N.I

Situated only 150 yards from KINGS CROSS main line station. these superb showrooms are the most accessible in LONDON. Simply alight at Kings Cross station. Ample parking space immediately outside with no restrictions whatsoever. Half day Thursday.



**TERminus 8200** 



228, BISHOPSGATE, E.C.2

Almost immediately opposite LIVERPOOL STREET Main Line station and next door to famous Bishopsgate Institute. Simply alight at Liverpool Street Station. Note: These Showrooms open Mon-Sat. 9 a.m.-6 p.m. CLOSED ALL DAY SATURDAY. Open Sunday 9-30 a.m.-2 p.m.


BIShopsgate 2609

#### ALSO AT

2, Maryland Point Station (Adj. Station) Stratford, E.15. MAR 5879 205, High Street North (opp. East Ham Station) E.6. **GRA 6543** 

Please	send	me	your	FREE	24-PAGE	BROCH	URE		
NAME									
ADDRE	SS								
To UEA				EV UAI	10E 101	DI ASUET	POAD	LONDON	E 12

CITY & ESSEX TAPE RECORDER CENTRES



Z Z 0 0 z o \_ 0 4 0 × S ď ш RLT 4 > LTD. AUDIO RONG RMST

Fel: NORTH 3213

Wright + Connor

# TAPE RECORDER IS WASTED YOUR

model 222 Integrated Stereo Amplifier, but also to match by adding an Armstrong tuner, which is not only with our own high fidelity amplifiers good tape recorder or amplifier. This can be simply done such as

Tuning is by meter, and there is complete freedom from drift.

Outputs are suitable for virtually any tape recorder or amplifier.

The units may be built into your own cabinet, or housed in our handsome Both tuners (there are two to choose from) are self-powered and only need the addition of an Armstrong Multiplex Decoder broadcast reception. or stereo

For full details and technical specifications of all models, post coupon or write mentioning TR-3-65.

223 AM-FM TUNER (illustrated) £28 - 15 - 0 224 FM TUNER £22 - 10 - 0 OPTIONAL CASE (both models) AS SHOWN. TEAK & VINYL HIDE £3 10s. 0d.

Γ	:		1	
1	пате	address	TR-3-65	
		SS	59	
	name	addre	TR-3-	

(TRM.I)

How would you get on to tape the sound of a storm at sea? . . . or a ghost in a haunted house? . . . or a man splashing through a sea of mud?

Answers, in simple language, to these and many other sound effects problems are given by Alan Edward Beeby in

# SOUND EFFECTS ON TAPE

the latest in our series of handbooks for the tape recording enthusiast.

PRICE 3s 6d (post free)

(USA \$0.75)

#### Others in the series

## ADVICE ON BUYING A TAPE RECORDER

J. F. Ling 2/6 (post free) (U.S.A. \$0.65)

## INTRODUCTION TO THE TAPE RECORDER

Charles Langton 3/6 (post free) (U.S.A. \$0.75)

#### HI-FI FOR THE MUSIC LOVER

Edward Greenfield

3/- (post free) (U.S.A. \$0.70)

#### TAPE AND CINE

John Aldred

3/- (post free) (U.S.A. \$0.70)

#### **HOW TO RECORD WEDDINGS**

Paul Addinsell

3/- (post free) (U.S.A. \$0.70

AVAILABLE FROM 7, TUDOR STREET, LONDON, E.C.4

#### ADVERTISEMENT INQUIRIES should like further information about the I should like further information about the SERVICE ..... **...** ...... ....... This is a special service for readers of (product) mentioned on page.....of the TAPE Recording (product) mentioned on page.....of the Magazine. It enables you-without cost-to get ..... issue of TAPE ..... issue of TAPE Recording Magazine. fuller information about those Recording Magazine. products in which you are particularly NAME ..... NAME ..... interested. Fill in one coupon below ADDRESS ..... ADDRESS ..... for each inquiry, with your name and address in block capitals in each case. Then cut out the whole of this section, following the dotted line, fold as indicated overleaf and post to us. June 1964 June 1964 I should like further information about the I should like further information about the I should like further information about the ...... ...... ....... ....... (product) mentioned on page.....of the (product) mentioned on page.....of the (product) mentioned on page.....of the ..... issue of TAPE ..... issue of TAPE ..... issue of TAPE Recording Magazine. Recording Magazine. Recording Magazine. NAME ..... NAME ..... ADDRESS ..... ADDRESS ..... ...... June 1964 June 1964 June 1964

#### TAPE RECORDING AND HI-FI

By the Editor of TAPE Recording Magazine

The best available introductory guide Now a paperback—price 5s. (including postage) from "Tape," 7, Tudor Street, London, E.C.4

#### **GLOBAL PRODUCTS** ~

- GLOBAL BULK ERASER Mk. 2. High performance. Simple to operate. £5 2s. including postage and packing.
- GLOBAL TAPE HEAD ASSEMBLY CLEANING TOOL.

  5s. 3d. including postage and packing.
- **RECOTAPE.** Pre-recorded tapes supplied. Ask for our lists of accessories and the Recotape catalogue.

MAIL ORDER ONLY

14, UNDERWOOD ROAD, ROTHWELL, NORTHANTS.

# The Berean (NON-SECTARIAN NON-DENOMINATIONAL) Forward Movement

Loan of nearly 1,000 reliable expositions of the Bible available on tape (3\frac{1}{4} ips) for cost of postage only (free to the blind and infirm). Invaluable to all Christians, from teachers to tyros; for Bible Study groups or private meditation. Supporting literature also available. Send for free, complete list of tapes and literature to B.F.M., "Eastgrove," Marsham Way, Gerrards Cross, Bucks.

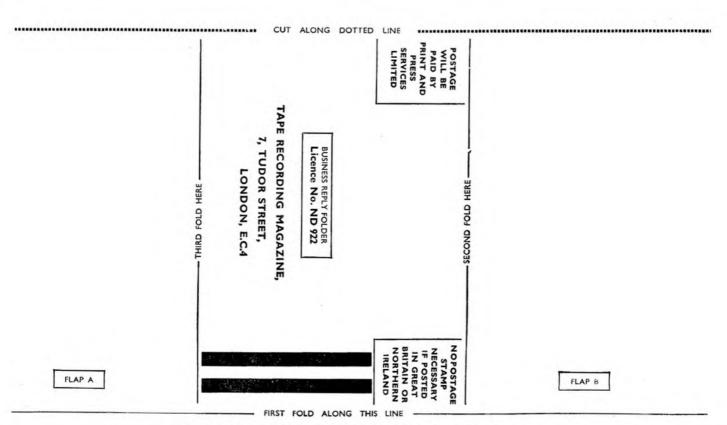
### PERFECTED AUDITORY LEARNING MACHINE THE COMPLETE PORTABLE SLEEPOMATIC UNIT

comprising transistorised tape recorder, auto timeswitch, under pillow speaker, microphone and batteries FOR £20.

WE ARE THE PIONEERS IN SLEEP-LEARNING Free booklet of the above equipment, list of tapes, discs gladly sent on receipt of postcard.

#### **EDUCATIONAL RECORDINGS LTD.,**

Dept. T.R.M., 21, Bishops Close, Church Lane, London, E.17



Fold along lines as indicated and then tuck Flap A into Flap B



# O'-CORD EDUCED 15%

-SO ORDER NOW!-

Our saving on overhead costs is being passed on to you. NOW . . you can really afford a portable tape recorder to take on holidays!

RII9K (was 33 gns.) in leatherette-type case OR Model 203 (was 34 gns.) in "High Impact" plastic

NOW **EACH** 

Complete with dual imp. mike 200/50K, 1200 ft. TP tape, empty 44 in. spools, radio lead, batteries, cct. and inst. book.

60-10,000 c/s +3db.

Sig./noise 38db. below test level. 50db. below peak. Weight 5 lbs.

33 ips NARTB standard, wide tone control, 41 in. spool, over 2 hours recording time, two-track. Heads by Bogen, AC, Bias and erase. Straight-through amplifier.

Accessories: Headphones, remote control mike, foot control, accumulator, mains adaptors, 110V-240V AC. Delivered anywhere in the U.K., carriage and insurance paid. Six months FULL GUARANTEE.

Don't delay, WRITE today, to

#### C. Braddock Limited 266 WATERLOO ROAD, BLACKPOOL, LANCS.

Tel.: 45049



Today's outstanding home entertainment is HI-FI. YOU SAVE £££5 BY CONSTRUCTING THESE FINE KITSETS YOURSELF.



TAPE AMPLIFIER UNITS: Models TA-IM and TA-IS. The mono version, TA-IM, can be modified to the stereo version, TA-IS, by the modification kit TA-IC. Special features include bias level control, recording level indicators, printed circuit boards.

TA-IC £6.IS.0. TA-IM £19.IS.0. TA-IS £25.IB.0.

#### A Tape Recorder requires a Tuner

HI-FI FM TUNER Model FM-4U Available in two units. Tuning unit (FMT-4U 22.15.9 incl. P.T.). I.F.-ampilifer (FMA-4U 213.3.9.) Printed circuit for I.F. Ampilifer and Ratio detector own built-in power supply, 7 valves. Tuning own built-in powerange, 88-108 Mc/s.

Total Price £15.18.0 kit



FM TUNER

HI-FI AM/FM TUNER. Model AFM-Also available in two units as above: Tuning hear (AFM-TI 64.13.6 inc. P.T.) and I.F. amplifie (AFM-AI 621.16.6.).

Total Price £26,10.0 kit



AM FM TUNER

#### Equipment Cabinets



A range of equipment cabinets is available including kits, ready assembled cabinets or assembled and fully finished cabinets. Why not send for full details free of any obligation? Prices from £4.19.6 to £29.8.0.

TRUVOX TAPE Models D83-2 D83-4 High quality ste Decks.
D83-2 2 track for higher fidelity
£31.10.0.

D63-4 (identical presentat



DAYSTROM

Gloucester, England



A wide Range of Stereo and Mono Amplifiers

Prices from £10.19.6 to £27.19.6 kits. HI-FI STEREO 6 W AMPLIFIER Model S-33
Only 0.3% distortion at 2½ w/chl. £13.7.6 kit Send for details of other models.

#### A wide range of Speakers and Systems

Prices from £1.8.6 to £23.4.0 kit.

COTSWOLD & MFS SPEAKER SYSTEMS
The "Cotswold" is an acoustically designed enclosure 26" × 23" × 14½" with 3 speakers e "Cotawold" is an acoustically designed closure 26" × 23" × 14; with 3 speakers vering the full frequency range 30-20,000 c/s. e "Cotawold" MFS. A minimum floor space odel size 36" high × 16; × 14" deep.

Prices either model £23.4.0 kit.



COLLARO STUDIO DECK
This stylish tape transcripto
is by far the best "buy" is
its price range, with 3 speed
12, 32, 72 i.p.s. £17.10.1 £17.10.0.



#### THERE IS A MODEL IN THE HEATHKIT RANGE TO SUIT YOUR REQUIREMENTS Send for FREE Catalogue and full details.

- Deferred terms available in U.K. over £10.
  All models available assembled and tested.

Without obligation please send me FREE BRITISH HEATHKIT CATALOGUE	
Full details of Modek(s)	ڸؚٳ



if it's true that one tape is as good as another, why do recording studios throughout the world insist on Agfa?

Stands to reason doesn't it? With money no object and the chance to choose what he wants, no discerning Engineer is going to pick Agfa tape unless it's the best. And when you consider that his Agfa tape is the same that you can buy in any shop and that it costs much the same as other tapes it must be best for you too. So look for the bright Agfa pack and remember—the one with the Agfa diamond is your best friend. Agfa Polyester recording tapes are available as long play, double play or triple play. The range is extensive from long play 210' with a playing time of 11 minutes for 9/- to 3,600' in triple play with a playing time of 3 hrs.12 mins. for £5.15.0. A range of popular sizes are available in library

cassettes. A splicing tape dispenser at 6/6, and accessory kit at 34/6 are useful extras. FREE! MAGNETON ILLUSTRATED—an informative and lavishly produced colour magazine. Please write for your copy.



# the world's most versatile tape

AGFA LTD, 27 Regent St, London S.W.1. Tel: Regent 8581 A product of Agfa-Gevaert A. G.