
The America's Foremost June Radiophone Review 25 Cents WIRELESS AGE



Radio of Today and Tomorrow By David Sarnoff

WORLD WIDE REVIEW TECHNICAL FEATURES



Medal and Diploma received at World's Columbian Exposition Chicago, 1893







Medal and Diploma received at World's Fair, St. Louis, 1904



"MADE IN AMERICA"

Louis Steinberger's Patents



"Electrose" is made in a number of grades for various requirements, each grade possessing special characteristics Insulators and Insulating parts and devices of special sizes and forms, designed and made to order.


SOLE MANUFACTURERS

60-82 Washington Street 66-76 Front Street

27-37 York Street 1-23 Flint Street



"Black Beauty" Dial and Knob



Our No. 1373—Made in 3", 3½", 35%" and 4", with 3/16" or ½" shaft, to retail at 75c, 90c, \$1.10 and \$1.25 each, respectively. They're all guaranteed not to warp, have a permanent jet black surface with genuine silver plated calibrations and figures chemically engraved thereon. Sold without knobs to manufacturers if necessary.

Small Name Plates 2x3/8" in Nickel and Black with the following different titles.

O TICKLER C

Phones Aerial Ground Secondary Primary Audion Detector + -Off On A Battery B Battery Vacuum Tube Transmit 1st Step

2nd Step 3rd Step Grid Variometer Input Telephone Detector Tube Output Parallel Coupling

These and any special design in any shape, size or finish





2-B RADIO RECEIVER
Western Electric
MADE IN U.S.A.

Mr. Manufacturer:

Get ahead of your competitors by using our No. 1373 Dial for enhanced appearance, moderate price and quick deliveries. Write for dealers, jobbers or manufacturers' prices.

ETCHED PRODUCTS CORP.

Detroit Milwaukee Des Moines Seattle

Long Island City, N. Y.

Tel. Hunters Point 6230-6231

Newark
Boston
Chicago
Cleveland

Number q

Edited by J. Andrew White

Contents June, 1922

Cover Design, by J. J. Milen, J						
Editorial—In Our Opinion		-		-	-	17
Pictorial Section	<u>-</u>	. . .		-	-	18
Radio of Today and Tomorrow,	By David	d Sarno	off -	-	-	26
Mme. Luella Meluis, Interviewed	by Syd	ney R.	Burke	-	-	31
Radiophone Broadcasting -	- ' - '		-	32,	39, 42,	48
Rudy Wiedoeft, Interviewed by	lames N	Вагне	es -			33
Ed. Wynn, Interviewed by T.	I. Dunt	am		_	_	34
W J Z Radio Corporation-Wes			adrastir	IP St	ation	36
Helen Yorke, Interviewed by E	dwin H	11				38
Dr. Nicholas Murray Butler,	Interview	mad bu	Mane	iaa T	Jania	40
Dr. Nicholas Murray Dutter,	THE VIEW	veu by	Maui	ice i	1 CILIC	43
Norma Shearer, Interviewed by	St. Jon	in marair	tens	-	-	44
What Newspaper Editors Say		~ 17	- n (-	-	-	
Battling with The Bahama Pira	ates, By	G. N.	Kopin	son	-	45
Cartoons				-	-	46
Dear Mr. & Mrs. Radio: (Letter:		caders)) -	-	-	49
When Ether Waves Run Wild	i -	-		-	-	50
World Wide Wireless -		-		-	-	52
Boston Radio Exposition -		-		-	-	55
Grain Quotations by Radiophone	By Ro	bert H	. Moul	ton	-	56
Two New Types of Tube Trat	smitters	for C	оттег	cial N	Work	57
Grain Quotations by Radiophone Two New Types of Tube Tran Music via a Lamp Socket		-		-		57
A 2 K W Vacuum Tube Set fo	or Panai	ma .		_	_	
A 2 K. W. Vacuum Tube Set to	or Panai	na ·		-	-	58
Novel Battery Tester -	or Panai	na -		-	-	58 58
Novel Battery Tester - 1600-Mile Amateur Radiophone	or Panai	na -	-	-	-	58 58 59
A 2 K. W. Vacuum Tube Set to Novel Battery Tester 1600-Mile Amateur Radiophone Government Radiophone System	or Panai	na - -		-	-	58 58 59 61
A 2 K. W. Vacuum Tube Set to Novel Battery Tester - 1600-Mile Amateur Radiophone Government Radiophone System The Vocarola for Radiophone Rec	or Panai	na - -	-	-	-	58 58 59 61 61
A 2 K. W. Vacuum Tube Set to Novel Battery Tester - 1600-Mile Amateur Radiophone Government Radiophone System The Vocarola for Radiophone Rec Selective Receiving Antenna	or Panar	na -		-	-	58 58 59 61 61 62
A 2 K. W. Vacuum Tube Set to Novel Battery Tester 1600-Mile Amateur Radiophone Government Radiophone System The Vocarola for Radiophone Rec Selective Receiving Antenna Compensation for Aerial Wavelet	or Panar	na -			-	58 58 59 61 61 62 63
A 2 K. W. Vacuum Tube Set to Novel Battery Tester 1600-Mile Amateur Radiophone Government Radiophone System The Vocarola for Radiophone Rec Selective Receiving Antenna Compensation for Aerial Waveler Amplification Circuit	or Panar	na -		-	-	58 58 59 61 61 62 63 64
A 2 K. W. Vacuum Tube Set to Novel Battery Tester 1600-Mile Amateur Radiophone Government Radiophone System The Vocarola for Radiophone Rec Selective Receiving Antenna Compensation for Aerial Waveler Amplification Circuit A Compact Receiver	or Panar	na - - - - - nges			-	58 58 59 61 61 62 63 64 66
A 2 K. W. Vacuum Tube Set to Novel Battery Tester 1600-Mile Amateur Radiophone Government Radiophone System The Vocarola for Radiophone Rec Selective Receiving Antenna Compensation for Aerial Waveler Amplification Circuit A Compact Receiver	or Panar	na - - - - nges			-	58 58 59 61 61 62 63 64 66 67
A 2 K. W. Vacuum Tube Set to Novel Battery Tester - 1600-Mile Amateur Radiophone Government Radiophone System The Vocarola for Radiophone Rec Selective Receiving Antenna Compensation for Aerial Waveler Amplification Circuit A Compact Receiver - Improved Loop Aerial System	or Panar	na			-	58 58 59 61 61 62 63 64 66 67 68
A 2 K. W. Vacuum Tube Set to Novel Battery Tester 1600-Mile Amateur Radiophone Government Radiophone System The Vocarola for Radiophone Rec Selective Receiving Antenna Compensation for Aerial Waveler Amplification Circuit A Compact Receiver Improved Loop Aerial System A Duplex Radio System	or Panar	na			-	58 58 59 61 61 62 63 64 66 67
A 2 K. W. Vacuum Tube Set to Novel Battery Tester 1600-Mile Amateur Radiophone Government Radiophone System The Vocarola for Radiophone Rec Selective Receiving Antenna Compensation for Aerial Waveler Amplification Circuit A Compact Receiver Improved Loop Aerial System A Duplex Radio System	or Panar	inges			-	58 58 59 61 61 62 63 64 66 67 68
A 2 K. W. Vacuum Tube Set to Novel Battery Tester 1600-Mile Amateur Radiophone Government Radiophone System The Vocarola for Radiophone Rec Selective Receiving Antenna Compensation for Aerial Waveler Amplification Circuit A Compact Receiver Improved Loop Aerial System A Duplex Radio System Interesting Heterodyne Receiver A Simple Set for Broadcast Rec	or Panar	inges			-	58 58 59 61 61 62 63 64 66 67 68
A 2 K. W. Vacuum Tube Set to Novel Battery Tester 1600-Mile Amateur Radiophone Government Radiophone System The Vocarola for Radiophone Rec Selective Receiving Antenna Compensation for Aerial Waveler Amplification Circuit A Compact Receiver Improved Loop Aerial System A Duplex Radio System Interesting Heterodyne Receiver A Simple Set for Broadcast Rec (First Prize)	eption Characteristics	na inges	orge R.	Tro	cell	58 58 59 61 61 62 63 64 66 67 68 69
A 2 K. W. Vacuum Tube Set to Novel Battery Tester 1600-Mile Amateur Radiophone Government Radiophone System The Vocarola for Radiophone Rec Selective Receiving Antenna Compensation for Aerial Wavelet Amplification Circuit A Compact Receiver Improved Loop Aerial System A Duplex Radio System Interesting Heterodyne Receiver A Simple Set for Broadcast Rec (First Prize) Home-Made Broadcasting Received	eption Characteristics	na inges	orge R.	Tro	cell	58 58 59 61 61 62 63 64 66 67 68 69
A 2 K. W. Vacuum Tube Set to Novel Battery Tester 1600-Mile Amateur Radiophone Government Radiophone Recovernment Radiophone Recovernment Receiving Antenna Compensation for Aerial Waveler Amplification Circuit - A Compact Receiver Improved Loop Aerial System A Duplex Radio System Interesting Heterodyne Receiver A Simple Set for Broadcast Recovernment Receiver A Simple Set for Broadcast Recovernment Receiver Receiv	ception ception,	na inges By Geo	orge R.	Tro	cell	58 58 59 61 61 62 63 64 66 67 68 69 70
A 2 K. W. Vacuum Tube Set to Novel Battery Tester 1600-Mile Amateur Radiophone Government Radiophone System The Vocarola for Radiophone Rec Selective Receiving Antenna Compensation for Aerial Waveler Amplification Circuit A Compact Receiver Improved Loop Aerial System A Duplex Radio System Interesting Heterodyne Receiver A Simple Set for Broadcast Rec (First Prize) Home-Made Broadcasting Receiver Prize) Local Broadcasting Receiver, By	ception ception ception ception, cer, By Pa	By Geo	orge R.	Tro	cell	58 58 59 61 62 63 64 66 67 68 69 70
A 2 K. W. Vacuum Tube Set to Novel Battery Tester 1600-Mile Amateur Radiophone Government Radiophone System The Vocarola for Radiophone Ret Selective Receiving Antenna Compensation for Aerial Wavelet Amplification Circuit A Compact Receiver Improved Loop Aerial System A Duplex Radio System Interesting Heterodyne Receiver A Simple Set for Broadcast Rec (First Prize) Home-Made Broadcasting Receiver, Prize) Local Broadcasting Receiver, By Principles of Radio Telephony.	reption, Eeption, Richard	By Geo	orge R. Wright	Tro	cell	58 58 59 61 62 63 64 66 67 68 69 70 71 72 72
A 2 K. W. Vacuum Tube Set to Novel Battery Tester 1600-Mile Amateur Radiophone Government Radiophone Recovernment Radiophone Recovernment Receiving Antenna Compensation for Aerial Waveler Amplification Circuit - A Compact Receiver - Improved Loop Aerial System A Duplex Radio System - Interesting Heterodyne Receiver A Simple Set for Broadcast Receiver And Broadcasting Receiver Prize) Local Broadcasting Receiver, By Principles of Radio Telephony, Regeneration Systems, By Ralph	reption, Eeption, Richard	By Geo	orge R.	Tro	cell	58 58 59 61 61 62 63 64 66 67 68 69 70 71 72 72 74
A 2 K. W. Vacuum Tube Set to Novel Battery Tester 1600-Mile Amateur Radiophone Government Radiophone Recovernment Radiophone Recovernment Receiving Antenna Compensation for Aerial Wavelet Amplification Circuit - A Compact Receiver - Improved Loop Aerial System A Duplex Radio System - Interesting Heterodyne Receiver A Simple Set for Broadcast Receiver Prize) Home-Made Broadcasting Receiver Prize) Local Broadcasting Receiver, By Principles of Radio Telephony, Regeneration Systems, By Ralph Low Voltage Radiophone	reption, Eeption, Richard	By Geo	orge R. Wright	Tro	cell	58 58 59 61 61 62 63 64 66 67 68 70 71 72 72 74 76
A 2 K. W. Vacuum Tube Set to Novel Battery Tester 1600-Mile Amateur Radiophone Government Radiophone System The Vocarola for Radiophone Receiver Receiving Antenna Compensation for Aerial Waveler Amplification Circuit A Compact Receiver Improved Loop Aerial System A Duplex Radio System Interesting Heterodyne Receiver A Simple Set for Broadcast Receiver Prize) Home-Made Broadcasting Receiver Prize) Local Broadcasting Receiver, By Principles of Radio Telephony, Regeneration Systems, By Ralph Low Voltage Radiophone N. A. W. A.	reption, Eeption, Richard	By Geo	orge R. Wright	Tro	cell	58 58 59 61 61 62 63 64 66 67 68 69 70 71 72 72 74 76
A 2 K. W. Vacuum Tube Set to Novel Battery Tester 1600-Mile Amateur Radiophone Government Radiophone System The Vocarola for Radiophone Receiver Receiving Antenna Compensation for Aerial Waveler Amplification Circuit A Compact Receiver Improved Loop Aerial System A Duplex Radio System Interesting Heterodyne Receiver A Simple Set for Broadcast Receiver Prize) Home-Made Broadcasting Receiver Prize) Local Broadcasting Receiver, By Principles of Radio Telephony, Regeneration Systems, By Ralph Low Voltage Radiophone N. A. W. A.	reption, Eeption, Richard	By Geo	orge R. Wright	Tro	cell	58 58 59 61 61 62 63 64 66 67 68 69 70 71 72 72 72 74 76 79 85
A 2 K. W. Vacuum Tube Set to Novel Battery Tester 1600-Mile Amateur Radiophone Government Radiophone Recovernment Radiophone Recovernment Receiving Antenna Compensation for Aerial Wavelet Amplification Circuit - A Compact Receiver - Improved Loop Aerial System A Duplex Radio System - Interesting Heterodyne Receiver A Simple Set for Broadcast Receiver Prize) Home-Made Broadcasting Receiver Prize) Local Broadcasting Receiver, By Principles of Radio Telephony, Regeneration Systems, By Ralph Low Voltage Radiophone	reption, Eeption, Richard	By Geo	orge R. Wright	Tro	cell	58 58 59 61 61 62 63 64 66 67 68 69 70 71 72 72 74 76

RENEWALS—When subscription expires you will find a renewal blank enclosed. Return with remittance promptly.

CHANGE OF ADDRESS—Notify us of any change in your address, giving both the old and new location.

PUBLISHED MONTHLY AT WIRELESS PRESS, INC., 326 BROADWAY, NEW YORK GREAT BRITAIN, 12-13 Henrietta St., London, AUSTRALIA, 97 Clarence St., Sydney, N. S. W. Yearly subscription in U. S. A., \$2.50—Outside U. S. A., \$3.00; Single Copies, 25 cents. Entered as second class matter Oct. 9, 1913, Post Office, New York, N. Y., under the Act of March 3, 1879.

Copyright, 1922, Wireless Press, Inc.

Edward J. Nally, Pres. J. Andrew White, Vice-Pres. L. MacConnach, Secy. George S. DeSousa, Treas. J. D. Conmee, Business Manager.

Owing to the fact that certain statements and expressions of opinion from correspondents and others appearing in these columns from time to time may be found to he the subject of controversy in scientific circles and in the courts, either now or in the future, and to sometimes involve questions of priority of invention and the comparative merits of apparatus employed in wireless signalling, the owners and publishers of this magazine positively and emphatically disclaim any privity or responsibility for any statements of opinion or partisan expressions if such should at any time appear herein.

Printed in U. S. A.

Advertisers' Index

Acting Attendanting Co.
Acme Apparatus Co
Allen-Bradley Co 1
American Electro Technical Appliance
Atlantic Radio Co., The
Atlantic-Pacific Radio Supplies Co
Bogert & Hopper, Inc
Boyd Puller & Co
Brandss, C. 190 Brach Mfg. Co. L. S. 91
Chicago Radio Apparatus Co
Ciapp-Bastham Co
Commonwealth Edison Co. Continents: Fibre Co., The Third Core. Continents: Relian & Elian Co.
Copper Clad Steel Co
Crosley Manufacturing Co
Doubleday-Hill Electric Co
Duck Co., The William B.
Eastern Radio Institute
Etched Products Curp
Federal Telephone & Telegraph Co
Firth & Co., John
Firth & Co., John
Grebe & Co., A. H
Heelar Radio Corp'n
Hopewell Insulation & Mfg. Co
Horna Mfg, Co., The94
Jewett Mfg. Corporation
Kennedy Co., The Colin B91
Keystone Motor Cn
Kingger Apperatus Co. 81
McKay Co., David99
Magnaroz
Marshall-Gerken Co
Midwest Radio Co
Million Point Mineral Co
National Cabinet Co. 100 National Service Co. 8
National Cabinet Co. 100 National Service Co. 8
National Cabinet Co. 10 National Service Co. 36 Newman-Stern Co. 35 New York Coll Co. 99 New York Wireless Institute 98
National Cebinet Co. 10 National Service Co. 8 Newman-Stern Co. 8 New York Coll Co. 9 New York Wireleas Institute 95 Noro Manufacturing 1'o. 8 Pagent Wireleas Co. 8
National Cebinet Co. 10 National Service Co. 90 Newman-Stern Co. 10 New York Coll Co. 95 New York Wireless Institute 95 Noro Manufacturing 'vo. 96 Pacent Electric Co., Inc. 99 Pill Indiaphys Wireless Sales Corp. 90
National Cebinet Co. 10 National Service Co. 90 Newman-Stern Co. 10 New York Coll Co. 95 New York Wireless Institute 95 Noro Manufacturing 'vo. 96 Pacent Electric Co., Inc. 99 Pill Indiaphys Wireless Sales Corp. 90
National Cebinet Co. 100
National Cebinet Co. 100
National Cebinet Co. 100
National Cebinet Co. 10 National Service Co. 9 New Tork Coll Co. 9 New York Coll Co. 9 New York Wirelesa Inatitute 95 Noro Manufacturing Co. 8 Pacent Electric Co., Inc. 9 Philadelphita Wireless Sairs Cnrp. 9 Pinkerton Electric Equipment Co. 9 Precialon Equipment Co. 9 Precialon Equipment Co. 9 Preci-O-Lite Co., Inc. The 11 Q. S. T. American Radio Relay League 9 Radio Corporation of America 104 Radio Courses. Inc. 104 Radio Courses. Inc. 104
National Cebinet Co. 100
National Cebinet Co. 100
National Cebinet Co. 10
National Cebinet Co
National Cebinet Co. 100 National Service Co. 100 National Service Co. 100 New Tork Coil Co. 100 New York Coil Co. 100 New York Wireleas Institute 100 Noro Manufacturing 1'0. 100 New York Wireleas Institute 100 Noro Manufacturing 1'0. 100 Nor
National Cebinet Co. 100
National Cebinet Co. 100 National Service Co. 98 Newman-Stern Co. The S. New York Coll Co 99 New York Coll Co 99 New York Wireleas Institute 98 Noro Manufacturing Co. 88 Pacent Electric Co., Inc. 99 Philadelphia Wireless Sales Cnrp. 99 Phinkerton Electric Equipment Co. 99 Precialon Electric Equipment Co. 99 Precialon
National Cebinet Co. National Service Co. National Service Co. New Tork Coil Co. New York Coil Co. New York Coil Co. New York Wireleas Institute Pacent Electric Co., Inc. Pacent Electric Co., Inc. Pacent Electric Equipment Co. Pinkerton Electric Equipment Co. Prest-O-Lite Co., Inc. The Inc. Radio Corporation of America Radio Corporation of America Radio Distributing Co. Radio Distributing Co. Padio Institute of America Ship Owners Radio Service, Inc. National Institute of America Ship Owners Radio Service, Inc. National Corporation of America Radio Corporation of America 104, 102 Radio Distributing Co. 118 Radio Distributing Co. 129 Radio Institute of America Ship Owners Radio Service, Inc. National Radio Products Stanton & Co., Frank T. Ship Ship Co., Inc. Pacent Statery Co. Inona Mfs. Co., Inc., The Virginia Novelty Co. Westinghouse Union Battery Co. Stevener Co. Stevener Co. Stevener Co. Western Radio Electrical Instrument Co. Stevener Stevener Co. Stevener Radio Electrical Instrument Co. Stevener Electrical Instrument Co.
National Cebinet Co. 100 National Service Co. 90 Newman-Stern Co. 7he 53 New York Coll Co 95 New York Coll Co 95 New York Wireleas Institute 95 Noro Manufacturing Co. 18 Pacent Electric Co., Inc. 95 Philadelphita Wireleas Sales Cnrp. 95 Philadron Electric Equipment Co. 96 Pitst Co., F. D. 5. 96 Precialon Equipment Co. 97 Precialon Equipment Co
National Cebinet Co. 10 National Service Co. 98 Newman-Stern Co. The S. New York Coll Co. 98 New York Coll Co. 98 New York Wireless Institute 98 Noro Manufacturing Co. 88 Pacent Electric Co., Inc. 99 Philadelphia Wireless Sales Curp. 99 Philadelphia Wireless Sales Curp. 99 Predalon Electric Equipment Co. 99 Precialon Electric Equipment Co. 99 Precialon Equipment Co. 99 Precialon Equipment Co. 99 Precialon Equipment Co. 99 Prest-O-Lite Co., Inc., The 11 Q. S. T. American Radia Reby League 99 Radio Corporation of America 104, 108 Radio Corporation of America 104, 108 Radio Distributing Co. 11 Radio Institute of America 99, 99 Ship Owners Radio Service, Inc. 99 Shaper Battery Co. Inc. 16 Stanton & Co., Frank T. 99 Stanton & Co., Frank T. 99 Stanton & Co., The C. D. 86 Universal Battery Co. 100 L'sona Mfs. Co., Inc., The 95 Virginis Novelty Co. 101 Westinghouse Union Battery Co. 105 Williard Storage Battery Co. 105

Why Not?

Why not have the enjoyment this summer that you are planning for next fall and winter?

This relates to Radio, of course.

If you are one of those who have decided to postpone till fall the purchase of a radiophone receiving set because you are afraid you won't get the desired results during the summer months, consider the facts that follow which are set forth for your guidance.

Some folks, who really do not know whereof they speak, have voiced their opinions, as facts, to the effect that successful reception of broadcasting is impossible during the summer months because of static disturbances.

Less than a year ago (July 2, 1921) the first really big job of broadcasting was done when a voice description of The Dempsey-Carpentier fight was sent from the ringside, on a hot, muggy day that seemed to be all that broadcasting weather should not be.

Reports of successful reception of this transmission were received from as far away as Milwankee, Wis., Chicago, Ill., Saginaw, Mich., Florida, up in The Maine woods and 1500 miles at sea.

That event was handled by an amateur association (N. A. W. A.). With their permanent equipment, their trained operators and all their other facilities, it is logical to assume the big broadcasting stations will give you what you want this summer and that you will get their transmitted programs satisfactorily.

So go ahead and get that set. If you stay at home you can take your own time in getting your set rigged up just right.

If you go away pack up your set and take it along. It will be fine company for you, particularly on rainy days. News—concerts—base ball scores and other good things will be brought to you.

And besides—the time to buy is now when sets are available. In the fall when everybody else wants one you may have to wait longer than you should.

Yours for a radio summer,


WIRELESS PRESS, INC.

CROSLEY RADIO PRODUCTS

"Better—Costs Less"

The Sheltran

Audio Frequency Amplifying Transformer



The CROSLEY SHELTRAN AUDIO FREQUENCY AMPLIFYING TRANSFORM-High grade materials excellent workmanship combine to give the CROSLEY SHELTRAN great efficiency and attractive appearance so often lacking, except in the most expensive transformers. Incorporated in the design of the SHELTRAN are all the characteristics necessary


obtain maximum amplification from the modern vacuum tubes. The ratio of turns is 9/1. The CROSLEY SHELThe over-all length is 2½"; the over-all height is 2-7/16"; and the over-all width is 2-11/16".

Price, complete

Price, complete ready to mount—\$4.00

Crosley Variable Condensers

These condensers need no further introduction. They have been accepted by radio experts all over the country as being extremely efficient in all kinds of work. The Model "A" has a wood frame and the



plates are high grade laminated wood. The Model "B" has die cast frame and best quality laminated wood plates.
The Model "C" has die cast metal frame and porcelain plates and has a conserva-tively rated capacity of .001 MF. All CROSLEY CONDENSERS are test-

ed under one thousand volts before shipment, and will not shower or break down in radio phone work.

			Price
Model	"A"	without knob and dial	1.25
4.4	"A"	with knob and dial	1.75
4.6	"A"	with knob and dial mount-	
		ed in mahogany finished	
		cabinet complete with	
		binding posts	2.50
6.6	"B"	without knob and dial	1.75
4.4	"B"	with knob and dial	2.25
44	"B"	with knob and dial mount-	
	_	ed in mahogany finished	
		cabinet with binding posts	
4.6	""	without knob and dial	2.25
4.4	"ć"	with knob and dial	2 75
6.6	""	without knob and dial with knob and dial with knob and dial mount	2
	_	ed in mahogany finished	
		cabinet with binding posts	
	1		
Crosle	y Kno	bs and dials complete, each	.50

Crosley Cabinets



We manufacture a full line of cabinets in gum, mahogany or q u artered oak, and Ifurnish them with

genuine formica panels. Prices on cabinets range from \$2.50 to \$10.50.

Harko Senior Radio Receiver

This instrument is a combination tuner and audion detector, was developed to supply the demand for a low priced efficient receiving outfit with a range of 150 to over 600 meters. The hookup is special-of our own design and is non-regenerative. New



Jersey, Pittsburgh, Detroit and other phones are regularly copied in Cincinnati and other points, with this receiver. The HARKO SENIOR is 11½ inches wide, 6 inches high, and 4½ inches deep. Price, complete without "B" Battery, "A"

Battery or phones-\$16.00.

Crosley Two-Step Amplifier

This instrument was designed to give the very maximum in value and to match up with the Harko Senior, using the same sized cabinet. Complete with amplifying transformers, sockets, rheostat, switch, binding posts, etc., mounted on formica panel



in mahogany finished cabinet. This efficient instrument can also be used with any other apparatus requiring two step amplifier. Price, complete as shown in illustration—\$25.00.

Crosley V T Socket—60c

"Better-Costs Less"



biggest selling socket on the market today. Practically unbreakable. For either base or panel mounting; made of piece of

porcelain. No metal shell and no ground hum. Better-and costs only 60c.

Crosley Variometer Parts



Consist of two stators, one rotor and the necessary hardware as shown in the il-lustration for complete assembling. Shaft for knob and dial is 3/16" diameter. Wood parts are furnished either in mahogany or poplar.

Price, complete, made of poplar wood .. wood \$1.75

Harko Radio Receiver



The most c o mpact, c o mplete and efficient crystal receiving outfit on the market. Will u n from 200

to 600 meters, bringing in spark, voice and music with amateur antenna. A wonderful little instrument. Price, complete with battery, etc.—\$9.00. One thousand ohm single head set, 125 feet of wire, insulators, etc., \$6.00 extra. Complete out-fit—\$15.00.

Crosley Variocoupler

Consist of formica tube, rotor and brass hardware for complete assembling. Price, not wound or assembled, as shown in illustration, \$1.50. Rotor only-40c.



Jobbers and Dealers: Order now if you expect early delivery.

CROSLEY MANUFACTURING COMPANY, Radio Dept. W-4, CINCINNATI, OHIO

150 Blue Printed Radio Designs NOW AVAILABLE

Over 100,000 Satisfied Customers in 18 Months

Enabling you to build your own Radiophone Receiver or Transmitter at a 50 to 75% saving under finished instrument prices

Features

Designs backed by actual performance Expert Senior Commercial Engineering Expert Draftmenship Blue Prints 21x28 inches, one to four sheets

Infallible Drawing system giving

Assembly views
Detailed parts
Wiring diagrams
Technical data
Bill of Material


Knowledge Blue Print Reading Unnecessary Special parts supplied machined, coils wound, etc., ready for assembly.

Ask for Catalog 88

It gives—

Illustrations of Models built by customers Actual results obtained by customers Complete List of Designs Prices of parts for each design

Models will be on display in our New York Office



BUILT FROM EIS BLUE PRINT DESIGNS A high power Radiophone and CW Transmitter

EXPERIMENTERS' INFORMATION SERVICE

220 W. 42d Street, New York City

Phone, Bryant 6914-15-16 Mid-west Distributor

COMMONWEALTH EDISON COMPANY

72 WEST ADAMS STREET, CHICAGO, ILL.

and at

All Progressive Radio Dealers

NOTE: We originated Radio Blue Print Designs with first ad QST Feb. 1921.

RADIO APPARATUS

Distributors of Reliable Radio Apparatus to Schools, Colleges, Radio Clubs and Experimenters All Over the World

"PITTSCO"

Specializing on "RADIO CORPORATION'S" Products



"PITTSCO"

Now has three Stores. Send us your orders.

The present tremendous demand for Radio Apparatus has practically made it impossible for us to render our usual SERVICE. Reasonably prompt delivery however can be made on the items listed.

AMPLIFYING TRANSFORMERS	CRYSTAL RECEIVING SETS
No. P-1 General Radio, Semi-mounted\$5.00No. 50 Chelsea, semi-mounted4.50No. A-2 Acme, semi-mounted5.00	Aeriola Jr., Westinghouse, complete with tele- phones
ANTENNA WIRE	CONDENSERS (Variable)
"Pittsco" No. 14 Hard drawn copper, (80 ft. per lb.) per lb. .40 500 ft. (Special value) 2.25 "Pittsco" 7 strand No. 22 tinned copper, per ft. .01 500 ft. 4.00 1.000 ft. 7.50 "Pittsco" 7 strand No. 20 Phosphor bronze, per ft. .02 500 ft. 7.50	No. 1 Chelsea, fully mounted, .001 Mf. 5.00 No. 2 Chelsea, fully mounted, .0005 Mf. 4.50 No. 3 Chelsea, unmounted with dial, .001 Mf. 4.75 No. 4 Chelsea, unmounted with dial, .0005 Mf. 4.25 No. 367 Murdock, fully mounted, .001 Mf. 4.50 No. 368 Murdock fully mounted, .0005 Mf. 4.00 No. 3660 Murdock, unmounted without knob and dial, .001 Mf. 4.00 No. 3680 Murdock, unmounted without knob and
ANTENNA ISULATORS	dial, .0005 Mf 3.25
No. P-1 Electrose Ball insulator.35No. P-2 Electrose 4 inch strain insulator.45No. P-3 Electrose 10 inch strain insulator.75	JACKS (Radio Type) No. P-1 Open circuit
"A" BATTERIES (Storage Batteries)	No. P-3 Two circuit \$1.00
Yale 6 volt 60 Ampere-hour 18,00 Yale 6 volt 80 Ampere-hour 21,00	LOUD SPEAKERS
Yale 6 volt 100 Ampere-hour 25.00	Arkay, horn only, satin finish
Note.—These batteries are shipped carefully crated and fully charged ready for use.	PLUGS
"A" BATTERY RECTIFIERS	No. 34-BFirco, round type2.50No. P-1Western Electric1.10
No. P-1 Tungar, 5 ampere type, complete with	SOCKETS
bulb 28.00 No. P-2 Tungar, 2 ampere type, complete with bulb 18.00 No. P-3 F F. Battery Booster, 5 ampere type 15.00	No. 156 General Radio, improved model1.50No. P-1 Chelsea1.00No. P-2 Clapp-Eastham, bakelite type1.00No. UR-542 Radio Corporation1.00
"B" BATTERIES	TELEPHONES
No. 763 Eveready, 22.5 volt small size	No. 56 Murdock 2000 ohms 5.00 No. 56 Murdock 3000 ohms 6.00 No. 2A Stromberg-Carlson 2000 ohms 7.50 No. P-1 Holtzer-Cabot 2200 ohms 8.00

Let "PITTSCO" fill your orders for any of the above items. Our SERVICE on these at the present time will please you.

F. D. PITTS CO., Inc.
12 PARK SQUARE BOSTON, MASS, U. S. A.

WOOLWORTH BUILDING, PROVIDENCE, R. I.

3 STORES

276 WORTHINGTON STREET SPRINGFIELD, MASS.

MAGNAVOX Radio



ANY a natural born "radio enthusiast" has so far been discouraged from taking up this wonderful new science by the restrictions inherent in the use of the telephone head set —or an unsatisfactory "loud speaker".

No wireless receiving set is complete without the Magnavox Radio

Magnavox Radio R-3

with 14-inch horn

ideal for use in homes, amateur stations, offices, etc.

R-2 with 18-inch horn

serves the requirements of professional use for large audiences, dance halls, etc.

The Magnavox Power Amplifiers

insure getting the largest possible power input for your Magnavox Radio. Can be used with any "B" battery voltage up to 1000.

2 and 3-stage



Whatever your previous experience with radio has been, a new world of usefulness and enjoyment awaits you in the service of Magnavox Radio.

Attached to any commercial receiving set, the Magnavox Radio reproduces every sound in full volume, transforming wireless telephony from a scientific "fad" into a universal home entertainment and inspiration.

The Magnavox Radio makes it possible to hear all that is in the air as if it were being played on your phonograph. Any dealer will demonstrate, or write us for descriptive booklet and name of nearest dealer.

THE MAGNAVOX COMPANY

Oakland, California

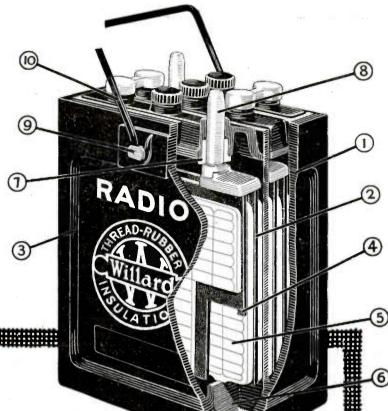
New York Office: 370 Seventh Avenue, Penn. Terminal Building

Willard

for radio use.

Radio "A" Battery (shown here) is designed especially

All-Rubber



Ten Reasons Why The Willard All-Rubber Radio "A" Battery is Better

These reasons, back of the success of this specially designed battery, are as definite as those responsible for the success of the Willard Threaded Rubber Battery, which is now standard original equipment on 195 makes of cars and trucks. Ask for particulars from your dealer or at the nearest Willard Battery Station.

> The Willard Radio "B" Battery is a 42-volt rechargeable storage battery, with leak-proof glass jars and Threaded Rubber Insula-tion. Assures freedom from frying and hissing ground noises.

WILLARD STORAGE BATTERY COMPANY Cleveland, Ohio

Made in Canada by the Willard Storage Battery Company of Canada, Limited, Toronto, Ontario

THREADED RUBBER BATTERY

The rubber case is made in one piece, thoroughly insulating the battery from cells to ground and from cell to cell, and effectively preventing all ground

2 Plates are insulated with Threaded Rubber Insulation, which by reason of its uniformity allows every part of each plate to do an equal share of

3 Battery is shipped in absolutely Bone-Dry condition so that it is brand new when you

4 Insulators are made with special heavy ribs to meet the special requirements of the radio battery.

Plates are extra heavy to provide current at steady voltage for considerable periods.

Sediment chambers are large to eliminate all possibility of short circuits at plate bottoms.

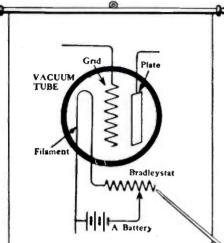
Posts are sealed by soft rubber gaskets, so that solution cannot seep out between post and cover.

8 Terminal posts are high to permit easy grip of battery clamps.

9 Brass knobs sunk into the sides of the rubber case provide a firm hold for the handel.

10 Handle made of a heavy rod furnishes easy means of carrying the battery.





of the audion bulb

"This is the vital part," says the radio engineer,

"of the receiving set. The heavy circle on the chart is the audion bulb, sometimes called a detector or vacuum tube. It has three wonderful parts—filament, grid, and plate.

"The filament becomes white hot when connected to the "A" battery, and sends out a fairy rain of invisible, electrified particles, which pass through the grid and strike the plate just as a spring rain is driven through the bare twigs of a hedge fence.

"The telephone receivers detect the slightest variation in the rain upon the plate. The broadcasting waves run from the antenna to the grid and interfere with the fairy rain like the leaves on a hedge interfere with a summer shower. So you see, by interfering with the fairy rain, the broadcasting waves make the telephones sing and talk.

"Since it is the fairy rain from the filament which does the trick, it is all-important that you provide noiseless, stepless, and extremely accurate control of filament current. The success of your set will depend upon the quality of your filament rheostat."

For further information, address



283 Greenfield Ave., Milwaukee, Wis.

Manufacturers of graphite compression rheostats for 20 years



PERFECT FILAMENT CONTROL



Retail Price

Postage 10c extra

A single knob applying pressure upon graphite discs provides the amazingly accurate and noiseless control of the Bradleystat. No wire coils, no sliders, no verniers, and no loose contacts to "fry." And above all, the most precise control is available.

The Bradleystat is without equal for filament control of $\frac{1}{2}$ and 1 ampere receiving tubes and sending tubes up to $2\frac{1}{2}$ amperes. A guarantee of one year against factory defects is back of every Bradleystat.

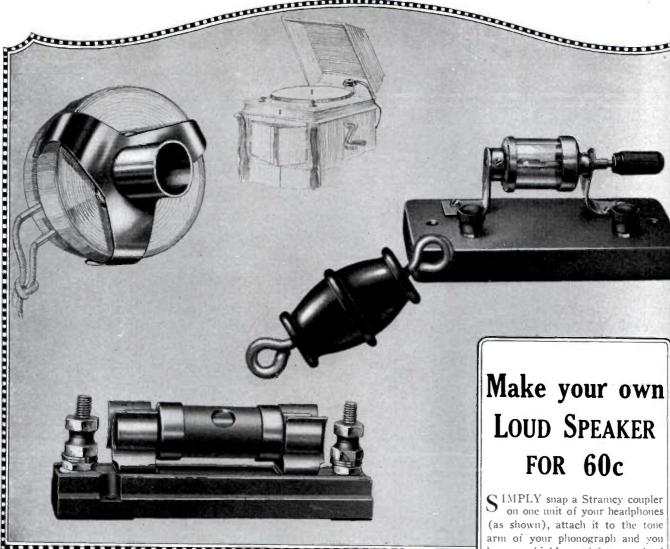


TITLE	PRICE
Practical Wireless Telegraphy	\$2.25
Vacuum Tubes in Wireless Communication	2.25
Wireless Experimenter's Mannual	2.25
How to Pass U. S. Govt. Wireless License Examinations	.75
How to Conduct a Radio Club	.75
The Alexanderson System for Radio Telegraph and Radio Telephone Transmission Elmer E. Bucher	1.25
Practical Amateur Wireless StationsCompiled by J. Andrew White, Editor of Wireless Age	.75
Radio Telephony	2.50
Proposed Radio Measurements	2.00
Radio Instruments and Measurements	1.75
Acquiring the CodeE. P. Gordon	.50
Sound Method of Learning the Code	.50
Elementary Principles of Wireless Telegraphy (in two volumes)	
Volume 1	1.75
Volume 2	1.75
Practical Aviation (including Construction and Operation)	2.25
Military Signal Corps Manual	2.25
"What You Want to Say and How to Say It"	
In French, or Spanish, or Italian or German	.25
In Russian	.50
Continuous Wave Telegraphy. Part I	8.00
Thermionic Tubes in Wireless Telegraphy and Telephony	8.00
Radio Communication	7.50
Thermionic Vacuum Tubes	5.00
	2 50
Principles of Radio Engineering	3.50 3.25
Spanish Edition, Elementary Principles of Wireless Telegraphy (complete)	5.00
The Chaille Value The Flamentary Principles of its Application to Wireless Telegraphy, . R. D. Dangay	2.75
T-lank Without Wires Coursey	5.00
The Wiseless Telegraphist's Pocketbook of Notes, formulae and Calculations A. Fieming	3.50 3.50
Wireless Telegraphy and Telephony—First Principles, Present Practice and TestingH. M. Dowsett Handbook of Technical Instructions for Wireless TelegraphistsJ. C. Hawkhead and H. M. Dowsett	2.50
C 1 Fig. Use Head of Technical Instructions Hawkhead and Dowsett	3.00
Standard Tables and Equations in Radio Telegraphy	3.25
Wireless Transmission of Photographs	2.00 1.75
Calculation and Measurement of Inductance and Capacity	1.75
Selected Studies in Flamentary Physics (A Handbook for the Wireless Student and Amateurs) L. Diake	2.00
M I Float-icity for Home Study	2.25
Alamania Comment Work (An Outline for Students of Wireless Telegraphy)	2.00 1.00
Pocket Dictionary of Technical Terms Used in Wireless Telegraphy	2.00
Real No. 1 Direct Current 67 pages	.50
D. I. N. 2. Alternating Current 50 pages	.50
Book No. 3—High Frequency Current and Wave Production, 65 pages Book No. 4—1½ Kw. Ship Set, 76 pages	.50
Book No. 4—1½ Kw. Ship Set, 70 pages. Book No. 5—The Oscillation Valve, 52 pages.	.50
M. Flashied Weskshop	2.50
C	3.00 3.00
High Frequency Apparatus, Design, Construction and Practical Application	3.00
Value 1 Canaral Theory and Practice	5.00
Values 2 Values and Valve Apparatus	5.00
Line A. Make a Transformer for High Pressure	.75 .75
How to Make a Transformer for Low Pressure. F. E. Austin The Operation of Wireless Telegraphy Apparatus. A. B. Cole	.35
W/ Ct-uction and Installation for Reginners.	.35
Windows Tolography	.35
F	.35 .35
Home Made Toy Motors	1.00
11 1: 1 Fl at in 1 Distinguis	2.00
Marconi-Victor Records—6 Records—12 Lessons—For Learning Code Quickly	5.00

THE WIRELESS PRESS, Inc.

326 BROADWAY

NEW YORK



Protect your home and radio instruments with the

RADISCO PROTEC-TON

Automatic Lightning Arrester

A BSOLUTE and automatic protection from lightning. No switch to forget. Approved by the National Board of Fire Underwriters. Electrical No. 3965. For the assurance of perfect safety, order a Protection now from your dealer. Remarkable value—\$2.50 complete.

RADIO DISTRIBUTING CO., Newark, N.J.

Examine all these new "Radisco Recommended" products at your regular radio dealer. He can secure a liberal supply without delay.

S IMPLY snap a Strangey coupler on one unit of your headphones (as shown), attach it to the tone arm of your phonograph and you have a highly satisfactory loud speaker. The sound chamber of a good phonograph reproduces wireless telephone broadcasting with a rich, clear tone. Invest 60c and five minutes in this easy way of making a loud talker!

THE new Radisco PURA-TON Detector Stand provides for unusually fine crystal adjustment without sacrificing ruggedness. Price \$2.25. (Parts sold separately to manufacturers of complete instruments.)

NSULATE your aerial with the new Radisco Black Insulator. Perfect insulation for 25c.

RADISCO

Your Assurance of Satisfactory Performance"

There is a Prest-O-Lite Battery for Radio Use





Especially designed for radio purposes, it comes in a handsome box, mahoganyfinish, with rubber feet to avoid scratching furniture. It harmonizes with the decorations of any home.

Because it is a Prest-O-Lite Battery, with the famous Prest-O-Plates, it is a long lived battery. Prices \$15.85 to \$37.50.

Choose a Prest-O-Lite for your radio equipment. Ask for it at any Prest-O-Lite Distributor or Dealer, or write us directly.

We advise the selection of a battery of ample capacity to avoid frequent recharging.

THE PREST-O-LITE COMPANY, Inc.

Carbide and Carbon Building 30 East 42nd Street, New York


Eighth and Brannan Streets, San Francisco, Calif. In Canada: Prest-O-Lite Company of Canada, Ltd., Toronto

ATTENTION DEALERS!

Prest-O-Lite Batteries for Radio Equipment make the quickest moving stock to-day. Write for our proposition.

Prest-O:Lite BATTERY FOR RADIO USE

"There's No Place Like Home" To Charge Your Radio Battery



If you use tubes in your radio receiver you use a storage battery.

If you use a storage battery it must be charged.

Charge Your Storage Battery at Home with a Tungar Battery Charger

Without taking the battery out of the house — in fact, without moving it at all — you can charge it easily and quickly at a minimum of expense, trouble and lost time.

Isn't this much better than taking the battery to a charging station, leaving it a day or two, paying from 75¢ to a couple of dollars and then carrying it back again?

The Tungar is a small, compact rectifier which connects to any a. c. lighting circuit wherever there is a socket or receptacle and requires no attention while operating. Its first cost is not high and it can be operated by anyone without the slightest danger of injuring the battery. Send for new radio booklet and prices.





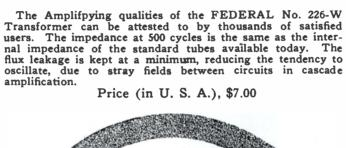
RADIO APPARATUS




HAND MICROPHONE SET

The most efficient and conveniently a r r a n g e d Microphone for Radio Telephony is the No. 260-W Hand Set illustrated above. All exposed metal parts are nickel plated and highly polished, and a metal hook is provided for hanging up. The handle is made of corrugated hard rubber and of a size easy to hold. On account of the novel shape and position of the mouthpiece the Microphone is always in proper position for best results.

Fitted with 6 ft. Cord, Price (in U. S. A.), \$7.00 each





FEDERAL No. 9 AMPLIFYING UNITS

One of the latest additions to the already well known FEDERAL line. Undoubtedly the best amplifying unit on the market. Metal shielding eliminates all possibility of howling. FEDERAL Automatic Filament control jacks and circuits, an added convenience, are also incorporated. See your nearest dealer.

Price (in U. S. A,) . . . \$58.00



AUDIO FREQUENCY TRANSFORMERS

THE FEDERAL PLEIOPHONE is designed to meet the demand for a loud speaking instrument at a reasonable price, and when used with two or more stages of amplification, will give sufficient signal intensity to fill a room of moderate size. It consists of a special high resistance receiver mounted in a horn of scientific design, to give the proper acoustics, is mounted. It requires no battery to operate, being simply connected in place of the Head Telephone.

No. 400-W Pleiphone (in U. S. A.), \$14.00 each





No. 9 AMPLIFYING UNIT

federal Telephone and Telegraph Company BUFFALO, N. Y.

Miraco Vacuum Tube Radio Receiver

\$20 (Prepaid)

The Best For The Price Ready To Ship At Once



Price includes 22½ volt "B" Battery, 150 feet aerial wire and insulators.

The air is full of music and speech. You have but to install the right kind of radio equipment and you can hear it all. The Miraco vacuum tube receiver shown is sensitive to every detail. With this instrument properly installed, you miss nothing. Easy to operate. Merely connect to 'phones, batteries, aerial and ground and you are ready to enjoy concerts, lectures, market and weather reports that flash through the air within a radius of several hundred miles.

The Miraco Receiver is designed for perfect radiophone reception from 150 to 600 meters. It is a handsome, well-made receiver. Its vacuum tube detector, the most sensitive made, does away with bothersome crystal detector adjustments. Beautiful in appearance and durable, but at the low price of \$20.00. All you need for tuning up with the "music in the air" are 'phones, vacuum tube and a 6-volt storage battery or dry cells.

Radio Dealers Wanted To Represent Miraco

We have a good proposition open to live dealers who want to handle a line of receivers that will sell rapidly and give satisfaction to their trade. Miraco Vacuum Tube Receivers are sold at a price to insure you good profits. They are so handsomely and durably built that you will be proud to sell them. Write or wire at once for terms and descriptive booklet. It may be too late tomorrow.

Write or wire for proposition and descriptive literature.


MIDWEST RADIO COMPANY

Display Room 710 Vine St.

Cincinnati, Ohio

The Largest and Finest Showroom in New York City

The illustration shows only one section of our big display of Radio Sets-more than 75 instruments are connected here ready to "listen in" and help the purchaser make his selection by hearing the Radio Phones in actual operation.



If you are in doubt what Radio Set you should buy, write us. We carry only the best, well known and guaranteed makes and are distributors for:

> Westinghouse R. C. Sets Radio Corp. of America Western Electric

Paragon Acme Amrad Aeriola Sr.

Western Electric Loud Speaking Telephone Outfit, Pink-a-Tone Complete Set.... 25,00 King Am-plitone 12,00 Arkay Horns 5.00



HEAD PHONES MURDOCK WESTERN ELECTRIC **BROWN** \$8 to \$16 SEIBT AUTH **FEDERAL**

FORMICA \$2. per lb.

Made from Anhydrous Redmanol Rosins in sheets, tubes and rods-the best insulation for all Radio. Cut all sizes to meet your requirements.

Aeriola Jr.

A large and complete stock of all parts for making Radio setseverything you need.

CABINETS BAKELITE VARIOMETERS

DIALS **VARIOCOUPLERS** **SWITCHES**

Send 10c for our catalog WA-6 Dealers' Inquiries Invited

American Electro Technical Appliance Co.

227-229-235 Fulton Street

New York

HERE is often very marked variation of strength in the reception of messages and music from radio stations. This is popularly known as "fading," and particularly noticeable where stations use the

shorter bands of wavelengths. "Fading"

Ionization of the earth's atmosphere by Problem the sun, is undoubtedly the cause of this variation in strength. From the research work so far done it seems probable that this ionization occurs in areas. These areas are seldom ionized to the same extent, and, as they are partially conducting and as their positions change with the rotation of the earth, or because of meteorological conditions, the strength of reception from distant transmitting stations varies with the drift of these ionized areas. So the variations are irregular.

Where variations occur at fairly regular periods, the accredited cause is the topography of the earth's surface between two points, or to some local condition at, or near,

the transmitting station.

A definite solution of this whole problem, however, is

still some distance off.

SUBJECT of great interest to radio engineers and A experimenters at the present time is the experimental work being done in several parts of the country with condenser antennas.

Condenser Antennas

It is claimed, by some of the experimenters, that this new type of antenna, because of its exceptional efficiency, will eventually be used

generally. It is composed of a special type of condenser and of a size for receiving for instance, which will fit

easily inside a phonograph sound box.

Through experiments made at the Bureau of Standards it has been determined that the condenser antenna gives a greater signal response than a loop, or coil antenna, and that when comparison was made with an outdoor receiving antenna, heavy static then prevailing was practically eliminated, while signal strength remained constant.

There is little definite information available at hand as yet on the new type of "antenna," except that it requires a condenser of special construction of an approximate maximum capacity of .001. The dielectric is of pyrex glass of a thickness of 2 millimeters, and the plates of the condensers so far used are shimstock steel and form a tight bond to the dielectric by friction. When the condenser is used as a transmitting antenna brush discharge is eliminated by a seal of petrolastic cement, of a special degree of hardness.

The subject is one which offers interesting possibilities for further study and development by students and engineers.

WITH the coming of summer, increased interference can be expected with the reception of all forms of radio signals, telegraph and telephone, for we are entering the season of atmospheric electricity, known Interference as static, which reaches its yearly peak of from Static activity in July and August, and its mini-

mum in January and February. This atmospheric electricity, or static, can be compared to a rainstorm, and consequently, such particles of a static storm as come in contact with the aerial wires of a receiving station run down the wires, through the receiving instruments, to ground, in exactly the same way as rain-

Digitized by ₩OOStC

drops fall on the roof of a house and are conducted to the ground by means of gutters and leader-pipes.

Static storms usually prevail at night during the summer, starting two hours or so after sundown and continuing all night. Sometimes they continue during the day, as well, but this condition is generally an indication of nearby, or possibly distant, thunder-showers, or electrical storms, the effect of the lightning discharges being recorded on receiving apparatus in exactly the same way as

signals of transmitting stations are recorded.

The nearest approach to the elimination of static when an outdoor aerial is used is by means of the employment of a selective receiver, which will allow sharp tuning and in doing so insure the reception of satisfactory signals and at the same time affect a considerable reduction of the disturbances caused by static. A more effective way of eliminating static is by the use of an indoor loop, instead of an outdoor antenna, but as the amount of energy received in a loop is small, as compared to the amount received on an antenna, it is necessary to highly amplify the received energy by means of vacuum tubes, in order to obtain the same signal response. Such an arrangement will, however, greatly eliminate the atmospheric disturbances.

* * *

THE success of the amateur trans-Atlantic tests of last December justifies the confidence among amateur operators that before another year rolls around

Future International Amateur

two-way international amateur communication will have been accomplished. At least, during midwinter, the signals of American amateur stations can be heard in Europe. Repeated reception of the

signals of Pacific Coast amateur stations in Honolulu has been reported, and a rather amazing report of interference with Australian naval radio work by a west coast American amateur station has been the subject of discussion by the Wireless Society of London. Thus there can be no doubt that the short waves are crossing both oceans to foreign lands, and will continue to do so.

Two-way trans-Oceanic communication by amateur stations merely awaits, then, more liberality among foreign governments and raising of the legal restrictions which handicap oversea's experimenters. The French Government, for the first time in history, has authorized transmission by amateurs in that country and to date five such stations have been licensed and are now being operated. These French amateur stations are allowed a wavelength of 200 meters and a power of 100 watts in the antenna. This means an opportunity hitherto denied. And that no time will be lost in making good use of the new privilege is evidenced by the fact that the station of Leon Deloy, in southern France (call 8AB) has already been heard in London.

Something will happen, soon. On this side of the ocean preparations are going forward for the possible reception of amateur signals from Europe. At the monient there is not much definitely known of the plans, but it is a certainty that a special receiving station, with experienced and skilled amateur personnel, will soon be equipped for this purpose.—THE EDITOR.

UNIVERSITY OF MICHIGAN

Brilliant Coloratura Who is a Real Radio Fan







King of Saxaphone Players a Radio Enthusiast



His radio performance brought many letters and in the interview on page 33. he explains that he, too, is a radio fan

Origina

LHIGAN

And Now Fashion Seeks Radio for Costume Ideas




While the Audience Waits and the Director Raves



Many witty, instructive, and entertaining things are going through the air these days and Olga Printzalau, a scenario writer in a Los Angeles movie studio, is taking full advantage of them to get ideas for plots for the silent drama. She listens with pencil in hand and when the gets a "hunch" she jots it down, indicating still another sphere of influence for radio

National Leaders Accept Radio as Force for Good



"Uncle Joe" Cannon will not use his radio set for the purpose of campaigning, as he does not intend to run for Congress any more, but he is an ardent enthusiast, and declares he is "having lots of fun" with his set every evening

Digitized by Google

Here is Postmaster-General Work, successor to Will Hays, and the newest member of President Harding's Cabinet, receiving radio telephone messages at his desk. Every member of the Cabinet has been smitten by the radio "but"

Original from UNIVERSITY OF MICHIGAN

Radio Has Become the Modern Alice in Wonderland



Radio of Today and Tomorrow

Initial Stages of the Development of Communication Without Wires-Basic Principles Explained-Progressive Steps Leading Up to Trans-Ocean Service and Broadcasting—Plans and Future Possibilities

By David Samoff

General Manager Radio Corporation of America

LL world progress rests upon interchange of intelligence. With the growth and spread of radio, even into isolated communities, humanitarian, educational and social possibilities come into view hitherto envisioned through no other agency. But to approximate the future of radio, we must understand the record of its past.

Radio on the ocean forced its way into popular imagination when the first call of distress was flashed by a wireless operator from a sinking ship.

Radio as a means of international communication already has proved itself not only by service rendered to the general public, but by the service it has rendered to government, to industry and to trade. And now radio in the home is bringing entertainment and instruction to millions of people who are just beginning to glimpse the possibilities of the new art.

But the greater radio, the radio of the future, with its manifold ramifications in the transmission of intelligence -this is yet faint upon the horizon.

EARLY HISTORY

The origin of radio lies in the experiments of Hertz, a German scientist. At the time of his discovery, he was using among various laboratory devices, an apparatus known as an induction coil - an electrical device which causes a spark. Its operation begins at a low voltage, or electrical pressure, which it then steps up to so high a point that the electric discharge or spark flashes across between the spark points. Hertz found in experimenting with the spark coil that he had set into electrical vibration metallic bodies and various electrical devices. Knowing that there was no connection between these and his sending apparatus he realized that he faced a new phenomenon, and by careful analysis of the effect of the current he came to this conclusion: That "ether," which pervades everything, is capable of carrying electric waves (or, as later defined, "electro-magnetic waves") and that these waves travel outward through the air in all directions.

MARCONI'S INVENTION

This discovery was widely published. It meant nothing at that moment, however, to the general public or the lay mind—just as the Einstein theory, for example, means very little to us today. Yet, it registered with a deep understanding on the mind of an eighteen vear old vouth then studying in Italy,



David Sarnoff, author of this article and adminis-trative head of the greatest radio organization in the world

Guglielmo Marconi. He reasoned that if it were true that the ether carried these electro-magnetic waves, if by this medium, electric energy could be carried, it would be desirable to break these waves up into a series of dots and dashes corresponding to the Morse alphabet used in ordinary telegraphy. Having done that, the ether could be employed to do the work hitherto done by wire telegraphy.

With this definite objective he began his task. He experimented extensively and found that, in order to send out the electric waves efficiently, it was necessary to connect up an insulated wire suspended in the air with one side of the induction coil. And it was in this simple form there came into being the first type of wireless sending apparatus ever used in the world.

A definite return path was desirable for the electrical circuit, so he used the ground, connecting it by wire to the other side of the coil, still utilizing, of course, his connection to an aerial wire (or antenna, as it is technically called). The wires one sees suspended over so many housetops now are these anten-

Having found the means of sending electro-magnetic waves through the air, the next question was how to receive them. To accomplish this, he developed an instrument known as a coherer, the action of which was very simple. It consisted of a small glass tube within which were a number of filings; a wire from one side connected as syntony, or resonance. We call it it to the aerial; another wire from the the same thing in radio. The receivother side went to the ground, through apparatus is electrically tuned to

the electric wave emitted from the sending station impinged on the receiving aerial, an electric current passed through the little coherer tube and acted upon those metallic filings. Electrically speaking it changed their resistance. In ordinary language this means simply that the character of the filings changed; and every time that change took place, something happened; either the telegraph relay closed, or a noise was made in the receiving telephones, or an ink recorder operated. That is, the feeble action on the tiny metallic filings was used to do a specific job-to make intelligible by sound or by a mark the dots and dashes of the telegraphic code. This was the original radio system; a transmitting instrument which shot out dots and dashes by breaking up at intervals of short and long duration the electromagnetic waves sent out into the ether. These electrical impulses, traveling through the air found their way to any aerial wire suspended in the air; they would then go through the little coherer device, and be made intelligible either by sound or by record on paper.

PRINCIPLES OF TUNING

The next problem presenting itself was to arrange matters so that if more than one emission of electro-magnetic waves was carrying dots and dashes through the air, the receiving apparatus would not get the conflicting and simultaneous messages in the form of a jumble of signals; in other words, there arose the problem of interference. The answer to that was tuning. Implied by that single word are many of the familiar terms appearing in the daily press, such as wavelengths, tuning apparatus and tuning coils, variometers, condensers, and many other pieces of electrical apparatus that resolve themselves into associated devices to accomplish the end. Yet the principle of tuning is simple. Considerby way of analogy—the effect of resonance in music. It is common knowledge, for example, that using a violin. when one string is tuned to a certain pitch and played upon, another string attuned to the same pitch will be set into sympathetic and powerful vibration; that it will of itself respond and give out music, or a single note of music. In music this effect is known various coils or other apparatus. Resien Other thing apparatus, and vice versa. and a condition of resonance is set up between the two circuits. Only then do we get a response.

The electro-magnetic waves of radio travel outward from the transmitter in all directions. To use another simple analogy: When a stone is thrown into the water, an ever-widening series of ripples radiate outward; those waves die out gradually, and the length of them and their character depend upon the size of the stone and the force with which it was thrown. Just so with radio. A stream of electro-magnetic waves is sent out, and its character and its length, are regulated by the kind of apparatus used. Traveling in all directions, radio can do that which is possible with no other means of communication; it passes through everything; the message it carries practically cannot be stopped.

So much for the fundamentals of radio communication, which it has been attempted to set down without a bewildering array of technical terms.

SHIP TO SHORE COMMUNICATION

Quite naturally radio was first employed in ship to shore traffic, for prior to that time there was no way of communicating with a moving vessel. Marconi had taken his invention to England where he had been greatly encouraged by the British Post Office; there had been placed at his disposal every available facility, and a number of tests were made which proved that wireless could travel, first, a mile, then five miles, then fifty miles, and so on. Then a ship was equipped with wireless apparatus and sent out to sea.

The first American vessel to carry radio was the steamer Philadelphia of the American Line, a ship still in existence. The installation comprised the induction coil and the coherer receiving apparatus. Marconi himself made a trip for experimentation; and communication was established with a coastal station erected on shore in England, the ship maintaining contact with the shore, first over a very short distance, and then over increasingly larger distances, until the practicability of this method of communication between ship and shore had been thoroughly demonstrated.

Installations on many ships followed, but the real significance of the invention to the maritime world was not appreciated until it played for the first time a dramatic role in a marine disaster. That was in 1909, when the steamship Republic of the White Star Line met in collision an Italian ship. the Florida off the "Banks" near Nantucket Island. The crash came in the middle of a dark night. It was then that radio came into its own. When a young wireless operator named Jack Binns, pressed his key and through the agency of radio called for the succorand relief of 1,500 human beings on a


sinking ship, his signal sent a thrill around the world.

The famous distress call, CQD then represented the international signal meaning, "I am in distress; I want help!" Binns followed this call by the position of the ship in latitude and longitude. Then, as now, when a wireless operator hears the distress signal all else must stop until help is given, or until the situation is made thoroughly clear. Today the distress signal is SOS, but the meaning and procedure are the same.

On the night that Binns sent out the famous CQD it was picked up not only by a number of ships, but by a little station at Siasconset, on Nantucket Island, Mass. Jack Irwin, the operator on watch there, received the call and immediately notified other ships of the appeal from the Republic and the position of the vessel. Help came quickly, and 1,500 lives were saved.

The next drantatic part played by radio telegraphy came with the sinking of the steamship *Titanic*, ten years ago. It so happened that I was then a wireless operator assigned to the Wanamaker station in New York. On the roof of the building a large plant had been installed for the purpose of sending messages between Philadelphia and New York, and also between other points.

It will be recalled that for a long time it was impossible to get definite information of what had happened on the ill-fated *Titanic*. In those days we had no "loudspeakers," or any of the refinement of apparatus of the present day. Radio operators were required to wear headpieces with telephones clamped over the ears, in which the faint buzz of the dots and dashes were heard. For three days and three nights, on a continuous stretch of seventy-two hours. I sat with the headpiece clamped on my head, straining to hear a word or a detail that might come through the air.



Finally I was rewarded. I began to receive the first details of the disaster—the fact that the *Titanic* had sunk, that the *Olympic* had taken off a number of passengers. I immediately gave the news to the press. Then bedlam broke loose. Reporters and relatives and friends of passengers on the doomed liner hung breathlessly over my shoulder while I copied the names of those who had been saved, scanning every letter as I placed it on paper and hoping that the next word would spell the name of a loved one.

But the very tragedy of the *Titanic* disaster crystallized in the minds of everyone the value of radio and the art was given a new status. One almost immediate result was the passing of laws of national and international character to safeguard life at sea by making it compulsory for every ship carrying fifty or more persons to be equipped with radio telegraph apparatus, with provision for two operators to be constantly on watch so that distress signals might be received or sent out in time of need.

For some little time thereafter the development of radio followed the activities of the sea; installations aboard ship multiplied and the coastal station system expanded. Message traffic from ship to shore was the principal function of a radio telegraph company, and the manufacture, operation, and maintenance of apparatus to give this service was practically its sole activity. A system of handling messages was developed, following the general practice of telegraphy, a procedure which remains virtually unchanged to this day.

COMMERCIAL RADIO TRAFFIC

An outline of the process may be of interest for the question is often asked, "Just how is a message filed for transmission to or from a ship at sea?" It is not a complicated process.

The sender files the message for a vessel at sea at any telegraph office. giving the name of the passenger and the ship and marking the radiogram "Via RCA," if he desires the Radio Corporation of America to handle his message. The handling of the message then is as follows: It is telegraphed by landline to the nearest coastal radio station, which in turn calls the ship through the air, using the call letters which the Government assigns to each vessel as an identification. Operators on ships are required to listen for these messages. They acknowledge the call for their particular vessel and accept the message transmitted from the shore. If an answer is required the ship calls by radio the three-letter designation of the coastal station wanted, transmits the reply, which in turn is put on the telegraph wires directed

Radio communication of the future obviously sends the United States, or, for that matter, to include all moving vehicles; above is little the states of the world.

WAVELENGTHS

There are two main points in this process which appear confusing to the lay mind. The first is, how does the ship operator know when he is to be called? The answer is that he does not; he listens; maintains a "watch," during which time it is his duty to be on the alert for signals intended for his ship; hearing his call, he answers, and the message is then forwarded. The second question is: How is interference, confusion of messages, avoided when several stations are working at the same time? This is a matter of tuning and wavelength; that is, the radio waves are of definite length just as the ripples from a stone made on water are of different length measured from peak to peak. Transmitters are adjusted to radiate a specified length of electro-magnetic wave, and the receiving instruments are also made selective so as to receive as nearly as possible only the desired wavelength. International regulations govern the length of wave on which the various classes of messages are sent. For example, ship to shore traffic is generally conducted on 600 meters; the cali for a ship or coastal station is made on that wavelength. If the air is not cougested at that moment the message is then transmitted on that wavelength: but if it happens that several ships are working in the vicinity, to avoid interference the operators, by agreement, shift to a band between 300 meters and 450 meters or a band of wavelengths above 1800 meters, also designated for this class of message traffic.

A great number of messages thus can be transmitted through the air at one time without causing interference The generally used or confusion. wavelength bands run from 200 meters, used by the amateurs, up to 20,000 meters, employed by commercial trans-oceanic stations. Control of the length of the radiated wave came in the early stages of the development of radio communication and this feature obviously has contributed largely to the rapid expansion of the present day system.

The vastness of the so-called "worldwide wireless" system today is little appreciated by the general public. A score of nations in Europe and Asia are in regular radio telegraph communication with America and millions of words are exchanged in a straight commercial message business operated day and night.

A great network of high power stations is required to maintain the worldwide system of the Radio Corporation of America; powerful transmitters are located in Massachusetts, Long Island, New Jersey, California and Hawaii. South America, too, will soon be adequately provided for, and already America is conceded the foremust position in the matter of commercial radio

communications. The corresponding stations abroad are located in the important communication centers of Europe, Hawaii and in Japan.

In the accomplishment of the reliable trans-ocean service which prevails today, radio telegraphy has made some wonderful strides in technical development. The old time "spark" station has made way for a newer type, transmitting signals carried on a continuous wave, through which speed and accuracy have been increased and interference reduced to a minimum. This great improvement is largely due to the des velopment of the Alexanderson alternator, a gadio frequency machine which gives an output of 200 kilowatts, and which is produced by the General Electric Company. More than a dozen of these machines have been installed in American stations.

Marked increase in the radiating efficiency of these transmitting stations has come, too, through improved design and application of the multiple tuned antenna. And of equal import-



Guglielmo Marconi as he is today; the inventor who at age eighteen established and attained the definite objective of radio communication

ance is the corresponding development of long-distance reception, whereby messages are now automatically transferred from the receiving station over land wires direct to a single office located in the heart of New York's financial district, there to be recorded automatically at high speed in ink on paper tape and transcribed on message blanks by operators.

By this method elimination of the human relay at the receiving station has been effected, an obvious saving in time and an aid to accuracy. Of still more recent date is the new nrethod devised by which two or more radio signals may simultaneously be transferred to receive signals from four European stations on one receiving antenna without mutual interference.

Only a few "high spots" have been touched in the foregoing reference to the radio system existing at the present day; it includes, of course a commercial organization represented in principal cities by branch offices, and a messenger service adequate to take care of message traffic-a traffic which has grown within the past two years to something more than twenty per cent. of the total business handled by seventeen cables connecting the old world with the new.

THE RADIO CORPORATION

◆ The Radio Corporation of America was formed as the result of an appeal from Government sources calling upon the patriotism and vision of the great electrical industries in the United States to establish an American-owned, operated, and controlled radio communication company, powerful enough to meet the competition of the radio interests of other nations and to develop the new art to the greatest possible service of the American people and the American Government.

The supreme inventive genius of the country, the greatest organizing ability, and the most powerful resources were placed at the service of the new art, with the result that radio has made greater strides in the past two years than it had in the ten years previously. The Radio Corporation of America now enjoys the benefits of the highly developed manufacturing and research organizations of the General Electric Company, American Telephone & Telegraph Company, Western Electric Company, United Fruit Company, Wireless Specialty Apparatus Company and the Westinghouse Electric & Manufacturing Company together with its subsidiary, the International Radio Telegraph Company.

A Broadcasting Feat

The greatest feat of radio telegraph broadcasting, was the opening message sent from the Radio Central Station on Long Island, the super-power plant erected by the Radio Corporation of America. The station, the largest plant of its kind in the world, occupies about ten square miles of land, and when completed will cost about \$10,000,000. It was built to send messages to a great many countries simultaneously, November 5th last, it was officially opened to service by President Harding, who by pushing a button in Washington started the apparatus on Long Island and automatically sent out to the whole world a message of greeting from our nation's Chief Executive. That message was received simultaneously in twenty-eight different countries. It was received directly as far the central operating office over a single as New Zealand and Australia, Japan the concurrent development and in South America. It was a feat of devices which make it in the state of the concurrent development and in South America. It was a feat of devices which make it in the state of the concurrent development deve devices which make it have he for the which that meant practically an instantaneous encircling of the

globe with a single message. It was one of the crowning achievements of modern radio.

Turning to the discussion of the partially developed radio telephone, the basic principles are exactly the same as in radio telegraphy. With the radio telephone the voice control of the electro-magnetic wave is substituted for the telegraphic signal control; vacuum tubes replace the old time coil and coherer; but everything else remains the same in principle, except that in telephony, as stated, the wave is modulated or changed in accordance with the vibrations of the human voice, exactly as is the case with ordinary currents for wire telephoning.

Transmission of speech or music has been made possible almost entirely by development of that marvelous device, the vacuum tube. In physical appearance it resembles an ordinary electric light bulb, but inside the glass bulb are three metallic elements, a plate, a filament, and a grid. A single one of these vacuum tubes, of fair size, can generate as much power as would run an ordinary fan motor, or about one-sixteenth horse power. There are tubes now being made which generate a power of twenty kilowatts, or nearly thirty horse power.

Possibilities of the Radiophone

What are the possibilities of radio telephony when the art will have developed to the approximate perfection of wireless telegraphy? It is difficult to keep one's feet on the ground in contemplating the subject. It staggers the imagination.

Think of radio telephony as a means of better understanding between man and man, creed and creed, and even nation and nation.

On a recent Sunday, while I was at home, I listened to a sermon delivered by radio by Dr. Foster of Newark; it was a sermon on religion. His opening remarks ran somewhat as follows: "I cannot address you as citizens of Newark, because my voice is being heard



School children are already receiving the bascball scores via radio, as this picture shows, but soon they will receive classroom instruction by the modern method of communication

beyond the limits of the city. I cannot address you as fellow Americans, because my voice is being heard perhaps in Cuba, in Canada, and in Central America. I cannot address you as brethren of my faith, because only a very insignificant part of the great number who are listening to me are of my own faith. And, therefore, I must address you as fellow human beings."

He struck a chord which, I am sure, was answered by every intelligent man or woman within the hearing of his voice, regardless of religious affiliation, regardless of nationality.

Consider that the great difference between man and animals is the fact that man can express himself, and that human beings have the ability to make others of their kind understand what they think and what they would like them to know. With the coming of the telegraph, man learned to transfer that power of expression to a telegraph operator, and thence to the wire. With the wire telephone, he found that he could himself send his message to a given point. And now with radio broadcasting he can radiate not only his message, but his very personality; and that power is a very wonderful

As an internationalizing agency,


radio broadcasting is an instrumentality which, if properly used, may well break down prejudices, help men to understand each other, sway and even govern national and international motives by bringing the personality, the intelligence, and the thought of the world's great men to millions and hundreds of millions of people everywhere. It is right to think of this wonderful invention in terms removed from mere amusement; to conceive it as leading to something more than the hearing of a sound.

FUTURE DEVELOPMENT

Radio communication of the future obviously tends to include all moving vehicles; it is already beyond the experimental stage for installations on ships at sea, submersibles, in aircraft, and railroad trains. It is reasonable to expect its eventual application to automobiles and even in some cases to individuals.

In a competitive sense, the future of radio is equally bright. Its opportunities in long distance communication are manifold, as evidenced in the single fact that messages can be sent through the air at tremendous speeds of transmission and, commercially, more words per minute mean less cost per word. With lessened cost, there will naturally be created new classes of service until the day may come when a business man will look upon the writing of a letter to Europe on an urgent subject as an archaic practice.

The practical vision of the future of radio cloes not include, however, the scrapping of undersea cable systems; radio will supplement, rather than supplant the cables. In the first place, experience has shown that new inventions usually result in the improvement of previously existing methods. In the second place, communication facilities always have been inadequate—just as new subways never quite relieve congestion—and the increase in facilities



Radio Central Station, which is credited with having accomplished in its transmission of a Original charge increase in new services. It single message simultaneously to twenty-eight countries, the areasest radio broadcasting Original Charge in the development UNIVERSITY OF MICHAEL AND THE COUNTRIES OF THE COUNT

of the transmission of intelligence will go forward at a leisurely pace; everything points to a very great acceleration. In putting an end to the single point-to-point limitation imposed upon the cable, radio will become the dominating method of conducting long distance communication and will hold that leadership.

In some measure, the same considerations apply to the future prospects of radio telephony over land. In the mobile services, in connecting up isolated communities, and the shore with the sea, there is a rich field for development. That radio will supplant the wire telephone is not to be contemplated. Wire telephone communication, as we know it today, has the greatest utility for the type of service rendered. It is a wonderfully developed and complete system for seeking out for the user, through a wire network and the central exchange personnel, the particular individual wanted. This entire system, this entire service, would have to be duplicated to establish radio telephony on a parity in usefulness; and even if this were technically practicable with radio telephony-which it is notthere is no economic justification for such duplication. The radio telephone, on the other hand, has a large sphere reserved for it in reaching locations where wires cannot be placed or maintained, in spanning inland waters or connecting up islands off the coast. As a supplement to wire telephony alone, radio is assured of a great futurewhich again directs me to the subject of broadcasting, a field that distinctively belongs to radio.

EARLY BROADCASTING PLANS

To those of us who watched every step in the onward march of radio, who

saw scientific principles shaping themselves into business facts, who sensed the trend of research in the development of wireless, the instantaneous success of radiophone broadcasting has not come as a surprise. In 1915, from the possibilities that could be foreseen I had worked out a plan for radio broadcasting in commercial detail, and submitted it for consideration by my Company.

The time was not ripe, however, for action on this project; we were in the midst of war activities and the devices for radiophone transmission and reception had not been perfected to the point they have been brought to at the present day. Broadcasting is a reality now, and it has been made possible only by fine co-ordinated effort within the industry, a large part of the credit being due to the Westinghouse Electric and Manufacturing Company for being first in establishing it on an organized basis. Radio telephone broadcasting is not in itself an invention; it is the application of principles previously established.

The hearth-side circle is only a small part of the unmeasured sphere of its influence, however. Country schools cannot afford to employ the best teachers or the most able lecturers. Think of a system of rural education, augmented through the setting up of a broadcasting station with a range of several hundred miles, and connecting up within that radius a thousand country schools! Appraise the benefit of having one skilled lecturer in history or geography, or hygiene, or whatever the subject may be, deliver his lesson as the children listen in their schoolrooms, possibly with the interspersing

of appropriate items of entertainment and music to hold the children's interest.


And what may we expect when the telephone reaches across the ocean? Up to the present time there has been no way for trans-oceanic transmission of the human voice, because the cables lying on the bottom of the ocean are not suitable for speech transmission. They can carry feeble currents for telegraphy, but not for telephony, because of the distortion of the speech, and other technical reasons. But with the radio telephone, it may be predicted that within the next few years, and possibly sooner, we shall be talking across the Atlantic Ocean. It will be possible then for a man in New York to pick up his ordinary wire telephone. secure connection with the radio telephone station which will carry his voice across the ocean and connect up with his partner or business associate on the other side.

PHONING OVER THE OCEAN

Trans-oceanic radio telephony is not a theory; it is an accomplished fact. Speech was first transmitted to France by the American Telephone and Telegraph Company; and even a greater distance was covered by its engineers when their equipment at the Arlington Naval Station, near Washington, enabled speech to be heard in Hawaii. This company and the associated engineers of the Western Electric Company have attained very practical results in their experimental work in the ship to shore field, enabling me a few evenings ago to talk from my home, over the ordinary wire, to the Captain of the steamship America, 400 miles out at sea. On board the ship was a highly developed ship radio telephone transmitter made by the General Electric Company.

Consider also one application of international broadcasting by radio; an international conference to make open covenants openly arrived at—and the whole world "listening in." Some day, and perhaps in the not very distant future the dream will be a reality. When it is possible for the peoples of the world to listen to the deliberations of statesmen, to have first-hand knowledge of the functioning of their Executives in power, then the voice of the people may literally be heard.

The position of radio at the moment is a conspicuous one, not alone in the fact that it has suddenly caught the public fancy, but because the country wide buying movement of radio devices was begun in a period of business depression and the public's welcome to the new art brought needed stimulus to the great electrical industry. It will grow more conspicuous from day to day, with new uses and new develop-



The hearthside circle where broadcasting exerts its great influence for good is well illustrated by the family of Alfred Rinchaft, Jr., every member, being a radio fan UNIVERSITY OF MICH

UNIVERSITY OF MICHIGAN



WANTED to know what secret Mme. Luella Meluis has discovered that gives those who listen in on the radiophone the very maximum of enjoyment. So I asked her.

"I always explain my songs to my audience," she replied, "by talking to them slowly and clearly. It adds great interest.

"I also ask them to write me and give me their true opinion of my work and my songs so I can know what to sing to please them.

"In other words, I try to put my personality over the radio, broadcasting right into the very hearts of my hearers."

This seemed to me the answer why the talented coloratura soprano has acquired such a tremendous following among radio telephone enthusiasts.

But when I called upon the favorite of the concert stage in her Long Island home I discovered a second reason for the genuine popularity that exists for her. It was there that I learned that this singer of repute throughout both America and Europe, is a real radio fan herself, and that she owns and operates regularly a powerful and expensive radio set. She has made a study of radio reception and the thought she puts into her broadcast programs is the result of the constant application she gives to acquiring a greater knowledge of the technical side of radio.

MATEURS have no business broadcasting. It takes years of experience to develop that art," said the well known coloratura who has become a great favorite with radio audiences. "The secret lies in a correctly trained voice"

An Interview With

Mme. Luella Meluis

By Sydney R. Burke

"I have made a study of broadcasting," she told her interviewer, "in order to learn just how to be heard to best advantage. As you see, I have a very finely equipped outfit and I am interested from the scientific end. In fact I am working now during my spare time perfecting a little instrument that if successful, will greatly aid singers in producing more of the true quality of voice over the radio."

"What," I asked her, "do you do that makes you heard so more plainly than many others?"

Letters—hundreds of them—she has received tell repeatedly that her voice came over most clearly, and the reason for this as determined by Mme. Meluis, I thought would be of interest to the broadcasting fans. She had, I found, analyzed carefully the elements making up the secret of her remarkable success.

"It is very simple," she said. "One must greatly accentuate all consonants and vowels when broadcasting, as words are very important. The audience cannot see the artist so all the imagination and attention of that unseen audience is concentrated on two things: quality of voice and diction. Amateur singers have no business broadcasting, as it takes years of experience to develop art. Besides, unusual quality of voice is required to 'go over' successfully, to make any kind of an impression."

Radio fans may readily see from the above that Mme. Meluis has given more than casual thought to the matter of air entertainment. She often has been referred to as the "Galli-Curci of the wireless."

This unsual artist in real life is Mrs. W. F. Melhuish, Jr., wife of a Wall Street broker. Her husband is as deeply interested in radio as she, and together they are endeavoring to perfect the device she hopes will make the tone quality of the broadcasting artist

even more satisfactory than it is now.

Back of the impeccable technique. finished musicianship, pure tone and vocal authority which made Luella Meluis successful in Paris, Nice, Monte Carlo, Cannes, and other European centers—back of her complete proficiency alike in concert and operastands a record of hard work and unswerving purpose which completely filled her youth from childhood to maturity—the same determination she now is showing in her radio activities.

The celebrated star was born in Appleton, Wisconsin, and showed promise at an early age. At sixteeen she entered the Chicago Musical College, studying voice with Herman Devries.

For a year following she studied French opera repertoire with Mr. Devries, and then she went to Europe where she sang for Jean and Edouard de Reszke. They were so impressed they agreed to prepare her for opera. but this training was interrupted owing to the outbreak of the World War. which compelled her return to America.

Her first American recognition came after accepting an offer from the Keith vaudeville interests, and she is believed to have been the first American artist to introduce grand opera to patrons of this class of entertainment. At the end of two years she returned to Europe and resumed study.

It is interesting to note that during one of her recent radio concerts she sang in five languages, Italian, English. Swedish, French and German, and she had replies from persons of each of those nationalities telling her in no uncertain terms how greatly her effortspleased them.

Before I left her she repeated a request she had made earlier in the conversation to assure all radio fans that she is one of their real friends, and that they will hear her often if the opportunities will permit.

Mme. Luella Meluis probably holds a record among singers of note and ability in the number of radio concerts given. She has sung brilliantly over the ether wave no less than five times in the East and in Chicago.

Business Growth

I N submitting national figures covering radio broadcasting, Arthur Weisenberger, director of the Bureau of Research and Information of the National Retail Dry Goods Association, indicates the surprisingly large growth which has taken place within a short space of time. The data, in the form of a comprehensive survey, have been compiled with particular reference to the part the department stores play in radio merchandising.

It is brought out that broadcasting stations of the standard 360-meter wave length in the United States number over 100, representing a 50 per cent. increase within the last month. Department store broadcasting stations of this type are stated to have increased 100 per cent. during this period, and, at present, constitute 13 per cent. of the total number. There are more than 200 manufacturers engaged in the manufacture of radio apparatus, according to the survey, and their number is growing.

An interesting fact brought our in the figures presented is that there are more broadcasting stations in the Middle West and on the Pacific Coast than there are in the East. In each of these groups of States, the number of stations broadcasting is thirty-six, whereas there are only twenty-eight in the Atlantic seaboard group.

: Atlantic seaboard group.

Movie Studios Use Radio

MARSHALL NEILAN, it is announced, is the first film producer to install a radiophone at his California studio. The players are at the studio from nine in the morning to midnight practically every day. Much tedious waiting is experienced by players when scenes are taken in which they do not appear and between scenes. This is especially trying on players when working long shifts.

Neilan has discarded the phonograph and substituted the radiophone, which gives the players great diversion and keeps them pepped up and fresh when they are called to appear before the camera. The players are now dancing to famous orchestras, listening to famous singers, or hearing the news bulletins when not actually before the cam-

ега.

Mary Garden Likes Radio

R ADIO telephony has a new "fan" and Mary Garden noted opera star and directoress of the Chicago Grand Opera company, has a new "hobby."

Miss Garden on arrival in San Francisco recently, with her company of song birds for two weeks of opera ordered as her first official act installation of a radio telephone set in her hotel room.

First "Wireless College"

ENTERING a field of almost limitless possibilities in the realm of education, Tufts College has announced the completion of plans for what is probably destined to be the world's first wireless college. This college already has a "faculty" made up of some of the most eminent scholars in their respective departments, who, by means of the radio telephone broadcasting apparatus at the American Radio and Research Corporation plant at Medford, Hillside, Mass., will twice a week give free lectures to more than 35,000 persons.

Nothing approaching this plan for spreading instruction has even been devised even by extension or correspondence schools. Some of these institutions number their pupils by the thousands, but the limits of the new Tufts Wireless College are marked only by the number of people who cannot afford to purchase the simple and inexpensive apparatus for receiving wireless telephone messages. There will, of course, be no charge for instruction. In having no tuition fees, no buildings, no campus, no enrollment, the Tufts Wireless College will be unique among colleges of the world.

In the initial statement it was made clear that the lectures will be of a popular nature and not beyond the understanding of the thousands of young men and boys between the ages of fifteen and twenty-five who are especially interested in wireless. Also the lectures will not exceed thirty minutes in length and will be delivered in such a way that "students" can take notes if desired. Some of the lectures will be given in the afternoon in order that women, many of whom are taking an interest in the radio telephone, may listen. Those in charge of the course at Tufts point out that by the use of the sound amplifier it will be possible for scores of persons to hear the same lecture from one receiving apparatus,



The Radio College at Tufts. Left to right; Dr. Arthur I. Andrews, Prof. Edw. H. Rockwell, Dean G. C. Anthony, Prof. A. H. Gilman.

Music For N. Y. Busses

R ADIO music was received recently on a New York City motor bus, it was announced by the lifth Avenue Coach Company, of that city. It was not necessary to erect antennae or to construct a dragging ground wire. The metal roof of the bus served as an aerial and the counterpoise grounding was accomplished by attaching the ground wire of the radio set to the rail of the bus stairway.

The radio set was a Westinghouse senior, with ear receivers. Starter Zimmerman held the receiving set in his lap and enjoyed the noon programme from WJZ in Newark, while Joseph Conniff stopped the bus on Riverside Drive at various points from One Hundred and Thirty-fifth street to Ninety-sixth street and back. No interference was experienced and the radio novelty was enjoyed by the pas sengers.

Experiments are to be continued with receiving sets and amplifiers on the

busses.

Radio At Reformatory

THE New Jersey State Reformatory for Boys, at Rahway, will install a complete wireless receiving outfit for the benefit of the 500 inmates. The complete radio set with amplifiers is the gift of the Radio Corporation of America. Boys will be permitted to attend concerts every night provided their conduct has been good during the day.

Plan Regular Farm Service

VEGETABLE market reports from the Indianapolis, Pittsburgh, Chicago and Cincinnati markets soon will be sent to Indiana vegetable growers by radio twice daily, according to H. B. Brown, of Lafayette, secretary of the Indiana Vegetable Growers' Association.

The vegetable market reports will be sent from radio station WOH of the Hatfield Electric Company, at 10:15 a. m. and 4 p. m., in conjunction with the live stock market reports now being sent out daily by the Indiana Federation of Farmers' Associations.

An effort is being made to get the United States government to supply radio service that will give information concerning the daily vegetable market in Chicago, Cincinnati and Pittsburgh. A request has been made to have this information sent by radio or telegraph from Washington or some other station, direct to the Indianapolis radio station. From this station it will be broadcasted so that the farmers and vegetable growers who have receiving sets as well as the country farm agent may pick it up.

Rudy Wiedoeft Says:

"Radio Will Help The Musicians I Am Sure Of That"

Star saxaphone player is convinced that the public attends concerts not only to hear the music, but to see the musicians as well. However, he is equally certain radio has found a permanent place, and he says so in the following interview.

By James N. Barnes

SOME few years ago—not so long, but that most of us remember it—there was a nation-wide wave of enthusiasm for saxaphone music. The fever to learn the instrument of melody found victims alike among the young and old.

In 1914 a young man—by the difficult-to-spell name of Rudy Wiedoeft—quit playing his regular instrument, the clarionet, and adopted the saxaphone, and he so concentrated his study of the new harmony maker that eight years later—1922—we find him recog-

nized as "the greatest saxaphone player in the world." The term "greatest" is, unfortunately, very easy to say and often can be quite vague and meaningless. But Rudy has

no peer on his chosen instrument; all musical authorities agree on that.

Those who have heard Rudy Wiedoeft play, and this includes a host of radiophone listeners, know it, too.

Like all instrumentalists who have devoted years to the making of music records, Wiedoeft found that his recording experience helped him in his broadcasting, for the fundamental points of execution are the same.

"I believe the time will come," Wiedoeft told the writer, "when music records will be recorded by radio. I will be able to play in Chicago, for instance, and have the record made here in New York. From my viewpoint, this is one of the most practical usages to which the radio telephone may be put"

Wiedoeft had one amusing experience that he wants to pass on to the radio public.

SURE "SHE'S" SWEET!

About a week after he broadcasted, some lovesick swain in a state nearby New Jersey, who thought that the announcer had said "Ruby Wiedoeft" instead of "Rudy Wiedoeft," wrote the following:

"Dear Madam: I am taking the liberty of writing you after your wonderful concert over the radio tonight. I am sure you are as sweet and as beautiful as the glorious music you sent



The saxaphone has been more than an Aladdin's Lamp to Rudy Wiedoeft. It has been the "Open Sesame" to many a palatial Fifth Avenue mansion.

On one occasion, a very wealthy and influential New Yorker called Rudy on the telephone and begged for an appointment. Rudy won't tell the man's name, but he assured us that were he to tell it, folks out in Timbuctoo would recognize it as readily as would those on Wall Street.

The wealthy gentleman wanted Rudy to teach him to play the saxaphone. He had heard the star player over the radiophone, and had rushed out to buy an instrument—nay, two of them of different sizes. Rudy told him he did not make a practice of giving lessons, and so the wealthy New Yorker insisted Rudy come to his home as his guest, and even begged Rudy to come down to Palm Beach, Fla., to pass the winter!

over. Won't you send me your picture so that I can put it on my wall? Please do, Ruby dear. And won't you write to me and let me know if you ever come out this way? I would like to meet you very much. Devotedly yours,"

Rudy and his wife had a good laugh over it.

Rather than spoil the illusion, for Wiedoeft is surcharged with a finely molded sense of humor, he did not send the photograph, though he was tempted to get a picture of some circus "bearded lady" and send it on to the smitten youth.

In order to present this star saxaphone player to the radio audience I asked him to sketch his history briefly.

From the Wiedoeft melody, or even the Wiedoeft photograph, the public cannot tell that it was as a boy of nine years that he commenced his professional experience. Yet that is the fact. His home is in Los Angeles, where in-

cidentally he recently organized a twelve-piece orchestra which soon will come East, and which he claims will make "every other orchestra of its kind sit up and take notice." He has handpicked his men, he says, and every one is a real musician; each one a solo-

ist equally capable of perfect playing of an operatic aria or jazz number.

A HUSKY CHAP

In 1917 he toured the country on the B. F. Keith vaudeville circuit, and following that he appeared in "Silks and Satins" a musical production in New York. In appearance he could be called "husky," which helps him, he says, for to get the best results from the saxaphone one must use considerable "wind."

The saxaphone, Wiedoeft adds, lends itself especially well to radio broadcasting, in that it only has a range of two and a half octaves, thus making possible the clear transmission of every single note.

Wiedoeft is certain radio will "help the musicians' game," as he put it. He does not believe there is any occasion for alarm among musicians in that unemployment will be created because of the broadcasting of music.

"After all," he told me, "radio music is somewhat like phonograph music. It is 'canned.' People like to see the musicians. I don't believe that the number of orchestras will be reduced by virtue of the possibility of several houses being able to utilize one over the radio. The general effect will be a greater demand for orchestras, because radio is educating the people to a greater appreciation of music."



MAMA ETHER, Papa Ether, and all the little Ethers are having a whale of a good time up there these nights, or else they're taking a lot of punishment!" So says the star comedian and producer of the first entire musical production to be

A Talk With

Ed Wynn

By T. J. Dunham

within a few inches of the floor and it recorded faithfully the tap-tap-tap of the jigging feet.

Dramatic and musical critics in the principal cities of the country where The Perfect Fool" is scheduled to appear, were invited by letter to listen in on what really may be called an "advanced first night" of one of the season's biggest musical comedy successes.

Among the persons who took part in this pioneer movement besides Mr. Wynn, were True Rice, John Dale, Jay Velie, Flo Newton, Estelle Penning, Anita Furman, Janet Velie, and the girl quartette composed of Harriette Keyes, Persis Babcock, Lorna Lincoln and Ivv Kirkwood. Even the little Japanese trio, which takes an important part in the show, contributed its share in this really epoch-making event.

It was this Japanese trio, Toma, Kiku and Yoishie Meyako, upon a specially prepared dance pad that sent out the 'pitter-patter" of their intricate and

distinctive dance.

I dropped into Mr. Wynn's dressing room at the theatre recently. There was the star, husy with his grease paint, preparing for the evening's entertainment. His weird collection of hats, those funny little things he uses to provoke mirth, were also receiving his careful scrutiny. Wynn takes pride in those hats,

He was bubbling with enthusiasm about his broadcasting. I asked him what he thought about it all, and without hesitation he said— and there was no joking this time-that "radio has brought new life and happiness to the human race."

"I have a recollection of my first appearance on a platform before an audience which jammed Franklin Field. Philadelphia." he continued.

"My club was giving a program of some kind for charity. I marched on the huge, especially built platform bravely. My job was to introduce the various events as they were to occur. I picked up the megaphone for the first announcement and lifted it to my mouth, endeavoring to speak.

"But I couldn't say a word. Just scared to death. Talk about thrills! I was speechless. Never since have I experienced that terrible sensation. and since that time I have taken active part in many public functions.

"But it was left for a near repeti-

By Ed. Wynn

"Remember the fellow who mailed a postcard to his brother forty miles away? Eleven years after it was mailed it was delivered. I can readily appreciate the poor fellow's feelings. I am still getting letters from those who listened in while I broadcasted. Like giving a performance and waiting two months for applause!"

"Mama Ether, Papa Ether and all the little Ethers are having a whale of a good time up there these nights, or else they're taking a lot of punishment!"

"A first night on the radio may come after the thousandth performance on the stage—but it always will be good for a first class case of 'stage fright.'"

"The ether did not seem to effect me for the reason, I suppose, that when I was a mere boy, I had three teeth pulled and-I'm used to Ether."

"Another thing. My father used to hire tailors, and they smelled of ether.'

"As I was to do broad-casting, I wore my broad-rimmed hat; thought it might help."

"I tried to radio-ate good cheer, but it is very discouraging not to have reciprocity with a return laugh or even a giggle.

CUNDAY night, February 19th, 1922, must go down in the history of radio broadcasting as the night on which the first successful attempt was made to broadcast an entire musical comedy production. To WJZ station, Ed Wynn, producer and star of "The Perfect Fool," took his com-

More than two thousand letters from as many different points scattered throughout the United States and Canada, and from ships out at sea. testify volubly to the success of the undertaking which, incidentally, required nearly one hundred persons from the George M. Cohan Theatre in New York City, to journey to Newark, and these included an orchestra of twenty-six musicians under the leadership of Leon Rosebrook.

To lend atmosphere to the performance a considerable part of the wardrobe of the company, used in the nineteen scenes of the play, was taken along and as each of the different episodes were presented and sent out into the ether through the microphone, rouge, powder and all of the essentials necessary to milady's make-up were brought into play,

Only the sight of the pretty chorus and the scenic effects were missing. Even the clog dance was reproduced, when the mirophone was lowered to

tion of such a condition to be repeated on the Sunday we broadcasted the per-

"I know now what real stage fright means. Try as I may I just couldn't bring myself to a proper adjustment. First my hat was misplaced and then it was my collar that seemed to be askew. Foolish, of course, as the people couldn't see me, but it was just the novelty of it all, I reckon. I started off wearing the wrong costume, and my introductory music didn't seem to be played in the right tempo.

His valet called him for a scene, and I watched him from the wings. Upon his return, and while the house was still roaring from his witty sayings, he took up the thread of the conversa-

tion in a most skillful manner.
"Science," he said, "certainly is filled with alluring romance. Look at the telegraph, telephone, dictaphone, and now the radiophone. . . . to say nothing of my inventions," he added humorously.

He referred to one of his little skits, wherein he introduces to the audiences his most recent inventions. One shows a "patented" cup and saucer, built and designed especially for those who, in the habit of drinking coffee from their saucers, experience a most irritating nuisance, not to say costly, through the spilling of some of the coffee during the operation of transferring the fluid from the cup to the saucer.

I won't divulge Mr. Wynn's marvelous secret, but it may be said emphatically that he eliminates the spilling entirely. Then, too, he has an invention for eating corn on the cob, so that human hands avoid the usual smearing of butter, and his invention also prevents the corn from sticking to the cheeks.

"It was Theodore Roosevelt, I believe," continued the comedian, "who said that ninety per cent of one's success depended upon personality. But Roosevelt did not reckon with radio. It would seem to me that personality had become a secondary consideration when appraising the varied ramifications born in the hroadcasting of our mental thoughts. Personality counts for much, but who can say that the personality is lost in transmission of voice by radio? I don't think it is, although I realize many disagree with

"You remember Bellamy's 'Looking Backward.' Nearly all of his prophecies have come true, in fact many things that now are a reality were undreamed of in Bellamy's imaginative mind. The one thing that impressed itself upon me during the broadcasting of my play was the simple verity of that old saying, 'truth is stranger than fiction.'

ED. WYNN ASTRIDE HIS "RADIO AUTO"



By George

NO begin at the beginning" as Hans Anderson said, it is necessary to point out that this is a very serious anecdote. It concerns a marvelous invention. To fully understand, it is necessary to tell you about the inventor. He is none other than Ed Wynn who outside of his more serious role as an inventor of radio equipment, is "The Perfect Fool," before capacity theatre crowds.

Not only is Mr. Wynn thoroughly efficient himself, being about the funniest man on the American stage, but he also is careful in his selec-

tion of men with his organization.

For instance, there is his publicity man, Mr. P. Hill, who has a remarkably fertile brain. It was his idea to establish radio history by having the entire show in which Ed Wynn is starring broadcast from WJZ. This marked the first broadcast of an entire musical production, as described on this page.

The experience seemed to have imbued Mr. Wynn with a creative genius that would have done credit to Marconi himself, or possibly the inventive genius was created within Mr. Hill's fertile brain-no one seems to know-at any rate it was Mr. Hill who handed me the photograph you see reproduced on this page. I turned the picture over

and noted that the caption on the rear read—"Ed Wynn, The Perfect Fool, in his radio guided car." Mr. Hill then told me:
"Yes, you see, it was this way—Ed Wynn becomes very tired in the course of the performance every night. In fact, he is utterly exhausted at its conclusion so he approach is an each of the performance with the course of the performance every night. hausted at its conclusion, so he equipped his automobile so it could be controlled by radio and each night as the tired Mr. Wynn stumbles helplessly out of the theatre stage entrance and flops on the seat of the auto, utterly exhausted, Mrs. Wynn from her home on Long Island touches the key and guides the auto containing The Perfect Fool into the garage on the estate.'

Without a smile, in fact, very seriously, I re-examined the photograph. As you can see, it showed Mr. Wynn straddling the radiator of his automobile. Just outside of the wind shield there was a small Aeriola Junior set and perpendicularly between Mr. Wynn and the receiver a spiral aerial.

"Very remarkable," I said, "quite remarkable."
"Yes, yes," Mr. Hill said enthusiastically, "yes, yes!"

I murnimed that "there seemed to be a very wonderful story here." "I should say so-a very remarkable story," interposed Mr. Hill quickly.

And there is.

This picture proves that Mr. Wynn is a good comedian.

W J Z

A Trip by Picture and Printed Word Through the Radio Corporation—Westinghouse Broadcasting Station at Newark, New Jersey

THE birthday of the now famous WJZ station was coincident with the initial use of radio in an-

ing the upper horizontal part about 200 feet above the street level. The aerial "flat top" consists of 6 wires extend-

of the General Electric Company, and J. Andrew White, Editor of The Wireless Age.

Frank Conrad of Pittsburgh, Assistant Chief Engineer, C. E. Stephens and J. A. Whaotton of the New York office, are also given credit for their efforts in earlier stages in the development of WJZ.

Hundreds of letters are received at WJZ from those who hear the concerts. These letters are used as a basis from which to work up programmes and no suggestion is overlooked. Not every suggestion is followed of course, but all receive consideration. Criticism is valued, but only on receipt of a considerable number of complaints of any particular feature is a change made. As an instance—someone wrote in protesting very vigorously against broadcasting of music composed by Germans. No attention was paid to this communication in view of the fact that popular sentiment does not reveal the same expression.

The attitude of the officials is, however, that radio belongs to the people, and that every effort be directed toward giving the people the kind of entertainment they want.

LETTER FROM CANADA

It will be of interest to reproduce herewith one of the many letters which the company received. This one is from S. H. Rushbrook, aboard the cable ship "Lord Kelvin," and was mailed from Halifax, Canada. It follows:

Halifax, Canada. It follows:

"It may be of interest to you to learn that I have been receiving your radio concerts during the evening, a distance of nearly 1,700 miles from your station.



Original Studio at WJZ. This photo shows the Kouns Sisters singing into the microphone

"My ship was stationed off the Azores for over six weeks, during November, December and January, engaged in cable repairs and, on account of this was able to stand by for you night after night at this distance. I was using the ordinary ultra-audion circuit with one step of radio amplification only, and the music the majority of the time was remarkably clear and strong."

Wireless operators aboard oceanplying vessels write that the broadcasted concerts are giving much to brighten the lonely hours spent away from shore. They send in copies of their logs and they always urge that under no circumstances should WJZ cease its efforts.

In closing this little sketch of WJZ it seems appropriate to include the communication from two wireless fans—"C. H. and H. E. H."—who felt the urge to try their hand at poetry; they prepared and sent in the following:

"Good Night, All" To W J Z

We're two poor hicks, who listen in Each night from out at Lisle; To song and story, harp and flute, And quips that make us smile. But all these things as nothing are Compared with, when we hear, Your voice across the wireless wire, Announcing, loud and clear, W J Z Good Night.

You see, we're only simple things,
So rustic and demure;
And though we have a lot to learn,
Of one thing we're quite sure.
We'd hate to miss the kick we get,
So personal, you know,
When floating through the damp night
air,

Your voice comes, soft and low, W J Z Good Night.

And so we take our pen to hand, To tell you how we feel; So lonesome and so desolate, (Ah, life's more woe than weal!) Our husbands listen, too, 'tis true, But they're of coarser clay, I do not think they get the thrill,



Station on the roof at WIZ, where the voice and masic transmitted from the studio is ERSITWOF MICHIGANIGHT.



8 P. M. RECITAL BY HELEN YORKE

NHAT was the simple announcement on the regulation program of WJZ, on a certain Sunday night not so long ago. Helen Yorke sang, and the radio audience was charmed by the clear and colorful notes of her well rounded voice.

I too listened in that night. In her singing I not only detected the charm of a skilled and trained voice, but youth as well, and I felt certain that the other listeners would feel as I, and want to meet her and know her better. So I sought her in her New York apartment where she lives with her mother.

I found youth-youth whose eyes sparkled with a native enthusiasm; youth with wholehearted craving for the beautiful and health-giving things of life; youth that despite a splendid assurance and reserve built up from a contact with the world of art, still maintained a charming and contagious unsophistication. That is the Helen Yorke you heard over the radiophone—

beautiful, young, vigorous, talented.
"Come right in," was her greeting; then, after introducing her mother, "I've just been ironing," she added with a chuckle.

"But I never knew that opera, radio, and concert stars ironed?" I said half

"What is that slang phrase?" she ruminated, and then answering herself, 'you don't know the half of it!'

Perhaps—but I know now.

A thing the public does not know about the brilliant singer is that she is thoroughly "domesticated," as she herself expresses it. When she told me she had been ironing she did not say it as some might have, merely to make an impression with the public that she was not "up stage." She really had been ironing and taking considerable enjoyment from the supposed drudgery.

Then he pivoted, grinding ment from the supposed drudgery.

The choicely furnished and appointed to the fashion of the ed in doing.

UNIVERSITY OF MICHIGAN

IN the excitement of the knowledge that I was to send my voice through the air I quite forgot about an operation I was to have in two days!" And a chuckle accompanied this charming admission

Edwin Hall, An Interviewer, Seeks

Helen Yorke

And Discovers a Young Opera Star With Three Loves—Home, Out-of-door Exercise, and the Operatic Stage

apartment of the star and her mother overlooks beautiful Central Park at 107th Street. In one corner of a living room in which you immediately feel at home, is a phonograph and, strange to say, in the entire collection of records in the Yorke household there is only one which was made by the singer herself, despite the fact that she has made very many of them and they have had an unusually heavy sale. But she is far too modest to force upon visitors her own creations.

To really commence the story of her

Folks up New England way are right proud of (1) their summer resorts (2) their Colonial history and (3) the unusually large number of prominent opera and concert artists who claim that section as their histories. their birthplace.

One of these is Helen Yorke, the brilliant young opera singer, whose home life is sketched in the accompanying article. Radio audiences are familiar with Miss Yorke's talents and every now and then when she is singing in a small town one of those who heard her over the ether waves will make himself or herself known, to her great delight.

Miss Yorke made her operatic debut with the Mercandante Opera Company in Naples, Italy, to which country she went to complete her studies. In her own country she has had important rôles with the De Feo Opera Company, in which company she is scheduled to sing this summer in Baltimore.

broadcasting on that Sunday night, it is necessary to go back about two years. She was riding on the subway one day when some very stout and heavy man apparently thought that it would be much more comfortable to rest on her foot than on the corridor of the subway floor, so he placed his elephantine pedal extremity on Miss Yorke's foot immediately over what is commonly called the hig toe.

way the old cliff dwellers used to crush grain between huge boulders. There resulted two years of much suffering and finally her physician decided that the toe must be amputated.

Just about this time her call came to broadcast from WJZ and rather than make it appear that she did not want to sing for the public, she said nothing about the necessity of her undergoing an operation two days later. The night she sang her foot pained exceedingly, but until those who listened in (and even those who were in the broadcasting studio with her that night) read these lines, will they have the faintest idea of her bravery.

"To tell the truth," she said, "in the excitement of the knowledge that I was to send my voice through the ether I quite forgot about the operation that was to take place in two days.

"I really felt terrified in a way, not in the sense of being stage frightened, because I have sung hefore audiences far too many times for that, and not in the sense of the novelty of singing into the little instrument, for the experience is very similar to recording records.

"But when you record for the phonograph and it does not please you, you can destroy it and you can keep on recording them until you get just the kind of a record you want and no one knows the difference—but when you broadcast you leave no permanent record behind: you do not get a chance to correct your errors if you have any, and you have no idea of how your audience will receive your efforts.

"You wonder if they will like it; you shudder at the thought of their turning off the instruments.

"I like to have my audience in front of me where I can see them and know whether I am holding their attention; but you have no way of doing that over the radio. All you can do is to sing and give your best efforts and hope that you made an impression on them.'

Then he pivoted, grinding his heal fro Which Miss Yorke certainly succeed-

Music By Radio Heard In Chile

A PARTY of Americans, residents of Iquique, Chile, have been given a forcible reminder that distance is no barrier to the rapid stride of radio communication.

This party of Americans, officials of the Nitrate Agencies, Ltd., were visitors aboard the Grace Line steamship Santa Luisa. While they were seated in one of the reception rooms suddenly there came to them distinctly and clear a volume of music so plain that the notes of a violin playing a solo part could be distinguished as plainly as if the artist were in an adjoining room.

Following came an operatic selection by a well known star, whose words and notes came with startling clearness through more than 4,000 miles of space—a cheering reminder of "home," of Broadway, bright lights, friends and familiar faces.

Oo! La! La!-Listen-

W IRELESS on Milady's parasol is the very latest fashion report from Paris.

A young Parisian inventor hopes shortly to enable the fashionable Parisienne when promenading the Bois de Boulogne to enjoy the strains of the orchestral music sent out by the Eiffel Tower wireless, to hear the latest scandal concerning her best friend and to receive a detailed report from her cook concerning the progress of the pot-aufeu for lunch.

This young inventor has placed the radio antennae in a parasol so that madame when expecting a commnication from home or desiring to hear a concert has only to raise her dainty parasol and "listen in."

Picks Up Radio From Philippines

THE Lamport & Holt liner Vauban, passed through 6,000 miles of unusual radio activity on the run up from Buenos Ayres.

Soon after clearing from Rio de Janeiro the ship's operators heard a series of news bulletins which were being sent out from the United States government radio station in the Philippines.

The messages, which had to do with world events, were exceptionally strong and clear, but occasionally they were jammed by interference from radio stations at San Francisco and Hawaii. They were heard at intervals until the Vauban had crossed the equator. The Vauban's operators said the static conditions in the Atlantic were exceedingly favorable for long distance transmission and there was much speculation on board as to whether the Philippine messages were coming over the continents of Africa or South America. The ship's officers estimated the shortest distance to be between 10,000 and 11,000 miles.

While the Vauban was lying in the harbor of Buenos Ayres, which is about 6,000 miles from New York, the radio operators said they read messages heing sent from New York to ships at sea and got news bulletins from the British station of Leefield at Oxford.

French Trains Get Radio

N UMEROUS disastrous accidents on French railways in the last two years, which have spread alarm among the traveling public, have caused French railway officials to experiment with radio telephones in communicating between moving trains and stations.

In recent tests carried out by the Compagnie du Nord under the direction of the French ministry of public works, experimenters succeeded in transmitting orders from different points in the station at Bourget-Triage to the switching towers up to a distance of more than 400 yards. According to reports of the United States consul at Bordeaux, portable apparatus used is described as consisting of an antenna in a frame, a commutator, a stick tipped with iron to place in the ground, and a microphone, the total weight of which was fifteen pounds. Other experiments were made between places in the station and a train moving at a speed of nineteen miles an hour. The results were satisfactory as far as hearing the message was concerned. They could be heard satisfactorily during the entire time the train remained in motion for a distance of more than ten miles, irrespective of the speed of the train.

Radio for Lonely Isle

THE Rev. Henry Martyn Rogers and his wife, British missionaries, have sailed on the Tacoma Maru from Cape Town for the lonely island, Tristan da Cunha, in the South Atlantic Ocean, 1,500 miles west of the South African coast. Mr. Rogers will take up the duties of chaplain to the 119 people of polyglot mixture who inhabit the island; his wife will interest more particularly the children.

The intense isolation of Tristan appealed to the people of Cape Town. A suggestion from the staff of the Education Department there to present a wireless set to Mr. Rogers was quickly taken up and an apparatus with a range of 1,000 to 1,500 was given him.

To Trip Motor Crooks

R ADIOPHONE will be used to trip up motor thieves.

This is the plan of John Wall, president of the Kansas Branch of the Anti Horse Thief Association.

"If we could have a radiophone comnunication between the various stations in the state," said Mr. Wall, "it would be the end of motor car stealing. By broadcasting instantaneously the information of a theft, we would have every sheriff and peace officer in the state looking for the thieves. I believe the plan has great possibilities and I am going to try to develop it to a practicable end."

With the advent of wireless comori munication many states are equipping various cities with wireless for rapid



Miss Isabelle Bennett, in Paris, demonstrates her "Wireless Parasol." All she has to UNIVERS lines Edding Edding.



has been handicapped for teachers because of the drift to the cities. But I believe that everything that it lost will be regained through the medium of the radio telephone"

Radio Is an Educational Force, Says

Dr. Nicholas Murray Butler

President Columbia University

In an Interview With Maurice Henle

ITHIN a comparatively short time two man-made inventions, first devised to entertain, then exploited and made to serve commercial purposes, have caught the attention of educators; for in them they have seen instruments which can be usefully applied in educational fields.

It has not been many years since the motion picture was discovered to be a medium to spread not only amusement and entertainment, but knowledge as well, and gradually a greater number of teachers of the more thoughtful school have introduced motion pictures to help them bring home to the pupil, more vividly than the printed word does, lessons in history and literature.

The other of the two inventions referred to is the radio telephone, and despite the fact that the possibilities of this device have only been sensed by the educator for weeks, as compared with years in the case of the motion picture, still the lesson learned from the motion picture has only served to quicken the appreciation of the possibilities of the radio telephone.

The above were impressions of Nicholas Murray Butler, President of Columbia University, as he gave them to me in an interview. Dr. Butler carries an enviable reputation not only as the executive head of one of our most famous universities, but he also is nationally known as a student of economic and political affairs of such standing that he received serious consideration as a candidate for the Republican presidential nomination at the last convention.

COMPARED WITH MOVIES

Dr. Butler maintained, throughout the interview, that the radio telephone is to be compared to the motion picture in educational fields; that what the motion picture does for the eye, radio will do for the ear; that what the motion picture will do for the eye-minded, the radio telephone will do for the earminded; that, while it is true that the

eye-minded person has a more highly developed mentality than the ear-minded person—and for that reason the motion picture probably can do more for those whose education has been developed to a more advanced stage—still it is equally true that there are many times more of the ear-minded person in the world. Consequently the value of the motion picture to the smaller group is more than offset by the fact



One of thousands of country schoolhouses about which Dr. Butler speaks

that the radio telephone will bring so much happiness and help to the greater mass of people throughout the country.

mass of people throughout the country. "Consider," said Dr. Butler, "the 'little red school house' out in the country. It has long been handicapped for teachers because of the drift to the city, but I believe that everything that it lost from this cause will be regained through the medium of the radio telephone. Scholastic isolation will be overcome

will become annexed to great centers of learning like New York or Chicago. And the big men of the world, the 'doers' of great things, will in effect become next door neighbors.

"Let us suppose—to use an example—that a man like Balfour of England comes to New York for a visit. It is quite impossible for Mr. Balfour to visit every little school house in this country. He is only permitted to speak to a fortunate few who just happen to be lucky enough to hear him.

RURAL DISTRICTS LOSE

"Those who hear him are the comparative few who have drifted from the little red school house' into the city and have grown up with it. Their children, too, are permitted to hear him because they also have been fortunate enough to grow up in the city where the higgest minds eventually come

the biggest minds eventually come.

"The people then out in the rural districts lose, and are unable to hear Mr. Balfour and must be content with the few words reproduced in daily print. Many times even the press accounts do not reach the farming regions, and then the people out there lose entirely. And many times they not only do not know what Mr. Balfour has said, but do not even dream that he has said anything at all.

"All this will be changed with the radio telephone. When Mr. Balfour speaks to an association of two or three hundred men in New York City, let us hope that his voice not only will be heard by the few hundreds who happen to be in the same room with him, but also that his voice will go through the air into every little school house in the most remote hamlet as clearly as it will go into the radio transmitter which will be placed before him on the platform.

"Although we know the motion picture is just getting started and is being used by many teachers, we on the sidelines cannot tell really just how extensively the radiophone will develop in its application to educational work; but we

minded; that, while it is true that the soon and the rural community in reality of michigan to educational work; but we Digitized by OSIC 40 UNIVERSITY OF MICHIGAN




Photo hy N. Y. Edison Co.

do know that the value of the radiophone to educational work will depend, just as the work with the motion picture does, upon the material you give.

"A motion picture production of one of Shakespeare's plays can do an amazing amount of good because it can reach so many more people, and more cheaply, than the legitimate stage play. This is putting the motion picture to a good purpose from an educational viewpoint, and I hope that the time will come when some of the large producing companies will turn some of their efforts in this direction. The same holds true of the radio telephone. It all depends on what you give them.

"We really must overhaul our methods in education. Much time is now being wasted with old worn out methods of instruction. The motion picture and the radio telephone will materially help a good teacher. It is true that the teacher is naturally conservative and that he will hesitate to use new instruments as a means of instruction. but he cannot fail to recognize the value of the radio telephone just as he gradually has acquired a sense of appreciation of the virtues of the motion

picture.

GREATER IN NUMBER

"The development along these lines really has only begun and the eye-minded person as well as the ear-minded person will in the future be acquiring his knowledge more and more through the medium of one of these two great man-made instruments.

"The radio audience will be greater in number, I believe, in an educational way than any field in which the motion picture could be used; and the value of the radio telephone will be great if the personality of the one who is speaking over it is not lost in the contact he makes. If the personality is lost in transmission via the radio telephone then the good effect will be greatly reduced, but as long as the personality of student of national politics, and his ty, of education, and of history and the speaker is not dependent upon the name always comes in for serious con-Orthon his mords are significant.

UNIVERSITY OF MICHIGAN

message for the good that it must accomplish, then the radio telephone will be an instrument for good in such a tremendous way that it is difficult for the average mind of man to conceive even of its possibilities."

The photograph you see at the top of this page is that of the Library, of Columbia University, New York. It is in this building that Dr. Butler has his office.

And it might be added that the atmosphere of his office is as quiet and subdued as the picture of the building under the spell of a Winter's moon, as you see it above.

How does the president of a gi-gantic higher institution of learn-ing shield himself from the many who would break in upon the solitude he needs in directing the affairs of the university?

It was necessary for his interviewr to send a communication to him. Then there was a lapse of a week until a message came to him via the president's personal secretary, that the interview had been granted. Off of the main office on the first floor of the Library Building is a private elevator, used exclusively for Dr. Butler and his secretary. It goes direct into the private office on the next floor, an office that is huge, airy, comfortable.

There is no one else in this office when the secretary and the interviewer emerge from the elevator. Dr. Butler is standing. Introductions, a hearty handshake from the president, and then a direct, force-ful launching into the subject in which the interviewer is interested.

Dr. Butler's opinions command a national respect—one might without fear of contradiction say international. He is one of the most eagerly sought public speakers in the United States, and the interest shown in his words would not be any more marked at a country schoolhouse gathering than it would be at the weightiest political conclave, for Dr. Butler, besides being an educator of experience, is a deep sideration by the Republican party when that worthy body is shaping the destinies of another presidential elec-

The present president of Columbia University was born in Elizabeth, N. J., on April 2, 1862, thus making him exactly sixty years of age.

He received his degree of A.B. from Columbia in 1882, his A.M. in 1883, and his Ph.D. in 1884. Throughout the history of his career one finds many instances where Dr. Butler received honors for his knowledge of philosophy.

During the latter part of 1884 and during 1885 he was a student at Berlin and Paris.

Two years after returning from Europe he married Susanna Edwards Schuyler. This was in 1887. In January 1903 his wife died, and four years later he again went to the altar, this time with Kate La Montagne.

He was made president of Columbia University in January of 1902. He also holds the presidency of Barnard College and the College of Pharmacy. He was the first president of the N. Y. Teacher's College in 1886.

Three books that he wrote are very well known. They are: "Meaning of Education," "True and False Democracy," and "The American As He Is." He has written others.

In 1888, 1904, 1912, and 1916 he was a delegate to the Republican National Convention, and in 1913 he was the Republican choice for vice president. And finally, during the most recent Republican national convention he was mentioned for president.

It can be readily seen that the man who predicts for the radio-telephone a happy future in educational fields, who believes it will be a salvation for country schoolhouses in that it will in reality annex them to big educational centers, is a student of humani-

As Aid To Business

A MERICAN business has, with its characteristic promptness, been quick to seize upon the advantages offered by radio broadcasting. Throughout the country department stores are planning to erect stations, if possible, to aid them in the problems of advertising and selling. Five hundred representatives of the National Dry Goods association considered that problem in New York some weeks ago.

However, quite apart from the retailer's point of view, which must inevitably be influenced largely by considerations of publicity quite as much as of business, certain trade organizations are using or planning to use the radio to disseminate information in the same manner as the Chicago Board of Trade is now sending out crop reports to the farmers.

As a consequence, there is now going out regularly a broadcast among members of the silk trade, giving quotations and other up-to-the-minute market information. Several other lines are using this method with more or less regularity. And the Department of Commerce is assisting by broadcasting cabled information from abroad to those interested, as for instance, a report of automobile conditions from South America to automobile manufacturers in the United States.

"Talking Movies," by Radiophone.

A DEVICE has been perfected whereby any number of motion picture theatre projection machines can be operated in synchronism with a master projection machine at the radiophone broadcasting station. This master machine itself projects a picture which furnishes cues to the actors who supply the words and sounds heard by the theatre audiences.



Frank Bacon (center) experiments with talking movies

At the theatres the master projection machine begins throwing the photoplay upon the screen at the broadcast ly than any other agency. "File on the Tribbis for the use of t ing station and simultaneously, to a radio art has reached an entire of the contract purposes.

fraction of a second, the silversheets at the various theatres are illuminated with the shadow-drama.

At the broadcasting station the movie actors re-enact the drama, speaking out their lines, word for word, but watch the film being screened by the master projector very closely in order to synchronize the spoken words with the pictures.

The first experiments took place at the Chicago studio of the Rothacker Film Co. Frank Bacon, famous as the star of "Lightnin'" took part in them.

"Appeal To Public Interest"

POSSIBILITIES of the wireless telephone as a means of appeal to public interest were demonstrated in a call sounded in behalf of the Citizen's Military Training Camps, by Major General Robert L. Bullard, commanding the Second Corps Area.

This call was broadcasted from the army wireless telephone on Bedloe's Island, where the Statue of Liberty is located. A call was sent out one evening and reached the 30,000 amateur wireless fans on the army circuit, They were requested to use ordinary telephone in acknowledging the message, it was said.

Within fifteen minutes after the call was sent out the telephone in the office of Major Harvey H. Fletcher, recruiting adjutant, began to ring. It has been ringing ever since and several hundred applications from young men to attend these camps have been * * received.

Broadcasting Stock Ouotations

I T is reported in the New York finan-cial district that a new company is being formed for the purpose of "broadcasting" stock market quotations as they come from the ticker, keeping up a steady flow of market news from the opening until the close of the session. Members of the Stock Exchange, in view of the present wording of the constitution about the use of quotations, are inclined to scoff at the proposal, but most of them admit that it is but a question of time until it will be necessary for the use of the new method in getting the financial news quickly to all parts of the country,

Storm Warning

DETECTION of approaching thunderstorms in timé to make necessary adjustments in operation of electric service is a valuable practical use of the radio, according to the report of the electrical apparatus committee before the convention of the National Electric Light Association. The radio serves also to detect defects in electrical apparatus and equipment more efficient, would result in hundreds of applica-

tical and dependable stage," the report states. "Trans-oceanic telegraphy on a basis comparable to that of the cables probably represents both the greatest investment and the most spectacular operation. The marine use of radio, including not only ship communication but also position-finding for vessels at sea, are of tremendous importance. In Europe, wireless telegraphy is coming into extensive use for inter-city communication. Some attempts in this direction have also been made in the United States.

"The broadcasting of news and weather despatches, musical and other entertainments, speeches and church services, by radio telephone is providing a valuable service to hundreds of thousands of listeners. Radio has also proved its importance as a wire line auxiliary in the railroad field. Train despatching by radio has been accomplished many times, and some farseeing railroads have installed radio equipment as part of their permanent plant." 架 號

Politics Taboo

A N insight into the future attitude of the Administration was learned when it was made known recently that plans of the National Woman's Party to broadcast speeches at the formal dedication of the party's national headquarters, the old Capitol, on Capitol Hill, were balked by Theodore Roosevelt, Acting Secretary of the Navy, who refused permission for the use of the naval radio service. Arrange-



Successful radio reception tests tempted the Lacke-wanna R.K. to install a permanent set in a buffet car

ments had been made to have the speeches broadcasted to the Pacific Coast and throughout the country.

Acting Secretary Roosevelt explained that his refusal was based on a decision that the naval radio should not be used for political purposes.

He said that if the naval radio service was placed at the disposal of the Woman's Party for the ceremonies it would set a precedent which probably

"THERE is such a thing as welding Canada and the United States even more strongly together, and I predict that the Radiophone will play its part in doing that. It will make two nations one in thought and ideals!

The beautiful and thoughtful film actress who gleaned these impressions from her first broadcasting is

Norma Shearer

and in an interview with St. John Martens this winsome Canadian girl speaks frankly

NLY two short years ago lessons occupied most of the time and attention of Norma Shearer. This was in a Montreal, Canada, high school.

Today she is rapidly gaining recognition as a motion picture actress of ability and beauty.

And in radio circles she is known as "the girl who inspired the song."

My attention was attracted toward Miss Shearer by a remark that Fred Hager, recording director of the General Phonograph Corporation chanced to make.

Besides controlling the destinies of the Okeh music records, Hager is a composer and publisher of sheet music as well, and he has to his credit, in collaboration with others, that new song-

hit "Kiss Me By Wireless."
Hager and I were journeying by boat from the Battery, in New York City, to Bedloe's Island, on which the Statue of Liberty stands majestically, and on which, too, the Signal Corps has a broadcasting station. One of his artists was to sing this night over the radio.

"Do you know how I happened to catch the idea for the song?' he asked me. And he then answered himself immediately: "It's all due to radio,and a girl named Norma Shearer.'

It seems that one night, some weeks before, Miss Shearer had been invited to the (now silent) WDY station at Roselle Park, N. J. She was asked to speak over the radiophone, and this she did to the delight of many thousands, for although her beauty and grace were lost on her audience, her voice carries that elusive something that makes it appealing.

SILENCE IN ROOM

Somewhere over on Manhattan Island Fred Hager was listening in. There was silence in the room in which sat the little group of which he was a part. And then as the sweet and musi pukind,

cal words of the star ceased, some one

sighed and remarked:
"I wonder when the time will come when you will be able to kiss the owner of a voice like that by wireless."

That gave Fred Hager his inspiration.

It gave me one.

WILL PLAY NO PART

So I sought out Miss Shearer. She was busily engaged in filming one of the series of "The Leather Pushers," the prize fight pictures released by the Universal Film Company. She is the one who takes the part of the Creole flower girl in the fifth release of the series, and in it she was co-starring with Reginald Denny.

She found time, however, for a few words on her impressions on the latest of home entertainment providers.

"Of course," she said, "radio will play no part in my profession, in my opinion. So I may regard it in a most impersonal way. I cannot conceive of anyone inventing an apparatus that will transmit motion pictures by radio. It seems too ridiculous to even talk

"But when we regard it in the light of its own limitations and in its own special sphere, it does command 'respect' to say the least. Everyone tells you. I suppose, that it strikes them as being 'wonderful,' 'marvelous' and all that. Well, it is all that to me, and something more.

"You know I am a Canadian. Born and raised up there, and it occupies the same warm soot in my heart as this big open hearted country does. I am thinking of the two, as two nations side by side. The ideals of the peoples of both are too nearly alike to provoke any serious quarrels. We might say there are not two nations, but one,one big country with a single altruistic aim, to live in peace and to constantly improve the condition and life of man



"There has been no quarrel, however slight, between these two countries for a long time. I don't think there ever will be one. It would be more like civil war. But what I am driving at is this; whereas we two, Canada and the United States, are bound together in such strong ties that we do not even have to fortify the border, there is such a thing as being welded even more tightly together. This is constantly happening. And one of the biggest factors in the future to accomplish this all important mission will be the radio telephone.

"Radio will be the telephone girl, as it were, between the Voice of America, and the Voice of Canada."

A CANADIAN GIRL

And having rid herself of these rather serious bits of contemplative research, the star smiled once more. bid me a dainty goodbye and went back to her work before the camera.

Miss Shearer came to New York from Montreal about two years ago. Her first engagements consisted of small parts in the Vitagraph and Selznick Studios. Her work attracted the attention of other producers and in 1921 she played a leading ingenue role in "The Stealers." In this picture she shared honors with the veteran actor, William S. Tooker. Since then Miss Shearer has had prominent parts in productions, among which are "The Man Who Paid." "The Trial of the onstantly Law," and "Channing of the North-of man Orwest" when she played opposite Eugene O'Brien MICHIGAN

What Newspaper Editors Say

Press of the Country Warns Against Investing in Unknown, "Fly-By-Night" Radio Companies

NY phase of industry that grows to huge proportions in a short time, is bound, according to the sentiment of the press of the country, to attract undesirables. Such a thing, newspaper editors go on to say, is what might happen-in some cases has happened-to radio.

They warn prospective radio equipment buyers against the mushroom manufacturer, he who springs into being with the rise of the sun and melts into invisibility with the coming of darkness. They tell the people to deal with recognized, established organizations, those that can be trusted, those that know radio, and that in reality have been the very foundation stones of radio development in this country.

The New York Evening Mail has picked up its war-club against all who would fraudulently sell equipment, and editorially it is hammering repeatedly in this vein. This newspaper tells of an individual it has heard about who is privately selling vacuum tubes, which it calls "bootleg."

It goes on to say in this regard:

SH-H-H-H-H! Has the vacuum tube bootlegger buttonholed you? Watch for him in the alleys and dark corners. He will find you. "Own a radio?" he will whisper. If you say yes, he will pull a small tube out of his pocket, look about cautiously, and hand it to you and say: "Best vacuum tube on the market. You can have it for \$3.50. Smuggled in from North Borneo by a friend of mine. Honest."

The bootleg vacuum tube is being manufactured "somewhere in the United States." It has been said that it functions beautifully, although its parentage is very doubtful at this time. No doubt the vacuum tube bootlegger is enjoying brisk business.

The same newspaper in the same issue warns the people against investing without fully investigating, in fly-bynight radio companies that have recently been organized. It says:

NEWEST HOBBY

There is a new indoor sport. It is that of forming radio companies. Each week develops a new group. Ninety per cent. of them have the popular Delaware Charter.

It has been said that when Greek meets Greek they start a restaurant. when promoter meets promoter they start a radio corporation. During the past week the writer saw several notices of incorporations that mentioned such ambitious figures as ten, fifteen or twenty millions. What is ten or fifteen millions? Nothing in the life of a good promoter.

Tons and tons of stock promotion litera-

ture are being dropped in the mail daily.

Shares are selling for a few cents, so that "nobody can afford to miss this golden op-

The editor warns his readers to investigate the claims of some of these new corporations very carefully before investing money in any of the stock.

Some people get unduly excited when they see a few patent papers. The patent is the most important weapon of the pro-moter. It gives him something convincing to talk about. And, then, so many people believe that a patent, simply because it is a patent, must be a very valuable thing. It is interesting to know that 75 per cent. of the patent claims allowed by the United States patent office cover worthless devices. The patent office has no control over this matter.

If you have money to invest in radio, proceed cautiously. If you are not sure, ask a friend who knows something about radio to help you reach a decision.

A THORNY PATH

Calling the path of radio a thorny one and philosophically musing that the development of invention is not without attending evils, the Bridgeport, (Conn.) Post harkens to the trials of Fulton's steamboat which to many was a "smoking terror." The newspaper says editorially:

The path of science is a thorny one, and the development of inventions is not with-out evils. Fulton's steamboat was a "smok-ing terror," the railroad for years was bitterly fought by rustics because the trains scared the cows; the automobile was hooted and jeered at, and condemned because it scared the horses and crept up on unsuspecting pedestrians. But how indispensable all of them are today! The development of the radio telephone has been marked by various difficulties and objections, most of which are technical and confined to the users of the radio, but one instance of an effect elsewhere is seen in Hartford, where the Southern New England Telephone Company has been bothered by the theft of telephone receivers and mouthpieces. The thievery is laid to youthful radio experimenters, who lack the resources to buy apparatus, but not the ingenuity to acquire them otherwise. The situation has resulted in some inconvenience to users of public telephones in the capital city.

What the Hartford wireless amateurs need is more education,-scientific, as well as moral. For the joke of it all is, that a regular telephone receiver is useless for wireless work, being attuned to a current much stronger than that which actuates the re-ceiver in a wireless outfit. Bridgeport wireless amateurs are too well aware of this fact, we are sure, to be even tempted. They wouldn't yield to the temptation, in any case.

All of the newspaper editors look kindly upon radio and every editorial is constructive in its application. They contend that all that radio is and hopes out e

to be will rest just as it has in the past, with the established, recognized, "on the level," companies.

The united opinion is that if any major evils grow out of the radio situation they will lie entirely within the possibility of everyone wanting to "crowd the air." They are simply reflecting the attitude of the public in general and the Simon-pure amateur in particular in expressing pleasure at the announced governmental regulation for the control of the air.

The New York Herald wants proper protection for users. "Radio provides so much entertainment and pleasure to so many persons, old and young," that paper says, "that its development must be encouraged in every way and one of these ways is to protect the art from abuse by ignorant persons."

Looking into the future The Champaign News-Gazette says: "So far the wireless sends only sound and electric waves. Next discovery will be a way to send sight waves through the air. Then you'll look into a glass on your wireless receiver and see what's happening thousands of miles away.'

"We greet with pleasure every new success," says The Brooklyn Eagle, "and the impression that radio telephony has come to stay is fast becoming universal."

NOT ENTIRELY FREE

"We may retain the phrase 'free as air' in which there will always be truth," says The New York Tribune. "but we must realize that use of the air for some purposes can no longer be entirely free.

The Desert News of Salt Lake also believes that individual wireless phones will be worked out. "What man can imagine he can do," it cites, and "therefore while the project may seem visionary, calling it perfectly hopeless seems like taking a chance on being regarded as antique and reactionary by a generation that is to come.'

With proper development of the radio phone The Lincoln Star believes that "communities and people will be knitted more closely together than ever before and the line which separates rural and urban districts will be wiped out entirely."

Digitized by GOOSIC

⁴⁴ UNIVERSITY OF MICHIGAN

Battling With The Bahama Pirates

G. N. Robinson, Wireless Operator Aboard the "Joachim," Tells of His Experience Back in 1911, When that Vessel Went Aground During a Storm

NY wireless operator can give you a definition of the word "adventure" that can be found in no dictionary. Some time within the life story of the majority of that small group of hardy young Americans a page of the ship's log must tell the story of a successful—or perhaps it was not successful—battle against unequal odds, and in the face of despair.

So that after all the story of the adventure of G. N. Robinson, when he was radio operator on the *Joachim*, just eleven years ago, is only one of a long list; each one filled with thrills and excitement.

Robinson has always liked that voyage on the Hamburg-American Line vessel which ended with a wreck off the shores of an island in the West Indies, an adventure with pirates and a Christmas and New Year's on a vessel that was stranded more than a thousand miles away from home.


"I would not have missed it for anything on earth," he has said repeatedly, "but I was not exactly eager to repeat the experience—at least, not right away."

Among the passengers on the Joachim when it left its pier in New York was William Jennings Bryan, at that time Secretary of State. He was bound for Panama. Robinson took extra precautions in seeing that the apparatus was in good condition because he knew that with the Secretary of State on board the traffic his ship would have to carry might be unusually heavy.

No sooner had the vessel left the harbor than the big spreader with its four wires crashed to the deck, barely missing one of the passengers. It took two hours and the assistance of the chief officer and ten deck hands to untangle the wires, splice the leads in several places and improvise a bridle.

"In those days" Robinson said, "the greater part of wireless communication took place between land stations and the ships off shore yet it was customary for the old station at 42 Broadway, New York City, to communicate with craft one or two thousand miles away."

It was on the third day out that Robinson began to experience trouble with static. So marked was the static that he could not even hear the high power station at Key West, Florida, but later in the day he succeeded in working the



steamship Zacapa, one of the United Fruit Company's boats and he gave her most of his traffic.

The Joachim was due to sight Watling Island, San Salvador, that night, the 21st of November, 1911. When Watling Island failed to make its appearance, however, Captain Fey ordered that the vessel steam at one-half speed and that a sharp lookout be kept. At four o'clock that morning, Robinson was aroused from his slumber by a terrific impact as though the vessel had been struck a blow and he no sooner was on his feet than he heard the Captain pounding on his door and calling him to stand by. The vessel was aground. The Captain ordered Robinson to call for help. Robinson despaired of picking up anyone. The nearest station was Guantanamo, five hundred miles away in one direction, and in the other direction, Key West, three hundred miles more distant than Guantanamo. New York, thought Robinson, was out of the question.

He started his motor and sent out the SOS call for about two minutes. He feared that the crystal of his set was out of adjustment from the shock when the vessel went aground. His fears were multiplied when he realized that he had a patched-up aerial. He repeated several times the message given him by Captain Fey and then signed off and he could hardly control his relief when, his motor having stopped, he heard Operator Charley Haynes in New York City giving him an O.K. It was through Haynes that the Navy

Department and the Revenue Cutter Service were advised of the vessel's plight and the dispatching of relief was a matter of minutes.

Robinson always had admired, he says, the calm bearing of William Jennings Bryan during the possible peril. Bryan was even cheerful, he says, and most of his time was occupied by cheering up the other passengers. Robinson recalls that he wrote a letter to his brother which was transmitted to Key West. He was ordered to leave the Joachim in the first boat when the transfer of passengers began, in order that he might tell the full story to the operator of the rescuing ship. This was shortly after the Seguranca had appeared to start the work of rescue. When the small boat reached the Seguranca and Robinson had told his story to Operator Bernstein, to be relayed to New York, he returned to the stranded boat along with other members of the crew.

The adventure was not to be closed even with the rescue of the passengers and the transfer of the baggage to another vessel. A group of natives, known as "Bahama pirates" tried to board the stranded boat and steal part of the cargo. Several shots had to be fired in an attempt to frighten the natives, but they persisted in advancing. The arrival of the United States cruiser, North Carolina, and the revenue cutter, Algonquin, frightened the would-be pirates, but the natives even overcame their fear of these two government boats and returned to the vicinity of the stranded Joachim.

A case of explosives was hurled overboard with some more less valuable cargo. One of the natives, anxious to open the case, struck it with an axe and the explosion that resulted sent many of the pirates into the land from which no traveler has ever returned.

For three days the *Joachim* was unable to move because of the rough sea but at last the waters became calm. However, the vessel was not floated until the middle of January and a few weeks later it started for New York under its own steam. A severe storm was encountered and the journey was very rough but the vessel came through safely and Robinson says that the good old skyline of little old New York was the best little sight he had ever seen.


There Is No Height to Which the Cartoonist's

THE LODGE MEETING OF THE FUTURE




-N. Y. Mall


IT HAPPENS IN THE BEST REGULATED FAMILIES



-Providence Journal

Imagination Will Not Soar---Radio Gets Its Share





FRECKLES AND HIS FRIENDS



GETTING SMALLER EVERY DAY



Digitized by Google

HOME TEAM PLAYS OUTA' TOWN



Original from UNIVERSITY OF MICHIGAN

Principal Broadcasting Stations

River Steamer Uses Radio

THE "Island Queen" an Ohio River steamer equipped with one of the first wireless outfits on a river steamboat, was utilized by the Junior Chamber of Commerce of Cincinnati for the organization's second annual boat ride.

Doomed to Refusal

THE growing popularity and use of the radiophone has brought added troubles to the White House. dent Harding has been literally deluged with requests from all parts of the country and all kinds of organizations to deliver to them, speeches or messages by radiophone. He has been beseeched to do everything from opening church bazaars to addressing a few words to national conventions of various kinds. The President, however, has decided to play no favorites by refusing to start any such practice. For that reason, all such invitations are doomed in advance to refusal at the White House,

Radio Pal On 3,000-Mile Hike

NOVEL method of testing the reaction of people throughout the country to radio broadcasting has been undertaken by Jean Murray Bang, a young writer who is starting on a 3,000 mile hike from New York to the Pacific coast. Mrs. Bang and her husband plan to carry a small portable receiving set with them, and to listen in on many curious happenings on the way.

Hunt Thieves By Radio

DETAILS of a daring \$2000 daylight robbery in the store of the Central Lock and Electric Company, Philadelphia, were broadcasted by radio by the proprietor, Earl E. Saeger. 'Such occurrences should be given

the greatest possible publicity," Saeger said. "The thieves leisurely opened packages, rifled drawers and tore the place inside out-and they got away with their booty."



New Jersey Police Equipped with Machine Gun and Radio Outfit

Principal Broadcasting Stations KYW—360 Maters. Daily, 8 P.M. Central time, 9 P.M. enasters time. Westingheuse Station located at Chicage. III. KDKA—360 meters. Daily, 8 to 10 P.M. Westlegheuse Station le-stad at East Pittshurgh. BEZ—360 meters. Daily, 8 to 10 P.M. Westlegheuse Station le-stad at East Pittshurgh. BEZ—360 meters. Evenings. American Radio and Research Carpuration station lecated at Medford Hillside. Mess. WGY—360 meters. Tuesdays. Thursdays and Fridays. 7 P. M. General Electric Co. WIZ—Station tecated at Scheechedy, N. Y. Station tecated at Scheechedy, N. Y. WYP—1450 meters. Evenings. 9 to 9:55 c'eleck, except Sundays and Helidays. Sienal Cerps, Sudles's Island. New York Harber. WY—360 meters. Daily, The Detreit News. Dafreit, Mich. KYJ—Lee J. Meyberg Co., Lee Angeles, Cal. KDN—Lee J. Meyberg Co., San Francisce, Cal. KDR—Lee J. Meyberg Co., Page Rings WGR—Fedoral Telephone & Telegraph Co., Buffale, N. Y.

fale, N. Y.

WOK—Arkansas Light & Pewer Co., Pine Bluff,
Ark.

WLB—Crasley Mrs. Co., Cincinnati, Ohio, WOC—Palmer School of Chirapractic, Dayanpert,

WLB—University of Minnesets, Missessells, Miss.

Stations Broadcasting Music and Speech on 360 Meters

Additional list to these previously published is THE WIRELESS AGE KOPT Southern Ricetrical Co.

	Condition wheether Co is Diego, Call
KGG	Hallock & Watson Radio Service Portland, Ore
KHD	C. F. Aldrich Marble & Orenita Co.,
	Colorado Springs, Colo
KNI	T W Smith English Cold
KNN	T. W. SmithEureks, Calif
KNT	Bullock'sLos Angeles, Call
KOJ	North Coast Products Co Aberdeen, Wash
	University of Nevada
KPO	Hale Brothers San Francisco Calif
KQY	Stubbs Electric Co
KRE	Maxwell Electric Co Berkeley, Ca is
Kac	O. A. Hale & Co San Jose, Calif
KSD	Post Dispatch
KŠL	The Emportum San Francisco, Call
KBS	Prest & Dean Badlo Research Lab.
N GG	
	Long Beach, Call
KTW	First Presbyterian Church Seattle, Wast
KUS	City Dye Works & Laundry Co.,
	Los Angelos, Calif
KUY	Coast Radio Co Del Monte, Calli
KWH	Lee Angeles Promines Carlo Call
KXD	Los Angeles Examiner Los Angeles, Calif
ĤŶŠ	Herald Publishing Co Modesto, Calif
	Braun Corporation Log Angeles, Colli
KYF	Thearle Music Co
KYS	Willard P. Hawley, Jr Portland, Oreg
KZC	Public Market & Market Stores Co
	Seattle, Wash
Kzi	Irving & Conner Los Angeles Calli

Irving S. Cooper Los Angeles, Calif. Preston D. Allen Oakland, Calif. The Deserve News Sait Lake City, Utah Timas Picayune Niw Orleans, Ia. St. Louis Chamber of Commerce. St. Louis Mo. Inion Stock Yards & Transit Co. Chicago, Ili. Elliott Electric Co. Shreveport, La. Commonwealth Electric Co. St. Paul, Minn. Eastern Radio Institute Boston, Mass. Glambel Brothers Milwaukee, Wisc. Minnesota Tribus Co. Anderson-Bemish Co. Minnespoits, Minn.

WAAM WAAN WAAD WAAP WAAQ

WAAS WAAV WAAX WAAX WAAZ WAAZ WAAZ

Georgia Radio Co. Becatur, Ga. Athens Radio Co. Decatur, Ga. Athens Radio Co. Athens Onto Omaha Orain Exchange Omeha. Nebr. Radio Service Corp. Co. Crafton, Pa. Yahrling-Raynor Plano Co. Youngstown, Ohio Holliater-Miller Motor Co. Emporia, Kans. Midland Refining Co. El Dorado, Kans. Midland Refining Co. El Dorado, Kans. Midland Refining Co. El Dorado, Kans. Midland Ferting Co. El Dorado, Kans. Middland Frinting Co. Minneapolis, Minn. Andrew J. Pottar. Syracuse. N. Y. Starling Electric Co. and Journal Printing Co. Minneapolis, Minn. Bradley Polytechnic Institute. Peoria III. Fred M. Middlaton Morristown, N. J. Dlamond State Fibre Co. Bridgeport, Pa. Dlamond State Fibre Co. Minneapolis, Minn. Marshall-Gerten Co. Minneapolis, Minn. Mirahall-Gerten Co. Toledo, Ohio I. B. Remyson. Co. Minneapolis, Minn. Marshall-Gerten Co. Toledo, Ohio I. B. Remyson. Co. Minneapolis, Minn. Paterson, R. J. Arrison Minne Carter Publishing Co. Fort Worth, Tst. Myron L. Harmon South Rend, Ind.

Myron L. Harmon. South Bend, Ind.
Republican Puhlishing Co. Hamilton, Ohlo
Erner & Hopkins Co. Columbus, Ohlo
Marietta College. Marietta, Ohlo
John H. Sienner, Jr. Wilkea-Barre, Pa.
American Telephone & Telegraph Co.
New York, N. Y.

Times Dispatch Publishing Co. Richmond, Vs.
T. & H. Radio Co. . Anthony, Kans.
D. W. May (Inc.)... Newark, N. J.
Bouthern Radio Corp... Charlotte, N. J.
Bouthern Radio Corp... Charlotte, N. J.
Brieffler Co. . Minneapole Minneapole
Line Dispatch Co. . Minneapole
Line Corp... Charlotte, N. J.
Luis Corp... Austin, Tex.
Clark University . Worcester, Mass.
John O. Yeiser, Jr. . Omaha, Nebr.
James L. Bush. . Tuscola, Ill.
Benwood Co. . St. Louis, Mo.
Midland Refining Co. . Tuisa, Okla.
Hurlburt-Still Electrical Co. . Houston Tex.
St. Louis University . St. Louis, Mo.
Cosradio Co. . Wichita Kana.
Strawbridge & Clothler . Philisdeiphla, Pa.

May Revise Fire Code

WARNING that the fire insurance regulations governing the installation of radio apparatus are to be changed, has been served in a statement issued by the Bureau of Standards of the Department of Commerce.

The statement calls attention to the forthcoming revision of the regulations in connection with the "hooking-up" of radio equipment and warns that the users of the radio telephone may without notice find the rates on their properties raised or insurance altogether refused them.

There is in prospect a revision of the National Electrical (Fire) Code, and in connection with this revision a change in Rule 86 of the Code which hitherto has governed radio installations has been decided upon. The actual change is now under consideration by the National Board of Fire Underwriters.

The Bureau of Standards, which has become a clearing house for radio activities, inventions and improvements, of a technical character, has prepared a circular containing tentative insurance requirements which have been suggested for adoption. It will probably be several months before the definite requirements are decided upon.

. He's Hundred Years Old, But Wants Radio

THOMAS JOSEPH WEST, of Wheatley Hills, L. I., who celebrated his hundreth birthday recently, is planning to install a radio outfit. He considers the radio telephone the greatest of modern inventions.

Coney Island Novelty

UNA PARK, Coney Island, New York, has a receiving station on the battleship Recruit, which formerly stood in Union Square. This land dreadnought has been reassembled and placed at Luna, where it is called the Radio Ship. In addition to the receiving station there will be demonstrations aboard the ship of E. F. Glavin's radio controlled torpedo automobile, in charge of the inventor.

Radio Supplants Pigeon

RADIO telephony has practically eliminated the homing pigeon as a message carrier. During the war both the army and the navy developed the breed to the highest degree. The war left the navy with hundreds of pigeons for which it had no use.

Recently it was decided to get rid of the surplus birds, but not a single bid was received. Officials expressed the opinion that the development of the radio telephone has progressed sufficiently to monopolize the field occupied

by the pigeons.

Dear Mr. and Mrs. Radio:

"Just a Line to Tell You——"

What Are Your Thoughts as You Listen In? No Two Impressions Are Alike Anymore Than the Impressions Left by Two Fingerprints of Different Persons. Letters are Pouring in From the Radio Fans and a Few of the Thousands are Printed Below

"S.S. W. B. KEANE," SAVANNAH, GA.

Am taking this opportunity to express my sincere thanks for the very pleasant evening afforded us by your radiophone concert.

It is not a report of distance heard, that I have to report, but the fact that it was the right thing at the right time. You see we left New York City to go to Greeneville to get water, then proceeded to sea, but after taking water, the Captain decided it was too hazy to go out and so we tied up at the coal companies dock for the night.

That place is so far from civilization that there was not much use going ashore, so after tuning at random for a while, waiting for N A A, you commenced your concert and it was a most welcome surprise, to say the least.

The reception was made with a Marconi 106-B tuner and carborundum crystal, but we enjoyed it as much as if the performance were taking place right in the shack.

GEORGE EYTH, Radio Operator

NEW YORK CITY

Please keep up the stories of the operas. I may have missed some, but if you have not already given them, I hope you will let us hear the stories of the rest of the Puccini operas, also Il Trovatore and Traviata. Would it be possible to give us the Gilbert and Sullivan light operas and others of the same type, such as Robin Hood, Erminie and The Gondoliers?



I do not want to hear any of the modern musical comedies reproduced, but the Mikado, Iolanthe and the rest of the Gilbert and Sullivans will give us delightful evenings. I should not think that the heavy German operas were susceptible of such treatment.

FLOYD R. Du Bois

NEW CANAAN, CONN.

We have listened to your concerts with a great deal of real enjoyment. When I say "we" I mean the whole darned family, Mr. and Mrs., and the little Darns. The only objection I have to your concerts is that if I have been out for the evening and come home in time I sit up so late listening in.

And believe me, I am interested when I do that. I do not know who the operators are who broadcast but I suggest that if they ever run out of work that they go on the stage. I enjoy them as much as the concert.

There is a great deal of interest being taken in wireless in this section. Not only the boys but men of fifty are putting them in..

WALTER K. GOODHUE

Send your impressions in the form of a letter to The Wireless Age. Be sure to tell about your more interesting and unusual experiences. Write on one side of the paper, not over 300 words. Address them to Letter Editor, Wireless Age, 326 Broadway, New York City.

MACHIAS, MAINE.

I listened in last night and thought that you might like to know that you were heard in Machias. This town is in the eastern part of Maine and is about 30 miles from the Canadian border. The voice was distorted at times but the music came in very well. I think that with a better tuner the voice would have been good at all times. I was using one bulb for receiving at the time in connection with a home made short-wave set.

CHARLES E. HALEY.

ASHLAND, KENTUCKY.

Last night at about 8:30 I heard your station with such clarity it could be heard 200 feet from the phones. I never expect to hear anything to compare with it for loudness and clearness. I had a large crowd listening in on it and it certainly has popularized radio in this town of 8,000 people.

EDMUND THOMAS.

NORTH SYDNEY, N. S.

The evening was particularly good when selections including Mendelsohn's "Spring Song," Rubinstein's "Romance," "The Lost Chord," and one of Beethoven's Masterpieces were transmitted.



When Miss Potter the pianist called out "How do you do everybody" and "Hello Fellows!" her voice was transmitted perfectly and was far clearer than your announcer's voice at this distance. This work was all done on one tube as only on Sunday evenings, when the nearby cable station is slack, can I use my two step amplifier.

In those few opportunities, your concerts are loud enough to use the loud speaker. I have been getting these concerts now for the past couple of months. They rate 100 per cent. with

ARNOLD EDWARD,

President, Cape Breton Amateur Radio Association.

DETROIT, MICHIGAN.

I have been getting your broadcasting with fine strength in signals and very good values; the speaking voice is better than music.

Thursday night I will be listening in at eleven p. m. with a little bit different hook-up (I cannot say in advance that it will be better), and I wish you could give me a piano solo because your methods of putting it out is giving better values and signal strength to me here than I have heard from such a distance.

I will have an important Washington official present with the object of acquainting him with the need of broadening the field of general use of radio. I enjoyed your acknowledgment of letters and noted your comment on mine.

HENRY B. JOY.

Digitized by $Googl^{49}_{e}$

Original from UNIVERSITY OF MICHIGAN



When Waves Ether Run

Choosing a Radio Editor in the Office of The Daily Blah

Quite A Task

By Henn Lee

T was 9 A. M. Toward the editor's front office trooped the various subeditors for the daily conference. The staff met each morning to discuss general office routine. Usually the meetings lasted only five minutes.

"I think we ought to have a wireless editor," began the city editor, in a tone that implied he expected opposition. "This here radio thing has grown pret-ty big. What do you say, Bill?" addressing the editor. (In a small town they call each other by their first

"I think so too, Joe," replied Bill. "I don't know what it's all about, but I think we ought to have one, just the

"Who'll we get?"

"Oh, let one of the boys on the staff handle it. Find one that knows something about wireless.'

Bald Jack, the grizzly managing editor, had been listening intently, his lean face cocked on one side like a wampus feline listening for the call of its mate.

"I think I could get one of my children to fill the job," he suggested.
"Which one?" spoke up the dapper

young telegraph editor who was always kidding Bald Jack about the numerical abundance of his offspring, "or will you have to select him at random, not knowing them apart?"

"Anyone of them will do," retorted Baldy. "Even my youngest."

"What's his name?" querried the telegraph editor sarcastically.

"Why--why--er--let's see. Clarence, Sid, Edgar, Henry, Alan, Jim, George, John-let's see it must be Sid. Yes. yes, it is Sid.'

"I think we had better get one of the boys on the staff to handle it"

broke in the editor, "you find out who knows anything about wireless, Joe. Meeting's over.

They broke up, and the city editor went back to his desk, scratching his neck perplexedly. It was a habit with

He cast his newsy eyes over the assortment of reporters in the city room.

His glance rested on the star reporter and he called that individual. The star got up, being careful, however, to rescue his inseparable cigar stub from the desk ledge. He ambled over.

"What do you know about wire-

less?" asked the city editor.

"I've had no experience," replied the star. "Once I bought some stock on a tip. The tip wasn't so good. So the next day I hustled over to the brokerage office to order the stock sold. It was raining fiercely that day and the wind was blowing something awful. I noticed the broker was excited. I told him to sell my stock, but he only threw his hands above his head madly, and yelled that the wires were down and that they were wire-less! So he couldn't sell my stock and I had to eat over at Max's for a week."

"You don't qualify," decided the city editor. "Your experience was thorough :

NOTHING BUT SILENCE



-Dayton (O.) News.

as far as it went, but it didn't go far enough. Say Rosy!" he called to a tall, good looking chap who was pass-

Rosy was the artist. He was a good natured, ruddy-faced Irishman named Kelly. Besides being really one of the best sketch artists in the business, he knew a news item, and during spare time he often wrote for the paper.

"Yes," answered Rosy, pulling up short like a carriage horse.

"What do you know about wireless?" asked the city editor.

"I know what an antenna is," replied Rosy cheerfully, "but that is about all."
"A what?" asked the city editor.

"How do you come to know that?"

"Well, you see it was this way," said "I went to Rosy stroking his chin. New York once on a visit. I wanted to sketch a bird's eye view of the city. and decided that the roof of an uptown hotel would be as good a place as any to see it from. So a party of us went up. There was an antenna on the roof, and Violet, who was along with the party, knew something about wireless, and explained it to us. It was attached to a water tank or something."

"I thought about making you Radio Editor," said Joe, "but after that enlightening description of an antenna I've decided to give you a late assignwill be in town tonight, Meet her in the lobby of the hotel at six o'clock and get a sketch and an interview. Oh. inent. Clara Belle Woods, the actress.

"Cy," he said when the youngest reporter reached him, "we have to have a Radio Editor, and I'm thinking about letting you stop writing about government securities and giving you a chance at radio. Know anything about it? Billy over there can take over the government security stories. It's not such a stiff assignment.

Now Cy was a wide-awake youngster, whose future promised much, but he confessed that while he was very friendly with Sadie O'Grady, he didn't even have a speaking acquaintance with Radi O'Grady.

The crowning virtue of city editors

Original from Digitized by GOOGIC UNIVERSITY OF MICHIGAN



There's Humor And t h e 1 n

is persistence and Joe was the most persistently efficient city editor I've ever met. Do you know how he finally got a Radio Editor? No? Well, sir, I wish you did, so you could let me know. I never have been able to find out, but The Daily Blah has one and he's living up to the good reputation to the rest of the Blah staff.

Airedale terrier in Lexington, Ky., heard his owner at Pittsburgh, Pa., call him by radio.—Headline.

Probably the same dog we've seen listening for his master's voice all these years.

A Radio Ballad

In the Wilkesbarre (Pa) Leader Sadie O'Grady and Timothy Brady Sure were an up-to-date pair; She was a pretty and witty young lady, He was a lad debonair. They were a couple of radio sharks,

So when they'd part for a while Tim would express his concluding re-

After this manner and style:

"Sadie O'Grady, Oh Ring me by radio, Call me up often, my own; You are my lady, Oh Sadie O'Grady, Oh Ring me by radiophone!"

But Sadie would say,
"Sure your nerve you are bringing
To ask me to call you. For shame! If anyone's gonna be radio-ringing It's you should be doing the same! I'll be at home in the evening, my dear. Patiently lingering there; You can be sure I'll be waiting to hear When you call up through the air;

Timothy Brady, Oh Ring up your Sadie; Oh Call me by radio often, my own! Bright days or shady, Oh I'll be your lady O, If you'll just call me, Oh Timothy Brady O, Call me by radiophone!"

(Copyright, 1922, N. E. A. Service.)

Sweet Radiogrady

By NEAL R. O'HARA Copyright, 1922, (New York Evening World) by Press Publishing Co.

RADIO NOTES

Clarence Glickstein of Perth Amboy writes in to say that he is using a wrecked flivver as an aerial and getting good results. The flivver landed in a tree top by accident and Mr. Glickstein was quick to act and string wires with good effect. The reports that his radioford now has range of 180 miles, without gasoline. It catches every vibration between Pittsburgh and Newark, even including rough roads and detours.

In Brooklyn, 218 home brewers have converted their stills into radio outfits. They are trying to catch Milwaukee.

WHAT TO HEAR TODAY

F O B (Detroit)—8:00 a. m. fight returns from Chicago Grand Opera Company. 8:30 a. m., serifon, "Where Do Buttons Come From?" by Rev. Jasper G. Hoodick of Ocean view, Kan. 8:45 a. m., bedtime story for night watchman.

HOW TO KEEP A COOK IN THE COUNTRY



-N. Y. Globe.

Wise Crack-Les

Readers are urged to send in their Wise Crack-les on Radio. Let 'em come, all you humorists.

It is going to be embarrassing if the collection agencies start a broadcasting station on a popular wave length. Imagine this:—"If John Smith doesn't pay up we are going to announce his address!"—N. Y. Telegram.

Mr, and Mrs. Wayne Radio of Chicago have taken apartments in the Hotel Browning. Mrs. Radio before her marriage last week was Miss Margurite Rudd of Big Rapids, and Mr. Radio was formerly of Ironwood.— Grand Rapids News.

Bed-time stories and sermons are being sent out by radio. Be careful you don't get them mixed.-Laurence, (Mass.) Eagle.

New Yorkers are more interested in the length of a crime wave than an ether wave.

Nice things about broadcasting political speeches by radio is you don't have to listen to them.—Harrisburg (Pa.) Patriot.

Radio fan claiming he uses his hair for an aerial is probably talking through his hat. - Valparaiso (Ind.) Messenger.

The humorist who said that with all the static in the air this summer, the most popular call would be BVD is no mean student of human nature.

I wish to sell my radio set. What would you suggest?

A.—Take the box, remove all the trimmings, cut a hole in one side, put in two boxes of polish, two brushes, one yard cloth. You will then have a first-class shoe-shine box.—Phillips in

N. Y. Globe. Original from UNIVERSITY OF MICHIGAN

WORLD WIDE WIRELESS

Paris Police Plan Extensive Use of Radio

WIRELESS telephony and airplanes gave Paris the quietest May Day in history, enabling police groups to be shifted quickly to points wherever manifestations seemed to be concentrating. As a result, only a few insignificant street fights followed the annual labor reunion in the Federation's Headquarters, with no serious injuries.

Throughout the afternoon three airplanes hovered over the city and its suburbs, in wireless telephone and telegraph communication with the Prefecture of Police and the Place de la Republique, whence police maneuvers

always are directed.

For several weeks Chief of Police Leuillier has been experimenting with the use of wireless. Today he expressed the fullest confidence that in less than a month every station would be equipped with the necessary sending and receiving apparatus, while automobile patrols, similarly equipped would visit the more populous districts day and night. It is estimated that this will enable the city materially to decrease the present police force.

World Radio Meeting Planned

PLANS are being made for a meeting this summer, probably in July, of the International Union for Scientific Radio Telegraphy, which will bring together at Brussels, leading radio experts of the nations of the world. Scientific questions and co-operation between the research activities of different countries will be considered.

Dr. L. W. Austin, head of the United States Naval radio research section and vice-president of the International union, will be one of the American delegates.

Directs Bread Deliveries

THE General Baking Company has equipped its delivery trucks and wagons with radio receiving sets and deliveries of late orders are made in accordance with instructions transmitted by radiophone from its offices.

Navy's Radio Repair Ship Sails

THE Gold Star, the Navy's first radio repair ship, steamed out of Hampton Roads, Norfolk, Va., April 10, for the Pacific Coast, where she will fur-

nish supplies and transportation to the Navy's eight radio stations and two radio compass stations in Alaska.

Named for the mothers of the men lost in the service during the World War, she is equipped with all sorts of radio apparatus, spare parts, and supplies, and carries a crew of expert repair and equipment men, capable of erecting a complete station or adjusting a small receiving set. The Gold Star, formerly a Shipping Board vessel, is



May 1 in Paris is usually marked by riots, but this year the Paris police controlled the situation with the help of radiophone-equipped motor trucks

a 7,420-ton-ship, carrying a complement. of 300 officers and men, under the command of Lt. Commander J. C. Katter-

The Navy is operating traffic stations in Alaska at St. George, St. Paul, Dutch Harbor, Kodiak, Seward, Cordova, Juneau and Ketchikan. Two compass stations are also located at Cape Hinchinbrook and Soapstone Point. These stations form a chain of communications in Alaska and adjacent waters with trans-Pacific stations, besides serving as a relief in the event of a break in the cable to the west. The stations are all difficult to reach except between April and October, and few commercial vessels touch at the stations, so the Navy has put the Gold Star into service to supply the men stationed there with food, clothing and relief, and to make necessary repairs. This will require frequent trips from Seattle north nearly to the Arctic Circle.

Radio Soon to Link Continents

HIGH-POWER wireless stations of the Radio Corporation of America will be completed this year at Bogota Bay, Colombia, and in Cuba, and the great Buenos Aires station will be in operation in mid-1923, says E. J. Nally, President of the company, who returned a few days ago from conferences in Europe at which a working agreement was reached among the great wireless companies of England, France, Germany and America.

From any part of the United States wireless messages may be relayed speedily to Buenos Aires, South Africa, Java, Calcutta or Melbourne, when the radio building programs of the great American and European countries are completed. At present France has a powerful station connected with the American-built Lafayette towers near Bordeaux, but this will be superseded by the end of this year by the Port Jefferson station of the Radio Corporation, which will be the most powerful station in the world. The station under construction at Ste. Assise, will be second.

The British wireless chain connecting England with the Empire will have one station comparatively close to Argentina, and that will be the station at Bathurst, in Gambia, on the extreme western point of Africa, where the continents of Africa and South America make their closest approach.

"The stations of the Radio Corporation at Cuba and Colombia are practically completed," said Mr. Nally, "and are waiting on the completion of all the towers at Port Jefferson before That will take going into service. place in December. Relaying from New York to Cuba, to Bogota and then to Buenos Aires will be possible. but will be used only as an auxiliary system. When the Buenos Aires plant is completed it will send to and receive from the Port Jefferson station

Two More Lives Saved by Radio

"WO men recently left Gaviota, Cal., near Los Angeles, in a skiff, which upset in a heavy sea when some distance off shore. The boat drifted out to sea before they were rescued by the S. S. Humboldt, which had been advised of the mishap by radio.

Digitized by GOOGIC

Original fro 52 UNIVERSITY OF MICHIGAN

World Development of Wireless

THE Commercial Radio International Committee composed of the representatives of the Radio Corporation of America, Compagnie Generale de Telegraphie sans Fil, Gesellschaft fur Drahtlose Telegraphie and Marconi's Wireless Telegraph Co., Ltd., has completed its Conference. A number of important questions dealing with the development in different parts of the world of wireless telegraphic and wireless telephonic communication were considered and satisfactorily settled.

As a result of the agreement between the four companies, a number of new international wireless telegraph services will be opened in the early future. A very considerable development of communications generally has been discussed and agreed upon.

Broadcasting in England

THE General Post Office authorities have authorized the use of wavelengths between 350 and 425 meters for broadcasting in England.

Probably for the first time in history a wireless aerial was installed at a place of worship in that country on April 27th. This was done by permission of the Postmaster-General, to the Guild-house, in Eccleston Square, S. W., for the purpose of demonstrations which accompanied a lecture on Wireless Telegraphy and Telephony, given there by A. O. Gibbon, of the Engineer-in-Chief's Office, G.P.O., in aid of the funds for the League of Arts.

Loud-speaking telephones and a new method of amplification being employed, the audience was enabled to hear various items of news, music and spoken verse transmitted from the vatious stations around London—a typical demonstration of "broadcasting," proposals for which are now approved by the authorities.

Radio Fog Signal Requested for Nantucket Light

A REQUEST for a radio fog signal station on the Nantucket lightship similar to the stations already established on the Fire Island and Ambrose Channel lightships has been sent by H. H. Raymond, president of the American Steamship Owners' Association, to Commissioner G. R. Putnam, of the Bureau of Lighthouses, in Washington.

Mr. Raymond pointed out that the stations on the Fire Island and Ambrose Channel lightships have proved useful and that such a station would be of even greater value on the Nantucket ship, located far out and di-

rectly in the route of incoming trans-Atlantic liners. With the equipment recommended masters of ships would be enabled to verify their positions by radio much earlier than is now possible.

Radio to Aid Australian Bushmen

PLANS have been formed at Melbourne, Australia, to furnish bushmen with wireless telephone instruments enabling them to summon medical aid, which it is proposed to send by aeroplane from commercial flying centers.

By this means it is hoped to save a large number of the lives that are lost



Results of the races at Bowie, Md., were flashed by radio from the judge's stand to racing fans in all parts of the East

every year owing to the weary journeys by camel and horse which the bushmen in the "Never Never" land have to undertake before doctors can be reached.

According to the Melbourne "Herald" there are more than 1,000 people scattered over the Oodnadata Alice Springs section, an area equal to that of Great Britain, without means of obtaining immediate medical aid.

Wireless Prevents Congestion in French Ports

FRANCE has established wireless telegraph posts at Rouen and on pilot boats on the Seine which will be used to transmit messages relating to maritime affairs and the promotion of port services, according to the Department of Commerce. The pilot boats, it is reported by Consul M. B. Kirk, of Rouen, will transmit by wireless the arrival of all vessels coming up the Seine on every tide to the postoffice and the postoffice will instruct the pilot vessels where to place the ships on their arrival.

Short Wave Directional Wireless

I MPORTANT research has been carried on in England in connection with directional transmission on very short wavelengths and in a paper given before the Institute of Electrical Engineers, London, on Wednesday, May 3rd, C. S. Franklin, an experimental engineer of Marconi's Wireless Telegraph Company, disclosed some hitherto unpublished information on this subject.

Employing a wavelength of only fifteen metres, duplex wireless telephony has been carried on between London and Birmingham, which has been audible only at the specially designed stations carrying on the experiments.

Another result of this research has been the evolution of a "wireless light-house," which may mean much for the safety of navigation. A wireless beam, radiated by a revolving transmitter, can be made to indicate to a ship its exact position with respect to the "wireless lighthouse."

The apparatus concerned was demonstrated with a transmitter using a wavelength of only one metre.

Radio Fog Signal Stations Planned for the Gulf

THE establishment of radio fog signals near the mouth of the Mississippi River and at the entrance to all important harbors along the Gulf coast has the full support of E. S. Lanphier, superintendent of the Lighthouse Service of the Eighth District, who states that such signal stations would be of invaluable aid to navigation in the Gulf of Mexico and of great service to vessels approaching the mouth of the river in foggy weather.

Navy Demands Radio on all Flying Boats

THE Navy Department protested to Secretary of Commerce Hoover against the failure of seaplanes flying off Florida to carry either radio or homing pigeons, both of which are used by the navy.

At the Department of Commerce it was said by Supervising Inspector-General George Uhler, of the Steamboat Inspection Service, that the radio law applied only to vessels of fifteen tons or over and carrying more than fifty passengers.

The wrecking of two planes off Florida, the recent loss of five lives and the accident which caused the seaplane Santa Maria to be lost the greater part of two days have brought a realization of the need for compulsory laws when owners of planes will not provide safeguards

Provide safeguards. Original from

Radio Phones Used on Milwaukee Road

RADIO telephone equipment has been installed on two limited trains on the Milwaukee road for the convenience of passengers, E. G. Hayden, general passenger agent, announced.

The apparatus is on the Pioneer Limited, passing through Milwaukee at 8:45 p. m. en route for Minneapolis from Chicago, and train No. 4, passing through Milwaukee at 6:20 a. m. for Chicago.

The Milwaukee line is the second in the country to adopt the use of the wireless telephone. The Lackawanna has also installed the apparatus on several trains.

High Power Russian Station

F. NIKOLAIEFF, assistant commissioner of posts and telegraphs of the Russian Soviet Government, announces that the Government radio station at Bogorodisk, near Moscow. is nearing completion and will soon be in operation. Its towers are more than 900 feet high and will have a strength of 500 kilowatts. Russia now has 38 sending stations and 290 receiving stations.

17.500 New Radio Companies

MORE than 17,500 incorporations of radio companies have been filed in twenty states since January first, according to an estimate gathered from various state capitals. These are mostly small manufacturing companies with a total capitalization of about \$90,000,000.

New Radio Sets on 60 Submarines

E QUIPMENT to extend the radio communication scope of sixty submarines from about fifty to 500 miles has been purchased by the Navy Department, it was learned today, with savings in engineering maintenance funds made by engineering personnel afloat.

Big Lake Steam Fleet To Have Radio Service

SEVENTEEN ships of the Hutchinson Steamship line, Cleveland, are to be equipped with radio. The equipping of the whole fleet at one time will be the biggest radio job ever undertaken, it is said. The work is to be done in time for the coming season's business, according to present

The Radio Corporation of America is fitting the big passenger ship Secandbee, of the Cleveland & Buffalo Transit Company, Cleveland, the largest fresh water passenger vessel in the world, with 200-watt radio telephone sets for the use of passengers.

The Army Radio Net

N April 1, the Army Signal Corps took over the transmission of communications to practically every part of the United States proper for the Government. There are thirty-two stations operating within the Army net. Within two months it is planned to double the number of stations making



C. J. Munday at Tiverton, Devonshire, England, lets his family listen in on the music of Faust broadcasted from the Hague, Holland

it possible to communicate by radio with any Army post in the continental limits of the country. Even the smallest posts and such field parties as carry radio apparatus will be in touch with the whole army. By the first of June the Coast Artillery posts will be coupled up with the net of the Signal Corps.

There are sixteen stations in Alaska, which are linked in with the Army radio by means of the Army cable to Alaska from San Fransisco, incidentally the only cable owned by this Government,

Linemen Use Radio Receivers to Detect Leaks

IN many parts of the country the men responsible for the upkeep of high-tension power lines are being equipped with small portable receiving sets for detecting and tracing leaks in the systems. One company reports a great saving having been affected by means of this method of supervision of its lines.

Vessel Position Reports by R. C. A.

A RRANGEMENTS were recently made by the Radio Corporation of America whereby the noon positions of all vessels communicating with their coast stations are telephoned to steamship owners or agents and also reported to six newspapers of New York and Philadelphia.

Twelve-Tube French Receiver

TWELVE-TUBE receiving set A at Paris, with one-meter loop antenna, has been used in recent radio experiments. Experts have found that, with this instrument, they could detect low power transmissions up to 5000 miles away under ordinary condi-

United Fruit Granted Wireless Permit in Nicaragua

OHN B. WILSON, representing the Tropical Radio Telegraph Co. (United Fruit Company) has been granted a concession to establish commercial wireless stations at Managua, Bluefields, San Juan del Nort and Cabo Gracios de Dios, all in Nicaragua.

Coming Radio Shows

RADIO show will be staged at A The Emporium, San Francisco, Calif., in conjunction with the Shriners' Convention, June 12 to 17.

A radio exposition, under the auspices of the Springfield Daily Union, will be held at the Auditorum, Springfield, Mass., June 19, 20 and 21.

A radio exposition will be held in Dreamland Pavilion, 7th Avenue and Union Street, Seattle, Washington June 5 to 10, under the auspices of the Seattle Radio Association, Mayor Hugh M. Caldwell will proclaim "radio week" throughout Seattle during the show. The headquarters of the show management is at 301 Seaboard Bank Bldg. J. W. Bollong and Lt. Governor William J. Coyle are in charge of the exposition.

A national radio exposition will is held in the Lighter Building, Chicago, Ill., June 26 to July 1, inclusive. The committee in charge of the prizes is composed of J. C. Hail of the Chicago City Hall radio station; Professor R E. Hughes, Evanston High School: and F. D. Pearne, Lane Technical High School. Several contests have been arranged for the students of Chicago and also for young men outside of the schools. Prizes have been of fered for the best sets of all types, best regenerative detector and amplifier, smallest practicable receiving setloud speaker equipment and greatest radio novelty. All of these devices must have been made by the students

The Radio Exposition at Boston

A Large Number of Exhibitors, Many Interesting Special Features and Good Public Attendance Made the Affair Successful

THE Boston Radio Exposition was held in Mechanics Hall, Boston, May 3 to 6, inclusive. The Exposition was formally opened by the Mayor of the City of Boston who addressed those present by means of the internal broadcasting station. The Lt.-Governor of Massachusetts delivered an address in a similar manner on the second day of the show.

During the Exposition a comprehensive series of lectures was given daily from noon up to the closing hour. The speakers and their subjects were as follows: G. W. Pickard, "Crystal Detectors and Fading Phenomenon:" Harold J. Power, "Radio Broadcasting From the Standpoint of the Novice:" Oscar C. Roos, "New System of Receiver Design," and "How to Choose a Receiving Condenser;" George H. Clarke of the Radio Corporation of America, "Radio in Boston Twenty Years Ago;" and "Views of Radio Central and Riverhead," "Receiving Conditions in Venezuela," and "Directional Reception;" Sewall Cabot described the "Choralcilo;" W. C. White, General Electric Company, "Practical Points in Connection with Vacuum Tube Design;" W. A. Priess, "The Design of Condensers;" Professor Vanevor Bush, Massachusetts Institute of Technology, "The Electrical Theory Popularized," Communications were read from Dr. Lee DeForest and Dr. A. N. Goldsmith.

The internal broadcasting station of Leon W. Bishop which employed a loop as a transmitting antenna, was an interesting feature of the exposition. Music and speech was broadcasted during the show by this station, and provided a local source of speech and music for all exhibitors of receiving

equipment.

This station with 7 watts in the loop, was heard as far away as Lebanon, N. H., a distance of 125 miles. Music from this interior broadcasting station was also reported from a number of other towns and cities, an average distance of 25 miles. Within a radius of four miles signals were received in all directions with equal success, but over greater distances the reception was apparently better in the plane of the loop, namely, North and South. This transmitter, which was built by Mr. Bishop, employed two Radiotrons-U.V. 202 with a plate voltage of 350. The Colpitts circuit was used and the set operated on 275 meters. The loop was about two feet square and two turns of wire were used on it. A magnetic mod-



O. C. Roos, I.R.E., Technical Director of the Boston Radio Exposition

ulator was used in series with the loop.


There were a number of booths which were fitted up especially on an educational basis, particularly to interest the adult novice. In one of these a trans-Atlantic receiver composed of separate units so as to show more; clearly the parts comprising it, was in continuous operation. An automobile: of the Locomobile Company was fitted up with a condenser antenna, consisting of a strip of copper netting, eight feet long and three feet wide attached to the inside of the top of the car, the metal atop of the car served as a coun-Five stages of radio freterpoise. quency, a detector and two stages of audio frequency amplification brought up signals to an intensity sufficient to

operate a loud speaker. The car was run about the streets of Boston during the Exposition, and several interesting facts were brought out, in that it was noted that at street intersections intensity of the signals from WGI station was doubled. In passing through the narrow streets, with buildings on either side, it was noted that the signals prac-The amplifier tically disappeared. used in this test was designed by W. A. Priess and is of special design, in that the same tubes contained in it are used for both radio and audio frequency amplification.

A daily newspaper, "The Radiogram" was published at the Exposition during the week, for the purpose of recording all the worth-while news and developments.

There were 118 exhibitors at the Exposition, most of them jobbers and dealers of the Boston and New England district.

Probably the most interesting feature of the Exposition was the Continental Code Speed Contest. The preliminary trials were held on Friday, May 5, and resulted in the elimination of all but three out of twenty applicants. The finals were held on the next night and according to the judges of the contest, the World's record was broken when Theodore R. McElroy of Sommerville, Mass. copied 50½ words per minute. The matter was transmitted by means of a Wheatstone transmitter furnished through the courtesy of W. A. Winterbottom of the Radio Corporation of America.



Broadcasting station of the Boston Exposition. This station, owned and operated by Leon W. Bishop, with 7 watts in the loop was heard at Lebanon, N. H., a distance of 125 miles Original from

Digitized by GOO Selection

UNIVERSITY OF MICHIGAN

The speed in reception was carefully checked. The transmitter itself was driven by a direct current motor through a friction wheel. The signals were recorded, as a check, on a directly driven tape recorder which was marked off every minute by hand, insuring a perfect check on the number of words transmitted per minute. C. E. Kolster, Radio Inspector, First District, had general supervision of the contest on the night of the finals, and together with Miss Edith E. Rotch, the wellknown operator and examiner for the Postal Telegraph Company of Boston, who acted as judge. In addition D. P. Wilson of the United Fruit Company, Boston, and O. C. Roos, Technical Director of the Exposition, acted as supervisors.

Mr. Vetromile, a Somerville amateur was second in the finals with forty words and no errors. He was a beginner and pupil in Continental code of Mr. McElroy one year ago.

Those principally responsible for the success of the Exposition were S. H. Fairbanks, who was the promoter and acted as general manager; Oscar C. Roos, the technical director who arranged the technical details; and Chester I. Campbell, advisory director.

There was a large public attendance at all sessions and the Exposition is reported as having been entirely successful from a financial standpoint, although no definite figures are available.

* *

Receives 56½ Words a Minute

A NEW world's record for reception

A NEW world's record for reception of Continental code was established by Theodoré R. McElroy at the New York Radio Show, Seventy-first



S. H. Fairbanks, general manager Boston Exposition (left), presenting a silver cup to Theodore R. McEtroy (right), of Somerville, Mass., who won the Code Speed Contest at the show at a speed of 50½ words per minute

A World Record

After the scheduled code speed contest at the Radio Show, Seventy-first Regiment Armory, New York City, May 24th, Theodore R. McElroy—who won the main contest—gave a demonstration of his receiving ability against time and eatablished a world's record by taking 56½ words per minute with only one error. Mr. McElroy, at the Boston Radio Show just previous to the New York Show, set up what was then a high mark of 50½ words per minute. The new record is therefore six words better than the previous world's record created at Boston.

Regiment Armory, May 24th. The event was originally arranged to include B. G. Seutter, 1921 champion, Jose M. Seron, this year's champion

of the Executive Radio Council's Show, Pennsylvania Hotel, and Mr. McElroy, who was the champion of the recent Boston Show. Owing to illness, Mr. Seron was unable to take part in the contest and J. C. Smyth of the Western Union took his place.

Mr. Seutter and Mr. Smyth both dropped out at a speed of 46 words per minute, due to errors, this resulting in the winning of the contest by Mr. McElroy with perfect copy at the above speed.

After the contest, which was held in the presence of the judges and newspaper representatives, Mr. McElroy gave a demonstration of his receiving ability against time and established a new world's record by taking 56½ words a minute with only one error.

The contest was under the direction of Arthur Batcheller, Chief Radio Inspector of the Second District, J. Andrew White, Editor of THE Wireless Age, and R. L. Duncan, Director of the Radio Institute of America. The apparatus used in this contest was especially designed for the purpose by engineers of the Radio Institute of America and consisted of a vacuum tube oscillating at an audio frequency. The circuit ran through a Wheatstone transmitter and the dots and dashes were formed by means of spring contacts which closed the circuit according to the perforations of the tape which, by the way, was punched under the jurisdiction of the judges in the same room in which the contest was held.

Assistant Radio Inspectors, Beane and Lee, acted as assistant judges of the contest. Very careful check was made and the record is an official one.

Grain Quotations by Radiophone

THE Chicago Board of Trade is using the radiophone to send out its quotations and general



Transmitting department of the Chicago Board of Trade Station, KYW

By Robert H. Moulton

market news at half hour intervals during each daily session. The immediate effect of this epoch marking innovation in the dissemination of such information has been to bring the Chicago market even closer than ever to producers, dealers, and handlers of grain. Plans are now under way to so improve this service that eventually, it is believed, it will be entirely practicable for any grain man or farmer, wherever located, to obtain at any moment the latest market news and prices and to keep in constant touch with the various factors that influence the effect of supply and demand upon values of grain and allied products.

The broadcasting of market reports by radiophone was inaugurated by the Board of Trade early in March, making use of the KYW radio station of the Westinghouse Electric & Mfg. Co., the aerials being on the roof of one of the large downtown buildings in Chicago. A wave-length of 360 meters is used and information is broadcasted



Receiving department to check up transmissi and receive information from other stations

Digitized by Google

Original from UNIVERSITY OF MICHIGAN

approximately 500 miles in all directions from Chicago. So far 807 receiving stations have reported reception of the information sent out. Work is under way at the present time to practically double the power of station KYW, increasing the range to approximately a 1,500-mile radius.

Transmission is accomplished by means of a private wire connected directly to the radiophone, so that when the operator on the trading floor of the Board of Trade speaks the set is operated direct. Opening quotations and news is sent out at 9:35 a. m., five minutes after the opening of the daily

session; again at 10 a. m., and each half hour thereafter until the close at 1:15 p. m. Weather forecasts and statistical information of interest to farmers and grain men is broadcasted as received, while general market reports and up-to-the-minute news bulletins are sent out at 2:15 and 4:15 p.m.

Two New Types of Tube Transmitters


WO new types of tube transmitters, one of 1,000 watts and the other of 200 watts output capacity, manufactured for the Radio Corporation of America by the General Electric Company, are now being installed on many vessels on both coasts and also on the Great Lakes. Both types, which are the latest development in equipment of this kind, can be used for telegraphy by means of C.W. or I.C.W., and also for voice communication.

The 200-watt model employs a number of Radiotrons, U.V. 203, as oscillators and modulators, and has control switches for voice, C.W. or I.C.W. When using C.W. or I.C.W. all tubes are used, of course, as oscillators. This type of transmitter is rated at 200 watts when used for telegraphy, or at 100 watts when used for voice communication. This rating is based on the power output of the antenna. The larger model, employing four Radiotrons UV 204, gives 1 K.W. output to the antenna when used for telegraphy, and 500 watts of modulated energy when used for voice communication.


Both models have remote control apparatus and are equipped with motordriven choppers for I.C.W., and with wavelength changing switches for the following wavelengths: 300, 450, 600, 750, 800, 1,000 and 2,000 meters.

The normal daylight range of the

model for voice is 150 to 200 miles, for I.C.W. 200 to 300 miles, and for C.W. 800 to 1,200 miles. These fig-







Front and rear views of the 1 K.W. radio transmitter

200-Watt transmitter

200-watt model for voice is 50 to 75 miles, for I.C.W. 75 to 100 miles and for C.W. 300 to 400 miles. The normal daylight range of the 1,000-watt

ures are based upon tests made overland, the receiver consisting of a detector and two-stage audio frequency amplifier.

Music via a Lamp Socket

A DEMONSTRATION of the efficacy of the electric lighting system as a source of news, mu-

sic, lectures and speech was given in the office of the Chief Signal Officer of the United States Army on the after-



Major-General George O. Squier demonstrating the use of a source of power for a proto preserving set

noon of March 24. The performance was witnessed by Major General George O. Squier, Dr. Louis H. Cohen, a noted electrical engineer of the Signal Corps; R. D. Duncan, Jr., chief radio engineer, and S. Isler, assistant radio engineer, of the radio research laboratory of the Signal Corps, located at the Bureau of Standards, and other spectators.


The circuit used in bringing music out of a lamp socket consists of standard radio equipment at both ends of the circuit. Two condensers are inserted between the two sides of the circuit and the centre points are connected together and also to the antenna post of the transmitter and the receiver. The ground is used in the regular way. This allows the high-frequency radio currents to pass from both sides of the line to ground, through the receiver, while the low frequency current follows the metallic path of the circuit.

A 2 K.W. Vacuum Tube Set for Panama

2 K.W. tube transmitter built recently by the General Electric Company for the Radio Corporation of America is now installed and in operation at Almirante, Panama. Not only is this transmitter unusually powerful for a tube transmitter, but it was designed and built in record time, being finished, tested, and ready for shipment three months after receipt of the order.

The ripple in the output of the rectifying system is smoothed out by means of a suitable filter system. The radio frequency power is generated by a system consisting of two 1 K.W. Radiotrons with the necessary grid and plate coils, together with an antenna loading coil. Provision is made for controlling the power by a power change switch which alters the voltage on the primary of the plate transformas well as on continuous waves(CW) This is accomplished by means of a motor-driven interrupter in the grid circuit of the Radiotron tubes, which starts and stops oscillations in the an tenna at audio frequency, approximate ly 1000 interruptions per second.

The rating of the transmitter is based on the power input of the an tenna circuit, instead of on the outpu of the power equipment as is usua



Front and rear view of the 2 K.W. radio telegraph transmitter for C.W. and I.C.W. communication. Wavelength 600 to 3,000 meters

The set consists, of equipment for supplying direct current at 12,500 volts for the plate supply of the Radiotron tubes, and for converting this power into radio frequency. Power is supplied to the transmitter at 440 volts, single phase, 50 cycles, and stepped up to high voltage by means of a transformer, the output of which is fed into the rectifying system.

The rectifying system consists of two 2 K.W. Kenetron tubes which supply 12,500 volts D.C. to the plate circuits of the Radiotron generators.

The filaments of all tubes, Kenefrons and Radiotrons are operated on A.C. through transformers, which step the supply voltage down to the operating voltages of the filaments.

The set is equipped with a wave changing switch which, by a single operation, changes the transmitted wave to any one of three lengths—600, 1000 and, 3000 meters. The switch automatically selects predetermine points on the loading, plate and grid-coils, west is new carrying on reliable Provision is also dade for transmit-satisfactory communication with ting on interrupted continuous (ICW) Galeaus, La., twenty-four hours a

with spark transmitters. The ram of the tube transmitter is the profe of the antenna resistance times # anțenna current squared, equa two kilowatts. While it cannot be dicted exactly what the range of set will be, it is expected that it! equal, if not exceed, the range of 50 K.W. spark transmitter. As example of its initial effectiveness, Fleans, La., twenty-four hours a

Novel Battery Tester

A MONG new and useful devices is a novel and exceedingly simple battery tester, a hydrometer, which can be read in semi-darkness. . It is only six and one-half: inches long, and consists of a bulb, a filling nozzle of rubber and a glass tube. Inside the tube are three colored dester possible.

balls-red, white and green-made of materials whose specific gravities dif-



fer. And that is all the simplest Sinks the green, charge is lean Sinks the red, charge is dead.

The inscription on its contain tells how to use the device; this real "Floats all three, battery is chard fully,

Sinks the white, charge still " Sinks the green, charge is lean.


UNIVERSITY OF MICHIGAN

1600-Mile Amateur Radiophone

THE 100-watt C.W. transmitter which has been used at the station of Louis Falconi, Roswell, N. Mex., 5ZA, during the past few months, has made some remarkable records for amateur transmission, having been reported from points in every State in the country, Canada, Mexico, Honolulu, and by ships on both the Atlantic and Pacific oceans.

This transmitter was built to take four 50watt tubes and one 5watt speech amplifier.


For C.W. all power tubes are connected as oscillators; for phone, two as modulators and two as oscillators, with a 5-watt speech amplifier. The circuit has a common plate-antenna coil and a separate grid coil which is variable in coupling to the plate antenna coil anci is adjustable in inductance. By making the grid coil adjustable in coupling and inductance, variable condensers can be eliminated and the set that much simplified! The Heising method of modulation is used. The set is designed so that almost any wave from 200 to 400 meters can be instantly used and the results seem to be equally efficient on all waves. The



Rear view of the transmitter

nly disadvantage experienced with a l.W. transmitter is the trouble in raising the station desired, unless that tation happens to be right on the lave being used. With the set at ZA, however, which can be instantly used to any wave, it is only necessary to estimate the wave the station

so the second of the second se



The complete installation at 5ZA, showing the receiver, transmitter and current control panel

you want is listening on, change the set to that wave and call. After the station has answered the wavelength can be changed to the usual working wave.


To date only two 50-watt tubes have been used. With both power tubes as oscillators, the antenna current is 4½ amperes on 200 meters and 5 amperes on 375 meters, using 1000 volts D.C. on the plates, the space current being 225 milliamperes. When using the phone, with one power tube as a modulator and one as an oscillator, the radiation is 3½, amperes without speech and 4 amperes when the microphone is spoken into. The plate current is 150 milliamperes with out speech and goes to 250 milliamperes with speech. All reports indicate that the modulation is fairly complete and the speech clear.

The set is mounted as a unit on an aluminum frame, with a front panel of bakelite, 18 x 24 inches. The photos illustrate the method of construction. Everything is mounted on the framework except the motor-generators, key and microphone. The unit is rigid and easily moved about.

Referring to the front view of the set, at top center is the antenna current meter, o to 5 thermo amperes. Below the meter is the change-over switch, to change from C.W to phone. This knob controls a double switch, a SPDT and a SPST switch, the blades being connected by a fibre strip, allowing one control for both. When thrown to left, the modulator tube grid is connected to the modulator system and a high frequency choke is placed between the plates of the two tubes. When thrown to the right, the modulator tube grid is connected with the oscillator tube grid and the high frequency choke shorted, thus allowing both tubes to act as oscillators in

center of the panel are connected to two rheo-. stats, one in the primary of the filament lighting transformer and one in the filament circuit of the speech amplifier. Thus all the power tubes are controlled together and the speech amplifier separately. The filament voltmeter is in the lower left corner, and the plate milliampere meter on the right. Between the two meters is an adjustable unit of the grid leak resistance for exact adjustments. When not in

use it is shorted as shown in the photo. Immediately under the variable leak is the microphone jack and also the binding post for the key and the storage battery. The microphone jack is so arranged that upon insertion of the plug, the microphone is connected and the filament of the speech amplifier tube lighted, so that the speech amplifier lights up only when the plug is in the jack. The large post in the upper right hand corner is for the aerial connection. The small three-point switch at the left throws the voltmeter from power filaments to amplifier tube filament.



Front view of the transmitter

trouble in raised, unless that e right on the will not be thrown on the speech amplified and the set at the se

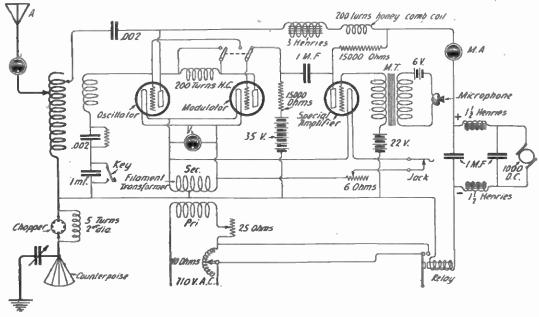
of the photo can be seen part of the inductance with the grid control handle. Below the inductance are the resistances for the speech amplifier and below them is a small panel on which is mounted the speech amplifier tube, coupling condenser and modulation transformer. The binding posts are connected to the biasing batteries for modulator and speech amplifier tube

Referring to the back view of the set, the inductance is plainly seen at the top. The large coil is on a tube 51/2 inches in diameter. It is threaded five turns to the inch and 40 turns of No. 8 hard drawn bare copper wire and also the amplifier tube. The socket assembly is also homemade and has places for four power tubes on a single bakelite base, with inter-grid chokes and protective gaps built in. Details as to the rest of the apparatus can be obtained from the diagram.

When first placed in operation, trouble was experienced with flickering of the filament voltage due to the voltage drop on the power line when the generators took power. Unfortunately the power line was not of sufficient capacity for the work and thus caused the flicker. That made the note very bad, giving it a squealing effect. The hook-up shows how this trouble was

volts and 400 milliamperes. Allowing 100 milliamperes per tube, it is seen that the power unit is just large enough to feed four 50-watt tubes for

Although using only two 50-watt tubes to date, the results have been remarkable, both with speech and C.W. The speech amplifier, however, has just recently been installed and the results reported on the voice operations were made during a few short periods of operation. On March 2, 3, 4, 5 and 8th, the following stations were worked by voice only and no trouble experienced, the stations re-



Circuit diagram of the C.W. transmitter at 5ZA

are wound on the tube. For connections, lengths of the same wire ½ inch long are soldered to every other turn. Two such rows of contacts are soldered on, one for the antenna connection and one for the plate connection. Plugs are made out of brass rod, bored to fit the short lengths of wire contacts and handles of bakelite or hard rubber fitted so that the adjustments can be made while power is on. The grid coil is on a four-inch tube and has fifty turns of No. 14 S.C.C. copper wire tapped every ten turns and the taps brought to a switch fitted to the end of the tube. The switch shaft is made very long so as to project from the side of the set, thus allowing the same handle to adjust the coupling and also the inductance of the grid coil, making it unnecessary to reach inside the set to adjust the grid coil inductance. The grid coil slides on two brass rods attached to the big coil. The rheostat under the inductance is in the primary of the filament transformer. The filament transformer, which is under the rheostat, is homemade, with sufficient

cured. A relay-was connected in the negative lead of the 1,000-volt D.C. line and arranged so that every time the relay closes, a small resistance in the primary of the filament transformer is cut out, thus allowing the filament voltage to rise every time the key is closed and juice flows from the high voltage generator. By making the resistance variable, any drop can be taken care of in that manner, a heavy drop requiring a greater resistance, of course, than a slight drop. By proper adjustment, however, an absolutely steady filament voltage can be obtained.

Another arrangement used, which is unique, but very satisfactory, is the method of connecting the chopper. It is placed in the ground lead and a small inductance shunted around the chopper. The chopper then alters the wave by a few meters so many times per revolution and any note can be obtained. This method of chopper modulation has proven quite effective and has good carrying qualities.

The power for the set is furnished

porting signals as of good audibility and modulation O. K.

March 2nd-	Millet
9 BliE-Glen Ellyn, Ill	1,000
6 AWP—Santa Ana. Calif	100
	002
9 Ti-Milbank, S. D.	980
5 37 D 04-1- 0-11	450
5 XR—State College, Texas.	434
5 MT—Laredo, Texas	500
9 P1	900
9 AVZ-Plerre S. D	850
5 XD—State College, N. Mr.	250
	204
March 3rd-	
5 XR-State College, Texas	460
A A TOO DE ANNO DE ANN	700
9 AEQ-Shenandoah, Iowa	
9 AAS-Owenshore, Ky.	976
9 SL—Milion, lows	750
9 DZJ-Great Bend, Kans	400
9 ZAF-Ilenver, Colo.	451
F CIR Viennian Flores	154
6 ZE-Honston, Texas	
5 XD-State College, N. M	254
March 4th-	
	75
9 SI Wilton, Iowa	
PAAI—Unicago, III	1,850
	1,00
6 ZZ—Pouglas Arts. 6 ZG—Los Angeles, Cal.	20
6 70 Ton Approint Col	754
O MIT TO A MIGRICAL CHILL AND A MIGRICAL CHILL	
9 ZJ—Indianapolis, Ind.	1,054
March 5th-	
9 WU—Ellendale, N. D. 9 AAS—Owensboro, Ky.	\$73
a wo-ritendate, N. II.	
VAAS - Owensboro, Ky.	971
6 ZZ-Donglas, Ariz	301
March 8th-	
Wattill oth	
5 ZAE-Waco, Texas	400
5 HK-Oklahoma City	500
In the case of the -k	عممته_

In the case of the above stations two-way communication was carried on and in most cases 5ZA was the station called.

Using straight C.W. two-way comcapacity to light four 50-walt tubes by two generator sets, each giving 500 munication has been carried on with UNIVERSITY OF MICHIGAN

the following stations: 2ZL, XF1, NMW, 8VY, 7XF, 4FT, 8ZG, 8ZZ, 8XV, 8XH, and others closer. The foregoing are all over 1,000 miles distant from 5ZA. The voice has been reported as follows—a few maximum distances only being given:

The voice of 5ZA has been heard in


25 States, Canada and Mexico. The C.W. has been heard in all States, Canada, Mexico, Hawaii and on both

On April 22, at 12.30 A. M., Mountain time, Station 5ZA and the experimental station of the Navy Department, at Washington, D. C., NOF, carried on two-way communication by voice. The reception at 5ZA was perfect and the same seemed to be the case at NOF, as no difficulty was experienced in understanding the speech from 5ZA. The distance between the two points is approximately 1,600 miles and the two-way voice communication on the 22nd undoubtedly establishes a record for amateur power and wavelengths such as were used by both stations.

The Post Office Radiophone System

IMING to popularize and expand the service of the United States Post Office Department in distributing market and weather information by wireless transmission to the agricultural interests, which departure was introduced April 15, 1921, radio-telephony is to displace radiotelegraphy as the broadcasting vehicle.

Congress is being urged to establish a "Bureau of Communication" in the United States Post Office Department, appropriating \$500,000 for its establishment and maintenance, in which event radio-telephony will be the vehicle for spreading Government information of a varying assortment. The Post Office Department will draw upon the different Government bureaus for information that will not only serve the interests of the farmer, but this Federal agency will lend itself to the dissemination of facts of benefit to



the miner, rancher, fruit-grower, forester, and lumberman. The general public also will find much of this information valuable and of an entertaining nature.

The medium of scattering market, weather, and other Government news is to be enlarged so that the isolated as well as the frequented points of the United States may be reached. There are at present eight radio stations, originally established in conjunction with the transportation of mail by airplane, employed as distributing agencies of market and weather reports. They are located at Washington, District of Columbia; Cincinnati, Ohio; Omaha and North Platte, Nebraska; Rock Springs, Wyoming; Elko and Reno, Nevada. Stations will also be located in Georgia. Texas, California, Montana, Illinois, and one point in the New England

The Vocarola for Radiophone Reception

NOTHER step in the advancement in radio reception has been made with the advent of the Vocarola, which has been brought out by the Westinghouse Electric & Manufacturing Company, East Pittsburgh, Pa.

The Vocarola is a reproducing apparatus which serves the purpose of a sound chamber. Through the use of the new apparatus, receptions of programs broadcasted by radio telephone will be made comparatively easy and is especially serviceable where several persons are listening at one time.

The Vocarola consists of a specially designed metal horn attached to the mechanism of a single Baldwin telephone receiver. The standard Baldwin mica diaphragm has been replaced by a special metal diaphragm which will stand practically any amount of abuse without damage. A large amount of experimental work was carried on by Westinghouse radio engineers be-

fore final decision was made on the horn and it is believed that the design furnishes as fine a quality of reproduction as can be obtained except through the use of a very elaborate sound chamber such as is found in highpriced talking machines. The Vocarola will work satisfac-

torily from a two-stage audio-frequency amplifier and, using good amplifying tubes, 150 to 200 volts may be used without danger of damaging the instrument.



View of the Vocarola which gives excellent results operating on two steps of audio frequency amplification

Digitized by Google

Original from UNIVERSITY OF MICHIGAN

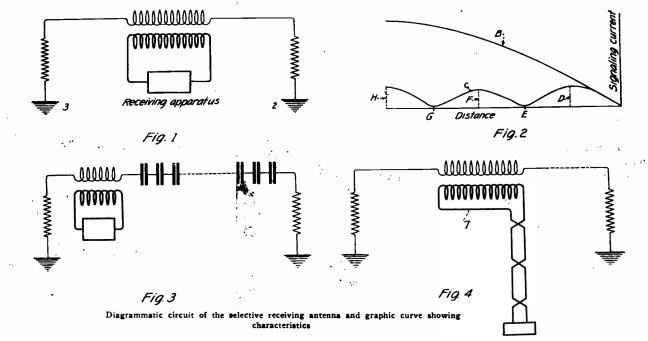
A Selective Receiving Antenna

TAROLD H. BEVERAGE has recently described a receiving antenna which is very efficient in its operation and is also highly se-

A horizonal, preferably a periodic, antenna is used extending in a direction parallel to the direction of transmission of the signals which are to be received. This antenna is constructed with distributed capacity, inductance and resistance of such values that the currents produced therein by the de-

traveling along in phase with each other. From this analysis it appears that, if the constants of the antenna are such that the current wave travels at the same velocity as the ether wave. the longer the antenna the greater the current which will be received. There will, of course, be a maximum length beyond which nothing will be gained because of the losses in the antenna. The lower these losses the greater the length of antenna which can be used to advantage. If, however, the velocbe used to advantage, but if the velocities are considerably different there may be no advantage in using a greater length of antenna than that which will give the first maximum for the desired signal frequency. This length should preferably be at least as great as a half wave length of the signal waves which are to be received.

Figure 2 illustrates the variation in current strength in the antenna under the two different conditions of operation which have been described. In



sired signals increase progressively from the end of the antenna nearest the transmitting station and acquiring maximum strength at the end farthest from the transmitting station.

Consider first a simple horizontal receiving antenna as indicated in figure I, which extends from the receiving station toward the transmitting station A from which the desired signals are coming and which is grounded at both ends. The operation of such an antenna in receiving signals may be explained as follows:

Assume that the signal waves in space are traveling from station A in the direction of the antenna; then at the end 2 of the antenna a small current will be induced which will be propagated as a wave along the antenna toward the end 3. If the velocity of this small current wave in the antenna is equal to the velocity of the signal wave in space, this current wave will grow as it approaches the end 3 by continuously absorbing small additional amounts of energy from the ether waves since the two waves are ity of the current wave in the antenna is not quite the same as that of the ether wave, then for a certain distance the two waves will add, but a point will finally be reached where one wave will be so far in advance of the other that the two will be in phase opposition Interference will then occur and the current wave will decrease to zero and a new wave will start and build up. Under these conditions the strength of the signal which will be received at the end 2 of the antenna will be weak, and as the receiving apparatus is moved along the antenna in the direction in which the waves are moving, the signal strength will gradually increase to a maximum, then decrease to a minimum, and increase again to a second maximum having the same strength as the first maximum. The distance along the antenna between maximum and minimum will depend upon the relative difference in the velocity of the electric wave on the antenna and the ether wave surrounding it in space. If the velocities differ

this figure the ordinates represent signal strength and the abscissae represent distance along the antenna. Curve B shows the increase in current strength along the length of the antenna when the current wave and the ether wave travel at the same velocity. This shows that the current along the length of the antenna increases quite rapidly at first, then more slowly and finally the current curve flattens out when the end of the antenna farthest from the transmitting station is reached. It is assumed that the distance represented by this curve is the maximum length of the antenna which can be used to advantage, and this maximum length may be equal to several wavelengths. Curve C shows the variation in current strength along the length of the antenna for one case when the current wave and the ether wave travel at different velocities. Here the current increases until a maximum is reached at the point D. and then decreases to a minimum at point E. It increases to a second maxivery little a long receiving antenna can mum at point F and decreases again to

a minimum at point G. It increases again to a third maximum at point H. Since these maximum points are all of the same value it is apparent that nothing will be gained in signal strength by using a greater length of antenna than that represented by distance O—D. In either case, however, the receiving apparatus may be located at the end 3 of the antenna farthest from the transmitting stations and the best results possible with that particular length of antenna will be obtained.

For signaling waves traveling in the opposite direction, the currents will build up in the same manner. If there is no reflection from the ends the same antenna may be employed for receiving signals from opposite directions by installing receiving apparatus at both ends. Reflection may be avoided by grounding the ends through the non-inductive resistance (5) of a value equal to the surge impedance of

the antenna, represented by

where L and C are the inductance and capacity of the antenna per unit length. In case the antenna has fairly high attenuation the losses therein may be so great that the use of means for preventing reflection may be unnecessary; in other words, the losses in the antenna may be so high that reaches the receiving apparatus. In

no case more than—wavelength apart) any wave which might be reflected will 'to give substantially the effect of disbe practically damped out before it tributed series capacity for the frequency which is to be received. By henry, a ve ex-

certain cases where a line of low impedance is used the natural resistance at the grounding point may be sufficient to practically eliminate reflection. In some cases also, the ground resistance may be sufficient to largely reduce reflection and the losses may then be sufficient to damp out the small amplitude waves which are reflected.

In accordance with theoretical considerations, if an antenna, were to be freely suspended and if the surface of the earth constituted a perfectly conducting parallel plane, current waves would travel through the antenna conductor at a velocity equal to the velocity of light. In practice this theoretical condition may be difficult to obtain because of ground resistance and because of the necessity of providing supports for the antenna. The effect of these supports may be to add shunt capacity to the antenna without causing any compensating change in the other line constants. The effect of the excess shunt capacity may be neutralized for continuous waves of a particular frequency by inserting condensers in series with the antenna, which neutralize part of the series inductance and increase the wave velocity. Such series condensers should be inserted in the antenna at suitable intervals (in

choosing proper values for the condensers the wave velocity, on the line for continuous waves of any specified frequency, may be made equal to or greater than the velocity of light. Figure 3 illustrates an antenna, which is provided with series condensers for this purpose.

In some cases it may not be convenient to locate a receiving station at a point along the length of the antenna. In such a case I have found that a transmission line running in a different direction from the main antenna may be employed between the antenna and receiving station. Figure 4 shows such an arrangement. The transmission line 7 in this case is transposed at suitable intervals in order to neutralize the effect of currents received thereon. The directivity of the receiving system will be unchanged by the use of this transmission line irrespective of its direction.

It will be recalled that the antenna used by P. F. Godley at Ardrossan. Scotland, last December, in the reception of trans-Atlantic amateur signals. was one designed by Mr. Beverage. It was 1,300 feet long (two 200 meter wave lengths), and was grounded at the southwestern end, nearest the ocean, through a non-inductive resistance of 200 to 400 ohms and at the other end, where the receiving set was located, it was grounded through a coil having an inductance of 0.1 milli-

ploying tubes. C is an oscillatory

circuit coupled to B and tuned to the

Compensation for Aerial Wavelength Changes

J. ROUND of London, de-• wavelength of an aerial may wavelength, the variometer decreases be kept constant automatically. He combines an aerial or a circuit whose period varies with that of the aerial and a closed oscillatory circuit which has a heart in a period dependent on that of the primary circuit with a small rotating field and as a motor comprising two windings; and thus to the connects one winding in the closed circuit and the other winding in the aerial against in circuit or circuit whose period varies and and with that of the aerial. e il citic

If the aerial is exactly in tune with the closed dircuit, then there will be no rotating field produced by the two windings at right angles, but if the aerial increases its wavelength, the phase of the aerial current will tend to produce a rotating field in one direction, whereas if the aerial decreases its wavelength, the rotating field will be in the other direction.

The rotation of the shaft of the armature of the rotating field motor can be utilized to control a variometer, a variable condenser, or other means for varying the period of the

aerial and is connected with the rotor scribes a method whereby the so that when the aerial increases its

same frequency. D is the stator of 1. 4: 11: " ுயூளி ம and Int ... in 13 4 4 6 6 1 • • • • end territorial

Pigure, 1-Fundamental circuit for compensation of wavelength changes

it until there is no longer any rotating field and vice versa, so that the wavelength of the aerial is kept practically constant.

Referring to the diagrams A is an aerial circuit which may get its natural period changed by external causes, B is an oscillatory circuit eman asynchronous motor of which E is the rotor, D comprising two windings at right angles, one in the aerial circuit and the other in the circuit C.

No rotating field is produced in E if both A and C are in tune with B, but if A varies either to a shorter or longer wavelength, a rotating field is

Digitized by Google

Original from UNIVERSITY OF MICHIGAN set up in one direction or ano, her and E moves accordingly. On the shaft of E is a variometer F in series with the aerial. This variometer is connected so as to increase or decrease the impedance with the rotation of E so as to counterbalance and annul the rotating field by bringing A and B to the same period, the system then coming to rest.

This arrangement will use up a large amount of high frequency power and it is of advantage to interpose between E and F some form of relay which can be operated with small amounts of energy. Such an arrangement is illustrated in figure 2.

It is also of advantage, when using this arrangement, to employ an independent drive, as illustrated in figure 2; that is, to supply the grid control of the power valves L from a separate or master oscillator M, as with a coupled circuit some slight changes of wavelength and phase are always caused when the aerial circuit has its tune changed and this cannot occur with the independent drive.

When using the "independent drive," arrangements have to be made

by trial to set the phases right so that no rotating field is produced when the aerial setting is correct. This can be done on the tuning condenser of cirthe motor and the variometer. The latter is actuated by solenoids G, G, controlled by a relay H actuated by a contact arm I which is mounted on

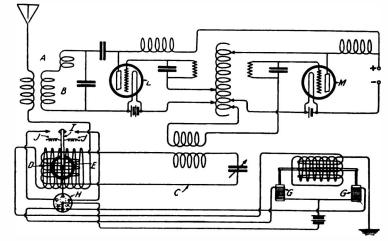


Figure 2-Connections showing relay interposed between motor and variometer

cuit C, which will be then coupled to the independent drive instead of to the circuit B.

Figure 2 also shows an arrangement in which a relay is interposed between

the shaft of the rotor E and controlled by springs J, J.

The relay H instead of working a variometer may be caused to add or subtract small inductances until the relay contacts fall back.

A High Amplification Circuit

CIRCUIT developed to by. Chester W. Rice to produce a high degree of amplification and at the same time help eliminate static has recently been described.

He employs a plurality of vacuum tube amplifiers, preferably of the high vacuum or pliotron type connected in cascade. The plate circuits of all of these amplifiers are supplied with current from a common source and a high resistance is inserted in each plate circuit. The signal which is to be amplified is applied to the grid circuit of the first amplifier of the series and current in the plate circuit of that amplifier is varied. As a result there is a variation in the potential difference between the cathode and anode of the amplifier and this variable potential is applied to the grid circuit of the second amplifier. The variable potential between cathode and anode of the second amplifier is in turn applied to the grid circuit of the third amplifier and so on throughout the series. The plate circuit of the last amplifier includes a telephone receiver for detecting the received signals.

In order to overcome the effect of strays upon the receiving apparatus, the operating characteristic of one of the amplifiers of the series is adjusted in such a way that the amplified current produced by stray im-

developed imby pulses in one direction cannot exceed that produced by the signaling impulses. Adjustment is also made on the next amplifier of the series in such a way that the amplified current produced by stray impulses in the opposite direction cannot exceed that produced by the signaling impulses. As a result stray impulses have no greater effect upon the receiving apparatus than the signaling impulses and hence do not prevent the continuous reception of signals.

As indicated in figure 1, the antenna is connected by means of inductive coupling to the grid circuit of the amplifier A. The plate circuit of this amplifier as well as the plate circuits of amplifiers B, C and D is supplied with current from the "B" battery. By means of a tap from this battery the filamentary cathodes of the amplifiers are supplied with heating current at the proper voltage, variable resistances in series with the different cathodes allowing for the adjustment of the temperature of each cathode independently of the others. In the plate circuits of amplifiers A, B, C and D, a high resistance is inserted.. When current is received in the antenna the potential of the grid of amplifier A is varied and the current through the amplifier varies accordingly. As a result, the potential of the anode of the amplifier varies with respect to the cathode

and this variable potential is applied to the grid of amplifier B by means of the condenser 1. The resulting variable potential of the anode of amplifier B is applied to the grid of amplifier C by means of condenser 2 and the variable potential of the anode of amplifier 5 is applied to the grid of amplifier C by means of the condenser B. While four amplifiers are shown thus connected in series, as many amplifiers as desired or as may be necessary to secure the desired degree of amplification may be thus connected. In the present case the variable potential of the anode of amplifier D is applied by means of the condenser 4 to the telephone receiver. In case the signals to be received are transmitted by means of continuous waves, local oscillations for receiving by the heterodyne method may be produced by the vacuum tube generator E connected as shown so as to impress local oscillations upon the circuit which includes the telephone.

In order that the grids of the amplifiers may normally be maintained at the same potential as the cathodes, high resistance connections may be employed between the cathodes and grids. If by reason of the operating characteristic of the particular amplifiers employed, it is desired to maintain their grids normally at different potentials from that of the cathodes, batteries of the

desired strength and polarity may be inserted in these connections between grid and cathode.

When the current received by the antenna makes the grid of amplifier A more positive the current through the amplifier will increase and the anode of the amplifier will become less positive. As a result there will be a decrease in the current through amplifier B and the anode of this amplifier will become more positive. This will produce an increase in the current through amplifier C and make its anode less positive, thereby causing a decrease in the current through amplifier D. Thus a positive impulse applied to the grid of amplifier A produces a greatly amplified negative impulse of the same shape across amplifier A which is transmitted to the grid of amplifier B where it produces an amplified positive impulse of the same shape across amplifier B. This positive impulse applied to the grid of amplifier C produces an amplified negative impulse of the same shape across amplifier C and this negative impulse applied to the grid of amplifier D produces an amplified positive impulse across amplifier D and at

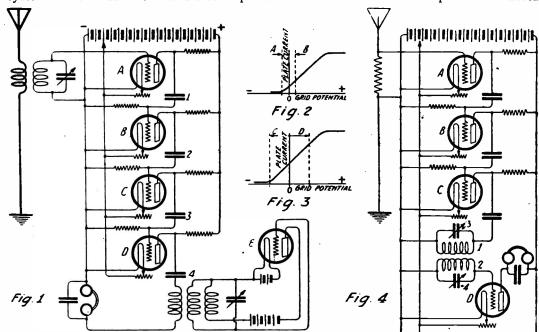
the terminals of the receiver.

It has been found that a one hundred fold amplification in each amplifier may readily be obtained with the system which has been

and a fine grid is placed close to the practically zero, that is any further filament. With such tubes the plate resistances may be of the order of one million ohms as the currents required for operation are very small. The last amplifier D should preferably be a low resistance low amplification or high current tube as considerable current is required for the operation of the receiving apparatus. In other words this amplifier should have its cathode and anode close together with a relatively coarse grid between them. The resistance in this plate circuit may be of a few thousand ohms.

It will be found desirable to make the condensers connecting the first amplifiers of the series of small capacity so that they will permit the passage of the high frequency components of the current, but will offer a high impedance to the audio frequency components. The last condensers of the series should have a higher capacity so that they will allow the audio frequency components of the current produced to pass through without offering a high impedance to their flow. Under these conditions this system has the important property of acting as detector and amplifier simultaneously: that is, there will be a gradual transition from pure radio to practically pure audio between the first and last amplifiers.

change in the grid potential in the negative direction produces no change in the current in the plate circuit. On the other hand, when the grid potential reaches a certain positive value any further change in that direction produces no change in the current. These critical grid potentials, beyond which no change in plate current occurs, depend upon the structure of the tube and upon the heating current in the cathode. By taking advantage of this feature in the operation of the amplifier it is possible to overcome the overpowering effect upon the signals of static or "strays" in the following manner. Assume that figure 2 represents the characteristic of amplifier C and that the received signals have been amplified to such an extent that they cause the grid potential to vary between the values represented by the lines A and B. The entire range of change in grid potential produced by signaling impulses will then be effective in varying the plate current. If now a "stray" is received upon the antenna of greater intensity than the signal a negative grid potential produced thereby of greater value than that of the signal will have no effect upon the plate current of amplifier C although a greater positive impulse will increase the cur-



Circuit diagrams and graphs of a system used to secure high amplification and reduction of static interference

described, that is, from the first three amplifiers connected in series a million fold amplification may be secured. The amplifiers should preferably be high resistance tubes, that is tubes in which the anode and cathode are at some distance from each other

Figures 2 and 3 show two typical operating characteristics of amplifiers of the type described. From these characteristics it will be seen that when the grid potential becomes sufficiently negative the current in the plate circuit becomes

rent beyond the value which corresponds to potential B. A greater current through amplifier C, however, means a more negative potential upon the grid of amplifier D. Assume now that figure 3 represents the operating characteristic of

Digitized by Google

Original from UNIVERSITY OF MICHIGAN

amplifier D and that the signals which are received and amplified by amplifier C cause the grid potential to vary between the values represented by the lines C and B. The stray impulse which was amplified by amplifier C is now in the negative direction and hence has no more effect upon the current in amplifier than the signals. Thus it will be apparent that by operating the amplifiers in this way current produced by stray impulses will be limited so that it will be of no greater value than the current produced by the signals and hence these stray impulses will not interfere with the reception of the desired signals.

The amplifiers are shown as working on the lower part of their current curves and with grid potential normally zero with respect to the cathode but they may be adjusted to work upon the upper part of their current curves by proper adjustment of the relation between the grid potentialplate current characteristic and the normal grid potential. Irrespective of the position of the current curve with respect to the vertical line representing zero grid potential the amplifier may be adjusted by varying the normal grid potential so that a change

of the signaling current in one direction will reduce the plate current to its minimum possible value or increase it to its maximum value. The position of the current curves with respect to the line representing normal grid potential may also be varied by varying the current through the cathode, the latter being the most convenient method. In practice it is found convenient to adjust the system at first so that the amplifiers will operate at a region near the central point of the ascending portion of the current curve, and then pick up the station from which messages are to be received. Under these conditions the stray and other extraneous noises may be so loud as to make the reception of the signals diffi-cult or even impossible. The position of the current curves may then be shifted either by variation of the normal grid potential or of the filament current. The magnitude of the foreign sounds will then be observed to decrease whereas the signal may not be appreciably affected. A point may finally be reached where all foreign noises are reduced in amplitude to a value corresponding to that of the signals and the signals will then be easily readable. The system illustrated in figure 4 indicates a connection which will

be found especially suitable for the elimination of strays. In this case the antenna is rendered aperiodic by inserting therein a resistance having a

value equal to the square root of -

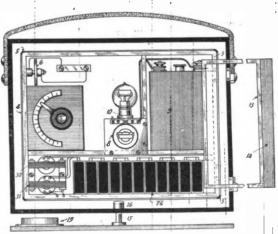
where L and C represent the inductance and capacity, respectively, of the antenna. In this way a reflection of any impulses received on the antenna is prevented and all impulses received thereby are amplified. In order to select from the amplified impulses those corresponding to the signals which it is desired to receive the connection between amplifier C and amplifier D is tuned by means of the inductance I and condenser 3 to the frequency of the signals to be received. The grid circuit of amplifier D is tuned in a similar manner by means of inductance 2 and condenser 4 and the connection between the amplifiers is completed by coupling inductances 1 and 2. The receivers in this case are shown as inserted directly in the plate circuit of amplifier D although it will be understood, of course, that this plate circuit may also be tuned if desired and the receiver may be connected thereto as indicated in figure 1.

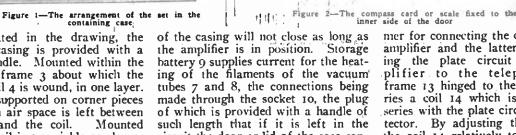
Compact Receiver

C. CLINKER of Rugby, England, has developed a novel receiver which is completely enclosed in a small case. The antenna is also contained in the carrying case.

of a detecting vacuum tube. Underneath the detecting tube is mounted an amplifying tube 8 which is arranged with its axis at right angles to the plies current for the plate circuits of detecting tube and which projects out- the tubes 7 and 8. Transformers 30 wardly in such a manner that the cover- and 31 are used as indicators, the for-

filament will not be left connected to the storage battery when the apparatus is not in use. Another battery 26 sup-





mer for connecting the detector to the amplifier and the latter for connecting the plate circuit of the amplifier to the telephone. frame 13 hinged to the frame 3 carries a coil 14 which is connected in series with the plate circuit of the detector. By adjusting the position of the coil 14 relatively to the coil 3 a variable coupling between the coils may be obtained. The casing may

circuit the door or lid of the case can-not be closed. This provides a concondenser 6 is connected to the grid, venient method of insuring that the

As indicated in the drawing, the containing casing is provided with a carrying handle. Mounted within the casing is a frame 3 about which the receiving coil 4 is wound, in one layer. The coil is supported on corner pieces 5 so that an air space is left between the frame and the coil. Mounted within the coil is a variable condenser connected in parallel to the coil. A





be rotatably mounted upon a pin 15 which can conveniently be secured to the door and enters a socket 16 secured to the casing directly under its center of gravity. When it is desired to operate the apparatus the door may be removed from its hinges and the casing mounted on the door in the manner indicated so that the receiving coil may be conviently rotated to any desired direction. A compass card or scale 17 may be fixed to the inner side of the door and the cooperating pointer 18 secured to the casing. For convenience the pointer may be detachable or hinged to the casing. A magnetic needle 19 may also be mounted on the cover, so as to enable the latter to be adjusted until the north of the scale 17 is pointed to the north. The telephones 23 may be carried inside the casing and connected in circuit by means of the jacks.

The receiving coil 4 is tuned to the frequency of the incoming waves by a condenser 20 and is connected through condenser 6 provided with a resistance

leak 21 to the grid of the detector 7 whose plate 22 is fed from the battery 16 through the transformer 30 and the coil 14. The filaments of tubes 7 and 8 are heated by current from the battery 9. The secondary of trans-

around the primary of transformer 30 when the tube 7 produces oscillations.

To receive signals condenser 20 is adjusted until the natural frequency of coil 4 and condenser 20 corresponds to that of the received waves. The cou-

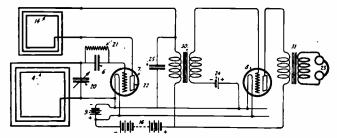


Figure 3-Hook-up of the compact portable receiver

former 30 is connected to the grid of tube 8, in the plate circuit of which is the primary of the telephone transformer 31. A cell of battery 24 may be inserted in the grid circuit of the valve 8 to maintain the grid negative with respect to the filament. A condenser 25 may be provided to allow high frequency current to be shunted

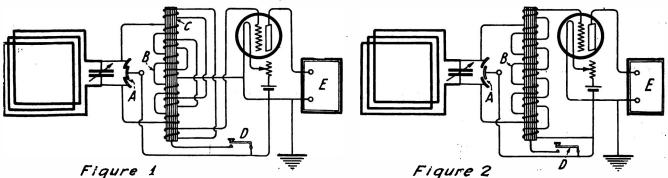
pling between the coils 4 and 14 is then adjusted by the turning of the latter upon its hinges. The line of direction along which the signals travel is found by turning the casing on its pivot 15 until the signals have no effect upon the instrument, in which position the pointer 18 would indicate the direction desired.

Improved Loop Aerial System

RECEIVING tube, when directly connected across the tuning condenser of a coil or loop aerial has a voltage impressed on the grid in two ways: (1) The coil circuit, with tuning condenser, is in tune with the incoming wave, and (2) the coil acting as a capacity area, one end being at or nearer ground potential than

ent at the position of zero induced voltage in case 1, which distorts and obscures the working point of zero induced voltage of case 1. Induced voltages from motors, ignition systems, etc., come under case 2. Mr. F. W. Dunmore describes a method for greatly reducing the effects of this electrical dissymmetry or antenna or capacity

city to earth is not taken care of by the coupling coil. (B) is a suitable primary coil wound in one or more sections as shown and connected across the coil and tuning condenser. This coil and shunt condenser is resonant well away from the working wave lengths. The coil (B) is wound on an iron core consisting of iron laminations



Circuit showing the iron core coupling and two methods of winding the same

the other, as the filament battery is connected to one end of the coil and the small grid to the other, thus giving through the battery a relatively large capacity to earth as compared to the very slight capacity to earth through the small grid. As the coil is rotated, the impressed voltage in case 1 varies in amplitude from zero to maximum, according to the sine law, and is the useful voltage for receiving, or direction finding work. The induced voltage in case 2 is detrimental, as its amplitude is constant regardless of the position of the coil with respect to the approaching wave, and thus it is pres-

effect to ground as mentioned in case 2 above, the object being to give a quieter, sharper, and less distorted minimum, thereby improving the operation of the coil as an interference preventer and its accuracy as a direction finder.

Figure 1 represents the receiving circuit showing the iron core coupling coil and method of winding same. Figure 2 shows a modification in the method of winding this coil. (A) is a balancing condenser or mesny compensator which may be used for balancing what little dissymmetry in capa-

about .001 inch thick. A suitable secondary coil (C) is wound in one or more sections on the core between the primary sections as shown. In figure 2 (X) is a modified method of winding this coil. The iron core may be grounded by switch (D). (E) is an amplifier and accompanying apparatus. The core serves a two-fold purpose; first, to couple the coil aerial to the detector and distribute the capacity effect more evenly to earth; and second, to partially by-pass to earth through the core disturbing influences such as motor and ignition noises.

Digitized by Google

Original from UNIVERSITY OF MICHIGAN

A Duplex Radio System

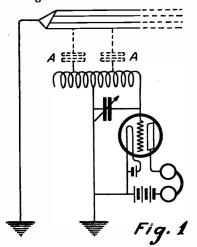
R. A. N. GOLDSMITH and Julius Weinberger have developed a receiving system which can be used in close proximity to a transmitting station and which is capable of receiving signals from a distant station at the same time that signals are being sent from the transmitting station.

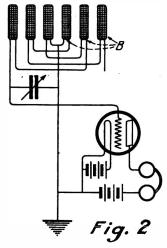
In duplex radio telegraphy or telephony, the object sought is the simultaneous reception and transmission of messages. In most cases it has been

coil. This point is connected to earth.

The mode of operation of this system may be explained as follows: The exposure of the two halves of the coil may be represented by the condenser A shown in dotted lines. It will be apparent that, for currents flowing through these condensers and the two halves of the coil to ground, the magnetic fields of the two halves are in opposition and the two halves of coil act as inductances in parallel. The inductance of the coil for such cur-

tenna we deal with a stationary electric field, inasmuch as radiation commences only outside of the quarter wavelength zone; in the case of the distant antenna, a traveling electromagnetic wave cuts across the coil. The receiving circuit then has induced in it an electromotive force which is equal to the resultant of the electromotive forces induced in the various portions of the coil. In each element of the coil there will be produced an electromotive force which varies in





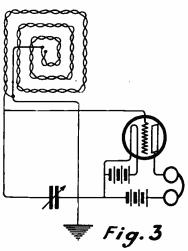


Figure 1—Transmitting antenna and the coil used for reception. Figure 2—Pancake or spiral coils connected in series to obtain capacitive transposition

Figure 3—Receiving coil of two twisted wires to secure capacitive transposition

customary to accomplish this by having two separate stations; a transmitting station and a receiving station separated by many miles and usually connected by wire lines. This procedure has been necessary in order to prevent the transmitted signals from interfering with the reception of the desired signals.

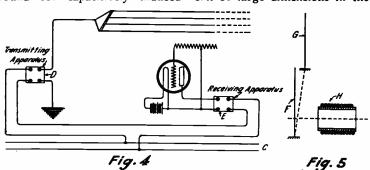
Figure 1 shows diagrammatically one way in which the duplex system is put into effect; figures 2 and 3 show different types of receiving coils which may be used; figure 4 shows diagrammatically a circuit arrangement which may be employed in connecting the duplex system to a wire line, and figure 5 shows an arrangement which may be used for overcoming the effect of electromagnetic induction as well as electrostatic.

Figure I shows the transmitting antenna and the coil employed for reception. This coil is connected to the filament and grid of a vacuum tube. A tuning condenser may be used for tuning the receiving circuit to the frequency of the signals to be received. The plate circuit of the tube comprises the filament "B" battery, telephone receivers and the plate. The grid is connected to one end of the coil and the filament is connected to the iunction point of the two halves of the

rents then is $\frac{L-M}{2}$ where L is the

inductance of each half of the coil and M is the mutual inductance between the two halves. If M is made equal or very nearly equal to L then the coil becomes a non-inductive path to ground for capacitively induced

amplitude and phase from that induced in every other element. Some of these electromotive forces will partially neutralize each other, but the resultant electromotive force will cause a current to flow in the receiving circuit. In practice it is found that the neutralization will be minimized by making the coil of large dimensions in the direc-



Pigure 4-Receiving and transmitting apparatus connected to wire line

currents; consequently no potential difference can build up across its terminals and no interference will result in the receiving set from the local antenna.

While the capacitive induction from the local antenna will be balanced in this manner, a totally different behavior occurs toward the signals to be received. In the case of the local an-

tion of the wave and that the larger the dimensions of the coil both in a horizontal and vertical direction the stronger the signals will be.

It is apparent from the above explanation that the induction from the local transmitting antenna, that is, induction due to a stationary electric field, will be balanced out, but the

Digitized by Google

Original from UNIVERSITY OF MICHIGAN induction from the distant antenna due to the traveling electromagnetic waves will not.

In figure 2 is shown an efficient way, of obtaining a perfect equalization of the exposure of the two halves of the coil. In this case a plurality of unit coils B are employed, each of the type known as "pancakes" or "spirals." These are multi-layer solenoids with one or only a few turns parallel to the axis of the solenoid. The coils are connected in series as shown, by which a thorough capacitive transposition is obtained.

Another method is to make the re-

ceiving coil of a pair of wires twisted together as indicated in figure 3, and use only one of these wires for reception. It is apparent that the transposition of the two halves of the winding will be brought about in this way even more effectively than by the form shown in figure 2.

Figure 4 indicates diagrammatically the manner in which the receiving and transmitting apparatus may be connected to a wire line to connect a subscriber's telephone, for example, to the duplex system.

While the effect of electrostatic in-

duction will in most cases be much more troublesome than that due to the magnetic field from the feed wires of the antenna, if the latter is strong enough to cause trouble, the receiving coil may be placed in such a position relative to the feed wire that the magnetic induction due to the local antenna is a minimum while that due to the distant station is a maximum.

This manner of locating the receiving coil is indicated in figure 5 in which F indicates the feed wire of the local antenna, H the receiving coil and G the distant transmitting antenna.

An Interesting Heterodyne Receiver

LL connections which have previously been used for producing the heterodyne effect have employed the same fundamental principle that is, a portion of the amplified energy in the plate circuit of the tube has been fed back to the grid circuit by some form of coupling so as to make the system self-exciting.

W. C. White employs a materially different principle. He claims that under certain conditions with apparatus of this type the current in the grid circuit may have a dropping characteristic, that is, as the voltage impressed upon the grid increases the current in the grid circuit will decrease. With the proper conditions for operation a circuit having current characteristic of the type described may be so organized that oscillations will be produced therein, the essential condition for the production of oscillations being that the circuit shall contain capacity and inductance and that the resistance of the

circuit shall be less than 2 $\sqrt{\frac{L}{C}}$ where

L represents the inductance and C the capacity of the circuit. The connections necessary to render the grid circuit resonant are provided and thus cause the production of oscillations therein. While the current in the grid circuit is in all cases comparatively small and hence the amplitude of the oscillations produced will be small, the amplifying effect of the apparatus will cause oscillations of much greater amplitude to be produced in the plate circuit. The maintenance of the oscillations, however, will be entirely independent of any coupling between the two circuits.

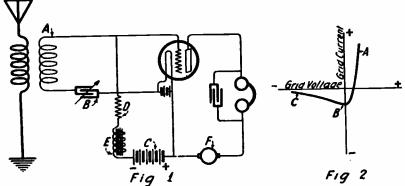
Applying the idea to a radio receiving system of the heterodyne type, White produces in the grid circuit, oscillations of slightly different frequency from those which are to be re-ceived. The received oscillations may also be impressed upon the grid circuit, and the two sets of oscillations be combined in that circuit to produce "beats." These beats will be repro- will decrease by reason of the smaller plate circuit

duced in the plate circuit of the tube and produce an audible response in the telephone receiver which is included in the plate circuit.

In the system illustrated in figure 1 a vacuum tube is shown. The grid circuit includes an inductance (A) and a variable capacity (B). A battery (C) is provided for applying to the grid a potential at which the operation of the tube may be suitable for the desired purpose.

Referring now to figure 2 the curve (A) indicates the current in the grid circuit with varying voltages on the grid. The abscissae of the curve represent voltage and the ordinates current. It will be noted that over a considerable range of voltage when the grid voltage is negative the current in the grid circuit decreases with an increase of the negative grid voltage. That is, at the point (B) on the current curve which represents a very small negative voltage the current in the grid circuit is greater than at the number of positive ions which may reach the grid.

If the battery (C) is of such potential that the grid current will fall upon some portion of the current curve between the points (B) and (C), oscillations will be produced in the grid circuit. The frequency of the oscillations produced may be readily varied by adjusting the condenser (B). Inductances (D) and (E) should be employed in series with battery (C) of such value that there will be no damping of the oscillating circuit due to the connection of the battery across the circuit. With the tube producing oscillations of the desired frequency, oscillations received upon the antenna may be impressed upon the inductance (A) by means of the primary coil which is included in the antenna circuit. The received oscillations will combine in the grid circuit with the locally produced oscillations and produce beats. In other words, the potential of the grid will oscillate and the amplitude of the oscillations



Hook-up of the heterodyne receiver and current curve in the grid circuit under varying voltages

point (C), which represents a much larger negative grid voltage. This characteristic of the current curve is probably due to the effect of slight traces of residual gas in the tube and the consequent positive ionization. The greater the negative grid voltage the lower the plate current and therefore the lower the amount of positive ionization in the tube due to residual gas therein.

will vary at a frequency corresponding with the beat frequency produced. As a result a beat current will be produced in the plate circuit of the tube, energy for which is supplied by the direct current generator, and the beats in the plate current may be detected by the telephone receiver. The telephone receiver may, if desired, be shunted by a capacity for by-passing the radio fre-As a result, therefore, the grid cumental invency component of the current in the

EXPERIMENTERS' WORLD

Views of readers on subjects and specific problems they would like to have discussed in this department will be appreciated by the Editor

A Simple Set for Broadcast Reception

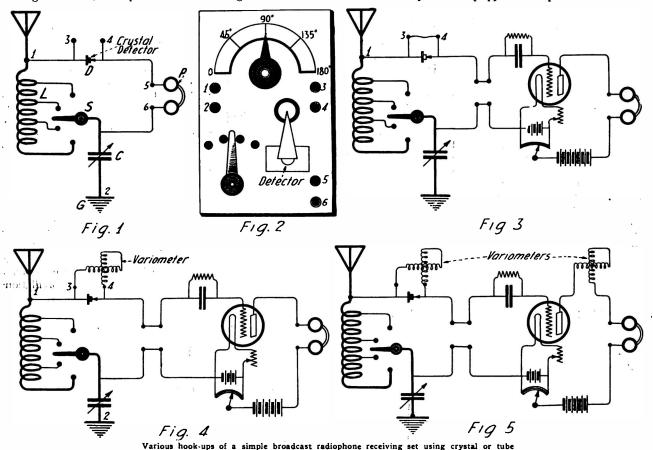
ITH the increasing use of radio as a means of broadcasting entertainment and information the average citizen desires to know how he may take advantage of the opportunity now available. Since his knowledge of radio is very limited, it is obvious that a set to meet his needs must be simple in operation, sensitive to do good work, and possess a fair

By George R. Troxell FIRST PRIZE \$10.00

wish to add to his set as his knowledge and interest increases.

With the above facts in mind, we shall confine ourselves to a set of the single circuit type with crystal detector and so designed that additional apparatus may be used without changing the original set. Such a set which is simple

making five taps in all which will require four switch points as the first is connected to the antenna binding post. A convenient way of taking off a tap is to tie a loop of about six inches at the proper turn. S is an assembled switch arm of 1 inch radius. C is a panel-mount type of variable condenser of .0005 mfd. capacity. It should be equipped with pointer and 180 de-



degree of selectivity. As his interest probably will not extend beyond the reception of phone stations, the set should be designed primarily to cover only the band of wavelengths used by such stations.

There are any number of sets designed for the beginner that do very good work, but aside from being costly they are not constructed so that other apparatus can be added to increase their range and efficiency. This is a desirable feature, as the beginner will

in operation can be constructed at small cost. It is selective enough to tune in the phone stations and to exclude undesirable signals.

Figure 1 shows the circuit used. L is a cardboard tube about 3 inches in diameter and of equal length. It should be thoroughly dried in an oven, then given a coat of shellac and again baked. While still warm it is tightly wound with fifty turns of No. 24 D.C.C. magnet wire. A tap is taken from the 20th turn and at every ten turns thereafter,

gree scale. D is any good type of crystal detector that is of easy and stable adjustment, the dust proof type being the best. P is the headset which should be of 2000 or 3000 ohms resistance.

There are six binding posts of the "hole" type. No. 1 is for the antenna, No. 2 for the ground and Nos. 5 and 6 for the phones. Nos. 3 and 4 which lead from the detector will be explained later. All the above articles can be obtained from any radio dealer.

Digitized by GOOGIC

70

UNIVERSITY OF MICHIGAN

The receivers to be efficient and of neat appearance should have the parts mounted on an insulated panel and should be enclosed in a box or cabinet. A suitable panel can be made of 3-16 inch sheet bakelite. A small case, such as is sold in stationery stores for filing letters, makes a fine cabinet. They are equipped with hinged covers and have a handsome appearance. The dimensions are optional with the builder as long as it is large enough to contain all the apparatus. One measuring 5x7 x6 inches in depth outside measurement will do nicely. The panel should be cut to fit inside the box. Figure 2 shows how the instruments are mounted on the panel and how the complete set looks when viewed from the top. All interior connections which should be soldered must be made before the panel is fastened.

It is desirable that the panel be placed deep enough in the box to allow the cover to close. Two blocks of wood glued to the sides of the box serve as supports for screwing down the panel. The cardboard tube should be fastened to the bottom of the case by screws or other means. Holes or slots are cut in the sides to allow wires to enter. This permits the cover being replaced while the set is in use. If desirable a larger box may be used and by building in a partition a place is provided for phones. To make the set portable a handle can be placed on the cover and small catches on the side to fasten the

A little practice will enable the novice to adjust the detector to the highest degree of sensitivity. The tuning is done mostly with the condenser and a little experience will soon determine the adjustment required to get the correct values of capacity and inductance.

Many factors enter into the distance over which such an instrument will function, but probably the most important is the antenna system. Briefly stated, the better the antenna the greater the range of reception. How elaborate an antenna the beginner will use will largely depend on the neighborhood in which he resides. Using a

small indoor antenna the writer has clearly heard music and voice from a phone station at a distance of twentyfive miles during daylight. With a good antenna several times the distance can be covered. After the beginner realizes the possibilities of broadcast reception he will wish to hear more distant stations or to bring in the near ones more loudly. By connecting a jumper wire across binding posts 3 and 4 the crystal detector is shorted and a vacuum tube detector with a control unit may be connected as shown in figure 3. This gives a more sensitive and dependable set. Also a variometer may be connected to the posts and a wider band of wave lengths can be covered. The set can also be more sharply tuned by using a variometer. Figure 4 gives the hook-up of such a set.

Placing a variometer in the plate circuit as shown in figure 5 results in a tuned plate regenerative set. Too much regeneration distorts voice and music, but very good results can be obtained by careful adjustment.

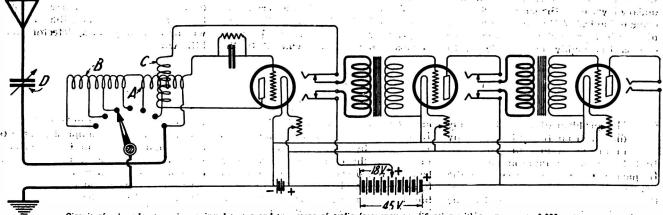
Home-Made Broadcasting Receiver

By Paul M. Wright **SECOND PRIZE \$5.00**

HIS receiver which I will describe has been used for a period of eight months in my station and has proven entirely satisfactory. Located as it is, rather distantly from the Eastern phone stations, I have no trouble in picking up: KDKA, NOF, WBL, WHA, WOC and a host of others, many of them coming in so well as to be read on detector alone. one considers the results obtained through the use of this set, and it can be assembled in a very short time.

The following is a list of material used: 1 variometer; 1 fixed condenser .0165 mfd.; 1 variable condenser .0005 mfd.; 2 knobs and dials 3 inches for condenser and variometer: 1 UV200 detector tube; 2 UV201 amplifier tubes; 1 pair Baldwin C phones; 3 set, but if you are located close to a number of the large broadcasting stations one or both of the amplifiers may be dispensed with if desired and it will be found that the receiver is still very efficient.

To tune the set simply set the inductance switch on one of the contacts, then turn the condenser slowly until the signal is heard and adjust the tick-



Circuit of a broadcast receiver using detector and two steps of audio frequency amplification with a range up to 3,000 meters

In addition to extreme simplicity of tuning, the set will respond up to 3,000 meters and hence will pick up Arlington time, Navy arcs and other sets operating on the above wave lengths. A single wire aerial 100 feet long is used with the above set. There is no body capacity effect, which makes the set especially valuable for C.W. and phone work. The cost is very moderate when

phone jacks, 1 two-circuit, 1 open-circuit, 1 closed-circuit; 3 VT tube sockets; 2 blocks B battery; 2 amplifying transformers; 3 rheostats; 300 feet wire 20/38 Litzendraht; 1 inductance form 4x4 inches; 1 grid condenser and leak; 10 switch points; 1 inductance for C.W. and phone panel 6x21 inches. This material will tector filament to clear the speech total about \$75.00 for the complete the final tuning is accomplished.

Digitized by Cross C.W. and phone panel 6x21 inches. This material will tector filament to clear the speech total about \$75.00 for the complete the final tuning is accomplished. switch lever; 1 plug for phones; 1

ler dial for maximum signal strength. For phone work it will be found better to reverse this method and, setting the condenser, slowly rotate the tickler dial until the carrier wave is heard then carefully tune, using both dials until maximum signal is heard. It may be necessary to slightly lower the detector filament to clear the speech after

Local Broadcasting Receiver

By Richard Carlisle THIRD PRIZE \$3,00

THERE are several features in this receiving set which will appeal to every one, but it is designed particularly for use in a home in which there is no other radio apparatus. The owner can screw this set to his wall somewhere and listen in to local broadcasting and he will not have to keep bothering with it, as the tuning is semi-permanent and when the detector has been adjusted the box may be closed and locked.

The series variable condenser is an ingenious design. One spring brass plate is bent double and between the two leaves thus formed is placed another plate, 4x5 inches, covered with one layer of heavy waxed paper. Leads are soldered to a corner of each plate. The whole is then wrapped in more waxed paper and secured with adhesive tape. On the top, under the tape, is secured a piece of stiff brass about onequarter the size of the whole. A machine screw with a knob on the outer end passes through the wooden crosspiece and screws down on the stiff plate on top. The plates are loosely wrapped, and as they are compressed the capacity of the condenser is increased and the wavelength of the primary circuit is accordingly varied.

The coils of the set consist of two layers of No. 24 wire on a cardboard tube 3½ inches in diameter. The first layer, of thirty turns, is the primary; the secondary has about twenty turns, the exact amount being determined by experiment. When the set is nearly complete the local broadcasting station is tuned in on the primary circuit, and wire added or subtracted from the secondary layer until the speech and music come in loudest. After the final amount of wire has been determined the whole coil is thoroughly impregnated with

shellac and strapped to the wooden cross-piece with adhesive tape.

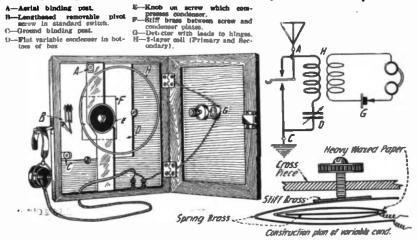
The regular land line telephone hook is used, the switch being connected so that when the receivers are hung up, the aerial is disconnected from the set and connected to the ground; when the receivers are taken up the set is connected ready to receive. Except when used with a particularly large, high aerial, this obviates the need of an outside lightning switch.

within the coil—see X on the diagram. It is necessary to have the cross-piece cut out as indicated in order that the detector may pass in. The telephone cord passes out through a slot in the bottom of the box.

Now, if the coil has been placed correctly remove the phones from the

right of the wooden cross-piece and

Now, if the coil has been placed correctly, remove the phones from the head-band, place them one on each side in the bottom of the box, fit the head-hand (which must be a single strip) around the coil, wind up the slack in the telephone cord and place it inside



A crystal receiver mounted and made up to resemble a land line telephone box

The detector is the vertical type with the glass cover and the universal joint mounting. The original base is removed and it is mounted on the cover of the box, giving greater accessibility than if it were inside the box. A very short cat-whisker, using radiocite mineral, is the combination requiring least adjustment. The detector leads are connected to the hinges on the door. If properly mounted, when the door is closed the detector will fit to the

the box, unscrew the pivot screw retaining the hook and place that inside underneath the coil, and close the door. You now have a complete portable set, strong, fool-proof, and ready for instant setting-up. The hardest part is perhaps the securing of a telephone box; but once you have obtained one, or if handy with tools have made a box just about that size, the total cost will be that of phones, detector and a little wire.

Principles of Radio Telephony

By A. Machson

NE problem of radio telephony differs from that of telegraphy in one very important particular. In both cases the radiation of radio frequency waves is essential. In the case of radio telegraphy in order that the receiver be actuated so that the ear can hear the signal, it is only necessary that the transmitted radio waves be interrupted at an audible rate, say 500 to 1,000 times each second. In the case of telephony, however, the transmitted radio waves must be moulded to conform to the actual speech waves, in order that the ear shall hear the signal as recognizable speech. It is at once clear that the problem of telephony is ever so much

more complex than that of telegraphy. In figure 1 are seen the radio waves as emitted by a wireless transmitter. For telegraphy these waves need only be interrupted periodically as shown in figure 2, to be heard at the receiver, but for telephony these waves must be re-shaped according to the complex speech envelope shown in figure 3 in order to be heard as articulate and intelligible speech.

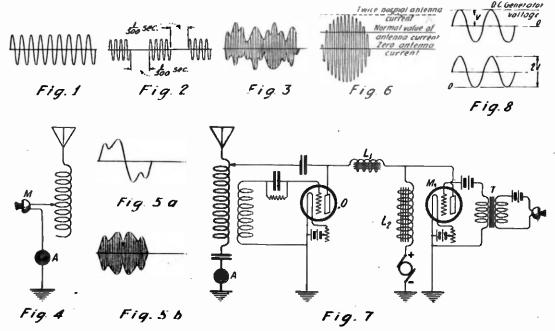
The modification of the emitted radio waves according to speech is called "modulation." The methods by which this modulation is effected are numerous. But since the ultimate result is the same regardless of which system of modulation is employed we speech with the microphone system of modulation is employed we speech with the microphone system of modulation is employed.

will, in outlining the fundamental principles, consider the simplest system of modulation. Later in the discussion we will take up in detail one of the most important systems.

Consider the microphone transmitter placed directly in the antenna, as in figure 4. The action of the transmitter in this case may be described as follows: The diaphragm of the microphone, when no speech is impressed, is morionless. In this condition the microphone has its normal resistance and the antenna current will have a definite normal value. Now assume that the microphone is spoken into. The microphone diaphragm upon which the speech waves are impressed, follows

every variation of speech and moves back and forth in unison with the speech waves. In this way the resistance of the microphone varies also with the speech. Since the microphone resistance is in the antenna, variations in its resistance will produce corresponding variations in the antenna current. A rise in the microphone resistance will produce a fall in the amplitude of the antenna current, and a fall in the microphone resistance will produce a rise in the amplitude of the antenna current. In other words a speech wave of the form of figure 5a will result from corresponding movements of the diaphragm, which produces corresponding variations in antenna resistance that results in a radiated current of the form of figure 5b. This radiated

manner as follows. Suppose the antenna resistance is 12 ohms total, including coil. Suppose the microphone resistance is only I ohm, normally. Then normally the total antenna resistance will be 13 ohms. Now assume that the microphone resistance varies the maximum possible, namely from I to zero. It cannot become lower than zero. Hence the antenna resistance varies from 13 ohms to 12 ohms, thus producing only about 8 per cent. variation in the resistance. Hence the antenna current amplitude will also only vary by 8 per cent., which is very small. Thus we see that if the microphone resistance is very low compared to the antenna resistance, there will hardly be any variation in the current amplitude and hence very small moduamplitude for maximum or complete modulation, we will therefore assume that the microphone resistance equals the antenna resistance, and call this resistance R. The total antenna resistance is therefore 2R, and the antenna current will be some value (i), when the set is not modulating. Assume now that the set is modulating. Complete modulation requires maximum possible change in antenna current, and this can only be accomplished if a maximum change takes place in the microphone resistance R. For maximum change the microphone resistance R at the most can decrease to zero and increase to maximum. In the first case when the microphone resistance decreases from R to zero, the total antenna resistance will decrease from



Diagrammatic details illustrating some phases of radio telephone operation

current has a varying amplitude, conforming identically with the speech wave of figure 5a. In this manner the modification or modulation of the radio frequency wave in accordance with speech is effected.

Since modulation is effected by varying the amplitude of the radiated wave, the greatest or best effect will be obtained when a given speech intensity produces the maximum change in the amplitude of the radiated current. When this maximum change in amplitude is obtained we say that we have "complete modulation." This is the aim of all systems of radio telephony.

Let us see what change in antenna current amplitude is required for complete modulation. In the first place what must be the value of the microphone resistance to secure most favorable output? This can be demonstrated in a simple and elementary

lation. On the other hand suppose the microphone resistance is 48 ohms, normally thus making a total resistance in antenna of 60 ohms. In this case most of the antenna energy will be consumed by the microphone as heat, leaving only a very small per-centage to be radiated. Thus if the antenna resistance is very small compared to the microphone resistance, even if complete modulation is had, there will be so little energy left for radiation, since the high resistance microphone absorbs most of it, that very little effect will be produced. The microphone resistance must not be too low or too high compared to the antenna resistance. Experiment and mathematical analysis show that maximum results will be obtained if the microphone has a normal resistance equal to that of the antenna.

In discussing the question of what change is required in antenna current

2R to R, hence the antenna current will rise to twice its normal value, namely, from (i) to (2i). In the second case when the microphone resistance increases from R to maximum, the antenna current must decrease to zero. For complete modulation, then, the amplitude of the antenna current must drop to zero from its normal value and rise to twice its normal value, as in figure 6.

It is obvious that this change in microphone resistance to zero and maximum, to secure complete modulation, is not possible. The best that can happen is that the resistance of the microphone alternates between some value less than R, but not zero, and some value greater than R but not maximum. Hence, modulation with this system can never be complete. In general practice engineers are content to secure, with this system, a percentage of modulation between 50 per

cent. and 75 per cent. Naturally, for a given power of the radio-frequency transmitter complete modulation will result in a much greater range than incomplete modulation. Consequently other methods of modulation have been developed which are capable of giving complete modulation. Regardless of what the system of modulation is, the principle of radio telephony is always the same. Namely, speech is transmitted by the radiophone by modifying or varying the amplitude of the radiated wave in such a manner that the amplitude variations coincide and are proportional to the speech variations.

There are two serious disadvantages in any system of radio telephony which modulates incompletely first is that since the variation in antenna current amplitude is not its maximum, the possible available full power of the set is not utilized, resulting in diminished transmission The second disadvantage is that if there is any distortion of speech in the set, this distortion will be comparatively greater when modulation is incomplete than when it is complete. The desirability, therefore, of systems which modulate completely becomes

One of the best circuits in this connection is the Heising modulation system. This is probably the most common circuit of all. Its operation is well worth mastering and we will consider it in detail. The circuit connections for this system are shown in figure 7. The circuit applies solely to tube sets, and requires an oscillator tube O, and a modulator tube M, both tubes being of equal power. If there are more oscillator tubes in parallel, then an equal number of modulator tubes must be supplied.

It will be noted that the modulator tube and oscillator tube are fed by the same plate generator through two choke coils L1 and L2. L1 is a radiofrequency choke coil and L2 is an audio frequency choke coil, both of very Since the radiohigh inductances. frequency choke coil is connected between the plate of the oscillator valve and the plate of the modulator valve.

it will be understood that no radiofrequency currents from the oscillator circuit can pass over into the modulator circuit, due to the choking action of L_I, which is used precisely for this purpose. The reactance of this choke coil is generally very much higher than the resistance of the plate circuit of the modulator tube.

The function of the audio-frequency coil L2 is to assist in the modulating action of the system. This is accomplished in the following way. When the microphone is spoken into the speech voltage generated across the secondary of the telephone transformer T is impressed on the grid of the modulator tube. Since this voltage is alternating, the resistance of the plate circuit of the modulator tube will vary correspondingly. Thus when the voltage is positive the resistance decreases, and when negative it increases. Consequently the plate current into the modulator tube will vary. However, the presence of the high reactance choke coil L2 prevents much change in the total plate current supply. Hence any variation in the modulator plate current must be accompanied by an opposite variation in the plate current of the oscillator tube. Suppose the speech voltage makes the grid of the modulator highly positive. As a result the modulator plate circuit resistance decreases and the plate current into the modulator tube must decrease. Since the total plate current supply is kept approximately constant by the choke coils, this increase in modulator plate current must be accompanied by an equivalent decrease in the oscillator plate current. The opposite takes place when the modulator grid becomes highly negative. Now experiment actually shows that there is a slight variation in the plate current supply when speech is applied. This small audio-frequency variation when it takes place in the audio choke coil L2 results in the generation of a very high audio-frequency potential across the terminals of L2, corresponding to the speech. The speech voltage generated in the plate circuit across L2 is equal to

Voltage = 2π fLi

where f is the frequency of the speech, and L the inductance of L2 and i the variation in current through L2. Hence we see that even though i the current variation may be very small, by making the inductance of L2 very high the audio-voltage generated across L2 can also be made very high. This audiovoltage across the choke coil L2 is impressed on the plate of the oscillator tube; i. e., super-imposed on the D.C. voltage of the oscillator tube. Hence, the resultant voltage on the oscillator plate will vary with the speech voltage. But the output of the oscillator tube is proportional to the voltage of the oscillator plate. Hence the output will be proportional to the speech voltage and a wave modulated according to the original impressed speech will be

This modulation system is capable of giving complete modulation. Complete modulation requires that maxinium change takes place in the antenna current amplitude. In order to accomplish this, the normal antenna current amplitude must be reduced to zero. This means that the plate voltage must drop from normal to zero. Hence the maximum amplitude of the speech voltage applied to the oscillator plate must be equal to the plate D.C. voltage: supplied by the generator. When this is the case, shown in figure 8, the plate voltage on the oscillator tube is reduced to zero on the negative cycle of the speech wave, since the resultant plate voltage equals the sum of the D.C. plus the A.C. speech voltages. On the positive cycle the plate voltage rises to twice the D.C. value of voltage for complete modulation. This voltage of the speech can be secured by properly designing the telephone transformer T so that enough voltage is applied to the modulator grid to produce enough change in the modulator plate resistance, and by designing the choke coil L2 so that the resultant change in current through it will produce the audio-voltage amplitude across L2. In other words, unlike the system of the microphone in the antenna, there is nothing inherent in this system which prevents complete modulation from being obtained.

Regeneration Systems

By Ralph R. Batcher

THIS is a mystic word to amateurs and thought by many to cover all of the phenomena that are observed in vacuum tube circuits. The principle of regeneration is simple and distinct—a fact which can hardly be said of all the methods required to produce it.

detector is more sensitive than a mineral detector because most of the energy supplied to the telephone receivers comes from the detector circuit itself. It is somewhat similar to money put into the bank which is later withdrawn with the interest that has accumulated. More is withdrawn than

connection with a receiver using a vacuum tube detector, the output is more than the radio frequency input. with the surplus energy coming from the plate circuit battery. Thus it is the same as getting from 200 per cent. to 1,000 per cent. interest on the energy supplied by the antenna. Of course, It is well known that a vacuum tube put in. Thus in a similar way, in the bank — which is the plate circuit

Digitized by CTOOGIC

UNIVERSITY OF MICHIGAN

battery — doing this kind of business, will become bankrupt after a while, but fortunately the battery is easily restored by putting other dry cells in the plate circuit or recharging the old ones if storage cells are used.

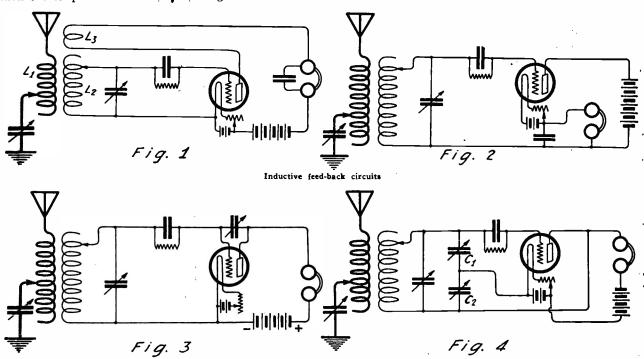
For many years amateurs were content by getting this amount of interest on their investment of incoming energy, but now with the use of regenerative receivers they want to get compound interest. This is what is done by regeneration. With one of a number of coupling schemes part of the energy from the telephone receiver circuit is sent back through the tube again, resulting in still larger currents in the plate circuit — the circuit in which the telephone receivers are lo-

set itself is often to blame as it is the combined effect of both the sending and receiving decrements that determine the apparent broadness of the wave. Less interference is ordinarily encountered when using regenerative receivers.

The only thing necessary to add to a vacuum tube circuit to produce regeneration is some device that will return some of the energy from the output or plate circuits to the input or grid circuit. This may be done with either inductive, capacitive or resistance coupling between the grid and plate circuits. It is necessary with any system to provide a fine adjustment of the coupling so that the regeneration is not overdone to cause

may be desired. Another variation of this system is to omit the grid condenser and to adjust the valve so that no rectification takes place in the first tube. In this case high frequency currents are induced back. Another valve is then used to detect these oscillations that has a grid condenser in its

Another method of inductive feed-back is shown in figure 2. Here the telephone receivers are so connected that they form part of both plate and grid circuits, acting as an impedance coupling or a one-to-one transformer. This method of securing regeneration does not permit any control by the operator and unless additional features are added other methods are better suited to amateur needs.



cated — part of which, of course, goes back through the tube again. The plate current then increases until some factor in the circuit limits the output and the action becomes steady. This limiting factor may be the vacuum tube itself, the resistance of the associate circuits or the telephone receivers. The result is that the signal is amplified many times the normal amount and much greater distances are attained. Inaudible signals without regeneration sometimes become very strong with regenerative circuits.

An additional feature in regenerative receivers is that tuning is very much sharper. The reason for part of this is that the decrement of the receiver is lowered. When a certain transmitting set is heard on a wide range of wavelengths it is ordinarily set down as having a broad wave. However, the decrement of the receiving

distorted signals with an unnatural tone.

Capacitive coupling feed-back circuits

Two things must be considered: The polarity of the currents so applied back on the grid at each instant must be the same as that due to the incoming signal currents, and the amount of coupling must be less than that necessary to produce stable and continuous oscillations (singing) which would continue after the signal wave had stopped.

One of the best-known methods to obtain regeneration utilizes the inductive feed-back circuit. This scheme is shown in figure 1. The oscillations in the plate circuit for the most part have the same frequency as the group frequency of the transmitting set if the valve is adjusted properly. The coil L₃ is in series with the telephone receivers and induces a current to either the antenna or secondary circuits as

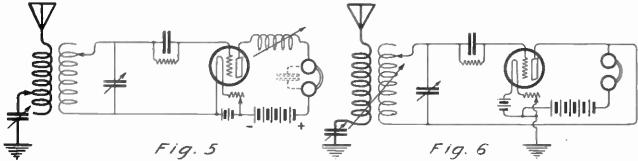
A capacitive coupling method is shown in figure 3, where a variable condenser is connected across the grid and the plate of the valve. The size of this condenser depends largely upon the range of wavelengths desired. A condenser having a maximum capacitance of .0004 mfd. will be suitable for a receiver up to 3,600 meters wavelength. It should have a very low minimum capacity or else provision must be made to disconnect both sides from the circuit when regeneration is not required. This condenser will affect the wavelength — especially on short-wave receivers — so that retuning is necessary each time the coupling is varied. This effect brings it into disfavor with many experimenters for short-wave receivers.

L₃ is in series with the telephone receivers and induces a current to either the antenna or secondary circuits as

Digitized by Google

Original from UNIVERSITY OF MICHIGAN ries across the plate and grid of the valve and the midpoint between them is connected to the filament. Sometimes both condensers are mounted on the same shaft and operated by one knob. In this case the capacity of one condenser may be increased while the capacity of the other is decreased at

It is generally conceded that for short-wave receivers the tuned plate system of regeneration is best suited to the needs of the average experimenter. This system is shown by a representative circuit in figure 5. The variable inductance is used to tune the plate circuit to the frequency of static field between the plate and filament within the tube. This variation of grid potential acts to produce regeneration in the same way as with other systems. In building this circuit the inductances should be somewhat larger than the secondary of the tuner —if tuning is aided in the secondary



A tuned-plate circuit and the ultraudion circuit

the same rate. The plates of these condensers are preferably designed so that the capacity across the pair remains as nearly constant as possible with whatever adjustment each individual condenser has. In this way the regeneration adjustment does not detune the circuit as much. The minimum wavelength, however, is increased since the effect is the same as if a single fixed condenser is placed across the tuning condenser in the secondary circuit.

Condenser C₁ may be fixed and the coupling controlled by varying the bridging condenser across the plate circuit. When the latter condenser is at its maximum capacity the regeneration is at a minimum. It may have a maximum capacity of .oot to .oo2 mfd, for wavelengths up to 3,500 meters.

the incoming waves. Ordinarily the capacitance of the receiver cord will act as a condenser shunting the high impedance telephone receivers or often a small fixed or variable condenser is added at that place. The inductance is preferably of the variometer type. Tuning the plate circuit to the incoming waves is in itself instrumental in increasing the strength of the signals barring any regenerative effects. When a potential is applied to the grid by an incoming wave the plate current suddenly increases or decreases as in the case of any vacuum tube receiver circuit. This change in plate current will induce a potential across the inductance L which will oppose the potential of the plate battery. This will have the effect of momentarily changing the potential on the grid since the grid is located in the electrocircuit with the aid of a variable condenser across the tuner — since the capacity in the plate circuit is much smaller.

One of the first methods of regeneration used is the ultraudion system shown in figure 6. Its main feature is that it can be used without the use of any auxiliary equipment in the circuit. Ordinarily it is best adapted for long-wave receivers only. A further advantage is that the circuit may be readily changed back to a non-regenerative circuit if desired. As shown by the diagram the wire that usually connects from the secondary of the receiving tuner to the filament is connected instead to the plate. In many sets best results are obtained with one side of the filament grounded. Its action is not unlike that of the capacitive coupling of figure 4.

A Low Voltage Radiophone

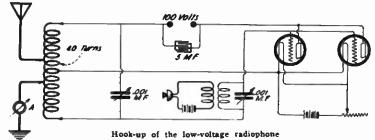
I N common with many amateurs of limited means the writer for a long time allowed himself to be scared out of owning a radiophone by the high-cost-of-plate voltage "bugaboo." A little experimenting has given the writer a radiophone that gives good speech at two miles, with the receiving station using one tube in a regenerative hookup. The total cost of the set would be about thirty dollars if everything had to be bought, but a real amateur can get it for much less.

Figure 1 shows a familiar circuit that has been found to be very satisfactory, being easily handled and stable and efficient in operation. It gives nearly twice the antenna current of any other circuit tried.

Two Radiotron U.V.-201 tubes in parallel with a plate voltage of 100 gives an antenna current of .2 ampere. Filament current is kept at 1.1 amperes. This does not overload the

tubes in any way and they should give good long service.

Plate voltage is supplied by standard three-cell flashlight batteries. The life of these batteries can be materially increased by removing the cells from or cases if assembled untreated will absorb moisture, and at twenty or more volts leakage will become a serious matter, as regards the life of the battery. The writer has a 22½ volt battery assembled in this way that has



the paper cases and coating all the outside of every cell, except contact points, with air drying insulating varnish. Treat the paper cases in the same manner, inside and out. Varnish the box or rack employed for holding the assembled battery. The paper tubes

been in use for two years and four months and is apparently still good for some time. For a modulation transformer the writer is using a Wayne bell ringing transformer 110/12 volts, stepped up. At 125 volts the writer has obtained .3 ampere in the antenna.

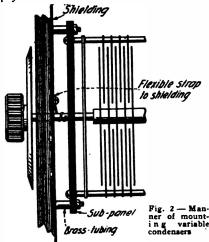
Digitized by GOOSIC

UNIVERSITY OF MICHIGAN

A Shielded Short-Wave Receiving Set

By Richard Payne

LL of us who have had trouble in tuning, and difficulty in preventing a multi-stage receiver-amplifier set from howling, will admit that anything which will help eliminate trouble of this nature will be heartily welcome. Shielding, if properly carried out in a set, will go so far in this direction that it will amply repay one for the small amount of extra



work necessary to include it in a set. If improperly used, however, it may cause so much loss in the efficiency of a set as to make it worse than useless.

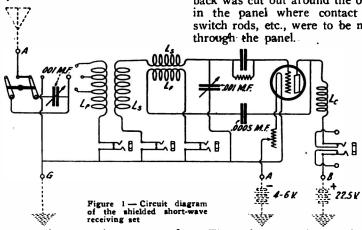
The set described herein was constructed after a study of capacity effects between different parts of the circuit, and advantage is taken of shielding in the mounting. The strength of the received signals is equal to that on a previous set constructed from the same equipment, minus the shielding.

First we shall consider the type of circuit which has been found admirably suited to shielding. It is to be understood, however, that the apparatus for any of the popular types of receiving circuits may be mounted in a shielded cabinet provided certain precautions are observed in arranging the apparatus.

Referring to the circuit diagram in figure I it will be noted that one side of the primary Lp, the secondary Ls, and the feed-back inductances Lf are connected to ground through jacks. With this arrangement maximum efficiency is obtained on the short wavelengths for which the set was primarily designed. The jacks in the circuit permit an external tuner for longer wavelengths to be easily connected. Such a tuner when used should have each of its three coils so connected to a separate plug that when the three plugs are inserted into the proper jacks the coils of the external tuner will be connected in series, thus aid-

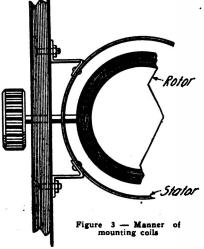
ing the corresponding coil in the regular tuner. It is obvious that the jacks and plugs thus used do introduce a certain amount of capacity across each of the external tuning coils. However, the effect of this will be negligible at the longer wavelengths, provided too much extra capacity is not introduced by the leads from the plugs to the external tuner. The positions of the primary and secondary condensers are such that when changed they affect the entire primary and secondary inductances, whether the external tuner is used or not.

In order to prevent the voice currents from being shunted through the feed-back coil to ground and to prevent the B battery from being shorted, a small fixed condenser is connected between the plate of the tube and the feed-back coil. When reception is taking place at a two-hundred-meter wavelength, this condenser with a value of .0005 mf. offers approximately 200 ohms impedance of the radio frequency, which is negligible in this circuit. The same value of capacity at average voice frequency, 800 cycles, offers approximately 400,000 ohms impledance, so that it should function very satisfactorily. Con-nected in series with the plate of the tube and the phones or primary of the inter-stage transformer and B battery is an inductance of approximately .003 henry. At the radio frequency for two hundred meters this offers 28,260 ohms impedance, and at the average voice frequency of 800 cycles the impedance is of the order of 15



ohms, so that it serves the purpose of preventing the radio frequency from being shunted to ground through the capacity of the telephone cord or through the internal capacity of the inter-stage transformer. At the same time the effect on voice frequencies is negligible.

Now for a few points to be observed in the mechanical construction of the set. The back side of the bakelite panel for the set is covered with a layer of brass a few thousandths of an inch thick. In this connection, a solid panel of metal, either aluminum, brass or copper, could be used very nicely in place of the bakelite panel. The face could be finished black or



as desired. In order to mount rheostats, switches, jacks, etc., it would be necessary to cut an opening in the metal and mount a small piece of bakelite or hard rubber over the opening by means of small screws or brads. The usual drillings could be made in this piece of bakelite for the switch points, etc. In the set constructed the metal covering on the back was cut out around the openings in the panel where contact points, switch rods, etc., were to be mounted through the panel.

The primary and secondary condensers were each mounted on a small sub-panel of bakelite, which in turn was mounted on the back of the main panel in such a manner that the nearest surfaces of the two panels were separated by one inch. The manner of mounting this panel is shown

Digitized by Google

Original from UNIVERSITY OF MICHIGAN in figure 2. The shaft on which the movable plates are mounted runs through to the face of the panel and is equipped with the usual dial and knob and is conected directly to ground on the shielding.

The primary inductance is wound on a piece of bakelite tubing 3½ inches in diameter. The winding consists of 65 turns of No. 24 D.C.C. wire with taps at the 15th, 25th, 35th, 45th, 55th, and 65th turns. Inside of this tube is mounted a wooden variometer rotor which is three-sixteenth of an inch smaller in diameter than the inside of the tube. The winding on this wooden rotor consists of 28 turns of

No. 24 D.C.C. wire and forms onehalf of the secondary inductance. The feed back, or "tickler" coil, consists of 35 turns of No. 24 D.C.C. wire on a second piece of bakelite tubing the same size as used for the primary inductance, and is mounted at right angles to the primary. Inside of this is a second wooden rotor identical with the one mentioned above. The winding on this rotor consists of 30 turns of No. 24 D.C.C. wire and constitutes the second half of the secondary inductance. Both of the stationary coils mentioned above are mounted as shown in figure 3. This provides a certain spacing between the conduct-

ors which form the winding on the lower side of the coil and the shielding. This spacing should be at least one-half inch in order to reduce capacity effects. For the radio frequency choke Lc a 400-turn honey-comb coil was found satisfactory.

All the wiring on the set was done with No. 14 hard drawn copper wire covered with varnished sleeving, except the leads to the variometer rotors, which were of flexible stranded wire with a braided covering. All the wiring should be kept at a reasonable distance from the shielding in order to avoid any noticeable capacity effects.

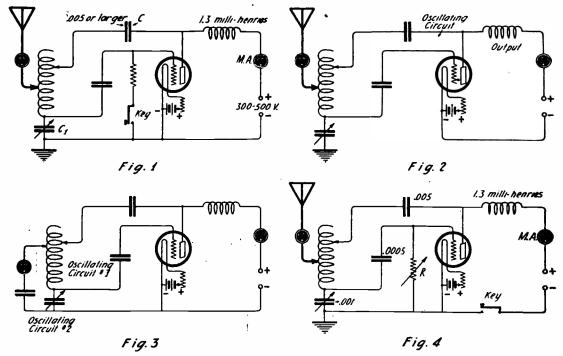
Suggestions on C.W. Circuits

By George N. Garrison

N page 43 of the October, 1921, issue of THE WIRELESS AGE, appears a hook-up and description of a "C.W. Transmitter" that can be made to function infinitely better.

The main disadvantage of the circuit shown lies in the fact that the author has provided no means for preto the filament, is prevented from flowing into the antenna and ground and is, of course, totally lost as far as transmission is concerned. For that reason, a choke "K" of approximately 1.3 millihenries has been added and for transmission on 200 meters, this size choke is highly efficient.

spondent for the simple reason that when the key is raised, the oscillations immediately stop and the plate current (and grid current) increases anywhere from 2 to 4 or 5 times its normal value. The writer has known the grids of certain tubes to actually melt when operated with the key in the grid



venting the high-frequency current in the oscillating circuit (between plate and grid), from backing up through the high-potential source to the filament. By preventing this, the author would have been able to obtain a considerably greater antenna current. The complete hook-up, made more efficient, is shown in figure 1.

In figure 2, which shows only the two circuits, the oscillating and the output, any current from the oscillating circuit that finds its way back

The sole purpose of condenser C-3 in your correspondent's diagram is to prevent the high potential from reaching the plates of his variable condenser, C-1. Since the greater the capacity of a condenser the more easily will the high-frequency current pass through it at any specific wavelength, this condenser should be large with respect to the coupling condenser, C-1. In no case should it have a capacity less than .005 mfd.

It is not advisable to place the key in

circuit. The most approved place for the key is in the negative lead of the high potential, as shown in figure 4-When thus connected and the key released, the oscillations immediately cease as before, and the plate, or space. current returns to zero.

The value of the resistance "R" in figure 4 should be variable and should be increased with an increase of plate potential. 5,000 ohms is approximately correct for a plate potential of 300 volts when using a W.E. "E" tube as

UNIVERSITY OF MICHIGAN

The Monthly Service Bulletin of the

${f N}$ ATIONAL ${f A}$ MATEUR ${f W}$ IRELESS ${f A}$ SSOCIATION

Guglielmo Marconi President

J. Andrew White Acting President

H. L. Welker Secretary

Founded to promote the best interest of radio com-munication among wireless amateurs in America

NATIONAL ADVISORY BOARD OF VICE-PRESIDENTS

Prof. A. E. Kennelly
Harvard University

Maj. Gen. George O. Squier
Chief Signal Officer, U. S. Army

Rear Admiral M. Johnston
Director of Naval Communications

Prof. Alfred N. Goldsmith
College of the City of New York

Instructing Engineer

E. E. Bucher

Prof. Charles R. Cross
Massachusetts Institute of Technology

HEADQUARTERS: 326 BROADWAY, NEW YORK

THE committee which was appointed some time ago by the Postmaster-General of Great Britain to investigate the advisability of allowing the amateurs of the British Isles greater privileges has decided to make some radical changes in the present regulations, all in favor of the amateur.

For one thing, a wave-length of 440 meters has been sanctioned for amateur transmission, in addition to 180 and 1,000 meters pre-

siasts-father and son-ruled that an amateur radio station is not a nuisance, accord-

several persons, seeking the injunction, complained of buzzing noises interfering with their sleep between 9 p. m. and 7 a. m., when the radio plant was alleged to be in operation.

The chancellor held that the noise is one that persons must become accustomed to.

The revised by-laws were adopted. Final arrangements were made to have

Final arrangements were made to have the complete radio telephone transmitter and receiver in operation at the next meeting. A committee was formed to visit and assist the novice who is having difficulty with his apparatus. The following were named to serve on this committee: H. L. Buskey, M. W. Barrett, D. F. Fisher.

The subject of local interference was given a lengthy discussion and brought out the fact that the receiver using the oscillating audion is one of the worst offenders.

Many technical subjects were discussed.

Many technical subjects were discussed. The most prominent speakers were L. H. Gilpin, M. Ferris, A. A. Kubiac.
The association will hold its regular meet-

ings every Wednesday evening in the head-quarters at 222 Brewer street, Norfolk, Va.

WITH the installation of a code school, the Louisville Radio Club promises to become one of the leading local civic organizations. The club, which was formed re-cently by a few radio enthusiasts, now has a membership of more than seventy, and new applications for membership are coming

in at every meeting.

The club was organized through the efforts of W. A. Link, president of the H. C. Tafel Company, 236 West Jefferson street,



The Milwaukee Amateurs' Radio Club. Officers: (first row, left to right) E. J. Seifers. L. S. Baird, E. W. Ruppenthal, H. F. Wareing, L. W. Klingbiet, A. J. Simandi and I. H. Strassman

viously authorized. Amateur installations devoted to receiving only will hereafter be exempt from inspection, and all restrictions as to the size of receiving aerials are re-moved. No change in the regulation regarding power was made and the provision of 10 watts input still stands.

The committee reported further that it desired to give amateurs all the freedom which was compatible with public interest. This may, or may not, mean an increased power allowance. Δ Δ

RADIO amateurs of St. Louis gave an interesting demonstration recently when station KSD was silent for five minutes to allow the president of the St. Louis Radio Association, Dr. Charles L. Klenk, to make a statement concerning the drive for increased membership and to explain the benefits it offers to all interested in wireless. To illustrate one of the functions of the association-air traffic rules-and to show what might result without these regulations, Dr. Klenk asked all sending stations, at the end of his address, to operate for two minutes

under full power.

No sooner had Dr. Klenk given the word than transmitters were busy with interna-tional code signals. Rotary spark gaps, CW outfits and the smaller spark coils all joined in a bedlam of dots and dashes. At the end of two minutes the confusion ceased and the regular program of KSD was resumed. Δ Δ

MARTINEAU, chancellor of Pulaski County, Arkansas, in refusing to grant an injunction against two radio enthu-



Transmitting and receiving equipment of 8JP, owned and operated by Osear A. Chamberlain, Akron, O.

THE first meeting of the Hampton Roads, Va., Radio Association was marked by an attendance greater than any previous gathering of the association, and the increasing interest of the public in radio affairs was evidenced by the unusual number of vis-itors present. Many new members were enwho sent notices to a number of radio operators in the city asking them to attend a meeting for the purpose of organizing a radio club. More than twenty-five radio fans attended the opening meeting and decided to organize the club on a semi-technical and social basis, and to include everyone who has a desire to become familiar with radio.

Digitized by GOOGIC9

Original from UNIVERSITY OF MICHIGAN

Prize Contest Announcement

The subject for the new prize contest of our year-round series is:

INDOOR ANTENNA WITH CRYSTAL SET

CLOSING DATE

JULY 1, 1922

Contestants are requested to submit articles at the earliest practical date.

Prize winning articles will appear in the September, 1922, issue.

All manuscripts should be addressed to the Contest Editor of The Wireless Age.

PRIZE CONTEST CONDITIONS—Manuscripts on the subject announced above and drawing is taken into account. Finished aro needed, but neatness in the practical date is general utility, originality and drawing is taken into account. Finished aro needed, but neatness utility, originality and drawing is taken into account. Finished aro needed, but neatness utility, originality and drawing is taken into account. Finished aro needed, but neatness utility, originality and drawing is taken into account. Finished aro needed, but neatness utility, originality and drawing is taken into account. Finished aro needed the new broadcasting listeners.

PRIZE CONTEST CONDITIONS—Manuscripts on the subject announced above bring is taken into account. Finished aro needed, but neatness utility, originality and drawing is taken into account. Finished aro needed, but neatness are not in a position to erect out door a ratic na and the subject same of the boys have been getting excellent results with indoor antenna and crystal sets and we want this explained in detail for the new broadcasting listeners.

PRIZE CONTEST CONDITIONS—Manuscripts on the subject announced above bring is taken into account. Finished aro needed, but neatness aro not in a position to erect out door a rate na and crystal sets and we want this explained in detail for the new broadcasting listeners.

Prize SONTEST CONDITIONS—Manuscripts on the subject announced above but neatness are not in a position to erect out door a rate na and crystal sets and we want this explained in detail for the new broadcasting listeners.

LEARN THE CODE THIS SUMMER

Get all the fun there is to be had from your wireless set. Learn to read the dots and dashes and double your pleasure.

The Marconi-Victor Records

Provide the ideal instruction.

SIX DOUBLE FACED RECORDS-TWELVE LESSONS

From the alphabet to press and code work. Actual operating conditions reproduced. Satisfaction guaranteed.

Price: \$5.00 per set

Wireless Press, Inc.

326 BROADWAY **NEW YORK**

A committee, composed of J. B. Riley, George DuR. Farleigh, Carl Pflum, F. L. Sparr and J. N. Ruffner, was appointed to draw up a set of by-laws and rules and present them for adoption at the first regular meeting, which was held April 3. stitution was adopted and officers for the coming year were elected, after which Mr. Link donated a room on the second floor of the H. C. Tafel Company Building to the club, to be used as a temporary clubroom.

Officers of the organization who were elected are J. B. Riley, president; George DuR. Farleigh, vice president; C. E. Weigel.

secretary and treasurer; R. L. Mercke, chairman of the membership committee; Jack Ward, chairman of the entertainment committee, and John L. Green, chairman of the

engineering committee.

THE bi-monthly meeting of the Radio Club of Long Island in the rooms of the Plaza Business School, 257 Bridge Plaza North, Long Island City, was attended by fifty members. A new constitution was adopted.

In the drawing for a complete radio out-fit, the holder of the lucky ticket was Jo-seph Levine. Refreshments were served by

the entertainment committee.

During the luncheon, tickets were sold for a "Blind Horse," which proved to be a radio receiving vacuum tube, and it was won by Lyman J. Wiggin of Elmhurst. Many interesting and humorous radio sto-

ries were told by Dr. Miller and other members. \triangle \triangle

T. JONES, of New Orleans, has sev-E. T. JUNES, C. ered his connection with the Shipping Gulf Division. Board as radio and has become A the radio department of the letter supply Comthe radio depany of that city.

A FATHER and his some a second boy, serious, saved from death by an electr. 4 and 'जार in a tragedy brought on when a crossed a 2,200-volt electric wire land, O.

The dead are Carl Braun, 48 years his son, Henry, 15. The injured lad is land Leber, 15. The tragedy resulted 1 the haste of four boys to set up a hon made receiving set to hear the local concen Young Braun, aided by Carl Longstreet.

17, had attached the aerial of the set to the chimney of the Braun home and thrown it over a high-tension electric wire. Disregarding warnings of Longstreet to let the aerial ing warnings of Longstreet to let the aerial alone until he had tied a rope to it, young Braun and Leber clutched the aerial. Meanwhile friction of the aerial had rubbed of the insulation of the electric wire. A flash of flame followed. Young Braun was instantly killed. His father rushed to rescur him. He too died within a farm gingst. He, too, died within a few minutes

Learn to Send the Code in Half the Time With the Genuine IMPROVED

MARTIN VIBROPLEX

Semi-Automatic Telegraphic Sending Machine

With the easy-to-operate Improved Martin Vibroplex you can learn to send the Code in half the time that it will take you on the old key. It will enable you to quickly and easily qualify as a good Code sender.

The Vibroplex transmits clearer and faster signals than is possible on the old key. It holds all long-distance sending records, and is used by wireless operators everywhere. If you want to be rated as a good code sender—get a Vibroplex. You'll wonder how you ever got along without it.


Equipped with improved Trunnion Lever, and Extra Heavy Contact Points Throughout.

Get Your Order in NOW! JAPANNED BASE....\$17

Prompt Shipment NICKEL-PLATED BASE ... \$19

Money Order or Registered Mail

THE VIBROPLEX CO., Inc., Dept. WA, 825 Broadway, NEW YORK



The Vibroplex is used by Code Instructors of Radio Institute of America (formerly Marconi Institute), America's Foremost School for Instruction in Radio Telegraphy, in Teaching Code Reception-

Order NOW!

J. E. ALBRIGHT President.

A NEW radio organization has been organized at San Francisco. It is called the Radio Technical Association,

The first regular meeting of this body took place recently at the I. O. O. F. Hall at Grove and Nineteenth streets, Oakland.

Grove and Nineteenth streets, Oakland.

Tentative plans as drawn up at the first gathering state that any person over 18 years of age, of good character and interested in radio in keeping with the intentions of the organization is eligible to membership. The officers elected were as follows:

F. A. Brandis, president; C. Eiferle, vice president; A. P. Monteiro, secretary and treasurer, and C. Poage, sergeant-at-arms.

THE following officers have been elected by the Radio Association of Greater New York: A. K. Ransom, president; H. Bentman, first vice president; M. L. Powers, recording secretary; R. H. Strahlman, corresponding secretary; E. Wilbur, sergeant-atarms, and M. Hendricks, treasurer. Meetings are held every Monday night at 8 o'clock at the Fort Washington Branch, Public Library, No. 535 West One Hundred and Seventy-ninth street. Seventy-ninth street.

A N invitation to the public to listen in on broadcasting programmes is extended by the Hudson City Radio Chib, Inc., No. 37 Sherman avenue, Jersey City, N. J. The club rooms are open any from 9 a. m. to 10 p. m. A regular branch of the string, held once a month, is open for the last willy. The club's call number is 25 feb. The station operates every the last room in 20 feb, and would like refer the sign and the sign and the string and the sign and the string and the

isy a New York, N. J., Ledger:

Loss and Less Ralph H. Dixon, 185

Chord averue. Mr. Dixon made a model

one of the most remarkable that of the show, and mounted a work-Smallest

Smallest working set: John M. Bien, Sunset avenue. This set measured one nich square, worked perfectly, and was all hand-made.

3. Most efficient crystal detector: C. Johnson, 83 Third avenue.
4. Most home-made parts: J. Horacio

Rodriguez, 725 High street.
5. Most efficient vacuum tube recoiver.
Roscoe D. Conklin, 259 Westfield avenue, Elizabeth.

6. Most efficient vacuum tube receiver with amplifier: C. H. Lane, 465 Clifton avenue.

7. Best radio frequency receiver: Gaston de Requier, 209 Lake avenue, Lyndhurst.

8. Best regenerating set: Rudolph Knapp,

Cedar Grove.

9. Best set by Boy Scout: Henry Droughn, 15 Coledge place.
10. Best set in show: Lysander E. Wright, Jr., 567 William street, East Orange.

Δ

THE Nashville, Tenn., Radio Club held a meeting recently at the Y. M. C. A. and discussed at length plans for interesting a greater number of people in the city in the wonders of radio and providing them with competent advice and instruction along such lines.

The radio club also expects to appoint educational, electric and publicity committees within a short time and to secure a

competent man for inspector. There are no fees connected with membership in the radio club and there will likely be no charge for instruction. The officers are E. L. Spain, president; Moregor Smith, vice president, and Joseph Weis, secretary and treasurer. Δ

THE Radio Club of the Schenectady Y. M. C. A. met with Leroy D. Lester and Wendell King of the research department of the General Electric Company and member of the Union College Radio Club. At this time the plan of the executive committee to purchase a three-unit set, which would com-municate with stations at Washington, D. C., Chicago, Pittsburgh and all within a thousand mile radius, was approved. This set will be purchased at once and installed by Mr. King, the expense being borne jointly by the Radio Club and the Men's Brotherhood of the Y.

THE Belmar, N. J., Radio Club held its meeting Friday evening, March 31, at the home of Chester R. Davison, the club's secretary. The early evening was devoted to business, after which refreshments were served by Mrs. Davison. The remainder of the evening was spent in sociability. $\stackrel{}{\Delta}$

THE regular meeting of the Chester, Pa., Radio Club was held on April 14. A complete discussion on crystal circuits was given by H. McFadden. Committees were appointed to take care of various subjects, such pointed to take care of various subjects, such as procuring speakers and formulating by-laws. Mr. Burns was appointed chairman of publicity and Mr. McFadden chairman of rules. It was decided that the name of the organization be the Chester Radio Club. The officers elected for the year are: Mr. Bell, president; R. Webster, vice president; R. Reis, secretary-treasurer.

FIRCO

JACKS


The complete line, which engineers have pronounced the best on the market and in full keeping with the high standard of all "Firco" products.

99 % Sterling Silver Contacts with nickel-silver springs. Try them out and test against others and note particularly their resiliency and perfect contact.

FIRCO BULL DOG PLUGS (Use with Fireo Jacks)

"The Harder You Pull, the Tighter It Grips"

TYPE-34B



TYPE-203 J

TYPE - 202 J

TYPE-201 J

The one plug that you DO NOT need a screw-driver or soldering iron

For Immediate Delivery

FIRCO JACK PRICES

Single Circuit open\$.70 Single Circuit closed85 Double Circuit closed 1.00 3 Spring Automatic Filament Control 1.20 5 Spring Automatic Filament Control 1.50 At your local dealer or write us

direct for name of nearest jobber.

JOHN FIRTH & COMPANY

709 SIXTH AVENUE

NEW YORK CITY

A CHICAGO radio fan made a set and then discovered his landlord would not

let him put up an aerial.

The landlord has no rules against screening the windows, however, and this gave the radio bug his chance. He screened the window with copper mesh wire, properly insulated, hitched his lead to it, and says he hears "everything."

THE Harrisburg, Pa., Radio Club has adopted the following rules and regulations:

"In order to give due consideration to the man who listens only to radio broadcasts, all amateurs' operating transmitters will refrain from using same during a period from 7:30

p. m. to 10 p. m.

"Licensed spark C. W., or phone sets will have the air from 10 p. m. These stations will be arranged alphabetically by the Harrisburg Radio Club and the said transmitters

will two QT the number of messages they have to transmit. This is for the purpose of having them get lined up on the evening

"The period from 10.15 p. in. to 10.45 p. in. is for all spark coils only. During this time no Rock Crushers, CW, or phones will answer if called. This is to give the spark coils the time to work each other without interference.

"The period from 10.45 p. m. to 2 a. m. will be for the high-powered stations only, and the spark coils will absolutely stop transmitting at this period unless said coil wishes to talk with a said high-powered station.

"The period from 2 a. m. until the succeeding afternoon at 4 o'clock will be turned over to every transmitter; i. e., free air.

"From 4 p. m. until 6 p.m. the spark coils will be given an opportunity for local work referred to in paragraph three.

"From 6 p. m. to 7.30 p. m. will be open for high power stations who wish to transmit to local amateurs or any other work Note: The high-powered station will be designated as those who have at any time worked outside the city, a distance of twenty miles or more.

"These rules will apply Sunday as well as weekdays.'

Δ

'HE latest radio "bug" to announce that he is the proud possessor of the smallest radio outfit in the world, is Alfred J. Di Giovanni, a 14-year-old freshman in the Union high school of Knoxville, Pa. His outfit is less than one inch square, not much larger than a nickel, but it is claimed to have recorded distinctly the programs broadcasted by the large broadcasting stations in East Pittshurgh, which is about fifteen miles from Di Giovanni's home.

NO matter what else you do, don't try to receive during an electrical storm. Ground your antenna and sit back in the knowledge that no lightning is going to burn out your set and possibly your house.

Δ

M EMBERS of the Caldwell, N. J., High School Radio Club have been busy assembling their new receiving set, recently purchased from the appropriation made them by the Board of Education. It con-sists of a Simplex short wave tuner, with one step of amplification. The balance of the fund will be used to install a 5 watt C. W. transmitting set.

The club has been allotted separate quarters in the school building in which to in-stall their station and hold their meetings. and the association is altogether in a flourishing condition.

THE 100 watt C. W. station of C. J. Dow, Mani, Hawaii, has recently been in communication with several amateur stations on the Pacific Coast.

ONE 5 watt transmitting tube is used at Amateur Station 8 BO, of Detroit. which has been heard frequently of late by Lawrence Mott, Station 6 XAD, on Catalina Island, Calif. Mr. Mott has also frequently heard Station 8 HJ, Elmira, N. Y. The latter station uses a 10 watt transmitter.

Δ

RALPH SHOWERS, Shelbyville, Ind., made a dietaphone record of a concert from Detroit, recently, then played it on the Dictaphone the next day, for the benefit of his family.

Δ

A MATEUR radio operators at Norfolk. Va., are admonished by Admiral A. C. Dillingham, Director of Public Safety, that it is necessary to obtain a permit from the city electrical department before installing wireless apparatus. This permit is easily obtainable by application to the department.

This requrement is a fire-prevention measure, and applies more directly to transmitting apparatus rather than to receiving sets. The reason, as explained by the electric officials of the city, is that it is necessary for wires to be grounded when installing transmitting apparatus, and in view of this fact such wires prove a hazard in time of electrical storms.

THEVES broke into the offices and storerooms of the Central Electric and Lock Company, 1309 Arch street, Philadelphia, recently, and stole materials valued at \$2,000, including much radio apparatus.

Here's Your Trouble

When your tube burns out before it has given you its normal service, you know it's been overloaded.

When you fail to secure good results from the use of your tubes

you know you are not using them correctly.

If you've been regulating your current by the degree of illumination of the filament you've simply "taken a long chance"-

Here's Your Remedy-

Every make of tube should be operated at some specific voltage, as the manufacturer tells you. Don't GUESS at this voltage—its limits are extremely narrow. Install a





Model 301 Filament Voltmeter

and you can quickly establish and maintain exactly the proper voltage, prevent premature burn-outs, increase the life of your tubes and secure satisfactory results.

One burned-out tube will almost pay the cost of a Weston Filament voltmeter.

Is it reasonable to continue your high tube replacement expense and unsatisfactory service when so simple and certain a remedy is so easily available?

Our Circular "J" describes in detail Weston Filament Voltmeters and other important instruments invaluable to owners of up-to-date receiving and transmitting sets. Send for a copy without delay, if your dealer eannot supply you.

WESTON ELECTRICAL INSTRUMENT CO.

27 Weston Avenue, Waverly Park, Newark, N. J.

Branch Offices in all Principal Cities

HE prize of \$25 offered by the Detroit THE prize of \$25 officials for the best homemade set by girls was won by Miss Betty Rothius, 10, daughter of Mr. and Mrs. John G. C. Rotfus, Henry Clay Hotel. Her set is built of two cigar boxes, some

wire and odds and ends of metal.

The prize for the most novel set made by girls was awarded to Marjorie Simpson, 13, of 277 Palmer Park boulevard, Highland Park, whose set was so arranged as to be

carried in a small handbag.
Cameron J. Bastel, 13, of 63 Edgewood avenue, won the prize for the best radio outfit constructed by boys.

A practical radio set built in a tiny snuffbox won the prize for the most novel set made by boys for Marion H. Korreck, 3389 Warren avenue east.

Δ

RVING ENGLE DEVENDORF, 8-yearold cub boy scout, enrolled recently with the Extension Division of the University of California for the radio course being given in Oakland by Herbert E. Metcalf, radio

when the young radio fan was his grandfather, Dr. Theodore Engle, of 1531 Tacoma avenue, Berkeley, who also wished to registration. ter for the instruction. Young Irving has read all the material he could get hold of on the subject of radio and talks fluently about wave lengths, receiving sets, and antennas. He will be the youngest member in the group.

R ADIO STATION 3AOD owned and operated by Richard W. Delmotte, Harrisburg, Pa., has done excellent work lately.

Three means of transmission are used. They are CW, ICW and wireless telephone. A Radio Corporation transformer furnishes 7.5 volts for the filament, and 550 volts for the plate. The high-tension A. C. is rectified by an aluminum electrolytic rectifier. Four five-watt power tubes are used as os-cillators. The usual filter system is used and consists of a Tuska inductance, Clapp-Eastham balanced condenser, a Clapp-Eastham thermocouple type O, one ampere, a Clapp-East-ham thermocouple type O, one ampere, a Roller-Smith 0-4 ampire meter, and an 0-500 milli-ammeter. The apparatus is mounted on a heavy bakelite panel. A desk transmitter is used for radiophone speech, and a transmitter has been put into a Victrola to broadcast music.

The receiver is one of the well-known Westinghouse type RC receiver, which consists of a single circuit tuner, and a detector and two step amplifier. Brandes Navy re-ceivers are used and several extra pairs have been installed for the convenience of visitors. The Marconi VTs are used for long distance relay work, the three tubes taking only one ampere at four volts. Although these tubes are efficient they will not give sufficient amplification of radiophone concerts from the different broadcasting stations sufficient to be heard all over the house. In order to overcome this, two five-watt power tubes are used as amplifiers. The output of these tubes is fed to a type R-13 Magnavox. When using the two five-watt tubes and Magnavox the music and speeches from Pittsburgh, Schen-ectady, N. Y., and various other stations are plainly heard throughout the house. The direct current for the tubes and Magnavox comes from both an eight-volt, 140-ampere Exide Navy battery, and a four-volt, 280-ampere hour battery.

A T the regular meeting of the New Haven Radio association on April 12, in Fraternal Hall at 19 Elm street, Pres. J. T. Butler announced that the association is

starting a membership campaign and contest.

Pres. Butler also announced another contest which will be open to every amateur

in the city, whether a member of the organization or not. This contest will be divided into two classes, the school boys in the junior class and the adults in the senior class. In this competition any amateur schoolboy having a crystal set of his own construction may bring it to the club meeting on May 18 to be inspected by the judges. The five judges will carefully look over each set submitted, taking into consideration the general appearance, wiring, workmanship and operation, and after examining the diagram which must accompany the apparatus, will determine the winner, who will then receive a year's supporting membership in the association, which is equivalent to \$6. The senior contest will be on the same plan, excepting the sets, which will comprise only those of the regenerative type. The senior prize will be the same as the junior. The judges in this competition will be A. P. Seeley, S. Martino, Charles C. Aldrich, Roland Barnum and W. H. Wygant. A diagram of the hookup must accompany each set submitted.

At the special meeting held on April 20, the meeting night of the association was changed from the second and fourth Thursdays of each month to the first and third Thursdays. An amendment to this effect was also made in the by-laws.

Owing to the absence of J. T. Butler, president, and R. E. Wilmott, secretary, who were unable to be present due to previous engagements, Stallo Martino presided and Stanley Need was secretary.



THE Des Moines Radio association met recently to continue deliberation on measures for regulating and improving radio transmission and receiving in this section.

Information concerning proper construction of aerials from the standpoint of light-ning safeguards will be distributed to mem-bers who attend, through the courtesy of City Electrical Inspector Stedman.

A committee on revision of the association's constitution, appointed at a previous meeting by President Frank Page, reported.

The revision is intended to open the membership to radiotelephone experimenters and enthusiasts, not all of whom would be eligi-ble under the old rules of the association, which was formed when wireless telegraphy was the only form of radio in use.

INTERFERENCE of radiophone broadcasts and wireless transmission in general by amateurs operating badly tuned stations on unauthorized wave lengths was condemned by the Seattle Totem Radio Club at its meeting in the Chamber of Commerce assembly room.

The club's traffic committee was instructed to locate wireless operators in the district who have refused to comply with existing air regulations, and urge them to take notice of the annoyance they cause all radio fans. A resolution was passed to the effect that the club's radio traffic rules be published in the press, so that all amateurs will know when they can send messages and on what wave length.

T HE Desdemona, Texas, Radio Club was organized on March 8th with a membership of 125. An initiation fee of ten dollars per member was charged, the money to be used for the purchase of radio apparatus. The club has already installed a Colin B, Kennedy universal receiver with a two-step amplifier, including a Magnavox. Code and theory classes are held by the club three times a week. The club is contemplating the in-stallation of a spark and also a C.W. trans-mitter, possibly in the near future. The offi-cers of the club are T. W. Griffith, Presi-dent; Elmer Simpson, Vice President; W. S. Jarrett, Secretary, and Frank Gee, Treasurer.

Δ

A RADIO show will be staged at the Emporium San Francisco Color A porium, San Francisco, Calif., in con-junction with the Shriners' Convention, June 12 to 17.

A RADIO exposition, under the auspices of the Springfield Daily Union, will be held at the Auditorium, Springfield, Mass., June 19, 20 and 21.

> Δ Δ

THE Milwaukee Amateurs' Radio Club was founded in January, 1917, by L. S. Baird, A. C. Kletzsch, Jr., J. B. Hitz and Alonzo Pawling.

In the spring of 1919 and shortly after the government ban on amateur radio activities was removed, a meeting of the Milwaukee Amateurs' Radio Club was held and plans were made for the club season of 1919-1920. A careful survey of the city was made and a list of all amateurs was compiled. This list was the nucleus of the complete record of all amateurs in the city that the club now keeps The trustees' room of the Milwaukee Public Museum, which has a seating capacity of about one hundred, was secured as a hall for the club to convene in.

The season of 1921-1922 was opened with L. S. Baird as past-president; C. N. Crapo, Gellerupt, president; H. F. Wareing, vice-president; L. W. Klingbiel, secretary; and E. W. Ruppenthal, treasurer and business manager.

The club meets weekly at 8:00 P.M. on Monday evenings, except the third Monday of each month. Visitors and prospective members are welcome at all meetings. At meetings when outside speakers are not present, members present papers and informal discussions take place. Previous to the hour of opening the meeting, half an hour is devoted to code practice. Members at meetings are encouraged to present both radio traffic and technical problems and in the near future a plan will be inaugurated whereby a certain period of the meetings will be devoted to giving instruction in elementary electricity and radio communication.

Clubs in Milwaukee and its suburbs affiliated with the Milwaukee Radio Executive Council, consisting of Wauwatosa Radio Club, meeting on Monday evenings in the Wauwatosa High School; West Allis Radio Club, meeting on Friday evenings in the West Allis Public Library; South Side Radio Club of Milwaukee, meeting on Wednesday evenings in the South Side Branch of the Public Library, and the Milwaukee Amateurs' Radio Club, are engaged in the solution of local radio traffic problems.

Correspondence should be addressed to 601 Enterprise Building, Second and Sycamore Streets, Milwaukee, Wisconsin.



STATIONS WORKED AND HEARD



Stations worked should be enclosed in brackets. All monthly lists of distant stations worked and heard which are received by the 10th of each month will be published in the next month's issue. For example, lists received by November 10th will be published in the December issue. Spark and C. W. stations should be arranged in separate groups.



1CMK, P. H. BLOOM, 682 East St., Holyeke, Mass. (March and April)

CW—lagi, (lanq), lamq, (lary), (lasf), lavr, lawb, (lazx), lazw, (lbas), lbdc, (lbdi), (lbea), lbep, lbes, (lbfu), lbhd, (lbgf), lbkp, (lbkq), lbqe, lbrq, lbsd, lbtu, lbua, lbwj, (lcak), (lcgq fone), lcik, lciz, lcod, lcpz, (leo fone), (lii), (lkn fone), (lqp), luj (lv1), lxm, lxz, lyk, lze, (2aab), 2ab, 2acq cw&fone, 2ap, 2aph, (2aia), 2am. (1qp), 1uj (1vt), 1xm, 1xz, 1yk, 1ze, (2aab), 2abz, 2acq cw&fone, 2afp, 2agb, (2aja), 2am, 2amq, (2aqu), 2awf, 2awl, 2aws. 2ayi, (2ayv), 2ba, 2bb fone, 2bbb, 2bcf, 2bea, 2beb, 2bem, 2bgi, 2bgm, 2bjl, (2bnz). 2brb, (2btj), 2btw, 2bxy, 2byw, 2bzv, 2caf, 2cbw, 2ccd, 2ccl, 2cda, 2cft, 2cgq, 2cjn, 2el, 2fp, 2kp, 2kv, 2kv, 2nz, 2of, 2ud, 2va, 2zk fone, 2zs, 3aae, (3aag), 3aao, (3adx), 3ahk, 3aig, (3ajd), (3aln), (3alu), 3all, 3any, 3apq, 3aqr, 3arm, 3arj, 3ary, 3aso, 3atz, 3avy, 3ba, 3bag, 3bfu, 3bhl, 3bof, (3biv), 3bm, 3bnu, 3buv, 3bz, con 3bp, (3cg), 3cc, 3cm, 3cz, 3dm, 3em, 3ff, 3fs, 3fr, 3hg, 3iw, 3il, 3jj, 3jf, 3km, 3lr, (3mo), (3bit cw&fone), 3sq, 3vs, 3vw, 3wf, 3zo cw&fone, 4az, 4by, 4bf, 4bq, 4dc, 4db, 4dq, 4gl, (4id), 4lp, 4zc, 4ce, con 4co, 5if, 5fv, 5ek, 8ahe, 8abz, 8acf, 8adg, (8ago), 8aio, 8alt, 8alb, 8amk, 8anb, 8anc, 8anr, 8apt, 8aqv, 8awa, 8ava, 8azx, 8bbk, 8bdk, 8bds, 8b 8aoa, 8aoo, 8ark, 8ari, 8arw. (8avd dalite), 8awm, 8awp, 8awx, 8azk, 8azx, 8bbk, 8bdh, 8bdu, 8bcj, 8bjv, 8bnj, 8bnu, 8bqu, 8bss, 8btp, 8buq, 8bum, 8bzh, 8bzy, 8cay, 8caz, 8cbj, 8cfp, 8cfs, 8cko, 8ckm, 8cns, 9coo, 8dv. 8ev, 8ge, (8am), 8hj, 8iq, 8js, 8ks, 8lb, 8lf, 8nb, 8nv, 8oc, (8os), 8oz, 8pc, 8pt, 8qb, 8qm, 8qz, 8ro, 8ec, 8sf, (8th), 8ud, 8uk, 8vv, 8xae fone, 8xe, 8xv, (8vae), 8zx, 9aay, 9aja, 9ajh, 9als, 9ark, 9axf, 9blo, 9bp, 9brl, 9bsg, 9dax, 9dv, 9dw, 9dyn, 9hvv, 9io, 9kp, 9lq, 9wh, 9wk, 9zg, 9zl, con 9al. con 9al.

Receiving done on only one tube. Would be glad to hear from anyone hearing my 10-

watt cw transmitter, 1cmk.

2NE, A. H. SAXTON, 211 Claremont Ave., Jersey City, N. J. (March and April) Single Tube.

CW-Can 3bp, laf, laip, lajp, lalz, lary, lazw, lbhw, lbdc, lbdi, lbes, lbkq, lbsd, lcak, lazw, Jbbw, Ibdc, Ibdi, Ibes, Ibkq, Ibsd, Icak, Icjh, Icka (voice), Icnr. Ijg, Ipr. Ipt, Iqp, Ivt. Ixa, 1xm, 1xz, Iyk, 2bqd, 2xq, 3aln, 3ba, 3bnu, 3buv, 3cc, 3fs, 3qv, 3xl, 3zo, 3zy, 4bf, 4by, 4ch, 4gl, 4zc, 5fv, 5ut, 5za, 8acf, 8ago, 8aim, 8aio, 8and, 8aqo, 8aqz, 8ark, 8awm, 8awp, 8axc, 8axk, 8bdg, 8bef, 8bo, 8brl, 8bss, 8bzh, 8caz, 8cld, 8du, 8ea, 8eb, 8ga, 8hj, 8iz, 8nn, 8oz, 8qb, 8qm, 8qz, 8sp, 8uk, 8vp, 8vy, 8xz, 9aja, 9axí, 9brl, 9fz, 9kp, 9vg, 9wa, 9zl, pof wggt.

8acf, 8afk, 8ahh, 8ahq, 8alo, 8ard, 8awp, 8awu, 8axy, 8ay, 8ayi, 8ayn, 8bco, 8bfh, 8bxx, 8ew, 8ft, 8jj, 8nz, 8rq, 8tb, 8tk, 8uc, 8vq, 8wo, 8xe, 8zac, 9aaw. 9acb, 9afk, 9agr, 9aiu, 9aky, 9awz, 9azf, 9bp, 9dso, 9dzy, 9lf, 9ox, 9pc, 9ug, 9uh, 9vl, 9wt, 9yb, 9zj, 9zn.

2AWF, E. WIRSING, Albany, N. Y. (April)

Spark—laa, laco, law, thop, (lboq), (lbrq), lcni, lgm, lho, lrv, lrx, lyd, 2aaf,

2abm. 2aje, 2aqi, 2ar, 2cgj, 2ct, 2dn, 2el, 2rm, 2ts, 2wb, 3abb, 3agt, 3aov, 3aqz, 3eh, 3fb, 3fp, 3gx, 3hj, 3ii, 3nb, 3pu, 3qn, 3rw, (4cx), 8acf, 8afb, 8ahh, (8ahq), 8ahz, 8aic, 8aij, 8ard,

8auy, 8bep, 8bss, 8bsy, 8cdi, 8ch, 8chv, 8cqi, 8eb, 8ft, (8jj), 8ky, 8lb, 8rq, 8tt, 8vq, 8wo, 8wz, 8zo, 9aaw, 9agr, 9awp, 9dcx, 9dhz, 9dso, 9ki, 9mc, 9ox, 9uh, 9yb, can 3bp, 3fo.

IF IT'S NEW

ORIGINAL

BETTER

MAZDA RADIO MAKES

Variable Condensers 2,000, 3,000 and 4,000 Ohm Head Sets Amplifying Transformers Jacks Plugs Carbon Rheostats Binding Posts and Screws Contact Points Switch Points

and other necessary accessories.

Absolute guarantee of quality

Very attractive prices

THE MAZDA RADIO MANUFACTURING COMPANY 1830-40 East 35th Street Cleveland, Ohio.

NOVO "B" Batteries



NOISELESS-DEPENDABLE-GUARANTEED 19 Sizes-Plain and Variable 221/2 to 105 Volts

> NOVO MANUFACTURING CO.

424 W. 33rd St. **NEW YORK**

531 So. Dearborn St. **CHICAGO**

When writing to advertiser please mention THE WIRELESS AGE Digitized by GOOGIC UNIVERSITY OF MICHIGAN CW—layz, lazw, (lbrq), lbwq, lcac, (lcne), lcnr, ljt, (lqp), luj, lxz, 2ajr, 2ayv, 2azz, 2bcf, 2bea, 2beb, 2bem, 2bfz, 2bnd, (2brc), 2ccd, 2cft, 2dx, 2fp, 2fz, 2kp, 2nz, 2of, 2vh, 2wi, 2zl, 3aad, 3adt, 3alu, (3anj), 3any, 3aqh, (3awh), 3ba, 3bg, (3bhl), 3bij, 3biy, 3cc, 3fs, 3fv, 3hg, 3iw, 3km, 3qv, 3sh, 3vw, 3xl, 3xz, 3zo, 3zy, 4bq, 4by, 4eb, 4eh, 4gh, 4gl, 4iv, 4kc, 4lp, 5do, 5fv, 5rl, 5wo, 8ago, (8aja), 8anb, (8anj), 8aqo, 8aqz, 8ark, 8arw, 8asm, 8auy, 8avd, 8awn, 8awy, 8axc, 8bke, 8blx, 8bo, 8bpu, 8coo, 8czd, 8dv, 8ft, 8hm, 8lb, 8lx, (8pn), 8qz, 8tb, 8uk, 8vy, 8xak, 8xe, 8xv, 8xwa, 8ym, 8zae, 8zz, 9aap, 9ajh, 9aou, 9arg, 9bp, 9dea, 9dgq, 9dzz, 9ei, 9fz, (9il), 9kp, 9so, 9xi, nfkx, (nzo), wha.

Fone—lbka, 2xb, 2xj, 3xw, kdka, kdow, kyw, nof, wbl, wbz, wfi, wgi, wjz, wlk, woh, wpi, wwj.

Queries Answered

Answers will be given in this department to questions of subscribers, covering the full range of wireless subjects, but only those which relate to the technical phases of the art and which are of general interest to readers will be published here. The subscriber's name and address must be given in all letters and only one side of the paper written on; where diagrams are necessary they must be on a separate sheet and drawn with India ink. Not more than five questions of one reader can be answered in the same issue. To receive attention these rules must be rigidly observed.

Positively no questions answered by mail. Positively no questions answered by mail.

C. J. A., Brooklyn, N. Y.

Q. 1. Can I use a loop aerial (indoors)?

Amateur Radio Directory Call Book

2nd Edition Now Ready for Delivery

A complete UP-TO-DATE list of American Amateur Stations.

A complete UP-TO-DATE list of Broadcasting Stations and Special Stations.

Notes on Construction of Receiving Set and Calibration of Receiving Set without the use of Wavemeter.

Price \$1.00

Dealers write for prices

WIRELESS PRESS, 326 Broadway, New York

RADIO CABINETS



BOGERT & HOPPER, Inc. 65 Barclay Street **NEW YORK CITY**

Hard or soft wood, Mahogany or Walnut Finish, manufactured according to your specifications.

Wooden parts for Radio Outfits, including Variometers and Couplers.

> Send us Sample or Blue-print For Estimate

> > Telephone Barclay 7416-7

I am located in the Greenpoint section of Brooklyn.

Ans. 1. Yes. Q. 2. What sort of apparatus must I use with a loop aerial, using head phones? Please

give the hook-up.

Ans. 2. Hook-up can be secured by writing the Commercial Dept. of the Radio Corporation of America asking for Bulletin No. 6A, which contains advanced information on this subject.

Q. 3. What sort of apparatus must I use with a loop aerial, using a loud talker?
Ans. 3. Add two steps of Audio Fre-

quency to the diagram mentioned above

Q. 4. If the loop aerial is practical, please give size same should be made.

Ans. 4. Use wooden frame three foot square wound with six turns of No. 14 B and S lamp cord, each turn spaced ½-inch apart. A tap should be provided at each turn. The loop should be shunted by a variable condenser of about .0005 mfd. ca-

pacity.
Q. 5. What would be the probable range? O. 5. What would be the propagate and Ans. 5. Answer to this question would not be worth anyonly be a guess and would not be worth any-

thing under varying conditions.

A. L. F. Wallacc, Kansas.

Q. 1. I have never seen a good explana-tion of wavelength for receiving wireless. Ans. 1. Refer you to part six of "Prac-tical Wireless Telegraphy" by Elmer E. Bucher.
Q. 2. Does the amount of capacity of an

antenna count in, when using inductances? Say we use a two hundred meter coil and a two hundred meter antenna, does this total

four hundred meters?

Ans. 2. Yes. Four hundred meters. Suggest that you get a copy of "Wireless Experimenter's Manual" by Elmer E. Bucher.

C. R. D., Belmar, N. J.
Q. 1. What is the transmitting wavelength of an aerial of the "T" type, four wires (not shunted at spreaders) 60 feet long, 10 feet wide, a 40 feet lead-in, and a

ground wire 6 feet long?
Ans. 1. Your antenna will have a natural period of approximately 115 to 125 meters but the transmitting wavelength will be greater depending upon the transmitter used, whether it be a tube or spark.

Q. 2. Will the receiving wavelength be the same as the transmitting wave?

Ans. 2. The receiving wavelength by the same as the transmitting wave?

Ans. 2. The receiving wavelength will depend upon the adjustments of the receiver as

well as the natural period of the antenna.
Q. 3. Will it make any difference if I shunt the aerial wires at the spreaders?
Ans. 3. Yes. This would be very advis-

Q. 4. Where can I buy Meyer's Tubes, Western Electric Tubes, and French Tubes?

Ans. 4. We are unable to state.
Q. 5. Will you please print a hook-up for one stage of Radio Frequency (using Radio Corporation Tube and Transformer)?
Ans. 5. Write to Commercial Dept. of the Radio Corporation of America asking for Bulletin No. 6A.

W. H. McA., Monterey, Cal.
Q. 1. Please tell me how long a six-wire cage aerial, 60 feet long and 30 feet high, 40 feet lead-in and eight-wire counterpoise should be, to be used with a C. W. transmitter under 200-meter wavelength. How long should the counterpoise be?

Ans. 1. Approximately 90 feet long for "T" type of antenna. The counterpoise should be of same length and contain the same number of wires and should be placed directly under the aerial. These figures can only be taken to be approximate as the surrounding metallic objects, trees, etc., will have a considerable effect upon the natural

period of your antenna.

Ans. 2. Approximately 50 turns on each coil but this is governed by the diameter of the coils.

Note.—After reading the question by G. C. H. in the February Wireless Age, I believe I may be able to give some information of interest to you, and to the inquirer. WGG is on a wavelength which is about 600 cycles different from that of NSS, and NSS heterodynes him so that we can copy him at any time on galena. NSS changes his wavetime on galena. length slightly to form dots and dashes, and this results in a slight change of tone heard when copying WGG. It is very likely that all the other CW stations that G. C. H. reports hearing are the result of two transmitting stations operating on nearly the same wave.—VICTOR ANDREW, 8 BPP.

STATEMENT OF THE OWNERSHIP, MAN-AGEMENT, CIRCULATION, ETC., RE-QUIRED BY THE ACT OF CONGRESS OF AUGUST 24, 1912.

Of the Wireless Age, published monthly at New York, N. Y., for April 1, 1922.

State of New York as County of New York

Before me, a Notary Public in and for the State and county aforesaid, personally appeared J. Andrew White, who, having been duly sworn according to law, deposes and says that he is the editor of the Wircless Age, and that the following is, to the best of his knowledge and belief, a true statement of the ownership, management (and if a daily paper, the circulation), etc., of the aforesaid publication for the date shown in the above caption, required by the Act of August 24, 1912, embodied in section 443. Postal Laws and Regulations, printed on the reverse of this form, to wit:

1. That the names and addresses of the publisher, editor, managing editor, and husiness managers are: Publisher, Wireless Press, Inc., 326 Broadway, New York, N. Y.

Editor, J. Andrew White, 326 Broadway, New York, N. Y.

Managing Editor, none.

Managing Editor, none.

Business Manager, J. D. Conmee, 326 Broadway,
New York, N. Y.

2. That the owners are (Give names and addresses of individual owners, or, if a corporation,
give its name and the names and addresses of stockbolders owning or bolding 1 per cent or more of
the total aniount of stock.)

Wireless Press, Inc., 326 Broadway, New York, N. Y.

E. J. Nally (850 shares), 233 Broadway, New York, N. Y.

3. That the known bondholders, mortgagees, and other security bolders owning or holding 1 per cent or more of total amount of bonds, mortgages, or other securities are: (If there are none, so state.)

None.

4. That the two paragraphs next above, giving the names of the owners, stockholders, and security holders, if any, contain not only the list of stockholders and security holders as they appear upon the books of the company but also, in cases where the stockholder or security holder appears upon the books of the company as trustee or in any other fluciary relation, the name of the person or corporation for whom such trustee is acting, is given; also that the said two paragraphs contain statements embracing affitiant's full knowledge and belief as to the circumstances and conditions under which stockholders and securities had been under which stockholders and securities in a capacity other than that of a bona fide owner; and this affiant has no reason to believe that any other person, association, or corporation has any interest direct or indirect in the said stock, bonds, or other securities than as so stated by him.

5. That the average number of copies of each

from daily publications only.)

J. ANDREW WHITE, Editor.

Sworn to and subscribed before me this 18th day of March, 1922. [Seal]

(My commission expires March 30, 1924.)

M. H. PAYNE, Notary Public.

ASTATUT TO THE STATE OF THE STA The Sign of



Superiority

AND BELLEVIA TO SECTION DE L'ARGE LE L'ARGE LE L'ARGE L'ARGE L'ARGE L'ARGE L'ARGE L'ARGE L'ARGE L'ARGE L'ARGE L

Jou'll want the Equipment-with Latest Improvements

ESLAR

VERY HESLAR Product features from one to six improvements. Heslar complete sets and all parts are far in advance of the times; they are designed and built with an eye to permanence; they represent the highest development of Radio art.

Lieutenant O. F. Heslar, during his fourteen years with the U. S. Navy, contributed largely to the knowledge that has developed and simplified radio.

Under his personal direction, the large HESLAR organization is now turning out sockets, jacks, variable condensers, Heslar Equa-tone phones and complete sets-products that are second to none.

A few weeks will bring the introduction of the new HESLAR CABINET SET—perfectly constructed and artistically finished—a joyous surprise to all Radio

RADIO CORPORATION

INDIANAPOLIS

There is money in HESLAR EQUIPMENT for you. Dealers! Dealer territory open on our new, unique plan-a plan made from your view point. WRITE TODAY!

WHERE HISTORY COUNTS

The spread of radio enthusiasm over the country has brought in its wake a host of new companies and instruments. Radio products of all kinds and qualities are flooding the market. The new purchaser, not being familiar with the names of the old established radio companies, has little to guide him in his choice.

We, accordingly, ask you to weigh the fact that the General Radio Company was one of the earliest manufacturers in the field of high-grade radio instruments. It has for years maintained a research laboratory for the development of new apparatus. Our instruments are in daily use at the Bureau of Standards radio laboratory, the radio laboratories of the Army and Navy, the principal college and commercial research laboratories throughout the country, as well as by thousands of citizen radio enthusiasts.

We have not allowed the enormously increased demand to cause us to discard our rigid inspection system or to lay aside our development work. We have a reputation to maintain.

When you purchase radio instruments, we ask you to give consideration to these facts. Every instrument we make is guaranteed. When you think of Radio, think of GENERAL RADIO.



TYPE 231A
AMPLIFYING TRANSFORMER

A noteworthy example of our instruments is the amplifying transformer illustrated in the cut. This transformer is designed to give the maximum amplification possible, using a Radiotron UV-201 tube. It has an impedance ratio of 15 and an energy amplification of 400.

Price, Completely Mounted, \$500

SEND FOR FREE RADIO BULLETIN 909N

GENERAL RADIO COMPANY

MASSACHUSETTS AVENUE AND WINDSOR STREET

CAMBRIDGE 39

MASSACHUSETTS

Standardize on General Radio Equipment Throughout.

CARRIED BY LEADING DEALERS



MITCHELL RADIO CABINETS

We manufacture a complete line of radio cabinets in Quartered White Oak, Genuine Mahogany, and American Black Walnut. Quick deliveries—quantity production prices.


We will gladly quote prices on any special designs you may want. Send us your specifications and get our prices.

THE ROBERT MITCHELL FURNITURE CO.

CINCINNATI, OHIO

Cabinet woodwork since 1836

Make No Mistake! The KLOSNER Vernier Rheostat



Is the only Vernier Rheostat made having the exclusive feature of using but

One Single Knob

for both rough and fine adjustments. This feature allows the symmetrical appearance of the single knob to be retained when mounted on a panel with other instruments, and, at the same time adds to the simplicity and ease of operation in obtaining the necessary fine adjustments for best results from the modern critical vacuum tubes, especially when receiving phone and C. W. signals. We invite comparison with any other filament rheostat now made. Look for the name "KLOSNER" moulded on the base.

Your dealer has them or send direct to us

Price \$1.50

Shipping Weight One Pound

A Two-Cent Stamp Brings Interesting Literature.

Made Only by the Originators.

KLOSNER IMPROVED APPARATUS COMPANY

2024 Boston Road, Dept. W4 New York City

SHIP OWNERS
RADIO SERVICES

80 Washington Street NEW YORK

RADIO DISTRIBUTORS of all standard makes of apparatus.

To Get the Most from Your Radio Set Use "A" and "B"

WESTINGHOUSE RADIO W BATTERIES





WYUTHUERBIELE

RADIO "A" BATTERIES

Built Right Since 1903

WITHERBEE

STORAGE BATTERY CO., Inc.

643-55 W. 43rd St., New York City



Kwik-lite

WIRELESS "R" RATTERIES

Are Quality Batteries Different From The Ordinary

They are made of Seamless Cells. Every one is carefully tested for noiseless operation before leaving the factory and is guaranteed to give longer life and better service than any other battery made.

Send today for prices and full particulars about this BETTER Battery.

The Usona Manufacturing Company, Inc.

TOLEDO

UNION BATTERY CO.

Swissvale, Pa.

ONE HUDSON STREET NEW YORK CITY

SAN FRANCISCO





Our experience as representatives of all the popular makes of radio apparatus enables us to render the best service.



We are authorized Radio Corporation jobbers, including the famous Westinghouse Receivers and new General Electric Receivers.

PHILADELPHIA WIRELESS SALES CORP. **1533 PINE STREET** PHILADELPHIA, PA.

NOW IN STOCK

Year Book Wireless Telegraphy, 1922

Price \$6.00

WIRELESS PRESS, Inc., 326 Broadway, New York

I F QUALITY counts, bear in mind that Ace equipment speaks for itself. An Ace type TRU Concert Receptor can be placed in your parlor, and is in a class with your piano or finest phonograph.

\$50.



\$50.

Licensed under Armstrong Patent No. 1,113,149

For electrical efficiency we claim our TRU to be equal or superior to any similar equipment now on the market.

A very important point to be considered in purchasing a Concert Receiver is the proposed change of wave lengths of broadcasting stations. The majority of Radio receivers now on the market would be worthless should this change be effected. Our receiver is arranged for immediate adaptation to this change by even a most inexperienced person.

Better investigate—we have literature for the asking.

THE PRECISION EQUIPMENT COMPANY 2437-39 Gilbert Ave.

Cincinnati, Ohio.



Amplifying Transformer

Amplify your signals with ACME Transformers

S PECIALIZATION in building transformers as in all other lines results in a high degree of efficiency. Whether you build your own apparatus or buy assembled outfits insist on the use of proven units. Acme Transformers in your vacuum tube amplifier equipment magnify voice and music as well as code without distortion and without howling. They are priced as low as specialized quantity production permits, with due regard for quality. At all Radio dealers.

190 Massachusetts Ave. CAMBRIDGE, MASS.

Transformer and Radio Engineers and Manufacturers



Stanton's WIRELESS Bulletin



The Authority on Wireless Stocks

Radio Corp. of America Spanish Marconi American Marconi Canadian Marconi English Marconi Federai Tei. & Tei. De Forest Radio Tei. & Tei.

We make firm markets in all the above stocks
Send for Free Bulletin

FRANK T. STANTON & CO. Broad 5819 35 Broad St., N. Y. C.

The Sixth Edition IS READY!

It includes all the

LATEST PRICES ON EVERYTHING

Send Now
For Your Free Copy
of this
Indispensable Price

DICTIONARY

Western Radio Electric Co.

637 S. Hope St. 274 Twelfth St.
Los Angeles, Cal. Oakland, Cal.

OPERATING KINEMA THEATRE

RADIOPHONE

Call KOG, Los Angeles

FINER TUNING!

Signals Louder and Clearer



A properly designed variometer brings in signals much louder and clearer than various other types of inductances on the market. The "Behwood" variometer incorporates all the latest improvements. Inductances are wound with double cotton covered wire—no shellac, paint or varnish is allowed to cover the wire and diminish the efficiency.

The "Benwood" Features

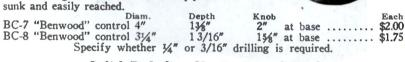
The "Benwood" features are—minimum distributed capacity, minimum distance between stator and rotor, large size wire on both coils, positive design (mechanical and electrical). Will give

The New Improved "Benwood" Dial Controls

The "Benwood" dial controls all have solid Bakelite knobs of extra large diameter, which minimize all bodily capacity effects, and the new tapered design fits the fingers of the operator perfectly. The knurling is particularly fine and sharp, affording an excellent grip.

Solid Bakelite Knob and Dial

Graduated 0° to 100°—all markings clearly defined in white and stamped into the solid Bakelite—won't wear off. Rib on reverse side prevents turning too far. Set screw deeply countersunk and easily reached.



Solid Bakelite Knob-Metal Dial

Has the same tapered solid Bakelite knob as BC-7 and BC-8 but has metal dial. Finely graduated from 0° to 180°.

BC-9n "Benwood" control—Nickel Plated Dial, 3 5/16" Diam.—each.... 80c.
BC-9 "Benwood" control—Black Metal Dial, 3 5/16" Diam.—each.... 80c.

Specify whether 1/4", or 3/16" drilling is required.

DEALERS Write or wire for our attractive dealers' discounts on radio apparatus we manufacture—ready for immediate shipment.

CATALOG Send 10c in stamps for The Benwood catalog and price list, also complete catalog and price list of DeForest Radio Equipment.



1112 Olive St.

St. Louis, Mo.

TO BETTER INSULATON



Hopewell Patented Air-Gap Insulators are made without metal. The electrical stress is in the air, not in the material; hence, the material cannot deteriorate.

Three Sizes, $4'' - 7\frac{1}{2}'' - 18\frac{1}{2}''$

Address RADIO DEPARTMENT, HOPEWELL Insulation & Mfg. Co., Hopewell, Va.

USE KENNEDY RECEIVERS FOR EFFECTIVE RECEPTION

You can't go wrong—Quality Always Counts

KENNEDY EOUIPMENT

Look for the Trade Mark

TYPE 110 UNIVERSAL REGENERATIVE RECEIVER, WITH TYPE 525 TWO-STAGE AMPLIFIER. FOR BULLETINS.

> All Kennedy Regenerative Receivers are Licensed under Armstrong U. S. Patent No. 1,113,149.



UNIVERSAL RADIO RECEIVER, in fact, as well as in name, the Kennedy Receiver Type 110 can be made to detect, regenerate or oscillate at will, over its entire range of 175 to 25,000 meters. Cabinet is of solid walnut, hand rubbed finish---Kennedy Quality and Workmanship evident throughout.

Like the Universal Receiver, Type 525, two-stage amplifier is built for dependable service. It matches the receiver in height, depth and general finish.

The Colin B. Kennedy Company

RIALTO BUILDING

SAN FRANCISCO



BRACH VACUUM Lightning Arresters FOR RADIO PROTECTION

Most sensitive, most positive safe-guards against lightning and static. Operate automatically, cannot become grounded, nor clogged with

No weak or lost signals.

Approved by National Board of Fire Underwriters Electrical No. 3962

On Sale By Leading Dealers

L. S. BRACH MFG. CO.

16 Years Specialists in Lightning Protective Apparatus NEWARK, N. J.

Galena, Radiocite

and other Radio Supplies

By Mail-Low Prices

Complete stock, first quality, at low prices. Orders promptly filled by mail. Crystals carefully tested.





		LI	S1	Γ	P	R	ı	C	E	S								
	mounted																	
	unmoun	tec																.25
Condense	r, fixed	re	ce	lvi	n	χ.		4			 ٠						,	1.00
Insulator	s, aerial										 ı							.25
Binding	Posts		٠.											. 7	7 e	;	ea	eh up
Contact	Points, p	er	1.	00	10										. ,			15.00
Tuning	Coils											3	. 5	0		aı	ιd	4.00

The Radio Shop of Newark

DEPT. A

41 South Orange Avenue Newark, N. J.

Home Course of Radio Training

This new home course of radio training, which has been developed for the benefit of those who cannot attend the Institute personally, is the same course used at the Institute. It includes everything from basic principles of electricity and magnetism to actual operation of commercial radio equipment, including arc and tube transmitters. It also includes the same text books used in the Institute classes, as well as a buzzer set of greatly improved design with a variable automatic transmitter for code practice.

The graduates of the Radio Institute of America enjoy a great and exclusive advantage in the close connection existing between the Institute and the Radio Corporation of America, the world's largest radio manufacturing and commercial radio company.

Prominent executives in the radio field are former students of the Institute. The Radio Corporation employs thousands of men, in its executive departments, on ships and at shore stations and in factories and laboratories. A large percentage of these men are graduates of the Institute.

executive departments, on ships and at shore stations and in factories and laboratories. A large percentage of these men are graduates of the Institute.

The Radio Institute of America has been an established and successful institution for over fifteen years. The year round average attendance in its classrooms is now 298 students per month. It has trained over 6,000 men, 95% of whom have successfully engaged in this you, too, can be successful in this new field if you properly train yourself by means of the Home Study Course of the Institute.

new branch of science and industry.

You, too, can be successful in this new field if you properly train yourself by means of the Home Study Course of the Institute. Radio offers an unlimited opportunity for future advancement—why not take advantage of it? Write for our booklet and further details—NOW. HOME STUDY DIVISION

RADIO INSTITUTE \mathbf{OF} **AMERICA**

326 Broadway

(Formerly Marconi Institute)

New York

DON'T IMPROVISE—PACENTIZE!

If you still fuss around with binding post connections, you have not seen or heard about the Pacent Combination. You can change connections in a jiffy with the Pacent Universal Plug. The Pacent Twin-Adjuster and the Pacent Multijack.

PACENT UNIVERSAL PLUG

This plug was the first radio plug to make an appearance and it remains the first radio plug in quality. A solderless, biting contact is made which will not give rise to disturbing noises. You can use the Pacent Plug with 'phones, Duo-Lateral Coils, microphones, keys, etc. The Pacent Plug fits any jack. With its soft, velvety black finish it will add a touch of beauty to any receiver.

Catalogue No. 50 PACENT UNIVERSAL PLUG, Price \$1.25

PACENT TWIN ADAPTER

You can't put two plugs in a single jack, but you can make a single jack serve the purpose of two jacks with a Pacent Twin-Adapter. Just insert the Twin-Adapter and presto!—the usefulness of the jack is multiplied by two. Just the thing to use with a loud speaker; tune with the 'phones and then plug in the loud speaker. The Twin-Adapter has a multitude of uses in C. W. work.

Catalogue No. 51 PACENT TWIN-ADAPTER, Price \$1.50

PACENT MULTI-JACK

Another worthy member of the Pacent plug and jack combination is the Pacent multi-jack. This is really three independent jacks built into a beautiful composition base. Screwed to the side of a receiving outfit it will allow three sets of 'phones to be plugged in or two sets of 'phones and a loud appeaker. It may also be screwed to the table or the testing board. All standard plugs will fit into it, but it was designed especially for use with the Pacent Universal Plug or Pacent Twin-Adapter.

Catalogue No. 52 PACENT MULTI-JACK, Price \$1.50

Send for a Copy of Circular N 100

See the Pacent Radio Essentials at your dealers.

Dealers and Jobbers-Write for our sales plan

PACENT ELECTRIC COMPANY

LOUIS GERARD PACENT, President

150 Nassau Street

New York City

Member Associated Manufacturers Electrical Supplies

HAVE YOU

Copies of WIRELESS AGE for June 1914, Oct. 1914, Dec. 1914, Nov. 1919, March 1920, Oct., Nov., Dec., 1921, Jan., Feb., 1922? We will extend your subscription one month for each copy you send us. Address Circulation Manager, Wireless Age. 326 Broadway, New York.

THE BEST LOUD SPEAKER IS YOUR Phonograph when used with the "Easy" Radio-Phonograph Connector

Emsco Radio Products

Made by Experienced Electrical Manufacturers



TURRET-TOP DETECTOR

Decidedly the best detector so far produced. Sturdy and well made of the best materials. "Turret-Top" swivel adjustment permits the greatest range of adjustment and holds the phosphor-bronze "cat whisker contactor" steadily in any position. Thumb-block assures permanent adjustment. Locking-notch feature of binding posts exclusive with this de-Unbreakable base. A fair example of EMSCO quality and value.

You take no chances when you buy EMSCO products. Behind each article is the skill of many years experience making wireless and electrical equipment. That is why the trademark, EMSCO, always signifies outstanding merit. Reliable dealers handle EMSCO products. If your dealer hasn't them write

Just A Few EMSCO Products

Binding Posts 2	Square Reds—Cut a	nd Drilled	Weatherproof
Single and Double	3-16x 7	14 x 7	Strain Insulate
Wound Reters 3"—3½" Single Slide Tuners 6"—8"	-10	x 8 x10 x12 Threaded	Varie Coupler
Double Slide Tuners	Enamel Wound 6"x3" 8"x8"		81iders 3-16 and 1/4

Electric Mfg. & Sales Co.

91 Academy St., Newark, N. J.



Just slip the sound box (reproducer) off your talking machine and replace it with the "Easy" Connector. Then your head phone will fit the connector perfectly. Phonograph horns are scientifically made to give the greatest possible amplification.

Your complete receiving outfit can be placed in the record compartment of your phonograph. Then your RADIO apparatus becomes a beautiful piece of furniture instead of an unsightly conglomeration of parts—does not in any way harm the phonograph for playing records.

No. 2 Model, now ready, fits all Victor Phonographs and Victorlas, and all other machines with tone arm same size \$1.50

DEALERS: Radio and phonograph dealers are making

DEALERS: Radio and phonograph dealers are making big money on the rapid sale of this item. Every phono-graph owner is a sure buyer. The discounts are attract-ive. Deliveries almost immediate. Orders filled in rotation. BOYD FULLER & CO., 8452 Grand River Ave., Detroit, Mich.

Send 25c
today
(in coin)
carefully wrapped
for a copy
of the greatest
radio catalog
ever put
between two covers.

DUCK'S New Radio Catalog No. 16 275 pages A Catalog De Luxe

N EVER in the history of radio was such a catalog printed. The radio data and diagrams, embracing upwards of fifty pages, gives the experimenter more valuable and up-to-date information than will be found in many text books selling for \$2.00, and \$1.00 could be spent for a dozen different radio catalogs before you could gather together the comprehensive listing of worth while radio goods found in this great catalog.

Type "Q" Receiver



An Ideal Receiving Set for Long and Short Wave and Radio Telephone Reception

This set is the most flexible receiving set on the market. With the use of the various sizes of Honeycomb Coils everything in the range of radio telegraph and telephone reception from 200 to 25,000 meters is brought into your home. Consists of a three coil mounting, and three Variable Condensers of proper capacity. Tuning extremely sharp. Remler dials.

Price without detector \$35.00 Price with detector... \$40.00

A Brief Summary of the Radio Goods Listed in This Catalog

The entire radio catalog of the Radio Corporation, with a wealth of scientific and technical data on C. W. Transmitting sets, and all the diagrams for the assembling of these sets; the complete Remler catalog, which embraces 25 pages, the Westinghouse, Firth, Murdock, Federal, DeForest, Clapp-Eastham, Brandes, Connecticut Company, Thordarson, Turney, Magnavox Company catalogs, the best products of the Adams-Morgan, Signal and countless other manufacturers, including our own complete line of radio apparatus, and many individual items and parts used in radio work today.

THE WILLIAM B. DUCK COMPANY, 239-241 Superior St., TOLEDO, OHIO

RADIO INSTITUTE of AMERICA

(FORMERLY MARCONI INSTITUTE)

98 WORTH STREET, NEW YORK CITY (Third Floor) Telephone Franklin 1144

America's foremost School devoted to the practical science of

WIRELESS TELEGRAPHY AND TELEPHONY

All the latest developments in radio apparatus including a General Electric 1000 watt vacuum tube (C. W.—I. C. W. and telephone) transmitter.

PRACTICAL TRAINING

QUICKEST RESULTS

SMALLEST COST

The Radio Institute of America, founded in 1909 (the oldest Radio School in the U. S.), has graduated over 6,500 "First Class" operators.

Afternoon and Evening classes throughout the entire year. Prospectus mailed on request. Address all communications to Director.

BRANCH SCHOOL

New Call Building, New Montgomery St., San Francisco, Cal.



A-P

Atlantic Pacific Radio Supplies Company

RADIO ENGINEERS

Consulting

Designing

Construction

638 Mission Street, San Francisco, California

Eastern Office

5 Kirk Place

Newark, New Jersey

PARAGON the PIONEER

- 1915 First regenerative receiver ever manufactured bore the name PARAGON.
- 1916 First Trans-continental Amateur Reception (New York to California; not pre-arranged) effected with a PARAGON Type RA-6 Receiver.
- 1916 First Trans-continental Amateur Transmission (New York to California; not prearranged) effected by PARAGON designed transmitter.
- . 1917-1918 PARAGON acknowledged supreme on Western Front.
- 1921—First Trans-Atlantic Amateur reception effected with PARAGON receiving equipment, at which time 27 different amateurs scattered thruout the Eastern section of the United States registered signals at Ardrossan.

THERE'S A REASON

ADAMS-MORGAN CO.

Manufacturers

UPPER MONTCLAIR, N. J.



TEL. BACK BAY 5 9 6 4

899 BOYLSTON ST. BOSTON, MASS.

You are urged to investigate the ADVANTAGES offered by the EASTERN RADIO INSTITUTE, New England's OLDEST, LARGEST and BEST EQUIPPED radio school. Successful graduates are found in responsible radio positions all over the world. Why not be one?

REMEMBER: Our ORGANIZATION with YEARS of PHENOMENAL EXPERIENCE and SUCCESS is behind every

man who enrolls!

"Ask any man in Radio-he will tell you!" Our illustrated prospectus for the asking, F. D. PITTS, Director.

KQV-Pittsburgh Broadcasting Station.

Washington-WMU

"Listen In" With The Stromberg-Carlson Headset



Stromberg-Carlson

No. 2-A Headset

\$7.50

The Stromberg-Carlson No. 2-A Headset reproduces broadcasted, long-distance vocal or musical sounds with unequalled distinctness. Fine tonal qualities, extreme sensitiveness and superior construction are its important features.


Order Above and Following Highest Grade Supplies by Mail

Enclose Certified Check or P. O. Money Order including Postage

				LOSTAKE
R-C Westinghouse Receiver				\$130.00
Acridia Senior Westinghouse R	ecatuar			65.00
CR 5 Grebe Receiver				120.00
CR b Grebe Receiver				90.00
NURA Grebe 2 Stage Amblifier				FF 00
N2 Maknavox Loud Speaker				110.00
R8 Magnavox Loud Speaker				45.00
UV 200 Radiotron Detector tubes	a			\$5.00 each
UV 201 Radiotron Detector tubes				\$5.00 each
No. 7766 Eveready VT Batteries				0.50 each
Gould & Volt 60 80 Amnone Ca-				3.00 each
Gould 6 Volt, 60-80 Ampere Stora	ige Batte	eries		23.00
Full List of Parts and Supp	olies with	Price	s on Req	uest

DOUBLEDAY-HILL ELECTRIC CO.

Radio Dept.-Desk C. 719-21 Liberty Ave., Pittsburgh, Pa. 715 Twelfth St., N. W., Washington, D. C.





HORNE Radio **Products**

are stocked by leading jobbers



The Famous No. 315 Series

Variometers

possess the following exclusive features:

- 1. Adjustable Clips, convenient for either panel or table mounting.
- 2. A specially prepared rigid stator, winding with a minimum of di-elec-
- 3. Direct flexible leads-no wiping contacts
- 4. Convenient nickel-plated binding posts.

Distributed by the leading New York and Beston Jobbers and the DeVeau-Bartling Co., Detreit; United Radio & Electrie Co., Chicago; Hartzeli-Sales Co., Huntington, W. Va.; Carter Electrie Co., Atlanta; Atlantic Radio Sales Co., Dallas and the O-B Radio Ce., Omaha.

HORNE

Manufacturing Co.

Gen. Offices: Hudson Terminal Bldg. 30 Church Street New York City Factory and Works: Jersey City, N. J.

Million Point Mineral

The Most Sensitive Detector Mineral on Earth

One Dollar Brings you Sample of this Famous Mineral

Dealers: Write for trade proposition

Million Point Mineral Co.

Box 158

NEEDLES, CALIFORNIA

1920 Year Book Wireless Telegraphy and Telephony - \$4.00 WIRELESS PRESS, Inc.
New York City 326 Broadway

"Read 'Em"

Binding Posts

17 Styles

Antenna Ground Condenser Tickler B—Battery — Plate Detector Phones Secondary

Variable Condenser A—Battery + A—Battery — B—Battery +

Primary Grid Filament

A Positive and B Negative Battery Post

Packed in Cartons 25 or 50 Each Style



Quality

The quality built into every post is consistent with the high Marshall-Gerken standard. "Read 'Em" binding posts are a distinct aid to correct hook-up and add materially to the appearance and efficiency of any set. They are standard with discriminating users.

Write for Bulletin

The Marshall-Gerken Co.

Quality Produc

MANUFACTURERS-DISTRIBUTORS
Toledo, Ohio, U.S.A.



Listen to the Concerts, News, and Dance with a KING "AM-PLI-TONE"

Just slip your head phones on the "AM-PLI-TONE" and you and your friends will be SURPRISED. Polished Cast Aluminum Body with Nickel Plated Base and Horn. No Sheet Metal is used, the "Tinny" Sound is Left Out. The VOLUME is DOUBLED because TWO head phones are blended into one POWERFUL tone.

A BIG HIT, A BIG SELLER AND IMMEDIATE DELIVERIES. DEALERS AND DISTRIBUTORS, WHAT MORE CAN YOU ASK?

Write today for territory

THE KING AM-PLI-TONE

NOTICE: All Infringers of this device will be vigorously prosecuted

82 Church Street, New York City.

The Condenser With a Conscience



"Standard" Condenser

The "Standard" Condenser
The superiority of design and craftsmanship will
instantly
APPEAL TO THE CRITICAL USER
Furnished from stock, fully assembled and tested, at
LESS THAN PRE-WAR PRICES.
11 plates \$2.35 23 plates \$2.85 43 plates \$3.60
Sent prepaid east of Mississippi on receipt of price.
For Western States and to Colonies add 10e; for
Canada, 25e.
FULLY CHAPARITEES

Canada, 208.

FULLY GUARANTEED

Money back if not satisfied. Just return by insured
Parcel Post within 5 days.

ALUMINUM HORNS

ALUMINUM HUKNS

Superior in sound, ready for attaching to your RECEIVER—\$12.00 each, f. o. b. New York.

We can also furnish in any desired quantity—Condenser Parts, Variometers and parts, Horns, Sockets 1-2-3 mounting, Switches, Jacks, Plugs.

All of highest "standard" quality at the right price.

STANDARD RADIO PRODUCTS CO. 207 Fulton Street

WIRELESS OPERATORS WANTED LEARN WIRELESS Spare Time

The demand for experts exceeds supply. Pays big salaries, \$125 to \$250 a menth to \$10,000 a year and more. Our home course will make you an expert operator in shortest possible time. Instruction by radio experts. We give you Rest Theory, Text-Books and Two Instruments Free, the wonderful Omnigraph used by U. S. Gov't in examinations for license—and

FREE Vacuum Radio Phone and Code Set



Given Free with Professional Course
Special Lew Cest, Quick, Simple
Amateur Wireless Course Qualifies You for Amateur Li-cense. Send for beeklet, "How to Become a Wireless Operator."

New York Wireless Institute REE LEARN-O-GRAPH 154 F Nassau Street New York, N. Y.




RETURN COUPON

American Radio Relay League, Hartford, Conn.

Enclosed find \$1; please enter my trial subscription to QST for 7 months.

It Took 14 Years to Perfect This Set



(Licensed under Armstrong U. S. patent No. 1,113,149)

SPECIFICATIONS

Cabinets: Solid Mahogany, dull finish.

Panel: Condensite, dull finish, machine engraved, white let-tering.

Dials: Indestructible metal, black with white lettering.

Condenser: Balanced type, built as a Vernier; 2 rotary; 3 sta-tionary plates.

Antenna Inductance: Wound on formica tube.

Plate Inductance: Wound on molded ball.

Binding Parts: Black rubber cov-

Switch: Fan Blade.

Rheostat: Clapp-Eastham type H 400.

Circuit: Single Circuit regenerative.

"B" Battery: Contained in inside compartment or external, as desired.

E have specialized exclusively in radio for more than fourteen years. Every one of those years has contributed something important to our latest Type H. R. Regenerative Receiving Set. We sincerely believe it to be the best set of this type on the market today—regardless of price.

Novices and experienced radio men alike praise its simplicity of operation, its sharp, clear tones, its wide range, its careful workmanship, its neat appearance. And invariably they express surprise at its unexpected performance. Regenerates perfectly wave lengths of 180 to 825 meters. We frequently hear of its covering distances far in excess of any other set of its capacity.

Six cent stamps will bring you our new Radio Catalogcontaining full information regarding this set and other radio equipment.

N. B. If, owing to the phenomenal demand, your dealer is out of Clapp-Eastham sets, write us.

CLAPP-EASTHAM CO., 139 Main Street, Cambridge, Mass. Oldest and Largest Exclusive Makers of Radio Equipment.

Clapp-Eastham

Type HR

Regenerative Receiving

DON'T FORGET that WIRELESS AGE advertisers like to know where you saw their advertisement.

When writing to them give this information. It will be appreciated.

KEYSTONE VARIABLE CONDENSERS

21 Plate, \$3.55

43 Plate, \$4.50

Our selection of materials and built-up type design gives assurance of low energy loss and high efficiency.

Agents and Jobbers write for information.

KEYSTONE MOTOR COMPANY, Oaks, Montg. Co., Pa.

RADIO

and other Electrical Inventions patented

MASON, FENWICK & LAWRENCE Patent Lawvers

Established 1861. Washington, D. C.

We have with us four late members of the Examining corps of the United States Patent Office. Correspondence Invited.

Other offices: New York, Chicago, Denver, Seattle.

Trade marks registered in United States and foreign countries.

"RADIO TELEPHONY FOR AMATEURS"

By STUART BALLANTINE Formerly Expert Radio Aid, U. S. N.

is the book that tells the how and why of radio telephony. Written so you can understand it fully. The biggest help to the amateur operator. 200 pages, fully illustrated.

\$1.50 Net

By Mail \$1.65

Send for your copy

DAVID McKAY COMPANY Philadelphia

ANNOUNCEMENT TO RADIO **ENTHUSIASTS**

An authoritative, thorough, usable study of the absorbing subject of Radio Reception is now ready—given in five profusely illustrated Lecture Books in an entertaining, non-technical, easily-understood style by a foremost Radio Engineer, inventor and one of the "fathers" of radio telephony.

The Course of five Lecture Books with over 100 graphic drawings of the Radio Lecture Course gives the correct technical data needed to intelligently deal with radio and to obtain the best results from radio apparatus. The Course very comprehensively treats every branch of the subject - theory, design, construction, operation and maintenance - in such a way that you cannot help but use the information to get a hundred-fold better results, more pleasure, and besides save large sums of money that you would needlessly spend in apparatus, parts, repairs, etc. It will easily save many times the price of the Course.

The Course brings you the knowledge of the expert behind it. The important technical information it contains will give you an education in radio that it would take you years to learn in radio re-

search laboratories. And all in such an interesting way that it will be your chief recreation.

Enroll immediately to start the Course by mailing the attached coupon and \$10 postal money order or check. Student limitations are necessary so act at once.



RADIO COURSES, Inc.,

15D East 40th Street, New York.

Enclosed herewith \$10 postal money order (or check) for which send me five complete Lecture Books of the Radio Lecture Course, first Book to be sent at once.

Name						,														:		
Street		*																				
City											 		5	31	ı	ıŧ	e					




WITHOUT KNOB OR POINTER


- 11 Plates 23 Plates 3.00
- 43 Plates



Price \$5.00



Price \$5.00



Price \$5.00 @

Our AMPLIFYING TRANSFORMERS give truly extraordinary results.

JOBBERS-We make actual deliveries-not promises. Our trading is done on a commercial and business-like basis. It will pay you to deal with us.

TEW YORK COIL COMPANY'S line of VARIO-METERS, VARIOCOUPLERS and VARIABLE CONDENSERS, possess a degree of workmanship, efficiency, design and refinement which has justly given them leadership.

NEW YORK COIL COMPANY

338 Pearl Street

New York City, N.Y.

Brandes 'Phones Rest On Wise Heads

THE experienced radio man knows that a good pair of sensitive 'phones is half of the receiving outfit. You may have a good aerial, a good tuning coil and a perfect detector, but what happens after your signals or music reaches the 'phones? Do your 'phones make the most of the weak currents that pass through them? The experienced radio man knows that he cannot depend upon appearance; he wants performance. That is the reason he insists on Brandes Matched Tone* Headsets. They nurse in that long distance "stuff" that you cannot get with ordinary 'phones. Be sure that you start right with Brandes.

Standard Since 1908

Send 5 cents for catalog W

Used as standard equipment by the leading manufacturers.

C. Brandes, Inc.

Room 718, 237 Lafayette St., New York City

Chicago Office 33 S. Clinton St., Chicago, Ill. International Electric Co., 55 Courtney Place, Wellington, N. Z.

Member Radio Section Associated Manufacturers of Electrical Supplies

Reg. U. S. Pat. Office.

BRANDES Matched-Tone HEADSETS



"Dayton" Variable Condenser

Designed by R. S. Copp, formerly with the Engineering Division of the Air Service Radio Laboratories.

CONSTRUCTION

This condenser is of very sturdy construction, the plates being of hard aluminum; the movable plates are secured by an extra large shaft screw with large spacers, insuring against slippage of rotary plates. The stationary plates are secured by three screws thru high grade formica plates. There are no sliding contacts, the connection to the rotary plates is obtained by means of an extra flexible wire soldered to shaft, making an absolute contact at all times. This condenser is fitted with fibre stop to prevent going past zero setting.

EFFICIENCY

High frequency resistance is extremely low. Best of dielectric strength due to high grade of insulating ends, no moulded composition used. Highest grade of formica used throughout. Capacity at zero is very low. 34-plate condenser has a capacity of .000031 and 18-plate has .00002 at zero setting.

18-PLATE CONDENSER TYPE 18 P. C., PRICE \$3.95

This 18-plate condenser has the same capacity as the average 21-plate condenser (.0005 Mf.) due to larger plates and close separation of plates.

34-PLATE CONDENSER TYPE 34 P. C., PRICE \$4.80

This condenser has the same capacity as the average 43-plate condenser (.001 Mf.)

BAKELITE KNOB AND DIAL - - \$1.00 EXTRA

Sold on an absolute guarantee.

Manufacturers, Jobbers and Dealers, write immediately for attractive proposition.

Can make prompt delivery.

THE A-C ELECTRICAL MFG. COMPANY, DAYTON, OHIO.

Makers of Electrical Devices for over 20 years

SMALL ADS OF BIG INTEREST

A MEETING PLACE FOR BUYERS AND SELLERS

Space in this department costs only 65 cents a line. Minimum space seven lines. Payable in advance.

VICTOR PHONOGRAPH HORNS—11 in long. Bell 93% in. wide. Black enameled with polished 2½ in. brass end. Ideal for amplifying. Price 75c each. Come early as only a few in stock and no more to be had. No mall or C. O. D. orders filled. Wireless Press, Inc., 326 Broadway, N. Y. C.

IS YOUR WAY BETTER? Patent your improvements. A good patent may lead to wealth. But note: patents are no better than their claims. Be sure your patent is as good as your invention. Consult LAMB & CO., Solicitors of Patents, Trade-marks and Copyrights, 1419 G. Street, N. W., Washington, D. C.

AGENTS WANTED.

AGENTS WANTED.

Opportunity is knocking. Fortunes will be made in Radio. Get in on the ground floor. Representatives wanted in every locality to handle standard makes of receiving equipment. We teach you how to install, furnish selling plans, etc. Only small capital required. Nat'l Radiophone Co.. Patton Bidg., Milwaukee, Wis.

MANUFACTURERS' REPRESENTATIVES with offices in Pittsburgh, la... and Huntington, W. Va... calling upon the best jobbing outlets for Radio Equipment, are open for a line of Head Phones, also complete Radio Receiving Sets and Parts of all kinds. Manufacturers, here is your opportunity to make a connection for high class representation, which you will need as soon as the present abnormal demand is supplied, and we approach a buyers' market. Address HARTZELL SALES COMPANY, Huntington, W. Va.

HEAD RECEIVERS REWOUND for 2,000 to 4,000 ohms per set to meet your requirements and depending on type of receiver. Copper wire only used. Price \$1.75 to \$2.75 per set. No work undertaken unless we can assure satisfaction. MONTCLAHR RADIO, ELEC. & ENG. CO., 272 Bloomfield Ave.. Moutclair, N. J., or HILDRETH, CASEY & CO., 50 Church St., New York, N. Y.

WANTED—A few Western Electric VT-1's, VT-2's and head sets for use in our laboratory. Must be perfect. State quantity and lowest price. Also interested in a W. E. or other good loud speaker. READING RADIO SHOP, Box 6, Reading, Massachusetts.

THE STANDARD RADIO LOG AND RECORD.—A Continuous Diary and Record of all station activities. Provision for recording Calls Received and Sent with location, distance, wave length and other information. Sections for keeping records of Calls Frequently Used, Station Data, License Numbers, Equipment Inventory, Notable Performances, etc. Flexible binding, 48 pages and cover. Price 30c. prepaid or from your dealer. Metcalfe Publishing Company, 56 Harrison Ave., Springfield, Mass.

RADIO SPECIAL STORAGE BATTERIES

6 Volt, 40-60 amp. \$10.00
6 Volt, 60-80 amp. 12.00
Fully Charged. F. O. B. Boston. No charge for Crating. Brand New; Guaranteed One Year. Manufactured By

W. & G. TUFTS
333 NEWBERRY STREET, BOSTON, MASS.

CABINETS

We build Cabinets for any size panel, in any finish. Will quote on one or a thousand. Send us your specifications.

NATIONAL CABINET CO., Dayton, Ohio.

10c CHARGES "A & B" STORAGE BATTERIES at home with an F-F BOOSTER



So You will never have to give up in disjust when working a distant station. Is it not ratifying to feel Your Batteries are ready for Radie Broadcast, Listening In, or Starting Your Carr never having to tell Friends Your Batteries are ready for Radie Broadcast, Listening In, or Starting Your Carr never having to tell Friends Your Battery is dead, F.-F BATT. TERY BOOSTERS charge Radio and Auto Batteries Advantable Infusible Carbon Electrodes, which Maintain a Constant Efficiency and Last thousands of hours. All Types there are All Mering. Both Waves of Adjustable and Easily Renewable Infusible Carbon Electrodes, which Maintain a Constant Efficiency and Last thousands of hours. All Type Work. COMPLETE IN COMPACT SELF-CONTAINED Flattery Boosters are Full Wave Magnetic Rectifiers for 105-125 volt 60 Cycle A. C. Current. PRE-WAR PRICES Type "B" Charges 22 to 100 Volt Radio "B" Batteries \$15 Type "B" Charges 22 to 100 Volt Radio "B" Batteries \$25 Bantam Type 12 Charges 12 Volt Battery at 12 Amperes... \$24 Type 1612 Charges 12 Volt Battery at 7 Amperes... \$24 Type 162 Charges Both 6 and 12 Volt Batteries, or where time is limited. Shipping Weights 12 to 15 Pounds. Order from your Dealer or Send Check for Prompt Express Shipment. If via Parcel Pest have remittance include Postage and Insurance Charges. Or have us ship Type Gestered C. O. O. Other F-F Battery Boosters Charge Batteries from Farm Lighting Plants and D. C. Circuits, For GROUP CHARGING use our Full Vave, Automatic F-F ROTARY RECTI-FIER of 100 Volt, 36 cell capacity.

Order Now Or Write Immediately for FREE BOOSTER and ROTARY Bulletins 34 and 34A.

The France Mfg Co. Circuitand, Ohio, U.S.A.

The France Mfg Co. OFFICES & WORKS Cleveland, Ohio, U.S.A.

COPPERWE

ANTENNA WIRE

The Super-Strength Copper 50% Stronger Than Copper Better than Solid Copper or Strands.

BUY IT IN CARTONS

At Your Dealers 100-FT. CARTONS - 200-FT. CARTONS Cartons include directions for installing

COPPER CLAD STEEL COMPANY Braddock P. O. Rankin, Pa.

BUILD YOUR OWN WIRELESS

Telephone and Musical Receiver

Telephone and Musical Receiver
We Hear Chicago, 900 Miles, Fine on Good
Nights; Pittsburgh, Newark and New York
Come in Good and Loud. You can Do the
Same on a Single Bulb.

There is Radio Music in the air each evening, and the living voices of the artists can
be reproduced in your own home and enjoyed
by you and your friends.

Are you satisfied with your receiving set or
would you like to build one that will receive
over 6,000 miles on a sinele bulb and quit
experimenting? One that will be equal to any
regardless of claims and price—with which you
can hear Honolulu, California, German, South
America, French and English stations and practically all of the high powered foreign and
domestic stations, as well as amateur stations
as far west as New Mexico, and the phone
and music.

as far west as New Mexico, and the phone and music.


Anyone can assemble this outfit and wire it up, and the remarkable ranges that may be obtained will surprise you.

Why not make a set up-to-date and efficient? Don't experiment with unknown circuits.

We will promptly mail you our sample diagram of a complete short and long wave receiver, 175 to 20,000 meters, together with complete instructions for wiring and assembling, price of each part and where they can be bought, leaving nothing to guess about, on receipt of fifty cents in coin or stamps.

Here is a diagram no one can afford to be without.

VIRGINIA NOVELTY COMPANY, Martinsburg, West Virginia



DON'T FORGET that WIRELESS AGE advertisers like to know where you saw their advertisement. When writing to them give this information. It will be appreciated.



The Latest in Radio Batteries

Your set is not complete without one. Order yours today. Direct, if your dealer does not handle them.

Dealers write for particulars

Regular Finish Natural Finish Type 60 RA 14.00 15,00 War Tax Paid F.O.B. 6 80 RA 18.65 20.00 100 RA 27.00 New Albany, Ind. 24.56

Shrader Battery Co., Inc. NEW ALBANY, IND.

A Real Radio Magazine for The Whole Family

This is the second issue of THE WIRELESS AGE in its new form. You know by this time we are producing a publication that every member of your family enjoys. There is something in it for those who enjoy only the Broadcasting and also plenty of meat for the real fan.

The July Issue



Yvonne de Treville, coloratura soprano, and Grand Opera prima-donna, tells of her broadcasting experience from WJZ. She tells also of another experience she had shortly before the war. She was singing at the Royal Opera House at Budapest. Her mother was ill in a local hotel, but merely by putting phones over her head, the

mother heard every note sung by the diva. She explains how this was done, and it will be of interest to present day radio fans.

Here are a few of the features for The July issue. This doesn't tell half the story of what we are planning for you.



Twenty years ago Byron G. Harlan, making his bow to the public as a singer, thought he could best achieve lasting fame by making people cry. And now the twenty years have flitted into the never returning past and Byron G. Harlan still is singing to the public through the music records. His fame has spread into all countries during this time, but now all of his efforts are directed toward making people laugh and many hundreds of thousands of radio telephone users will readily testify that these efforts are quite successful.

Although Mr. Harlan has broadcasted several times and "knows" his audience as well as any entertainer, he welcomed the interviewer who wished to present him to the radio audience in printed word and picture.

Dots and Dashes

Folks who started in wireless by listening to concerts want to know what the teh-deh-dar stuff is all about. To help them satisfy their curiosity we have developed the SOUND METHOD OF LEARNING THE CODE—a method that saves at least half the time usually needed.

A copy of this SOUND METHOD will be given free with each WIRELESS AGE subscription ordered from this ad and mailed to reach us by July 15, 1922.

SPECIAL OFFER COUPON

WIRELESS PRESS INC.

326 Broadway, New York City.

Enclosed please find \$2.50 (\$3.00 outside U.S.) for one year beginning with the issue and send me a complimentary copy of SOUND METHOD FOR LEARNING THE CODE.

Name									•														
Street							٠																

CityState


Olga Cook, star of Blossom Time, the musical comedy success, in an interview tells how a singer over the radio guides herself, that is, how she knows she is or is not "registering" with the unseen audience. All who listen in wonder how the singers "feel the pulse" of their audience, and Miss Cook lifts the veil before the question in a most enlightening way.



SUBSCRIBE NOW In spite of all our calculations we run short of copies of

THE WIRELESS AGE There is only one way to be sure of getting your copy each month-

SUBSCRIBE NOW Order through your dealer or direct.



FADA Power Tube Rheostat

Resistance 1 1/2 ohms.

Current carrying capacity 5 amperes. Just the rheostat to use with two Radiotron 5 watt Power Tubes. Price only—

\$1.35

FRANK A. D. ANDREA

Manufacturer of FADA radio supplies

1882-C Jerome Avenue :-: New York City

Immediate Delivery

on all standard makes of Radio Apparatus. No matter what instrument you desire send us your order for quick shipment. Chicago Amateurs: Come and inspect our new apparatus; largest stock in the Middle West. Open all day Saturday.

Chicago Radio Apparatus Co., Inc. 508 South Dearborn St., Chicago, Ill.



RADIO MEN NEEDED!

There is at present a great demand on this school for men trained in Radio. Manufacturers of Radio equipment are constantly asking for men for various positions at high salaries. Thus far the demand has exceeded the supply.

We can train you in a short time to qualify for one of these positions.

Complete course covering Arc, Spark and Vacuum Tube systems.

Send for illustrated booklet

Y. M. C. A. RADIO SCHOOL

149 East 86th Street

New York, N. Y.

AR:1300+AA:1400= Crystal or Vacuum Tube



THE set meets the de wishes to start with and later to pass on to and amplification.

RADIO RECEIVER MODEL AR - 1300 is a new single-circuit tuner, incorporating unusual features of design, which makes it ideal for the broadcast enthusiast.

The unit can be used for crystal detector reception, and when so used it is a complete receiver. Simply plug in at the telephone jack, adjust the detector crystals, tune in, and the instrument is ready. Only two tuning operations are required.

AR - 1300 can also be used in connection with the vacuum tube amplifier set Model AA - 1400 (see opposite page). When so used the crystal detector is switched off and the signal amplification controlled by regeneration.

Signals are received over the wave length band of 180-700 meters. This meets the requirements of present-day broadcasting.

Price of Radio Receiver Model AR - 1300 . . . \$50.00



Here we see Radio Receiver AR - 1300 and detector amplifier AA - 1400 combined in an ideal set for the home. Both sets are enclosed in metal EZKASE so that they are effectively shielded from the undesirable capacity effects of



Most Versatile of Receivers Detection with the Same Set

mand of the novice who a simple crystal detector vacuum tube detection



the operator's body. These two radio units are General Electric products. The price of the units as here combined is \$125.00 (antenna, tubes and batteries not included). See them at your nearest radio dealer.



DETECTOR AMPLIFIER MODEL AA-1400 is a compact, easily operated amplifier unit. It consists of a vacuum tube detector and two stages of audiofrequency amplification. To increase the strength of broadcasted concerts, beyond the possibilities of simple crystal detection, use it with radio receiver Model AR-1300.

The three vacuum tubes employed in Model AA - 1400 (a detector and two stages of amplification) are furnished with separate rheostats. Thus the operator is enabled to control very closely, the strength of incoming entertainment.

The left-hand telephone jack plugs in only on the detector tube. The central jack furnishes detection and one stage of audio-frequency amplification. The right-hand jack gives maximum amplification, i. e. detection with two stages of amplification.

A special arrangement incorporated in this amplifier practically eliminates distortion of music when Model AA-1400 is used.

Price, Detector Amplifier, Model \$75.00

AA-1400 (without tubes)



You Must Have Good Batteries On Your Radio Set

HUNDREDS of thousands of people now have Radio Sets in their homes.

Many of these people have been disappointed in their Radio Set on account of the storage battery failing to function properly.

The Radio Set is as efficient as the Battery is good, and a good Battery costs no more than the many cheaply constructed batteries now being sold to the Radio operator.

Universal Batteries are built with heavy plates and separators insuring long life and uninterrupted service. Don't take any chances—be sure that your set brings the messages to you loudly and clearly. This depends largely on the Batteries you use.

Right here is where Universal Batteries play an important part.

No matter where you buy your Radio Set or what price you pay, don't fail to use Universal Batteries.

Prices given below.

If your dealer cannot supply Universal Batteries—order direct. You'll never be sorry.

UNIVERSAL BATTERIES ALSO FURNISHED IN SEALED GLASS CELLS—Write for Bulletin 82



TYPE WR

WR — 60 Amp — \$15.00

WR — 85 Amp — 17.50 WR — 105 Amp — 21.00 Universal Battery Co.
3444 So. La Salle St.,
CHICAGO, ILL.



BATTERIES FOR ALL



TYPE RR

RR — 60 Amp — \$19.00

RR - 85 Amp - 21.00

RR — 105 Amp — 25.50

Jobbers and Dealers Wanted to Handle Our Radio Line



Radio parts

Start right. The panel is the very foundation of your set. High volume and surface resistance are essential factors. Make sure that you get them in both the panel and parts that you purchase. To make doubly certain look for the dealer displaying this sign

CELORON Radio Panel Service

Condensite Celoron Grade 10—approved by the Navy Department Bureau of Engineering—is a strong, handsome, waterproof material, high in resistivity and dielectric strength. It machines easily, engraves without feathering and is particularly desirable for panels. It is also widely used for making many other important radio parts, such as tube bases, platform mountings, variable condenser ends, tubes for coil winding, bases, dials, knobs, bushings, etc. We are prepared to make these various parts to your own specifications.

Where economy is a factor we can supply panels of Vulcanized Fibre Veneer made of hard grey fibre veneered both sides with a waterproof, phenolic condensation product. This material has a hard, smooth, jet-black surface, machines and engraves readily and will give excellent service where very high voltages at radio frequencies are not involved.

Shielded plates (patent applied for) are made with a concealed wire shield. This shield, when properly grounded, effectively neutralizes all howl and detuning effects caused by body capacities.

Send today for our Radio Panel Guide

Are you an enthusiast? This Guide describes our panels in detail—gives tests—and tells just how much the panel you want will cost.

Are you a Radio Dealer? Let us tell you how easily and profitably Celoron Radio

Panel Service enables you to supply your customers with panels machined and engraved to their specifications. Write today for our Dealer's Proposition covering panels, dials, knobs and tubes.

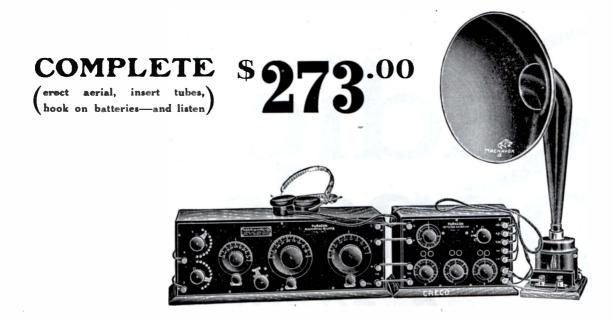
Diamond State Fibre Company

Bridgeport, (near Philadelphia), Pa.

Branch Factory and Warehouse, Chicago

Offices in principal cities In Canada: Diamond State Fibre Company of Canada, Ltd., Toronto





Unexcelled for Radio Telephone Reception

O you want to hear all the broadcasting stations within 1000 miles? Do you want a receiving outfit acknowledged by leading amateurs to be "unexcelled for Radio Telephone reception?" Do you want a tuner 24% more selective than its famous predecessor? Do you want to practice real economy by buying an outfit that will render more value per dollar over years of service than cheaper sets?

The men who first sent messages across the Atlantic in the recent A. R. R. L. tests have selected, from their wealth of experience, the equipment shown above as unsurpassed in radio. This set would be a handsome addition to the most tastefully furnished home. It is an outfit that anyone can use successfully, without previous experience, to entertain a group of friends. And it is also an outfit that in the hands of an expert, accomplishes record-breaking results.

Tested, proven units are combined to make a complete set without a weak link. The tuner is the famous Paragon R. A. Ten regenerative receiver,—the world's leading short wave tuner. To this is added its companion instrument, Paragon D A 2 Vacuum Tube Detector and two-step amplifier. Then comes the Radio

Magnavox, which sends wireless telephone concerts as well as code, clearly all over a room or hall without detracting from the original tonal qualities. For sharp tuning head phones are provided—Baldwin type "C," standard of the world. Every item of accessory equipment is supplied—of a quality consistent with the Paragon instruments that form the heart of this set. This includes 3 Radiotron vacuum tubes, 3 Eveready "B" Batteries, 1 60-80 Ampere-hour storage battery, specially built for radio work, and our Number 3 antenna equipment, with wire and insulators for a 4 wire 100 ft. aerial, lead-in wire, ground clamp, etc.

Not a single item is omitted for a complete installation. The actual work of installation is reduced to a minimum. Simply put up your aerial, insert tubes, hook on batteries, make an easy ground connection—and you are ready to listen.

The price complete is \$273.00. Quality considered, we confidently recommend this outfit as today's best buy in radio. If you live in New York examine this equipment at the Continental store. If you live further away, order by mail. Shipment immediately by express, accompanied by the Continental guarantee of satisfaction.

CONTINENTAL RADIO AND ELECTRIC CORP.

Dept. E

6 Warren Street,

NEW YORK CITY

"NEW YORK'S LEADING WIRELESS HOUSE"

Amateur Radio Stations of the United States

Supplementary List brought up-to-date from May WIRELESS AGE

First District	1 HJ Matthew Camillo, 62 Strates Rt Bridgeport 1 HM Leva W. Bialosp. 10 Irving St., Baston	Man, W. Most Retained N. Y.
CTL Chaster W. 1833, Nact March Road. Diver, N.H. CTM Clinico F. Harscun. Sheet Waljobe, Man. CTO Cocar J. Ashre. 182 Nilsons St Broothen, Mass. CTO Oscar J. Ashre. 182 Nilsons St Broothen, Mass. CTO Oscar J. Ashre. 182 Nilsons St Broothen, Mass. CTO Darlot E While. 18 Ports St Nowpert B.1. CTB Profit W. Gatemir, Nowthid St., No. Chilmof d. Mass. CTB Freel's W. Gatemir, Nowthid St., No. Chilmof d. Mass. CTB Freel's W. Gatemir, Nowthid St., No. Chilmof d. Mass. CTB Freel P. Canney, 5 Mailen St Now Beston, Mans. CTB Freel P. Werbog, 18 Puritum St., Now Beston, Mans. CTF Waller G. Thirrore, Absent St Now Buren, Mass. CTF Waller G. Thirrore, Absent St Now Buren, Mass. CTF Rateer C. Higgs, 60 K. Mansheld St., Hartford, Corn. CTR Havid Harrel, Jr., Library Nt Now Haren, Library CCLA Harreld E. Morse, 32 Hisraphir St., St. ampairett, Mass. CCLA Harreld E. Morse, 32 Hisraphir St., No Chilmof M CCLA Harreld E. Morse, 32 Hisraphir St., No Chilmof M CCLA Harreld E. M. Shillott, Northfill St., No Chilmof M CCLA Harreld E. M. Shillott, Northfill St., No Chilmof M CCLA Morse, M. Stillott, Northfill St., No Chilmof M CCLA Morse, M. Shillott, Northfill St., No Chilmof M CCLA Morse, M. Shillott, Northfill St., No Chilmof M CCLA Morse, M. Shillott, Northfill St., No Chilmof M CCLA Morse, M. Shillott, Northfill St., No Chilmof M CCLA Morse, C. C Assured Mass. CCLA Morse, C Assured Mass.	18X (R. L. Novilson, 48 Z. Marafield St., Bartisted (Hord Pholias Prank G. Painerson, 18 Capital St., Aural 11D John R. Fam, 48 Routh Kim St., Weiterburg 18 John R. Fam, 48 Routh Kim St., Weiterburg 18 John R. Fam, 48 Routh Kim St., Weiterburg 18 John R. Fam, 48 Routh Kim St., Weiterburg 18 John R. Fam, 48 Routh Kim St., Weiterburg 18 John R. Fam, 50 Routh Kim St., Byrnath III. Baymored Nyistra, 56 State St., Byrnath III. Baymored Nyistra, 56 State St., Byrnath III. Bardel Z. Astrony. 29 Pinn IIII. Back, Revail 19 Pranklin P. Bomier, 42 Boach Rt., West Haven 14 Y. John R. Routh R. Bord R. J. Robert III. Location Redo Chib., 80 Main St., Lacentia JE. Frank Gorrayea, 2 Columbia St., Makem Kop E. Collins, Robbins Brives, Wetherschiel JR. William R. Archibum, 24 Geuld St., Nawyord JH. Beogne W. Piler, 164 Greenwood Ht., Naw Haven Kap Beogne W. Piler, 164 Greenwood Ht., Naw Haven Kap K. Frank Lyman, Je., Port Hill., Northampion KSD Hawthorne Deming, R. F. D. En. 2. Rebitted KS. Fred B. Grahr, 243 Mayla St., Robbins KQ Reed E. Boughiett, 63 Conceed St., Porthamit KY Wilnired Y. Dunklee, New Bell St., Naw Haven KY Bland G. Thomson, 18 Onberne St., Hollycke KX Handard E. Chane, Pengankar Trail, Wass Haleb LA Howard H. Rowe, 29 Rees St., Mulikastan KX Handard E. Chane, Pengankar Trail, Wass Haleb LA Howard H. Rowe, 29 Rees St., Williams and J. K. Serneth A. Gennett, 10 Cherris St., Holycke M. Keenten R. Alennet Both K. Millertan P. Lewis, 1 Ashence Road, Werenster MY Killiatt H. Nagle, 2 Porvest St., Williams and MY Kentket P. Lewis, 1 Ashence St., Waller and MY Frank W. Rell, 18 South Heese St., Waller and MY Frank W. Rell, 18 South Heese St., Waller And. Natural MY Frank W. Bell, 18 South Heese St., Waller M. Nagle, 2 My Maher Apa, Liver M. Nagles St., Waller Apa, Liver M. Nagles St., Waller Apa, Liver M. Nagles St., Waller M. Waller M. Nagles St., Marketter St., Waller Apa, Liver M. Nagles R. Waller R. Waller Apa, Liver M. Nagles M. Waller R. Waller Apa, Liver M. Nagles R. Marketter St., Waller Apa, Liver M. Nagles R	Conn. 2 CHI M. J. Grainagt, Deal Fract. Ave., Altenburet, N. L. L. Conn. 2 CHE Baroid Sadm. 170 W. Told St
AN Chebmsford High School, Billeries Boad Chebmsford, Mass.	1 NO Emile R. Auban, 164 Rate men Ave., Pertuche 1 ND Bertrand P. Levenous, 21 Blake St Lowing	R. J. S. Cles. W. MagDonald, 125 Do Hagt St., Marjarta Harber, N. T.
AP C. A. Korrel, Jr., 62 Pressect St. Thompserville, Pann. AQ Cost Johnson, Port Williams. Portland, Malno AV Alfrest Teactman, 757 Gene St. Westerschet, R. L. AY Elser Branch SD George Hill, 3 Grands St. Williamspitt, Mass. SL W. Burr O'Conner, Jr., 136 Orand St., Kanger, Maine SY William A. Jerusco, 67 Day St. Amerija, Uran. BQ Hyrun O Miller, Occuba Ave. New Canada, Crain. BG Greege A. Crains, 59 Propier St., Ranger, Maine	1 NJ Charles T. Wilson, 25 Millett Bd., Swamprett NQ Winthoup N. Hedger, 237 Natural Bd., Natural NW Frankish K. Leesh, 4 Tower Flace., Durbury Da. Darries L. Gardiner, 114 Saboel St., Walerson Bishard E. Storens, 55 Versus St. Brankish OF Prederick T. Van Basen, 3ni., East Blan B OK Carleton S. Bjeeck, Plores Bl., E. Gramete 1 00 Edward H. Betts, 24 Pleasant St., Standard U. William C. Torry, 157 Beacon Bill Ace, Lyan D. H. Plymouth Radio Clab, 130 Wales St., Pigmanth	Minn. CCT E. Y. Endversity Radio Club, Morth Press, Operation Mosta Mosta
Courte A. Custiman. 13 Highland Are., Be Partland, Me. CD Leaste S., ishell, Elm St. No. Portland, Me. CD Leaste S., ishell, Elm St. No. North Assess. Mil. CE Charles A. Health, 235 Provide St., Be. Portland, Me. CS. Charles A. Health, 235 Provide St., Be. Portland, Me. CS. Reyword P. Grescold, 164 Wetsfer Ac. Providence El. 2. Clarke, A. Health, 235 Provide St., Be. Portland, Me. CS. Reyword P. Grescold, 164 Wetsfer Ac. Providence El. 2. Clarke, 142 Church St., Ross Bridgesonter, Mess. Bill. Leats P. Tabor, 163 Cast., Ross Bridgesonter, Mess. Bill. Leats P. Tabor, 163 Cast., Ross Bridgesonter, Mess. Bill. Leats P. Tabor, 163 Cast., Ross Bridgesonter, Mess. Bill. Leats P. Tabor, 164 Cast., Ross Bridgesonter, Mess. Bill. Ross Bridgesonter, Rev. Leatsfeed, R. S. Marten, Mess. Bill. Ross Bridgesonter, Rev. Leatsfeed, R. Steward, R. Marten, Mess. Bridgesonter, R. Januard, Ross Bridgesonter, R. L. Barten, R. Januard, R. L. Barten, R. L. Barten, B. Januard, R. L. Barten, R. L. Lawrence, R. L. Ell Heesty X. Armbrud, Ross G. Januardson, R. L. Ell Heesty X. Armbrud, Ross G. Januardson, R. L. Ell Heesty X. Armbrud, Ross G. Januardson, R. L. Ell Heesty X. Armbrud, Ross G. Januardson, R. L. Ell Heesty X. Armbrud, Ross G. Januardson, R. L. Ell Heesty X. Armbrud, Ross G. Januardson, R. L. Zewignen, Me. Ed. George R. Chron, 90 Mechanics Br. Denielson, Comm. P. Foricat L. Adisso, Valley Fill. B. Bridgesont, Cont., P. D. Albert M. Hunt, 14 Chapterill Tev., Newtontille, Mass. F. Januard, R. Carrier, R. Bartison, R. B. Bridgeson, Cont., P. B. Barten, R. B. Garbert, M. B. Barten, R. B. Garbert, M. B. Barten, M. B. Garbert, M. B. Barten, M. B. Bar	1 OH Hugh Lenner, 31 Gardner's Line. Arsember 1 OV John F. Langmaid, 97 Phillips Ave. Seasypectif 1 OV John F. Langmaid, 97 Phillips Ave. Seasypectif 1 OV John F. Langmaid, 97 Phillips Ave. Seasypectif 1 OV Harry G. Addee, 17 Herral Ave. Brockien OV John F. Langmaid, 97 Phillips Ave. Seasypectif 1 OV Harry G. Addee, 17 Herral Ave. Brockien PH Part R. Crairen, 280 Aash St. Brockien PH Part R. Crairen, 280 Wilson St. Previdence PH Part R. Coalen, 280 Broadway, Everyll PK Harrold H. Wish, 142 Sherron St. December 1 PJ Alterit R. Coalen, 280 Broadway, Everyll PK Harrold H. Wish, 142 Sherron St. December 1 PJ Rabid W. Monnrech, 31 Dell Ave. Harrold Read Houry A. Bernarde. 9 Barrolan St. East Booton Qil Bana M. Cambridgem, 38 Berhitzaham Rt. Cambridge 1 Qil Bloom M. Hermett, 6 Blue Hill Ave. Readury 1 Qil Elbert R. Keten, 144 Main 91. Berchton 1 Qil Bloom M. Hermett, 6 Blue Hill Ave. Readury 1 Qil Elbert R. Keten, 144 Main 91. Berchton 1 Qil In. Research, 14 Ashley St. Jamaira Phile 1 Qil. John E. Lellane, 14 Ashley St. Jamaira Phile 1 Qil. John E. Lellane, 14 Ashley St. Jamaira Phile 1 Qil. John E. Lellane, 14 Ashley St. Jamaira Phile 1 Qil. John E. Lellane, 14 Ashley St. Jamaira Phile 1 Qil. John E. Callane, 14 Ashley St. Jamaira Phile 1 Qil. John E. Callane, 14 Ashley St. Jamaira Phile 1 Qil. John H. Broulle, 61 Hansoch St. Somerville St. Borard R. Castrows 100 Green St. Ashley 1 St. Leva St. Howard St. Leva Phile 1 Qil. Main Phile 1 Qil.	Cenn. 2 CJA A. K. Hopper, 105 Actinated Ace., Marthered N. J. Mann. 2 CJD Mocton B. Doune, 4 W. Tizel St New York City Mann. 2 CJD P. G. Mackte. 11 William Ace Richards. N. V. Mann. 2 CJD P. G. Mackte. 11 William Ace Richards. N. V. M. H. 2 CJE Frank T. Ribon, 22 Milliam Gallon C. N. J. M. H. 2 CJF Arthur R. Iber, 410 Magie Mt Elizabeth. N. J. M. M. 2 CJF Arthur R. Iber, 410 Magie Mt Elizabeth. N. J. Mann. 2 CJF Milliam Gallon C. T. Ribon, 12 Langward Ave., Brown. N. J. Mann. 2 CJF Larbridge Hace, 12 Langward Ave., Brown. N. J. Mann. 2 CJF Larbridge Hace, 12 Langward Ave., Brown. N. J. Mann. 2 CJF Frank B. Berlier, 54 Ein Mt Blincheth. N. J. Mann. 2 CJF Frank B. Berlier, 54 Ein Mt Blincheth. N. J. Mann. 2 CJF Frank B. Berlier, 54 Ein Mt Blincheth. N. J. CJM Mascon I. CJF Pranktin Ace Brown. N. T. Mann. 2 CJF Systep S. Blemonoon, 164 Parker Pt Newsyth. N. J. CJM Mann. 2 CJF Reyelp S. Blemonoon, 164 Parker Pt Newsyth. N. J. Mann. 2 CJF Berlier, M. Ellisch, 16 Agnus Rt Browstyn. N. J. Mann. 2 CJF Berlier, J. Ribbert, 16 Agnus Rt Browstyn. N. J. Mann. 2 CJF Berlier, J. J. St. Savenye St., West Risbotton. N. J. Mann. 2 CJF E. Warner, Jr St. Savenye St., West Risbotton. N. J. Mann. 2 CJF E. Warner, Jr St. Savenye St., West Risbotton. N. J. Mann. 2 CJF Paul G. Watson. 2 Clff President Pt Browstyn. N. Y. Mann. 2 CJF William H. Homert, 233 Sth. Rt Browstyn. N. Y. Mann. 2 CJF William B. Homert, 233 Sth. Rt Browstyn. N. Y. Mann. 2 CJF Paul G. Watson. 3 Clffron Pt Browstyn. N. Y. Mann. 2 CJF William Pt. Charlett, 12 Mann. 2 CJF Paul G. Watson. 3 Clffron Pt Browstyn. N. Y. Mann. 2 CJF William Pt. Tene. 45 Luner Pt Jersey Clff. N. J. Mann. 2 CJF William Pt. Tene. 45 Luner Pt Jersey Clff. N. J. Mann. 2 CJF William Pt. Tene. 45 Luner Pt Jersey Clff. N. J. Mann. 2 CJF William Pt. Tene. 45 Luner Pt Jersey V. J. Mann. 2 CJF William Pt. Tene. 45 Luner Pt Jersey N. J. Clff. D. Luttere, Jr.
1 MH Charles V. Clart. I Riegerieu Ase, Danzera, Mass. BF William H. Consomon, 27 Littrong Aze., Melrone, Mass. L AAF C. Pendegrant, Jr., 441 Huntingson Ave. Bonen, Mass. AHD William G. Eartinga, 24 (rdin Reed)	1 ATT Maihan Hole, 475 State St. New Bayes 1 ATX Alum B. Gurnay, 116 Division St., Pastucks 1 AYG John T. Daventert, 24 Deldert St., Quincy 1 BKK Leen E. Felber, 34 No. Hellout Are., Aurus 1 BOY Heary C. Aspingh, 16 Cambridge Mt Aprel 1 BRI. Charles W. Wight, 43 Alumen Rd., Svidgesert	I. R. L. 2 CLA Dr. L. Z. Dana, 600 E. 19th Rt Rreshim, N. Y. Hann. 2 CLB James Prezhu, 1814 39th St Rreshim, N. Y. Lin Ma. 2 CLC George 15, Mellain, 185 W. 53rd St. New York City
1 ER Robert P. Butseed, In., 64 Winter St., Gardiser Mr. B ET Glouge A. Brenn, 13 Prince St., Pastachet, R. I.	Second District	2 CLG Kenteth T. Hill, 95 Dm 26
1 EX Rui-H H. Fonker, 0 Quertim RR, Whitneyville, Conn. 2 F3 Rotter 2 Rotter, 13 Rotter 8 R, Springfield, Mass. 1 F3 R. H. Okon, 652 Newport Ave., Sn. Aitleborn, Mass. 1 GB Creart J. Kubler, 84 Unit H, Newborn, N. H. GB Greart J. Kohler, 84 Unit H, Registable, Mass. 1 GU Rotter B. Parus, 78 Reservoir Avg., Bringeport, Comp.	2 CHB George Patierson, Main St	To be a Call M. A. Williams, 323 Lincoln St Tuebing M. T.
	109	

110	
CLO CLP CLP CLP CLA CLA CLA CLY CLY CLY CLY CLY CLY CLY CLY CLY CLY	Adam Baoladuk, 170 Rochaway Rd. Jamalea, N. T. A. Vingiprove, 170 Jer. Tarapika, Floral Park, S. T. I. D. Perry, 68 No. Ferkway. Rast Ovenre, N. J. John R. Holton, N., 161 W. 46th H. New York City P. W. Overslach, 145 W. 122nd Rt., New York City P. W. Overslach, 145 W. 122nd Rt., New York City P. W. Overslach, 145 W. 122nd Rt., New York City P. W. Overslach, 145 Warwich Bt., Revoklyn, N. Y. II. A. Lowencea, 138 Morece Rt., Jorgey Chy, N. Y. II. A. Lowencea, 138 Morece Rt., Jorgey Chy, N. Y. Jacob Schmidt, 683 13th St., West New York, N. J. Jacob Schmidt, 683 13th St., West New York, N. Y. Jacob Schmidt, 683 13th St., West New York, N. Y. Honest D., Revard, 461 Union Area, New York, N. Y. Honest D., Revard, 15, 19th St., Brooklyn, N. Y. Honest D., Revard, 15, 18th St., Brooklyn, N. Y. J. T. Underwand, 12,0 K. Their St., Heading, N. Y. Hander, College, Jr., 136 Cantral Ft. West, N. T. C. Henry P. Burryses, 361 4th St., Brooklyn, N. Y. J. A. Murnell, 27rd St., 198-16 16th St., Brooklyn, N. Y. J. A. Murnell, 27rd St., 198-16 16th St., Rich'd Bills, N. Y. J. A. Murnell, 27rd St., 198-16 16th St., Rich'd Bills, N. Y. J. A. Marnell, 27rd St., 18th St., White Plaine, N. Y. G. W. Ratter, 127 Owerleak Circle, New Reshella, N. Y. G. W. Ratter, 127 Owerleak Circle, New Reshella, N. Y. G. W. Ratter, 127 Owerleak Circle, New Reshella, N. Y. Willeam Reshack, Recharge Rd., Orant Park, N. Y. Harry M. Brookly, 60 Carek Ave., Elizabeth, N. J. A. C. Kash, 6 Round View Drive, Larrencent, N. Y. Werner P. Ebl., 333 Murney Bt., Elizabeth, N. J. Werner P. Ebl., 333 Murney Bt., Elizabeth, N. J.
2 CMB 2 CMG 2 CMX 2 CMX 2 CMX 2 CMX 2 CMX 2 CMX 2 CMP 2 CMP 2 CMP	19th Century Wirelem Tel. Corp. (Wes. Chire., Opp.) 2 & t Managereses Rt., white Plairs. Rt. T. George Moog. 57th 15th Are
2 KA 1 ATT	ANGE OF ADDRESS AND RE-ASSIGNMENT J. W. Frances, 114 Oraclaire Are. Wesidekl, N. J. H. S. Connolly, 793 Whitseed Are. Wesidekl, N. J. W. A. Wilson, 173-18 123rd Sc., Riefsword Hill, N. T. W. F. Hughess, 184 Manasquan Rh. Manasquan, N. J. Frank M. Bustler, 250 Strid St., Riveskyn, N. T. Emery H. I. Lee, 281 00th St. Browleyn, N. T. Wm. R. Chinn, 10 Linds Are. White Plains, N. T. Wm. R. Chinn, 10 Linds Are. White Plains, N. T. L. Chits, T. Trinky Phys. Monteller, N. J. D. J. McManasta, 348 Rasery Are. Browleyn, N. T. Rusin Coller, 2 Osesida St. Schenocialy, N. T. B. Malesim Williams, Ben 23 Riverhand, N. T. Julius Rehmist, 343-245 Breadway, Schenocialy, N. T. Edwin R. Lant. Wasser St. Because N. T. Edwin R. Lant. Wasser St. Beckender, N. T. Arlington Rell, 12 Radford M. Yoskerk, N. J. Arlington Rell, 12 Radford M. Yoskerk, N. J.
ACQ MET	H. B. Amtrian, 1650 Fushing Acc. Brontine, N. Y. Robert, Mura, Bellaire Band., Bligeomed, N. J. W. L. Echert, Lyon Avo. & Humphrey St.,
2 RYR 2 CCL 2 ACW 3 PD	C. R. Diele, Highland Way vor. Regilmont N. T., Shert Hills, M. R. Huge L. Esthers, 131 Underhill Ast, Brechtyn, N. T. John J., Guerino, 60 W. Grerre St., Lysbress, N. T. Elner R. Hucher, B. Jetason, Ave. Nowark, N. J. & Banets, 26 Parkwood live, Schemetady, N. T. John DJ Hasi, M. Sherialt, N. T. John DJ Hasi, M. Sherialt, N. Y.

		Third District	3 B	L'Z
	AOR		3.1	
3	ROC	Elmer F. Mentange, 8617 Pine Rd Fun Chass. Pa. R. A. Readkeight, 127 E. Willard St Phila Pa. Therean F. Hearmell, 23 51th St Phila Pa.	3 H	T
3	BOD	William A. Ryan. 812 Ph St., R. W. Wash, D. C. Frank Stewages. Je., C517 N. 11th St. Frills Pa., George F. Warren, Evenban Avv., Marsedia, N. J., George H. Eckert, 1805 E. Peteral St. Balto, Mr. Martie H. Eckert, 1805 E. Peteral St. Balto, Mr. Martie H. Eckert, 1805 E. Peteral St.	3 H	
3	ngr	George F. Warren, Remnan Ave Marnella, N. J.	3 B	TO
3	BOH	August E. Erkele, 26 Africa Ave	3 B	
3	ROJ	August R. Erkels, 26 Affice Ave	3 B	
	ngk		3 0	T
9	mot.	Lester F. Gares, 51 Beak St Kaster, Pa. John F. Lauer, Jr., 5160 Cobbs Creek Pks., Ph la., Po.	5 0	
2	HUM	Rarie M. Fitches, 2371 Montgemery Ave., Phila., Pa. Raigh G. Weitzel, 2596 Mentgemery Ave., Phila., Pa. Ainert King, 299 Ph. Mary St Burtingson, N. J.	3 B	aran
ă	ngo	Albert King, 209 Fd. Mery St Burtingson, N J.	3 8	TI
3	HOD	John Bassessen, 2010 Partridge Mt Trepten, N. J.	3 P	TR
3	HOR	Martin K. Thompson, 45 Third Bt, Steelson, Pa, Guerra K. Vanter, 25h Bruth, Joh Mr. Steelson, Pa.	2 B	
3	BUT	W. F. Ninith. Jr , 630 Hellerus Ave , Trencen, N. J.		T
3	HQU'	Honry S. Cunrad. 432 S. Szed Bt. Phila. Pt. John Racassances, 2010 Partirilize St. Proton. N. J. Marlin K. Thompson. 45 Trind Rg., Steelton. Pu. George E. Vanier, 229 Scuth 4th Mt. Steelton. Pu. W. F. Nurith. Jv., 430 Hetlerus Ave., Treaten, N. J. E. R. Peulle, T. R. Herstin Ave., Atlantic City, N. J. Henry S. Palmer, 619 S. Prince Bt., Languager, Pa. Hersty S. Palmer, 619 S. Prince Bt., Languager, Pa.	3 1	IVY
	MOX	H. H. Karmenhach, Jr., 107 State St., Tremten, N. J. Henry Weinberg, 3488 Hawtherne Ave., Richmond, Va.	3 8	
3	BQT	Charles A. Harter, Illi School Patasters Pa.	3 19	TT
3	HUE	Charles J. Backman, Bread StMafrers, Pa.	2 H	, a
	阿奈人 川龍町	William H. Rushwerth, Rmed St		
3	BRD	George C. Scott, Jr., Cary St. Road, , Rictioand, Va.		
3	BRE	W. D. Consess 9505 Foreign Mr. Astronom Mr.	2 5	10
	RRG	R. S. Williamson, 225 College Ave., Loncator, Pa. William S. Blark, Washington St., Lonerac, Pa. Stanley Wess, 128 N. Second St., Millettin N. J. Charles T. Road, 1395 Third St., Servishing Pa.	3 F	X
3	MARIE	Stanley Worg, 126 N. Second St Millettin, N. J.	3 7	43
3		Prack B. Lavenster, 200 Protein St., Transm. N. I.	3 0	O
3	BRK	Frank R. Laurester, 200 Fluction St., Traction, N. J. Abrahem Biomeniliel, 622 Reils St., Harrisburg, Pa. John L. Wenis, Main St., Shiremanuters, Pa.	3 G	
3	RRM	Riebard H. Braue, #15 Seyronand Ave. Tronton, N. J.	3 1	10
	BRES	Richard H. Braus, SIS Styronatt Ave., Tronbos, N.J., Vincent Paricy, Marroys, Pa. Recrett Assison, 207 Securi Ave, Angloses, N.J.	3 1	90
3	REP	William J. Pemane, 501 ft. 17th St Philip Pa.	3 [W
	RRO	B. J. Richen, 2022 W. Cumberland St. Phita Ph.	3 N	
	POTCH PORT	William J. France. 501 S. 57th St. Falla, Fa. Cilcium R. Fulton, It3 As9 Ave Cilcium R. F. Frank A. Frank	3 0	
3	DI DL 67	John C. Gillion, 2333 S. Lee St Phila., Pa.	2.0	η,
	BRY	E. A. Carshadne, 200 Pourth Ava., Hadden Hels, N.J.,	3 0	
3	RRT	3 A. Sallingford, 275 R. Third St Make Pa.	- 0	ıtır
	PRY	11. G. Turbenn, Jr., 1944 Market Rt Phila, Pn., William T. Bette, Jr., 51 W. Upnal Rt Phila., Pa.	3 0	1.2%
3	BRA		SP	כוי
9	REB	Camdon N. 1	3 L	
Я	B\$ 14 6"	[sensid 2, Debeiter, 1220 Virginia Ave., Wash., D. C., Horry P., Hole, 1962 N. 18th BL	3 P	Ž.
.7	BCM (II)	William Toronn, 313 Querys St, Treeven, N. J.	1 P	7.

4	HE WIRELESS AGE	
3 [EAR 3 RSP 3 ESP 4 ESP 3 ESP 5 ESP	Clifford S. Nash. 4637 N. Hutchinson Bt., Phila., Pa. Edmand U. Fairbanko, 436 E. 20th St., Chaster, Pa. Walter II. W. Cliveten N., Phila., Pa. John J. Nichela, Mt. Phazant Ave., Anther, Pa. Nichela, Mt. Eleannt Ave., Anther, Pa. Ancele Taldivia, 3718 Ein Ave., Ballo, Md. F. W. Agulegate, 34 Hilliarest St., Tronson, N. J. John C. K. Rayanta. M. Hutchin, McLing Womster, McLinch C. K. Rayanta. McLintain, Pa. Mullary Womster, 1759 N. Lambert 191, Phila., Pa. Mullary Womster, 1759 N. Lambert 191, Phila., Pa. W. M. T. M. R. Derby, 2721 to St. Norfolk, Va. Hey Scout of Amories, 34th & Wout Ave., Navyert Nowa, Va. Charles H. Kauffmen, 1513 Pth Bt. Reading, Pa.	
3 BAR 4 RAG 4 RST 3 RST 3 RST 3 RSY 3 BSX 1 RST 3 RSZ	Thomas A. Relium, 10 Third Avr., Claymoni, Del. Leon K. Holland, Permayivania Arc., Hangor, Pa. Harry E. Hantz, 423 Chapel St., Johanne, Pa. C. L. Dirichassi, The Codams, West St., Serlin, Md. L. Burraga Harrison, 211 Main St., Berlin, Md. William P. Mreeinger, 12 Seniora St., Sicelum, Pc. Hostori Airigh, 1912 Frent St., N., Phila., Pa. Retert George, 1435 N., 40th St., Phila., Pa.	
S BTA	A. C. Whitsher, Jr. 72 No. Pearl St. Bridgeton, N. J. Charles A. Vardre Veer, Heak Read & Poplar Sharen Hill, Pa.	
B HTG B HTB B HTF B HTP	August Williaming, 6419 Labaron Ate., Phila, Pa. Barvey B. Mitschell, 1877 Morros Ht. Wanh, D. C. Thomas P. Stessen, 218 W. Bread M. Quaherteem, Pa. W. E. Smith, Jr., 109 W. Elega Hr. Quaherteem, Pa. W. E. Smith, Jr., 109 W. Kings Hr. Quaherteem, Pa. W. H. Smith, Jr., 109 W. Kings Hr. Pandonfeld, N. J. Arthur J. Gill, 1933 M. 59th St., Phila. Pa. William E. Mischen, 252 Cumberland St., Phila. Pa. W. M. Mashand, 1201 Stratford Are., Melros Ph. Po. Jacoph R. Kairo, 555 St. Gard St., Phila. Pa. Paul P. Swartz, 118 Theopon Ave., Ardmore Po. Albert R. Pettit, 486 N. 5th St., Carsdon, N. J. Rrived K. Rrosger, 7570 Histang Sux Ave., Phila. Pa. John H. Riptinger, 1527 N. 60th St., Phila. Pa. Filedin T. Lader, 2018 Chiffmend Ave., Balto, Mil. A. E. Claus, Jr., 27 E. Dela, Ave., Pentruce, M. J. Richard Dell, 215 Rath Ave., Waynastors, Pa. Germanicon High School Hadde Club, Germanicon, Asc.	
ITH E THE CONTROL OF	William II, Crooks, 6036 Sevento St. Phills, Ph. Cref Clure, 705 E. Main St. Matter St. Millette, N. S. O. A. Knigte, New Cathedrai Comptery, Haltimers, Md C. E. Meere, 1324 N. Sth. St. Phila, Ph. J. Sey Moreovy, Jr., 529 W. Lagram M., Lanceller, Ph. F. L. Merento, 234 Atlantic Str. Refidence M. L.	
a MEA BUB ARIGO A ARIGO ARIGO A ARIGO ARIGO ARIGO ARIGO ARIGO A ARIGO ARIGO A	W. J. Madden, 10 Franklin St., N. E., Wash., D.C. John J. Mutch, 2721 Frewick St., Baltimore, Md. Rightert C. Spier, 11 K. Tod St., Baltimore, Md. Wm. L. Hantlinn, 1840 R. 28th St., Baltimore, Md. Rimet2 S. Putter? Wayne Bidg., Waynesheep Ph. Jao. C. Klize. Janc C. Klize. Mathemat S. Phila, Ph. Jance, Mathemat C. M., Va. Jangé Schenker, 2117 N. Ph. St., Phila, Pa. Cles. W. Schenker, 2117 N. Ph. St., Phila, Pa. Cles. W. Schenker, 2117 N. Ph. St., Phila, Pa. Cles. W. Schenker, 2117 N. Ph. St., Phila, Pa. Cles. W. Schenker, 2117 N. Phila, Pa. Cles. W. Schenker, 2117 N. Phila, Pa. Cles. C. Territon, N. J. J. C. Yerle, Jr., Och Are. Wienflung Hill, N. J. Leon Lavinthal, 204 Riverside Ave. Trumben, N. J. Tacemer P. Oliok. 1908 N. 29th St., Richtrand, Va. Richner, 1811, 2910 N., 27nd St., Phila, Pa. Warven R. Tolbori, 1624 Reservant Pt., Tacemer, Ph.	
a girn a bun a bur	Anderson Offset, 122 Charles St., Assaychia Md. W. A. Reggs, 214 New Breateng, Brecklewn, N. S. Engare C. Brussig, 1701 Cottrens St., Phila. Ph. Alfred V. Peter, 1250 B. Shell St., Phila. Ph. Estato Wester, 216 W. Gresswich St., Bethiste w. Ph. Victor Feinstein, 201 N. 18th Sg., Phila. Ph. Kenwith B. Stread, 1932 Sumerant Bt., Phila. Ph. Lewis E. Knight, 699 Prints St., Alexandria, Va. Estant G. Princett, 218 Harver St., Germanium, Ph.	
RYA S MYB S MYC S BYC S	Fred Link, 40 Braver St.,, Purtureveth, T. Louis W. Ballon, 110 Porrida Ave., Purtureveth, T. Louis W. Ballon, 110 Porrida Ave., Purtureveth, V. Sheeman L. Katon, 915 Pouriti St., Revising, Ph. Bloward H. Smith, 1010 N. Park Arg., Boltimore, Md. W. J. Smith, Jr., 50 W. Maple Ave. Merchanty Hr. X. L. G. H. Tofel, Jr., 610 S. Mt. Bernard St., Phila, Ps. Rosere W. Cant., 220 Provense St., Hagerstown, Md. P. B. Colhour, 875 Locust Green, Charlettevelle, Va. Y. H. Papre, Jr., 410 X. Second St., Hagridurer, Ph. John Greenes, 415 Franklin St., Ragrettern, Md. T. & F. R. Rick, 1013 Green St., Rhettand, Va. Belevil G. Terev. 2175 R. Latterly St., Phila, Ps. Haverford College Radio Clut, Haverford Chlace, Barerford, Pa.	
RTO RTO RTO RTR RTR RTT RTT RTU	Donald Myers, 2014 "G" St	
2 1878 2 1874 3 1844 3 1844 3 1844	J.B. Wangh, Jr., 2700 Arctio Avo., Atlantic Chy. H. J. A. W. Ward, Jr., 417 Nurberth Ht., Nurberh, Ph. William G. Pierre, 34 W. Phill Bt., Phila., Ph. Chester Fierk, 645 Sadgwick St., Phila., Ph. E. P., Mang, 6629 Quiner Mt., Germantown, Phila. Ph.	111111111111111111111111111111111111111
	RE-ASSIGNED CALLS	A 444 MA W
EDE EDE EDE EDE EDE EDE EDE EDE EDE EDE	G. W. R. Shields, 1900 N. 63rd St., W. Thila, Ph. G. F. Mardaud, Fr. Montgreecy Aug., Ardmore Ph. Alfred G. Hock, 639 Royden St., Carnden, N. J. Keymand A. Ryder, 2075 Ceder St., Phila, Ph. Join F. Williamme, 113 Cooling Ava., Ardwore, Ph. Leuter F. Schoenfeld, 312 Diamend Br. Phila, Ph. Higun R. Bernett, 62 LaSaile Ava., Norfelk, Va. C. Oatferd Newman, 4009 Garrison Ava. Raka, Md. Euzenz S. Gosbel, 1901 Celumbia Ava., Phila, Ph. R. J. Brecchem, Jr., 129 Lirated Ava., Bulka, Md. Euzenz S. Gosbel, 1901 Celumbia Ava., Phila, Ph. R. J. Brecchem, Jr., 129 Lirated Ava., Bulka, Md. Euzenz S. Gosbel, 1901 Celumbia Ava., Bulka, Md. Euzenz S. Gosbel, 1901 Celumbia Ava., Bulka, Md. Euzenz S. Gosbel, 1901 Celumbia Ava., Bulka, Md. William P. Taynior 21 Chestnat S., Millytile, N. A. Lowis K. Cerington, Jr., 352 Radoman S. Phila, Ph. Wilbur B. Perlos, 1812 "A* Bd., S. K. Wash., D. C. W. Beckmant, 192 N. Classon Ava., Trytton N.J. Horstey A. Beske	

G. W. R. Shields, 1900 N. 43rd St W. Phila., Ph. G. F. Mariand, Jr., Montgenery Ass Ardners Ph.
Alfred G. Hock, 429 Royden St Camden, N. J.
Rappond A. Ryder, 2878 Coder St. Phila., Pa.
Join F. Williamson, 115 Coulten Ave., Ardwore, Pa.
Laster F. Schounfeld, 2137 Diamend St., Phila, Pa.
Hiram R. Bennett, 02 LaSalle Ave., Norfelk, Va.
C. Oatferd Newman, 6400 Garrison Ave., Balta, Md.
Europe S. Goubel. 1901 Columbia AvePhila., Pa. R. J. Brectam, Jr., 129 Limond AveBalto. M4
M. W. Barrett, Police Headquarters, Norfalk, Va.
William P. Tayrior 21 Chestrat S Militille, N. A.
A series by Charles also the Bridge Management Manageme
Jowis K., Geotzgten, Jr., M32 Radman S., Phila, Pa Wilbur B., Perins, 1300 'A. Ht., S. E., Wash, D. C. W. Beckman, 192 N. Clarees Acc., Trenton, R.J
W Bushman 197 W Change has Posts M.T.
Horsey A. Beale
Samuel Remetitrarity, 2001 Araminus Ave. Philip., Pa.
Edward Geyer, MC4 Lancaster Ave., Phila., Po.
Blog Serveta, Truop I. Y. M. C. A. 140 W. Murtint Bt.
Tork. Pa.
Paul H. Githens, 129 S. Charch St., Mesresceen, N. J.
Emanuel Fuebe, 1213 Chendenin St Ralia 364
Clinton C. Meyern, 1414 Melcenn Rt Ptitla . Pa
Num 21. Lorin, 2301 McCulion 91
Stanies G. Pheck, 615 W. Mariewick Mt Philip. Pa.
leasth Trumble, 1972 Months Mt. N. E. Wash., D. C.
Bern Garten, 5914 Webster St Philip, Pa.
Enri D. Smith, 219 Litterneume Dt Want, D. C.

NO Robert & Hall, Chirle Land Arts. RV Continental Kiertrie Ca., 105 fch St., N.	mburg, Pa. mend, Va. mend, Va. mend, Va. mend, D. C. Balta, McL. Phila., Pa. Govaria. Ratio, McL. med., D. C. mend, D. C. mend, M. C. mend, M. C. mend, N. J.
80 Robert & Hall, Chrisa Lane	Patto. Md. ington, Md. W. ington, Md. W. ington, Md. Patin. Pa. instan, N. J. ash., D. C. igton, N. J.
NA COMPLESSMENT WINGSHAM COP' NOR NOW INC' IN	mah., D. C. Surton, McL. Philla., Pa., Stan, N. J. stan, N. J. sah., D. C. gron, N. J.
	urton, Md., Phila., Pa., urtan, N., J., prim, N., J., ash., D. C., grien, N., J.
TF Culston E. Dyer, Beyon Ave	Labora Pa
Total Transmiss. Bether the server of the se	tham, N. J. Citty, N. J. Philis. Pra- profile. Pra- midiza, Pra- tation, Md. City, N. J. field, N. J. field, N. J. field, N. J. Filla, Pra- Filla, Pra- Filla, Pra- Filla, Pra- Filla, R. J. Freeda, Md. Freeda, Md. Freeda, Md. Freeda, Md.
AEF Edward N. Fee, 1607 6. Ithan St. AGO Walter R. Barth, 4333 Thorngon St. AHO Charles F. Fer, 2373 Lafsyrte Su, East AHO Charles F. Fer, 2373 Lafsyrte Su, East AHO Stand Powder, 2012 Edward Rt. East AHO Our A. Phillips, 1333 Cotton St. AHO Our A. Phillips, 1333 Cotton St. AEM Coo. L. Odry, Jr., 1522 Divantity Fl. AEM W. F. Wronct, 113 Lawande Ave., chillings AEL Hoary B. Thornson, ET W. Dirdiam St., Mir APO W. H. Ocioblaser, 2074 Willard St. AJO Powtattan Recedum, 127 W. Dirdiam St., Mirk AGA Wm. E. Lawerty, 1018 (oburning St., Mirk AMD John E. Muller, 2075 Congress Rd., Fair FFX N. G. D'Accenso, 618 W. Frice St., Gorma AER Multer AfgCreary, 2085 N., Stillican St., Gorma AER Multer AfgCreary, 2085 N., Stillican St., Gorma AER Multer AfgCreary, 2085 N., Stillican St., Canad.	Philia, Pa. I Palla, Pa. I P
ACV Krune, Arthur 1211 Mariborough St., P. BCC Bants, Edwin S., 4938 Chestrest St., P. LLX Berchen, Edward W., 210 Lee Avg., Collingue	Min., Pa.

'Eighth District

	Eighth District
CLA CCIB CCIB CCIB CCIB CCIB CCIB CCIB CCI	R. P. Nunin, Bublean & R. View Aves Daylon, U. R. Parkin, 1917 R. Lafapetto Ave Button, Mich. R. S. Holl, 530 N. Barihi Ave Pillabargh, Pa. E. H. Harbison, Pine Rd
CIX	C. A. Hensen, 32 Pearl St Gioverselle, N. T.
CJA CJS CJC	A. Schenerman, 28 Rauber St Suchester, N T. D. R. Ress, 22 St. 23d St Levisburg, Pu. P. O. Teung, 53 Merket St Nantinobe Pa.
CID CID	E. Zavicz, 302 Wight St
CII	O.R. Duning, No., 1929 Cleveland Av., Ningara Palls, N. Y. M. R. Grammon, Rta. R. BERtinry Rd., Buffels, N. Y. N. W. Couper, Ballrand Am., Williamson, N. Y. P. J. Bringy, 211 Marwood Am., Buffels, N. Y. M. C. Palmer, 46 Franklin St., Opinsabarg, N. Y.
CIK	E. E. Hellman, 161 Eauthor 72
CIM	R. Reages, 7 Righ St. Est. Bractord, Pa. C. E. Horn, T9 Broarti St. Buffalo, R. Y. C. M. Kiesewetter, S. Edison St. Philaburgh, Pa.
CJN	C. M. Kieseweiter, & Eilern St Philaburgh, Pa
C10	N. W. Crewell, 40s M. Cherry M Patterne D
	J. L. Himmerman, 2016 Market St
	W T. Walter, 1331 Pairwert St. K W., Reckward Pa
CIN CIN	W T. Walter, 1321 Palemert M. K W., Reckward Pa Willised Stocage Bullery Co. (by S. E. Lourard), R. 121st St. & St. Chile Av., Chewiand O
CIT	R. 181st R. & M. Chily Aw., Cheviand C. Y. S. Hawler, 102 South Aw., Practiced Pa. F. M. Wright, 132 Puriage 52
8 CTA	III. Mel'artes, d. Morris Rt
4 CJW	B. Williams, 918 W. Charch St Elmire, N. Y.
CJX	W. D. Rier, 350 Graham St
CJT	W. N. Francis, W. Mais St
CKA	W. A. Pitch. 2707 Backer St. Pilot Mich.
CKE	J. C. Brhard, 164 W. Cramb & Newsomerstown, 0
CICO	C. Waterstreet, 40 Rayant St Araviordam, N. T.
CKE	A. C. Cummins. 724 Dogresse Ave Duqueme, Pt., R. Hirscherg, 111 E. Adarus Ave Yundergift, Pa
CKP	E. E. James, 1164 Aradiemy St
CEO	T. E. Woffman, 45 Lafagrette 4t Pontine, Mich.

Col.									
Col. 1. St. 20, 445 Colvite 1. Particular P	XE XL XM XR XO XA XA XA XA XA XA XA XA XA XA	h. Startumather, 187 Washingson Are. W. Wustnett, 28 E. Boward St. R. Anilla, 619 Sth Aw. P. Ven Leen, 21 Propost Are. Decks, 121 Warnel Are. Decks, 121 Warnel Are. C. A. H. Koch, 1699 Valley Re. W. Kateley, 1830 McPhorona Are. V. Hubbard, 564 Late 28 T. Cock, Jr., 2128 6th St. M. R. Balletin, 16 Odel St. K. Matta, 1281-1238 Breddeck K. Hest, Jr., 18 Park Pi. Ballet E. Johnson, 65 Ranyer St. B. A. Ballet	Pontine, Mich. C.P. Pontine, Mich. C.P. Pontine, Mich. C.C. Portnesses, Pa. C.C. Pittabergh, C.C. Pittabergh, C.C. Pittabergh, C.C. Pittabergh, Pa. C.C. Pit	A Pred. S. Ack B Jack J. Donn C Broard Elder Dulba C. Vi F E. C. Lannin G Raymond Ber H Wen. R. Ger I E. C. Good J. Leo E. Oder K Wesley D. J L Harold C. J M Wilbur A. S N Wilbur Mill O Pred Born, Pred Born, Pred Born H R A. E. Millig S. Allon W. Pre	ley, 692 S. Mars. cr. 321 S. Rutla slige millruggen, 790 lison, R. F. E. E. 305 Tennesses rer., 1997 White strik, A. Parsons rich, 312 Mark kirk, R. P. D. lichards, laws telaer er er 101 E. Sohn insenhach, 136 V fart, Sinno Et. an, 37 Green islmer, 125 S.	het St., Johnstown, and St. Waterbown. Sharon Springs, N. Westnedge A. Kalamanoo. No. 5. Lim e Anc. Charleston, aboro St. Utles. St. Auburn. et B. Brownsvi No. 3. Medina, Holland, Holland, Frankforn. DeGraf. L. Scattville Scattvill	N. Y.	6 BPC 8 RPD 6 HHA 6 BRU 6 BTH 6 BTH 5 BXO 4 CRE 6 CGR 8 AA 8 AB 8 AC 6 AD 5 AR	H. M. PitzBimmons, 24 Wise Avo. Manafield, O Burdette Haler, 696 Cheatnut Et. Irwin. Jos. M. Herrtsann, 129 Weiton Ed., Consessut, O A. Arbestianskas, P. O. Box 351 Warannie, C. G. Sensanich, Oak St. Irwin. Warannie, C. Sensanich, Oak St. Irwin. Warner, C. Neumann. North Branch, N. L. Stensensteder, 2167 Cheatrathy Road. W. L. Stensensteder, 2167 Cheatrathy Road. Republication Stensensteder, 2167 Cheatrathy Road. J. L. Stell, 918 Wall B. Pert Burns, Mit A. L. East, 199 Curt R. Binghamton, N. R. P. Badlen, 170 S. Furry Mt. Buffale, N. Cheviland, M. Cheviland.
Col.	18 1 1 2 1 2 1 2 1 2 1 2 1 2 1 2 1 2 1 2	Conchesses M. Tarber, 335 S. Stohley St. A. Sold, 1219 R. Limestone St. J. Riler, 723 Stanfish St. J. Riler, 723 Stanfish St. J. Riler, 123 Stanfish St. J. Employer, 127 Flavore Acc. D. Employ, 715 E. Shale St. U. Stanfager, 27 Flavore Acc. D. Employ, 715 E. Shale St. U. Stanfager, 1813 Aylesbure Acc. J. Brickher, Pranklin St. Lavin, 401 R. Ballas Acc. W. Stit, 101 Life St. A. Lexis, 406 Refer St. Barmond Vermillion, 227 Chillege Acc. Lown R. Young, 300 Endon Acc., Cornect E. Heald, 3c, 138 Children St.	Pinthoun, 6. 1 C7 Pinthoun, 7. 2 C7 Bussey, Pa. 3 C7 Britshungh, Pa. 3 C7 Phitshungh, Pa. 4 C6 Belleve, Pa. 1 C6 Britshungh, Pa. 5 C7 Fresport, Pa. 6 C6 Pittshungh, Pa. 6 C6 Pittshungh, Pa. 7 C6 Mansfeld, 6 B C6 Utlea, N. 7 C6 Kent, Ohlo 1 C6 Se. 8 C7 Securet Pa. 6 C6 Securet Pa. 6 C6	T Carlison G. Bu T D. R. Steve T Thon. J. M. W Denshi More R Bobt. A. Wile R Bobt. A. Wile R Bobt. A. Wile R Bobt. A. Wile R Goo. I. Gel G Glenn B. Sn D Brimo Dickee E A. P. Weeth F Nelson I. Ba G O. R. Golds H Daryi S. Me I John B. Gre J Willis W. A St Banble L Thon. W. M	prom. Christian Boy, 1963 S. 1961, 36 Dunes bill, 36 Dunes the promotion of the child toddard, 1143 c., 922 Irving ser, 293 N. 6 18th, 621 Bradi som, 649 Midh ington, 391 N. ster, 319 B. Ke mith, 236 Boso Clung, 1221-9th yes, Maine St. Murray. 1, 600 Dullion ofter, 27 Hig ofter, 27 Hig	Ave. Hubbar Point Ave. Hubbar Point Bt. Bay Cit in Ave. Washingth et Bt. Watertown Crescent Engraving Malamana. Hubbar Bt. Tobed Ave. Syncuse, in Bt. Subserville et Bt. Watertown and Ave. Syncuse, Lerey Bt. Fenter Bt. St. Fenter Bt. Syncuse Ave. Huntington, Oak Harde St. Dulbhand Ave. Washingth Dulb Land Ave. Washingth Dulb Land Ave. Washingth Dulb Land Ave. Washingth Dulb Land Ave.	Michiel Michie	C AG C AM C AL C AL C AM C AM C AP C AP C AP C AP C AP C AP C AP C AP	L. M. Garo, 312 Parter Av. Teleco. A. Ball, W. Liberti B. J. G. Johnston, 210 Labrana Av. Teleco. E. R. Bodingion, 12 Thomas St. Warely, N. J. B. Middens, 1212 Bindre Avy. Cambridge, W. R. Wachels, S112 The rays th. Cambridge, W. R. Wachels, S112 The rays th. Cambridge, W. R. Wachels, S112 The rays th. Cambridge, W. R. Michanen & G. Mattheri, 8923 Ottops Ave. Detroit, 30 E. H. Chark, 60 Spohana Ave. Butroit, 30 F. Rosab, 575 Algor B. Bostoni, 30 G. R. Addinana, 3700 McGraw Ave. Botroit, 30 H. F. Tunk, 336 Fernical Ave. Botroit, 30 H. R. Wisselm, 406 Beston Bred. W. Butroit, 30 H. R. Wisselm, 406 Beston Bred. W. Butroit, 30 H. J. Baster, 1515 Bestored Ave. Datroit, 31 J. J. Baster, 1515 Reparts Ave. Datroit, 31 J. J. Baster, 1515 Relatered Ft. Labraved, J. R. Bartromer, 99 Sarverd Ft. Buffelo, N. V. A. Masion, 3604 St. Chalve St. Cirvoland,
COMP Wilson, 1, 120 States, 1, 12 States, 1,	MA MA MA MA MA MA MA MA MA MA MA MA MA M	Prod R Ware, R. F. D., No. 1	Detroit, Mac., 97 Detroit, Mac., 97 Linea, M. Y. 6 Detroit, Mich., 6 Cantilooke, Pa. 6 Linea, N. Y. 6 Didagua, N. Y. 6 Detroit, Mich., 6 Detroi	Birmingham Roy Armatro Clair White Carition Hue Nelson G. N Russell M. Boy Clayton Trade High Borold D. F. R. O'Be Arbuster Fo John R. Wa Binney B. Jo John R. Salo Det. Athletic Gillhert H. L.	Rinne, 2140 for Bligh School, C ag, 300 Riddle, 113 Mechanil hes, 106 Gene- lichols, 7725 Dr Ireton, 228 Sta Donne, 343 Par Behool, Cur. Davie, Davis arie, 501 Rinni- rd, 904 Forest liters, 4389 Bel 12, 301 Lake Sh ctls, Geo. J. No c Club, 241 Ma	othon Ave., Detroitor. Chester & Mr. Biresingham Ave. K., Wyandett B. Smethy R. Sancthy R. Ave., Detroit even Bd. Clevelar rk 58. Saginan skalis Ave., Buffali Neilaton & Spri Columbia R. Belivar, rs Ave., Am Arbe videre Ave., Detroit re Ed., Grusse Pt ak, 5800 Brandway clivelan dilson Ave., Detroit ded Sc. Litzere	note, Mich. or, Mich. ort. Pa. t, Mich. ort. Pa. t, Mich. nd. Ohio s, Mich. no. St. Y. ling. N. V. sle. Pa. or, Mich. it, Mich. t, Mich.	0 AZ 5 BA 5 BB 6 BC 6 BC	E. B. Kosten, 908 Melderen Ate
CNH Clyde G Heller, 29) State St. According Cly, Pr. S. Alph W. Guy, R. F. D. St. Albert Clyb, Pr. S. Alph W. Guy, R. F. D. St. Albert Clyb, Pr. S. Alph W. Guy, R. F. D. St. Albert Clyb, Pr. S. Alph W. Guy, R. F. D. St. Albert Clyb, Pr. S. Alph W. Guy, R. F. D. St. Albert Clyb, Pr. S. Alph W. Guy, R. F. Clints, Ohio S. C. C. N. St. St. St. St. St. St. St. St. St. St	MR MR MS MY MV MV MV MY MY MY MY MY MY MY MY MY MY MY MY MY	John R. Durstine, 107 Borton Ava., C. Wen. R. McKentie, 733 Habble St., 2 Stoble Blor. Service Co., R. Faudres, 232 Enblo Blor. Service Co., R. Faudres, 232 Che Remeth Blackburn, 214 Penn St., Cobl. Kenneth Blackburn, 214 Penn St., Cobl. Remeth Blackburn, 214 Penn St., Cobl. Remeth W. Tanner, 981 Brice Avo., Otto R. Curtle, 61 Main St., Pitt Howard D. Cochran, Main St., Alexs Baiph W. Tanner, 181 Middle Ave., Clarence H. Kasten, 418 Rosseel St., Edwin Schoenberr, 1291 Middle Ave., Clarence H. Kasten, 418 Rosseel St., H. G. Fitzgerald, Peach & Chorry St. Earl McConnell, 815 Bancroft Bt., Leicht Chébester, 661 W. Pike St., Clarks Bareld D. Husten, 1200 Suburban Ave.	Monroe, Mich. 5 Third St. 6 St	L. W. Brient Jas. R. Can Decen Broz. Den Geo. M. C. A. Nicki Willfred Ro Curtis & M. Horron W. Honry B. J. Barrid J. M. Danetd L. V. Racold M. J. Norbert Scha Raymond Hi. Jacob Mirmi Geo. L. Md.	a 3604 Maybur noll, 61 Bon Le Eller, Co., 325-1- clbanisis, 17 Co e, B. F. D. 3 e, 3840 Fighe rew Elso. Co., Criqui, 386 3 gy (Yacht BFR) leisiter, 519 Gov Vood, 319 Acce Leffingwell, 101 sefer, 33 Broads fal, 380 St. C ch, Jr., 412 M Lean, 3938 N.	y Gd. Ave. Detret cand St. Un onto 129 H. St. Hamiltourado St., Ashabi No. 6. J. y Ave. Detret 123 Pipestone St. Benton Harbe Blaine Ave. Boffe and Av. Hellis of W. Pinn St., and Lancasor lair Ave. Lancasor lair Ave. Detroi and B. Weston, Chircandu Ave.	orn, Pa. orn, Ottle ola, Oh'e Erle, Pa. it, Mich. ir, Mich. ir, Mich. it, Migh. erus, Fa. er, N. Y. it, Mich. it, N. Y. it, Mich. it, N. Y. it, Mich. it, Mich. it, N. Y. it, Mich. it, Mich. it, Mich. it, Mich. it, Mich.	O DE R DR D	C. M. Wilcon, 131 S. Palveley Aw., Landing, 20 N. D. MacConnell, 14000 Rt. Clade St. Circland, P. B. Falkor, \$30 Caal R
R. O. R. P. D. Sh. T. Ave. Press N. T.	NH NJ NK NL NM NO NP NQ NH NR NT NV NW	Clyde G. Railey, 301 Base Bt. C. Raiph W. Guy, R. P. D. No. 1. Elber C. Van Gorder, 454 Mill R	omeant, Obis a Al son Solition, Obis a Al Allendra, Obis a Allendra, Obis a Al Allendra, Obis a Allend	C. Pred L. Bred C. Cartian Day! C. Cartian Day! C. Chas. G. Ro. P. Morgan Jamo P. Morgan Jamo P. Arbide M. A. Chas. M. E. G. Noble A. H. F. Wm. P. All G. Donald A. V. Thouand Jack Y. Thouan Jack Y. Thouan J. R. C. Dowland E. Dowlan	mer, 89 S. Jud s. 233 Pearl is fyrick, 218 Toe froutwine, 236 borts, 157 Purb s. 122 Railread dams, 1628 W. sa. 2830 Burw unter June, 10 Tremal Youtz, Mahn 4 keen, 80 Burli yan, 216 Toenpil williams, 2147 hom, 404 Bris	son B. Gioreveri's L. Coldwate spains St. Oles W. Fulter St. Gloverseriii St. Buffal St. Wans Spring B. Lir cod Ave. Narwe L. Caps ine B. Kenmor I Boffreed Sts. Procvill stame Ave. Detro Rt. Palnevel Path Daw Ave. Ext. Ir	ie, S. V. ir, Mirch. ir, M. V. is, N. Y. is, M. Y. it, Mich. it, M	S CI S CI S CI S CI S CI S CI S CI S CI	F. J. Samelin, D18 Doth Acc Part Hores, 32 E. Vancher, B07 Menree 20; Jameloven, N. E. E. Uppend, 204 Unite 21; Harriven, N. C. R. Eller, B18 Putnam 21 E. Langh, B18 Bortlen 21; Circlind 22; Detroit, M. E. Langh, B18 Bortlen 21; Philosoppi, C. Philosoppi, O. Philosoppi, O. Patner, 200 E. 13th St Holland, M. F. Marrier, 120 E. Green 21; Holland, M. C. Tarber, 120 E. Green 21; Dumore, Couley Mily, Ca. 5723 Dursey Ave Dumore, Creating Mily, Ca. 5723 Dursey Ave Dumore, M. E. Marriero, 1004 Trumbull Ave Dumore, M. E. Marriero, 1004 E. 74th M. Jamestown, M. E. R. Kimon, 2004 E. 74th M. Circlinds.
Po # FIESK M	OM OF OF OF OF OF OF OF OF OF OF OF OF OF	Walter B. Abderfor, 519 E. Million de Pinton, Ave. Proces. Milli	Pa. 8 Pa. 9 Pa. 8 Pa. 9	J Mount Done, A Vern M. Welner	nd : 1 red 15th Water 1972 1 Tank 1972 1 T	1 Acc., Cheela Acc., Pendi Avo., Pendi Avo., Pittabu Acc., Columb n Avo., Columb n Avo., Detroit of the Columb n Canenori Bolt., Canenori Boltan Canenori Boltan Canenori Boltan Derroit Boltan Avo. Avo. Avo. Avo. Avo. Bu.	ad, Oble la, N. T. Irgh, Pa. Irgh, Pa. Irgh, Pa. Irsh, Pa. Ita Oble It. Mich. wn. Oble It. Mich. wn. Oble It. Mich.	0 100 5 DC 0 DD 0 DD 2 DC 1 DC 1 DC 2 DC 2 DC 1 DC 1 DC 1 DC 1 DC 1 DC 1 DC 1 DC 1	G. R. Sees, 1 J. W. Wright, S. bestala Ave A. W. Pallner, G. Porter St. Vent Mile. P. C. Potta, 1231 Mildie St. Marpshory, Clevaland Traitt Clob Creviand, P. D. Jahmsten, 1235 Mill St. Ann Arbor, Mil W. T. Ghanew, 381 18th St. Comments, W. S. Bowthert, 2., Charry Mill. Brading, B. W. Waller, 316 Well St. Comments, M. M. 1936 Bounds St. Cherimont, P. L. Bester, E. Baulevard Cleviland, P. L. Bester, E. Baulevard Cleviland, R. Hann, 2375 Connect Ave. B. P. Weinig, 323 Weather Ave. Burer, R. L. Hann, 2375 Connect Ave. B. P. Weinig, 323 Weather Ave. Burer, R. L. Bunder, 2367 Call, Ave. N. S. J. 308 Lecunt St. Rigewee P. BOS Marin St., Stepwee P. BOS Marin St., Stepwee

6 DK M. J. Walsh, 2010 Gladwin Ave	9 BK; Thresher Strogmann, 61 S. Herring St., 8 HKJ Hareld Certy, 1511 5th Arc Belle Flains, Ion 9 HKK Charles E. Rabonetter, 730-34th St., Louisville, K	•
B SG E. Greenswidt, 316 E. Tylor St	BXL Johns O Baymes, 212 W. Minds Ave. Ottomwa, Iov BXM Housed Warren, 2441 Base St. Desver, Cal BXN James Acca, 518 W. Brie St., Spring Valley, I BXO Coull W. Darsett	B XA The United Telephone Co
B ED C. Bendenta, 174 Glasgow St	9 EXR Gardon E. Prickett, 404 Addison Bt. Eigin, I 9 EXR Barold Hafnagle Premont, In Gillare, Neb	0 CD0 Malcolm W. McReo, 105 S. Roboock St., Urbana, 211. 5 CES Join Donald Barke, 1011 State W
B EH M. W. Blermer, 9 % Cleveland PtJamestevn, R. T. B EI A. J. Prushel, 3 Suter Terrace	9 EXV June R. Bredeken 9 EXV Davald H. Johnson, 918 Blue St	9 CBT Melvin T. Anderson, 631 Wolfo Bt
B EK S. S. Granswood, 227 Augustine St., Sochuster, N. T. S EL T. Myers, Jr., 41 Michigan Ave Buffish, N. T. S EM E. J. Brams, 1869 Notices St Utins, N. T. S EX S. B. Gookl, 4123 White Perkins Thinks, S.	9 BYR Mile Reline, 2530 Marriet Ava., Minneapella, Mile 2 BYF Lee C. Wiese, 1314 Breacht St. Perry, Ist 2 EYD John M. Henderson, Jr., 600 W. Ashland Ava.	 CES Harry Overturf, 1833 N. Carolina Avo. Moon City. Fo. CCA J. B. Swanson, 3122 Sheridan Road
9 E0 G. G. Clark, 793 E. Maidee St	9 BYE Boaltod B. Kundiger, R. No. 4, Box 9, Oshkosh, We 9 BYF Turnle and Holmig, 1527-8th 9t. Pers, 1 9 BYG John C. Bonney, 911 Pine 8t. Boulder, Co 9 BYH Dole Y. Diefenderfer, 419 Hawthorne Ave., 8 Millwanker, Wie	9 CCE Carl F. Williams, 940 11th St
S ES R. F. Belyen, 50 Weshington St	9 BYI Orland B. Danning, 217 Water St Elkhart, In 9 BYK William A. Coverdaje, 7500 Clyda Ave, Chicago, I 9 BYL Clyde Crabtree, 908-15th Ph Walfield, Kai 9 BYM Suart F. Smith, 589 Wandingson St. Marseilles, I	L 9 OCJ Rodney Schroder, 1288 Owace St. Denver, Colo- 9 CCE Leffingwell Drug Co., Main & Chgo Sto. Ecanston, Iti. 1, 9 CCL Adra Joseph Spillman iliffals, Kans. 9 CCH Myren Jennings Earl Dana, Iti. 9 CCP Paul Diark 323 K 10h 10 Leckneyt. Iti.
S EX A. North, Nr., 362 S. Market St., Tray, C. S ET E. E. Burms, 111 W. John St., Martinsburg, W. Ya. S EE T. A. Khug, Island Park, Soloma and Stillwater Ma., Daybon, S.	BYN Samuel G. Read, 205 M. Bligh St. LaGrange, In BYO William L. Zednik	d. p CCO Everett E. Gray, Main Pt. Fulton, Ind. p CCP Michael Brazil, R. V. E. No. 6
B FA A.M. Stellungen, 212 K. Jefferson St., Ann Arber, Mich. B FE E. C. Devinner, 1224 Supin St., Pittsburgh, Pa. 9 PC D. L. Wood, 210 Augustine St., Rochester, N. Y. B FD E. B. McCommon, 268 R. Market St., E. Palestine, C.	9 BYS Wilson N. Browning, 1124 Vins Dt Newport, F. 9 BYT Elmor P. Marchine, 465 Depat St Vincennes, In 9 BYU Clurence E. Kelsey, 891 S. Durbin St., Bicknell, In 9 BYV Leagued M. Torrence, 635 Market St., Love City, Io 9 BYW Berhart O. Tweet	d, p CCW Ed. Harrickiow Courtland, Karsa. d p CCW C. W. W. Scott, 625ta Washington St. St. Louis, Mo. p CCK Raymoni Pfisterer, 220 Rogel Pt Evansville, Ind.
S PE A. E. Bonnes. 196 Equators St Bullain, N. Y. S PF L. A. Banhaser, 2017 Peorle St Erin, Pa. S PO A. H. Hudson, 406 Park Are Falton, E. T. S PH W. I. Perdrige, 2018 S. Wash. Are Saginaw, 18th. S PI E. Le Vagnus, 1013 Pougnet St Landing, Mich.	9 BYX Henry J. English, 644 W. College Ave., 9 BYY Reymond P. Horpmann	D CDA & Petack, Jr., 1122 Miler's'e Ave. H. Milerater, Wise, B CDB East B. Pietack. Lond, 173. CDC Thomas S. Berry, 765 W. Ashland Pt. Indianala, 1979.
9 PJ 6 D. Breeze, 836 4th St	9 REA Juseph D. Jupes, 632 Madines St	CALLS RESONTED
D FM R. S. A. A. Hunch, 105 Empirier St, Pittaburgh, Pa S FN W. C. Babeset, 112 Head St, Proc Van, R. T. B FO C. E. Welsher, 60 Benow Court., Lackport, R. T. B FP F. G. Briggs, 801 Forrost St, Pittaburgh, Pa B PG F. A. Bassmarven, \$25 Malvood St, Pittaburgh, Pa	9 B2D R. M. and C. C. Wom, 6438 Magnella Ave Chicago, I 9 B2F Lathoup Smith, 20f W. Court AveWinterset, In 9 B2F Bonry C. Smith, B. P. D. No. 1. Jamestown, N. Do 9 B2G Broutt A. Ludley, 60f B. Mujin St., Manchester, Io 9 B2H F. B. Hoselvan, 559 S. Baff BlWebb Cits, N	9 HI L. D. Smith, 5116 Harriet Ave., Minneapolia, Minn. Philip S. Westcott, 200 29th St. Milwaukee, Wisc. 9 JH F. Rabcock, Inc., 4112 breing Park Blod , Chicago, 131, 9 JH Richard Smith, 3168 S. 19th Dt. Omaha, N-br.
9 FE W. T. Pracer, 48 Gleaved Ave	9 RZI Below W. Thielke. Ackley to 9 RZJ Millard J. McCord. Main Mc. Beaver Crossing Ne 12 RZ Glenn E. L. Anderson. Main St. Gardand, Ne 9 RZL Millard D. Bradley, 545 Adorm M. Gary, to 9 RZM Wode Larson. 67 Higging St. Neemb, Wi	Washegan, III. NET Pool E Johnson, 2007 E 26th St., Minneapetts, Minn., Front Horbert Faranting, 301 Holt St., Ashland, Ky.
n PV C. W. Thorps, 26 Gree R	9 BZN Allan W. Willard	D AAR Merte A. Plummer, 617 W. 8th Ave. Coder Hardels, Bn. D ACH Curl R. Thornrose, 1743 Carmer Ass Chicago, Ill.
8 PK C. W. Von Rich, 190 S. Wmth. Arc	9 HZS Leo P. Doerkel, 1933 Sird Ave Rock Island, I 9 HZT John C. Saidla, 8 Douglap R Durlington, In 9 HZV B. J. Graybill, 744 Cuntage Gouga Ave., Footh Bend, I 9 HZW Floyd B. Barront, 1998 N. Mofful Ave., Japlin, 3	o CAN Walds Vesley Eaton, 637 Douglas Rt. Omada, Nobr. O CRN P. W. Wodrish, Jr., 1217 Judenn Avo. Evanton, Ill. D DEB Ernest John Stringes, 631 E. 43d Rt Chicago, Ill.
A GD B. P. Benner, 116 East St	9 HZX Rilly H. Snedeker, 1900 Onlo StConnerville I- 9 BZY Carl C. Youkky, 1214 S. 4th ReSpringfield, 1 9 BZZ D. W 2not, 601 W. Chostnut Rt., Independence, Ka	d. N. OPENIALA D. DON Same D. Saragues, 1412 Moreo Acc. "Chisantu, EM.
A GS R. R. Relder, 30 Normandy Aw, Rechester, N. T. B GH R. A. Words, Ridge St	 CAA Charles H. Stedman, 1841 Albim BtDenver, Co. CAB M. M. Nelles, 792 2nd St., R. WMadison, S. D. CAC Oren B. Gambill. 502 18th BtIndependence, Kap CAD Clayton A. Doolin, 533 W. Wood StDecatur, 3 	
R GE E. C. Bracks, Walnut M., Lawellville, O. R GL. J. Pfulf, Jr., 3051 S. Mannert Ave. , Definit, Mich. R GM S. C. Pfuler, 225 Brand D	P CAE Marion Canham	II. KHD The G. F. Athrick Markle & Granite Co., N. Talon Pt. Colorado Sprinza, Valo. WAR Middaed Refre Co., 30 S. State W. El Directo, Kon-
S GN V. L. Wim, 607 Highland R	CAI Andrew M. Harvey, Jr., R. F. D. J. Delevan, William CAJ Kenneth Welfe, 210 S. Helen St Pipestone, Mis	WCE Plotter Ricerie Ca., Inc., 212-16 S. 5th St., Minneapells, Minn.
A GQ J A Perry, Delicare College	D CAM Burto P. Saines, £13 4th Ave. Belle Plaine, Io CAI. Glombro A. Klein	 WDU (WDV) J. O. Yelser, Jr., 5022 Cass Bt. Omaha, Hohr. WGF The Reg. & Tribune, Ti3 Lecut St. Don Moines, In. WGU The Fair, State, Adams & Bearborn Sts. Chicago, Ill. WDZ James L. Rush, Star Direct Bidg Tuscola, Ill.
N GU E. A. Hwener, 1836 Wayland Are	o CAP Albert C. Wacis, 109 E. 10th Mt. Paris, 1 o CAB Bishard P. Rallow, 1705 M. Springfield, S. D.	WKH The Midland Refining Co., Norfolk Are. & 4th St., Norfolk, Nebr., R. Norfolk, Nebr., Are. Are. Are. and Refining Refining Research
A GE E. W. Thatcher, 363 Mm St	CAF Wiley E. Miles, Eur 182 Lewellen, No. CAT Gleren B. Winkler, 1301 E. Maple Rt., Columbus, Ks. CAU John G. Sinelair, 2317 Washington Ave., Alton. CAV Stanley C. Quinn, 410 R. 5th St. Beatnerd, Miles CAW Clifford P. Alsop, 422 Cinck Ave., Effingham.	II. SPRM Unicesity of Wilnells Street Ithana III.
Petroli, Mich. 9 N.S. R. L. Patris, 201 Florence Are,	D CAW Clifford P. Alsep, 422 Cinck Ave Elingham. CAX Bab Okell, 667 Deuglas St Elioenfurton. CAY James Corridori, 165 E. Cabakia Rt Central'a. CAZ Malcolm L. Molville, Turner Ave, Glenn Ellyn.	WAAK St. Louis Studio Assn., \$11 Lorent St. St. Louis, Mc. WAAF Union Block Yards A Tressit Co., \$60 Kechangs Ave.
PRC P. J. Alles, 14 Cartet Late	p CBA R. W. Clark, 547 W. Wash'n St, Winchester, h p CBB Dannid Redmond, 1120 Bertch Ave, Waterloo, is c CBC Ellin L. Torres, 422 N. Main St., in. Pleasant, is	WAAH Commonwellth Electric Co., 1rc, 181-4 Stath St., and St. Paul, Minn., MAAL Sullivan Paul Creek Co., Phys. Rev.
5 HG P D. Breuw, 221 E. Hertbeard Acc, Columbus, O. 6 HR R Beeman, 421 Ashland Acc Detroit, Mich. 6 HR M A Barnen, 136 Both St	CRD A. R. Kinney, Argentine Rd, Bot Za., Rosedsle, Ka CRE Earl B. Craven, 519 Grand St., Grand Junction, Co.	in. WAAL Missesses Tribuse Co. & Anderson Branish Co.
0 RJ J. J. Young, 717 W. Gray St	CBG James E. Carter Marshall, I CBH Wesley A. Kander, R. F. D. 1 Jamestown, N. D. CHI Enid Hamilton Forest, CHJ Fred W. Octer, 1907 Washington fit Muscatine, it	III. WAAP Otto W. Taylor, IR. W. Caster, Jr., in care of United Elec. Co.) 461 M. Roosevelt St., Wichita, Kara, WAAW Omaha Grain Ex., 19th & Harmey Sts., Omaha, Robe,
Ninth District NWI: Jaseph E. Tembleson, Grade Rabout, Moirin St.,	o CBK J. Harland Plat	WAAS The Hollister-Miller Meter Co., Inc., 14-15-18 E. te, Oth Ave., Emperia, Kans. III. WBAA Pordus University
9 BWY Jacoph E Beridem, N. Pelk 61	CALLS BE HOUED 9 90 V. A. Nissen, Jr., 81 Washtenaw Rt, Chicago, 9 MP Clessland High School, Virginia Rc., St. Louis,	Minneysta, Minn.
9 RWE Basses G. Black, 4009 Husber St. Denzer, Culo. 9 RWE Blocked Wagner, 443 S. Main Ave. Blood Palls, E. Denzer, Colo. W. Lafayette, Ind. BRAA Broad P. Picher, 929 S. Vinc St Denzer, Colo.	o ATI Francis P. Fardig, 7316 Kerwood Ave. Chicago,	B. 9 DN Popini & Baset, St Morgon St
9 RXR Verms Corles	o BNR Laurence E. Tyrrell, 1882 E. 3th St. Muscatine, o BIO Maurice S. Pants	9 ACP Double E. Hooker, But 144 Carpenterseille, D.
REP Raveld Tours, 330 R Record R. Prankfort Ind. RED Greek C. Horr, 383 Church R. Champalen III. RER Rebort L. Montgomery, 328 S. Gilpin St., Denver, Colo.	KED Publisher Printing Company (The Pest Despatch) 13th and Olive Sta., St. Louis. KGA Young Mon's Christian Assa. Lincoln and 18th Av	9 AXP Moves MacCabee, 2008 Magnella AveChicago, III. 9 AYM Arthur Long, 1187 S. Gunderson StCak Park, III. 6a. 9 DAK Jalion Z. Millar, 762 W. Group St

Insulation

Manufacturers:

Put your problems up
to us. We can help
you reduce your costs.

When the air is packed with music
And the DX test is going strong
There's a heap of comfort just in knowing
That things simply can't go wrong.
You're hooked up right and proper
And your set is at its best
Ins'lated with BAKELITE-DILECTO
That has met your every test.
So fire up the corn-cob and take a-hold your key
Go after that DX record and send across the sea.

(with apologies to Velvet Joe)

When There's a real job of long distance work to be done

BAKELITE-DILECTO

THE INSULATION THAT PERFORMS THE PROMISE

Will help you do it perfectly

Insist on the genuine BAKELITE-DILECTO. There is only one.

Made in sheets, rods, tubes and special shapes.

OUR OTHER Continental-Bakelite
PRODUCTS Vulcanized Fibre

Comes in sheets, rods, tubes and special shapes.

CONITE Comes in sheets or rolls from .0005" to .020" thick.

THE CONTINENTAL FIBRE CO. NEWARK, DELAWARE

233 Broadway, New York75 Fremont Street, San Francisco, Cal.301 Fifth Avenue, Pittsburgh, Pa.

332 S. Michigan Avenue, Chicago, Ill. 411 S. Main Street, Los Angeles, Cal. 85 Plymouth Ave., S., Rochester, N. Y. 1927 First Avenue S., Seattle, Wash.



Radio Equipment Service for the Dealer

Distributors For

Radio Corporation of America Westinghouse General Electric

Murdock Fada Remier Frost Brandes Acme
Rhamstine
Kellogg
Holtzer-Cabot
Connecticut
Burgess

Pacent General Radio Radio Service De Forest Baldwin

Hipeo Homeharger Brach Chelsea

Clapp · Eastham
and other leading manufacturers



How much of an investment must I be prepared to make?

How much of this, that, and other things should I carry?

These are the most vital of the many questions which the prospective dealer must answer—

We can help you answer them, because we have a Dealer Service Department which is devoted to the study of markets, turn-over, the proper selection of radio equipment, and other subjects that concern the dealer.

Furthermore, we are distributors for more than 40 of the most prominent manufacturers, and are usually in position to supply most of the dealer's needs from our large stocks.

Write us about your problems—our service will not obligate you in any way.

Catalogue No. 100 E sent upon request.

WHOLESALE ONLY

530-534 FERNANDO ST. ZONZ PITTS BURGH, PENNA