SPECIAL CHRISTMAS NUMBER-40 FINE FEATURES Vineless SHILLINGSWORTH IN RADIO DECEMBER 1932 SET-BUYERS' UPPLEMENT ndispensable to Everybody about to choose a New S New Single Knob AC Super for the Constructor Starting Radio with an Economy Screen-grid Three Radio Juggles for Christmastide



LEWCOS RADIO PRODUCTS FOR BETTER RECEPTION

THE LONDON ELECTRIC WIRE COMPANY AND SMITHS LIMITED, CHURCH ROAD, LEYTON, LONDON, ELECTRIC WIRE COMPANY AND SMITHS LIMITED, CHURCH ROAD, LEYTON, LONDON, ELECTRIC WIRE COMPANY AND SMITHS LIMITED, CHURCH ROAD, LEYTON, LONDON, ELECTRIC WIRE COMPANY AND SMITHS LIMITED, CHURCH ROAD, LEYTON, LONDON, ELECTRIC WIRE COMPANY AND SMITHS LIMITED, CHURCH ROAD, LEYTON, LONDON, ELECTRIC WIRE COMPANY AND SMITHS LIMITED, CHURCH ROAD, LEYTON, LONDON, ELECTRIC WIRE COMPANY AND SMITHS LIMITED, CHURCH ROAD, LEYTON, LONDON, ELECTRIC WIRE COMPANY AND SMITHS LIMITED, CHURCH ROAD, LEYTON, LONDON, ELECTRIC WIRE COMPANY AND SMITHS LIMITED, CHURCH ROAD, LEYTON, LONDON, ELECTRIC WIRE COMPANY AND SMITHS LIMITED, CHURCH ROAD, LEYTON, LONDON, ELECTRIC WIRE COMPANY AND SMITHS LIMITED, CHURCH ROAD, LEYTON, LONDON, ELECTRIC WIRE COMPANY AND SMITHS LIMITED, CHURCH ROAD, LEYTON, LONDON, ELECTRIC WIRE COMPANY AND SMITHS LIMITED, CHURCH ROAD, LEYTON, LONDON, ELECTRIC WIRE COMPANY AND SMITHS A

Editor:

BERNARD E. JONES

### Wireless Magazine

D. SISSON RELPH

Technical Editor:

J. H. REYNER, B.Sc. (Hons.), A.M.I.E.E. The Best Shillingsworth in Radio

Vol. XVI :: DECEMBER, 1932 :: No. 95

Research Consultant:

Assistant Editor:

W. JAMES

Published by BERNARD JONES PUBLICATIONS, LTD., publishers of "Wireless Magazine" and "Amateur Wireless." Editorial and Advertisement Offices: 58-61 Fetter Lane, London, E.C.4. Telephone: City 3733, 3744. Telegrams: "Beejapee, Fleet, London." Subscription: Great Britain and abroad, 158. 6d. a year post free (Canada only, 138. 6d.). Next issue published on Wednesday, December 21

### Introducing Our Christmas Number

OUR Christmas Number, ladies and gentlemen, and I hope you like it! Our cover is an experiment, and it may, or may not, please you, but the up-to-date note is indicative of our contents. Our Buyers' Guide to Sets for 1933 is a special

Our Buyers' Guide to Sets for 1933 is a special sixteen-page supplement, giving details of more than 300 sets made by nearly seventy manufacturers and illustrated by forty photographs. This feature is of great value to the reader who wants to buy a new set for himself and of particular utility to the constructor to whom non-technical friends so frequently go for advice when in doubt as to which set they should buy. In connection with this Buyers' Guide, I am making

In connection with this Buyers' Guide, I am making a special offer of a free copy of a very useful little book. Will you turn to Page Nine of the supplement and see for yourselves exactly what I am offering?

Henry is recently married. Apparently the one

Henry is recently married. Apparently the one thing his friends forgot to give him was a wireless set, but somebody must have presented him with a cheque for five guineas because, when he ran into George of the "W.M." Technical Staff the other day, he asked how he could start radio on the proceeds of his cheque!

George discusses the idea with our staff and when he meets Henry a week later he is able to give him details of a simple set, complete with valves, batteries and loud-speaker, which can be assembled well within the five guineas available. If the idea interests you, turn to page 664. The set there described is great value for money. Readers all over the country will be building it during the coming month.

Dr. E. H. Chapman deals with a very favourite subject this month, "Rejuvenating An Old Set." He knows, as we all know, that many readers have three-year- or four-year-old sets that are still giving good

service, but which would be all the better if they could be brought up to date, especially if they could be made more selective.

Our biggest technical feature of the month is our Seventy-seven Super, which is a real super-het for the connoisseur, presented to our readers only after months of experimental work on the part of the WIRELESS MAGAZINE Technical Staff. The Seventy-seven Super—which being interpreted means the seventy-station seven-valve super-heterodyne receiver—is just the proposition to appeal to thousands of keen constructors.

It uses a really large power valve; it is a complete radio gramophone; and it is wholly run from A.C. mains—a wonderful set for the reader who wants an absolutely up-to-date receiver of the most selective type.

You will remember that I referred in my notes two months ago to the Whitaker-Wilson play, "Sir Christopher Wren." In his article, "The Story of A Radio Play," Whitaker-Wilson discloses some secrets about the production of that play.

Adout the production of that play.

You will remember, too, that I offered one guinea for the best criticism. Frankly I am disappointed in the result. I had hoped that readers would have taken an opportunity of letting a critic see himself as others see him, but the criticisms received have been of the highly appreciative order and not a single one has "blistered" my Whitaker! I am sorry now that I did not compete myself! I am sending one guinea to Mr. J. D. Stuart Martin, of Kevocklea, Lasswade, Midlothian.

We introduce a further Christmas touch in Kenneth Ullyett's "Radio 'Juggles." There is profound mystery in radio and "juggles" exploits it to the bewilderment of the average Christmas party.

A Happy Christmas to You! B. E. J.

PAGE

#### BUYERS' GUIDE TO SETS FOR 1933

#### FOR THE CONSTRUCTOR

FUR THE	CONSIK	OCIUI	M	ADVENTURING ON THE
			PAGE	J. Godchaux Abrahan
THE SEVENTY-SEVEN	SUPER. By the	" W.M."		NEWS OF THE SHORT W
Technical Staff			620	RADIO IN CANADA. By
AN INDEPENDENT	TEST OF THE	SEVENTY-		THE CANADIAN COMMIS
SEVEN SUPER			626	STORIES OF THE OPERAS
STARTING RADIO F	OR FIVE GUIN	EAS WITH		BRIGHTER RADIO MUSIC
THE 1933 ECON	OMY S.G.3.	By the		ON THE CREST OF THE V
"W.M." Techni	cal Staff		664	A MODERN FAIRY GODS
THE TABLE QUAD.				BLUEPRINT AND INFORM
Constructor			676	INDEX TO ADVERTISERS

#### Contents

#### GENERAL ARTICLES

GENERAL ARTICE		
GUIDE TO THE WORLD'S BROADCASTERS. Jay Coote World's Broadcast Wavelengths		564 568
IN TUNE WITH THE TRADE, By Fetter I RADIO "JUGGLES" FOR CHRISTMAS	TIDE.	576
By Kenneth Ullyett THE STORY OF A RADIO PLAY. By White		581
Wilson A POPULAR QUINTET. Caricature KEEPING STATIONS ON THEIR WAVELENG SEEING HIS RELATIONS. Verse THAT HILVERSUM-HUIZEN PUZZLE	GTHS	585 593 595 597 608 608
THE NEW GERMAN GIANT Ver THE ABSENT-MINDED ANNOUNCER. Ver	se	609
CURRENTS THAT CURE! By L. S. Kays	sie	616
RADIO MEDLEY. By BM/PRESS WITHOUT RHYME OR REASON. By Fish ADVENTURING ON THE SHORT WAVES 1	iglue By	617 628
J. Godchaux Abrahams		630
News of the Short Waves. RADIO IN CANADA. By Capt, E. F. Bray THE CANADIAN COMMISSION STORIES OF THE OPERAS: La Bohème BRIGHTER RADIO MUSIC. By T. F. Henr ON THE CREST OF THE WAVES. By Jay C	ham  oote	633 634 635 635 636 640
A MODERN FAIRY GODMOTHER. Verse BLUEPRINT AND INFORMATION COUPONS		644 680
DECERTIFIE AND INFORMATION COUPONS		000

#### TECHNICAL FEATURES I

TECHNICAL FEA.	UKES	PAGE
VALVES TO USE IN YOUR SET	+ 31 10.0	556
ANODE BEND OR LEAKY GRID?		584
THE PENTODE AS DETECTOR		584
CAN YOU DESIGN A THREE-VALVI	E SET? By	
W. James NEW LOSSES BALANCE NEW G		589
NEW LOSSES BALANCE NEW G	AINS. By	
Percy W. Harris, M.Inst.Rad.I		594
AUTOMATIC VOLUME CONTROL.		
Wilson, M.A.		596
RADIO IN REVIEW. By Morton Bar	TT	598
WE TEST BEFORE YOU BUY. By th	e '' W.M.''	
		599
		600
GECOPHONE NOMAD FOR D.C. 1		601
		602
		603
BUSH A.C. THREE-VALVER		604
SOME LOW-FREQUENCY MODI		
By Percy W. Harris, M.Inst.Ra		605
REJUVENATING AN OLD SET.		
Chapman, M.A., D.Sc		610
WHAT READERS ARE DOING WI		
" W.M." SETS		614
TESTS OF NEW APPARATUS	4 <sub>12</sub> 8 0 0	672
FOR THE LATEST IN SUPER-HETS		680

#### GRAMO-RADIO SECTION

RADIO GRAMO				64
Your Choice Whitaker-W			By	656
SOMETHING			HONE	031
RECORDS	 el e	 		663



MANUFACTURED BY SIEMENS BROTHERS & CO LTD WOOLWICH ONE OF THE OLDEST COMPANIES IN THE ELECTRICAL INDUSTRY WHO HAVE BEEN MAKING BATTERIES FOR OVER 60 YEARS

RYSTAL CLEAR RECEPTION IS ASSURED WITH

## SIEMENS FULL O'POWER


Never before have batteries possessed such Sustained Power. Long Life & the vitality that produces unequalled purity & volume of tone as that supplied by "FULL O'POWER" the batteries with the one piece pure zinc cells

FROM YOUR DEALER TO-DAY

date SIEMENS ELECTRIC LAMPS AND SUPPLIES LIMITED. 38/39, Upper Thames Street, London, E.C.4



## SPECIFIED for the SEVENTY-SEVEN SUPER



NCE again a British Radiophone Condenser has been chosen for a new radiogram. Designers specify British Radiophone products because they can rely implicitly on their quality and efficiency.

British Radiophone ganged Condensers are used by discerning amateurs and set-designers in preference to all others because of their extreme accuracy—the trimmers being first adjusted, our guarantee is for a maximum error of 1 m.m.f. or ½ per cent, which ever is the greater.

This unequalled precision is achieved by virtue of sound mechanical construction which maintains the electrical characteristics at fixed values under the most exacting conditions.

Built up from sheet steel and treated with a special anti-corrosive medium, the cases resist all tendency to distort or rust-an important factor where high and lasting accuracy is concerned.

The rotor bearings are designed so that any endwise movement of the spindles is effectively prevented and smooth, silent action is ensured during rotation. Send for full particulars of British Radiophone Components including Gramophone phone pick-up, volume controls, Q.M.B. switches, and the new bandpick-up, volume pass Radiopak.

#### PRICES .

I INICES .		
2-Gang Condenser	***	15/-
Dustproof Metal Cover		2/6
*3-Gang Condenser		25/-
*Dustproof Metal Cover		3/-
<b>Dustproof Metal Cover</b>		3/6
Escutcheon and Drum Drive		
with Pilot Lamp Attachment		8,6
*Escutcheon and Disc Drive	with	Pilot
Lamp Attachment		5/-
*For the "Seventy-Sev	en Sup	er.''

RADIOPHONE LTD.

W.C.2 HOUSE, ALDWYCH. LONDON.

TELEPHONE: HOLBORN 6744

# CONDENSERS



Characteristics of All the Most Important British Types

Make	Туре	Impedance	Amplification Factor	Mutua) Conductance	Anode Current at 120 volts	Make	Туре	Impedance	Amplification Factor	Mutual	Ande Current at 120 volts	Make	Туре	Impedance	Amplification Factor	Mutual	Anode Current at 120 volts
Mazda Lissen Cossor Osram Six-Sixty Lissen Mazda Mullard Marconi Osram Six-Sixty Osram Marconi Mullard Cossor Lissen Mazda Lissen Mazda Lissen Mullard Six-Sixty Osram Mullard Cossor Cossor Cossor Cossor Cossor Cossor Mazda Marconi Osram Cossor	Three-ei H210 H210 210RC H220 210RC H22 H2 H2 H2 H2 H2 H1.210 HL.210 PM1HF 210HL	Jectro do 50,000 50,000 50,000 50,000 50,000 45,000 45,000 45,000 35,000 35,000 32,000 22,500 22,000 22,000 20,000 20,000 20,000 18,500 18,500 18,500 15,800 13,000		.8 .7 .8 .7 .1.1 1.1 1.2 1.0 1.0 .75 .87 .87 .8.1 1.8 1.5 1.4 1.5 1.5 1.5 1.5 1.5 1.5 1.5 1.5 1.5 1.5	.5 1.0 1.0 1.0 1.0 1.0 1.0 1.5 1.5 1.0 1.0 1.5 1.5 1.0 1.0 1.0 1.5 1.0 1.0 1.0 1.0 1.0 1.0 1.0 1.0 1.0 1.0	Lissen Mazda Mazda Mazda Cossor Osram Marconi Six-Sixty  Lissen Cossor Cossor Marconi Mazda Mazda Mazda Mullard Mullard Mullard Mullard Osram Six-Sixty	S215B 220VSG VS2 VS2 VS2 215VSG PT225 230PP PT240 PT240 220PT 220HPT PT2 220APen. Pen. 220 PM22A PM22 PT2 220Pen.	350,000   350,000   334,000   110,000 	700 700 700   lves 100 80 90 64  	1.7 2.0 2.1 1.6 1.25 1.25 1.25 1.25 2.5 2.5 2.5 2.5 2.5 2.5 2.5 2.5 2.5	7.0 10.0 9.0 12.5 5.0 12.0 5.0	Mazda Mazda Liasen Marconi Osram Six-Sixty Cossor Mullard Marconi Osram Lissen Cossor Mazda Mullard Six-Sixty Mullard Six-Sixty Mullard Six-Sixty Mullard Cossor Marconi Osram Cossor Marconi Osram Mullard Cossor Marconi Osram Mullard Cossor Marconi Osram Mullard Cossor Marconi	H610 H610 H610 H610 H610 H1610 HL610 HL610 H1610	electrod   90,000   66,000   60,000   60,000   60,000   60,000   50,000   30,000   30,000   20,000   21,000   20,000   15,200   20,000   15,200   8,000   7,500   7,500   7,500   7,500   3,550   3,500   3,500	40 40 40 40 40 40 40 40 40 25 22 26 17 17.5 18.5 15 15 8 8 8	.45 .6 .66 .66 .7 .8 .85 1.0 1.0 1.2 1.1	1.0 1.0 1.0 35 .55 .75 1.0 1.0 2.0 2.0 2.0 3.4 3.0 7.0 8.0 8.0
Cossor Six-Sixty Mullard Ostam Marconi Mullard Six-Sixty Cossor Lissen Lissen Mazda Marconi Ostam Six-Sixty Mullard Lissen Cossor Cossor Cossor Cossor Marconi Ostam Six-Sixty Mullard Lissen Cossor Lissen Cossor Cossor Cossor Cossor Lissen Mazda Lissen Mazda Lissen Mazda Lissen Lissen	210Dat 210LF PM1LF L210 L210 PM2DX 210D 210LF L2 L2 L2 P215 P215 220P PM2 P220 220Pa LP2 LP2 LP2 LP2 LP2 LP2 LP2 LP2 LP2 LP2	12,500 12,000 12,000 12,000 12,000 10,000 10,000 10,000 10,000 5,000 4,400 4,000 4,000 4,000 4,000 3,900 3,700 3,700	10.6 11 11 18 18 14 12 20 19 7 7 7 7 9 16 15 12.5 13 12.5 12.5	85 9 92 1.5 1.6 1.4 1.2 2.0 1.9 1.4 1.5 7 1.75 2.25 2.25 3.85 3.5 3.5 3.5 3.5 3.5 3.5 3.5 3.5 3.5 3.	2.0 2.0 2.0 3.0 3.0 6.0 5.0 5.0 6.0 5.0 6.0 11.0 6.0 6.0 9.0	Marconi Osram Lissen Six-Sixty Mullard Cossor Lissen Marconi Osram Cossor Mullard Six-Sixty Cossor Lissen Marconi Osram Mullard Six-Sixty Marconi Osram Mullard Six-Sixty Marconi Osram Mullard Six-Sixty Marconi Osram Six-Sixty Marconi Osram Six-Sixty Marconi Osram Mullard	Three-e	60,000 60,000 58,000 55,000 21,000 20,800 20,800 13,000 10,000 10,000 8,500 8,500 5,000 4,000 4,000	40 40 40 37 38 40 25 22 14 13.5 15 15 15 7.5 7.8 8	.66 .66 .66 .66 .8 .8 .1.2 .1.2 .1.1 .1.05 .1.1 .77 .77 .77 .77 .1.77 .1.5 .1.5	.55 .35 .2.55 .1.2	Osram Six-Sixty Lissen Cossor Lissen Marconi Osram Cossor Mullard Six-Sixty Marconi Osram Lissen Six-Sixty Mullard Mazda 6-v Six-Sixty Cossor Mullard Osram Marconi	P610 610P P610 625P P625 P625 P625	3,500 3,400 3,200 2,500 2,500 2,400 2,400 2,400 1,850 1,780 1,500 1,500 1,300 1,300 200,000 200,000 200,000 200,000	8 7.8 8 7.5 6 5 6 5.8 3.7 4.5 3.6 3.5 <b>Valv</b> 200 200 210 210	1.0 1.0 1.05	6.0 8.0 6.0 13.0 11.0 11.0 15.0 8.0 20.0 16.0 12.0 20.0 30.0
Marconi Marconi Osram Six-Sixty Mullard Mazda Mullard Six-Sixty Mazda Lissen Lissen	P240 P2 P2 220SP PM202 P240 PM252 240SP P220A P220A PX240	3,500 2,500 2,150 2,150 2,060 2,000 1,900 1,900 1,900 1,850 1,700	7.5 7.5 7 7 7 6.6 6.5 6 4.5	3.5 3.4 3.5 3.7 3.5 3.5 3.0 3.0 5.0	12.0 12.0 10.0 13.5 14.0 18.0 14.0 13.0 12.0	Marconi Mullard Six-Sixty Marconi Osram Cossor Mazda Lissen Cossor Osram	P410 P425 PM254 420SP P415 P415 425XP P425 P425 P425 P425 PX25	4,000 2,300 2,150 2,150 2,080 2,080 1,950 1,500 1,500 1,265	6.5 6.5 5.0 7 3.5 4.5 4.5 9.5	1.95 3.0 3.0 2.4 2.4 3.5 1.8 3.0 7.5 4.0	14.0 9.0 10.0 14.0 14.0 13.0 26.0 28.0 15.0	Six-Sixty Lissen Cossor	PT625 PT625 SS617P PT625 615PT PM26	43,000 43,000 28,500 24,000	Amplification   09 PG 08 Pactor	1.85 1.85 1.9 2.5 2.0 2.0 2.0 2.0	Anode Current 12:00 12:00 12:00 12:00 volts 12:00 volts
Marconi Osram Cossor Mullard Six-Sixty	PMIDG 210DG	3,750 3,750 3,400	4.5 4.5 2.7 —	les   1.2   1.2   .8   .8   .8	15.0 20.0	Marconi Osfam  4-1 Cossor Lissen Mullard Six-Sixty	#XP PX4 PX4 PX4 #10SG SG410 PM14 4075SC S410	830 830 800,000 200,000 230,000	Value   5   5   5   5   5   6   6   6   6   6	6.0 6.0 es 0 1.0 0 .9 0 .87	35.0 35.0 35.0 3.0 3.5	Six-Sixty Mullard Cossor Cossor Cossor	Three- 4DX,A 904V 41MR0 41MH 41MH	electrod	le Va	lves	
Lissen Mazda Mazda Six-Sixty Mullard Cossor Osram Cossor Osram Marconi Marconi Six-Sixty Mullard	215SG 218SG PM12A 215SG S215 220SG S22 S22 S22 S21 S21 215SG	900,000 727,000 357,000 357,000 300,000 300,000 200,000 200,000 200,000 200,000 190,000	1,000 800 500 500 500 330 180 320 350 220 220	1.1 1.1 1.4 1.5 1.1 0.6 1.6 1.75 1.75	1.25 1.55 3.00 2.5 3.00 2.5 3.00 2.00	Marconi Osram Marconi Osram Lissen Six-Sixty Osram Cossor Mazda Mullard	S410   S410   PT425   PT425   PT4   PT4   PT44   PT45   415PP   PT25   410PT   425Pen   PM24   4Pen.h	50,000 50,000 50,000 28,000 27,000 25,000	200   200   alves   100   100   110   120   70   60	1.0 2.0 2.0 2.2 3 2.85 3 2.5 3 2.2	8.0 8.0 15.0 15.0 12.0 14.0	Six-Sixty Mullard Lissen Mazda Cossor Mazda Marconi Osram Micromesh Marconi Osram Cossor Six-Sixty	4GP.A 354V AC/HI AC/HI ACZHI ACZHI MH4 MH4 MH4 MH4 MHL- MHL- 4IMLI 4L.AC	12,000 12,000 11,700 11,700 11,500 11,500 11,100 11,100 11,000 11,000 10,000 10,000 10,000 10,000 10,000 10,000 10,000 10,000	36 36 35 35 52 75 40 80 20 20 15 15	2.1 2.2 2.6 4.0 2.8 3.0 3.0 3.0 4.5 6.5 3.6 8.08 2.5 2.5 1.9 2.3	4.0 4.0 5.0 4.0 4.5 4.7 4.7 4.7 9.0 8.0 8.5

## RESEARCH

What difference has two years made to radio reception? What are you missing by using old valves? Mullard research will tell you that. It has given you the finest range of 2-volt valves on the market, valves that give you performance you never dreamed of two years ago: it has discovered a non-vibrating filament and conquered microphony in the P.M.1HL: it has produced the P.M.22A—a low-consumption pentode for

portables. Now it is looking ahead to experiment and improve to give you still

better radio in the future.


P.M.12A Screened Grid. P.M.2A Power Valve. P.M.22 Pentode. P.M.1HL non-microphonic Detector P.M.202 Super Power Valve, P.M.22A Low-consumption Pentode

## Mullard THE MASTER VALVE

ASK T.S.D.—Whenever you want advice about your set or your valves—ask T.S.D.—Mullard Technical Service Department—always at your service. You're under no obligation whatever. We help ourselves by helping you. When writing, whether your problem is big or small, give every detail. Ask T.S.D.



Advt. The Mullard Wireless Service Co., Ltd., Mullard House, Charing Cross Road, London, W.C.2



## A RIGID CHASSIS THAT IS ALL ONE PIECE

Matched to within \ of 1 per cent + half a mmfd.

so strong that there can never be the slightest distortion in use. NUGANG TYPE "A" is similar to the standard Nugang Model but with the addition of a powerful Disc Drive. Easily fitted—only round holes to cut in receiver panel.

Trimmers to each stage operated by external starwheels. Vanes wide spaced and of heavy gauge. Special rotor bearings ensure permanent accuracy and give remarkably free movement. Capacity, .0005 mfd.



NUGANG TYPE "A"
Complete with Disc Drive.

Fully	Sem	i-screened
screened.	(wi	thout lid).
18/6	2-gang	16/6
27/-	3-gang	24/6
34/6	4-gang	31/6

## PRECISION INSTRUMENTS

Advertisement of Jackson Brothers, 72, St. Thomas' Street, London, S.E.1.
Telephone: Hop 1929.

## JUST ATTACH UNIVOLT TO YOUR RADIO SET



Univolt is needed in every home where there is Radio. Connected in an instant, it reproduces electrically all recorded music through your Radio with full clear beautiful volume... giving the performance of an expensive Radio-Gramophone at the least possible cost. Equipped with a controllable speed motor and the super-sensitive Univolt Pick-up. The case itself is made of solid walnut grained bakelite, effectively harmonising in any home. Univolt is only giving to top of turn-table.

effectively harmonising in any home. Unity high to top of turn-table.

STANDARD MODEL for A.C. Mains of Standard Voltages, as described and equipped with a patented super pick-up with swivel head and weight odjustment, square law outure control and automatic start and stop. CASH PRICE 85:15:6 or 11 monthly payments of

UNIVERSAL MODEL for A.C. & D.C. mains. 13/6 Cash price &6:10:6 or 11 monthly payments of Obtainable from most Radio Dealers. In cases of difficulty send direct giving name & address of local Dealer. INSTANTLY CONVERT IT TO A RADIOGRAM

without Cabine. or Mounting.

FULLY GUARANTEED TWO YEARS


TWO YEARS

Absolutely Self-contained. No Radio Interference. Silent and Uniform running. No Overheating. Simple Voltage adjustment. Minimum Current consumption. Solid Walnut Grained Bakelite Case. Speed Control (70-90 v.p.m.). Invisible Rubber Insulated Feet. On-Off Switch. Flex and Plug-in Adaptor. UnivollSuperPick-up perfect Tracking, Swivel Head Weight Adjustable Arm. Sensitivity and frequency response hitherto neveraltained. Square Law Volume Control. Automatic Start and Ston Terminals to connect to Radio.

#### UNIVOLT ELECTRIC UNIT

Manufacturers and Patentees UNIVOLT ELECTRIC LIMITED, Balfour House, 119/125 Finsbury Pavement, London, E.C.2.

## MAINS RADIO AND SAFETY M.K. Fuse Plugs



For real protection of Mains Radio, it is necessary to fit an M.K. Fuse Plug for connecting to the Mains Supply.

The flexible is then adequately safeguarded against damage (due to external short circuit) by the small cartridge fuses, fitted in the connecting Fuse Plug. Ask your dealer to show you this new M.K. safety device which safeguards your Mains Radio and the connecting flexible.

Recommended Fuses: M.K. I amp. for Radio
M.K. 2 amp. for Radio-Grams
See the TRADE MARK



"M.K." ELECTRIC LTD., WAKEFIELD STREET, EDMONTON, N.18 Telephone: Tottenham 3056 (4 lines) Telegrams: "Multiconta, Tottlane, London."

# TRADE MARK COMPLETE BAND - PASS TUNER PRICE COMPLETE

Radiophone famous British RADIOPAK, on account of its tremendous success in the "CALIBRA-TOR" will be specified in an A.C. receiver-particulars to be published in the January issue of "Wireless Magazine."

The band-pass "Radiopak" simplifies set construction as well as it simplifies selectivity. No development in modern component design is so important as this to the amateur constructor. Revolutionary in conception and design, neat, compact, and robust, above all the "Radiopak" is efficient.

Consisting of screened coils, ganged condenser with drive, combined volume control, and on-off power switch, mounted neatly on a metal chassis, the "Radiopak" needs only the addition of valves, low-frequency circuit, loud-speaker, and batteries or mains unit to form a complete receiver.

Because the coils and condenser are matched with the highest possible degree of accuracy before leaving our factory, all ganging difficulty is eliminated, and each unit is supplied with a tuning scale calibrated in wavelengths.

Standard Type 535.A. Fitted with 10,000 ohms potentiometer £3 0 0 Type 535 A/50,000, for use with reaction, fitted with 50,000 ohms potentiometer and extra knob for reaction condenser

0 6

#### THE BRITISH RADIOPHONE LTD.

Aldwych House, Aldwych Telephone: Holborn 6744 W.C.2

## BRING IN THE WORLD


ON THIS ALL-WAVE

RECEIVER! ( Tunes down to 12 Metres) The Kilodyne 4 is the voice of the world; it receives stations from every Continent and operates at loud-speaker volume. It opens up a vast new field of in-terest to the terest to the TOTAL COST of all PARTS (not including rulees) Full constructional details and wiring diagrams for the Kilodyne 4 are contained in the new Eddystone short-wave manual (below). £6-17-6

The Kilodyne 4 times down to 12 metres and is adaptable up to 2,000 metres, incorporates S.G. H.F. amplification, absolutely no hand capacity, perfectly smooth reaction, one-dual tuning, has been designed by short-taxe specialists and praised by leading short-wave critics. It is supplied complete ready for any home constructor to assemble easily, or the individual components are obtainable separately.

• FULL CONSTRUCTIONAL DETAILS
ARE GIVEN IN THIS MANUAL.

Invaluable to S.W. enthusiasts



o "The Bodystone Short-wave Manual" includes fully illustrated constructional articles for building 2-, 3-, and 4-valve short-wave receivers, a 1-valve superhet. S.W. converter, a 1-valve S.W. adapter, a dynatron and heterodyne wavemeter, and a 7-metre ultra S.W. converter. List and cost of parts given in detail for each set. Articles on short waves, short wave tuning, S.W. condensers, trouble locating, etc. " The Eddystone

PRICE 1/6 (Post)

STRATTON & Co. Ltd.
BROMSGROVE STREET,
BIRMINGHAM

EDDYSTONE Service Depot.—
WEBB'S RADIO STORES,
164 Charing Cross Road, W.C.2

#### VALVES TO USE IN YOUR SET—Continued from p. 556

Acc. Three-electrode Valves	Make	Туре	Impedance	Amplification Factor	Mutual Conductance Anode Current	Make Make		Туре	Impedance	Amplification Factor	Mutual	Anode Current at 200 volts	Make	T	уре	Impedance	Amplification Factor	Mutual	Anode Current at 200 volts
Mullard   AC064   2,000   6   3,0   20.0   Cossor   AlMXP   1,500   11,2   75,   40,0   Osram   Mullard   AC/PI   1,450   5,4   3,7   2   0   Osram   Mullard   AC/PI   1,450   5,4   3,7   2   0   Osram   Mullard   AC/PI   1,450   5,4   3,7   2   0   Osram   Mullard   AC044   1,150   4   3,5   30.0   Osram   A.C. Pentode Valves   A.C. Pentode Valves   Marconi   DS   550,000   500   1,1   Osram   MPT4   33,000   100   3.0   32.0   Osram   DS   550,000   500   1,1   Osram   DSB   350,000   1,120   3.2   Ossor   MPPen   AC/Pen   - 2,5   30.0   Osram   DSB   350,000   1,120   3.2   Ossor   PT4   - 3,0   30.0   Osram   Ms4   500,000   550   1,1   2.5   Ossor   PT4   - 3,0   30.0   Osram   MS4   500,000   550   1,1   2.5   Ossor   PM24A   - 2,2   2.0   2.0   Osram   Ms4   500,000   550   1,1   2.5   Ossor   Mullard   PM24A   - 2,2   3.0   Osram   Ms4   500,000   1,000   1,000   2.0   3.0   Osram   Ms4   500,000   1,000   2.0   3.0   Osram   Ms4   500,000   1,000   1,000   2.0   3.0   Osram   Ms4   500,000   1,000   2.0   3.0   Osram   Ms4   500,000   1,000   2.0   3.0   Osram   Ms4   500,000   1,000   1,000   2.0   3.0   Osram   Ms4   500,000   1,000   2.0   3.0   Osram   Ms4   500,000   1,000   3.0   3.0   Osram   Ms4   350,000   1,000   3.2   3.5   Osram   Ms4   350,000   1,000   3.2	Mullard Mullard Six-Sixty Osram Marconi Lissen Mazda Cossor	104V AC104 SS4PAC ML4 ML4 AC/P AC/P	3,000 2,850 3,170 2,860 2,860 2,800 2,650 2,500	8—C 12 10 12 12 12 12	ontinue 4.0   17 3.5   11 3.8   11 4.2   25 4.2   25 4.2   25 3.6   20 3.75   13 75   24	Cossor Cossor Six-Sixty O Cossor Cossor Cossor Cossor Marconi Mazda O Mazda	A.C	MSGLA 4YSGAC Variab AC/SGV MVSG VMS4 AC/SG,VM	200,000   le-mu 300,000 200,000	750 900 <b>Valve</b> — — —	3.5 2.5 2.4 3.0	5.2 7.8 6.0	Osram Marconi Osram Mazda	Filamen	OH OH OL OL ot Curre	10,800 10,800 2,660 2,660 nt .5 A	40 40 12 12 mpere 35	3.7 4.5 4.5	6.0 6.0 25.0 25.0 25.0
Cossor   MP.Pen	Cossor Mazda Six-Sixty Marconi Osram Mullard Mullard Micromesh	41MXP AC/PI HV4/I PX25 PX25 O54V AC044 PAI	1,500 1,450 1,450 1,265 1,265 1,250 1,150 1,050	11.2 5.4 6.3 9.5 9.5 9.5 4 12.6	7.5 4.0 3.5 12.0 3.5	Mullard Osram Mullard Osram Mullard Osram Osram Marconi Osram Osram Osram	 A	MM4V VMS4 VM4V .C. Pent PT4 PT4 MPT4 MPT4	42,000 42,000 42,000 33,000 33,000	120 100 100	2.4 - 2.85 2.85 3.0 3.0	32.0 32.0 32.0 32.0 32.0	Mazda Osram Marconi Osram	Filament  Filament	Currer Currer OS	nt .1 Ai nt .25 A 550,000 640,000 350,000	mpere 1,200 ( 1mpere 500 500 1,120	2.0	4.5 2.5 2.5 3.5 3.5
Marconi	Cossor  A.( Six-Sixty Mullard Mazda	4IMDG I C. Screen: 4SGAC S4V AC/SG	40,000 1 - grid V 1,000,000 909,000 630,000	10 alves 1,000 1,000 1,700	s   1.0   1.0   3.0   4	Cossor Mazda Six-Sixty Mullard Lissen Cossor Cossor Cossor		MP.Pen. AC/Pen. SS4Pan.AC Pen.4V AC/PT PT41 PT41B		1 1 1 1 1 1	4.0 2.5 3.0 3.0 2.6 3.0 2.25	0.0 30.0 — 28.0 30.0 30.0	Mazda Marconi	Filamen DS D.C:	Curre	nt 5 A	mpere	2.75 2.4 2.4	4.0
Lissen	Marconi Osram Six-Sixty Mullard Cossor Marconi Osram	MS4 MS4 4XSGAC S4VA 41MSG MS4B MS4B	500,000 500,000 485,000 400,000 350,000	550 550 1,600 1,000 1,000 1,120	1.1 1.1 3.3 2.0 2.5 3.2 3.2	2.5 Mullard Mullard Mullard 3.5 3.5 3.5	.C. 7	PM24B PM24C PM24M	ectrode	Valv	2.1 3.0 3.0	30.0 30.0 30.0	Marconi	Filament	Curren PT	30,000 30,000	Ampero 90 90	2.5	40.0 40.0

## Free Gift Coupon

See Special Offer on Page Nine of Set Buyers' Supplement

A Free Copy of "The How and Why of Radio" Presented to Every Reader Who Buys Any New Set Mentioned in the Supplement

BUYER'S NAME AND ADDRESS

**DEALER'S NAME and FULL ADDRESS** 

Make and Type of Receiver:

Date Purchased :

When You Have Bought Your New Set Send to "Set Selection Bureau," WIRELESS MAGAZINE, 58/61 Fetter Lane, London, E.C.4, and We Will Send You a Copy of "The How and Why of Radio" by return.



PIANOTONE

Patent 8123 improved acoustics yields mellow, rich, full volume that your speaker is really capable of. Makersto:—
(Radio-Press, B.B.C., 3,000 clientele)

PICKETTS Plano Tone Cabinets (M.G.)

10/- monthly if desired



IMPERIAL AIRWAYS

trust to





This is "HELENA," the largest and probably the safest air liner in the world (note the height of its wheels compared with that of a car). From the moment of taking off the pilots are in constant communication with their air ports. Flore track

his is "HELENA," the largest and probably the safest air liner in the world (note the height of its wheels compared with that of a car). From the moment of taking off the pilots are in constant communication with their air ports. Flags track their movement on control room maps at Croydon, Le Bouget and Brussels; they are told what weather to expect en route, and when visibility is bad this 2,200 h.p. monster is even directed by wireless. Its wireless gear must be reliable—so much depends on it—that is why "HELENA," like other Imperial Air-

ways machines, and like the air traffic of almost every nation, trusts to Marconi valves. When lives depend on a valve they choose Marconi.

THERE IS A MARCONI VALVE FOR EVERY PURPOSE

Ask your local dealer, or write direct to The Marconiphone Co., 210/212, Tottenham Court Road, London, W.I, for the Marconi valve folder which gives curves, facts and figures for all types.

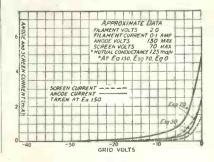
#### THIS IS THE TWO VOLT RANGE

•			
VS.2.	Variable-Mu Scree	n Grid	16/6
S.22.	Screen Grid (Singl	e stages)	16/6
S.2I.	Screen Grid (Mult	i stages)	16/6
H.2.	High Magnification	a	7/-
HL.2.	Medium Magnifica	ation	7/-
HL.210	.Medium Magnifica	ation	7/-
LP.2.	Power	* × × ×	8/9
P.2.	Super Power .		12/-
PT.2.	Pentode		17/6
DG.2.	Double Grid .		20/-

VS.2. A NEW 2-volt VARIABLE-Mu


VS.2 is the latest Marconi development, providing the user of a battery-operated receiver with the enhanced selectivity, purer tone and perfect control of volume which only a Variable-Mu Valve can give. It is comparable in range and sensitivity to its famous A.C. counterpart, the VMS.4, and offers definitely improved performance to almost every user of a 2-volt S.G. Receiver.

Price 16/6



## Designed on a

to give LONGER LIFE and HIGHER AMPERE-**EFFICIENCY** 



The new Ediswan "balanced capacity" Accumulator is an entirely new development. The special design of the positive and negative plates, which ensures exact electrical "balance," allows this Accumulator to charge more rapidly, discharge more slowly, and hold its charge longer than ordinary types. Twenty-five years of hold its charge longer than ordinary types. Twenty-five years of experience lie behind the production of Ediswan Accumulators, while every possible mechanical refinement has been incorporated -British-made containers of clear glass, moulded ebonite lids, screwed vents, non-corrodible and non-interchangeable connectors, and a metal carrier which fits neatly round the container.

capacity.

Price

Write for Leaflet No. A.B.736



THE EDISON SWAN ELECTRIC CO., LTD. 155 CHARING CROSS RD., LONDON, W.C.2

Has your Loud Speaker AN it reproduce the deep notes of the organ and the jingle of keys? If not, you are losing an important section of the musical frequencies, without which balance and fidelity are impossible.

Read the following extract from the Wireless World Test Report on the "Challenger" Permanent Magnet Moving-coil Repro-


ducer :"Wireless World," June 1, 1932,

"Wireless World," June 1, 1932, states:—
"The performance of this unit is such that it ments discussion from an absolute standpoint and without regard to the very reasonable price asked.

Overall sensitivity stightly better than average reproduction of bass below 100 cycles quite definitely above average. as a result of the well-maintained output down to 30 cycles a full-bodded bass is obtained without boom. Reproduction of speech is matural and unforced, and the balance is music is exceptionally good."

Adequate bass is important, that is why you need a "Challenger."

INCLUDING 3-RATIO FERRANTI TRANSFORMER





REPRODUCERS & AMPLIFIERS LTD.

Multitone ensures good quality-it is specially needed in highly selective sets and radiograms

By changing the setting of a Potentiometer, the response-curve of the Multitone Transformer is progressively altered from a falling, through a level, to a rising characteristic. When the response is level the transformer ratio is 4.1. True Two-way Tone Control is immediately at your disposal on any set. In use all that is necessary is to turn the Potentiometer until the desired overall response is obtained.

Any good Potentiometer exceeding 0.5 megohms can be used with the Tone Control Transformer, but the best results are obtained with the Multitone Graded Potentiomater (price 3s. 6d.) which has been specially designed for this purpose.

Our booklet on Tone-Control will be sent post free on receipt of a post card.

Specified without alternative in the "SEVENTY-SEVEN SUPER"

TONE CONTROL LE TRANSFORM MULTITONE · ELECTRIC · COMPANY · LTD 95 · 98, WHITE LION STREET, LONDON, N. I. · NORTH 5063

M.C. 28

Settle yourself in your most comfortable armchair and light your pipe. For to-night "Aida" is being broadcast from Warsaw and your good wife has arranged for a home demonstration of the new LOTUS LONG RANGE 4, the most amazing of modern All Mains Receivers.

Set the dial to 1411... there it is ... faintly at first, becoming clearer and clearer as you turn the volume control ... until you are caught up in the glory of Verdi's great masterpiece ... and you sit back enthralled, following every word and every note, picturing in your mind's eye each successive scene . . .

The last notes of the finale die away, and the tremendous burst of applause is interrupted by the announcer's voice . . . once more you are back in your own room, in your own chair. And yet another critical listener has raised the Veil of Distance—has tasted the delights of perfect trouble-free Radio.

If YOU have not yet heard this amazing LONG RANGE 4, your nearest dealer will gladly arrange a demonstration, preferably in your own home . . . FREE, without obligation.

Some of the features of this wonder Set include: Two Variable-Mu Valves—Screened Grid Detector—Magnavox Moving Coil Speaker—Westinghouse Metal Rectifier—Mains Aerial—Provision for external aerial—Variable Tone Control—and an Inlaid Walnut Cabinet of outstanding design.

A.C.orD.C.

or 33/9 down and eleven monthly payments

of SECURES

Kange Long

POST COUPON NOW

FOR DETAILS!

O'color of the original Name

Signature of the state of the s

There is news in the "Wireless Magazine" advertisements

## GUIDE TO THE WORLD'S BROADCASTERS

Specially Compiled for "Wireless Magazine" by JAY COOTE

Amended Details.

Metres: 25.4

ROME (2RO) Power: 9 kw. Prato Smeraldo, Italy Kilocycles: 11.810

Distance from London: Approximately 890 miles.

Standard Time: Central European (Greenwich Mean Time PLUS

Announcer: Woman.

Call: (Phon.) "Eh-Yah Rah-dee-owe Roma (ay Nar-polly)."

Opening Signal: Carillon (gramophone record).

Interval Signal: Short melody played in three different keys. Relays programmes from Rome (Santa Palomba), Naples, Milan, Florence, etc.

Closes down with the words: "Ente Italiano Audizioni radiofoniche, Radio Roma; Signori, Buona Notte," followed by Italian Royal Anthem and Fascist hymn.

Also tests on 48.2 metres (6,220 kilocycles)

Metres: 41.1 BUDAPEST (HAF4C) Kilocycles: Power: Hungary 65 watts

Distance from London: Approximately 902 miles.

Standard Time: Central European (Greenwich Mean Time PLUS

Announcer: Man.

Call: In Magyar and German, when latter: "Hier Radio Club der Ungarischen Technischen Hochschule Muegyetem, Budapest."

Times of Transmission: G.M.T. 23.00-24.00 (almost daily); 10.20-11.00 (occasionally).

Metres: BOWMANVILLE (VE9GW) 49.22

Power: 2 bu

Ontario, Canada

Kilocycles : 6.095

Distance from London: Approximately 3,400 miles. Standard Time: Greenwich Mean Time LESS 5 hours.

Call: "This is VE9GW, Bowmanville, of the Trans-Canada Broadcasting Company, calling you.

Relays programmes from CKGW-CPRY, Toronto, and from other

Times of Transmission: G.M.T. 22.00-04.00 (week-days); 17.30-01.00 (Sundays).

Also tests on 25.4 metres (11,810 kilocycles).

Metres: MIAMI BEACH (W4XB) Kilocycles: 49.67 Florida, U.S.A.

Distance from London: Approximately 4,400 miles.

Standard Time: Greenwich Mean Time LESS 6 hours.

Announcer : Man

Call: "This is WIOD, Miami Beach, calling you," or, alternatively, the N.B.C. call when programmes are relayed (see under).

Interval Signal: When relaying N.B.C. programmes: 3 notes.

Standard Transmissions: Daily relays of programmes from WIOD, Miami Beach (230.6 metres), and also entertainments from WEAF, New York, WJZ, Boundbrook (N.J.), and the National Broadcasting Company of America (Blue Net).

Metres: 250 RADIO SCHAERBEEK Kilocycles: Brussels, Belgium

.3 kw.

Distance from London: Approximately 218 miles.

Standard Time: Greenwich Mean Time (Belgium adopts B.S.T.).

Call: "Allo, allo, (phon.) Ee-cee radio Skar-bake ah Brew-sale," and in Flemish (phon.): "Here Skar-beck, Brussel."

Daily Transmissions: G.M.T., 12.00, orchestral and vocal concert; 13.50, news; sporting notes, etc. No evening broadcast. Closes down with the usual French greetings (see Brussels No. 1), followed by "La Brabançonne" (Belgian National Anthem).

Metres: 413 Power: 1 kw.\*

DUBLIN Irish Free State Kilocycles: 725

Distance from London : Approximately 289 miles.

Standard Time: Greenwich Mean Time.

Announcer : Man

Call: "Se Seo Staisiun foirleatha, Baile Ath Cliath" (This is the Dublin broadcasting station); in addition: "Agus radio Corcaighe," if relayed from Cork.

All announcements are made in English and Gaelic. Opening Signal: Tuning note. No interval signal.

Standard Daily Transmissions: G.M.T., 13.30, time, weather, news, gramophone records; 18.00, concert, children's corner; 19.00, gramophone records; news, Gaelic talk; 20.00, main evening entertainment; 22.30, news and weather.

Relay: Cork, 224.4 metres (1,337 kilocycles), 1 kilowatt.

A super-power transmitter will shortly be brought into operation.

Metres: 937.5 Power: 20 kw.

Kilocycles: 320

Distance from London: Approximately 1,580 miles. Standard Time : Greenwich Mean Time PLUS 3 hours.

Announcers: Man and woman.

Call: (Phon.) "Govoreet Kharkovska rah-dee-owe-movna Stant-see-ya"; between items: "Radio Kharkovska."

Interval Signal : Gong.

Times of Transmission: G.M.T., 04.45, relays Moscow (physical exercises); 06.15, early morning concert, then continuous broadcast throughout day until 19.15, main evening entertainment; 20.55, relay of time signal from Kremlin (Moscow); 21.15, relays Moscow or Leningrad programme; 22.00, news, weather, etc.

Concludes with the playing of "L'Internationale."

Metres: 252 BARCELONA (EAJ15) Kilocycles:

Distance from London : Approximately 718 miles.

Standard Time: Greenwich Mean Time (Spain does not adopt

Announcer: Man.

Call: "Aqui Estacion Barcelona-Asociacion" (phon.) "Ay-ah-rhota Keensay (EAJ 15)"

Daily Transmissions: G M T 18,00, gramophone records; news weather; 22.00, main evening entertainment.

Closes down with Republican Anthem, and the words, "Buenas Noches, hasta mañana" (till to-morrow).



CIVE years of happiness this Christmas; to yourself, your family or your friends. Give radio . . . the perfect radio . . . Pye Radio. Pye receivers are famous as the very best which can be built; they have quality, imparted by imagination in design, craftsmanship in manufacture, beauty in presentation. There is a Pye receiver for every modern radio need. The set illustrated is the Pye "Q" Battery Portable. It is completely self contained, needing no aerial, no earth or electric mains. It costs only 14 gns. or 26/6 first payment. A corresponding all-electric portable is the Pye "MM", costing 17 gns. or 32/- first payment. Ask your local Pye Service Agent (there's one in every town) to demonstrate the Pye Receiver of your choice. It entails no obligation.



PYE RADIO LTD., SALES ORGANIZATION, AFRICA HOUSE, KINGSWAY, LONDON, W.C,2

Advertisers like to know you "saw it in the 'Wireless Magazine'"

## CABINETS THAT REFLECT GOOD TASTE



FREE Send the coupon for FREE copy of new Camco Cabinet Catalogue and see the complete range at our showrooms. Open 9.15 to 5.45 p.m. (Saturday, 12.30).

CARRINGTON MFG. CO., LTD. Showrooms: 24 Hatton Garden, London, E.C.1 Phone: Holborn 8202. Works : 8.Grovdon

Post in ½d	. envelope.	7	
Name	,,,,,,,,,,,,,,,,,,,,,,,,,,,,,,,,,,,,,,,	******	
Address	**************************************	********	
4.W <sub>4</sub> M		• • • • • • • • • • • • • • • • • • • •	

#### THE CAMCO "DOMINION"

A loud-speaker cabinet which for small units is difficult to Improve upon. Its design and appearance is specially pleasing, will accommodate 12-in. cones or chassis and units. Finished in oak 12/6.



#### THE CAMCO "POPULAR"

The Ideal cabinet for converting your set into converting your set into a modern radio-gram, unequalled for design and finish. Includes motor board, shelf, baffleboard, and automatic stay, includes room for batteries or eliminators. In shaded walnut.
Price 75/- complete.



The "GROSVENOR"

Decidedly modern in appearance, the Camco "Grosvenor" is handsomely finished in selected walnut veneer. Will accommodate all mains or battery-driven sets with speaker and includes shelf and baffle board. Price 80/-



### 

## Christmas Entertainments




#### POWER PLANT

solves your Power Supply problems!

#### ROTARY TRANSFORMERS

Models for every requirement. D.C. to A.C. Types for operating A.C. Receivers and Radio-Gramophones from D.C. supplies. Electrically and mechanically silent in operation; supplied with anti-interference unit and soundproof cover. Input: 12 to 220v. D.C. Output: Up to 200 watts at 230v. 50c. D.C. to D.C. Types for supplying H.T. Current to large Public Address Amplifiers, etc. Input: 12 to 220v. D.C. Output: 300v. to 1,000v., etc.




#### ANODE CONVERTERS

Give smooth, undiminishing H.T. supply from any 6 or 12 volt L.T. Battery, or generating plant and will virtually last for ever without any maintenance costs. Consumes only a very modest current. Generates Pure D.C. and does not contain a contact breaker or any part likely to cause interference. Recommended and used by the makers of EDDY-STONE. McMICHAEL, G.E.C., PHILIPS, and PETO SCOTT, Short and Long Wave Receivers. Models to suit all receivers.

Write NOW for Illustrated Literature and Technical Catalogue

ROTAX LTD., RADIO DEPT. 7 WILLESDEN, LONDON, N.W.19






## CUT RADIO COSTS



## H.T. BATTERIES & CHARGING COST YOU 50'- A YEAR ...

"ATLAS" GIVES H.T. AND L.T. POWER FOR LESS THAN 2'- A YEAR





MODELS FOR EVERY SET

for

DOWN
ND BALANCE
IN EASY
MONTHLY
PAYMENTS

rosi non

WHY tolerate the continual cost and trouble of battery renewals and accumulator charging? Why pay 25 times too much for inferior radio? With electric light in the home you can cut running costs to less than two shillings a year and get better and really reliable reception into the bargain.

Ask your dealer to demonstrate "ATLAS" Mains Units. There's a model to make every battery receiver mains-operated without alterations to set or valves. A.C. Models with Westinghouse Rectifiers from 52/6. D.C. Models from 39/6. Guaranteed for 12 months. Post coupon now and be sure to insist on "ATLAS," the Olympia Ballot Winners.

Messrs. H. CLARKE & CO. (M/cr.) LTD. George Street, Patricroft, Manchester

Please send FREE copy of Folder No. 68, fully describing "ATLAS" Mains Units and Components.

Name
Address



H. CLARKE & CO., (M/CR) Ltd., PATRICROFT, MANCHESTER. London: Bush House, W.C.2. Glasgow: The G.E.S Co. Ltd., 38, Oswald Street.

Ф;

## WORLD'S BROADCAST WAVELENGTHS

ave- ength	Name of Station	Dial Readings	Country	Wave- length	Name of Station	Dial Readings	Country
7	Berlin	1	Germany	30.57	Buenos Aires LQE	1	Argentine
9.8	Coltano IAG		Italy	30.77	Rocky Point WEL.WNC		United States
9.96	Golfe Aranci	· · · · · · · · · · · · · · · · · · ·	Sardinia	30.9	Rugby GCA		Great Britain
13,97 14,12	Daventry (Empire) GSH Rocky Point (N.J.) WQJ Buenos Aires LSL		Great Britain United States	30.93 31.14	Buenos Aires LQA		Argentine Switzerland
14.18	Buenos Aires LSL		Argentine	31.25	Pragins HBQ Lisbon CTIAA		Portugal
14.28	Podebrady, OKI		Czecho-Slovakia	31.25 31.297	Daventry (Empire (CSC)		Portugal Great Britain
14.47	Buenos Aires LSY		Argentine	21.20	Philadelphia		United States
14.60 14.72	Malabar PMB	(	Java Great Britain	31.28	Melbourne VK2ME		New South Wal
15.14	Rugby GAA Ocean Township (N.J.) WKN		Gleat Biltain	31.31	Radio Nations HBL		Switzerland
45.400	WKN		United States	31.35 {	Springheid WIXAZ		Switzerland United States
15.198 15.20	Aranjuez EAQ Ruysselede ORA		Spain	31.38	Poznan SR1		Poland
15.48	Pranging HRI		Belgium Switzerland	31.48	Zeezen DJA Schenectady W2XAF	1.	Germany United States
-	Sydney VK2ME		Australia	31.51	Schenectady W2XAF Skamlebaek OXY Melbourne VK3ME		Denmark
15.5	Ste Assise FTM		France	31.55	Melbourne VK3ME		Victoria
15.576	Rootwijk PCP		Holland Brazil	31.58 31.545	Rio de Janeiro PRBA		Brazil Great Britain
15.61	Prangins HBL Sydney VK2ME Ste Assise FTM Kootwijk PCP Rio de Janeiro PPU Lawrenceville (N.J.) WKF Puwselde (Psurse) (N.C.)		United States	31.68	Daventry (Empire) GSB Rocky Point (N.Y.) WEJ Bandoeng PLV		United States
15.625	Ruysselede (Bruges) OnG Cairo SUY		Belgium	31.86	Bandoeng PLV		Java
15.63	Cairo SUY		Egypt	32.26	Rabat		Morocco
15.86 15.93	Rocky Point (N.J.) WQE Bandoeng PLE		United States	33.25 33.59	Rugby GBS		Great Britain United States
16.10			Java Great Britain	34.66	Drummondville VE9AP		Canada
16.19	Coltano IAC		Italy	34.68	Long Island W2XV		United States
6.26	Bogota HKD		Columbia	35.05	Deal Beach (N.Y.) WOO		United States
16,3 16,3 <b>6</b>	Coltano IAC Bogota HKD Kootwijk PCK Lawrenceville (N.J.) WLA		Holland United States	35.55	Rabat Rugby GBS Rocky Point (N.J.) Drummondville VE9AP Long Island W2XV Deal Beach (N.Y.) WOO Rio de Janeiro PRDA Norddeich Bandoeng PLW San Paolo PY2SP Tokio JKBB Kemikawa-Cho-Chiba, Ken		Argentine
16,54	Rugby GBW		Great Britain	36 36.92	Bandoeng PLW		Germany Java
6.56			Java	37.0	San Paolo PY2SP		Brazil
6.57	Bandoeng PMC		United States	37.50 38.47	Tokio JKBB		Japan
16.72	Rocky Point (N.J.) WQB Malabar PLF		United States	38.07	TRUITING TOU - OTTO - OTTOM - TECHT		Japan
16,81 16.85	Kootsviik PCV		Java Holland	38.476 38.56	Radio Nations HBP Rio de Janeiro PPB Kootwijk PDM Calgary (Alb.) CKS Tscheng-Ju XGD Radio Nations HBQ Warsaw SP1AX New York WEN Las Palmas EAR58 Singapore VSIAB Rocky Point (N.J.) WEO Paris (Vitus) F8LH Stuhlweissenburg		Switzerland Brazil
16.878	Boundbrook W3XAL Daventry (Empire) GSB Lawrenceville WLO-WLK		United States	38.65	Kootwijk PDM		Holland
16.88	Daventry (Empire) GSB		Great Britain	39.74	Calgary (Alb.) CKS		Canada
18.44	Lawrenceville WLO-WLK	<del></del>	United States	39.98	Tscheng-Ju XGD		China
18.56 18.75	Rugby GBX		Great Britain	40.3 40.4	Radio Nations HBQ		Switzerland Poland
19.36	Kemikawaa (Tokio) IIAA		United States Japan	40.54	Warsaw SPIAX		United States
19,56	Schenectady W2XAD		United States	41.6	Las Palmas EAR58		Canary Isles
19.68	New Brunswick (N.J.) WKQ Kemikawoa (Tokio) JIAA Schenectady W2XAD Pontoise FYA		France	41.7	Singapore VSIAB		Sts. Settlement
19.72	Saxonburg W8XK = Zeezen DJB =		United States	43.11	Rocky Point (N.J.) WEO		United States
19.737 19.815	Deventor (Empire) CSE		Germany Great Britain	43.75 43.86	Paris (Vitus) F8LH		France
19.84	Daventry (Empire) GSF Rome (Vatican) HVJ Heredia T14NRH		Italy	44.51	Stuhlweissenburg Rocky Point (N.Y.) WEJ Nauen DGK		Hungary United States
9.9	Heredia T14NRH		Costa Rica	44.9	Nauen DGK		Germany
19.95	Moscow		U.S.S.R.	45	Constantine FM8KR		Tunis
20.0 20.23	Drummondville CGA		Canada United States	45.11 45.38	Constantine FM8KR Coltano IAC Moscow REN		Italy U.S.S.R.
20.49	Rocky Point (N.J.) WKU Deal (N.J.) WND Chapultepec XDA Lawrenceville WMN		United States	45.5			Roumania
20.5	Chapultepec XDA		Mexico	46.67	London (Ont.) VE9BY Boundbrook W3XL Minsk RW62		Canada
20.56	Lawrenceville WMN		United States	46.69	Boundbrook W3XL		United States
1.44	Rugby GBA Rocky Point (N.J.) WIK Drummondville CGA		Great Britain United States	46.73 46.8			U.S.S.R. U.S.S.R.
1.83	Drummondville CGA		Canada	48	Moscow		Morocco
21.92	Stuhlweissenbrug HAT Rocky Point (N.Y.) WAJ Nauen DGI			48.05	Casablanca CN8MC Barranquilla HKD Bogota HKC	1	Colombia
22.26	Rocky Point (N.Y.) WAJ		Hungary United States	48.35	Bogota HKC		Colombia
22.42	Nauen DGI		Germany	48.5 48.86			Belgium
2.58 3.28	Drummondville CGA Radio Maroc (Rabat)		Canada Morocco	48.95	Saxonburg (Pa.) W8XK Maracaibo YV11BMO Bombay VUB Calcutta VUC		United States Venezuela
3.7	Drummondville VE9AP		Canada	49.0	Bombay VUB		Br. India
3.858	Rabat		Morocco	49.10	Calcutta VUC		Br. India
4.9	Kootwijk PDV Pontoise FYA		Holland France	49.18 49.2	Boundbrook W3XAL		United States
5.20 5.27	East Pittsburgh (Pa) W8XK		United States	49.22	Johannesburg ZTJ Bowmanville VE9GW		Sth Africa Canada
5.284	Daventry (Empire) GSE		Great Britain	49.34	Chicago W9XAA		United States
5.34	Chicago (Ill.) W9XAA		United States	49:4	Vienna UOR2		Austria
5.4 {	Bowmanville VE9GW		Canada	49.43	Vancouver VE9CS		British Columb
5.465	Rome 2RO Saigon (Chi-Hoa)		Italy Indo-China	49.5	Nairobi VQ7LO		Kenya Colony United States
5.5	Chapultepec XDA		Mexico		Navana CMCI		Cuba
5.53	Chelmsford GSD		Great Britain	49.586	Daventry (Empire) GSA		Great Britain
5.532	Daventry (Empire) GSD		Great Britain	49.59 49.67	Halifax VE9GX		Nova Scotia
5.6	Pontoise FYA Winnipeg VE9JR  -		France Canada	49.83	Miami Beach W4XB Chicago W9XF		United States United States
}	Rio de Janerio PPQ/PSN		Brazil	49.96	Drummondville VE9DR		Canada States
5.7 {	S.Y. Elettra IBDX			50 {	Bucharest		Roumania
6.83	Funchal CT3AQ		Madeira		Moscow RV59		U.S.S.R.
7.1	Brussels ORB		Belgium	50.1	Eindhoven		Holland
7.3 7.55	Wellington ZLW		New Zealand Great Britain	50.26 51.22	Rome (Vatican) HVJ		Italy
8.28	Rugby GBP Rocky Point (N.J.) WEA		United States	52.7	Chapultepec XDA.		Mexico
8.5	Sydney VK2ME		New South Wales	54.52	Tananarive FIUI		Madagascar
8.98	Sydney VK2ME Buenos Aires LSX		Argentine Repub.	55.56	Stuhlweissenburg HAT		United States Hungary
9.16	Königswusterhausen DIQ _		Germany	58	Prague OK1MPT.		Czechoslovakia
9,84	Abul Zabal (Cairo) SUV		Egypt	58.3	Bandoeng PMY		Java
0	Belgrade		Yugoslavia	60.3	Rugby GBC G6RX Long Island (N.J.) W2XV		Great Britain
0.4	Lawrenceville (N.J.) WQN		United States	62.5	Long Island (N.J.) W2XV		United States
0.43	Madrid EAQ		Spain	62.56	London (Ont.) VE9BY		Canada

## To-day's greatest value in

## de luxe ALL=ELECTRIC RADIO



TWO VARIABLE-MU SCREENED GRID H. F. STAGES

> GRADED VOLUME CONTROL

> MAINS ENERGISED MOVING COIL LOUD SPEAKER

ILLUMINATED TUNING DIAL CALIBRATED IN WAVE LENGTHS

ALTERNATIVE TONE SELECTOR

#### ALL:ELECTRIC MODEL 533A

Complete receiver as illustrated above, in handsomely finished cabinet with five Cossor A. C.
Mains Valves, Types M.V.S.G. (2 Metallised)
41 M.H. (Metallised)41 M.X.P. and Rectifier
42 B.U. and built-in Cossor Utah Moving
Coil Loud Speaker.
Pick-Up Plug and Jack.
PRICE

PRICE

Hire Purchase Terms: 60/- deposit and 12 monthly payments of 28/-.
For A.C. Mains only 200/250 volts (adjustable), 40/100 cycles.

To A. C. Cossor Ltd., Melody Dept, Highbury Grove, London, N.5.

Please send me free of charge the 16-page catalogue of Cossor Receivers B 16.

Name
Address
http://www.titegorous.com/graphy/articles/articl
W.M. 12/32



Oue to its two Variable-Mu Screened Grid stages this Cossor All-Electric Receiver has exceptional range and selectivity. Its performance is outstanding — far superior to similar Receivers having only one S.G. stage. Superb reproduction is provided by its

Mains Energised Moving Coil Loud Speaker. Fitted with every up-to-date refinement to ensure efficiency and ease of operation, this handsome Cossor Model represents remarkable value for money at its modest price of £17.17s.

COSSOR RECEIVER
MODEL 732 (Battery Operated)

## COSSOR All-Electric RECEIVER

With Moving Coil Loud Speaker

Model 533A

For those who prefer a Battery Operated Set this model will meet the most exacting requirements in performance. Four-Valve receiver incorporating Two Variable-Mu Screened Grid Stages complete with two Cossor 220 V.S.G., Cossor 210 H.L. and Cossor 220 P. Valves, in handsome oak cabinet with self-contained Loud Speaker, pick-up plug and socket.

PRICE

Hire Purchase Terms: 351- deposit and 11 monthly payments of 221-

(Prices do not apply in I.F.S.)

A. C. Cossor Ltd., Highbury Grove, London, N.5. Depots at Birmingham, Bristol, Glasgow, Leeds, Liverpool, Manchester, Newcastle, Sheffield, Belfast and Dublin.

Speedy replies result from mentioning "Wireless Magazine"

## SCORES TRIUMPHANTLY 'FUTURA' A.C. and D.C.

First in the running as The Set of The Future there can be no reduction in price for WATES FUTURA models. Designed from the start to give outstanding value and performance, the merits are now so universally recognised that you cannot go wrong in securing a Wates.

Even with local stations in full blast, Continental programmes nour in. bright, loud, and clear-cut. "Pergrammes pour in, bright, loud, and clear-cut. "Per-formance Outstandingly Good," says "Wireless World." "Tonal Response Brilliant"—"Music Seller.'' "Practically Every Station of Note Receivable"— "Wireless Trader.'' "Station Finding Extremely Easy."—" Broadcaster."

A.C. models incorporate six latest Mullard valves, including rectifier. D.C. models use the five sensational Marconi D.C. valves, rectifier not being required. INSIST on a WATES FUTURA demonstration before buying any set. Full descriptive folder post free. Please state A.C. or D.C.

FREE

RADIOGRAM as illustrated, Walnut Cabinet,

32 gns.

For D.C. 33½ gns,

With the Garrard Automatic Control,

> 40 gns. TABLE

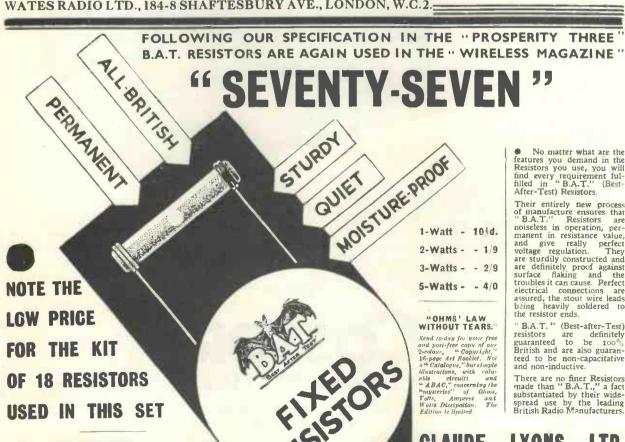
MODEL RECEIVER 20 gns.

Both A.C. and D.C. at same prices.

EASY TERMS AVAILABLE



WATES RADIO LTD., 184-8 SHAFTESBURY AVE., LONDON, W.C.2



No matter what are the No matter what are the features you demand in the Resistors you use, you will find every requirement fulfilled in "B.A.T." (Best-After-Test) Resistors.

After-1est) Resistors.

Their entirely new process of manufacture ensures that "B.A.T." Resistors are noiseless in operation, permanent in resistance value, and give really perfect voltage regulation. They are sturdily constructed and are definitely proof against surface flaking and the troubles it can cause. Perfect electrical connections are assured, the stout wire leads being heavily soldered to the resistor ends. the resistor ends.

"B.A.T." (Best-after-Test) resistors are definitely guaranteed to be 100% British and are also guaranteed to be non-capacitative and non-inductive.

There are no finer Resistors made than "B.A.T.," a fact substantiated by their widespread use by the leading British Radio Manufacturers.

CLAUDE LYONS


76, Oldhall St., Liverpool. 40, Buckingham Gate, S. W.1

# T.C.C. ALL-BRITISH CONDENSERS

# SEE THEM IN ALL THE BEST SETS

A LL the most successful and outstanding receivers of to-day have one thing in common—they use T.C.C. Condensers. This is not a coincidence—it means that the designer in each case has been critical in his choice of components—he has insisted on only the best—and T.C.C. are the unanimous choice of designer and set-maker alike.

Bear this in mind when selecting your set—remember that if the set contains T.C.C. Condensers you can be sure that reliability and efficiency have been the first consideration.



Here is a group of the new Type 87 T.C.C. Condensers. They are specially built for use in A.C receivers and will withstand surge voltage of up to 650 v. Just another example of how T.C.C are always to the fore in condenser practice.

THE TELEGRAPH CONDENSER Co., Ltd., WALES FARM ROAD., N. ACTON, W.3.

## BROADCAST WAVELENGTHS Continued from page 568

Wave- length	Name of Station	Dial Readings	Country	Wave- length	Name of Station	Dial Readings	Country
63.12	Deal Beach (N.J.) WOO		United States	363.3	Algiers		North Africa
67.11	Bagdad YID Doeberitz DFK Rocky Point (N.I.) WIR		Iraq	365.3 365.5	Frederikstaad Bergen		Norway Norway
67.65	Doeberitz DFK		Germany United States	366,1			Spain
70.17 70.2	Rocky Point (N.J.) WIR Khabarovsk RV15		U.S.S.R.	300.1	Helsinki		Finland
76.0	Paris 8PCR		France	368.1	Bolzano		Italy
79.5	Salisbury ZEA		South Africa	1	Kharkov		U.S.S.R.
81.45			Holland	370.4	Radio L.L. Paris		France
88.3	Utrecht Rugby G6RX		Great Britain	372	Hamburg		Germany
92.31	Doeberitz		Germany	376.4 378	Scottish Regional		Great Britain U.S.S.R.
198.5	Riga Antwerp		Latvia Belgium	380.7			Poland
206 207,3			Belgium	385	Radio Toulouse		France
210	Franchimont Magyazovar Liége Newcastle Warsaw (No. 2)		Hungary	385	Stalino		France U.S.S.R. U.S.S.R.
210.1	Liége		Belgium	388.5	Archangel		U.S.S.R.
211.3	Newcastle		Great Britain	389.6	Frankfurt		Germany
214.2	Warsaw (No. 2)		Poland	394	Bucharest		Roumania
214.3	Aberdeen		Great Britain	398.9	Midland Regional		Great Britain Switzerland
215.6	Brussels (Conference)		Belgium Germany	403 408	Söttens	l'	Poland
217	Königsberg		Austria	411	Madrid (EAJ5)		Spain
218 219,6	Salzburg Binche		Belgium		Athlone		Irish Free Sta
220	Béziers		France	413	Dublin		Irish Free Sta
224	Cork		Irish Free State	416	Radio Maroc		North Africa
224 225.2	Fécamp		France	419	Berlin		Germany
227.4	Flensburg		Germany	423.4	Madrid (Esplaña) Madrid EAJ7		Spain
231.1			Belgium	424.3	Polgrade		Spain Yugoslavia
230.6	Malmö		Sweden	429.8 435.4	Belgrade		Sweden
232.2	Kiel		Germany Poland	441.2	Rome		Italy
233.4 235.5	** 1 . 1		Norway	447.1	Rome Paris PTT		France
235.3	Bordeaux-Sud-Ouest		France	449.4	Odessa		France U.S.S.R.
237.2	Nimes		France	(	Danzig		Danzig
239	Nürnberg		Germany	453.2 <	Klagenfurt		Austria
240.6	Stavanger		Norway		Porsgrund		Norway
241.3	Liége Experimental		Belgium	456.6	San Sebastian		Spain
242	Belfast		Ireland	459.4	Beromuenster		Switzerland Estonia
244.1	Radio Schaerbeek		Switzerland Belgium	465.8	Tartu Lyons PTT Langenberg		France
245.9			Austria	472,4	Lyons PTT		Germany
243.9	73		Switzerland	476	Sebastopol		U.S.S.R.
247.7	Trieste		Italy	480	North Regional		Great Britain
247.7 249.6	Prague (No. 2)		Czechoslovakia	488.6	Prague		Czechoslovak
249.8	Juan-les-Pins		France	495.9	Trondheim		Norway
252.9	Barcelona EAII5	3	Spain	500.8	Florence		Italy U.S.S.R.
253.1 255	Gleiwitz Toulouse PTT		Germany	502.4	Nini Novgorod		U.S.S.R. U.S.S.R.
255	Toulouse PTT		France	508.5	Astrahkan Brussels No. 1		Belgium
256.7	Hörby Frankfurt		Sweden	509 518			Austria
259.3			Germany Great Britain	525.4			Latvia
261.6			Czechoslovakia	527	Palermo		Italy
263.8 265.4	Moravska Ostrava Lille		France	533	Munich		Germany
266.8	Valencia		Spain	542	Munich Sundsvall		Sweden
267.9	Bremen		Germany	550	budapest		Hungary
269.4	Bari		Italy	559.7	Kaiserslautern		Germany
270.9	Rennes		France	1			Germany
271.9	Cointe-Liege		Belgium	564	Wilno		Poland Germany
273.6	Turin		Italy	564.9 571.2			Germany
276.5	Heilsberg		Germany Czechoslovakia	569.3			France
279.3 281	Bratislava		Denmark	574.7	Grenoble		Yugoslavia
282.2	Copenhagen		Portugal	675	Ouza		Yugoslavia U.S.S.R. U.S.S.R.
202.2	Berlin		Germany	720	Moscow PIT		U.S.S.R.
283.6	Berlin Magdeburg.		Germany	748	Ostersund		Sweden
	Stettin		Germany	760			Switzerland
286			France	824.2	Sverdlovsk		U.S.S.R. U.S.S.R.
286.3	Radio Lyons		France	849	Rostov (Don) Saratov		U.S.S.R.
	Bournemouth Scottish National		Great Britain Great Britain	882 937.5			U.S.S.R.
288.5 ≺	Scottish National		Great Britain	967.7	Alma Ata		U.S.S.R.
	Swansea		Great Britain	1,000	Moscow (Trades Union) .		U.S.S.R.
201	Viipuri		Finland	1.035	INICY		U.S.S.R U.S.S.R
291	Tampere		Finland	1,048.2	Tiflis		U.S.S.K
293	1 Lanina		France	1,071.4	Scheveningen-Haven Oslo		Holland Norway
293.7	Limoges PTT		Czechoslovaki a Holland	1,003	Oslo		U.S.S.R.
296.1 298.8	Hilversum Tallinn	· · · · · · · · · · · · · · · · · · ·	Esthonia	1,106 1,116	Moscow (Popoff)		U.S.S.R.
301.5	North National		Great Britain	1,153.8	Kalundborg		Denmark
304.9	Bordeaux P'l"1"		France	1,171.5	Taschkent		U.S.S.R.
306.8	Zagreb		Yugoslavia	1,200 {	Reykjavik		Iceland
307.1	Falun		Sweden		Istanbul		Turkey Sweden
311.1	Cardiff		Great Britain	1,229.5	Boden Vienna (tests)		Austria
309.9	Radio Vitus		France Italy	1,260	Vienna (tests) Novosibirsk		Austria U.S.S.R.
312.8	Genoa Cracow		Poland	1,275	Luxemburg.		Luxemburg
315	Marseilles		France	11.304	Moscow		Luxemburg U.S.S.R.
	Naples		Italy	1.348	Motala	1	Sweden U.S.S.R.
318.8	Sofia		Bulgaria	1,380	Novosibirsh		U.S.S.R.
319.7	Dresden		Germany	1,411.8	Warsaw		Poland
321.9	Göteborg		Sweden	1,445.7	Paris (Eiffel Tower)		France U.S.S.R.
325	Breslau Poste Parisien		Germany	1,481	Moscow (Komintern)		Turkey
328.2	Poste Parisien		France	1,538	Ankara Daventry National.		Turkey Great Britain U.S.S.R.
331.4	Milan		Italy	1,554.4	Daventry National.		USSR
335	Poznan		Poland Belgium	1,635	Irkutsk Königswusterhausen		Germany
338.2	Brussels (No. 2)		Czechoslovakia	1,725	Radio Paris.		France
342.1 345.2	Brno		France	1,796	Lahti		Finland
345.2	Barcelona EAJI		Spain	1.875	Huizen		Holland
351	Leningrad	k .	U.S.S.R.	1,935	Kaunas		Lithuania
352.1	Graz		Austria	2.525	Königswusterhausen .		Germany
	- 1 T		Great Britain	2,650 2,900			France
355.8	Mühlacker		Germany	2,030			Germany



OSRAM 2-V LVES WIT electron

efficiency of any Battery valve filament in the world.

#### CHOICE OF EFFICIENCY SCREEN GRID VALVES

#### OSRAM S.22

The high slope Screen Grid valve for extremely sensitive reception and increased range in screened coil sets. Slope 1.75 m.a./v. 200,000 ohms. Impedance Price 16/6

#### OSRAM S.21

The sensitive, non-microphonic Screen Grid valve for stable and efficient H.F. Amplification in any screen grid set, and for Detection.

Slope Impedance

1.1 m.a./v. 200,00 ohms.

1.25 m.a./v.

Price 16/6

#### OSRAM VS. 2

The new Variable mu Battery Screen Grid valve which requires only a 9-volt grid bias battery for effective and distortionless volume control.

> Max. Slope Price 16/6

MADEIN ENGLAND SOLD BY ALL WIRELESS DEALERS


For full technical information WRITE for OSRAM Wireless Guide Post free on request.

**CLOSE MESH SCREEN** AND PLATE ANODE FOR LOW CAPACITY AND HIGH EFFECTIVE AMPLIFICATION. RIGID

Construction for

Reliable Control.

Advt. of The General Electric Co., Ltd., Magnet House, Kingsway, London, W.C.2.



## ENTIRELY MODERN ENTIRELY EFFICIENT

Philomel is just the set for MRS. LISTENER. The neat, modernistic cabinet, the simple controls, closely grouped for easy tuning-have an irresistible appeal for the ladies; especially when combined with such complete portability as in Philomel.

Nor is MR. LISTENER neglected. An output of 2.5 watts is fed to a supersensitive moving-coil speaker, giving an ample reserve of power.

Square topped tuning gives a high degree of selectivity and enables the utmost advantage to be taken of the amazing sensitivity.

Self-contained aerial is standard and models are supplied for A.C. or D.C.

Standard Colours are: Black and Chromium. Green and Chromium. Scarlet and Chromium Other colours available to special order. Prices A.C. or D.C. 17 Guineas complete. H.P. Terms available.

SEND NOW FOR BROCHURE IN FULL COLOUR



announcement of

PHILOMEL RADIO EQUIPMENT CO.

Philomel Works, Dover Road, Slough Trading Estate, Slough Telephone : Slough 0348

Specified for the Wireless Magazine" "SEVENTY-SEVEN SUPER" this handsome



CHAS. A. OSBORN (W. M.)

THE REGENT WORKS, ARLINGTON STREET LONDON, N.1. Telephone Clerkenwell 5095. And at 21 Essex Road, Islington, N.1. (2 minutes from Essex Road Tube Station). Telephone Clerkenwell 5634. ODEL No. 234. Beautiful Queen Anne stell Queen Anne phone Cablinet, beath of the phone Cablinet, beath of the phone Cablinet, and the phone Cablinet, and the phone Cablinet, and the phone Cablinet, and the phone phone motor and largest H.T. and L.T. batteries made. Storage for 35 Records each side of set. If you desire larger panel space, this Cablinet takes panel 27 in. long by omitting Records Storage.

Records Storage.

PRICES
Nachined ready to assemble,
Oak, 23 10s. Mabogany,
23 15s.; Walnut, 24 10s.
Assembled Ready to Polish,
Oak, 24 10s.; Mahogany,
24 15s.; Walnut, 25 10s.
Assembled and Polished, Oak,
25 10s.; Walnut, 27 5s.
Walnut, 27 5s.
All Models Carriage Paid.

OS BOEN SUPER
ACOUSTIC BAFFLE
BOARD. Prevents 90
per cent, of speaker worry.
Guaranteed to vibration
even when attached to
powerful Moving-col. Any
size hole cut FREK.
18 by 18, 3s.; 24 by 24,
5s.; 30 by 38, 8s.; 36 by 36, Send for Free Sample

THE TYPE 462 2/3 ON-OFF **SWITCH** for the SEVENTY SEVEN SUPER GEO. BECKER, LTD., Ampere Works, Wembley, Middx. Telephone: Wembley 3737.

#### Simpson's Electric Turntab

Only 2½ in. deep. Sizes 10 in. and 12 in. 50 Cycles, 100/150 and 200/250 volts A.C.

Fits any Gramophone.
Costs less than | d. per week.
Correct speed of 78 revs. per

minute.
Nothing to go wrong.
Anyone can fit it.

" goes by itself "

phone invention of the age—a gramophone turntable that goes by Itself." In a few minutes you can convert an ordinary gramophone into an automatic electric one. It takes little longer, following the simple instructions supplied, to convert your present Radio Set into a Super Radio-gram. The total cost is only


only

It lasts a lifetime with no additional cost. Ask your Dealer for illustrated leaflet and demonstration.

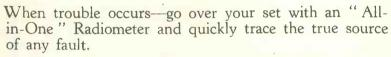
SIMPSON'S ELECTRICALS LTD.. GRANGE ROAD - LEYTON - E.10.

Speedy replies result from mentioning "Wireless Magazine"

#### WHAT'S THE T ROUBLE



tell at a glance!



Wherever it may be—circuit, valves, batteries, transformer, or other components—an "All-in-One" Radiometer gets to the root of the matter and registers it at once.

There is no other instrument like it—it is as essential to the radio user as a stethoscope is to the doctor. Ask to see it demonstrated at your radio dealer's or electrician's.

If any difficulty, send P.O. to

PIFCO, LTD., High St., MANCHESTER

Stand rd Model
"All-in-One" Radiometer
for Baltery Sels only, as
shown here. Price

De Luxe Model
For Battery Sets, Electric
Receivers and Mains
Units.

Price



ommon-Keg.

R=6000 C

VOLTS

R+200Ω

FETTER LANE'S Review of Catalogues

#### SEND TO US FOR THESE CATALOGUES!

Here we review the newest booklets and folders issued by six manufacturers. If you want copies of any or all of them just cut out this coupon and send it to us. We will see that you get all the literature you desire.

Just indicate the numbers (seen at the end of each paragraph) of the catalogues you want below.

My name and address are:-

Send this coupon in an unsealed envelope, bearing 1/3d. stamp, to "Catalogue Service," WIRELESS MAGAZINE, 58/61Fetter Lane, E.C.4. Valid till Dec. 31

#### MORE THAN AN ECHO OF **EKCO**

R. COLE'S latest book is cer-VI tainly more than an echo of Ekco. It is a very material, bulky, and informative 28-page booklet. It is more than an echo-it is a veritable counterblast to those who decry mains operation.

It covers everything from the new Ekco all-electric radiograms to consolettes and ordinary mains units for power supply. If you contemplate using the mains in any shape or fashion; if you want a new hightension unit or a five-valve mainsdriven super-het; if you want practically anything of a mains-energised nature, you will find it in this book.

It is a proper art production and you should take advantage of this opportunity of getting a copy free and post free. 291

#### THE BOOK OF THE RECTATONE

THEN you come to think of it, tone control has been one of the biggest improvements in radio this year. It has made an immense difference to the pleasure of foreignstation reception and it has enabled good tone to be obtained from indifferent receivers.

And yet there are still folk who don't know how easy it is to control the tone. To these ignoramuses (pardon the Latin), I must introduce "The Book of the Rectatone," which tells you just how, why, when, where, and in what fashion you can change the tone of your set.

The Rectatone, of course, is the extremely useful tone-control transformer introduced by Varley a few months ago. The book tells you so much about tone control that I have no need to do any trumpet blowing myself.

#### FROM GADGETS TO COILS

MUST say I am all in favour of these compact little catalogues which make for easy reference to a very wide range of parts. Take the new Wearite book, for example, copies of which you can get free through my catalogue service.

It starts off with the latest superhet coils, delves into Binowave and dual-range coils, encircles rheostats and volume controls, winds a tortuous path through a wide range of resistances and high-frequency chokes, jumps lightly over a number of smaller parts like switches and valve holders, and makes a playful bagatelle with a miscellany of earth tubes, coil formers, switch knobs, and whatnots.

The information on all these parts is compressed into a tidy 16-page catalogue, so that you have the "lowdown" on a number of components in a handy and easily referenced fashion. The catalogue is well worth getting. 293

#### G.E.C. GENERALITIES

HE new G.E.C. folder will interest you, I am sure. No matter whether you want to tackle technical details of the new Gecophone all-mains sets, or whether you want to consider buying a humble loud-speaker chassis, you will find in the Gecophone folder all the "dope" you need.

Pride of place, of course, is given to the Viking and Gala models, which are fitted with an automatic station index, but I feel that in view of superhet popularity the new Gecophone A.C.-operated super-het is going to be a favourite also.

It has band-pass tuning and variable-mu valves in the intermediatefrequency stages, also band-pass coupling. For the really keen man there is the all-wave super-het which goes down to 13 metres. This is the sort of outfit guaranteed to appeal to our friends in the Dominions.

294

#### MAKING THE MOST OF THE MAINS

HE new Heavberd catalogue really does tell you how to make the most of the mains supply. It is, strictly speaking, not a catalogue at all in the accepted sense of the word, as it is really a book of handy circuits, specifications, and all manner of details of mains units for every set job.

Heavberd specialise in kits for the home construction of mains units and the circuits relate to these simple-tobuild units which can be made up with Heayberd kits for high-tension supply, for low-tension charging, trickle charging, and so on.

The booklet gives details of fault tracking in mains apparatus and also describes some handy mains parts which you can use in your own units. Altogether a very handy publication for the mains user.

295

#### THIS AUTOMATIC TUNING **BUSINESS**

ETAVOX started the idea of automatic tuning. Press the button—there's your station! The automatic device on the new Zetavox receivers is set for the nine stations best received. That only takes a few minutes and then all that any member of the family has to do is to push the appropriate button to hear any particular station.

It is a novel idea and if you want to see just how it works and to what styles of receiver it is fitted, then write through my free catalogue service for the Zetavox booklet. Zetavox also have an automatic volume control in the super-hets. 296

## RADIO & RECORDS

## INCREASED VOGUE OF THE "TWO IN ONE" INSTRUMENT

#### Wireless and Gramophone Combined

Very day more homes are being won over to the radio-gramophone. Many have wanted wireless, and yet been reluctant to do without the same quality of reproduction for records. In the radio-gramophone they have both, it is the best thing of all for modern records, because it gives electrical reproduction of electrical recording.

Never before has it been possible to get the best out of your records. With this instrument a choice is offered of the world's finest broadcast programmes or a concert of one's own choosing. All at a price very little higher than that of an ordinary wireless set. One switch controls long and

medium wave wireless, and the gramophone too.



Ready to play, records or radio

### First Records of New B.B.C. Symphony Orchestra



The issue of the first recordings of the new B. B. C. Symphony Orchestra conducted by Adrian Boult, is an event of outstanding interest to all music lovers. The recording too, is fully worthy of them

Adrian Boult —displaying in point (Photo' Sasha,' London) of fact, a beauty of tone and a realism, which will prove to be something entirely new in the experience of gramophone enthusiasts.

Symphony No. 8 in F Major, Op. 93 (Beethoven) DB1764-6, 6/- each Funeral March—(Chopin, arr. Elgar.) DB1722, 6/-. The new B.B.C. Symphony Orchestra, conducted by Adrian Boult.

The Gramophone Co., Ltd., London, W. 1.

## "TRUE TO LIFE" TONAL QUALITY

One of the most deservedly popular radio-gramophones to-day—one which has, in fact, created a vogue of its own—is the "His Master's Voice" Transportable Radiogram, priced at 25 guineas, or by Hire Purchase. It is a four-valve (including rectifier) wireless set, capable of giving a great variety of programmes, with a tonal quality absolutely 'true to life' on radio and records. To help in the attaining of such a high standard of performance, only the finest valves would do—hence the use of Marconi Valves.

### Noel Coward Himself — in Words and Music"

Only Noel Coward, playwright and composer, can deal so frequently and freely with sentiment without once becoming "sentimental"; and only Noel Coward, actor and singer, can "put over" his own delicious and piquant numbers with all their delicate shades of wistful sentiment and gentle irony. He has never done a more brilliant piece of satire than "Mad Dogs and Englishmen."

Let's say goodbye—Mad Dogs and Englishmen. Noel Coward B4269,2/6 The Party's over now— Something to do with Spring. Noel Coward. B4270, 2/6 "Words and Music" Medley. Raie da Costa.



\*\*Words and Music" Se- (Photo Dorolly Wilding: lection. New Mayfair Orchestra C2463, 4/Mad about the boy — The Younger Generation. Ray Noble and His New Mayfair Orchestra B6238, 2/6

#### Famous Tenor delays homeward dash to U.S.A. to make these records

RICHARD CROOKS' FIRST ENGLISH RECORDING



Richard Crooks

nhisway back from Switzerland to the United States, Richard Crooks, the New York Metropolitan Opera Star, was prevailed upon by "His Master's Voice" to rearrange his time-table especially in order to make

his first recording in England. Had he not been able to fit in this visit, music lovers in England would have been deprived of some of the finest vocal records ever made. Even then, there was only time to make one master record of each, instead of the usual three. Gipsy Moon—Just to linger in your arms. Richard Crooks DA1283, 4/-

Tell me to-night (Film "Tell me 'o-night")—Only my Song. Richard Crooks DA1284, 4/-

#### AMAZING BOY PRODIGY

Plays Elgar Concerto, conducted by the composer himself!

Recently at the "His Master's Voice" great recording studios at St. John's Wood, there was witnessed a wonderful collaboration of youth and age. The occasion was the recording of the Elgar Violin



the Elgar Violin Yehudi Menuhin Concerto, played by (Photo Alban, Paris) Yehudi Menuhin and conducted by the composer himself. This rendering is now released and undoubtedly offers yet another masterpiece for the collector

of immortal music in recorded form.

Concerto in B Minor, Op. 61. Yehudi
Menuhin and the London Symphony
Orchestra, conducted by Sir Edward
Elgar.

DB1751-6, 6/- each. Album No. 164.
(Prices do not apply in Irish Free State.

## MAKE EVERY SET A



SHORT-WAVE MAGNUM ADAPTOR

Never mind if your present set, or the receiver in the set buyers' guide you are thinking of buying, does not reach the short waves. latest Magnum Short-Wave Adaptor will convert it immediately into an amazingly efficient short-wave set. Suitable for both A.C. Mains and Battery Sets. Price, including coil 40/80 metres, cord and plug, 39/6. Extra Coil, if required, 18/40 metres,

MODEL T .- For sets using British

MODEL T.A.-For sets using Ameri-

can valves.
NOTE.—They are not suitable for sets where a S.G. valve is used as detector.

Send at once for full particulars with a list of short-wave stations and Free Trial Offer.

#### The Latest **STENODE**

SET!

These high-quality instruments are now available Radio-gramophones as and Radio Receivers. A fully descriptive Brochure is now ready and free on application.



### BURNE-JONES & C

"MAGNUM" HOUSE, 296, BOROUGH HIGH ST., LONDON, S.E.I. Telephone: Hop. 6257 & 6258. Scottish Agent: Mr. ROSS WALLACE 54, Gordon St., Glasgow, C.I.

made by Craftsmen for Particular People

THIS HANDSOME NEW

### SBORN

"BUREAUGRAM" CABINET



CHAS. A. OSBORN (Bapt.)

THE REGENT WORKS, ARLINGTON STREET, LONDON, N.1. Telephone Clerkenwell 5095. And at 21 Essex Road, Islington, N.1. (2 minutes from Essex Road Tube Station). Telephone Clerkenwell 5634.

A handsome Radio-Gramophone Cabinet.

3 (b. high. 2 ft. wide.

1 (b. 5 in. dep., accommode-tion for a dep., accommode-tion for a dep., accommode-tion for a dep., accommode-tion for a dep., also a gramophone motor and plek-up and atoms, and a dep., also a gramophone motor and plek-up and atoms of the state of the records. This cabinet is ideal for use with any table model that you wish to convert into a Radiogram. Walnut hodels can be specially finished to match any day, "Witra," or similar sets.

PRICES

MACHINED READY TO
ASSEMBLE
Oak 2: 10s.; Mahogany,
22 15s.; Wahnt, 23 5s.
ASSEMBLED READY TO
POLISH
Oak, 23 5s.; Mahogany,
23 10s.; Wahnti, 24
ASSEMBLED AND
POLISHED
Oak, 24; Mahogany,
24 15s.
Wahnti, 25 15s

Osborn Super Acoustic
Baffle Board prevents 90
per cent. Speaker worry.
Any ske hole cut FEEE.
Guaranteed no vibration,
even when attached to
powerful moving coil.
18 in. by 18 in., 3/-;
30 in. by 30 in., 8/-;
30 in. by 36 in., 11/3.
Carriage Paid U.K.
Send for Free Sample. Carriage Paid U.K. Send for Free Sample.



SHORT-WAVE

"We're Fluxite and Solder, The reliable Famous for Soldering

Known every-where !

Wherever there's Wireless-There you'll find US, We SOLDER ALL CONNEC-TIONS Without any fuss I''

See that Fluxite and Soider are always by you—in the hase, garage, workshop—anywhere where simple, speedy, soldering is needed. They cost so little, but will make scores of everyday articles last years longer! For Pots, Paus, Silver, and Brassware; RADIO; odd jobs in the garage—there's always something useful for Fluxite and Solder to do.

ANOTHER USE FOR FLUXITE
Stores sell Fluxite in tins, 8d.,
1/4 and 2/8.
NEW "JUNIOR" SIZE, 4d. per tin
FLUXITE SOLDERING SET

Simple to use and lasts for years in constant use. Contains special "small-space" soldering from with non-heating metal handle; pocket blow-lamp, Fluxite, Solder, etc.; and full instructions.

COMPLETE, 7/6 or LAMP only 2/6

FLUXITE LTD.,
(Dept. 332)
ROTHERHITHE, S.E.16.

ALL MECHANICS WILL HAVE

IT SIMPLIFIES ALL SOLDERING

There is news in "Wireless Magazine" advertisements

## **CHOSEN FOR** RELIABILITY BY ALL THE LEADING SET **MANUFACTURERS**



Dubilier Condenser Blocks are designed for use in Mains Receivers and Battery Eliminators. They are made in a variety of capacilies and capacity tappings and are tested on voltage of from 500 to 2,000 D.C. Prices range from 4/3.



seek for reliability and consistent performance are the keynotes of these components.

No other condensers have proved so conclusively their unquestionable supremacy, they are manufactured and tested under the most exacting conditions which assures their absolute dependability.

The Dubilier Company were making condensers long before broadcasting began and are thus able to utilise their vast experience, which is second to none, in the manufacture of condensers as they are known to-day. When there is anything new in condenser design you can rely upon the Dubilier Com: pany incorporating this in their products.



Type 670 Moulded Mica Condensers—tested 500 volts -are suitable for 250 volts D.C. workings.

CAPACITY.

.0001'.0003 1/- each

.0005/.002 1/3 each

.005 and .006 1/6 each

.01 2/- each

## WORLD'S FINEST 16 GUINEA SET THE PHILCO 5 VALVE SUPER HET

### What is the backing for PHILCO claims?

#### INTENSE SELECTIVITY

Super heterodyne circuit. Bandpass input filter (mixed type), giving 10 k/c peak separation. Bandpass intermediate frequency circuits (125 k/c). Special H.F. variable-mu pentode. Seven tuned circuits with single-knob control.

#### TREMENDOUS RANGE

All-mains operation (A.C. or D.C. models). Five special Philco high-efficiency valves—including two screen-grids, one variable-mu H.F. pentode, one 3-watt output pentode, one full-wave rectifier.


#### CLEAR NATURAL TONE—ALWAYS

Anode-bend second detector (Philco screen-grid type). Resistance-capacity coupled to Philco output pentode capable of 3-watt undistorted output. Special tone-filter in anode circuit of second detector. Improved Philco energised moving-coil speaker. Mains hum "entirely negligible and could not be heard even when no programme was coming through,"—(Wireless and Gramophone Trader.)

NOWHERE ELSE CAN YOU GET SUCH A SPECIFICATION FOR ONLY (or £3 16s. down and 12 monthly payments of 24s.)

Philco Valves and Replacement Parts are available all over the British Isles.

For full details, and name of nearest dealer, write to



For A.C. or D.C. mains-the Baby Grand

Try out the Philco 5-valve Super het in your own home free (your dealer will fix it for you). Compare Philco's performance with any other set on the market. Remember the set is yours complete for 16 guineas.

Use a Philco Super het as your standard set it is the only set at anywhere near the price that is selective and powerful enough to get every station that is gettable.

And a Complete Range of Receivers and Radiograms from 14 guineas to 65 guineas.

## PHILCO

BALANCED SUPER HETS

PHILCO RADIO AND TELEVISION CORPORATION OF GREAT BRITAIN LTD., I ARGYLL STREET, LONDON, W.C.I.



Get a crowd to sit around a table and place them with their hands on the table top, fingers touching to form a continuous chain

I'M an awful duffer at party games of the "animal, vegetable and mineral" variety, or in any of those social amusements which necessitate brainfag. Maybe its because I enjoy myself so thoroughly that, on the spur of the moment, I can never remember the names of all flowers beginning with "D," or the number of gadgets brought in on a tray.

I never was good at mental arithmetic and I certainly do not shine in mental observation during the festivities of Christmas parties.

#### Brightening Your Christmas Party

Having rid myself of this horrible confession, I feel freer to suggest a few good ideas by which you can brighten your Christmas parties with the aid of radio.

Last year I celebrated the twenty-fifth in a house where everybody believed in spiritualism. We had a party game in which the ghosts of great aunts were summoned to do a bit of table rapping, and reedy voices were heard making prophetic utterances in the darkness.

Everybody was most frightfully impressed until a gigantic leg pull was revealed and a loud-speaker hidden underneath the table showed that the spirits were distinctly earthbound, even if the voices sounded ethereal!

Radio can be put to many amusing uses at Christmastide and in this article KENNETH ULLYETT explains a few of the tricks that can be worked without a great deal of trouble or preparation. The ingenious constructor will be able to evolve other tricks on his own account. Although it is so universal, radio is still full of mystery for the average man and woman-a factor that makes for the success of any radio "juggle" you like to try on them!

It was such a good hoax that I decided henceforth not to vent my inferiority complex again in the form of guessing competitions or party mental arithmetic. The use of a simple radio hoax calls for no concentration and produces far more mirth.

#### Whether You Are Guest or Host

Just what you do in the way of invoking the aid of radio in party games depends on whether you are guest or host.

People look most ridiculous at party times when they realise they have been spoofed and if you practice too much of this sort of thing on a host you are fairly sure not to get another of those dainty gilt-edged R.S.V.P. cards, whereas if you are throwing a party you can safely put your guests in their places by trying a few radio tricks

on them!

This spirit business, for instance; you can either make it serious or a skit. If we were still living in Victorian times you could make it the subject of a pleasant family lecture on the possibilities of high-frequency conductivity of the human body . . . but no, on second thoughts no, not at Christmas time!

If you want to make a few spoof spooks, get a crowd to sit around a table (it must be a round table for spirits never rap on a square one!) and place them with their

#### RADIO "JUGGLES" FOR CHRISTMAS—Cont.

hands on the table top, fingers touching to form a continuous chain.

Let the leader explain in as serious a voice as he can muster (after nuts and wine) that the voices of the spirits will be heard through the wireless set's loud-speaker if everybody sits close and does not break the finger chain.

#### Good Effect If Worked Properly

If you work this trick properly the effect is rather good. Everybody sits tight while the lights go out and, provided that the table group sit with their fingers touching, the loud-speaker utters gutteral sounds which, especially

at Christmas time, it is feasible to imagine to be spirit voices.

One of the party is bound to get curious and see what happens when he (or more generally she) breaks the finger chain.

The ghost voices stop at

Feeling very guilty, the breaker of the chain makes contact again and up come the spirit voices as before.

Difficult? Not on your life, not to the radio expert of the family! He (the guilty lad) sits in the chain with his hand making contact with a short bit of wire running to the aerial terminal of the set, the ordinary aerial being disconnected. He has previously tuned-in a foreign station.

With any luck the station will still be receivable while there is a goodly chain of people making an aerial capacity, but it will fade out if the human aerial wire is broken.

#### Good Spook

It makes quite a good spoof spook trick. I am afraid it isn't easy to arrange for tambourines to bang and phosphorescent trumpets to

jump up and down—but you can't do everything with the wireless!

If you want to make the spook trick appear more genuine you can put a loud-speaker under the table or hide it in a lampshade. You can wire it up to a microphone and dry battery (or to a pair of headphones or loud-speaker used as a microphone) in another room.

You can get a confederate to make appropriate ghost-like remarks in reply to the questions put by the folk around the table.

It's a good trick—but you will probably become most unpopular and find, on retiring, that other spirits have put hairbrushes in your bed or sewn up your pyjamas!

A Thought-reading "Juggle"

There is a good thought-reading "juggle" you can try. It is only a spoof, of course; I have never yet seen genuine thought-reading done at a Christmas party. The spoofing in this case is done with the loud-speaker. I am afraid that conscientious people will call it sneaking.

What happens is just this. The thought-reader of the party, who by repute is credited with supernatural powers of observation, goes out of the room to go in a trance, mutter incantations, foam at the mouth or something of

that kind-you know the kind of thing.

Meanwhile, the audience in the room decide on an object which the thought-reader has to locate, or they select a card from a pack, which is afterwards shuffled. Back comes the supernatural one, duly in his trance, and after much mystic performance asks to be blindfolded.

Without a word being said, he picks up the chosen object or card. Everybody gasps with amazement and there is really no need why you should give the secret away—unless somebody happens to trip over that guilty-looking piece of flex which runs from the wireless set out to the room where the supernatural one went to work himself into a trance!

If somebody does tread on that wire, the horrid truth will out. Everybody will then know that long before the supernatural one suggested foaming at the mouth the loud-speaker was disconnected from the set and hooked up to the pick-up terminals of the set.



Back comes the supernatural one, duly in his trance, and after much mystic performance asks to be blindfolded

#### Listening-in

Closer examination shows that the set has its output

terminals connected through the flex to a pair of headphones or another loud-speaker in the next room. Thus is the supernatural one uncloaked, for while the audience was deciding whether they wanted diamonds or clubs, the supernatural one was listening-in to the conversation!

A nasty, sneaking sort of game; but it doesn't need any mental effort and so you may like it better than "animal,

mineral or vegetable."

If the extension wires are discovered, you can make a good number of other uses for them. There are literally dozens of guessing games which radio enters into, and the extension wires and microphone in the next room are handy.

#### WIRELESS WILL KEEP THE PARTY GOING!

One of the best radio games is play-producing. It gives the party a chance to get one back on the B.B.C.—not a very charitable thought for Christmas, but one which keeps guests cheerful!

Get all the members of your party with selfclaimed artistic talent to try their hand at imitating the noises in radio plays. Get each one in turn to act before the microphone in the next room—the main body of the party acting as judges.

#### "Effects" You Can Tackle

Coconut shells banged together for horses' hoofs, a large brush rubbed to imitate the sound of waves breaking up on the shores, knives jangled to sound like a fierce battle—these are only a few of the "effects" you can tackle. You can make a competition out of this game—the best "effects" creator winning on points, as it were!

If you have radiogram equipment, you can extend the idea to full programme producing. Switch in gramophone records where necessary, and superimpose your "effects." All you need is a potentiometer fader control between the microphone and the gramophone pick-up.

#### A Wireless Guessing Game

One of the many guessing games you can play with a wireless set (and one which doesn't mean disconnecting any of the wires) is to switch it rapidly on and off for word-forming. Get the company to make rapid pencil notes of the snatches of words and phrases caught before the low-tension switch is flicked off.


Small prizes can be given for the best sentences made up from these phrases. Alternatively, you can put paper over the tuning-dial readings, and prizes can be given for station-spotting.

Let the competitors tune-in before the on-off switch is touched. Prizes can be given for the best attempts to tune-in any special station, or the most distant station.



FISHING FOR PENNIES IN THE ELECTRIC BUCKET

A thoroughly cruel trick, which is nevertheless great fun to play on
somebody else, is penny fishing. The ignorami of the party are introduced
one by one to a bucket of water with a penny at the bottom of it



A CHANCE FOR RADIO PLAYWRIGHTS!
Get all the members of your party with self-claimed artistic talent to
fry their hand at imitating the noises in radio plays . . . coconut shells
banged together for horses' hoofs

A thoroughly cruel trick, which is nevertheless great fun to play on somebody else, is penny fishing. The ignorami of the party are introduced one by one to a bucket of water with a penny at the bottom of it.

There is a fat prize for the bold fisher who succeeds in hooking the penny by the simple expedient of plunging a hand and bare arm into the water.

#### Not Only A Trick-But A Kick

It would be easy if the game not only had a trick, but a kick in it. The fisher has to hold a piece of wire in his disengaged hand, or, if you want to make the trick still more crafty, he can be given a "helping hand" by a confederate who presses a piece of wire into the palm of the fisher's hand.

Therein lies the trick, and the kick. As the fisher touches the water he completes the output circuit of a high-tension battery or of a small medical coil and gets the shock he deserves for his lack of temerity.

The weak ones may flinch, but some horny-skinned individual is sure to succeed in grabbing the penny. He can keep it! It will have been fairly won!

#### Don't Let Them Tinker

You will be a wise set owner if you keep off Christmas games which give all your guests a chance to tinker with the set. It never pays, because there is nothing worse than finding on Boxing Day morning that some coon muddled the wires in the height of his hilarity and has totally lost all the emission of the valves; hence no more radio at Christmas, until the radio shops open after the holiday—a long time to wait.

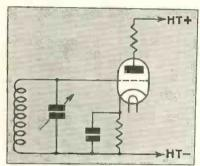
There *are* all kinds of games you can play with a radio set which gives the merrymakers a chance to tinker with the knobs; it's great fun for the tinkerers, but it works out rather expensively in reaction condensers and wave-change switches!

## Anode Bend Leaky Grid?

RID rectification, more par-I ticularly the type known as power-grid rectification, has become extremely popular within the last few years owing to the fact that, with the proper choice of condenser and leak, and with a reasonably strong signal, the rectification is practically linear.

#### Obeying A Square Law

The anode-bend rectifier, on the other hand, obeys a square law, sy that the low-frequency output is proportional to the square of the input, which introduces distortion.



1.—Typical circuit for an anode-bend system for A.C. working

On a strong signal it is possible to sweep right over the curved portion of the characteristic and obtain more or less linear rectification for the top portion of the wave, but this is not entirely satisfactory, requiring besides other things that the bias shall be adjusted differently for weak and strong signals.

#### For Better Quality

Consequently, despite the increased losses which result from the use of grid rectification, this method has been employed in the interests of better quality. With A.C. working, however, it is now possible to obtain linear rectification with the anode-bend system, and the method is gaining favour for that reason.

A typical circuit is shown in Fig. 1, from which it will be seen that the necessary bias is obtained by inserting a resistance in the cathode lead so that the anode current flowing through this resistance develops a voltage sufficient for the purpose.

The actual value of voltage required is 2 to 3 volts in the ordinary course of events, but since the anode current with no signal is very small. probably in the neighbourhood of .1 milliampere, this resistance has to be 20,000 to 30,000 ohms.

With such an arrangement, therefore, the valve is working practically at the bottom of the curved portion of the characteristic shown in Fig. 2. When a signal arrives a positive voltage causes the anode current to increase, while a negative voltage causes very little decrease owing to the fact that the current is already nearly zero. The result is an increase in the average anode

Ordinarily, with a constant bias, the increase in current is proportional to the square of the applied voltage, as already explained, but with the circuit shown the increased anode current flows through the biassing resistance and increases the bias.

Consequently the effective increase in anode current is not as great as it would otherwise be.

This has only a slight effect on weak signals, but becomes increasingly operative as the signal strength increases, with the result, that the change in anode current tends to be almost directly proportional to the applied voltage.

By suitable choice of anode resistance and the other constants in the circuit, exact linearity can be obtained and the rectifier operates in a distortionless manner.

The anode-bend rectifier has a further advantage that it is not liable to sudden failure to rectify if the signal is too strong. The grid rectifier, on the other hand, will not handle more than a certain limited signal strength. Beyond this point the rectification falls off very rapidly, and this gives rise to double-hump J. H. R. tuning.

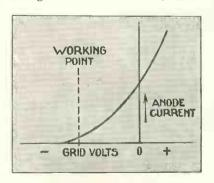


Fig. 2.—Typical characteristic valve curve, showing position for anode-bend working

## The Pentode

#### Detector

disadvantages of ordinary three-electrode detector used as a grid rectifier are well known. Briefly they are a liability to overload fairly easily and the introduction of losses into the tuning circuit just preceding the valve.

In consequence of this the circuit cannot develop its full power nor be as selective as it would be by

itself.

#### Use of Screen-grids

For this reason the screen-grid valve is often used in place of the ordinary triode. For battery sets, however, this has several disadvantages, and the use of the pentode in place of the screen-grid is worth serious consideration.

As an anode-bend detector the screen-grid is not suitable in battery sets, and as a grid detector it over-

loads much too rapidly.

The pentode, on the other hand, used as a grid detector, will give as good signal-handling characteristics as the ordinary triode, and yet it will give very much more low-frequency

#### Increased Amplification


Apart from the increased amplification which a pentode will givemeasurements show that the lowfrequency output for a given signal is between two and three times as great for a pentode as for an ordinary triode—the screening between anode and control grid is sufficiently good in the case of the pentode to reduce the capacity feedback inside the valve very considerably.

The pentode is used in the same way as an ordinary valve, and about 60 volts should be placed on the screening grid instead of the full hightension as is usual when the valve is used for output purposes.

Also, owing to the increased amplification, the filtering in the anode circuit must be slightly better than otherwise high-frequency energy gets through into the low-

frequency stages.

This effect may be minimised by the use of an efficient high-frequency choke and by parallel-feeding the low-frequency transformer. J. H. R.



## Christmas Time Is Buying Time!

A T Christmas time many people begin to look round for a new set. This is, therefore, the very best time for the appearance of a set buyer's guide. It will appeal to all those who want to choose a new set for themselves—and it will also prove of great utility to all those constructors who are called upon by their non-technical friends for expert advice.

Remember, Christmas time is buying time!

As a result of the publication of this special guide the choice of a new receiver will be greatly simplified for many buyers. A great many of them will be newcomers to radio altogether. It is for their benefit that we make the special offer outlined on Page Nine.

We hope that everybody who buys a set as a result of consulting this supplement will apply for a free copy of "The How and Why of Radio." There is no competition and the offer is quite straightforward in every way. All

applications, of course, must be made on the form that appears on page 560.

In these pages the reader will find a very complete article explaining all that should be known before a set is bought. In the tables are details of over 300 different receivers made by nearly seventy manufacturers. There are nearly forty illustrations of representative types of sets—and a directory of brand names and makers' names and addresses for the benefit of those who want more detailed information about any particular model.

With the help of the footnotes and the special notes on page Sixteen even the completely non-technical reader should not have any trouble about picking out the particular types of sets in which he happens to be interested.

While every care has been taken to ensure the accuracy of the information contained in this supplement the Editor cannot take responsibility for any omissions or errors.

## All You Need to Know Before You Buy A Set

In this special article by the "Wireless Magazine" Set Selection Bureau (full details of which appear on page 599) are explained all those points that the prospective buyer should know before finally deciding on a particular model. If you have never had a radio set before, you should read these notes carefully before buying one

OR nearly three years we of the Set Selection Bureau have been conducting a service to readers that is assuredly unique. We have, in this period, helped hundreds of non-technical listeners to choose the right sets for their requirements. Our unbiased advice has come to be regarded as a safe anchor of the perplexed set-buyer against the crosscurrents of local-dealer interests.

#### Our Shop Window

Our shop window is the whole of the radio trade, with its hundreds of sets in dozens of types. Our job is first to test these sets to see that they conform with modern requirements and then, providing they come up to our standard, they are recommended to readers whose requirements they seem to us to meet.

Every month, on the first page of the feature called "We Test Before You Buy," you will find a small panel in which are set out five leading questions framed to give us essential clues to your requirements.

#### Analysing the Questions

Let us analyse these questions and see just what they imply.

The maximum price. Is this for the complete installation or for the bare set?

Of course, in the end all technical considerations must bow to the question of price. What we are getting at in this question is rather more than that. We are implying that a wireless set is not of necessity a complete installation.

The price of the set itself may sometimes be less than the "extras" needed to make the set give actual reception.

Admittedly this is not so true this year as in the immediate past. The reason is that for the first time in wireless history we seem to have standardised on a type of set that is very nearly a complete installation, whereas in previous years there have been many sets that needed not only aerial and earth, but externals such as loud-speakers and batteries.

This year the table-cabinet set is the standard type. In it we now find the set chassis (basic instrument), the loud-speaker and batteries or equipment for getting the power supplies from the electric-light mains.

"Bare" sets are indeed the exception now. They are still available as "kits" for homeassembly, but among the factorybuilt sets there are hardly any that have not a self-contained loudspeaker.

Still, even when you have a set that includes the valve chassis, the loud-speaker and the power supply, you cannot obtain wireless programmes until you have installed an aerial and an earth. This aspect will be dealt with later.

Where will the set be used? That is our second question. By this we do not mean you to distinguish between the dining-room and the

attic, as some readers have, perhaps with some justice, imagined. We mean in what locality will the set be used. That is rather important.

be used. That is rather important. If you propose to install a set within hailing distance of Brookman's Park, or any other B.B.C. regional station for that matter, you will need a much more selective set than for, say, the middle of Devonshire.

#### What Selectivity Means

Selectivity in a set is its ability to separate one station from its neighbours in the wavelength range. This is a much more difficult task when you live near a broadcasting station than, say, fifty miles from the nearest.

Moreover, the question of locality has to be answered to enable us to gauge how powerful a set will be needed to give you the desired range of programmes.

#### Aims in Reception

Which brings us to the third of our questions: What particular stations are needed? This question has, we admit, tended to imply to some readers that any given group of stations can be obtained provided a suitable set is purchased. We retain the question because it enables us to gain some idea of your general aims in reception.

We know, though you may not realise it, that no set on earth will



One of the most attractive sets on the market is the Pye model Q, a four-valve screen-grid battery receiver



The Standard model 330, a three-valve band-pass receiver for A.C. mains working

bring in a given list of stations when required. The ether is the master of the situation.

Stations more than 100 miles away come to you fortuitously. They were never intended to reach your set. Get that quite clear at the start. You may log twenty or even fifty stations on a fine night. That does not prove foreign stations are reliable, nor that modern sets have overcome natural limitations of the ether.

#### Outside the Service Area

It merely proves that you are enjoying a condition of the ether that permits, for the darker months of the year, a measure of entertainment value to be obtained from stations far outside the service areas for which they were erected.

We are not decrying distant listening. It is the basis of entertainment for thousands of set owners who have no use for local programmes, or who prefer a good mixture of the home and foreign programmes. What we are insisting upon is that foreign-station reception is really accidental, and not a part of the programme propagator's scheme of programme service.

#### A Typical Example

The new Leipsig station, as a typical example of what we are driving at, is coming over at such strength just now (early November) that in London it is more loudly heard on a three-valver than is the Midland Regional station. Yet the station manager of Leipsig is not catering for you—he is much too busy thinking about his German audience within the recognised service area of Leipsig station. And that area has not more than a 100 miles radius.

So do not laboriously compile a list of stations and expect that you will, on the set we recommend, get them just when you want them. No set will do that. But the more powerful the set the more easily you will be able to take advantage of good conditions in the ether.

#### If Conditions are Bad

If these conditions are bad the most powerful set in the world will not enable you to enjoy the foreign programme. In fact, very often the more powerful the set the worse is the reception, because the great amplification in the set tends to

accentuate the badness of the conditions.

Let us get the right idea about the relative abilities of sets. The small set, with its two or three valves, will bring in many of the foreign stations that are worth hearing provided conditions are good, the aerial and the earth system efficient, and the operator is fairly expert.

What, then, is the advantage of the bigger set, with its four, five, or even ten valves? There are many real advantages, but they are not crystallised in terms of a greatly increased station log. What the small set will do the big set does much better—with less personal trouble, and with almost any sort of aerial.

Most of the superiority of the big set lies in its increased highfrequency amplification. This means easier operation, since the set is working well within its capabilities and does not need critical control. Further, the great amplification does



A detector and two low-frequency stages are utilised in the Regentone "straight" three-valver, an A.C. set

away with the need for efficiency in the aerial and earth system. All that is lost in a poor aerial can now be made up by the amplification.


Another way in which the big set with its many valves beats the little two- and three-valver is in the larger power output valve, which means greater volume without distortion. This advantage is one we do not set too much store on, because there is a limit to the volume an ordinary household can stand.

We have digressed a little from the question in hand, which has to do with the number of stations you want. Take it that stations to-day come in with sufficient profusion to

enable you to make a good selection at any time in the evening, and that the broad distinction between the abilities of the small set, as exemplified by the twos and threes, and the large set, as exemplified by the fours and upwards, is not to be found in any great disparity in the number of stations heard, but in the manner in which they can be tuned in.

#### Particular Stations

Remember, too, that it is useless to stipulate, in your letter asking for advice on a set, any particular station, because that is outside the



An all-electric three-valver, the Brownie Dominion receiver. It has a moving-coil loud-speaker

control of the station and the set. If you give us a group of stations you would like, we can tell, taking all your other points into consideration, which sets are most likely to come up to expectations.

Our fourth question has often been misinterpreted. So let us clear it up for you. Do you want a self-contained set, and do you want it with or without an aerial?

#### Meaning of "Self-contained"

How can a self-contained set, you may ask, be so called if it has no aerial? Well, that is just where "want and use" conspire to confuse us. It has become the fashion to speak of a set with incorporated speaker and power supply as being self-contained. As practically all this year's sets are so designed, perhaps any question of distinction is apt to be taken as mere quibbling.

Actually it is not, because there is a type of set, admittedly in the (Continued on page Five)

# Classified Guide to Battery Sets

Arranged in Alphabetical Order under Brand Names

Brand Name	Type	Model	Finish	Price	No. of Valves	Anode Current	Valve	Loud-speaker	Pick-up	Aerial	Remarks
Adey	SP	One-valve	L	£3 17 6	1	.5	D	_	-	s	45-volt H.T. battery;
Aerodyne	UP	4-valve Port. Battery 2	WM O O	£15 15 0 £ 4 19 6	4 2	5 6.5	2H-D-P D-L	BA BA	_	S	Weight 12½ lbs.  Price includes batteries.
Alba	T	SG3 22	W	£9 9 0 £9 19 6	3	10.5	H-D-L H-D-P	PMC BA	P P	E	Variable-mu S.G. With moving-coil loud-
-	С	33	W	£11 19 6	3	8	H-D-P	BA	P	E	speaker £11 14 6 With moving-coil loud- speaker £13 9 6
	С	44 {	O W	£16 0 0 £17 5 0	}3	8	H-D-P	BA	P	E	Oak model with moving- coil £18 6 0. Walnut model with moving-
Atlas Beethoven Blue Circle Blue Spot British General Brownie Burndept Chakophone Columbia  Cossor  Danipad Dario Eddystone Edison Bell E'deco E.R.P. H.M.V. K.B.  Leytonia  Lissen Lotus	TSTTTTTTTTTTTTTTTTTTTTTTTTTTTTTTTTTTTT	RB2 SG4 401 402 K252 R336P Battery 2 Battery 3 Battery 2 Dominion SG4 Merrymaker II Merrymaker III Eaglet Two Eaglet Three 351 353 354 306 380 221 732 732/M Popular Suitcase 5 Regional Europa Overseas 4 All-wave 4 459 SH6 SG4 Super-het Port. 6 Kitten 299 Pup 247 Kobra Junior 291 Kobra 274 KB281 KB310 Transport 3 Var-mu SG3 Popular 2 LN8019 TC/BAT PS/33	W L W W W W O O O O O L W O O O O W L O W W W W	\$\begin{align*} \begin{align*} \begi	2433442324232234624435333445646223333333333	7 9 7 8.5 14 14 5 7 5 16 8 8 4 6 7 5 8 13 12 9 — 7.5 8 10 13 13 10 12 9 12 12 5 7 7 9 12 12 10 7 7 9 12 11 10 8 10	D-P H-D-2L H-D-L 2H-D-P D-P D-L	PMC BA M BA I PMC M MC M MC M M BA BA BA BA BA BA BA BA MC M M M M M BA BA BA MC M M M M M BA	P	ESEEEEEEEEEEEESSSEEESSSEEEESSSEEEEESSEEEE	coil £18 15 0. Complete with batteries. With batteries. With batteries. Plugs for extra L.S. With batteries. Two variable-mu S.G.'s. With output filter.  Variable-mu S.G. £3 19 6 with batteries. With batteries. With batteries. With batteries. With batteries. With batteries. With to a model £4 10 0.  ——————————————————————————————————

In the above tables the following abbreviations are used: Under TYPE, SP—Suitcase Portable, UP—Upright Portable, T—Table or Transportable Set, C—Console or Pedestal Model, TR—Table Radiogram, and CR—Console Radiogram. Under FINISH, B—Bakelite, L—Leather or Rexine, M—Mahogany, O—Oak, and W—Walnut, Under RECTIFIER, M—Westinghouse Metal Rectifier, and V—Valve Rectifier, Under VALVE COMBINATION, H—High-frequency Amplifier, D—Detector, L—Low-frequency Amplifier, and P—Pentode. Under LOUD-SPEAKER, BA—Balanced Armature, EMC—Energised Moving Coil, I—Inductor, M—Moving Iron, MC—Moving Coil, and PMC—Permanent-magnet Moving Coil. Under AERIAL, E—External Aerial and S—Self-contained Aerial.

## ALL YOU NEED TO KNOW—Continued from Page Three

minority, that is really self-contained, and needs absolutely no external connections or accessories. We refer to the battery portable. In this type of receiver there is the set chassis, the loud-speaker, the power supply (batteries) and a frame aerial. The mains-operated counterpart, with set, speaker, power supply and frame aerial, is not strictly self-contained, as it has to be connected externally to an electric-light plug.

#### Mains-aerial Attachments

There are listeners who simply cannot put up any sort of aerial. For these the portable, either in battery or mains form, is apparently the only solution. While we agree that this type of set is very suitable for such listeners, we would stress the point that most of the new A.C. mains sets have what is known as a mains-aerial attachment.

With this simple device most of the so-called self-contained sets very nearly live up to their name, in that the only external then needed for reception is an earth.

Another aerial device has lately become possible, owing to the enormous sensitivity of the modern sets; we are thinking now of the internal aerial, a short length of wire supported inside the cabinet of the receiver. With this tiny aerial many sets will bring in a profusion of foreigners at good strength.

All of which comes down to this: If you really cannot put up an aerial



A fine self-contained set with frame aerial—the McMichael Duplex Four, a battery receiver

there are plenty of sets that will give you good programme service without an external wire.

Our last question: The power supply. Is it to be batteries, and if

not is it to be A.C. or D.C. mains? Here the point is that if you have an electric-light supply count yourself a lucky listener and go in for a mains-operated set. There are many inexpensive sets of this type on the market, and though they may seem more expensive than a similar sort of set for battery working, this is more than offset by the elimination of upkeep worries—accumulator charging and so forth—and by the relatively low running costs.

Eventually we shall have a standard A.C. voltage of 230 volts, but meanwhile the listener should make a careful study of his power supply. If it is a D.C. supply it is essential to find out from the supply company whether the mains are likely to be changed over to A.C. in the near



The Philco Baby Grand is a four-valve all-mains super-het, now made in England

future. If so it is also of interest to find out whether the company proposes to indemnify owners of D.C. apparatus.

It is a mistake to think that all supply companies must by the law of the land replace machinery or apparatus rendered useless by a change in the nature of the electricity supply.

So much for the general method of arriving at the most suitable set for your particular conditions and requirements. Knowing all of these, and bearing in mind your price limit, we can very quickly narrow down your final choice to some three or four instruments.

As a result of this supplement on sets we anticipate a great rush of

inquiries. May we ask you to be as explicit as possible, to word your requirements concisely, and to give us the latitude we have shown to be essential in dealing with the choosing of a wireless set?

As a sort of footnote to this



The Pegasus model 1616 is an A.C. three-valver. It has a polished walnut cabinet and moving-coil reproducer

article we might sketch out the main types into which the hundreds of modern sets now fall:

Two-valvers: Either for battery or mains operation, with self-contained loud-speakers, either balanced-armature cones or moving-coils. Prices from £5 to £12.

Three-valvers: Either for battery or mains operation. Nearly all have moving-coil loud-speakers. Prices from £10 to £18.

Straight fours and super-hets: For mains operation. Give easy control, wide range of programmes, big volume. Price from £22 to £32.

#### Radio Gramophones

Radio Gramophones: For mains operation. Three-valve instruments as above, but with all facilities for record reproduction as well, from £25 upwards. Super-het radiograms up to 50 to 80 guineas.

Portables: For battery operation the price is around 12 guineas. For mains operation, 17 guineas upwards.

One last point of topical importance. All-wave sets are slowly coming into use. These sets have, in addition to the normal medium and long wavelength tuning ranges, a range for the short waves below 100 metres.

# CLASSIFIED GUIDE TO BATTERY SETS (Continued from Page Four)

Brand Name	Type	Model	Finish	No. of Valves	Anode Current	Valve Combination	Loud-speaker	Pick-up	Aerial	Remarks
Lotus (cont.) Magnum McMichael Marconiphone Pegasus Philco Philips Portadyne Pye Rolls Caydon Sovereign Standard Telsen Terrytone Wates Yagerphone	TTTTSPUPTTTTSPUPPPSPUPTTTTTTTTTUPUTT T CR	B3/BAT Universal 3/4 Colonial Duplex 4C Duplex 4S 248 252 66 255 Battery 2 S.G. Bat. 237 830B MC2 Atlantic Challenger BMC Q Twintriple SG4 Transport. SG4 Cam Super 5 Comet Jupiter Sirius Doric S328 S92 S93 S91 Bat. 3 Port. Transport. B3 BP3 BG3	WWWWWWWWWWWWWWWWWWWWWWWWWWWWWWWWWWWWWW	£14 14 0 3 £12 12 0 3/4 £15 0 0 4 £17 17 0 4 £4 19 6 2 £9 17 6 3 £13 13 0 4 £17 17 0 6 £5 17 6 2 £12 12 0 3 £16 16 0 5 £11 11 0 4 £6 9 6 2 £12 12 0 4 £12 17 6 4 £14 14 0 4 £14 14 0 4 £14 14 0 4 £23 2 0 4 £11 11 0 4 £11 11 0 4 £14 17 6 3 £7 7 0 3 £7 7 0 3 £7 7 0 3 £7 7 0 3 £7 5 0 3 £7 7 0 3 £10 10 0 3 £5 5 0 0 2 £2 5 0 3 £3 15 0 3 £5 5 0 0 £5 5 0 0 £12 12 0 0 £12 12 0 0 £12 12 0 3 £13 15 0 5 £4 7 6 2 £7 5 0 3 £7 7 0 3 £7 5 0 3 £10 10 0 0 3 £5 5 0 0 2 £2 5 0 3 £3 15 0 3 £5 5 0 0 £12 12 0 0 £12 12 0 0 £12 12 0 0 £12 12 0 3 £3 15 0 3 £5 5 0 0 3 £5 5 0 0 3 £5 5 0 0 3 £12 12 0 0 £12 12 0 0 £14 14 14 0 3 £5 10 0 3 £5 5 0 0 3 £5 5 0 0 3 £5 10 0 0 3	10 12 10 8 5 8 7 10 5.5 7.5 10 10 6 7 7.5 9 8 8 8 8.5 10.5 7 8.5 10 10 10 10 10 10 10 10 10 10 10 10 10	H-D-P H-D-L Super H-D-2L D-L H-D-P H-D-2L Super D-L H-D-P Super 2H-D-P L-D-2L H-D-2L H-D-2L H-D-2L H-D-2L H-D-2L H-D-2L H-D-2L H-D-2L H-D-2L H-D-L C-2L D-2L D-2L D-2L D-2L D-2L D-2L D-2L D	PMC PMC PMC PMC PMC PMC PMC PMC PMC	P P P P P P P P P P P P P P P P P P P	SEE S EESSEEEEESSSSSSSSSSEESEEEESSSE E E	Four valves on 15-80 m. S.W. set with teak cabnt. With turntable Self-contained batteries. With tone balancer. With turntable. Automatic grid-bias. 12 in. L.S. cone. 12-in L.S. cone. Batteries extra. Extra regulator valve.  With batteries. With strap handle £22 10. With turntable. With valves and batteries Console model £9 15 0. Console model £12 17 6. Space for batteries. No loud-speaker.

# Classified Guide to Sets for A.C. and D.C.

Brand Name	Type	Model	Finish	Price S	Rectifier	Valve Combination	Loud-speaker	Pick-up	Aerial	Remarks
British General  Columbia  Danipad	T T CR T CR CR T CR	S.G.3 Double B.P.3 Radiogram 350 355 356 620 631 Neptune Ambassador	W W W O W W W W W	£14 10 0 3 £18 18 0 3 £30 9 0 3 £8 17 6 2 £16 16 0 3 £25 4 0 6 £33 12 0 3 £54 12 0 6 £12 10 0 3 £18 18 0 3	V V V M V V V V	H-D-P H-D-P H-D-P D-P H-D-P Super H-D-P Super H-D-P H-D-P	MC MC MC BA EMC EMC EMC EMC MC	P P P P P P P	EEEEEEEE	Mains aerial. Mains aerial. Dual doud-speakers.  Mains aerial. (Cont. on Page Eight)

In the above tables the following abbreviations are used: Under TYPE, SP—Suitcase Portable, UP—Upright Portable, T—Table or Transportable Set, C—Console or Pedestal Model, TR—Table Radiogram, and CR—Console Radiogram. Under FINISH, B—Bakelite, L—leather or Rexine,M—Mahogany, O—Oak, and W—Walnut. Under RECTIFIER, M—Westinghouse Metal Rectifier, and V—Valve Rectifier. Under VALVE COMBINATION, H—High-frequency Amplifier, D—Detector, L—Low-frequency Amplifier, and P—Pentode. Under LOUD-SPEAKER, BA—Balanced Armature, EMC—Energised Moving Coil, I—Inductor, M—Moving Iron, MC—Moving Coil, and PMC—Permanent-magnet Moving Coil. Under AERIAL, E—External Aerial and S—Self-contained Aerial.

A handsome two-valver, the Aerodyne' A.C. set. It uses a Westinghouse metal rectifier and has a moving-coil

# Reflecting the Latest Practice...



A Blue Circle receiver, a three-valver for battery operation; it has a balanced-armature loud-speaker







Cossar model 221 De Luxe, a battery two-valver. The loud-speaker adjustment is at the back



The Edison Bell super-het radio gramophone. It has five valves with an extra rectifying valve



A typical suitcase portable, the Beethoven screen-grid four-valve model. The finish is blue lizard



The Kolster Brandes Electric Kobra, a three-valvar with a detector and two low-frequency stages



The electric-clock model of the Ferranti super-het, of which the dial is marked with names of stations

# CLASSIFIED GUIDE TO SETS for A.C. and D.C.

(Continued from Page Six)

											(Continued from Page Six)
Brand Name	Type	Model	Finish	Price	No. of Valves	Rectifier	Valve	Loud-speaker	Pick-up	Aerial	Remarks
Ekco  E.R.P Faraday Grafton  Halford  H.M.V  Marconiphone Ostar-Ganz  Tyrela Ultra  Varley Wates	TT CR TCRT T TCTCTC CR CR TR CCCCRTCRT T TCTTCTTCCR	M23 SH25 RG23 Clarendon Marlboro' S620 405 { S05 { Sackville Jacobean Georgian Gambell Super Queen Anne Jacobean Gambrell Queen Anne 435 Transport. Radiogram Lowboy 7 521 522 Radiogram 7 42 330 A/3 B/4 Norfolk Harewood Blue Fox Tiger Hidden Speaker	BBBWWWWWWWWWWWWWWWWWWWWWWWWWWWWWWWWWWW	\$\begin{align*} \begin{align*} \begi	35 3 2 3 5 3 3 7 7 7 7 7 7 7 7 7 7 7 7 7 7 7 7	M M M V V V V V V V V V V V V V V V V V	H-D-P Super H-D-P Super H-D-P Super H-D-P Super Super Super Super Super Super Super Super H-D-P H-D-P Super H-D-P H-D-P H-D-P H-D-P H-D-P H-D-P H-D-P H-D-P D-L H-D-P H-D-P H-D-P H-D-P L-D-P H-D-P H-D-P H-D-P L-D-P H-D-P	MC EMC MC MC EMC EMC EMC EMC EMC EMC EMC	PP P PP P PP	ESSEESE E EEE E E E E E E E E E E E E E	Mains aerial. Station-calibrated dial. (A.C. only. D.C. only.  15 to 2,000 metres.  Mains aerial.  Mains aerial.  Push-pull output. Mains aerial.  £2 12 6 extra for pedestal. Push-pull output. (A.C. only. D.C. only. (A.C. only. D.C. only. (A.C. only. D.C. only. Mains aerial.  Mains aerial.
							1				

# Classified Guide to Sets for A.C. Mains

Aerodyr	ie 7.	Т	AC2	w	£10 10 0	2	M	D-P	ЕМС	Р	E	Mains aerial provided.
_		Т	SG3	W	£15 15 0	3	M	H-D-P	EMC	P	E	Mains aerial provided.
Alba		T	50	0	£14 14 0	3	V.	H-D-P	EMC	P	Ē	
_		T	55	W	£17 17 0	3	V	H-D-P	EMC	P	E	£20 9 6 for 25 cycles.
_		T	66	W	£21 0 0	3	V	H-D-P	EMC	P	E	£23 12 6 for 25 cycles.
		C	70	0	£23 2 0	3	V	H-D-P	EMC	P	E	
-		C	77	W	£,27 6 0	3	V	H-D-P	EMC	P	E	£,29 18 6 for 25 cycles.
_		C	88	{O MV	£32 11 0 £33 12 0	}3	V	H-D-P	EMC	P	E	£35 3 6 for 25 cycles. £36 4 6 for 25 cycles.
Atlas		T	RA2	W	£,10 16 0	2	M	D-L	EMC	P,	E	
					1~							(Cont. on Page Ten)

In the above tables the following abbreviations are used: Under TYPE, SP—Suitcase Portable, UP—Upright Portable, T—Table or Transportable Set, C—Console or Pedestal Model, TR—Table Radiogram, and CR—Console Radiogram. Under FINISH, B—Bakelite, L—leather or Rexine, M—Mahogany, O—Oak, and W—Walnut. Under RECTIFIER, M—Westinghouse Metal Rectifier, and V—Valve Rectifier. Under VALVE COMBINATION, H—High-frequency Amplifier, D—Detector L—Low-frequency Amplifier, and P—Pentode. Under LOUD-SPEAKER, BA—Balanced Armature, EMC—Energised Moving Coil, 1—Inductor, M—Moving Iron, MC—Moving Coil, and PMC—Permanent-magnet Moving Coil. Under AERIAL, E—External Aerial and S—Self-contained Aerial.

# A Free Gift for the New Set Buyer!

HIS supplement will make a special appeal to hundreds, and perhaps thousands, of new readers who see "Wireless Magazine" for the first time this month. In most cases these newcomers will know very little about radio and therefore they will miss much of the enjoyment that comes from an understanding of the working of a receiver.

The supplement itself will help the newcomers to choose a satisfactory type of set, but we are going



A set from the Sovereign range, The Doric. It is a battery three-valver with moving-coil reproducer



This is the Tyrela Suffolk radio gramophone, which incorporates a three-valve chassi-

a step further and are offering-free and post free—to every purchaser of a new set mentioned in these pages a copy of that well-known 2s. 6d. book, "The How and Why of Radio," which gives in concise and easily-understood form a complete explanation of the working of a modern receiver.

In order to qualify for a free copy of "The How and Why of Radio," readers must complete the form to be found on page 560 of this issue. The following conditions should be

- (1) Only one copy of "The How and Why of Radio" will be presented to any reader.
- (2) The form on page 560 must be completed and sent to: Set Selection Bureau, "Wireless Magazine," 58/61 Fetter Lane, London, E.C.4.
- (3) The offer holds good only if the set bought is mentioned on Pages 4, 6, 8, 10, 12, 14 and 16 of this supplement. This condition will be strictly observed.
- (4) The new set must have been bought after the publication of this issue of "Wireless Magazine," that is on or after November 23, 1932.
- (5) In each case the dealer's name and address and the exact date of



The Columbia type 640 super-het radio gramophone, which incorporates an auto-matic record changer

purchase must be supplied to us so that we can verify if we wish to do so.

(6) In each case the Editor's decision must be accepted as final and legally binding.

Tell your friends about this special offer!

# Sets Tested by "W.M.

A NUMBER of sets is tested each month by the "W.M." Set Selection Bureau, which also advises prospective buyers regarding the choice of suitable sets. Full details will be found on page 599 of this issue.

Following is a list of the sets actually reported on in the last five issues; all of the sets are still on the market :-

AUGUST, 1932 McMichael Duplex Four K.B. Electric Kobra Marconiphone Super-tuned Portable SEPTEMBER, 1932

Ferranti Standard Super-het Lotus Bud Two-valver Ekco Model M23

OCTOBER, 1932 Marconiphone Model 248 Zetavox Model AT Pve Model G Bell Piano A.C. Three NOVEMBER, 1932

H.M.V. Super-het Portable Six Atlas A.C. Two-valver Lotus Band-pass A.C. 3 DECEMBER, 1932 Columbia Model 355 Gecophone Nomad for D.C. Mains

Wates Futura Consolette Philco A.C. Baby Grand Bush A.C. Three-valver

Back numbers containing these reports can be obtained for 1s. 3d. each, post free, on application to the Publisher, "Wireless Magazine," 58/61 Fetter Lane, London, E.C.4.

PAGE NINE

# CLASSIFIED GUIDE TO SETS FOR A.C. (Continued from Page Eight)

							_			
Brand Name	Туре	Mode I	Finish	Price oo		Valve	Loud-speaker	Pick-up	Aerial	Remarks
Beethoven Blue Circle Blue Spot	T T	Twin S.G.3 400 W400	W W OW	£14 14 0 3 £13 13 0 3 £15 15 0 4	V V V	H-D-P H-D-P H-D-2L	MC MC	P P	SEE	100-250 volts A.C. No loud-speaker.
Brownie	TTTT	WS400 Table Grand Dominion 3 S.G.P.4	W O W	£17 17 0 4 £21 0 0 4 £9 9 0 2 £15 15 0 3	V V V	H-D-2L H-D-2L D-P H-D-P	EMC EMC EMC	P P P	EEE	
Burndept	Т	Merrymaker II	W	£8 15 0 2 £10 5 0 2	M V	D-L D-L	M EMC		E	
	Т	de Luxe Ethophone	W	£14 14 0 3	V	H-D-P	ЕМС	P	E	
	Т	{ Wandering Minstrel }	W	£16 19 6 3	V	H-D-P	EMC	P	E	_
Burne Jones	C CR	Stenode Stenode	W	£54 12 0 7 £63 0 0 7	M	Super Super	MC MC	P	E	Mains aerial.  Mains aerial.
Chakophone	T	Junior A.C.2 Selective A.C.2.	O W	£9 9 0 2 £13 13 0 2	M	D-L D-P	BA EMC	P	E	
Clarion	T	Table Model . Radiogram	W	£18 18 0 4 £31 10 0 4	V	2H-D-P 2H-D-P	EMC EMC	P	E	
Climax	T	BP111 AC111	W	£16 16 0 3 £25 4 0 3	V	H-D-P H-D-P	EMC EMC	P	E	mps di
Clarith	T	County 5	W	£15 10 0 4 £18 18 0 4	V	H-D-2L 2H-D-P	MC EMC	P	E	Mains aerial.
Columbia	C	602 603	O W	£29 8 0 3 £35 14 0 4	V	H-D-P	EMC	-	E	Mains aerial. Mains aerial.
=	CR	604	W	£44 2 0 4	V		EMC	P	E	Automatic record changer
Cossor	CR	640 233	W	£94 10 0 9 £8 18 6 2	V	Super D-L	EMC BA	P	E	Automatic record changer —
三三	T	222A 533A	0	£11 15 0 2 £16 16 0 4	V	D-L 2H-D-L	MC MC	P	E	Variable-mu's.
Dario Decca	T	Regional 16	W	£9 9 0 2 £16 16 0 3	V	D-P H-D-P	EMC MC	P P	E	Mains aerial.
=	T C	19 22	W	£19.19 0 4 £23 2 0 4	V	2H-D-P 2H-D-P	MC MC	P	E	Mains aerial.  Mains aerial.
	CR CR	29 39	W	£30 9 0 4 £40 19 0 5	V	2H-D-P 2H-D-2L	MC MC	P	E	Mains aerial. Dual loud-speakers.
Eddystone	T	Overseas 4 All-wave 4	0	£23 10 0 4 £33 0 0 4	V	H-D-2L H-D-2L	_	<u>-</u> Р	E	Or in teak. Aluminium cabinet.
Edison Bell	T C	} A.C.3.	w	$\{\begin{array}{c} \{19\ 19\ 0\\ \{22\ 11\ 0\} \ 3 \end{array}\}$	v	H-D-P	EMC	P	E	Wavelength calibrated.
	CR	)	**	£30 90)		II-D-I	LIVIC	1		wavelength cambrated.
=	C CR T	AC4	W	$     \begin{cases}                                $	V	2H-D-P	EMC	P	E	Wavelength calibrated.
Fire	CR	Super 5	W	$\{\begin{array}{ccc} £28 & 70 \\ £38 & 170 \end{array}\}$ 5	V	Super	EMC	P.	E	Wavelength calibrated.
Ekco	Т	RS2 RS3	B	£12 12 0 3 £17 17 0 4	M V	H-D-P 2H-D-P	BA EMC	P	S	Station-calibrated dial.
	C CR	C25 RG25	W	£29 8 0 5 £44 2 0 5	M	Super Super	EMC EMC	P	SS	Station-calibrated dial. Station-calibrated dial.
Eldeco E.R.P	T	AM6 Gainsboro' 4	w	£25 4 0 5 £18 18 0 4	V	Super 2H-D-L	MC MC	P	ES	Tone control.
_	CR	{ Gainsboro' Radiógram }	w	£31 0 0 4	V	2H-D-L	MC	P	S	
Epoch	CR	Mayfair FM3A O.M	W	£37 16 0 6 £21 0 0 3	V	Super H-D-P	MC MC	P	SE	Without L.S. if desired.
Ferranti	$\left\{ egin{array}{c} T \\ T \\ T \end{array}  ight.$	Standard Station Clock	W W W	$ \begin{array}{ccc} £23 & 2 & 0 \\ £24 & 3 & 0 \\ £26 & 5 & 0 \end{array} $ 6	V	Super	ЕМС	P	Е	Station calibrated dial.  As above with electric clock.
Gecophone	T	Gala Viking	W	£15 15 0 3 £24 3 0 4	V	H-D-P 2H-D-P	EMC	P P	E	Mains aerial.  Mains aerial.
	Ċ	Console	W	£25 4 0 4	v	2H-D-P	EMC	P	E	Mains aerial.
					1					(Cont. on Page Twelve)

In the above tables the following abbreviations are used: Under TYPE, SP—Suitcase Portable, UP—Upright Portable, T—Table or Transportable Set, C—Console or Pedestal Model, TR—Table Radiogram, and CR—Console Radiogram. Under FINISH, B—Bakelite, L—eather or Rexine, M—Mahogany, O—Oak, and W—Walnut. Under RECTIFIER, M—Westinghouse Metal Rectifier, and V—Valve Rectifier. Under VALVE COMBINATION, H—High-frequency Amplifier, D—Detector, L—Low-frequency Amplifier, and P—Pentode. Under LOUD SPEAKER, BA—Balanced Armature, EMC—Energised Moving Coil, I—Inductor, M—Moving Iron, MC—Moving Coil, and PMC—Permanent-magnet Moving Coil. Under AERIAL, E—External Aerial and S—Self-contained Aerial.

The McMichael twin loud-speaker radio gramophone. The set is a three-valver for A.C. mains operation

# What the Modern Designer Offers You



The H.M.V. table radio gramophone, a three-valve A.C. set with moving-coil loud-speaker. Also available for D.C.



The Marconiphone table-model superhet receiver, model 256, which is provided with a tone control




The Zetavox type ST seven-valve superhet receiver. It is housed in a bakelite cabinet

A two-valve battery set, type S328, made by Standard Telephones and Cables, Ltd.



Alba model 66 for A.C. and D.C. mains, a three-valver with a moving-coil loud-speaker



The Wates transportable three-valver with self-contained aerial. A similar model without aerial is also available

# CLASSIFIED GUIDE TO SETS FOR A.C. (Continued from Page Ten)

Brand Name	Type	Model	Finish	Price	No. of Valves	Rectifier	Valve	Loud-speaker	Pick-up	Aerial	Remarks
Gecophone (cont.) Halford	T CR CR	Super-het Carnival Chippendale	W W M	£27 6 0 £31 10 0 £47 5 0	5 5 7	V V V	Super 2H-D-2L Super	EMC EMC EMC	P P	E E E	Mains aerial. Heterodyne filter. Mains aerial; push-pull
H.M.V	CR CR.	Autoradiogram 531	W	£65 2 0 £73 10 0	7 9	V V	Super Super	EMC EMC	P P	E	Automatic record changer Automatic record changer with special cabinet,
	CR	Super-het 10	w	£84 0 0	9	V	Super	ЕМС	P	E	£89 5 0. Automatic record changer with special cabinet, £99 15 0.
K.B	T T T	A.C. Pup A.C. Kobra 305 321	O O W	£7 10 0 £11 6 11 £14 17 6	2 3 3	V V V	D-L D-2L H-D-P	M EMC EMC	P P	E E E	Mains aerial. Mains aerial. Arranged for S.W. recep-
	Т	320	W	£17 17 0	4	V	2H-D-P	ЕМС	P	Е	Arranged for S.W. recep- tion.
_	T C	279 Kolstar	W	£18 18 0 £24 17 6	6	V	H-D-P Super	EMC EMC	P	E	Arranged for S.W. re-
Lissen	CR T	283 8001	WB	£31 10 0 £7 7 0	3 2	V V	H-D-P D-P	EMC BA	P —	E E	Mains aerial. Special model available for 100-125 volts A.C.
Loewe Lotus Macnamara Magnum Marconiphone	TTTTTTTTTTTTTTTTTTTTTTTTTTTTTTTTTTTTTT	8023 8026 Super Power Super Power AC2/250 TC/250 B3/250 TC4/250 Golden Voice Universal 4/5 253	W S W O O W W W W W	£17 17 0 £14 14 0 £9 12 6 £10 10 0 £12 12 0 £10 10 0 £15 15 0 £16 16 0 £21 0 0 £15 15 0 £16 16 0	}3 - 2 3 4 3 4/5 3	V V V V M V M W V	H-D-P D-2L D-2L D-2L D-L H-D-P H-D-P 2H-D-P 2H-D-P H-D-P H-D-P	MC BA PMC EMC EMC EMC EMC EMC EMC EMC	P P P P P P P P	E EEEEEEEEEE	Mains aerial. With multiple valve. With multiple valve. With multiple valve. Mains aerial. Mains aerial. Chassis only, £12 12 0. Super-het on S.W. Mains aerial.
McMicbael M.P.A. M.P.R M.R.G Pegasus Philco	T CR CR TTTTTTTCC C CR TTTCCCCCCCCCCCCC	256  258 535 536 Duplex 4 Radiogram Ethatrope 2VP 2VP/MC 3VP/MC Phantom 3 Phantom 4 Console 3 Pedestal clock Radiogram II 1616 254 276 55E 56A 55E 56A 256 71X 71XL	W W W W W W W W W W W W W W W W W W W	£25 4 0  £57 15 0  £40 19 0  £48 6 0  £22 1 0  £42 0 0  £24 3 0  £7 7 0  £8 10 0  £11 15 0  £14 14 0  £21 0 0  £24 0 0  £25 0 0	6 6 6 6 6 4 3 4 2 2 2 3 3 4 4 3 3 3 4 4 4 4 4 4 4	V V V M M M M V V V V V V V V V V V V V	Super Super Super Super Super Super 2H-D-P H-D-P H-D-P H-D-P 2H-D-P 2H-D-P 2H-D-P 2H-D-P 2H-D-P 2H-D-P 2H-D-P Super Super Super Super	EMC PMC PMC EMC PMC EMC PMC EMC EMC EMC EMC EMC EMC EMC EMC EMC E	P P P P P P P P P P P P P P P P P P P	E EEESEEEEEEEEE E EEEEEEEEEEEE	Mains aerial and tone control. Automatic record changer. Mains aerial. Automatic record changer. 25-cycle model £23 2 0. Dual loud-speakers. Automatic tuning.  With electric clock.  Arranged for S.W. rec'n. Arranged for S.W. rec'n.  Dual-matched L.S. As above. (Cont. on Page Fourteen)

In the above tables the following abbreviations are used: Under TYPE, SP—Suitcase Portable, UP—Upright Portable, T—Table or Transportable Set, C—Console or Pedestal Model, TR—Table Radiogram, and CR—Console Radiogram. Under FINISH, B—Bakelite, L—leather or Rexine, M—Mahogany, O—Oak, and W—Walnut. Under RECTIFIER, M—Westinghouse Metal Rectifier, and V—Valve Rectifier Under VALVE COMBINATION, H—High-frequency Amplifier, D—Detector, L—Low-frequency Amplifier, and P—Pentode. Under LOUD-SPEAKER, BA—Balanced Armature, EMC—Energised Moving Coil, I—Inductor, M—Moving Iron, MC—Moving Coil, and PMC—Permanent-magnet Moving Coil. Under AERIAL, E—External Aerial and S—Self-contained Aerial.

# Directory of Brand Names

E.17.

Alba.—A. J. Balcombe, Ltd., 52-58 Tabernacle Street, E.C.2. Adey.—Adey Portable Radio, 99 Morti-mer St., W.1. Atlas.—H. Clarke & Co. (M/CR), Ltd.,

George Street, Patricroft, Manchester.
Beethoven.—Montague Radio Inventions & Development Co., Ltd., Gt. College Street, N.W.1. Blue Circle.—H. J. Fletcher & Co., Ltd.,

New North Road, N.I.

Blue Spot.—The British Blue Spot
Co., Ltd., 94-96 Rosoman Street, E.C.1. British General.—British General Mfg.

British General.—British General Mfg. Co., Ltd., Brockley, S.E.4.

Brownie.—Brownie Wireless of Gt. Britain, Ltd., Nelson Street, Mornington Crescent, N.W.1.

Burndept.—Burndept, Ltd., 51/53 Church Street, Greenwich, S.E.10.

Burne Jones.—Burne-Jones & Co., Ltd., 296 Borough High Street, S.E.1.

Chakophone.—Fagle Engineering Co.

Chakophone.—Eagle Engineering Co., Ltd., Warwick.

Clarion.—British Clarion Co., Ltd., Canterbury Road, N.W.6. Climax.—Climax Radio Electric, Ltd., Parkhill Road, Hampstead, N.W.3. Clarith.—Clarith Reproducers, Ltd.,

76 East Street, Leeds.

Co., Ltd., 98 Clerkenwell Road, E.C.1. Cossor.—A. C. Cossor, Ltd., Highbury Grove, N.5. Columbia. — Columbia Graphophone

Danipad.-Danipad Rubber Co., Ltd., 5/7 Market Street, Finsbury, E.C.2. Dario.-Impex Electrical, Ltd., 538 High Road, Leytonstone, E.11.

Decca.-Decca Gramophone Co., Ltd.,

Decca.—Decca Gramophone Co., Ltd., 1/3 Brixton Road, S.W.9. Eddystone.—Stratton & Co., Ltd., Bromsgrove Street, Birmingham. Edison Bell.—Edison Bell, Ltd., Glen-gall Road, S.E.15. Ekco.—E. K. Cole, Ltd., Southend,

Essex.

Eldeco.—Electrical Devices Co., 62 Conduit Street, W.1.

Aerodyne.—Hustler Simpson & Webb, E.R.P.—Electrical and Radio Products Ltd., 317 Hoe Street, Walthamstow, (1931), Ltd., Salfords, near Redhill, Surrey. Epoch.—Epoch Radio Mfg. Co., Ltd.,

Exmouth House, Exmouth Street,

-Faraday All-Wave Wireless, Faraday.-Ltd., 1 Salcott Road, S.W.11

Ferranti.-Ferranti, Ltd., Hollinwood, Lancs.

Gecophone —General Electric Co., Ltd.
Magnet House, Kingsway, W.C.1. Grafton.-Manuwares Co., 79 Road, Chelsea, S.W.

Halford. Halford Rac Sackville Street, W.1. Radio, Ltd., 39 H.M. V—Gramophone Co., Ltd., 363-367 Oxford Street, W.1.

K.B.-Kolster-Brandes, Ltd., Sidcup, Kent.

Leytonia.—Wholesale Radio Supplies,

126 High Road, Leyton. Lissen.—Lissen, Ltd., Worple Road, Isleworth, Mdx.

Loewe.—Loewe Radio Co., Ltd., Fountayne Road, N.15.

Lotus.—Lotus Radio, Ltd., Liverpool.

Macnamara.—See Telsen. Magnum.—See Burne Jones.

Marconiphone.—Marconiphone Co Ltd., Tottenham Court Road, W.1.



A representative receiver from the Lotus range, a three-valver available for A.C. or D.C. mains

McMichael.—L. McMichael, Ltd., Wexham Road, Slough, Bucks. M.P.A.—M.P.A. Wireless (1930), Ltd., 62 Conduit Street, W.1.

M.P.R.—Mains Radio-Gramophones, Ltd., Vaughan Street, Bradford. Ostar-Ganz.—Charterhouse Radio, 2 and

3 Charterhouse Square, E.C.1 Pegasus.-Pegasus, Ltd., Lower Wortley, Leeds.

Philco.—Philco Radio & Television Corporation of Gt. Britain, Ltd., 1 Argyll Street, W.1. Philips—Philips Lamp, Ltd., 145 Charing Cross Road, W.C.2.

Philomel.—Philomel Radio Equipment

Many prospective buyers of sets, after having read this supplement and having narrowed down their final choice to two or three particular models, will want further details than it has been possible to include in these pages.

Their best procedure is then to write to the particular manufacturers concerned and ask for further details, mentioning on which pages of this supplement the sets are listed.

In order to help those who are unfamiliar with radio trade names we present here a directory of brand names of all the firms whose products are dealt with in this supplement. In writing to any of these manufacturers make certain of mentioning "Wireless Magazine," for your inquiry will then receive prompt attention

Portadyne.—Portadyne Radio, Ltd., Gorst Road, N. Acton, N.W.10. Pye.—Pye Radio, Ltd., Africa House, Kingsway, W.C.2. Regentone.—Regentone, Ltd., Bartletts

Buildings, Holborn Circus, E.C.4.

R.G.D.-Radio Gramophone Develop-ment Co., Ltd., 18-20 Frederick Street, Birmingham.

R.I.-Radio Instruments, Ltd., Purley Way, Croydon, Surrey.
Rees Mace.—Consolidated Radio Co.,

Ltd., 75 Kilburn Lane, W.10.
Rolls Caydon.—See Rees Mace.
Royal.—Royal Radio Co., 5 Bucking-

ham Road, E.18.
Sonochorde.—Sonochorde Reproducers,

Ltd., 1 Willesden Lane, N.W.6.
Sovereign.—Sovereign Products, Ltd., 52-54 Rosebery Avenue, E.C.1. Standard.—Standard Telephones and

Cables, Ltd., St. Chad's Place, Gray's Inn Road, W.C.
Telsen.—Telsen Electric Co., Ltd.,

Aston, Birmingham. Terrytone.—Terrytone Radio Products

Co., Ltd., 33 Crouch Hill, N.4.

Tunewell.—Tunewell Radio, Ltd., 54
Station Road, New Southgate, N.10.

Tyrela.—Tyrela Electric, Ltd., 21-26

East Road, N.1. Ultra.—Ultra Electric, Ltd., Chalk Farm, N.W.3. Varley.—Varley (Oliver Pell Control,

Varley.—Varley (Oliver Pell Control, Ltd.), 103 Kingsway, W.C.2. Wates.—Wates Radio, Ltd., 184/188 Shaftesbury Avenue, W.C. Yagerphone.—Yagerphone, Ltd., Pon-

ders End, Middx.
Zetavox.—Zetavox Radio & Television, Ltd., Coles Green Rd., N.W.2.

An attractive arbolise cabines houses the Philips Super-inductance Four, with wavelength calibrated dial Trading Estate, Slough, Bucks.

PAGE THIRTEEN

# CLASSIFIED GUIDE TO SETS FOR A.C. (Continued from Page Twelve)

Brand Name	Type	Model	Finish	Price	No. of Valves	Rectifier	Valve Combination	Loud-speaker	Pick-up	Aerial	Remarks
Philips .	T T CR	830A 630A 870A	- W W	£16 16 0 £24 3 0 £35 14 0	4 5 4	V V	2H-D-P 2H-D-2L 2H-D-P	PMC PMC PMC	P P	EEE	Arbolite cabinet.
Philomel .	. T	MT3C	_	£17 17 0	3	M	H-D-P	PMC	P	S	Cabinets in black, red, cream and chromium.
Pye	CR T T T T	K MM G S Twintriple	WM W W W W WM	£29 8 0 £12 12 0 £17 17 0 £18 18 0 £28 7 0 £29 8 0 £39 18 0	3 2 3 6 4	M M M M M	H-D-P D-P H-D-P H-D-P Super 2H-D-L	PMC EMC EMC EMC EMC EMC	P P P P	SESEES	Special L.F. coupling. Wavel'th calibrated dial. Special L.F. coupling. Wavel'th calibrated dial. Also for 25 cycles.
	CR	(	0	£37 16 0	}4	M	2H-D-P	PMC	P P	E	Also for 25 cycles.
Rees Mace	TR	A.C.2 A.C.2 Straight 3 Super 3	W B W W	£25 4 0 £6 15 0 £8 0 0 £12 0 0 £16 16 0	3 2 2 3 3	M M M M	H-D-P D-P D-P D-2L H-D-P	MC BA MC MC	P P P	EEEE	Mains aerial.  Mains aerial.  Mains aerial.
R.G.D	. CR		W	£50 8 0	6	V	Super	MC	P	E	Automatic record changer extra.
_	CR	901 A.C.	0	£84 0 0	8	V	Super	MC	P	E	Dual loud-speakers
R.I.	. T	Madrigal	W	£17 17 0	3	V	H-D-P	PMC	P	S	£1 1 0 extra for 25-
	Т	A.C. Super	W	£26 5 0	5	V	Super	EMC	P	S	£1 1 0 extra for 25-
Rolls Caydon Royal	TR CR		W W W W	£15 15 0 £18 18 0 £12 12 0 £18 18 0 £15 15 0	3 3 3 3	M M V V	H-D-P H-D-P H-D-P H-D-P	MC MC EMC EMC EMC	P P P	EEEE	Mains aerial.  Mains aerial.
Standard .	T C T	De Luxe Grandfather clock S322 S330	W W W	£16 16 0 £21 0 0 £9 10 0 £16 16 0	3 2 3	V V V	H-D-P H-D-P D-P H-D-P	EMC EMC EMC EMC	P P P	E E E	With electric clock. With clock. Mains aerial.
Tunewell .	T T CR	Radiogram	W W O	£13 12 0 £16 15 0 £24 2 0 £28 7 0	3 3 3	V V V	H-D-L H-D-L H-D-L H-D-P	MC MC MC EMC	P P P	EES	Wavel'th calibrated dial. Royalties extra.
Tyrela .	C C CR CR	Derby	W W W W	£23 2 0 £25 4 0 £29 8 0 £34 13 0 £52 10 0	5 3 5 5	V V V V	Super Super H-D-P Super Super	EMC EMC MC MC MC	P P P	EEEE	Mains aerial. Mains aerial.
–	T TR	Panther Panther Square Peak 3	W{ W W	£18 18 0 £23 2 0 £33 12 0 £17 17 0	}+ 4 3	V V V	2H-D-P{ 2H-D-P H-D-P	EMC EMC EMC	}P P P	E	Mains aerial.
	T	Square Peak	W	£27 6 0	5	v	Super	EMC	P	E	
	C	Super-het Conso!e	W	£36 15 0	5	V	Super	EMC	P	E	£1 1 0 extra for 25-
	CR	Superhet	W	£50 8 0	5	v	Super	EMC	P	E	cycle model.
Yagerphone .	. Т	M5	W	£18 18 0	4	V	2H-D-P	EMC	P	E	
Zetavox ,	· CCCRTT	MP5 MG5 AT ST	O W W B	£21 0 0 £29 8 0 £19 19 0 £26 5 0	4 4 7	V V V	2H-D-P 2H-D-P 2H-D-P Super	EMC EMC EMC	P P P	EEES	
	CR		W	£33 12 0	4	V	2H-D-P	EMC	P	E	Automatic record changer available.
-	C	АРТ	W	£36 15 0	4	V	2H-D-P	EMC	P	E	Press-button tuning.
	CR		W	£50 8 0	7	V	Super	EMC	P	E	Automatic record changer available.
	CR	SGT	W	£66 3 0	7	V	Super	EMC	P	S	Dual loud-speakers.

In the above tables the following abbreviations are used: Under TYPE, SP—Suitcase Portable, UP—Upright Portable, T—Table or Transportable Set, C—Console or Pedestal Model, TR—Table Radiogram, and CR—Console Radiogram. Under FINISH, B—Bakelite, L—leather or Rexine, M—Mahogany, O—Oak, and W—Walnut. Under RECTIFIER, M—Westinghouse Metal Rectifier, and V—Valve Rectifier. Under VALVE COMBINATION, H—High-frequency Amplifier, D—Detector, L—Low-frequency Amplifier, and P—Pentode. Under LOUD-SPEAKER, BA—Balanced Armature, EMC—Energised Moving Coil, I—Inductor, M—Moving Iron, MC—Moving Coil, and PMC—Permanent-magnet Moving Coil. Under AERIAL, E—External Aerial and S—Self-contained Aerial.

The Atlas two-valver, available for battery, A.C. or D.C. mains operation, has a moving-coil reproducer

# The Latest Technique



The K.B. model 320 four-valve receiver. An extra coil is available for short-wave reception on 25 to 75 metres



Epoch type FM3 receiver for A.C. and D.C. mains. The chassis can be obtained separately if desired



The M.P.A. Ethatrope, an A.C. fourvalver, with automatic tuning for twelve stations



The Philips Super-Inductance Five, a most attractive and efficient receiver for modern conditions



From the Varley range—the Square Peak five-valve super-het radio gramophone for A.C. mains



From the Royal range—the Buckingham radio gramophone, a three-valver with moving-coil loud-speaker

# Classified Guide to Sets for D.C.

Brand Name	Type	Model	Finish	Price	No. of Valves	Valve Combination	Loud-speaker	Píck-up	Aerial	Remarks
Aerodyne Atlas  Edison Bell  Gecophone K.B.  Lissen Loewe Lotus  Philco  Philips Pye Rees Mace R.G.D.	TTTCCRTCCRTTTTTTTTTTTTTCRCRCR	D.C.2 R.D.2 R.D.2  D.C.3.  D.C.4  Nomad 290 304 8012 Super Power D.C.2/250 TC/DC B3/DC TC4/DC 248 247 830C Twintriple Table Radiogram 701 D.C. 901 D.C.	W W W W W W W W W W W W W W W W W W W	£10 10 0 £10 10 0 £19 19 0 £22 1 0 £33 12 5 £25 4 0 £36 15 0 £7 7 10 0 £16 16 0 £7 7 0 £16 16 0 £17 11 0 £16 16 0 £16 16 0 £21 0 0 £16 16 0 £21 0 0 £16 16 0 £21 0 0 £30 9 0 £30	2 2 3 4 4 4 2 3 2 2 2 3 3 4 5 8 8 4 4 4 3 7 8 8 8 8 8 8 8 8 8 8 8 8 8 8 8 8 8 8	D-P D-P D-P 2H-D-P 2H-D-P D-L H-D-P D-P H-D-P 2H-D-P Super 2H-D-P 2H-D-P 2H-D-P 2H-D-P Super Super 2H-D-P Super	EMC EMC PMC MC BA BA EMC	P P P P P P P P P P P P P P P P P P P	E E E E E E E E E E E E E E E E E E E	Mains aerial. Mains aerial. Mains aerial. Mains aerial. Mains aerial. Mains aerial.  Multiple valve. Mains aerial25-ampere valves1-ampere valves1-ampere valves. Arbolite cabinet. Mains aerial. Automatic record changer available. Dual loud-speakers.
Rolls Caydon	T	D.C.3 Band-pass 3	W	£15 15 0 £18 18 0	3	H-D-P H-D-P	MC MC	P	E	Mains aerial.

In the above tables the following abbreviations are used: Under TYPE, SP—Suitcase Portable, UP—Upright Portable, T—Table or Transportable Set, C—Console or Pedestal Model, TR—Table Radiogram, and CR—Console Radiogram. Under FINISH, B—Bakelite, L—Leather or Rexine, M—Mahogany, O—Oak, and W—Walnut. Under RECTIFIER, M—Westinghouse Metal Rectifier, and V—Valve Rectifier. Under VALVE COMBINATION, H—High-frequency Amplifier, D—Detector, L—Low-frequency Amplifier, and P—Pentode. Under LOUD-SPEAKER, BA—Balanced Armature, EMC—Energised Moving Coil, I—Inductor, M—Moving Iron, MC—Moving Coil, and PMC—Permanent-magnet Moving Coil. Under AERIAL, E—External Aerial and S—Self-contained Aerial.

# Notes on Using the Classified Guides

Brand Name.—In each case sets are listed under the brand name used by the particular manufacturer. If you are not certain to which firm any particular brand name belongs turn to the special directory on Page Thirteen.

TYPE.— Under this heading is indicated the particular kind of cabinet in which the set is housed. In most cases it will be found that portables are completely self-contained with batteries and frame aerial. If you are wanting a radio gramophone just run a finger down the second column of the tables until you come across the letter "R." In each case receivers marked "C" are of the type provided with legs for standing on the floor.

NAME OF SET.—This column gives the particular name by which the maker designates the design. In some cases sets are given numbers instead of names.

Number of Valves.—This column indicates the actual number of receiving valves in the set. In other words, rectifying valves in A.C. sets are not included with the total number of valves. That will explain why some A.C. sets are listed with only four valves in this particular column whereas the makers call the set a "five-valver."

RECTIFIER.—Valve rectifiers and Westinghouse rectifiers are indicated in the case of A.C. sets. Of course, D.C. sets and battery sets have no rectifier. In the classified guide to battery sets this column is replaced by one giving the approximate anode current in milliamperes.

VALVE COMBINATION. — This column will be clear from the footnotes that appear at the bottom of

each page of tables. No differentiation is made between different forms of high-frequency amplification. Most present-day sets have screengrid valves, these being in many cases of the variable-mu type. In the case of sets with more than one low-frequency stage the designation "L" is used even if the set has a pentode.

It should be clearly understood that sets in the section entitled "A.C. and D.C. sets" will not work both on A.C. and D.C. mains, with one exception. In other words, this classification simply means that for any particular A.C. set there is a corresponding D.C. version. The exception is Ostar-Ganz sets; these make use of high-voltage mains valves and can be used on A.C. or D.C. mains at will without any alteration.



Quite recently WHITAKER-WILSON, the "Wireless Magazine" Music Critic, has turned radio playwright, his "Sir Christopher Wren" being broadcast twice during October. In this interesting article he explains just how a radio play is produced-every listener will be intrigued by these revelations

NE of the most interesting commissions I ever executed in my life was writing a biography of Sir Christopher Wren. I always admired what I knew of him, but by the time I had completed my book I really wished I had lived in the days of Charles II and had met him personally.

#### Contemporary Evidence

That is what happens when you search for every piece of contemporary evidence you can find about a great personality.

I wrote the book for the Tercentenary of the great architect, which occurred on October 20. Afterwards I began to wonder whether London would really take much notice of Wren's 300th birthday or not.

One day in the summer a member of the B.B.C. editorial staff spent a day with me and we talked about the book, which he had just read. He told me the B.B.C. did not intend to pass over the Tercentenary and thought a play might be acceptable.

A few days later Val Gielgud invited me to lunch

with himself and Eric Maschwitz at their club and asked me for a synopsis.

Had the play been for a theatre I might, indeed, have been hard put to it to comply with the request owing to the difficulty of representing enough scenes on a theatre stage, but knowing the resources of the microphone and also that I should not need scenery other than that which I could conjure up in the mind of the listener, I found the task easier than it would otherwise have been.

I sent Val Gielgud a synopsis and found that he had already arranged for the date of the Tercentenary to be kept open for me. Also another night in that same week.

When it came to writing I found it fairly easy to set out the play because, having written Wren's life,

I naturally knew the story. That is the first point about writing a microphone play: you must know your yarn!

I realised from the beginning that my play would have all the worst faults of a bad theatre play because I should have to bring in historical facts: people would have to " reminisce."

#### Reassurance

On the other hand, I had heard so many radio plays in which the authors had made use of narrators that I decided to go ahead and see how it all came out.

After all, I told myself, the play was a chronicle play and it was being written to celebrate Wren's 300th birthday. I therefore felt I could let my narrators set the atmosphere

by telling a little about his attainments before we really began.

Acting on a suggestion made by Eric Maschwitz I showed Wren at the end of his life first of all. That accounted for the scene in St. Paul's with the German tourist.

As the story was supposed to be told by the old verger to this

#### "Sir Christopher Wren"

A Microphone Play in Ten Scenes Celebrating the Tercentenary of the Birth of England's Greatest Architect, by C. Whitaker-Wilson Produced by Howard Rose

#### SCENES:

- II.
- III.
- I. St. Paul's Cathedral, February 25, 1723.

  II. St. Paul's Drapery Garden, April, 1666.


  II. King Charles's private Study, Whitehall Palace, two days later.

  V. St. Paul's Churchyard, Monday morning, August 27, 1666,

  V. The Great Fire of London, September 2 to 5, 1666.

  VI. The Home of Sir John Coghill, Blechington, Oxon, September, 1666
- VI. VII. Blowing up the Piers of old St. Paul's, 1668.
- VIII. Building new St. Paul's, 1674.
- Same as Scene I.
- Epilogue-St. Paul's Cathedral, October 20, 1932.

## THE STORY OF A RADIO PLAY-Cont.



A recent photograph of Whitaker-Wilson, whose "Str Christopher Wren" was broadcast in October. In this article he tells the story of the production of a radio play

German visitor it was easy enough to "fade" back to the cathedral at intervals in the play, using the organ to suggest St. Paul's.

The next idea was to portray John Evelyn and Dean Sancroft discussing the state of the old building. Although I did not want to overload the dialogue with historical matter—surely a bad fault—I had to risk making references to St. Paul's as it stood in those days.

#### Second Cathedral

Actually the cathedral which they were discussing was the second on the site. It was begun in the reign of William Rufus. Strangely enough, the Conqueror thought of taking down the first St. Paul's (built by Æthelbert of Kent for Bishop Mellitus about the year 600), but a fire destroyed it, thus preventing the necessity.

History certainly repeated itself when Wren wanted to take down the second cathedral in 1666, for the Great Fire destroyed it!

The scene with Evelyn and the Dean was founded on fact; Evelyn did see the King on the Dean's behalf, suggesting Wren should be made deputy-surveyor and that he should take the cathedral in hand. The scene where Evelyn sees the King was one of the easiest to write;

it seemed to come very naturally.

The scene in St. Paul's churchyard where the Dean, Evelyn, Wren, the Bishop of London, and the government representatives all met to discuss what should be done, was not hard to write as Evelyn's diary and Wren's own reports helped me a great deal.

I drew the Bishop as rather a "silly ass"; that, also, was founded on fact. Dr. Humphrey Henchman was not a very brilliant man.

Five days only after the meeting the Fire broke out. The only way for this was to use the narrators and any effects the B.B.C. could supply. Michie, of the effects department, is capable of creating any noise ever thought of; so that did not worry me.

A fade-back to the cathedral to find the verger and the German tourist climbing the steps to the lantern above the dome served to introduce the fact that Wren was about to marry Faith Coghill. I wanted this scene as a relief from men's voices and also for a little love-making.

I did not dare to suggest Wren was

"engaged," because he was not a ctually betrothed to Faith for a year or two afterwards. So I had to be content with his being "a bit enamoured of her," as the verger put it.

The scene where Wren blew up the piers of old St. Paul's was merely conversation founded directly on book." The part where the workman picks up the bit of tombstone with Resurgam ("I shall rise again") engraved on it is one of the best-

known stories about Wren. It naturally suggested a little drama.

He could so easily predict that one day he could say of the cathedral, not Resurgam—" I shall rise again "— but Resurrexi—" I have risen!" Thus there was a chance of some real drama.

Then, knowing that an hour only was allowed me, I began to think of ending it. Naturally a fade back into the first scene in St. Paul's cathedral was the only thing. The verger was being thanked by the German for taking him round. I had still to tell how George I dismissed Wren from the Surveyor-Generalship, but felt disinclined for the narrators again.

#### Comedy Fashion

So the verger told the yarn and gave a good deal more information at the same time, all in a comedy fashion.

As Wren appeared old and tired—as he would do on the day of his death at nearly ninety-one—it was necessary to refer to him again. So I got rid of the German tourist, the verger telling him to have a look at St. Martin-in-the-Fields as he walked along the Strand. I admit I dragged in that bit about James Gibbs (Wren's pupil) building St. Martin's at the time, because the church is so popular with listeners.

Having got rid of the tourist, Wren



History certainly repeated itself when Wren wanted to take down the second cathedral in 1666, for the Great Fire destroyed it!

### BY WHITAKER-WII SON

naturally appeared. He talked in these plays, you must understand, rather a metaphysical fashion to the verger, as probably a deep scholar, such as he, might do. Finally, he bade the verger good-night, changing it to good-bye as he realised this was the last time he would ever see his cathedral

#### Wren's Death

The verger's exit seemed the moment for me to end the play by letting Wren give his thanks for having been allowed to see every stone in his cathedral in its place. Then the narrator could give a few lines recording his wonderful death at his house in Hampton Court Green. I have seen that house and the room where he breathed his last. Somehow that did not end the play.

Then the thought of the architect's 300th birthday occurred to me. Why not write a fantastic Epilogue and have him in the cathedral once more on October 20, 1932? The Epilogue was easy enough to write, but I had a bit of a fright about the spirit voices. The two narrators were to speak the part together. Even with the echo helping them it was found that there was no mystery about the effect. They sounded too human.

Unfortunately I had to leave before the end of the "dress" rehearsal. I went away from Broadcasting House very dejected, feeling that this Epilogue would be a failure. In the train, on my way to keep another appointment, I hit on the idea of setting the dialogue to music, using plainsong tones. After my appointment I rushed back to town by the next train.

#### Spirit Voices

In a café I set the words and suggested to Howard Rose, a few minutes before the broadcast, that I should intone the part. He agreed and, without rehearsal, I played the part of the spirit voices, trusting to the echo to help me produce an etherial effect. [The Epilogue was omitted on the occasion of the second broadcast because of the time factor.-ED.

Then came the production. My manuscript, sadly hacked about by myself and Howard Rose (who was to produce the play) was handed to a typist and "roneoed." Nothing ever happens at Broadcasting House until plenty of copies are struck off. All are allotted by Val Gielgud, who is director of these productions, to one of the actual producers.

For my play he chose Howard Rose-and very good he proved to be. I can tell you he taught me something in dramatic production! I decided to be at every rehearsal just to see what really took place.

Naturally he does these things in rotation. When I first asked whom he had cast for the various parts, he had not the remotest idea what he was going to do. When I next made

inquiries I found the whole play had been cast.

The two narrators-George Relph and Harman Grisewood -were evidently chosen because their voices were not in the least alike. For Wren, Rose cast Peter Ridgeway, whom I came to know fairly intimately during the production. His idea there was obviously to someone who could be charming and who could also make his voice sound old for the cathedralscenes, quick and decided for

the young surveyor, and also virile for the spirit who returns to earth in the Epilogue.

The casting of Sancroft and Evelyn—both serious characters might have been a failure had not the producer contrasted men like Scott-Gatty and Patrick Curwen. Those two were a great success.

Wilfred Fletcher, as King Charles -candidly speaking—was a bit of a shock to me. I was caught badly. He did not look like King Charles

That is where any unwary person might be caught at first. I forgot he would not be seen and that the voice was the only thing that mattered. His interpretation of the part pleased me enormously in the end

Lady Coghill and her daughter

Faith-Ann Stephenson and Gwendolen Evans-were obviously chosen carefully. Both proved admirable.

We all met a week before the first broadcast. There were to be four rehearsals in the studio—personal rehearsals, that is-and four from the dramatic control panel. At the first the play was read. I rather imagined Howard Rose would just let it be read. Not he! He began on inflections immediately. Neither did he cease until he persuaded everybody he was right. He certainly persuaded me.



The scene with Evelyn and the Dean was founded on fact; Evelyn did see the King on the Dean's behalf, suggesting Wren should be made deputy-surveyor and that he should take the cathedral in hand

After the rehearsal he told me he thought we should have to cut a good bit out as the play was too long. I spent the whole afternoon with him and we cut every possible sentence that could be cut without damaging the play.

#### Disturbing Experience

The experience of hearing lines one has written spoken by other people—and in such sincerity, too is rather disturbing. I came away miserable after the first rehearsal. It all sounded hopeless to me. After the second rehearsal it certainly sounded better and I began to appreciate that Howard Rose had soaked himself in the atmosphere of the play.

His own copy of it was marked all over with inflection signs. Evidently

## THE STORY OF A RADIO PLAY-Cont.

he was taking no chances. At the fourth rehearsal it began to go smoothly and the actors began to "gag in" bits here and there.

Aubrey Mather, who was so clever as the verger, convulsed us with some of his lines. I began to think I had really written a comedy part for him.

#### German Convulsions!

As for Abraham Sofaer, he determined to be a German tourist and nothing but a German tourist for that play. I left him free to do more or less what he liked so long as he kept to the character. He convulsed us all with his German observations.

When it came to the control panel things began to sound more like broadcasting. I went with the producer and sat near the panel to watch the various controls. There is a large

loud-speaker in one corner of the room and a microphone for the producer's use. The actors remained in 7B and 7C as before.

When they spoke we heard them. When the switch was reversed, they could hear us through their loud-speaker, but we could not hear their replies. So that a conversation meant juggling with the switch a good deal.

Naturally the actor's voices, no matter how many studios are in use, are under direct control at the panel, and a controller sits there throughout the play. The effects department is also connected up and can be spoken to through the microphone.

The actors are "flicked"—in other words, they are given lights when to begin.

In difficult scenes, like the one where the battering ram was used by Wren to raze the piers of the old cathedral, lights are given during speeches.

Peter Ridgeway (as Wren) could not hear the crashes. He simply waited for them and "took a light" for his next sentence.

Controlling one of these radio productions is no child's play. You have to keep your wits about you or the result may be the reverse of what you really want. The effects

department has to be signalled when necessary, even though they have their own copies, well marked, and can hear the play by headphones.

The experience of writing my first radio play has taught me that every sentence of what I may write in the future *must* be rehearsed by myself aloud before letting it go down on to

Surprisingly little of my dialogue was altered, as a matter of fact, but what we did alter—often at the suggestion of the actors themselves—could have been right originally had I had any previous experience. To say that it is fascinating—this experience of hearing others deliver what you have written—is saying the least of it.

Watching your actor build up his part by careful inflection, and delivery generally, is absolutely thrilling.

You soon get out of the way of long

I did not dare to suggest Wren was "engaged", because he was not actually betrothed for a year or two afterwards. So I had to be content with his being "a bit enamoured of her", as the verger put it

speeches and learn to split things up. Also, you soon learn to make the characters call each other by name, remembering that you yourself know who's who, but that the listener does not know until you have taught him.

I have often been bewildered when playwrights have not exercised sufficient care in this very important matter and I determined to make it quite clear who was speaking.

Another point, I found, is that you must make it clear where your

characters are in your first lines. We are all getting good at taking in drama through the ear alone, but we cannot be expected to work miracles.

Another thing that has occurred to me is that it is no good to write very short parts. I had to do it in "Wren" because I wanted historical characters who actually lived and who were important in the story, but in Mozart, the first of a series of radio plays I am writing for Broadcasting House on the lives of the musicians, I am trying to do with less people and make their parts longer. I was very struck with the thorough methods of the B.B.C.

#### Heat of Inspiration

Talking to Val Gielgud about Mozart I suggested we might have a record or so of the composer's music here and there. "Not a record," he said. "I will get you the

said. "I will get you the E Orchestra and the Wireless Chorus. We may as well do it properly." From that I think the best way is to write at white heat of inspiration and ask boldly for what you want when it comes to the point. They seem to expect you to do so.


One of the radio critics recently said he was of opinion that there were a lot of amateur producers at Broadcasting House. You can take it from me that it is not so by any means. Broadcast plays have a great future before them.

Val Gielgud is not asleep; neither is he an amateur. As for Howard Rose. I say frankly I have the greatest admiration for the thorough way in which he works. I

do not suppose he realised it, but he made me quite uncomfortable that he should take so much trouble to have my lines done just as they should be.

I felt inclined at times to suggest altering the lines, but he simply went on as though I had been Shakespeare or somebody. I am sure I am right in saying if you write a play for broadcasting, all you have to do is to cry for the moon.

# CAN YOU DESIGN BEF-NATAE 2F13



wireless for some time you can probably take three valves and couple them with a few components to produce a working receiver. That

is not design, however.

You can call it design, if you will, but how different from the commercial man upon whose work the fortunes of his firm rests, who painstakingly, day after day, examines this part and that part, tests circuit after circuit, and all the time tries to produce better results with more reliable working—and all for less money than before!

#### Difficult Subject

When you come to look into the matter a little more fully you sense the magnitude of the subject.

I have made a sketch (Fig. 1) showing a few of the possibilities, leaving out many important things such as the power supply, the plate circuit decoupling, and the grid-bias arrangements.

There are three valves, one naturally being the high-frequency amplifier, the next the detector, and the last the power valve. Then there are the various parts which are connected to provide such selec-

F you have been interested in tivity, quality, power, and magnification as seems to meet the require-

There are several ways of starting to work out a design. A good way is to work from the loud-speaker end. Thus we can start by fixing on the loud-speaker and power valve, as we know how much volume can be obtained from various valves and loud-speakers when the stage

is fully loaded.

When the power is to come from the mains we can, if we like, disregard the voltage and current required and choose, say, a moving-coil loud-speaker and the valve capable of providing the necessary output.

A large pentode may be chosen when great volume is needed, or a smaller pentode or a triode for less out-

put.

The high-tension voltage supply can be fixed to suit, the valve being run at its maximum voltage and current or at a lesser value. there is scope here and the merits of directly-heated and indirectly-heated valves may be considered.

coupled to the valve and a tonecorrecting or a safety resistance be provided in the case of a pentode.

We can use a transformer coupling with or without a choke-condenser filter. The connections are shown in Figs. 2 and 3. Here there is scope for experiment, and the parts can be arranged in various ways.

First the transformer or choke

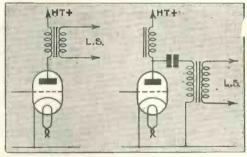


Fig. 2.—Output circuit for three-electrode valve, with and without a choke-condenser filter

must have enough inductance when carrying the plate current. If the inductance is too little, low notes will be lost. If the ratio of the transformer is wrong, power will be lost.

Secondly the coupling condenser must have enough capacity or there Now the loud-speaker must be will be a reduction in the strength

speaker

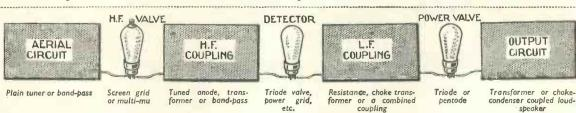



Fig. 1.—Skeleton layout of three-valve circuit with the chief combinations indicated

### CAN YOU DESIGN A SET?-Continued



RADIO "RESEARCH" IN THE FAR EAST

A radio class at a school run by English missionaries among the poor classes of Japanese

of the low notes. Its rated working voltage must be high enough, too, or it might break down after a while.

The third point is in connection with the resistance-condenser filter used with the pentode of Fig. 3.

#### High Notes Reduced

If you lower the resistance the strength of the high notes will be reduced, and this will also happen if you increase the capacity of the condenser. The values must be proportioned to suit the valve and loud-speaker.

One diagram shows a resistance and condenser joined to the auxiliary grid of the pentode. These parts

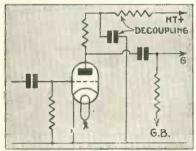


Fig. 4.—Decoupled detector circuit with resistance coupling to next valve

are sometimes necessary for decoupling the grid or for reducing the value of the high tension applied to the grid.

It is easy enough to work out the value of resistance if you know the current passed, as 1,000 ohms drops 1 volt per milliampere. Usually

though, the best value of resistance is found by experiment.

A condenser of 1 microfarad is nearly always suitable, but it must be capable of withstanding the full

pressure of the high tension and a bit more for safety.

An examination of the various sets described in "Wireless Magazine" will show usual values which can be used as starting points if you are producing something new yourself.

Having thus roughly described the output stageand don't forget to test quality with the loud-speaker in the cabinet—we must look

at what is really a much more complicated stage. This is the detector and its coupling.

The detector rectifies the highfrequency signals. We get reaction from the detector, and we couple this valve with the grid of the power valve.

Now there are several possible couplings. We could use a resistance coupling, for example. With a resistance coupling we might obtain a magnification of about 80 per cent. of the amplification factor of the valve, that is, 28 when the valve has an amplification factor of 35. This means that if the power valve has a grid bias of negative 20 volts the detector must handle a strong signal to load it.

suitable, but as the voltage of the plate might be rather low owing to the fall in voltage across the anode resistance (Fig. 4) and the decoupling resistance, which is practically always necessary, the chances are that choke coupling would be better.

#### Choke Coupling

The choke coupling (Fig. 5) has the advantages that the voltage drop in it is less than that across a resistance, and the magnification may be a little greater. This is a good arrangement when power-grid detection is desired. You cannot have power-grid detection and a step-up transformer with the usual detector

With the transformer connected as in Fig. 6 and having a 1:4 ratio, with a power valve having a grid bias of 20 volts, the voltage of the speech frequencies which must be set up across the primary fully to load the power valve is about 5. The input to the detector is but a fraction of this, as the usual mains valve has an amplification factor of 35.

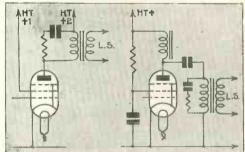


Fig. 3.—Output circuits for pentode valve, with and without a choke-condenser filter

Not every transformer would be suitable for the circuit of Fig. 6. The plate current might be 5 milliamperes or more and many transformers when carrying this current would give poor results.

A different circuit can be used, as in Fig. 7, which shows a resistancefed transformer. There are variations of this circuit.

#### "Auto" Coupling

A choke may be used instead of the resistance and the transformer may be auto-coupled. The value of the condenser is important, chiefly in connection with the strength of the low notes, and it must be capable of withstanding the maximum pressure in the circuit, which may well be Power-grid detection would be much above the normal high tension

#### USEFUL HINTS BY W. **JAMES**

If the value of the anode-circuit choke or resistance is too low the amplification will suffer and the relative strength of the high and low notes may be affected.

A transformer designed to work with a small or no direct current in its primary winding may be chosen instead of the usual type.

In the circuits of Figs. 4 and 5 there is a grid leak. This must not be of high value when working into a fair-sized power valve and it should normally be no greater than about 200,000 ohms in resistance.

From this value it is possible to fix a suitable size of coupling condenser.

If this were, say, .0005 microfarad, there would be a great loss in the lower notes as the impedance of the condenser would be so high in comparison

with the resistance of the grid leak. A good value would be .1 microfarad, but the insulation resistance must be very high. With these two values (of leak and condenser) all notes would be transmitted very well.

There are, of course, capacities across the grid leak and anode resistance or choke, but these would normally not be enough to weaken the high notes.

The detector will have a grid condenser and leak (anode bend not being used these days) and also certain components in the anode circuit to carry high-frequency currents.

It is necessary to do two things. First, to provide a means for stopping any high frequency reaching the power valve; and secondly, to provide a satisfactory path for highfrequency currents from plate to filament or cathode. There is also the reaction circuit to be considered.

Fortunately, one combination is all that is necessary as a rule. We see this in Fig. 8. There is a highfrequency choke, a by-pass condenser and the reaction circuit, comprising a coil and tuning condenser.

Briefly we may say that the high-

HJ.+

GB

Fig. 6.—Typical circuit with standard low-frequency transformer coupling

frequency choke tends to stop any condenser vides an

high - frequency current from reaching the lowfrequency circuit, and the by-pass proeasy path for the high - frequency currents to pass to the cathode or filament. There

is also a second path through the reaction circuit.

Now the larger the condensers, the easier is the path for the highfrequency currents, and the better the results from this point of view. But the larger the capacities the more are the top low-frequency notes reduced.

Here, then, is a good opportunity for experimenting and a further point to note is the relative values of the by-pass and reaction condensers. I have used a bypass of from .0001 to .002 microfarad and a reaction condenser

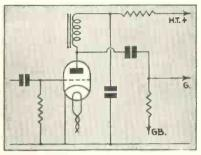


Fig. 5.—Choke-coupled detector circuit to avoid large drop in high-tension voltage

of .0002 to .0005 microfarad. Much depends upon the lowfrequency coupling and the valve, for when the valve is of low impedance and when the anode resistance is low as well, large capacities may be used.

When using a valve of higher resistance the capacities must be smaller in order to reduce high-note loss. But, of course, when a pentode is used a bigger loss can be tolerated than when the output valve is a triode.

There is much scope here for hours of experimental work.

#### Grid Leaks and Condenser

Usual values for the grid condenser and leak are .0002 microfarad and 2 megohms. The values can often be reduced with advantage to .0001 microfarad and 1 megohm or even less, down to .25 megohm. As the values are reduced so is the high-note loss in the grid circuit of the detector reduced.

The values of the parts associated with the detector affect the smoothness or roughness of the reaction. Quality, sensitivity, power-handling



THE HOME OF THE TERMINAL AND THE WANDER PLUG Part of the main show at the Belling Lee factory. In the foreground can be seen clamping and eyeletting processes, with a power bench on the left.

## CAN YOU DESIGN A SET?-Continued

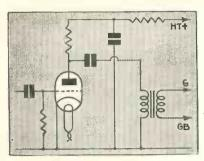


Fig. 7.—Transformer circuit with resistance feed to conserve the primary inductance at a high value

capacity and the reaction have all to be considered, therefore.

The valve before the detector, a screen-grid, can be of the ordinary type or of the multi-mu pattern. Then there are the tuned circuits and the volume control to be considered.

#### Easy Volume Control

There is no doubt about the ease with which amplification can be controlled when the valve is of the multi-mu type. This is a big point.

With regard to the tuning and selectivity, two or three circuits may be necessary. If there are to be two circuits (shielded, of course) one will couple the aerial to the grid of the high-frequency valve, and the

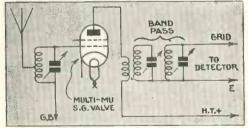


Fig. 9.—Circuit with band-pass tuning between a variable-mu valve and the detector

other will couple its plate and the detector.

When, however, three circuits are necessary, the point arises as to whether the band-pass circuit shall couple the aerial and valve, or the high-frequency valve and detector.

This point can be decided after the high-frequency valve has been chosen and, personally, I would put the band-pass circuit between the valves when using a multi-mu screen-grid, but between the aerial and the high-frequency valve when using an ordinary screen-grid valve as in Figs. 9 and 10.

There are, of course, several ways of arranging the circuits themselves. You can use a high-frequency trans-

former type of coupling between the valves or a high-frequency chokefed circuit.

The results as regards selectivity and possible magnification may not vary much whichever method be used, and it is possible to have equal stability.

The whole matter is really one of which is the best to use from the points of view of convenience and cheapness.

Similarly with the aerial circuit,

a tapped coil or transformer can be used, with suitable switching. There is much to be said for simple switching, of course, and simple coils may be decided upon in order to gain the advantage of fewest switch contacts.

The whole subject of the design of coils is a vast one and there is here ample scope for experiment.

From this brief outline it will be seen that there are

many possible arrangements and values of parts. The results depend upon the working of the parts collectively, that is upon the whole arrangement. An individual section may be well designed, but a poor

aerial coil may halve the sensitivity.

Interaction between wiring may be the cause of instability and low high-frequency magnification. The parts may be poorly placed and lead to hum in a mains set, and so on.

It will, therefore, be seen that there are many factors

for consideration. If you are experimentally inclined, but do not know very much about the subject, the finest method is to build one of the published sets upon a large baseboard and then to take one circuit at a time. Change the components and note results. Try the

BAND PASS

OR DETECTOR

OR DETECTOR

E

WHITH

Fig. 10.—Circuit with band-pass tuning between the aerial and the valve

effect of altering this part and that.

Experiments with high-frequency circuits may usually be made at little cost as coils are easily wound and there is no need for switching in an experimental set.

But great care must be taken afterwards when switching is included, as it is possible that couplings may be produced by the contacts and wiring.

There is one particular point to look out for and that is the obtaining

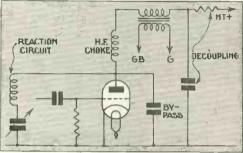


Fig. 8.—Transformer-coupled circuit with addition of high-frequency choke and anode by-pass condenser

of exceptional results with definite valves.

You might find it possible to hot up a high-frequency circuit with the particular high-frequency valve used only to discover that the circuit is unstable with a different valve.

But still, there is no doubt about the exceptional results which can be obtained when a circuit is gone over and full use is made of all parts, much the same as a hotted-up car can be made better than a standard one.

#### Chief Interest

It is here that the chief interest in experimenting lies for many people.

The ear is not able to detect slight differences in volume or sensitivity, and it is advisable to use meters as far as possible. When experimenting with the high-frequency circuit, for example, a meter connected in the anode circuit of the detector will be of great help.


A number of small improvements which, by themselves, do not produce an audible change in results will probably together make a marked difference.

In fact, the importance of making measurements instead of relying upon the ear cannot be over-estimated. Inexpensive meters will serve for many measurements.

# A Popular Quintet



An impression in caricature of the Gershom Parkington quintet who, since their first broadcast on December 27, 1928, have frequently delighted listeners with their transmissions of popular orchestral music



WHEN times are prosperous and a company is making money hand over fist, extravagance goes unchecked. Somebody thinks it would be good to build palatial new premises, so up they go, and it is nobody's business to find whether the new expenditure is justified.

#### Hard Times

But what a different story when times are hard! Every item of expenditure is examined to see whether it is necessary, or whether some way can be found to achieve the same purpose at lower cost.

If any profit at all is to be made—indeed if bankruptcy is to be avoided—every penny has to be con-

In radio to-day, at least so far as technical progress is concerned, we are suffering from overprosperity. Almost daily we hear of new increases of power at the transmitters, the power radiated is modulated almost to the full extent, while receiving apparatus has gone up so much in sensitivity that results are obtained to-day with only three valves which only a few years ago were unobtainable with any number.

Now I have been examining the position recently in connection with new research work I have undertaken, and I am appalled at the terrible extravagance to which we calmly acquiesce.

Our valves have increased so much in efficiency and the gain per stage is so much higher than it was that we are blind to the fact that we are not getting one-half of the sensitivity which we should obtain if we went right out for efficiency.

Take, for example, coils. The losses in the average modern screened coil makes me shudder! It is not long ago that investigations were made into the losses of the average coil (I am referring to the time when plug-in coils were used and the modern dual-wave coil was unknown), the result of the investigations being that losses were reduced to a minimum. Attention having been directed to the subject of losses, investigations were stretched over a wide field and variable condensers were found to be well down the scale in efficiency.

Prior to the low-loss investigations inefficient coils and poor condensers

had been the rule. Losses due to the passage of the field through dielectric material of poor quality had been the main trouble with the coils; concentration of the electrostatic field through solid dielectric of poor quality was the main trouble with variable condensers.

In the case of coils a big improvement was made by choosing suitable formers, using the correct gauge of wire, and arranging the coil in such a way as to have a high proportion of inductance to resistance.

#### Startling Improvements


When this was done the improvements effected were startling. Condensers were raised to a high level

of efficiency by redesigning them in such a way that insulating separators were not only reduced to a minimum but they were so placed that only a weak electrostatic field could pass through them.

As soon as we were through this stage the valve manufacturers decided that it was time to put up the efficiency of valves, whereupon mutual conductances became steadily higher.

Then, like a gift from the gods, came the screen-grid valve and the overall efficiency of the set went up with a bound. By this time, too, everyone insisted on having tuning coils made in such a way that the change-over from the medium to the long waveband could be made by one movement of the switch.

And now came another trouble. The open type of coils had not given much trouble when the gain was relatively low, but with the new high gain it was found



MODERN COIL EFFICIENCY
This fine chassis for an A.C. set is equipped
with quite large and efficient coils, which can
be seen in the centre of the set

necessary to shield them. If you put the shield too close to the coil the losses become very high and thus you must either make a very large shield for a normal size of coil or else make a very small coil in a reasonable size of shield.

#### Lower Efficiency

You cannot make a small coil without reducing the size of wire for a given inductance and, with the concentration of the long-wave winding and the reaction winding into the small space available, efficiency began to drop considerably.

Have we noticed this? Not in

most cases !

I find, too, that some of the cheap condensers now being marketed have reverted to the old pernicious method of construction with which the electrostatic field is concentrated through small insulated washers. But nobody seems to worry, we have gain to spare, so why make anything efficient :

This is not how progress should be made. If you want to know what you are missing with some modern coils you should take a 21-in. former and wind, not a dual-wave, but just a medium-wave coil with some sixty turns of about No. 20 gauge wire, spacing the turns with a thread.

At the bottom end of this coil wind on about a dozen turns of fine wire as a reaction winding and ignore the

long-wave side.

Connect this up to a high-grade variable condenser and tap the aerial about two-thirds of the way down through a .0003-microfarad airdielectric variable condenser. Connect it up to a detector valve and one transformer-coupled low-frequency stage and you will be agreeably surprised at what can be brought in on an average night.

#### Not All Condemned

Do not think for a minute that I am condemning all of the coils now sold. In this regard I think the larger coils (not screened) sold for home constructors are by no means bad, and some of the screened types are good.

The whole subject is worthy of attention, and I am inclined to think that if we have efficiency to throw away we might carefully consider 1.—STANDARD FREQUENCY OF where is the best place to sacrifice it.

1,000 CYCLES. where is the best place to sacrifice it. By having low-efficiency coils and condensers we are sacrificing one of

the things we need most—selectivity. Think it over!

# Keeping Stations on Their Wavelengths

OR some years past the radio station attached to the National Physical Laboratory has been transmitting at regular intervals fifteen different radio frequencies for the accurate calibration of wavemeters and other apparatus, in order to help transmitting stations to keep to their allotted wavelengths.

It has now been decided to change the programme. The fifteen radio frequencies are replaced by the G.M.T. 10.40 Announcement in morse. "CQ de G5HW (three times). Standard frequency transmission at 1,000 cycles per second."

10.45 Transmission of modulation frequency uninterrupted.

Modulation frequency changed minus 2.5 parts in a million. (This is so that those receiving the transmissions can decide whether their own frequency of 1,000 cycles is above or below that of the National Physical Laboratory standard).



THE POST OFFICE MEASURES FREQUENCY At Dollis Hill, in north-west London, the Post Office owns a research station. This photo-graph shows part of the frequency-measuring equipment

transmission of a single audio frequency superimposed on a radiofrequency carrier wave.

This standard transmission is made on the second Tuesday of each month on a wavelength of 830 metres, the modulation having a frequency of 1,000 cycles. The accuracy is about two parts in ten million.

A second standard frequency transmission, intended largely for amateur experimenters, will be maintained in the form of a continuous wave on 168 metres. This is transmitted on the first Tuesday in March, June, September December.

The following time tables give full details of the two transmissions :-

Standard Frequency.—1,000 cycles. Carrier-wave Frequency.—360 kilocycles (830 metres).

Date.—Second Tuesday in month. Time.—10.40 to 12.00 G.M.T.

11.55 Announcement in morse. "CQ de G5HW. Correction to standard frequency plus minus x parts in 10 million " (three times). 12.00 Programme terminates.

### 2.—STANDARD FREQUENCY OF 1,785 CYCLES.

Standard Frequency.-1,785 cycles (168 metres).

Date.-First Tuesday in March, June, September, and December.

Time.—21.00 to 22.00 G.M.T. G.M.T.

21.00 Announcement in morse. "CQ de G5HW (three times). Standard frequency transmission at. 1,785 kilocycles per second.

21.02 Continuous dash.

21.10 Announcement as at 21.00.

21.12 Continuous dash.

21.20 Announcement as at 21.00, 21.22 Continuous dash.

21.30

Announcement as at 21.00.

21.32 Continuous dash. 21.40

Announcement as at 21.00.

21.42 Continuous dash.

21.50 Announcement as at 21.00.

21.52 Continuous dash.

Programme terminates.

# matic Volume Contro

INCE I wrote the two articles SINCE I wrote the two articles already published\* on the subject of automatic volume controls, it has occurred to me that there are two other types of circuit that should be mentioned, since each has certain advantages over those I have already dealt with.

The first is interesting in that it

By P. WILSON, M.A.

A Mazda UU2 valve answers the requirements very well indeed.

Of course, in this arrangement, as in the ordinary diode detector, the low-frequency signals are not amplified in the detector stage.

Nor is there a separate anode

standing idle inviting to be used either for the purpose of a tuning indicator, as previously described, or merely in order to obtain a better gridcurrent characteristic; both the anodes are

here used, as it were, as grids.

In a special valve introduced in America this season, and known as the Wunderlich, this requirement has been met. This valve has one anode and two grids, which are insulated from each other but intermeshed so as to be symmetrical with respect to the cathode.

In this case the two grids can be connected to the ends of the tuning

HT+ASCREEN

coil (Fig. 10) with the rectifying elements joined up to a centre-tap, as above, and the anode can be used either in ordinary way for connection to the succeeding valve as in a grid-leak triode

detector, in which case the lowfrequency signals will be amplified before being passed on, or alternatively it may be used for either of the special purposes I have mentioned.

lich valve has in common with the arrangement of two valves coupled together as a push-pull detector, though the actual operation of the Wunderlich is better described as push-push rather than push-pull.

matically cancels out inside the valve.

This is a feature that the Wunder-

Of course, a two-valve push-pull arrangement could equally well be used though naturally it is more expensive.

#### Effect of Modulation

The other type of circuit is based on a different principle altogether, and to appreciate its operation and its characteristics it is best to go back to the statement of the fundamental requirement which I gave in my first article.

This was as follows :-

The principle of an automatic volume control is simply this: We have to find some part of a circuit after the high-frequency amplification in a receiver, or we have to design a special circuit for the purpose, in which a voltage is built up varying with the signal strength as passed on by the high-frequency amplifier . . . Then high-frequency amplifier . . . we have to feed back this varying voltage to the high-frequency amplifier in such a way that it will reduce the amplification as the signal strength increases and increase it as the signal strength decreases.

Note the words in italics. In all >- HT+

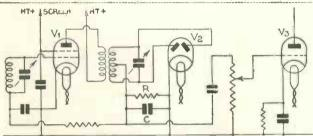


Fig. 9.—Automatic volume control operating from a full-wave

employs a full-wave rectifier as detector, though in other respects it is similar in its operation to the diode grid-leak rectifier. The fundamental circuit arrangement is shown in Fig. 9.

Here v, is a variable-mu screengrid valve, v2 is a full-wave rectifying valve acting as a double diode detector, and v<sub>3</sub> is the following lowfrequency valve.

#### Full-wave Detection

The grid rectifying elements are R and C, but for the latter a tuned acceptor circuit can well be substituted as previously described. These rectifying elements are connected at one end to a centre-tap of the tuned-grid coil, the ends of which are respectively connected to the two anodes of the rectifier.

By this artifice full-wave rectification is in effect secured and the grid current passing through the grid leak R is roughly doubled.

Provided a suitable valve is used for V2, therefore, the efficiency both as a rectifier and for the purposes of automatic volume control is considerably increased.

A suitable valve is one in which the two anodes are symmetrical with respect to the cathode and in which the grid current is of the right order.

Fig. 10.-Automatic volume control with a Wunderlich valve detector

In the former case, the arrangement has a very special advantage in that the high-frequency signals arrive at the two grids in opposite phase and high frequency is therefore no carried on past the anode; it auto-

the examples so far given the varying voltage has almost thrust itself upon us in the detector circuit. Our only real concern has been to make the range of variation big enough. But it should be noticed that these methods concern themselves only with the signal strengths of the amplified carrier wave. They have no concern at all with the depth of modulation.

If two stations produce carrierwave signals of equal strengths the automatic volume controls so far described will choose the same particular degree of amplification for the high-frequency (or intermediatefrequency) portion of the receiver, notwithstanding the fact that one station may be modulating the carrier much more deeply than the other.

The audio-frequency signals passed on by the detector stage may therefore be of very different strengths in the two cases.

In short, the controls are not really automatic volume controls at all, though I have no doubt the name will continue to stick to them; they are automatic sensitivity controls.

#### Volume-level Control

The method I am now going to describe is an automatic volume level control in the strict sense. The voltages fed back to control the high-frequency amplification are proportional to and are derived from the audio-frequency currents as fed to the loud-speaker. In this way variations in depth of modulation between different stations are effectively dealt with.

At first sight this appears to be a better idea altogether. But if you think for a moment you will appreciate that there is a hidden snag of rather a serious kind. Consider, for example, what will happen when an orchestra is playing.

If it produces a loud note there will be a relatively large audio-frequency current fed to the loud-speaker. The automatic volume control will then function so as to reduce the amplification.

#### Distortion

On the other hand, when a soft note is being produced there will be a small audio-frequency current and the

control will operate to increase amplification.

In other words, the control will make loud notes softer than they should be and soft notes louder. And since the loudness of a note depends not only upon the current being fed to the loud-speaker, but also upon its frequency, the control will operate differently for notes of different pitch.

# Seeing His Relations

In days gone by great-grandpa used to say:
"I hope to see you all on Christmas Day."
Relations gladly flocked to him in dozens,
Grandchildren, nieces, nephews, great and small,
His house was large enough to hold them all—
Babies in arms, wee tots, and countless cousins.

But now when flats—and incomes—are so small
The host, who cannot take this view at all,
Is less hospitable, though, doubtless, wiser:
The modern grandpapa is wont to say
To all his relatives: "On Christmas Day
I hope to see you—on my televisor!"

LESLIE M. OYLER.

で の とうなんでんとう れたの れる れる れる れんし

Such a control, therefore, is very far from being distortionless.

In practice, I understand, these disadvantages are not nearly so disturbing as they may appear on paper. And since this is the method adopted by one of the leading firms in America and since in any case it is easily added to an existing receiver, I came to the conclusion that my description of automatic volume controls would be incomplete if it had no reference to it.

I therefore give the fundamental circuit in Fig. 11, though I have not actually tried it myself. It will be seen that some of the audio-frequency current from the output valve is fed through a potentiometer P, which controls the diode rectifier and V, produces a uni-directional current flowing in the resistance R, which is connected between the grid circuit and the cathode of the screengrid valve. The potentiometer P governs the range of the automatic control.

The direction of the positive current in the rectifier being from

anode to cathode, the direction of the current in the outside circuit is therefore as shown by the arrows. The grid of the screen-grid valve is thus negative to the cathode, as of course it should be.

On the whole, it appears that of the methods I have described those which are the most satisfactory, from the point of view of causing the least distortion, are the diode grid rectifier and its derivatives.

#### Improved Characteristics

My own method, described in the second article, is in one sense a derivative of the diode grid rectifier though, owing to the use of a definite positive voltage on the anode, it appears to have substantially different and improved characteristics.

Of the methods using triode detectors the push-pull grid-detector and the Wunderlich detector have distinct advantages in that high-frequency currents are kept out of the low-frequency amplifier, but both of them are limited in the input they will stand by the curvature of

the anode current/grid volts characteristic of the valve.

For this reason as soon as we get a Wunderlich type of valve in this country I shall proceed to use it after the manner of my own circuit, in which, of course, it will still function as a full-wave rectifier, though I shall lose the high-frequency cancellation property.

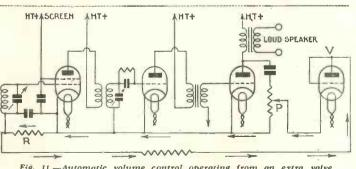


Fig. 11.—Automatic volume control operating from an extra valve controlled by the output circuit

# RADIO IN REVIEW

Battery-driven Sets : Electrostatic Loud-speakers : Telephone Recorders

Sidebands Again :: Super-het Developments

NE great advantage of using the mains is that one need not be over-economical in current consumption. With a battery-driven set, on the other hand, anything which helps to cut down high-tension current, without affecting volume or quality, is well worth consideration.

The power amplifier, of course, makes the biggest drain on the high-tension battery, and it does this so long as the set is "alive," that is, whether signals are being received

or not.

#### Cutting Off the Current

A recent improvement is designed to cut off the anode current of the power valve so long as signals are not actually being received, thus saving what is clearly an unnecessary drain on the high-tension supply.

The method employed, which is very similar to that used in certain systems of automatic volume control, consists of applying a heavy negative bias to the grid of the power amplifier so that it is normally "paralysed."

As soon as a signal is received, the carrier wave of the signal is rectified and produces a voltage which opposes the negative bias already on the power valve, so that the latter is now ready for ordinary operation.

Directly the incoming signal ceases, the original bias is again restored to the point where the amplifier passes practically no plate

current.

#### Biasing Voltage

The electrostatic type of loudspeaker, which is already beginning to make its mark, is handicapped to some extent by the necessity of providing a fairly high biasing voltage across its terminals. This does not, of course, involve any appreciable consumption of energy—as is the case in a mains-energised movingcoil speaker, where the magnetic field is produced by a constant flow of current.

The biasing required for an electrostatic loud-speaker is similar to that applied to the grid of a valve,

# By MORTON BARR

It must be there, but it consumes

practically no power.

In one of the new Vogt loud-speakers the bias is produced very simply and conveniently by inserting an extra anode in the mains rectifier valve and using it to provide the extra voltage without in any way interfering with the normal supply of high tension to the valves of the set.

The principle of the home recorder as used for making gramophone records in the family circle, or for "bottling" favourite broadcast items, is now being used to solve a trouble-some problem in telephony.

It often happens that an urgent telephone call is made when there is no one to receive it. Sometimes, too, it might prove very convenient to have available for future reference an "official" record of a two-sided conversation.

The "automatic secretary" is a device which claims to do both. It has been developed in the Loftin-White laboratories in New York—already famous for various radio inventions.

The idea is to place a pick-up coil near the bell-box of the telephone so that it is energised by the magnetic leakage from the ordinary "repeater" windings to make a gramophone record, either of an incoming message alone or of a two-way conversation.

Once bottled in this way, the messages can be repeated as and when required.

The claims made on behalf of the Stenode Radiostat receiver, when it first appeared, were such as to raise considerable doubt—even amongst those well qualified to judge—as to whether they could be reconciled with the physical existence of sidebands in the ether.

In fact, for some time there were two definite schools of thought, one supporting the text-book theory, the other holding that the so-called sidebands were simply a mathematical conception without any physical counterpart.

Last year the Radio Research Board appointed a special committee, under the chairmanship of Professor Appleton, to explore the whole subject. The report, which is now available, states definitely that sidebands do exist, and that the performance of the modern ultraselective receiver is not inconsistent with this fact.

#### Still to Be Solved

The report goes on to state that whilst razor-edged tuning of the high-frequency circuits, combined with tone correction on the low-frequency side, will prevent actual overlap between two programmes, the problem of excluding the type of interference due to heterodyne "whistles" and "chirrups" still remains to be solved.

The minimum number of valves in the early type of super-het set was eight. Nowadays we get better results using only five stages, due in part to the superiority of the modern valve and in part to recent improvements in circuit design.

Another drawback of the older super-het was the "background" of hisses, chirrups, and whistles nearly always present when not actually receiving a programme. By contrast, the modern super-het receiver is remarkably silent on the in-between settings, owing to the special highnote filter circuits used to eliminate heterodyne "mush."

#### "Image" Frequencies

Another difference is to be found in the tuning of the intermediate-frequency stage. The present practice is to use a much higher fixed tuning—of the order of 120 kilocycles as compared with 60 kilocycles—which has the advantage of only passing one of the two so-called "image" frequencies.

This means that each station is heard only at one definite point on the tuning dial, instead of coming in

at two different settings.



A scene in the Portadyne factory

WE have now tried out a goodly number of the new season's mains sets. The question of mains hum in these sets, though not often dealt with at length in our reports, sometimes causes us a great deal of bother. There are, we regret to say, many mains sets that produce a very high level of mains hum in the loud-speaker.

#### Opposing Factors

There are two opposing factors. On the one hand, we have the undoubted advantage of high-capacity electrolytic condensers assisting the On the other hand smoothing. though, many of the modern movingcoil units tend to introduce hum of their own, or to accentuate the hum, noise already present in the set.

Some sets we have tried must have inherently well-smoothed mains circuits because, on connecting an external loud-speaker, the objectionable hum is much less than on the self-contained loud-speaker.

If you are choosing a mains-operated set you should certainly make a 🖁 test of hum level in the reproduction. The way to do this is to de-tune the set so that, while giving maximum sensitivity, it is not actually bringing in any station. Remove the aerial if you like, but, keep on the earth lead.

Then listen carefully at a distance . of about one yard from the loudspeaker. You should hear only a high-pitched hum, if anything at all. At one foot or closer, you will, even in a well-smoothed set, hear a much lower pitched "growling "noise, but since normally you are several yards away from the loud-speaker, this obviously does not condemn the set.

Should you hear the "growling" noise at a yard distance or more, the set is not, in our opinion, adequately smoothed. It will probably sound rough when reaction is pushed to the limit, and will certainly be worse when the earth lead is taken away.

We suggest that a well-smoothed mains set should not need the earth lead to keep down the mains hum. It ought not to be very noticeable, unless the mains supply is known to be noisy, with or without the earth.

It will be interesting to see what eventually becomes of the wireless aerial. Sets are getting so sensitive that the old ideal of a 100-ft. length

#### FREE ADVICE PROSPECTIVE SET BUYERS

To take advantage of this service it is necessary only to mention (1) the maximum price and whether this is for a complete installation or the bare set; (2) where the set will be used; (3) what particu-lar stations are desired; (4) whe-ther a self-contained set with or without aerial, or an ordinary set with external accessories, is premains-driven sets, whether the mains are A.C. or D.C.

A stamped-addressed envelope

for reply is the only expense. Address your inquiry to Set Selec-tion Bureau, "Wireless Maga-zine," 58-61 Fetter Lane, E.C.4. There is no need to send any coupon, but it is essential to give the information detailed above on one side of the paper only. Tell your friends about this useful service. of wire suspended on a 40-ft. pole no longer applies. Indeed, with the latest super-hets and with straight sets using two stages of high-frequency amplification, the aerial is obviously an afterthought.

Some sets this year, we note, are including what is termed an internal aerial. This is usually a short length of wire tacked inside the cabinet, having a total length of 2-3 ft.

#### Good Reception

Even with a three-valver, this small aerial works quite well. We have logged half a dozen foreign stations on the internal aerial with more than one three-valve mains set. Flat-dwellers should be specially interested in this idea.

Often when the mains aerial system, whereby the mains conduit is used as an aerial through a small fixed condenser, fails to give clear reception of the local stations, the internal aerial, or a makeshift bit of wire tacked inside the cabinet and joined to the aerial terminal of the set. will work wonders.

What would you say is the best value-for-money type of radio at present on the market? Not, we think, the "natty" little twovalvers, good though they are, but the handsome three-valve radio gramophones around 30 guineas.

For this relatively moderate price and take into account easy-payment agreements-you obtain a machine that will provide an unending source of entertainment.

Once you have owned a radiogramophone you will never return to a straight radio set.

# Columbia Model 355

HIS is one of the sets that is called a four-valver when really it has only three receiving valves, the fourth being the mains-rectifier valve. Apart from this objection in nomenclature we have nothing but praise for the excellence of the design.

The full, round tone will appeal to all music lovers. There is ample power in reserve, and most of the worth-while foreign stations come

rolling in with the volume control far below its

maximum setting.

A look inside the large and handsome walnut cabinet shows that plenty of good-quality material has been This set is one of the best examples of the classic three-valve sequence of screen-grid, threeelectrode detector and transformer-coupled superpower pentode.

#### Loud-speaker with Good Tonal Quality

These valves work into a mains-energised moving-coil loud-speaker notable for its robust tonal quality and its ability to handle the full output without rattling.

Band-pass aerial tuning precedes the screen-grid

A NUTSHELL SPECIFICATION MAKERS: The Columbia Grapho-phone Co., Ltd. PRICE : £16 16s. VALVE COMBINATION: Screen-grid (Marconi MS4B), detector (Marconi MH4), pentode (Marconi MPT4), and Marconi Ulz rectifier. POWER SUPPLY: A.C. mains of usual voltage and frequency.

TYPE: Table-cabinet set with moving-coil loud-speaker.

REMARKS: A de-luxe three-valver workmanship and full-ty. high-class toned quality.

The knob on the right actuates the wavelength switch and also brings into operation the pick-up function of the set, as well as switching off the mains when reception is not wanted. As this switch knob changes the circuit connections it very ingeniously turns the whole scale, so that the appropriate wavelength range comes up for radio and the other markings for "gramophone" and "off" are equally helpful as an

indication of what the switch knob is doing.

The only other knob is the volume control on the left, which acts as a sensitivity control on the screengrid valve for the greater part of its rotation and adds a little reaction at the maximum setting.

As we have before mentioned, this idea provides a progressive increase in volume for both weak and strong signals, though it is not possible to get the last ounce out of the selectivity because reaction cannot be increased while the overall input is decreased.

Fortunately, in this set the inherent selectivity is very good. The band-pass input has a lot to do with this point, but the accuracy of the entire tuning system also helps. With our standard aerial of 60 ft. we

> MOVING COIL LOUD-SPEAKER

were able to get Mühlacker with London Regional only faintly heard in the background.

Thanks to the efficient band-pass tuning we could get foreigners without interference, save for an occasional heterodyne whistle.

On the mains aerial it was possible to hear a dozen stations at loud-speaker strength. This was with a mains point at the top of the building. There is no increase in the hum when using this aerial.

Three aerial tappings are fitted at the

back so that any required degree of aerial coupling can be obtained simply by rotating a small switch. The aerial lead itself does not have to be moved.

# SCREENED COILS TRANSFORMER PENTODE DETECTOR VALVE

A WELL-DESIGNED CHASSIS This interior view shows the arrangement of the components on the metal chassis. Pro-vision is made for adding a pick-up

VOLLIME TONING CONTROL

A NEAT A.C. THREE
The Columbia model 355 has a very attractive appearance. The tuning scale is calibrated in wavelengths

valve, and there is the usual intervalve tuning between the screen-grid and detector valves. The three tuned circuits are controlled by a three-gang condenser, with a cord-drive to the knob on the front.

Shielding has been carried out very thoroughly. The detector and pentode valves have a special shield round them. This has to be removed by undoing a milled nut when inserting the two valves.

Every set user will be impressed with the layout of the controls. The horizontal tuning scale is a sheer delight when one operates the knob in the central position on the escutcheon. A pointer moves along the illuminated scale, which is clearly marked in wavelengths. These markings are quite accurate.

#### Volume of Record Reproduction

If a gramophone pick-up is used, and the good quality of reproduction certainly justifies it, there is no need for a separate volume control, as the knob for radio volume control is also coupled to a separate "gramo" potentiometer inside.

Mains hum is quite moderate, and can be cut down when the mains are bad by a slight adjustment of a potentiometer at the back

A good set-recommended for family use.

# Gecophone Nomad for D.C. Mains

ALTHOUGH
the grid system
is supposed to be
spreading its tentacles over the
country with a
standard 230-volt
A.C. supply, there
remain, without any
early hope of being
changed over, hundreds of localities
with a D.C. supply.
It is to cater for
listeners on D.C.
that the Nomad was
introduced some
months ago.

Its success was instantaneous. The Nomad is now accepted as a model of all that a D.C.-mains set should be. In the first place, the

new Osram D.C.-mains valves provide a high degree of amplification. These valves are indirectly heated and are practically as good as A.C. valves.

An important result of using these new valves is the reduction in running cost. The .25-ampere filaments enable the total wattage to be kept down to a reasonable figure.

Still another advantage of the new valves is the reduction in mains hum. Tests show that with normal D.C. mains the Nomad has an absolutely silent background. In this it is definitely superior to many A.C. sets.


Of course, the smoothing has to be good in a D.C. set because of the nature of the supply. The designers have made a virtue of this necessity, with the result that even when you listen close to the loud-speaker during a silent period in a programme there is so little hum that it might almost be a battery set.

#### Difficulties of D.C. Receiver Design


One of the well-known difficulties in designing a D.C. set, and one that probably deters many makers from catering for the much-neglected D.C. market, is the need for very complete screening, not only to reduce the chance of mains hum, but to make the set safe from giving the operator electric shocks.

This problem has been solved in the Nomad by arranging an inner screen for the detector components—the most vulnerable for hum—within the main earthed chassis screening. The whole job is sound engineering, as we would expect from this firm.

The valve sequence is unusually sensitive. In addition to the two screen-grid valves for high-frequency amplification there is a



DIGNIFIED APPEARANCE
The dignified appearance of the Nomad is certainly pleasing. The cabinet, of solid walnut, is typical of G.E.C. design



THE WORKMANLIKE DESIGN
The interior of the set. The mains-voltage adjustment panel and fuses are on the left. All essential parts are shielded

screen-grid detector and this is coupled to a pentode power valve.

Controls are well arranged on the front of the mattwalnut cabinet. The tuning is done with a single knob working a three-gang condenser and a wavelengthcalibrated tuning scale.

#### Novel Form of Volume Control

The volume control is novel. For the first part of its rotation it works a series aerial condenser and at the maximum setting applies a little reaction. At minimum this knob switches off. The wavelength knob is also the gramo-radio switch.

A very useful auxiliary control is the local-distance switch mounted below the tuning control. For localstation reception we found this switch invaluable in cutting down the volume, which would otherwise have been too much for the volume control to handle.

We liked the quality of the reproduction. The ample size of the cabinet enables good bass-note output to be given. The bass is very free from "boominess." Top-note response is a little above the average.

Volume is more than enough for most listeners, the pentode valve delivering nearly one watt of power to the loud-speaker without any sign of distortion.

The range and selectivity of the Nomad with a normal aerial and earth are completely satisfying. When the controls are properly handled the overall performance is exceptional. On long waves the selectivity is very good, Zeesen coming through clear of Daventry and Radio Paris.

Apart from the absence of mains hum this Nomad set is commendable for its very small degree of background noise.

BRIEF DETAILS

MAKERS: The General Electric Co., Ltd.

PRICE: £24 3s.

VALVE COMBINATION: Screen-grid (Osram DSB), screen-grid (Osram DSB), screen-grid detector (Osram DSB), and transformer-coupled pentode (Osram DPT).

POWER SUPPLY: D.C. mains of 200 volts and upwards.

TYPE: Table-cabinet set with self-contained moving-coil loud-speaker.

REMARKS: One of the few really satisfactory sets for D.C. mains. Entirely free from mains hum.

ing system.

chassis

pact.

field winding being

energised by shunting

it across the rectifier output, instead of the more usual method of using the winding as part of the smooth-

This set bristles with points of distinction. The whole circuit is well thought out and is interpreted as a table set of pleasing lines.

The modern metal-

utilised, but instead of cylindrical cans for

the tuning coils the

makers have designed

rectangular boxes.

which seem just as

efficient and are certainly more com-


system

is

# Wates Futura Console



VERY MODERN APPEARANCE The modern design of the Futura cabinet is very striking. The tuning scale is calibrated in wave-lengths and the principal stations are marked



ALL PARTS SCREENED

An interior view of the Futura, showing that all coils, condensers and mains gear are screened.

The chassis is neatly laid out

ERE is a set that is out of the rut of standard practice. The valve sequence is unusual yet highly effective in giving great power from as many foreigners as are normally clear of bad interference.

#### Circuit of Distinction

The first distinction in the circuit is the use of two variable-mu high-frequency valves before the detector. There is no doubt about the value of the extra valve, which enables reaction, and all its hazards, to be dispensed with.

Control is thereby simplified, and there is the certainty that, however non-technical the operator may be, he will be able to bring in a host of stations at full loud-speaker strength.

Next, there is an anode-bend detector, quite a novelty in these days of power-grid detectors. creased selectivity may be claimed for this system of detection, which in this set precedes a resistancecapacity coupling.

Between the detector valve and the final power valve there is an intermediate stage of low-frequency amplification-again an unusual practice. As might be imagined, the overall amplification is much above

the average, and for this reason a large power output valve is used.

With so many valve stages it is essential to include a good number of well-designed tuning circuits. In the Futura Set we find three tuned circuits, one for the aerial input and two for the intervalve couplings.

Volume is controlled by means of variable resistances in the cathode circuits of the screen-grid valves.

The moving-coil loud-speaker is, of course, part of the circuit, its

The layout of the controls can be seen from one of the photographs. There are only three knobs; for volume on the right—this also works the on-off switch; for wavelength changing on the left; and for tuning in the centre.

There is a wide wavelength-calibrated scale. The scale itself remains stationary, while the tuning knob actuates a pointer that moves horizontally across it. There is a bulb behind the scale that lights up when the set is switched on.

Although the Futura Six is really only a five-valver, the sixth valve being the mains rectifier, it is one of the most sensitive sets we have come across, and makes us realise how much we are missing by standardising on the three-valver.

#### Background Noises Quite Moderate

There is just a little mains hum—not annoying when listening to programmes. The set itself is remarkably free from "mush" and even when working "full out" the valve background noises are quite moderate.

Selectivity, in view of the great amplification, is really outstandingly good. We had no trouble in getting Zeesen clear of Daventry on the long waves,

nor in getting clear reception of foreigners three channels away from the London stations.

Reproduction has been carefully balanced. There are just enough high notes to keep things brilliant, and more than enough real bass for most listeners' tastes. The quality is not affected by altering the volume control.

Owing to the power valve used in this set an exceptionally large undistorted output can be obtained.

BRIEF SPECIFICATION

MAKERS: The Standard Battery Co. PRICE: £21.

PRICE: \$21.

VALVE COMBINATION: Two variable-mu screen-grid (Mullard MM4V), detector (Mullard 345V), low-frequency valve (Mullard 354V), power output (Mullard AC064), and mains rectifier (Mullard DW3).

POWER SUPPLY: A.C. mains of usual

voltage and frequency.

TYPE: Table-cabinet set with energised moving-coil loud-speaker.

REMARKS: An exceptionally powerful set giving great volume from large number of stations. Quality clean-cut.

# Philco A.C. Baby Grand

OW that Philco sets are being made in this country great interest is being taken in the latest model, which is a five-valver (including rectifier) using the super-het system.

The main outline of the set follows the now universal convention. That is to say, there is a small table cabinet in which is fitted the metal chassis for the set. Above this is a diminutive moving-coil loud-speaker. The complete set is more compact than usual.

When we remember that this is an all-electric set, for the usual A.C. mains supplies of this country, and that everything for reception except the aerial and earth is contained within the cabinet, the compactness of the design is more readily appreciated.

Following the best practice, this new set has a stout metal chassis, with one of the most robust looking three-gang condensers we have yet seen. Around this are arranged the five valves (one of which, remember, is the mains rectifier) and electrolytic condensers. The rest of the components are underneath the chassis.

The super-het circuit includes two screen-grid valves, a high-frequency pentode, and a pentode power output valve. This powerful combination of valves, which are Philco-made in America, produces enormous overall amplification, as later tests showed. The screengrids and high-frequency pentode are well screened.

#### No Sign of Instability

Except when the volume control is pushed far beyond the power output valve's good-quality output limit, there is no sign of instability. At the maximum volume there is a sort of subdued motor-boating, but this does not interfere with the normal working of the set.

The controls are simple.
The centre knob under the escutcheon is for tuning. It works the three-gang condenser and an illuminated scale which, unlike most of this year's range, is marked in "channel numbers."

An example will show what this means. North National is on 300 metres, which corresponds to 1,000 kilocycles. This station is tuned in on the Philco at the "100" mark on the scale. Adding a nought to this number gives the station's frequency.

The result is that as you go up the wavelength range you decrease in numbers. Rather confusing, perhaps, but only because we are so used to wavelengths.

Another thing is that the spacing between the num-

A NUTSHELL SPECIFICATION
MAKERS: Philco Radio and Television
Corporation of Great Britain, Ltd.
PRICE: £16 16s.

VALVE COMBINATION: Super-het sequence, using two screen-grid high-frequency valves (Philco 365G), high-frequency pentode (Philco 44), pentode power output (Philco 42), and mains rectifier valve (Philco 80).

POWER SUPPLY: A.C. mains of usual voltages and frequency.

TYPE: Table-cabinet super-het with moving-coil loud-speaker.

REMARKS: A powerful super-het giving very wide range of programmes with very simple control.

bers widens for a given numerical difference. Thus there is more space between the "55" and "60" marks than between the "60" and "65" marks. The whole idea is logical in view of the fact that stations are separated by frequencies and not wavelengths. You soon get used to the scale.

The volume control works very well. It cuts down or increases signal strength without altering the tone. For most stations received

during the test—and nearly every worth-while station in Europe seemed to be logged!—the volume control had to be reduced considerably to avoid overpoweringly loud signals. Background noises are only noticeable with maximum volume.

#### Clean-cut Separation Between All Stations

The super-het action works wonderfully well. There is a clean-cut 9-kilocycle separation between *all* stations. This applies just as much to locals as to foreigners. We got Mühlacker absolutely clear of London Regional. Such normally difficult feats of separation as Breslau and Poste Parisien were tackled with ease by this set.

Naturally we listened very closely to quality. It is very satisfying, in spite of the small cabinet. It is the sort of quality most listeners will like. Plenty of bass and not too much top.

Mains hum is at a low level. It is less than usual.


Another good point is that the long-wave side works quite satisfactorily, in spite of the technical difficulties. We got Zeesen clear, though not very loudly, of all interference from its noisy neighbours. About six long-wavers were really worth hearing.

For listeners who like a wide choice of foreign

stations this set is highly recommended.



A COMPACT RECEIVER
The Philco A.C. super-het is housed in a neat
walnut-finished cabinet, the height of which
is only 18 in. The design is quite attractive,
as can be seen here



NEAT INTERIOR DESIGN
All the component parts in this set are shielded.
The small moving-coil loud-speaker is seen at
the top of the cabinet. The cabinet is open
at the back

# Bush A.C. Three-valver

Following the

general lines of

three-valvers, this

model is housed

in a table cabinet of rather distinc-

tive shape, smaller

than usual, yet,

owing to careful

design, tolerably

free from

resonance.

BEING the first set of a firm new to the radio industry, the Bush three-valver for A.C. mains naturally interested us more than usual. We find, after lengthy tests, that this is one of the "cleanest" designs in the three-valve class, providing exceptional volume from a large number of foreign stations, with an ease of control more usually found in larger sets.

In fact the ease of control is so marked that we have no hesitation in recommending this set to nontechnical listeners, in spite of the fact that reaction is applied at the maximum setting of the volume control.

THE SET IN BRIEF

voltage and frequency.

REMARKS: An exceptionally sensitive three-valver.

It enabled us to get no fewer than seventeen stations at loud-speaker strength on the medium waves, including the home stations.

The great power of many foreigners makes such reception possible, though we must add that the screen-grid detector in this set partly accounts for the surprising log on the plate aerial—an ideal device for flat dwellers. We commend the makers on their forethought.

#### Easy Searching for Foreign Stations

The search for stations is made easy by the very clear marking of the tuning scale. Medium waves are marked in steps of 50 metres, in red, and long waves in steps of 100 metres, in black. The scale moves

against a stationary hair-line on the celluloid cover.

We liked the "feel" of the volume control. It reduced the powerful locals to inaudibility. The range of audibility is notable for its width and for the entire absence of any bad effect on quality.

At the minimum setting of the volume control the set is switched off. It is a simplification of control.

The quality from the moving-coil is much better than we should have thought possible in such a small cabinet. It just shows what can be done by eliminating actual box resonance. Though this cannot have anything to do with the production of real bass its absence must, as in this set, do a lot to provide a clean-cut output.

#### Controlling Record Volume

We think the reproduction justifies use being made of the pick-up terminals, fitted at the back. Owing to the great amplification of the screen-grid detector and the pentode output power valve, it would be essential to use an external volume control.

MAKERS: Bush Radio, Ltd. PRICE: £17 17s.

PRICE: £17 178.

VALVE COMBINATION: Screen-grid high-frequency amplifier (Mullard S4VA), screen-grid detector (Mullard S4VA), and transformer-coupled pentode output valve (Mullard Pen24M), with valve rectifier (Mullard DW3).

POWER SUPPLY: A.C. mains, of usual voltade and frequency.

TYPE: Table-cabinet set with moving-coil loud-speaker.

The set chassis is mounted at the bottom, leaving plenty of room for the moving-coil loud-speaker-a Magnovox-at the top. There is no back to the cabinet—a wise omission in view of the small dimensions.

Access to the valve sockets is easy, and there is a neat little covered panel for altering the transformer tappings to suit the mains voltage.


The circuit is "straight," with the novelty of a screen-grid valve for the detector position. Preceded by band-pass tuning for the first screen-grid valve it is

not surprising to find on test that the selectivity is above the Strasbourg average. was clear of London Regional, as was Scottish Regional.

Adjacent station separation away from the locals is not difficult, once the aerial-trimmer device behind the set has been adjusted.

The aerial connection can be made to one of two points, one giving much less volume, but greater selectivity than the other. Then, in addition to the ordinary aerial connection, there is an internal aerial.

This is a small metal plate mounted inside the cabinct. It works in an amazing fashion.



THE "WORKS" DISCLOSED A photograph showing the internal layout of the Bush A.C.3. Dry electrolytic condensers are used for mains smoothing



ORNAMENTAL FRET The appearance of this three-valver is unusual. The cabinet is finished in walnut veneer and is certainly attractive

# SOME LOW-REQUENCY MODIFICATIONS

By PERCY W. HARRIS, M.Inst. Rad. E.

I N an earlier article, when dealing with low-frequency transformers, I described the main principles adopted in the design of these components and just what we have to aim at. We have since dealt with resistances, and condensers have also been touched upon in the series.

#### Combination Couplings

This month I want to talk about sundry low-frequency coupling schemes which combine all three of these components.

Low-frequency transformers, when

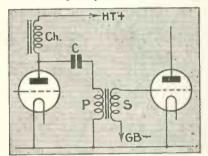


Fig. 1.—Valve anode circuit with ironcored low-frequency choke

first made, were used only for the reception of telegraphic signals—there was no broadcasting to worry about. The sole object of the designer was to raise the voltage applied to the grid of the subsequent valve to the highest possible figure, and he did this by using as high as possible a step-up ratio.

#### Power Transfer

This meant a great deal of fine wire on the secondary, for the primary itself had to be fairly large, otherwise there was an insufficient transfer of power, and a step-up ratio in turns was needed.

No one troubled then about what we now call a "response curve" and it was only when broadcasting began that the main defects of such transformers were realised. Now you cannot have a lot of wire, and very fine wire at that, wound on a small, compact former without having at the same time a good deal of capacity between the winding, layers, and adjacent turns. Similarly, you cannot have an inductance combined with the capacity without forming a resonant circuit.

It so happened that transformers as then made "tuned" to about 1,000 cycles, responding very strongly to this frequency and not much to frequencies on either side.

As this is a very convenient musical note for the reception of continuous-wave signals, all was well; but, on the other hand, directly we started to receive telephony reproduction was "tinny" or "metallic," lacking bass and strongly accentuating certain frequencies in a very irritating fashion.

This metallic sound was very frequently attributed to the metal used for the loud-speaker horn, but actually it had nothing whatever to do with this, as was proved by the fact that the defect was not removed when wood and composition horns were used.

Without going into details, we can say it was found that in order to get a good bass reproduction, a large inductance was required in the primary. This meant

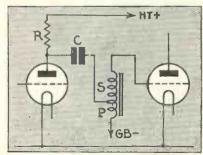


Fig. 3.—A further modification with the primary and secondary of the transformer connected together

plenty of wire and plenty of iron.

The iron circuit had to be very carefully designed so as to give the maximum inductance to the coil for a given number of turns and there had to be enough iron to prevent

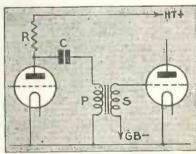


Fig. 2.—A high resistance substituted for the low-frequency choke of Fig. 1

saturation with the current which was likely to be passed through the winding.

Two or three years ago a new form of iron was introduced into the transformer world—or rather, a new iron alloy was invented, containing a certain percentage of nickel and other elements. This was found to possess certain very valuable properties.


#### Bigger Inductance

Translated into practice, it meant that, with a given core, a core of the new iron gave a very much bigger inductance than the same amount of the older iron.

Two advantages immediately followed; by retaining the same size of transformer we could get a much higher inductance from the same amount of wire or, alternatively, we could get the same inductance as before with a very much smaller transformer containing less iron and fewer turns.

At first, everything in the radio garden appeared to be particularly lovely, but it was soon found that as a partial counterbalance to this

## OW-FREQUENCY



A sectional view of the Bulgin Transcoupler, one of the first examples of the parallel-feed transformer. Note the use of spaghetti resistances

advantage the magnetic effect fell Marshall Company, Chicago, and rapidly as the current flowing in the primary increased.

Thus a transformer having a primary inductance of, say, 50 henries fell to perhaps 20 henries with very few milliamperes of current

What was the way to get over this defect? If only we could remove the direct current from the transformer, leaving only the alternating-current component, we should get the same transfer of energy with a very much lower saturation effect.

#### Choke Feed

Look at Fig. 1 and you will see that in the anode circuit of the valve I have placed an iron-cored choke. The voltages set up across this are applied through the condenser c to the primary of the transformer. The direct-current supply passes through the choke and only the alternating current goes through the trans-former. This scheme was found to work very well indeed, but had the disadvantage of requiring a second iron-cored device.

A very similar effect is obtained as in Fig. 2 by substituting a resistance of some 30,000 ohms for the choke and a still further modification is shown in Fig. 3, where primary and

## MODIFICATIONS—Cont.

secondary of transformer are joined together so as to form an auto-transformer and give a bigger step-up.

It is therefore very much to our advantage to remove from the primary any un-wanted D.C. current, for in this way we can maintain the highest inductance in working conditions.

The parallel-feed method of using the high-grade low-frequency transformer was first popularised in this country in the well-known Hypermu transformer, although it was invented to the best of my knowledge by my friend, Mr. Kendall Clough, chief engineer of the Silver

was sold by that company for some time prior to its introduction into England.

After the Hyper-mu, several other manufacturers followed the lead, the N.P.L. and other curves produced for transformers correctly used in

this way being remarkable for their uniformity throughout the whole musical range.

It soon came to be realised that while most transformers can be used with the parallel-feed method so as to show an improvement, if we like to sit down and design a transformer exclusively for parallel-feed work we can make it very small, efficient, and inexpensive.

This was done in the case of the Parafeed transformer and others which Recently a followed it. number of excellent devices known as Transfeeda's. Multicoupler's, and by other trade names have been placed on the market, embodying in one casing the feed-resistance, coupling condenser and transformer.

Considerable ingenuity has been shown by manufacturers in this regard and some of the devices are so made that a variety of connections is possible to suit different circuits, valves, and conditions.

#### Value of Direct Feed

It must not be thought, however, that the parallel feed has made the old direct feed obsolete. It is a good and inexpensive scheme with relatively small anode currents, but on large power amplifiers and where expense is not a first consideration the direct-feed scheme is preferable.

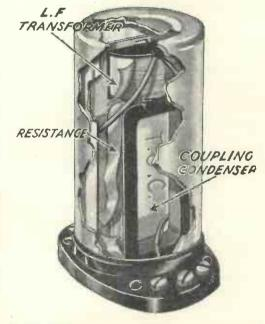
There are a number of minor disadvantages, too, in the way of feedback effects and one should not jump to the conclusion that the resistance feed actually decouples the transformer from the battery.

J. H. Reyner has shown some interesting figures \* in this regard which should be studied by the serious student. On the balance, however, the parallel-feed scheme is a very useful and valuable addition to our low-frequency range.

#### Uniform Amplification

We now come to a very interesting aspect of low-frequency amplifica-tion, the importance of which is rapidly growing. In all the earlier low-frequency work the aim

\* "Wireless Magazine," December, 1931



In the Benjamin Transfeeda the coupling resistance is wound on a special bobbin, as shown in this sectional view

the straight-line effect in our receivers

if the loud-speaker has large peaks

device is the Rectatone, the overall

curve of which can also be modified

Another interesting tone-correcting

and depressions in its own curve.

by means of the potentiometer.

## SPECIAL ARTICLE BY PERCY HARRIS

possible uniform amplification in the low-frequency coupling over all frequencies which we desire to reproduce. It was assumed that the ideal form of coupling was one with a " straight line."

It is now clearly realised that a "straight-line" transformer, or any other form of straight-line audiofrequency coupling, connected to a modern selective receiving circuit gives a falling characteristic to the output of the receiver, the high notes being progressively attenuated.

#### Stenode Principle

Until the invention of the Stenode by Dr. James Robinson it was universally thought that if we were to correct this attenuation of the high frequencies by using a "tilted" amplifier with a rising curve to balance out the falling curve given at the detector, we should restore all the interference which has been reduced by the sharpness of tuning.

Dr. Robinson showed (and his discovery has recently been confirmed by the issue of Report No. 12 of the to be "boomy" and de-Radio Research Board) that the ficient in

selectivity is not reduced by audio-frequency correction, so that henceforth the tendency will be to use, not straight-line audio-frequency devices, but either rising characteristics or else, better still, coupling devices in which the shape of the curve is modifiable at will.

The first practicable device of this latter kind to be marketed was the Multitone low-frequency transformer, an inter-valve transformer with a 4 to 1 ratio and a double function.

First of all, when used in conjunction with a potentiometer, it gives a real tone control on any set and, secondly, it functions in the usual way as a high-impedance intervalve transformer.

#### Additional Terminals

Externally, it appears to be like any other transformer, except that two additional terminals are provided for connection to a very highresistance potentiometer, the best

throughout was to obtain as far as value of which is something over taking elaborate precautions to get 2 megohms, although it can be brought down to .5 megohm with some sacrifice of strength.

> This transformer is most interesting to use in practice as in a sharply selective circuit with attenuation of high frequencies these latter can be

restored so as to give a uniform overall performance.

The effect of such a scheme is particularly noticeable on a sharply-tuned long-wave circuit, where attenuation is usually so pronounced that we have become accustomed to a poor audio performance on this band.

Running round the broadcasting stations in Europe one sometimes finds stations, such as the Spanish ones, which are rather "toppy," with a deficiency of bass. By adjusting the potentiometer the quality can be brought out in a more natural way. while other stations tending top can

RESISTANCES COUPLING CONDENSER

The low-frequency transformer is placed at the bottom of the case of the Formo Multicoupler, which has a tubular coupling condenser


This instrument is mainly designed to provide, in addition to a good "straight-line" transformer, a transformer with a rising characteristic when required to compensate for lack of top in some gramophone records and in wireless receivers using high-selectivity circuits.

#### Special Base

Lissen, too, have recently introduced what may be termed a tonecorrecting base for their own transformer, four straps from the primary and secondary terminals going down to four corresponding terminals on the base and three others being brought out to a potentiometer for panel control.

While designed primarily for their own transformer and fitting most conveniently to this, the base can be used with other transformers by joining up the correct terminals.

Apart from transformers, there are many other combinations of resistance.



The R.I. Parafeed Coupling Unit contains the original Parafeed transformer, which has enjoyed so much popularity during the past few years

So far I have referred to the type of received signals and the distortion caused by a highly-selective circuit. We must not, however, overlook the importance of a tone-correcting device in compensating for defects in the overall curves of the loudspeakers we use.

similarly corrected for quality.

Nowadays it can be said that our sets are much better than our loudspeakers, so far as uniformity is concerned, and obviously it is useless

#### MODIFICATIONS-Cont. OW-FREQUENCY

capacity and choke which will give tone correction and enable us to prepare an overall characteristic suitable for our particular purpose.

#### Experimental Work

When experimenting with tonecontrol devices, particularly resistance coupling, one may be misled into thinking that to obtain a steadily rising characteristic all that it is necessary to do is to use the conventional form of resistance coupling with a small coupling condenser which will offer a high impedance to low notes and a negligible impedance to high notes.

In practice, however, such a seemingly simple device has an overall curve which is by no means satisfactory. Bass is, it is true, reduced very considerably, but at the same

time the top falls off very rapidly and we are left with a curve which is deficient in both bass and treble. The inclusion of certain inductances can, however, correct this.

Although it is not strictly connected with an article on "Components As I Know Them," it is worth while mentioning here that the utmost care should be taken, when performing experiments with lowfrequency amplification, to remove all possible sources of confusion.

For example, when comparing two different forms of coupling, totally erroneous conclusions may be drawn if we do not allow for the most careful decoupling of the high tension.

To give a simple example, if we are using a low-frequency coupling device which is badly deficient in bass, then a relatively high-resistance source of high tension may not cause any trouble with motor-boating.

Substitute for this another form of coupling which has a better bass response, or perhaps an exaggerated bass response, and even what is normally a stable set may either motor-boat or else give so much low-frequency reaction as to make the plotting of a true curve impossible.

#### Question of Stability

In my cpinion, far too little attention has been given in the past to low-frequency stability. Too often it has been assumed that if a set does not actually motor-boat it is satisfactory, whereas unless we remove every trace of low-frequency reaction and feedback, humps and depressions can be introduced into our curve.

## That Hilversum-Huizen

CO many listeners have become confused over the quarterly change-over carried out by the Dutch broadcasting studios that a few explanatory words may prove useful.

In effect, the actual transmitters do not alter their wavelengths, Hilversum working regularly on 296.1 metres and Huizen on 1,875 metres. What actually happens is that the Hilversum and Huizen studios exchange stations every three months.

In consequence, at certain periods of the year the Huizen programmes are announced through the Huizen transmitter, at others through Hilver-What puzzles the listener who when the Huizen announcement is received by him on the Hilversum wavelength.

The latter station possesses two transmitters, at present, one with a power of 7 kilowatts and one of 20 kilowatts. In order to save money during the day, when the number of listeners is comparatively reduced as compared to the evening hours, transmissions are sent out on a lower energy and the 20-kilowatt plant is only brought into operation towards 7.40 p.m. G.M.T.

In the present quarter (October-December) the A.V.R.O., V.P.R.O.,

does not know what has happened is R.V.O. and V.A.R.A. associations are putting out their broadcasts through Hilversum on 296.1 metres; and the K.R.O., H.I.R.O., and N.C.R.V. clubs are transmitting on 1,875 metres (Huizen). The next change-over will take place on the last day of the year.

Listeners should also note the calls put out by these two popular broadcasters. Hilversum announces itself as "Here Hilversoom," with the addition of the words "de ar-vro" or "de far-ah" according to the association sponsoring the programme. Huizen's call is just "Here Hoyzen.' 7. G. A.


The Absent-minded Announcer

A deep depression may be here
If I forget the Christmas cheer,
Our chance of joy be dull and murky
If I don't buy a plump, young turkey.
General inference: may clear;
Unsettled nursery atmosphere:
With gloom it may be rather foggy
Unless I buy that white plush doggy:
"Daddy, the one that wags its ears!"
And if I don't, some showers—of tears.
When Spot receives his share of plunder, His bones, there'll be occasional thunder.

The Absent-minded Announcer

If Baby's gifts, some woollen balls,
Are not produced, prepare for squalls.
If my "in-laws" arrive 4.20
And I, believing I have plenty
Of time to shop, armed with a list,
Go off to my tobacconist
And leave them waiting, uncollected
A touch of frost may be expected.
Bright intervals. For Christmas Day
The "further outlook's" very gay,
Though people may not have much money
Greetings will make this old world sunny!

LESLIE M. OYLER.



For wavelengths of other popular broadcasters see the "World's Broadcast Wavelengths" feature at the beginning of this issue



BEFORE CONVERSION
Fig. 1.—Bureau set utilising the Chapman-Reinartz circuit described in
"Amateur Wireless" four years ago

DURING the past few years the question which has exercised the minds of wireless constructors more than any other, perhaps, is the following: Must I build an entirely new set or can I re-build my present set in such a way as to meet modern requirements successfully?

In my case this very poignant question was placed most emphatically before me immediately the North Regional station began its transmissions on 479 metres. At the time the North Regional station was built I had in general use the receiver illustrated in Fig. 1.

As will be seen from this reproduction of the photograph, the set was housed in a bureau which formed a pleasing addition to the furniture of the room.

#### A Local Job

This bureau was made for me by a local cabinet maker. Its sloping lid was of the type which pulls over into a horizontal position, and which is supported in that position by horizontal runners which come out automatically as the lid is pulled over. In the horizontal position the lid formed a convenient writing desk.

A sloping panel, attached to a baseboard, occupied the top part of the bureau. In the cupboard underneath were placed accumulators,

## Rejuvenating an Old Set

By E. H. CHAPMAN, M.A., D.Sc.

dry batteries, spare parts, and the various little odds and ends one likes to have easily to hand in wireless work.

The leads from the receiver to the batteries were taken through holes in the top of the cupboard.

The circuit used in this bureau set was the Chapman-Reinartz circuit first

In this article a keen experimenter explains how he reconstructed an old set to conform to modern conditions—particularly as regards selectivity. These hints will be of value to many who have old sets; they show how to rejuvenate any simple type of "detector and low-frequency" set by adding a screen-grid valve and new tuning coils

described in Amateur Wireless during October, 1928. Three valves were employed, a detector valve followed by two low-frequency amplifying valves, transformer coupled.

An interesting feature of the set was the complement of six coils which, in all, covered a wavelength range of 30 to 1,950 metres. These six coils were mounted on the baseboard behind the sloping panel and the five leads A, E, R, F, G, from each coil, as shown in Fig. 2, were taken to a row of five Clix sockets.

Each coil had its own row of Clix sockets, the top row belonging to the biggest coil and the bottom row to the smallest coil. Reading from left to right, the sockets had insulating washers, visible on the face of the panel, of the following colours: A, yellow; E, white; R, red; F, blue; and G, green.

In order to make contact with any

coil at will, five flexible leads were brought out from the receiving set through holes on the left of the top vertical strip of the panel. These leads corresponded to A, E, R, F, G of Fig. 2 and the Clix connectors at the ends were coloured yellow, white, red, blue and green to correspond with the sockets.

Although the set had given good service and possessed selectivity well above the average, it did not perform satisfactorily under the new conditions brought about by the establishment of the North Regional station some forty miles away.

#### Regional "Spread"

The powerful North Regional transmitter "spread itself" over a portion of the range of the medium-wave coil and, worse than that, this transmitter "broke through" on to the long-wave coil.

Selectivity on the medium-wave coil was increased by shortening the A-E portion, but all attempts to prevent the "break-through" trouble proved unavailing. Loading inductances and additional tuned circuits were tried without success.

Finally it was decided to add a stage of screen-grid high-frequency amplification to the set. The bureau with its sloping panel was, of course, to be retained. It was also decided to retain the method of coil connecting and coil changing.

#### Transformer Coupling

Hence high-frequency transformer coupling between the screen-grid valve and the detector valve was ruled out, since this would have meant having two flexible leads carrying high-tension current at the front of the sloping panel.

Accordingly, the more usual chokecondenser method was used.

After exhaustive tests on selectivity, a circuit was evolved in which the lead from the anode of the screen-grid valve was taken to the

R (reaction condenser) end of the detector-valve coil RFG (see Fig. 3), instead of to the G (grid) end as is

common practice.

With this arrangement there is the advantage that the selectivity of the coil RFG is under control. In any particular coil, the shorter we make the RF portion in comparison with the FG portion, the greater will be the selectivity of the coil.

#### Aerial-series Condenser

An aerial-series condenser of the variable type with a low minimum value was added to give selectivity in the aerial circuit. The full circuit diagram of the re-designed four-valve receiver is given in Fig. 3.

The first point of importance to be considered in the reconstruction of the set was the screening of the

screen-grid valve stage.

Screening this stage was obviously necessary and this meant the separation of the five connecting leads into two groups: A and E into one group in the screen-grid valve section; and R, F and G into a second group in the other section of the receiver.

With the help of plastic wood the original sloping panel was saved. The original holes for R, F and G, eighteen in all, and the three holes through which the corresponding coil-connecting leads came out at the top of the panel, were filled up with plastic wood as neatly as possible.

#### Filament Rheostats

There were three filament rheostats in the old set. Two of these were dispensed with in the newly arranged set, and the two vacant holes were also filled up with plastic wood. components were re-arranged can be seen in Fig. 4, which is a reproduction of a photograph of the new panel. On the left-hand side at the top of the panel are the aerial and earth terminals.

The A and E sockets of the aerialearth coils are arranged in groups of two, A (left), white in colour; E (right), blue in colour.

The corresponding coil-connecting leads come out of two holes immediately above at the top of the panel.

Below the A and E sockets, and a little to the right, is the knob controlling the aerialseries condenser.

The aerial-circuit controls are completed by the left-hand Indigraph dial. This dial controls the aerial-circuit tuning condenser of .0003 microfarad.

The middle Indigraph dial controls the reaction condenser of .0005 microfarad. Between this dial and the aerial-circuit dial are the six rows of Clix sockets corresponding to F, R and G of Fig. 3. In each row the sockets are: First or left, F, yellow; second or middle, R, red; and third or right, G, green.

Immediately above this row of sockets are the three

coil-connecting leads F, R, G, with their Clix connectors of corresponding colours: Yellow, red and blue, in that order from left to right.

The right-hand Indigraph dial controls the variable condenser which tunes the grid-filament circuit of the detector valve. To the right of this dial and below it is the one rheostat which controls the four valves.

The way in which the panel Fig. 5 is a reproduction of a

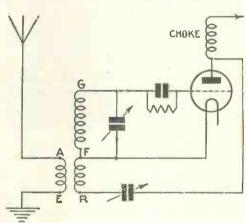
NEW SCREEN-GRID FOUR-VALVE CIRCUIT

Fig. 3.—A screen-grid valve has been odded and the new combination is a screen-grid amplifier, detector, and two transformer-coupled tow-frequency stages

photograph of the set from the back. The one sheet of screening, bent at right angles into a horizontal portion and a vertical portion, can be seen in position.

The vertical portion was cut to fit closely up to the sloping panel. This screen separates the aerial circuit and aerial coils from the rest of the receiver and it serves its purpose admirably.

Altogether there are six pairs of coils in the newly designed and



OLD DETECTOR CIRCUIT

Fig. 2.—The old detector circuit, which has been altered for increosed selectivity

rebuilt receiver. Each pair of coils consists of an aerial-earth coil in the screen-grid section, and a detector-valve coil in the other section of the receiver.

The largest aerial coil and the largest detector coil are connected to the top row of sockets in their respective groups. The next largest aerial coil and the corresponding next largest detector coil are connected to the second row from the top in their respective groups of sockets.

#### Decreasing Size

The corresponding pairs of coils decrease in size and in wavelength range from the top row of sockets downwards, the smallest coils being connected to the lowest row of sockets in each group.

When the photograph of Fig. 5 was taken there were only two pairs of coils in the receiver, the largest pair and the next largest. The two aerial coils can be seen to the right of the photograph.

The detector coil, in full view to the left of the screen, is the second largest detector coil. The largest detector coil can just be seen lying

O-OLT+

### REJUVENATING AN OLD SET-Cont.



NEW TUNING CONTROLS
Fig. 4.—This photograph shows the arrangement of
the new tuning controls. The set has a wavelength
range of 23 to 1,950 metres

flat on the baseboard behind and between two of the valves.

In making these aerial and detector coils a convenient form of coil holder was used. This holder consists of a piece of thin plywood an inch wide, at the centre of which is drilled a ½-in. hole, and a piece of ½-in. rod passing through the hole and fitting tightly.

This ½-in. diameter rod is an inch or so longer than the piece of plywood, and the extra inch is used for fixing the completed coil in a ½-in. hole drilled in the baseboard of the receiver. The wire of the coil is wound in slots cut in the plywood and rod from the outside inwards towards the centre.

#### Simple Coil Holder

Figs. 6a and 6b show the method of constructing and fixing this type of coil holder, the measurements given being those for the largest aerial coil.

It now remains to describe the coils used in the new receiver. The work of making these coils to cover suitable wavelength bands has proved most interesting and well worth the trouble involved.

Starting with the largest coils, which we may call Coils 6, the measurements of the wooden holder for aerial coil 6 have been given in Fig. 6a. The wire wound on this coil holder was 110 ft. of No. 32 d.s.c. copper wire.

Coil 6 for the detectorvalve circuit was wound on a holder made from a piece of three-ply wood 5 in. long and 1 in. wide, and a piece of  $\frac{1}{2}$  in. diameter rod 6 in. long. The winding slot was  $1\frac{1}{2}$  in. deep at each end of the plywood and at the top of the rod.

At the bottom of the rod the slot was cut to a depth of  $2\frac{1}{2}$  in., the cut being first made through the extra inch of rod used for fixing the holder in the  $\frac{1}{2}$ -in. hole in the baseboard.

A severe test of selectivity was applied to Coils 6. It was determined to obtain Königswusterhausen clear of Daventry National and Radio Paris.

This was eventually done by using for Detector Coil 6 a winding of 20 ft. of thin flex followed by 125 ft. of

32 d.s.c. wire. The thin flex was of a special type made up of two strands, one red and one white. The conductor in each strand consisted of five enamelled wires of No. 39 gauge.

There is no need, however, to go to the trouble of obtaining this special type of flex. Two wires of No. 32 d.s.c., the first 20 ft. long

two wires are wound together in the slots of the holder until the shorter reaction winding is complete, and then the grid winding is continued alone.

Fig. 7 shows the method of connecting the windings, the letters R, F and G corresponding to similar letters in Figs. 2 and 3.


#### Long-wave Stations

Using Aerial Coil 6 and Detector Coil 6 excellent loud-speaker reception has been obtained from ten long-wave stations, including Königswusterhausen which, by careful adjustment of the aerial-series condenser, can be heard without a trace of Daventry National or Radio Paris.

Nearer Daventry it would, of course, be more difficult to obtain Königswusterhausen, but selectivity could be increased by shortening the RF portion of this detector-valve coil to 15 ft., say.

The range of this Detector-valve Coil 6 is 800 to 2,000 metres. Aerial Coil 6 has a range of 850 to 1,925 metres, but it is easily possible to receive Heston on 833 metres with this aerial coil by making use of the aerial-series condenser.

Coil 5 for the aerial circuit consisted of 32 ft. of No. 32 d.s.c. wire



INTERIOR OF THE CONVERTED SET

Fig. 5.—A view of the new four-valve receiver. Note the unusual tuning colls on the right and the two low-frequency transformers on the left

and the second 145 ft. long, would do equally well, the latter wire being equivalent to one strand of the flex 20 ft. long plus the 125 ft. of No. 32 ds.c.

With the two lengths of wire for this coil, the winding is made in the manner designed by the writer for the original Reinartz circuit. The wound on a holder of which the plywood piece measured 3 in. by 1 in., and the wooden rod 4 in. The winding slots were  $\frac{1}{2}$  in. deep, the slot at the bottom of the rod being cut through the extra inch and being, therefore,  $1\frac{1}{2}$  in. long in all.

Detector Coil 5 was wound on a holder made from plywood  $3\frac{1}{2}$  in. by

#### PRACTICAL HINTS FOR THE AMATFUR

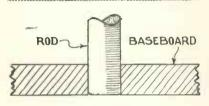
1 in., and a \frac{1}{2}-in. diameter rod 4\frac{1}{2} in. long. The winding slots were \frac{3}{2} in. deep, and the windings were :-

Filament-grid section, FG, 35 ft.; and-

Reaction section FR, 5 ft.

Thin flex was used in the coil seen in Fig. 5, but two lengths of ordinary d.s.c. or d.c.c. wire would do equally well.

Coils 5 cover a very useful wavelength range. Detector Coil 5 has a range of 220 to 625 metres. Aerial Coil 5 has a range of 250 to 575 metres. It is possible to use this Aerial Coil 5 on wavelengths as low



RASEBOARD FITTING Foot of rod fitting in ½-in. hole in baseboard

as 230 metres by making use of the aerial-series condenser.

Using these two Coils 5, over fifty stations have been received at loudspeaker strength after dark on a summer evening. This number will no doubt be exceeded now that good winter conditions are back again.

Aerial Coil 4 was wound on a holder made from a piece of plywood 3½ in. by 1 in., and a piece of rod 4½ in. long. The winding slots were 1½ in. deep, and the wire was 14 ft. of No. 22 d.c.c. Detector Coil 4 was wound on a coil holder of similar size, but with winding slots 1 in. deep. The windings were :-

Filament-grid, FG section, 14 ft; and-

Reaction section, FR, 4 ft. Belfast and Nurnberg are received on Coils 4 with high readings of the two tuning The tuning condensers. curves for Coils 4 have not vet been completed, but their theoretical tuning range is 100 to 245 metres.

Except at the top of this range stations are difficult to obtain on the loud-speaker and identify, but ten stations have been heard at good loudspeaker strength on these coils in addition to Belfast and Nurnberg.

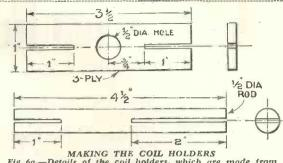
Aerial Coil 3 consisted of 5 ft. of No. 20 d.s.c. wire wound on a holder made from a 3½ in. by 1 in. piece of plywood and a rod 41 in, long. The winding slots were 3 in. deep. Detector Coil 3 was wound on a holder made from a piece of plywood  $2\frac{1}{2}$  in. by 1 in. and a rod 3½ in. long.

In this holder the slots were cut to a depth of ½ in., so as to make one turn of the winding a square of 13 in. side, a complete turn being of 7 in. length. The grid section was 5 ft. long and the reaction section 3 ft., the wires being No. 26 and No. 24 gauge respectively.

It ought to be stated, perhaps, that there is nothing significant in the choice of wires for the coils. Any near gauge will do, thicker wires being chosen, if possible, for the smaller coils.

Coils 3 have a tuning range of 45 to 110 metres. Vatican City on 50.26 metres and Moscow on 50 metres are received at about 20 and 10 on the aerial-tuning and detector-tuning condensers respectively. Dutch amateur stations, including the station with the bugle call sign, and one English amateur station have been received on Coils 3.

Aerial Coil 2 was wound on a holder made from a piece of plywood 3 in. by 1 in., and a rod 4 in. long. The winding slots were 1 in. deep, and they were cut so as to take No. 18 wire tightly. The winding was made



MAKING THE COIL HOLDERS
Fig. 6a.—Details of the coil holders, which are made from three-ply wood and \(\frac{1}{2}\)-in. rod

of 30 in. of No. 18 d.c.c. wire, which was bent in the slots to take the form of a spiral of five spaced turns. Aerial Coil 1 was of similar construction and form, the spiral being 18 in. in length.

Detector Coil 2 was wound on a holder so constructed as to give an 18-in. winding turn in the form of a square of 2 in. sides. Both wires were No. 22 d.c.c., the grid section being 24 in. long, and the reaction section 38 in. long.

Detector Coil I was wound on a similar holder giving square winding turns of 7 in. per turn. The grid winding was 14 in. long and the reaction winding 28 in., both wires being No. 22 d.c.c.

#### Short-wave Coils

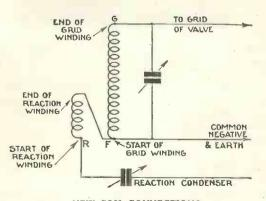
Coils 2 give a wavelength range of 31 to 55 metres. The Vatican City, Moscow and several unidentified telephony stations have been heard on these coils.

Coils 1 have a wavelength range of 23 to 35 metres. This range is restricted because it is impossible to get oscillation over more than half the

> scale of the grid-tuning condenser.

> When we consider that there are no special shortwave components in the set, and that the set covers wavelengths from 23 to 1,950 metres, we cannot look upon Coils 1 as unsatisfactory, especially as Radio Colonial, Rome, Chelmsford, Madrid, Zeesen and Schenectady have been heard.

The work of reconstruction. which has extended over some months, has been well worth while, particularly so since the new set promises many hours of delight during the winter season.



NEW COIL CONNECTIONS Fig. 7.—Note that the end of the reaction winding is connected to the start of the grid winding

# eaders Are

Here are reports from seventeen enthusiastic readers who are getting good results from their sets. When sending your report remember that half a guinea is paid for every photograph of a home-built "W.M." set reproduced in these pages

A-P-A AND RADIO UNIT (March, 1932)

Sheffield (Yorks).—I have completed the A-P-A and Radio Unit and am satisfied with the results. It has been built exactly to specification and I really must congratulate P. K. Turner on having created a milestone in the radio world. Of all the radio sets I have heard, this one stands far above others for its marvellous quality.

DOUBLE BAND-PASS THREE

(November, 1931) Northwood (Middlesex).—T h e results obtained with this set are excellent. So near to Brookman's Park, the selectivity is astounding. When both the London transmitters are working I can log thirty-five to forty stations any dark night. I am using a P240 power valve and an Epoch moving-coil loud-speaker. Altogether a splendid set. Thank

**EVERYBODY'S RADIOGRAM** 

(October, 1931) Hendon (London, N.W.4).—I should like to say that it is the finest threevalve A.C. set I have heard. Together with an R. & A. type 100 permanent-magnet moving-coil loudspeaker, the tone is superb and the foreign stations simply roar in, even in daylight. I have been interested in wireless for over three years now and have always built your sets. One can always rely on them.

Sheffield (Yorks).—I have added a push-pull output stage to this set and for tonal quality, both on radio and gramophone, it would be hard to beat. On the radio side it brings in a large number of stations, English and foreign, all at really tip-top quality. I have built many "W.M." sets during the last few years and hope to build many more in the future for we are progressing


the most go-ahead of any.

IDEAL HOME SUPER (April, 1932)

Twickenham (Middlesex).—I am writing to say how pleased I am with the Ideal Home Super. I have logged about fifty stations all at full loud-speaker strength. I am very proud of the set.

PERCY HARRIS RADIOGRAM (August, 1932)

West Bridgford (Notts).— After making up the Percy Harris in console form and using it for the past month may I just say that the quality of reproduction is all you



STILL GOING STRONG This is a Romsey reader's version of the famous Super 60. He has fitted a push-pull output stage and says that he would not change it except for a later "super"

for it—truly remarkable. Thanks indeed very much for a particularly good set.

> QUADRADYNE (February, 1932)

New Cross (S.E).—I built this set as soon as it was published and the results are all you claim for it. I have added a push-pull output stage in place of the specified pentode; the quality could not be better. Selec-

always. I find your magazine to be tivity using a big outdoor aerial is really amazing. Scottish Regional can be easily separated from London Regional. All the high-power stations which are close together can be separated. Altogether, I have logged about fifty stations. Congratulations to the designer, he has done his stuff.

> SUPER SENIOR (October, 1931)

Caversham (Berks).—I have never heard a set with such remarkable daylight range on the medium waveband. Yesterday at mid-day, Paris (Ecole Superieur) was heard at fair loud-speaker strength. It is possible

Radio Normandie receive (Fécamp), Poste Parisien, and Brussels No. 2 at full loudspeaker strength at any time. Other stations to be heard in daylight include Hilversum, Mühlacker and Langenberg.

With its remarkable sensitivity and wonderful selectivity and reproduction, Mr. James will do well to repeat these features in any set, let alone better them.

> SUPER 60 (March, 1931)

Romsey (Hants). — Although eighteen months old, the Super 60 more than holds its own with most other sets. The cabinet I made several years ago and it has never housed any but W. James' sets, including the Brookman's Three, Binowave Four, and Lodestone. By the way, the loud-speaker 1 am using is the famous Lodestone model. The performance of the Super 60 is so well known that I cannot add anything that

has not been said already except, perhaps, that I would not change mine for any set other than a later

model super.

I have made one slight alteration which might interest some of your readers who happen to have an old pentode by them. I am using the pentode as a first detector, the centre-tap on the frame aerial is discarded, the grid of the oscillator valve is connected to the side terminal of the

## With Their W. M. Sets

pentode and one end of the frame aerial is connected to low-tension —. The pentode only takes .5 milliampere. The results are much better as various squeaks and howls are entirely eliminated.

Stepney (London, E.4).—I am using W. James' Super 60. Up to last week I have received about ninety stations on the loud-speaker.

Wooroloo (Western Australia).—I am a trifle late in mentioning the satisfactory tests I have made on the Super 60. I think I have tuned in nearly every Australian station that can be got as well as some amateurs. I have heard at least thirty Australian stations which can be tuned in at loud-speaker strength.

## 1932 SUPER 60

(January, 1932)
Chard (Somerset).—I have been a constant reader of "W.M." for the past three years but without sufficient means to enable me to join the enthusiastic band of constructor-readers. I feel bound at last to say a few words in appreciation of the value of your efforts to keep your readers informed of the most up-to-date theory and practice of the greatest hobby of all times. I have followed the development of the Super 60 from its infant stages to its present 1932 form, which I have constructed. I offer my

congratulations for a "super" in word and deed. I have replaced the small power valve with a Cossor 220PA which gives slightly better quality with greater volume. The results are superb. I have no trouble with separating any stations. Norwich (Norfolk).— When you brought out the 1932 Super 60, I liked the look of the set and made it. I am more than pleased with its performance; stations just roll in. I find the gramophone side excellent.

Salford (Lancs.)—I find that the selectiv-

ity is A1, although I am not using ganged condensers. It enables me to separate Langenberg and Prague from North Regional, which is only twenty miles from here. The set is a very fine one and I am very pleased with it.

Somerset.—I have a W.B. PM1 moving-coil loud-speaker and with

ity is A1, although I am not 60's and two 1932 Super 60's for my using ganged condensers. It enables friends.

Walthamstow (E.17).—I built this set last March and it surpasses any set I have had before. Prior to this, I had a four-valve set, which I thought was the last word, but I was not satisfied as it only had one tuning dial, which, to my idea, is all wrong.

#### READERS ARE REMINDED

that "Wireless Magazine" is the only radio paper in the world that offers a half-price blueprint service to its readers.

Each month a special coupon is to be found on the last page of the issue; this entitles any reader to a full-size blueprint of a set constructionally described in the same issue for half price, that is 6d., post free, for a blueprint of a set with not more than three valves, and 9d. for a blueprint of a set with more than three valves.

Remember, if you are a set constructor, that the special coupon saves you 6d. or 9d.

a Mazda Pentode and wet hightension I must say that the set is the best I have had. The quality is so pure and all stations are tuned in and out on one degree of the dial. On the long waveband Berlin is clear of Daventry and Radio Paris. I receive so many stations on the medium waveband that it is far too difficult to count them. I get Poste Parisien in the daytime at great strength. I have built three Super

It would be ridiculous to give a list of all the stations I have logged on the 1932 Super 60. I do not think any station worth listening to would be left out. The unusual selectivity of the set is most striking. Although only a few miles from Brookman's Park, Mühlacker was received quite clear of London Regional. It has, in fact, been a real eye-opener to the kind of goods "Wireless Magazine" delivers.

A FINE EXAMPLE OF HOME CONSTRUCTION

A Colchester reader intends taking this set to India shortly. It is the
Super Senior with choke-output circuit, tone control, gramo-radio
switching and fitted for use on wavelengths from 19 to 2,000 metres

#### FROM CEYLON

Deltota (Ceylon).— Since I came to Ceylon five years ago, I have constructed several threeand four-valve sets, including the Five-point Three and Four, and the Super 60, all of which have given excellent results.

But in the current issue of your Magazine I am very impressed by your description of the Gold Coaster. In Ceylon, as in the Gold Coast, we are troubled by atmospherics for the best part of the year so we rely mainly on short waves.

## Currents that Cure!

### Radio Frequencies in Medicine

HE application of heat is the oldest and, perhaps, the most effective way of relieving pain known to the family doctor. Warmth stimulates the circulation of the blood and so assists Nature to effect her own cure

#### Deep-seated Organs

When the source of pain is on or near the surface of the body, it is easy to apply poultices, or fomentation by hot-water stupes, but where the trouble lies in some deep-seated organ the problem is not so simple. Electricity, however, provides a way wherever the pain is situated.

The passage of a current through any conductor generates heat by a kind of molecular "friction" as seen, for instance, in the ordinary electric

lamp or heating stove.

Now, the human body is a conductor of sorts, though its resistance is high. If, therefore, an electric current is applied so that its path includes the seat of pain, it will raise the normal temperature of that point and so bring relief.

#### Remarkable Success

Treatment by diathermy, as this is called, has been used by the medical profession for many years, and with remarkable success in certain classes of disease.

There is, however, a limit to the amount of ordinary electricity which can be taken by the patient without discomfort. The usual procedure is to place a pair of metal electrodes across the afflicted part and to apply Faradic or galvanic current.

But the bare skin is very sensitive, and too large a current is liable to produce a painful shock and even a burn, as anyone who has touched a "live" electriclight wire is only too well aware.

Modern wireless is based upon the use of high-frequency electricity, which is similar in some respects to alternating current

By L. S. KAYSIE

supplied for electric lighting. It is similar because it vibrates to and fro in rapid succession, instead of always flowing in the same direction.

But whilst the alternating current supplied from the electric-light mains never reverses more rapidly than 50 times a second, radio-frequency current does so at least 50,000 times a

When electricity "alternates" at this speed, it acquires certain peculiar properties, which are due to the fact that the current is no longer rigidly confined to the conductor, but tends to spread outwards in all directions. And the higher the frequency, the more this spreading effect comes into

In the limit it becomes the source of the wireless waves which carry broadcast programmes through space.

In modern medical practice currents which alternate or reverse at the rate of one and a half million times a second are sometimes used for curative purposes. The extraordinary thing is that they can be safely used at voltages which would instantly prove fatal if applied in the form of ordinary direct or alternating

For instance, a pressure of 2,000 volts is used to electrocute American criminals, whilst 50,000 volts at radio frequency is common in diathermy. At this frequency the currents spread easily through the body and the patient experiences all the warmth and healing properties of the electric treatment without the slightest trace of discomfort.

#### Thermionic Value

Quite recently currents generated by means of the thermionic valve, and having a frequency of over ten million cycles a second, have been used in the treatment of certain forms of disease.

The "cure" consists in creating an artificial "fever," an exposure of one hour being sufficient to raise the body temperature up to 104 degrees, and even 105 degrees, producing beneficial results without causing any secondary or harmful symptoms.

#### Use of X-rays


X-rays are, of course, another form of ultra short-wave radiation, having a frequency of several billions a They are produced by second. applying immensely high voltages to an evacuated tube somewhat similar to a large thermionic valve.

In the latest type of X-ray apparatus for treating cancer no less than 900,000 volts are used, producing a

stream of X-rays equivalent to the effect of £5,000,000 worth of radium.

Another development of special interest is the radio "knife," which cuts through flesh and bone by the mere application of high-frequency current. Owing to the heat generated, the radio knife cauterises as it cuts, and so makes " bloodless "surgery possible.
These "currents that

cure" are likely to play a large and ever increasing part in medical practice. It is impossible to forecast what may be the ultimate results in this new field.



NO FEARS OF RADIO! This youngster has no fears of radio sets and is very intrigued by this Marconiphone model

## RADIO MEDLE A Radio Fan's Causerie By BM/PRESS

#### Our Tenth Radio Christmas

/ELL, here we are fast approaching our tenth radio Christmas—and the fifth million licence has been issued. I wonder how many listeners there will be in another ten years time; shall we all be "lookers" as well as listeners by then?

I was talking to the Editor of "Wireless Magazine" the other day and he made a remark that intrigued me greatly. We had been discussing scientific development, and he said: "Have you realised that the intensive research put in by modern laboratories in a few months is equal to hundreds of years of development of the old kind?"

I had not thought of the achievements of modern science in that way before. In view of that, who dare prophesy what we shall see in another ten years

time? Certainly not I.

Every reader of "Wireless Magazine" should make a point this Christmas of inducing a new listener to build or buy his first set. The more of us there are the quicker will development take place, and we shall get more and better entertainment from radio.

Here's a Happy Christmas and a Prosperous New

Year to all listeners, old and new!

#### Whitaker-Wilson's Play

When I ran into Mr. Whitaker-Wilson the other day he was full of excitement about his play on Sir Christopher Wren, which was broadcast twice in October.

For a first effort I must say I thought it was remarkably good, although the noise department did not seem to come up to scratch with the gunpowder explosion and the sound of the battering ram.

"Who played the Epilogue?" I asked. "I would have sworn that it was you chanting." "Yes, it was," he replied. "I arranged to do it at the very last minute."

Soon you may have a chance to hear Whitaker-Wilson again. I understand he is writing a series of plays based on the lives of the great musicians, and he is himself hoping to take the part-no, not of Bach, but of Mozart. But unless the B.B.C. stops him I am afraid that we shall have Bach sooner or later!

#### Name-calibrated Dials

What is your opinion of dials marked with the actual names of broadcasting stations? You know the kind I mean; there are no divisions marked in degrees or



THE BEST ENTERTAINER

However you look at it, radio is the best home entertainment that has yet been invented; this Pye set represents the modern designer's high standard

wavelengths, but the names of stations are printed

round the periphery.

In theory the scheme is ideal, for it saves a lot of trouble in tuning. The snag is, though, that stations never keep to the same wavelengths for many months at a time, and it would not be long before such a set would need recalibrating to keep up to the times.

Personally I would rather not have such an unreliable guide. I should be most annoyed to think that for months I had been listening to Madrid, for instance, only to find some weeks afterwards that it had changed its wavelength, and that I had really been hearing some other station.

What we need, of course, is some such dial so arranged that the names of the stations can be easily shifted round as the wavelengths are altered. Perhaps some genius can solve the problem for us?

#### An Old Broadcaster

Listeners of several years standing will remember how popular were the broadcasts of J. H. Squire's Celeste Octet in the early days. I had forgotten all about them until I motored down to Westgate a few days ago. Then, looking out for some place to have tea on the way back, I came across a road house called the Celeste Octet.

And that is where Mr. J. H. Squire is now to be found. I cannot tell you the name of the particular place where the Celeste Octet is located, but it must be about three miles out of Canterbury on the Canterbury-Maidstone road. If you are ever down that way I can recommend you to take tea there; there are fine fireplaces properly used.

The place is called also "The House of 749 Cocktails,"

but I was too early to go into that!

### RADIO MEDLEY—Continued

#### Ferranti's Book

Some time ago I referred to a very useful book on radio published by Ferranti's under the title "The True Road to Radio." Now I have just received a copy of the third edition. It has been corrected in a number of places and certain revised illustrations have been included. Several pages have been added dealing with automatic grid bias.

Many people will wish that it had been possible



A VOICE FROM AUSTRALIA
A patient in the Oxted and Limpsfleld War Memorial Hospital listening to her nephew broadcasting in Australia. The receiver is a McMichael Colonial super-het

for Ferranti's to have said something about super-hets in this new edition. They tell me, however: "It has not been found possible to include matter on the super-het—in fact, quite candidly, we have been far too busy on the actual production of that set to write books about it."

The book is notable for its very complete information on band-pass tuners, and should be on every keen amateur's bookshelf. At 5s. it would make an inexpensive yet timely Christmas gift for many constructors.

#### Adventure on the Short Waves

If you read your newspaper thoroughly you must have come across the name of Mr. C. G. Allen, of McMichael's. He must be the keenest short-wave man in the country, and he has many ambitious exploits to his credit.

His latest achievement was to take a McMichael Colonial short-wave super-het to the Oxted and Limpsfield War Memorial Hospital on a Sunday afternoon and pick up the broadcast of a boy soprano singing in Australia. In this way a hospital patient was actually able to hear her nephew singing 10,000 miles away.

Just another instance of the romance of radio and the importance of the short waves for covering great distances!

#### Modern Valve Magic

A week ago I spent a most interesting two hours at the Cossor valve works at Highbury. It is several years since I was last there, and I was astonished at the way the factory has grown. I am not at liberty to tell you how many battery and mains valves can be turned out every day, but the number is very large.

What most impressed me was the great trouble taken to make sure that none of the valves go "soft" in use. In some cases the metal electrodes for the valves, that is the grids and the anodes, are baked in an atmosphere of hydrogen in a special oven. This gets rid of most of the gases that are occluded in the metal, and which might otherwise be given off inside the bulb when the finished valve is in use.

With some types of valves all the electrodes are heated by means of a high-frequency coil before being "gettered." This heating by high-frequency currents is most fascinating. You see a coil, something like a short-wave tuning coil in appearance, placed round the bulb of the valve, and in a few seconds all the metal parts inside are heated to a dull red.

I was surprised to see that although some of the valves had the magnesium getter in position it did not fire during this preliminary heating. I asked the explanation, which happens to be a very simple one. Unless the getter is actually in plane with the axis of the coil the heat generated is not sufficient to fire it.

Incidentally, the frequency used for one batch of heating coils I saw was that of London National on 261 metres—quite a coincidence, I was assured.

#### Cathode Rays

From the valve department I was taken to part of the research laboratory where intensive work is being done on cathode-ray oscillographs. These have many interesting applications in radio work; some people believe that they will be the ultimate solution of the television problem.

In brief, the cathode-ray oscillograph is a kind of valve with a filament and a cylindrical anode. Electrons are emitted from the filament and pass right through the centre of the cylinder, impinging eventually on an



A BROAD CASTER LISTENS-IN
Bertini, the conductor at the Tower Ballroom, Blackpool, enjoys
a change from broadcasting by listening with Mrs. Bertini to
his new Ferranti super-het

## A RADIO FAN'S CAUSERIE

opaque surface. By various means it is possible to make the rays of electrons move, and they then trace out all kinds of interesting patterns on the screen. The colour of the beam is bright green.

#### When Shall We See Some Television?

Several months ago there appeared in these pages a description of the new Baird mirror-drum television receiver, and the B.B.C. has been putting out regular transmissions again since August. I should like to know who gets the benefit of them.

Until a few weeks ago the B.B.C. had only one televisor, and that was installed in the control room and worked off the line amplifier. I believe that they now have a second machine actually picking up signals by radio.

But when are televisors of the new type going to be available to the general public? The Baird people say that negotiations are still going on with manufacturers for licences to produce televisors. If something practical is not done very soon we shall be forced to conclude that television is still a scientist's dream, and not a

really practical proposition for the man in the street.

#### Good Service from Lotus

For a year now I have had in constant use for ordinary listening a Lotus three-valve set for D.C. mains, and I cannot refrain from saying what good service it has given. Apart from some preliminary trouble due to a fau y screen-grid valve, for which Lotus could not be held responsible, the set has never given a moment's trouble, and it has been used almost every day.

It will, when required, bring in quite a number of foreign stations, but normally I confine my listening to London Regional and National. Of course, I do not listen to British stations on Sundays.

By the way, have you noticed how sometimes dozens of foreign

stations seem to be sending out talks all at the same time? About six o'clock last Sunday evening I tried to get some music, but station after station was putting a talk out. I had to wait nearly half an hour before I could find any music worth listening to.

#### New Use for Records

On a recent Saturday afternoon I had taken my wife to meet some friends who were going to a matinée at the Golders Green Theatre, when I ran into Mr. Richard

Arbib, the genial press manager of H.M.V.

"Ah," he greeted me, "you are just in time for a good story. We have a van here to make records of the whole show. Metro-Goldwyn-Mayer of America phoned across last night and asked us to do it. They are making



"RHYME AND RHYTHM" WITH RADIO
Phyllis Monkman and Laddie Cliff of "Rhyme and Rhythm"
try a little radio rhyme and rhythm with a Marconiphone portable

a film of the show and want a complete set of records so that they can time the laughs. will cost them about £300."

The show was Ivor Novello's Party, so when the film is released you will take special interest in it. I have learnt since that no fewer than thirtyfour records were made and dispatched to America.

#### A Success

From what I hear the Calibrator-the four-valve set with wavelength-calibrated dial of which details were published in the October "Wireless Magazine"—has aroused considerable interest among constructors. I believe most people will agree that it is a definite step forward

as far as ganging is concerned.
In the "Wireless Magazine" laboratory the other day I saw the experimental hook-up of the A.C. version of the Calibrator—


a set that will attract many who prefer "straight" receivers.

#### Captain Round's "Mike"

Some weeks ago I went to see Captain Round and he showed me a new form of microphone he had developed; he asked me not to say anything about it for the time being. Now, however, I see that the B.B.C. has officially announced that Captain Round is altering some of their microphones, so there is no need to keep the secret any longer. A novel feature of the new instrument is a diaphragm of gold leaf stuck on to a special kind of paper. The results are said to be amazingly good.

London, W.C.1.





THE LATEST IN DIALS A new type of German tuning dial. As the knob is turned a light strip illuminates the name of the station to which the set is tuned



Here are details of an absolutely up-to-the-minute one-knob super-het radio gramophone for A.C. mains operation developed by the "Wireless Magazine" Technical Staff. It comprises seven valves with eight tuned circuits and under normal testing conditions has received over seventy foreign stations at good strength—in short, a set for the connoisseur!

T is not an easy matter for the "Wireless Magazine" Technical Staff to design a super-het receiver, not because they do not know enough about their job, but because of the previous successes that have appeared in these pages and the necessity for making some real improvements when presenting a new design to the constructor world.

Now, after three months' intensive experimental work, we are able to give details of the Seventy-seven Super, a set that is really the last word in modern technique and which can be recommended to readers with every assurance that it will be a great success in their hands.

#### Seventy Stations

No extravagant claims are being made for the set. During the course of normal tests it received on the loud-speaker just over seventy identified foreign stations; that accounts for the "seventy" in the title. The receiver is a seven-valver,

The receiver is a seven-valver, with the addition of a valve rectifier, making the total up to eight. All the power needed for running the valves is taken from A.C. mains; beginners specially should note that the set as it stands cannot be operated either

from batteries or D.C. electric mains.

The object behind this design is to achieve a powerful radio-gramophone combination; that is, an outfit that will give a fine selection of radio entertainment as well as being able to reproduce gramophone records with complete purity and at ample volume.

The seven valves are arranged in the following sequence: (1) Screengrid first detector, (2) oscillator, (3) screen-grid intermediate stage, (4) second screen-grid intermediate, (5) diode second detector, (6) intermediate low-frequency stage, and (7) power pentode. The intermediate screen-grids are of the latest variable-mu type.

In a super-het it is desirable to get as big a signal out of the first detector as is conveniently possible; signals that are not picked up at good strength at the beginning, as it were, will never be made really good by subsequent amplification. Experiments proved that a screen-grid valve in the first-detector position gave the best results.

For the oscillator a cathode mixing circuit is used. This has the advantage of giving very even distribution of oscillation throughout the wave ranges to be covered. There is no

trouble about oscillations being fierce at one part of the scale and weak at another part.

No special comment is needed with regard to the two intermediate-frequency amplifiers, which conform to what is now standard practice.

The use of a diode in the seconddetector position will arouse interest. It may be said that the "diode" is not a special kind of valve in this instance; it is simply a three-electrode valve used as a two-electrode device. In this particular circuit only the grid of the valve is utilised, the anode being left free.

#### Diode Advantages

There are two great advantages in the use of a diode detector. In the first place it gives linear rectification over a wide voltage range; in other words there is no distortion even of strong signals and, therefore, the quality is of the highest possible order. A second advantage is that the damping introduced into the previous circuit is very small and consequently maximum efficiency is obtained.

A disadvantage of the use of a diode detector is that it only detects; it does not amplify like the three-electrode detector. That accounts

for the use in this set of an intermediate stage of low-frequency amplification between the detector and the power pentode.

The latter is of a type giving approximately 2.5 watts output and it needs a reasonably large input.

#### One Tuning Knob

Tests with this valve combination showed that it was capable of giving the desired results both from radio and gramophone records. The next problem was so to simplify the design that there was only one tuning knob.

Here it was necessary to work in close co-operation with the Lewcos designers, for theirs was to be the job of actually getting the coil into production.

In order to avoid the necessity for having a special type of gang condenser with shaped vanes for matching up with the oscillator coil, work was started on the design of an oscillator coil that could match up with a standard gang condenser.

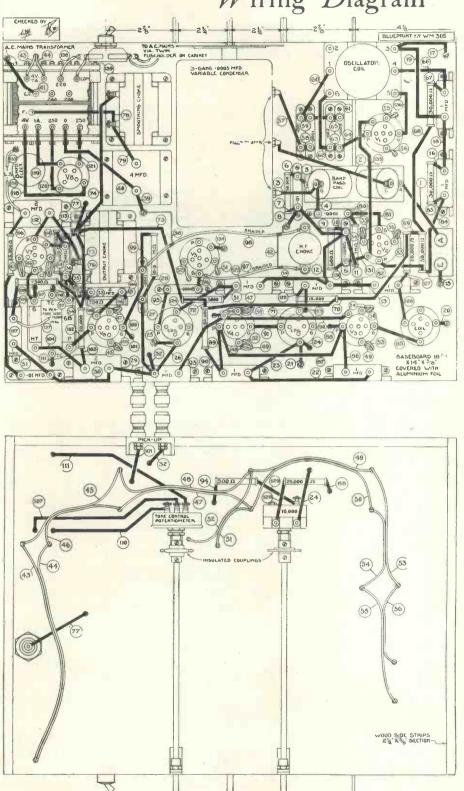
That piece of work literally took months to get just right, uneven sensitivity over the two wavebands being the trouble. At last, however, the object was achieved, as the log of stations on page 627 bears witness.

#### Band-pass Tuner

The input circuit of the set comprises a band-pass tuner, and this is linked up with the oscillator by means of a three-gang condenser. It will thus be appreciated that the preliminary adjustment of the set is not at all difficult.

The band-pass coil and the oscillator coil have a common change-over switch on the front of the set to reduce the number of controls.

Apart from the band-pass tuner in the aerial circuit, each intermediate-frequency coupling coil consists of a band-pass arrangement. As there are three of these Quarter-scale Layout and Wiring Diagram



If desired a full-size blueprint can be obtained for half price, that is 9d., post free, if the coupon on the last page of the issue is used by December 31. When ordering ask for blueprint No. WM305. It should be noted that all the connecting wires are numbered separately in the best order of assembly; connect up in the proper numerical sequence and it will be impossible to make a mistake

### THE SEVENTY-SEVEN SUPER-Continued

coils, the Seventy-seven Super has no fewer than eight tuned circuits—vet there is only one tuning knob!

The circuit is completely decoupled at all essential points and constructors need have no fear about instability in operation.

#### Control of Tone

Apart from the volume control associated with the variable-mu intermediates, there is an additional refinement in the set, and that is a tone control.

By turning a knob at the front of

Whilst no attempt has been made to sacrifice quality of components to price, unnecessarily expensive components have been avoided. The design as it stands represents good value for money, and as such will appeal to a large number of constructors who have not hitherto thought of attempting such an ambitious outfit.

There are, of course, hundreds of constructors who are in need of just such a design as the Seventy-seven Super. Having tasted the possibilities of super-hets in simple battery frankly amazed to find that so many constructors were really keen on building a big and powerful superhet, provided that they were certain that it would "deliver the goods." As to that, we have not the slightest doubt that during the course of the next few months we shall have many letters from readers bearing out all the claims made for the set on pages 626 and 627 of this issue.

#### Full-size Blueprint

Once again we would remind readers that full-size blueprints are available for all "Wireless Magazine" receivers. By using the coupon that appears on the last page of this issue by December 31 you can get a full-size blueprint of the Seventy-seven Super for half price, that is 9d., post free—an opportunity not to be missed.

The actual size of the blueprint (a quarter-scale reproduction of which appears on page 621) is approximately 22 in. wide by 34 in. deep, so there is no question of the value constructors will be getting.

Even if you do not intend to build the set for some months, it is worth while ordering the blueprint while the half-price offer is still in force; after December 31 the price will be 1s. 6d.



EQUALLY GOOD FOR REPRODUCING RECORDS

Not only is the Seventy-seven Super a fine radio set, but it will also reproduce gramophone records with amazing purity and with plenty of volume. The pentode has an output of approximately 2.5 watts

the set it is possible to accentuate the treble or the bass reproduction at will, a feature of particular value in that it enables the operator to adjust the characteristics of the set to give the most satisfactory reproduction for any particular type of programme that may be received.

Enough has been said to indicate that the Seventy-seven Super has been well thought out in its essentials. Let us now look into the constructional side, which is of the greatest importance to "Wireless Magazine" readers.

form, they now want to take advantage of the extra power that mains working gives at practically no running cost, for even the cost of running such a set as this is inappreciable on the electric-light bill at the end of a quarter.

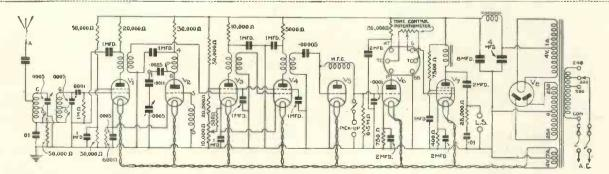
Ever since the publication of details of the Easytune 60 (a one-knob battery super-het) in the March issue of "Wireless Magazine," we have been inundated with inquiries for an A.C. one-knob super.

Indeed, at the exhibitions at Olympia and at Manchester we were

#### Where to Send

Applications for blueprints should be made to "Wireless Magazine" Blueprint Department, 58-61 Fetter Lane, London, E.C.4. Each application must be accompanied by the coupon cut from the last page of the issue and a postal order to the value of 9d.; ask for No. WM305. A copy will be sent post free by return of post.


(Continued on page 624)



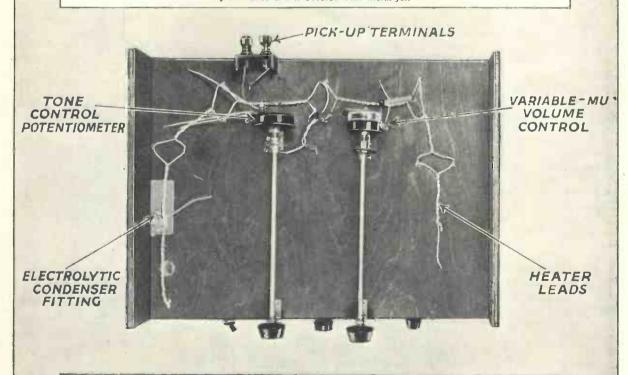
SEVEN-VALVE CIRCUIT OF THE SEVENTY-SEVEN SUPER

There are eight tuned circuits and the valve combination is a screen-grid first detector, oscillator, two screen-grid intermediate stages, diode second detector, intermediate low-frequency stage and power pentode. The eighth valve is the mains rectifier

## A RADIO DELIGHT for the CONNOISSEUR!



Here is the completed assembly of the Seventy-seven Super with all the valves and colls in position. The top of the baseboard is covered with metal foll



A view of the under side of the baseboard-chassis showing the potentiometers for radio volume control and for tone control. In this way long leads ore avoided

## SEVENTY-SEVEN SUPER—Continued

#### COMPONENTS NEEDED FOR THE SEVENTY-SEVEN SUPER

CHOKE, HIGH FREQUENCY 1—Lewcos, type MC, 2s. 6d. CHOKES, LOW FREQUENCY Ferranti, type B1, £2 2s. (or Varley, R.I.).

2—Ferrant, type B1, £22s. (or variey, R.1.).

1—Lewcos bandfilter, type BPF/GR, 12s.

1—Lewcos super-het intermediates with pigtails, type IFTP, £1 11s. 6d. (or Wearite).

CONDENSERS, FIXED

1—T.C.C., 00005-microfarad, type 34, 1s. 6d. (or Dubliler, Telsen).

2—T.C.C. 0005-microfarad, type 34, 4s. 6d. (or Dubliler, Telsen).

1—T.C.C. 0005-microfarad, type 34, 1s. 10d. (or Dubliler, Telsen).

1—T.C.C. 002-microfarad, type 34, 1s. 10d. (or Dubliler, Telsen).

1—T.C.C. 002-microfarad, type 34, 1s. 10d. (or Dubliler, Telsen).

(or Dubilier, Telsen).
T.C.C. .01-microfarad, type 34, 3s. (or Dubilier)

T.C.C. 1-microfarad, type 50, £1 5s. 6d. (or Dubilier, Telsen).
T.C.C. 2-microfarad, type 50, 7s. 8d.

(or Dubilier, Telsen).

T.C.C. 2-microfarad, dry electrolytic 200-volt working, type 561, 6s. (or

2—T.C.C. 2-microfarad, dry electrolytic 200-volt working, type 561, 6s. (or Dubilier).

1—T.C.C. 4-microfarad 400-volt D.C. working, 8s. 6d. (or Dubilier, Peak).

1—T.C.C. 8-microfarad dry electrolytic, 9s. (or Dubilier).

CONDENSERS, VARIABLE

1—British Radiophone .0005-microfarad three-gang with cover and disc drive, type 344C, £1 13s.

HOLDERS, VALUE

11—Lissen five-pin, type 593, 13s. 9d. (or W.B., Lotus).

RESISTANCES, FIXED

1—Packet of 18 Eric fixed resistors, 1-watt type, values 400, 500, 600, 750, 5,000, 7,500, 10,000, 20,000 (3), 25,000, 30,000 (2), 50,000 (3) ohms, 5 and 1 megohm, 18s. (or Claude Lyons, Dubilier).

RESISTANCES, VARIABLE

1—Multitone graded, 3s. 6d.

1—Lewcos 10,000-ohm potentiometer, 3s. (or Wearite, Colvern).

SUNDRIES

Tinned-copper wire for connecting (Lewcos).

Tinned-copper wire for connecting (Lewcos).

Lengths of oiled-cotton sleeving (Lewcos.) Lengths of shielded cable, 9d. (Goltone). Length of rubber-covered flex.

Length of rubber-covered flex.

1—Baseboard-chassis assembly with 18¾-in.
by 14-in. sheet of aluminium foil
(Peto-Scott).

4—Peto-Scott brackets to specification, 1s.

Utility 10-in. rods and insulated couplers,

4s.

1-Belling-Lee twin fuseholder and fuses,

2s. 6d. SWITCHES

SWITCHES

1—Tunewell radio-gram, 1s. 9d.

1—Becker double-pole on-off, type 462,
2s. 3d.

TERMINALS

TERMINALS
4—Belling-Lee, type B, marked: Aerial,
Earth, Pick-up (2), 2s.
2—Belling-Lee terminal blocks, 1s. 4d.
TRANSFORMER, LOW-FREQUENCY
1—Multitone, 17s. 6d.
TRANSFORMER, MAINS
1—Parmeko, type WMD, £2.

ACCESSORIES 1-Osborn radio-gramophone, type 234, in mahogany, £6 5s.

Baker permanent-magnet, standard type, with matched output transformer,

\$3 10s.

GRAMOPHONE MOTOR

1—Garrard No. 201 induction with automatic stop, £4 17s. 6d.

1—B.T.H. minor with volume-control, £1 5s. VALVES

Oscillator 1—Mazda AC/HL metallised, 13s. 6d.

First Detector

1—Mazda AC/SG metallised, 19s.

Screen-grid Intermediates

2—Cossor MVSG metallised, £1 18s.

2—Cossor MVVs metanised, 8, 1005.
Diode Detector
1—Cossor 41MHL, metallised, 13s. 6d.
First Low-frequency Stage
1—Cossor 41MHL, metallised, 13s. 6d.
Pentode Output
1—Cossor MP/Pen, £1.

Mains Rectifier
1—Cossor 506BU, 12s. 6d.

The prices mentioned are those for the parts used in the original set; the prices of alternatives as indicated in the brackets may be either higher or lower.

The form of construction utilised is the now familiar baseboard-chassis method. As far as possible the components have been mounted on the top of the baseboard in positions where they are readily accessible. A few parts have been mounted underneath the chassis in order to avoid long wires which might introduce instability.

#### Assembly and Wiring

With the aid of the blueprint there will be no difficulty about laying out the set and when it comes to wiring the blueprint will be equally valuable. Each wire is numbered separately in the best order of assembly. For instance, if the constructor starts with connection No. 1 and then works through in numerical order all the leads will automatically be made in the best order.

It should be specially noted that a number of leads are made with metal-braided wire. In these cases it is most important that the metal braiding should be earthed to the

aluminium (or copper) foil that covers the whole of the top of the baseboard.

The connections for the valve heaters should be twisted together as shown; this method of wiring avoids the introduction of mains hum into various parts of the circuit.

It should also be remembered that these wires carry the full 7 amperes needed for supplying the heaters of the seven valves and they must, therefore, be of adecurrent - carrying capacity to avoid voltage drop. Very thick rubbercovered flex or No. 16 gauge wire threaded through oiledcotton sleeving can be used.

The ganging of the set, once it is ready to put into operation, will not present any great difficulty. It is best to start with all the trimmers in their half-way positions and then adjust the two outer ones until the best results are obtained from a fairly station.

#### **Equal Sensitivity**

The object in trimming should be to get the same sensitivity at all wavelengths. The set should, therefore, be ganged at the lower end of the medium waveband and again at the top end.

The gramo-radio switch is mounted on the top of the motor-board alongside the turntable. It should further be noted that as no low-frequency volume control is provided in the set itself the pick-up should incorporate its own volume control.

#### Valves for the Set


It will be noticed from the list of parts on this page that not all the valves are of the same make. The reason is obvious, of course. Nearly all makes of valves have slightly different characteristics and for the Seventy-seven Super we have chosen just those types that give the best possible results. Only those particular valves listed should be used.

We would also point out that where no alternatives are shown for other components, only the specified parts should be used. There is a good reason for using every part listed on its own.




The Seventy-seven Super as a complete radio gramophone housed in its Osborn type 234 cabinet

## RIGHT UP-TO-THE-MINUTE IN EVERY WAY



A back view of the Seventy-seven Super showing how well laid out the parts are. Although the set looks big there are no snags in the construction



This photographic plan view of the Seventy-seven Super gives a clear indication of the arrangement and disposition of the components. A standard three-gang condenser is used

# An Independent Test of the Seventy-seven Super

In reading this independent test report on the capabilities of the Seventy-seven Super, remember that all the stations referred to were heard at full loud-speaker strength and that there is only one knob for tuning.

With this set you have the European ether at your fireside, to roam as and where you like over the Continent!

entertainment. The most noticeable difference between the Seventyseven Super and other sets is that the percentage of stations with real entertainment value is much greater.

During the time the Seventyteven Super was on test I heard over seventy stations at full loudspeaker strength. Many of them had slight interference, but really nothing to mention. This is no exaggeration.

At the end of this report the list of stations received numbers seventy-

four, and even this large number, I am sure, by no means exhausts the station-getting capabilities of the set.

The tone control, besides being an innovation, was found to be extremely stations — powerful signals not excepted.

All the controls worked extremely smoothly, the wave-change knob being turned to the right for the medium waves and to the left for the long waves.


The set covers an extensive wave range. On the long waveband a range of from 2,000 to below 1,000 metres is covered, so embracing all the important long-wave stations. The medium-wave range covered is from 240 to 565 metres.

#### A Warning

Listeners in the Aberdeen and Newcastle areas who build this set will, of course, not be able to receive their local station. This is unfortunate, but the other British stations should be easily heard.

There is no second-channel reception. This applies to both wavebands. There was no audible falling off in signal strength at the top or bottom of either waveband, an important point with a set of this type.

The set was first put on test during an afternoon to get an idea of its general behaviour and its capabilities of bringing in foreign stations during daylight. Brussels No. 2, Langenberg, Rome, Hilver-sum, Trieste, and all the English highpower mediumwave stations came in at full strength. On the long waveband at least half a dozen broadcasters were heard at a strength which fully loaded up the pentode output valve.



HOW THE CONTROLS ARE ARRANGED

This photograph shows clearly how the controls of the Seventyseven Super are arranged. There is only one knob for tuning

THREE evenings and an afternoon spent turning the one knob—slowly—of this super-het has meant a deal of work and, incidentally, much pleasure, because the "feel" of the set is fascinating.

#### Station at Every Degree

As the main tuning knob was turned a different signal from the loud-speaker was heard at every degree of the dial. If it was not a station it was a great howl denoting that the set was tuned to a common waveband.

I have tried several sets recently which nowadays which have brought in twenty or are a common thirty stations, but perhaps only a occurrence on dozen gave really interference-free medium-wave

useful. Firstly it enables the listener to choose the degree of quality to suit his own individual tastes—by quality I mean emphasis of either the treble or bass notes.

The effect of cutting off the top notes also reduces those nasty heterodyne whistles which nowadays are a common occurrence on



AT THE MIKE

A set like the Seventy-seven Super brings the world's personalities to your fireside. Here is Leni Riefenstahl, director and star of "The Blue Light," at the Hamburg mike

For the reception of the local programmes the volume control was turned down to almost zero.

During the evening tests the log was compiled. Imagine listening to station after station and trying to identify each one! Even the small-power transmitters on the medium waveband were heard at good strength.

This set will please those who still find pleasure in bringing in unusual distant stations and it will please those who only wish for good interference-free reception of the locals and maybe a dozen or so Continental stations.

#### High-power Stations

The medium waveband is now getting alarmingly full of adjacent high-power stations. For example, London National and Leipzig, Poste Parisien and Breslau, London Regional and Mühlacker, Rome and Stockholm and Prague, North Regional and Langenberg are very close together. Every one of these stations was heard clear of any mutual interference, and heard well.

On the long waves Zeesen was heard free of annoying twitter from Radio Paris and Daventry.

Such small stations as Grenoble at the top of the medium waveband,



STOCKHOLM IS ONE OF THE SEVENTY
With the Seventy-seven Super you will have no difficulty about picking up stations
from all over Europe, for example, Stockholm

Rabat in Morocco, and Algiers were heard at reasonable strength. It is rather a feat to pick up Belfast and Cardiff in London, but both were heard at splendid signal strength.

One could go on naming unusual occurrences with this set. In fact, it will do almost anything and get anything you want.

Few nights in the year, given good atmospheric conditions, fail to give several American stations on the medium waveband in the small hours of the morning. If any set will pick them up, I am sure the Seventy-seven Super will. I listened

after midnight on one occasion, but although several bursts of music were heard amidst the atmospherics no speech which might lead to an identification of the transmitter was picked up.

At 11.30 p.m. one evening I heard preliminary tests from the new Leipzig transmitter. With the volume control set almost at zero, the strength was terrific.

The Seventy-seven Super is not cheap to build—I gather this from its appearance—but the results are exceptional and certainly worth the cost.

T. F. Henn.

#### Log of Stations Received on the Seventy-seven Super Station Degrees Station Degrees LONG WAVEBAND 12 Scottish Regional ..... 46.5 Bari.... Degrees Turin ...... Station 13 Lvov 48 10 Leningrad ..... Radio Toulouse..... Heilsberg ..... 49 Oslo .... 25 15 Frankfurt ..... Bratislava ...... Montpellier ..... 17 Moscow ..... Bucharest ..... 51 Kalundborg ..... 35 Scottish National ..... 18 Midland Regional..... 53 Not Identified ..... 43 Viipuri ..... 19 Söttens ..... 55 Katowice ..... Moscow (Trades Union)... 46 20 Hilversum ..... 56 50 North National ...... 22.5 57 Dublin ..., Warsaw ..... 55 Bordeaux-Lafayette ...... 24 Rabat ..... 58 Eiffel Tower ..... Cardiff .... 24.5 Berlin .... Daventry National Genoa.... 25 Belgrade..... 29 Zeesen ..... Göteborg ..... Stockholm ..... Radio Paris ..... 30 Breslau ..... Rome ..... 65 Lahti.... 86 31.5 Poste Parisien ..... Beromuenster ...... 69 90 Milan .... Hilversum ..... 33 Lyon-la-Doua 71 Brussels No. 2..... 35 Langenberg ..... 73 MEDIUM WAVEBAND Brno ..... North Regional 75 Strasbourg ...... 37 Prague ..... Nurnberg 2.5 38 Florence..... 82 Brussels No. 1..... 39 83 Gleiwitz 40 London Regional ..... Vienna ...... 86 7.5 41.5 Munich ..... 89 Hörby... Muhlacker ..... 8 Radio Algiers..... 42 Budapest ..... 94 9 Radio Paris LL .... 45 Wilno ..... 98 Grenoble . . . . . . . . . . . . 100 Moravska-Ostrava..... 10 Hamburg ..... 46



**FISHGLUE** Ву

AKING a leaf from the notebook of Uncle Eric, Esq., North Regional, Ed. and I have invented a new language, so "Spokeshave everybody, and dickeyboodle," which means, in our language, "Hello, and

all the very, very best for Christmas.

Just to cheer things up a bit, they're holding a party down at the "W.M." offices, and in strict confidence I'm able to give you advance details. The eats will be scrumptious—absolutely, and there'll be a lovely Christmas tree, and presents for everybody, even including Mr. Whitaker-Wilson, whom we've forgiven for the play he wrote.

Anyway, here goes! Switch on, right-adjust the screen-wiper and don't touch and-here we are-

There, at the head of the table, sits Ed. Round and about, within throwing distance, sit the staff. On his left sits brother Sisson Relph, on his right friend E. H. Chapman. The former, at the moment, is disgustingly sober.

Further down, trying hard not to be, is BM/PRESS, who at the moment is quite beyond pronouncing his own name. Hang it all, I knew he'd do it!

Brother Chapman has now lost his iron-heel tip in the soup. He's busy trying to locate it with a carefully screened frame aerial and a stage of S.G. amplification.

Over in the corner sits Jay Coote. It is for his express benefit that the jelly has been served in sinusoidal wave .orm. (They've made sufficient to ensure an "amplitude "for everybody, and what's over they'll "pitch"

Just come back to his seat is our old friend W.-W. He's just been over to the piano, trying to play the French for kippered prawns in cowslip jelly. When he saw it on the menu, he thought it was a bit of Mozart.

I hope he isn't going to take soup in polyphonic form, 'cos the chef who evolved that soup is dead, and in respect to his memory the least that can be done is to drink it in silence.

The waiter is just asking Alan Hunter to have a serviette. He says that if Mr. James can eat one, he can. Mr. James, by the way, is busy illustrating his latest design on Kenneth Ullyett's shirt-front. And what a design!

A 1933 super 5, all screen-grid stages, no-knob tuning -just think of a station and double it, with attachments for a pick-up, a waffle iron, and a cocktail shaker.

They're all jolly good fellows now, it's going with a swing, and they're looking on the wine while it's redbut not wasting too much time in looking

Now they come to the speech stage. Ed. toasts "The Readers," amid loud cheers. Mr. Whitaker-Wilson

is now getting up to describe the palpitating soul-urge which prompts the ego to self-expression and forces one to write a radio play, or bust.

After formal expressions of sympathy, Ed. gets up again, to read a telegram which has just arrived from Uncle Fishglue, to the effect that he's sorry to disappoint the gathering, but that he is unavoidably prevented from being present by the fact that he isn't invited. More loud cheers!

More speeches, then the distribution of the presents from off the Christmas tree.

Ed. gets a nice spotted fountain pen filled with "cheque" ink. Mr. Chapman gets a little leatherbound volume with gilt edges, entitled "Sines of the Times," or "Don't tan  $\lambda$ , Cos  $\theta$  pinched the  $\pi$ ."

Mr. Whitaker-Wilson gets a balloon, and two songs specially written for him, entitled respectively "When you're stealin' through the Classics, always go in stockin'd feet" and "Bach to Berlin," by Irvin.

Mr. Alan Hunter gets a presentation copy of Mr. Murphy's classic, "Making Wireless Simple." He'll like that! For Mr. James there is an illuminated address saying "What about the Barnyard 5?" This is enclosed with a bunch of don't-you-forget-its, and included 1s. 9d. advance royalties.

Now, this is where something exciting is going to happen. Mr. Reyner is just getting up to sing know I'm a wireless wonder, but I'm screening an aching heart "---hang it ! the doings has just exploded, and we can't see a thing now till the smoke clears.

In the meanwhile, let's leave them, and retournon à nos moutons.

Encouraged by the Educational Broadcasting Committee, Madam Montessori (a lady who has decided that what is correct for half-witted children in Rome is the right and proper thing for normal children in England) has decided to introduce wireless into her play-way in Education, and the Wireless Project method is now in full swing.

Allow me, then, with or without her kind permission, just as she prefers, to quote from her new book, "What Wireless has done for little Willie ":

> This infant is learning his ABac, see? This one is damping his dummy. This one debating capacity Of his eyes, a propos his tummy. The one near the door has tried jamming His finger and finds that it Hertz. (Another is jamming his dial, as with jampot and ladle he flirts.) This bright spark has been interrupted, As he played with his tonic train: His output in yells is umpteen decibels 'Cos they won't let him have it again.

See that little chap on the cycle? His frequency's time controlled, (Only two times around the back garden, Now its Alfie's turn, do as you're told.)
So each Tiny Tot's bound to pick-up a lot, They're potential Marconi's-ahem! When they're older, you'll see, They'll write eyewash, like me, And send it to "W.M."

Further along, from a chapter on Etiquette, I cull the following :-

> Little children all agree, The finest way to make whoopee, Is shouting loud with Ed. and me KA over  $4\pi d$ . Never say that rude word "-"
> Just murmur low "magnetic shell"
> A nice boy stops, before he swears,
> To add the roots of means of squares. No ultra mothers send their daughters, To Bath or Buxton for the waters Crystal control will cure their faults, So they go to Rochelle to twist the salts. (Very subtle.-Ed.)

Oh, by the way, I've written a new Radio Play, myself. It's a gift! (or a disease!). Ed. has promised to print it here, and he is offering a prize of a bag of nuts for the most scathing criticism, but Mr. Whitaker-Wilson is not to be allowed to compete.

Take a deep breath, and then go ahead—here it is:

A Domestic Tragedy in One Act Written by Fishglue.

Produced by Fishglue. Dialogue by Fishglue. Swearing by Fishglue. Noises-off by Fishglue. Lighting by Fishglue.

Scene I.

This takes place in the drawing-room of a suburban six-roomed house (two up, two down, and two in the agreement, hot, cold, and dirty). Wife sits in easy-chair listening to Mr. James' latest

five-valver.

Enter husband from prompt ride and golf.

Husband.—What's that confounded chatter?

Wife Husband. Wife.—Hush! dearest, that's Mr. Whitaker-Wilson's new radio play, "Sir Christopher Wren."

Husband.-Christopher Columbus! Switch it off. D'ye

Wife .- No! Really darling-

Husband (kicking cat).—Damn!!?!!\*!!

(Draws revolver and shoots wife dead. Enter maid-screams.) Husband .- Shut up!

(Throws wireless set at maid, shoots himself, and slams the door and walks out to strains of "Red Hot Mama") Curtain and applause.

In my official capacity I called at the Radio Exhibition last month [they had no empties, but I dallied a little while, and before being thrown out was struck, amongst other things, by one or two little things that I offer for your consideration].

In the first place, I was depressed by the complete and evastating "sameness," a wholehearted lack of

originality displayed by the designers of sets.

They (the sets) all had knobs on (in more senses than They all used valves-overhead screen-grids and camshaft pentodes predominating. All of them would receive wireless signals.

What a delight it would be to get one guaranteed

not to!

Then again, I don't like modern sets, they're all far too simple.

There's nothing to do with one's teeth, and they never think of giving us anything to do with our feet. Now, when Uncle Fishglue was a lad——[Here, that's enough of that-I've heard you on that strain before.-

I don't like this "ganging" business. I suppose it

accounts for half the racket we hear.

P.S.—I'll take back what I said about valves. I suppose I ought to be grateful that we don't have "toobs." Hook-ups, ticklers, antennæ, grounds, fones and A batteries were noticeably absent, thank goodness! though I did hear a man at a battery stand complaining about one of their B batteries.

Oh, by the way, there are one or two items of corres-

pondence to deal with, since my last outburst :-

Lithe and Lovely—(S.) Veldt—writes:—
"Dear Fishglue, I just loved your last article, and hope you'll write again soon. There was something about it that almost made me want to smile."

[Must show that one to Ed. !]

Six little French girls-Montmartre-write :-

À bas Veetaker

His music, c'est trôp dull À la lanterne

Avec knobs on

Trois bags full."

On the other hand, I read from Miss Olga

Pushmugski :-

'The insidious voluptuousness of the music of Mr. Whitaker-Wilson's divine Beethoven, the transcendental glory of its achievement, the enormity of its conception, and its tiddly-bits, all lift my soul on breathless wings, and make me want to be a better girl."

Well! well! Chacun a son gout. A lady who shall be nameless wants to know why we can't have more of Ambrose, and surely all those nice boys of his aren't story tellers, and, if they are, they're surely not indelicate

enough to be "blue."

Oscar K. Sass and Leo. Q. Bonheimbunger, the eminent German composers of French Tangos for British orchestras, send me an advance copy of their latest foxtrot, which is well up to the standard required by our singing dance bands. Rather illuminating, This is sure gonna be a swell hit, sez me, so isn't it? gerra load of it sister !:-

To-day I've found my black bird, I'll say it ain't no blue bird, It might have been a red bird, Flying backwards inside out

Chorus in German, sung tenderly at 273° C. by the prizemorning horror:

To-day ich bin so traurig

So traurig So traurig

Ich verstehe nicht why I'm traurig

Auf eidlweiss to you.

Personally, I thought only anthems and male voice choirs did that sort of thing. Still-

With regard to the people who sing in dance bands, I'm inclined to agree with the man who said that he was sure that they must sing by ear, 'cos they couldn't possibly do it with their throats.

Just before I go to the grotto, one more item for your

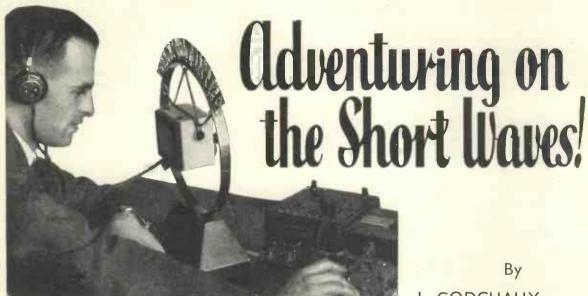
wireless glossary:-

Triode.—A triode is a poem for "W.M." If they won't have it, try somewhere else.

Sorry, must leave you now. I hear the gurgle of the bath water calling me to come and slide on the soap, With all the best, and lots of nuts,

Seasonably yours,

FISHGLUE.



AN INTERVIEW BY SHORT WAVES Dr. Kurt Rathke interviewing an ocean flyer 10,000 miles away in Batavia. The short-wave station at Bandoeng did the transmitting from the East Indies and Nauen from Germany

T this period of the year the A owner of a short-wave set truly comes into his own as, taken all round, the reception of transmissions on channels below 100 metres is easier to achieve during the winter months than at other periods of the year.

At the same time, as conditions vary from day to day, we must not expect to secure the same results on every night; the actual state of the atmosphere due to changing weather conditions, electrical and other disturbances, will inevitably either favour or mar reception.

Transmissions on short waves are more affected by such influences than those of lower frequency but, fortunately, these varying conditions do not affect the different wavebands either in the same degree or during the same period.

#### Logging with Ease

On a night when you find that the capture of broadcasts on channels between 25 and 35 metres is almost impossible you may be permitted to log with ease broadcasts which emanate from stations working in the 40-metre band.

In the same way it frequently happens that on the occasions when atmospherics are prevalent on the medium waves, signals on higher frequencies (lower waves) may be heard in a perfectly silent background.

Luckily for us, there are to-day so many stations working on the shorter wavelengths that it is almost impossible to strike one evening, whatever the conditions may be, on which something of interest cannot be culled from the ether.

#### Many Advantages

The owner of a short-wave receiver reaps many advantages, one of which alone may be stated. Many of the European stations simultaneously broadcast their programmes on medium and short wavelengths; as examples, take Berlin, Copenhagen, Rome, Paris, Moscow, etc.

I have often noticed that when the reception of such programmes was fitful when tuned in with my ordinary set the stations were most satisfactorily received through the short-wave channels.

The capture of such stations as those I have mentioned on their lower wavelengths is easy and may be accomplished by the most modest type of receiver; when you have regularly added these broadcasters to your log, you will wish to search farther afield to hear transmissions probably not so frequently logged by the ordinary listener.

During the past year the development of radio telephony has been so intense that there are literally dozens of broadcasts to be picked up almost throughout the day and night.

J. GODCHAUX ABRAHAMS

In this article I shall deal with a number of stations and new services from which transmissions may be heard. Among those detailed I have included many which cannot be classed as broadcasters inasmuch as they are not equipped for the radiation of actual entertainment.

Some of these, as you will notice, operate public telephony services, but although "privacy" apparatus is switched in for conversations between subscribers, it is possible occasionally to overhear two-way messages between the station operators.

You will soon realise that the reception of such transmissions is of great assistance in calibrating a short-wave set.

#### Starting a Search

By far the best way to institute a search is to take a small portion of the waveband and jot down, from the "World's Broadcast Wave-lengths" and "Guide to the World's Broadcasters," published monthly in "Wireless Magazine," names of a certain number of stations comprised in that band, taking into consideration the times at which they

Failing this, much disappointment may be caused by aimlessly twirling the condenser dials and seeking a station which, in view of its time schedule, may not be working. must also be remembered that some stations utilise both "day" and "night" waves, which are used at their appropriate hours; this applies to many American broadcasters and other transmitters.

As a rule you may take it that reception conditions during the present period, namely December to March, will be favourable for transmissions from certain parts of the world at the times indicated.

#### On 30 to 50 metres

On 30 to 50 metres, from midnight until 6 a.m., G.M.T., from the United States (Eastern and Mid-West), Mexico, etc., and from 6 a.m. to 9 a.m. from the stations situated on the western seaboard of America. From 9 a.m. to mid-day from the greater part of Europe; from mid-day until 5 p.m. from the Far East (or from North America on wavelengths between 19 and 25 metres); and from 8 p.m. until midnight on 30 to 50 metres from both the North and South American continents. (Notice that these are rough limits and not exact wavelengths.)

During the past year a more or less regular interchange of pro-grammes has been carried out between the United States and Great Britain, Germany, Spain, Switzerland, Holland, not to mention other

European countries.

#### Short-wave Relays

To effect these relays, in many instances, short-wave stations not officially destined to that work, but

more closely connected with public service telephony, have been brought into operation.

Such New World transmitters are LSY, Buenos Aires, 14.47 metres; PPU, Rio de Janeiro (Brazil), 15.576 metres; WAJ, Rocky Point (N.Y.), 16.66 metres and 22.25 metres; WQV, Rocky Point, 20.27 metres; WKJ, Rocky Point, N.J., 20.7 metres; WMA, Lawrenceville (N.J.), 22.25 metres; and so on.

On the European side, we may mention EAQ, Madrid, 30.4 metres; GBU, Rugby, 24.41 metres; Radio Colonial (Paris), 25.63 metres; DIQ, Königswusterhausen, metres; DHC, Nauen, 29.47 metres; DGN, Nauen, 31.08 metres; CTIAA, Lisbon, 31.25 metres; Radio Nations (Prangins), 31.31 metres,

38,476 metres, and 40.3 metres; GBS, Rugby, 33.25 metres; and so on.


Obviously, as these relays of transmissions do not occur on fixed dates, it is impossible to give the times at which the short-wave stations are working for this purpose.

For linking up the Continental transmitters on evenings when an international broadcast is carried out resort is made to the specially pupinised landlines that have been laid down for this particular work and consequently for such transmission the "short-wavers" are not brought into action.

For the radiation, however, of programmes to listeners overseas such means cannot be used, and on these occasions the broadcasts are made either by special stations or by the official transmitters usually utilised for public telephony and other services. In many instances certain channels are reserved for this purpose.

Almost Sunday the every Columbia Broadcasting Company of

America relays from Europe towards 6 p.m. G.M.T. a talk by some eminent authority on political or social matters; or by a famous author, iournalist, university professor, or painter in fact, anybody of note who may prove of interest to listeners in the United States.



#### From the Other Side

It happens frequently that you may pick up such broadcasts from the other side of the Atlantic Ocean and a search for W8XK or for W2XAD or W2XAF (Schenectady) on their respective wavelengths usually brings about a pleasant

surprise.

On the other hand, the Columbia network transmissions destined to Europe usually come through WAJ or WMA, Rocky Point, N.J., on either 16.66 metres or 22.25 metres. In reference to these broadcasts I have sometimes heard the operator of WEL, Rocky Point, exchanging



TESTING THE GEAR Marconi apparatus fitted in a Vickers-Armstrong tank. The wavelength used is between 7 and 8 metres

views with his opposite number on this side of the Herring Pond; the wavelength was 33.52 metres.

If scouring the ether for anything to pick up is your aim, I repeat that the best way is to institute a careful search and sift small sections of the waveband.

In the region of 13 metres you may come across PLZ, Malabar (Java), in communication with Holland, Great Britain or Australia; on 14.47 metres LSY, Hurlingham (Buenos Aires) particularly distinguishable by its interval signal (three oscillating notes)-may be heard working with Rugby, Madrid or New York; or



AERIAL FOR 7 METRES Note the 12-ft. rod aerial mounted on top of the tank for reception on 7 to 8 metres

#### ON SHORT WAVES!-Cont. ADVENTURING

below that channel, namely on 14.27 metres, LSL, of the same locality, in two-way communication with GAA, London.

#### From South America

Then again, PPU, Rio de Janeiro, on either 15.576 metres or 31.7 metres, may also at times be caught calling Berlin or Ste. Assise (Paris). PPQ, another Rio de Janeiro transmitter (25.7 metres), has been used for the transmission of broadcast programmes to Spain via EAQ, Aranjuez-Madrid, but such relays now seem to be of rarer occurrence.

Whilst on the subject of Madrid, you may be interested to know that

its new short-wave station on 30.4 metres, in addition to the usual Saturday evening 6 p.m. G.M.T. broadcast to Europe, also regularly transmits special entertainments nightly on that wavelength (and at times on 15.198 metres) destined to South American states and elsewhere.

On different dates you may listen to concerts transmitted to Mexico, Colombia, Ceylon, Brazil, Porto Rico, Costa Rica, Argentine Republic, the United States, etc.

Although up to the present Belgium has not yet developed to any extent, it has a link with the Belgian Congo. You may pick up ORG, Ruysselede (near Bruges) on 15.625 metres (at night on 29.04 metres) as it connects up with Elizabethville, Boma, and Leopoldville, but in these

instances, although tests are sometimes made with gramophone records, you may only be eavesdropping on private conversations mainly dealing

with commercial matters.

#### League of Nations

Take also-and in particular on Sundays—the broadcasts put out by the League of Nations through Prangins. These are carried out on three separate wavelengths, 31.31, 38.476, and 40.3 metres. They may not all be used simultaneously, it is true, but as a rule you will be given two wavelengths to choose from and doubtless one of them will be the better channel for your reception.

Germany is anxious that its kultur should penetrate beyond the boundaries of the country and, consequently, at frequent intervals it transmits items which may interest its nationals resident overseas.

For this purpose other channels than the well-known DJA on 31.38 metres are adopted; you should try for DJB on 19.737 metres until about 5 p.m. G.M.T., DIQ, Königs-wusterhausen, on 29.16 metres or DHC and DGN, Nauen, on 29.47 and 31.08 metres.

It is usually the custom when such relays are attempted to reserve a special control or check channel for an interchange of messages

SHIP-TO-SHORE TELEPHONY Adjusting the Marconi short-wave telephone receiver used for ship-to-shore working on the White Star liner" Homeric"

between the engineers on both sides. Occasionally, therefore, through, say, WJK-WES, on 20.49 or 20.7 metres, you may overhear the American operator's opinion regard to the way the broadcast is coming over.

The Paris and Geneva (or Berne, Zurich and Basle) programmes respectively transmitted through Radio Colonial (Pontoise) and Prangins stations are picked up. if destined to the United States, by WKJ, Rocky Point, on 31.7 metres, or through WQV on 20.27

On other nights, when conditions are favourable, your log may be swelled by the inclusion of such stations as VE9DR, Drummond-ville (Quebec) on 49.96 metres.

Finally, bear in mind that by the time these lines are in print it is more than likely that the B.B.C will have started up its Empire broadcasting service through Daventry.

#### Five World Zones

Here some little explanation is necessary. For the purpose of providing the Colonies and Dominions with wireless programmes and news bulletins at such times which will be convenient to listeners in these distant lands, the world has been divided into five zones, and for

> broadcasting to these zones special wavelengths and time schedules have been allotted.

They are :-

(1) Australasia, including Australia, New Zealand. British North Borneo, and the Pacific Islands, GSD, 25.532 metres (11,750 kilocycles) (G.M.T. 9.30 to 11.30 a.m.)

(2) Indian Zone, including British India, Burma, Malay States, Ceylon, Straits Settlements, GSG, 16.88 metres (17,770 kilocycles); GSB, 31.545 metres (9,510 kilocycles); and, as a reserve channel, GSD, 25.532 metres (G.M.T. 2.30 to 4.30 p.m.).

(3) African Zone, covering South and East Africa, Aden, islands in the Indian Ocean, and also Malta, Cyprus, and Palestine; GSH, 13.97 metres (21,470 kilocycles), during daylight hours and GSC, 31.297 metres

(9,585 kilocycles), at night (G.M.T.

6 to 8 p.m.)

(4) West African Zone, comprising West Africa, Ascension Island, The Falklands, and St. Helena, GSB, 31.545 metres (9,510 kilocycles), and GSA, 49.586 metres (6,050 kilocycles) (G.M.T. 8.30 to 10.30 p.m.).

(5) For a zone which includes Canada, Newfoundland, the West Indies, British Guiana and British Honduras, one or even two of three wavelengths may be used, i.e., GSF, 19.815 metres (15,140 kilocycles); GSB, 31.545 metres (9,510 kilocycles); and GSA, 49.586 metres (6,050 kilocycles) (G.M.T.1to3a.m.).

The time schedules at present are purely experimental ones.

## News of the Short Waves

WELL, the new Empire shortwavers are now nearly ready and many new Colonial listeners will get their first taste of B.B.C. programmes. Given good atmospheric reception conditions during the first few weeks of operation, these stations should have a good send-off.

#### Best Time to Start

The B.B.C. has at least chosen the correct time for opening this new service for at what time of the year other than Christmas does the feeling of goodwill between the nations of the world run so high?

Although these transmitters have already been christened "Empire" transmitters there is at least one other place in the world outside the Empire where they will be listened to very frequently. American interest in transmissions from England runs very high and many relays of programmes from over here are given by the big networks.

#### Big Ben

It is a pity that Big Ben cannot proceed to cash in, for his name has been used time after time by American manufacturers of shortwave sets in their advertisements!

Of course, the beam stations at Rugby and elsewhere are available

for relaying purposes and it is safe to presume that these stations will continue to be quite as satisfactory as the new B.B.C. transmitters, if not even more so, only their work is highly specialised and they are usually engaged on commercial matters.

The ordinary listener in the colonies will score heavily because he won't have to rely on local relays. After all, the new service is the most serious attempt made so far, anywhere in the world, to provide a short-wave service which shall be as useful as possible.

Incidentally, according to the lists of wavelengths which are to be used, quite good reception of some of these transmissions should be obtained in the British Isles. G5SW can only be heard very weakly in the majority of places in these islands, but on rare occasions, when conditions are abnormal, he can be heard at good strength, with a quality nobody could grumble about.

However, it isn't our object to receive this station here, nor was it ever intended to be so.

It is to be hoped that the new transmitters will not pursue an absolutely pro-English policy and that some announcements, at least, will be given in foreign languages.

With their new wavelengths and directional aerial systems, these transmitters will have an absolutely worldwide range and will be prominent landmarks on the dials of shortwave receivers in many foreign countries.

If you ever happen to have the task of designing or building a really powerful short-wave receiver incorporating perhaps six or seven valves, it would be just as well to consider the possibility of including some automatic volume control device. I am speaking of this not so much with a view to maintaining a constant level of volume on actual short-wave broadcasting stations, but rather as a kind of safety device.

This is in connection with some

of the ear-splitting code stations which jump out from a powerful short-wave receiver at every few degrees.

Compared with the volume of an average short-wave broadcasting station, the strength of some of these code stations is absolutely shattering.

#### Short-wave Adaptors

Short-wave adaptors and convertors have, of course, in their time received the usual amount of criticism and, despite their tremendous usefulness, it is not to be denied that they have their drawbacks, when compared with a complete short-wave receiver or even an all-wave receiver.

The latest complaint is that it is just a big nuisance having to connect or disconnect the adaptor up every time the short waves are required, or vice versa. There is, however, no reason why an adaptor or convertor should not be permanently fixed to the ordinary receiver—a simple switch being used to cut it in and out.


#### Switching Arrangements

In the case of a super-het converter, all that is necessary is a switch that will cut off the converter

filament supply and change over the aerial from converter to receiver. A simple doublepole double-throw switch of the panel-mounting type will do this.

In the case of an adaptor of the tuner type, the same type of switch will do, but it will be required to turn off the filament current and change the detector anode lead in the receiver to either the output from the receiver detector valve or from the shortwave detector valve in the adaptor.

In this case the switch should preferably be mounted somewhere on the receiver itself, whereas in the former case the switch would be better mounted on the adaptor. Mander Barnett.



AN AMATEUR ENTHUSIAST
Typical amateur experimental short-wave transmitting and receiving gear owned by an American enthusiast. Such stations frequently attain enormous ranges



A broadcasting station owned and operated by the Canadian Pacific Railway is situated on top of the Royal York Hotel, Toronto—the largest hotel in the Empire

AVING spent a number of years on the North American continent, I must say that I find broadcasting conditions somewhat strange, or perhaps I should say soothing, in this country.

The entire principle is different in Canada, for not only is broadcasting a private enterprise there, but advertising is general and the nature of programmes is, therefore, varied and made to fall in with the ideas of the advertiser.

#### Early in the Morning

In the average Canadian home, for instance, it is quite a usual thing to turn on the radio at about 7 a.m. in order to listen in to the physical exercise classes. This goes on for an hour with one minute's interval every fourteen minutes in order to allow for station identification and the name of the sponsor of the programmes being broadcast.

You can imagine to yourself the bank clerk or company director or the labourer in his country cottage switching on his set to his daily dozen each morning (excepting Sundays) and then proceeding to his bath.

For his breakfast, he has the morning melodies programme, which By Capt. E. F. BRAYHAM

is usually spon-sored by a cereal or jam manufacturer to remind you of his particular branded

About the time when you are slamming your front door to rush to your train, the domestic science class begins and for an hour or more your wife would be listening-in to recipes, or interior decorators, or face cream and powder manufacturers.

If you should be one of those who returns home for luncheon, then you may hear the mid-day news broadcast, which includes stock and commodity markets reports, usually followed by an address relayed from a public engagement at which a well-known or visiting personage is being banqueted.

The afternoon may be devoted to classical music or pianoforte lessons, children's hour, weather reports, and with closing market quotations.

From 7 p.m. onwards the real entertainment begins for sketches, dialogues, well-known songs, orchestras, operas, and musical comedies may be heard-all sponsored by national advertisers who pay dearly for talent, time and

Once you turn your set on in the morning, you need never bother to turn it off until midnight, for every minute of your time can be taken up, and every fourteen minutes you would hear the cheery (or otherwise) announcer identify the station and bring the correct time to you.

One could almost set a chronometer by the different programmes, for accuracy is the watchword; even split seconds have to be watched, as if you are a second out you are

likely to upset the succeeding programme.

As a commentator upon world events three times a week, I used to broadcast from a Toronto station for fifteen minutes on each occasion. I timed my first programme for exactly fifteen minutes, only to find that I was one minute too long.

#### Announcer's Remarks

This was due to the fact that I omitted to take into consideration the thirty seconds taken by the announcer's opening and closing remarks introducing me to the public. Thenceforth I timed my broadcasts for fourteen minutes and at the end of each sentence I notated the time taken to reach that point, and so on until the end.

In fact, if I faltered for a few seconds to take a longer than normal breath then I was obliged to omit a line or two in order to make up for lost time. Each of my manuscripts was marginally notated with the time, which I constantly tallied with the chronometer lying on the table at which I sat beside the suspended microphone.

#### Abuse of Advertising

While a fairly high standard is maintained at some Canadian radio stations, I must say that latterly the privilege accorded advertisers was grossly abused for, instead of the every fourteen-minute "gentleman's agreement" interval for station identification and advertising dope, announcers were polluting the air every five minutes. Things became so bad that numerous complaints were registered in the press and official steps were taken to remedy

The Royal Commission which was appointed to investigate upon radio broadcasting in Canada gave as their view that, while private enterprise was to be commended, governmental interest should be procured and a joint ownership system be inaugurated.

Under this plan a number of the smaller stations in the different cities would necessarily be closed down and more powerful ones erected at strategical points across the Dominion. The latter would serve a dual objective, for at present American stations simply swamp the Canadian broadcasting field because of powerful relaying stations erected at the cities bordering upon the international line.

In fact the two principal systems in the United States—the National and the Columbia systems—have arrangements with Canadian stations in the principal cities to relay their programmes, for it is an accepted fact that, among those advertisers who broadcast, coverage for Canada is included in the rates!

#### Americanisation

Just prior to my departure from Canada recently, when Canadian advertisers were scarce owing to the depressed state of industry, the main Toronto and Montreal stations, which were linked to the American National and Columbia systems, had almost 75 per cent. of their programmes originating in That Canadians United States. were being fast Americanised goes without saying, for apart from advertising matter which one had to endure for the sake of entertain-ment one had also to listen to American sentiments being interjected "to educate the masses."

I must admit that I more often than not used to tune in New York in order to hear the better programmes obtainable, for the American stations spare no expense

in obtaining the best available talent.

A word or two with regard to the method adopted in the selection of programmes may prove of interest. Suppose, for instance, that you wished to occupy a quarter of an hour during the evening period, it would be necessary to give an idea of the nature of entertainment you are in favour of, and the limit you are prepared to go for the talent.

#### Station Manager's Job

Having indicated these points, the onus of the broadcast devolves upon the shoulders of the radio station manager, who obtains the prescribed talent within the means allowed.

Often a station or chain of stations may be sponsors of a certain programme in order to fit in with the series. It is a usual thing to vary each half-hour's broadcast; this is done by having musical programmes followed by a dialogue or an address.

That there is good variety goes without saying, for within the day's broadcast you are certain to have at least one programme of particular interest to you.

Moreover, since mains sets are within the reach of all, the radius of your pick-up is naturally wide, so if Canadian programmes do not suit you, American, Mexican, Cuban, and Hawaian stations are yours by the mere turning of your dial.

During the past year or so Canadian listeners have been entertained by programmes relayed by New York and picked up by Transatlantic cable from Europe. London, Berlin, Paris and the Vatican City were often heard.

## The Canadian Commission

THE Canadian Government has created a new body, known as the Canadian Radio Commission, to conduct the business of broadcasting in the Dominion. The functioning of the board became effective on October 31.

#### "Loaned" by the B.B.C.

Associated with the Commission is Major G'adstone Murray, who has been loaned to Canada by the B.B.C.

The establishment of the Commission was authorised by legislation passed at the session of the Canadian Parliament last spring, following the receipt of a report on broadcasting in the Dominion by the Government Counittee, headed by Sir John Aird, which was appointed to make a survey of conditions.

The Commission will operate a chain of national stations which will specialise in Canadian programmes. The cost of operation will be maintained by commercial advertising on a restricted basis and by the revenue from licences issued to radio owners at \$2 per year.

The number of licensed receiving sets by the end of the fiscal year next March is expected to be 700,000.

W. M. G.

Stories of the Operas

#### LA BOHÈME

CHARACTERS
RUDOLPH, a PoetTenor
MARCEL, a PainterBaritone
COLLINE, a PhilosopherBass
SCHAUNARD, a Musician Baritone
(The Four Bohemians)
BENOIT, a Landlord Bass
ALCINDORO, a CouncillorBass
Parpignol, a Toy VendorTenor
CUSTOM-HOUR SERGEANTBass
MUSETTA Soprano
MIMISoprano
Time: 1830. Place: Latin Quarter, Paris.

#### ACT I

A garret in which the first four men live. They are cold and have no money for fire. Rudolph will sacrifice the first act of his tragedy for fuel. Colline has been trying to pawn books. Two boys enter bringing provisions and fuel. Schaunard enters, tossing money on the table. It is Christmas Eve. Schaunard suggests a meat at a tavern. The landlord enters, demanding rent. They give him wine and eventually eject him. All go but Rudolph who will follow.

A knock. A woman (Mimi) asks for a light for her candle. Rudolph obliges her but the wind extinguishes

the candle.

#### ACT II

A square with shops. A Christmas Eve crowd. Rudolph and Mimi enter a hat-shop and later join the others. Musetta creates admiration. She and Marcel have loved, quarrelled and parted. Musetta sings the famous "As through the streets I wander" directly at Marcel by which means she tells him she still loves him and at the same time does not arouse the suspicions of her somewhat aged "attachment," Alcindoro. Feigning that her shoe hurts her she removes it and sends Alcindoro with it to a cobbler in order to be with Marcel.

#### ACT III

A gate to the city of Paris on the Orleans road, with a toll house. Dawn on a cold February morning. Custom-house officers asleep before a roadside fire. People waiting to get to Paris. Mimi enters. She looks very fragile and has a hacking cough. Marcel comes out of a tavern. Rudolph seeks Marcel.

Mimi hides behind a tree and hears her lover tell his friend he wants to give her up because of their frequent quarrels. Her coughing reveals her presence. They decide to part. Meanwhile Marcel has found Musetta in the tavern flirting with a stranger. This begins a quarrel.

#### ACT IV

The attic of the four Bohemians again. Rudolph longs for Mimi and Marcel for Musetta. However, Schaunard brings some champagne and the four become very animated. Musetta enters and announces that Mimi is dying and has asked to be brought back to the attic where she has been so happy with Rudolph.

WHITAKER-WILSON.

Acts III and IV of the opera will be broadcast on December 10



One of the scenes from the New Era film, "The Voice of the World," which is now being shown at many cinemas. The interior scenes of the film were taken in the H.M.V. factory at Hayes

HE programmes seem really to His presentation of favourite excerpts from a particular London theatre in one performance is first-class enter-Another of these tainment. sparklers " will be heard on December 5.

Probably the reason for the frequent broadcasts of famous stage dance bands is to make up for the deficiencies in the B.B.C.'s own dance orchestra. Henry Hall has had a difficult time in bringing his broadcasts up to the standard demanded by listeners generally.

Even now, at periodical intervals, critics take delight in jumping down

do Music

Advance details of some "brighter broadcasts" to which you should listen.

be getting more entertaining at last. During the past month vaudeville, it is true, has been lacking in original ideas and good artists, but it is never too late to mend, and the advance programmes for the next month look very attractive.

Non-stop vaudeville, which has only lately been introduced on the ether, is a great success, probably because of that gay, laughterinfested atmosphere in the studio which the microphone so admirably conveys to the listener.

Henry Hall's band is to be con-

gratulated on the splendid show it gave in the first concert. It is at its best in this type of work.

There are more nonstop shows to come.

Another experiment in new vaudeville ideas will be broadcast on November 29, when an all-Scotch variety concert will be relayed in the National programme from Edin-Real Scotch burgh. humour is always appreciated.

John Watt is doing his share in brightening the lighter side broadcast entertainment by his new series of "Songs from the Shows." Hall's throat and "exposing" his angelic" strings or bad " crooning."

Several changes in personnel have and are still being made in the band. The official explanation is that the changes are being made in the ordinary course of things. A greater part of the criticism has been directed against the singing in the vocal choruses and the lack of "pep."

Now Val Rosing, the singer, has left the band to take up serious training for the concert platform and stage. Val's father, Gladimir Rosing

was a fine singer.

The new vocalist, who was announced to start work on November 14 (the

B.B.C.'s tenth birthday), is a Canadian hailing from Toronto. I have been told that he sings and whispers. By the time these notes have been read, we shall have passed judgment on his

vocal efforts.

Harry Robbins, who came from Hylton's band; Richard Mathews, the boy oboist; and a tenor saxophone have also left. Mathews has not been replaced, but another second trumpet player, A. Williams, has been added.

These changes should do much to brighten or,



Derrickson and Brown, two excellent variety entertainers, have been heard in lively vaudeville programmes lately. They are well-known for their gramophone recordings

if you prefer it, "hot up" the band. I hope that in the process of "hotting up" Hall will still allow us to listen to his violins. The violins are very prominent in Hall's orchestrations, and are one of the best points in the band's playing.

Hylton will be heard again shortly (the date is not fixed) and Billy Cotton's band—older listeners will remember his fine broadcasts from Ciro's Club—is broadcasting on December 8.

#### Gilbert and Sullivan

Steps in the direction of brighter radio music are not confined to dance numbers and vaudeville. During the Gilbert and Sullivan opera season at the Savoy Theatre several excerpts will be relayed. On December 3 the second act of *The Mikado* will be relayed by the National transmitters and on December 9 the first act of *The Gondoliers* will be heard on the Regional wave-

lengths.
Other excerpts are to be heard later. I have been told that a whole opera will be relayed just before Christmas. It will be an event of great moment when this happens. A complete Gilbert and Sullivan opera has never yet been broadcast.

The selections

are terribly hackneyed, and are doing much to destroy appreciation of the works. I wish the B.B.C. would forbid these selections for at least a couple of years.

At the beginning of November Charles Webber conducted an hour of popular excerpts from the grand operas. This is a new departure for the programme department, one which they should follow up. The concert was broadcast on two evenings, a Friday and Saturday. The alternative programme on Friday was a pianoforte recital and

a short play; on Saturday it was Jack Payne and his Boys.

I mention this because it is one of the best examples of the alternative programme arrangements I have yet

The man with the commas and colons, Stainless Stephen has been doing his share in brightening the

concerts

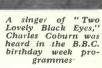


A splendid violinist who has been heard frequently in recitals and orchestral concerts Orea Pernel

noticed. Popular operatic excerpts appeal to a huge section of listeners and, with one or other of the alternatives, neither the highbrows nor the lowbrows can complain of lack of attention to their needs.

At the Queen's Hall on Wednesdays, November 30, December 7 and 14, there are three Elgar celebration concerts which will be broadcast. The second concert will be relayed to Hungary.

The concerts are to celebrate the seventy-fifth birthday of Sir Edward Elgar, Bt., O.M., K.C.V.O., Master of the King's Musik. Such a tribute to the creative powers of a modern English composer was never so deserving.



Elgar is entirely a self-taught musician. He had no training from college or academy, let alone any studies with recognised music masters of the Continent. He was born on June 2, 1857, at Broadheath, a small village in the heart of the Malvern

Hills, near Worcester.

His works did not meet with any degree of enthusiasm in his earlier years. It was not until the performance of the *Dream of Gerontius* in Germany in 1901 that any enthusiasm for his compositions was felt in this country.

To the man in the street Elgar is known for his "Land of Hope and Glory" and "Pomp and Circumstance" marches; to the musician for his symphonies, chamber music, and orchestral suites.

#### Three Rare Occasions

Elgar is conducting three of his own works at these concerts—three rare occasions. He is not a good conductor; his works sound more brilliant when handled by such men as Sir Henry Wood and Sir Landon Ronald, who is recognised as a leading authority on Elgar.

The concert on November 30 opens with the most popular of his



One of the earliest of breadcasters, Isabel Gray, planist, is still a popular favourite with listeners

### BRIGHTER RADIO MUSIC—Continued



A world-famous violinist who has been heard in studio recitals and at the Queen's Hall, Mischa Elman. He has travelled all over the world and has always been met with great enthusiasm

three overtures, "Cockaigne." It is a sprightly work giving an impression of London with its street boys, its bands and a holiday atmosphere.

In the same programme we shall hear one of his greatest compositions, "Symphony No. 1 in A Flat," a work which met with tremendous enthusiasm when it was produced by Hans Richter and the London Symphony Orchestra on December 7, 1908. An idea of its great recep-

tion can be gauged by the fact that the symphony was played a hundred times within a year from its first performance.

Its general idea and impressions are a little beyond the ordinary music lover but, as Sir Edward Elgar is conducting this work, we shall have the composer's own ideas accurately portrayed.

#### Another Work

Sir Landon Ronald will be conducting the other work in this concert, "Concerto in B minor for Violin and Orchestra," with Albert Sammons as soloist. Sammons, another self-taught British artist, is recognised as a leading Elgar exponent.

The violin concerto is an ambitious work modelled more on the lines of a symphony for violin and orchestra. It gives

plenty of scope for the violinist to show his artistic skill. This work stands alone for its sheer musical beauty.

The famous "Variations on an Original Theme" will be conducted at the second concert by Dr. Adrian Boult. There are fourteen variations each of which bears the initials or pseudonym of one of Elgar's friends. Elgar has never disclosed their

names. This is one of his greatest and most frequently played compositions.

Sir Edward will conduct his "Symphony No. 2 in E Flat" at this concert. The last concert consists of a performance of his sacred oratorio, *The Kingdom*. The soloists will be Elsie Suddaby, Muriel Brunskill, Walter Widdop, and Arthur Cranmer, with the B.B.C. Chorus and Orchestra.



Sir Edward Elgar, Bt., O.M., K.C.V.O., the great English composer, recently celebrated his seventyfifth birthday. Several concerts and recitals of his works are to be given next month

This work is really a sequel to an earlier oratorio, The Apostles. Musicians have argued, and will argue, the merits of this work. The main objection—in brief—is that the music and words do not match. You, as a listener, will have an opportunity of deciding for yourself

#### An Organ Work

In addition to these concerts, an example of Elgar's genius in another sphere will be broadcast on December 5. G. D. Cunningham, who is well known as a fine concert organist, will play the "Sonata in G for Organ." Not only is this Elgar's only big organ work, but its complexity demands a player with a technique second to none. The sonata was originally composed for the occasion of a visit of some American musicians to Worcester Cathedral in 1898. Cunningham's recital begins at 8.30 p.m.

These celebration performances of Elgar's works will give listeners the opportunity of a lifetime to hear a representative selection of the greatest modern English composer's works

Work has now begun with the installation of the organ in the concert-hall studio at Broadcasting House. When I was there recently.

I noticed small holes in the wall and new small steel girders in the space behind the grille.

The organ will be one of the largest of its kind in the country. The instrument will have 2,362 pipes, 150 stops, and will cost round about £10,000.

There is one constructional point which is rather puzzling me at the moment. With the organ boxed away in the small space behind the grille, I do not think its full tonal beauty will be heard in the hall. imagine much better results would be obtained if the grille were taken away. After all, I am of the opinion that nicely gilded rows of pipes would not be too unsightly in this ultra-modern hall. The organ builders, however, know best.



# "PERFORMANCE THAT IS ABOVE THE AVERAGE

### THESE NEW BATTERIES ARE REALLY GOOD"

Test hole enables a complete voltage test to be made without breaking seals. 9v. grid bias 1/-108v. incorp. grid 12 -Standard Capacity. Where the anode current required does not exceed 10 M'a these batteries will give highly satisfactory service. If super-power valves are used, the super-capacity type should be used. Super Capacity. These batteries have twice the capacity of the standard type and, owing to their large reserve of power, last nearly three times as long when used as replacements to STANDAL standard capacity batteries

says "Amateur Wireless"

Highly satisfactory reports of the new Ediswan Guaranteed H.T. Batteries continue to pour in. Experts and enthusiasts are unanimously agreed on their excellence. The listener who equips his set with Ediswan is absolutely assured of the greatest possible value for his money. Every Ediswan battery must pass numerous tests before it leaves the factory and additional protection is afforded by the Ediswan Guarantee of full voltage and capacity.

## Guarantee

The Edison Swan Electric Co. Ltd. guarantees that Ediswan Batteries are of full voltage and capacity. Should any Ediswan Battery fail to give satisfactory service, we undertake to deal with customer's complaint within 24 hours of receipt of the defective battery.

All good radio dealers sell...

## EDISWAN

Guaranteed RADIO H.T. BATTERIES


THE EDISON SWAN ELECTRIC CO. LTD.

Send for your FREE copy of "How to get the most out of your H.T. Battery." Full

of useful data, hints & tips.



PONDERS END, MIDDLESEX



### Radio News from All the World :: By Jay Coote

#### ARGENTINE REPUBLIC

LTHOUGH there are only about 500,000 listeners in the Argentine Republic, there are fortythree transmitters, of which some seventeen are situated in the capital. With the exception of Radio Municipal, which is state owned, all of them are run by private concerns. Microphone publicity plays an important part in the programmes as this is the only source of revenue available to defray programme expenses. In order to give service to the mixed population residing in Buenos Aires, special wireless entertainments are broadcast in French, English, German, Danish, and even in Hebrew.

#### CHINA

The 75-kilowatt transmitter erected by the Telefunken Company at Nankin, at the headquarters of the Chinese National party, will shortly be brought into daily operation. The station is to be used for both telegraphy and telephony and news bulletins in Chinese and English will be transmitted daily on 440 metres.

#### CZECHOSLOVAKIA

Owing to the number of complaints lodged by listeners with the broadcasting authorities in regard to interference by local oscillators, the Czech government has taken special steps to deal with the trouble. In addition to punishment by a heavy fine, listeners have been told that conviction under this heading will carry with it automatically the cutting off of electric lighting supply!

#### FRANCE

Although the new broadcasting bill has not yet been passed, the next French budget is expected to

radio receivers. It is foreseen that a charge of 15 French francs (about 3s. 4d.) will be made annually on crystal sets, and that a tax of 50 francs (roughly 11s.) will be levied on all valve receivers. According to the French press listeners are likely to protest against any charge being made until the system has been completely reorganised.

In the meantime, however, the authorities have declared their intention to start without delay on the construction of four high-power transmitters. A station of 60 kilowatts will be installed in the neighbourhood of Nice; one of 90 kilowatts to replace the existing transmitter at Lyons; a super-power station (120 kilowatts) for Toulouse, PTT, and one of the same power for Ecole Supérieure, Paris. As the contracts to the individual firms have already been given out it is hoped that these four new stations may be brought into operation within the next twelve months.

#### **GERMANY**

With a view to finding work for unemployed musicians many cities in Germany have formed special orchestras of which the concerts are broadcast at regular intervals. In addition, a new feature now appears in the Heilsberg programmes; twice weekly, in conjunction with the Königsberg and Danzig labour exchanges, lists of "situations vacant" are transmitted by microphone to listeners. It is stated that this innovation has already met with

Up to the present the 7-metre

include the long-threatened tax on transmitter installed on the Funkturm (Witzleben) has been used solely for television transmissions. In future, relays of the Berlin studio programmes on this low wavelength are also to be carried out daily between 11.30 and 1 p.m. G.M.T., and twice weekly from 8 to 9 p.m. and from 11 p.m. until midnight.

> With the exception of Munich and its relays, all private broadcasting organisations have now been merged under state control, and more relays are now carried out by the provincial transmitters of Berlin programmes. When simultaneous broadcasts are made of official announcements listeners will only hear the call "Hier der Deutscher Rundfunk," indicating that the broadcast message emanates from the capital.

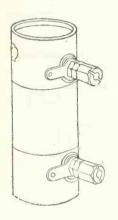
#### HOLLAND

As listeners to the Hilversum programmes were not satisfied with the time signals broadcast by the studio the A.V.R.O. Association inaugurated a new system by which exact Amsterdam time is transmitted at 8.15 a.m., 3.15, 7.15, and 11.15 p.m., corresponding to 7.55 a.m., 2.55, 6.55, and 10.55 p.m. G.M.T. The signal consists of a series of V's in morse (...-) and four T's (--) followed by five dots, the final one indicating the last second of the fifty-fifth minute of the hour.

In view of the fact that in the event of successful prosecution by the authorities, unlicensed transmitters are only condemned to pay a fine of less than £2, Holland, at present, possesses a number of pirates. At Gouda a few enthusiastic (Continued on page 644)

## IGRANIC QUALITY COMPONENTS

Igranic Components—built of first-class materials—are raising the standard of radio. Take, for example, the Igranic Binocular type high frequency choke. Due to the binocular construction the external field is extremely small—enabling it to be placed in close proximity to other coils with negligible interaction. It is exceptionally efficient over the entire wavelength range of 150 to 2,500 metres. It has D.C. resistance of 830 ohms and an inductance value of 158 millihenries.



### SHORT-WAVE H.F.

Specially developed for efficient operation on wavelengths of the order of 10 to 80 metres. Useful for a number of purposes where the presence of H.F. currents would give rise to troublesome hand-capacity effects, unsatisfactory reaction control, and instability of the low-frequency amplifier.

PRICE



### SCREENED DUAL-WAVE

with self-contained wavechange switch. Designed to give maximum efficiency on the medium and long wave bands, covering a range of 200-550 metres and 1,000-2,000 metres when tuned with a .0305-mfd. variable condenser. PRICE 12/6

Write to-day for fully-illustrated Catalogue No. J.1212 of complete new range of Igranic Quality Components.

Igranic Electric Co., Ltd., 149 Queen Victoria Street, London,





## IGRANIC

COMPONENTS WILL

BE THE MAKING

OF YOUR SET.



CVS-33

## SPECIAL NOTICE

TO ALL CONSUMERS OF ELECTRICITY

ON D.C. MAINS.

## AN ALL MAINS SET THAT WILL WORK ON EITHER

If you are at present on D.C. and are likely to be changed over to A.C. you must see and hear these wonderful receivers.

SPECIAL FEATURES ARE:
D.C. or A.C. WITHOUT ALTERATION.

Uses No mains transformers or resistances. The Valves work off the mains just like an electric lamp. Uses I/I0th the current of any other mains set. Superb reproduction and no mains hum. British made by British labour.

Complete Sets with Energised Moving Coil Speaker-: A/3. Utilising three valves 10 GNS.

B/4. Utilising four valves 14 GNS.

KITS FOR HOME CONSTRUCTORS.


A Valve with Rectifier - - £6 1



CHARTERHOUSE RADIO, 2-3, CHARTERHOUSE SQUARE, LONDON, E.C.I.

Phone: Clerkenwell 7449

# TRANSFORMER



UNIVERSAL OUTPUT TRANSFORMER

The PARMEKO Universal Output Transformer is of an original design being the only one of its kind available. Unlike most adjustable Transformers which are tapped and are therefore subject to dead-end effects, full working efficiency is obtained at each setting, every section being in circuit all the time. By altering links on the top of the Transformer 30 different combinations of primary and secondary can be obtained. The Primary has six settings giving inductances from 1 henry to 32 henries. The Secondary has five settings, thus giving 5 different ratios for each of the primary setting, ranging from 2/1 to 60/1. The Core is of large dimensions and is gapped to prevent saturation even when heavy currents are being carried by the primary. This Transformer is invaluable to any serious experimenter.

Send for Free illustrated Catalogue and full particulars.

## PARTRIDGE & MEE LIMITED,

LEICESTER,

74, New Oxford Street, LONDON, W.C.I.
MUSEUM 5070.



You need not "wait until the mains are changed to A.C." The Heayberd HDC.150 Mains Unit is designed for instant conversion from D.C. to A.C., being built on a standard chassis, allowing room for the extra components.

Triple Adjustable Outputs: 15, 25, or 50 ma. at 150 v. Tappings: 40/110 v. var., 80/130 v. var., and 150 v. fixed. Price 55/- Complete.

Includes Heayberd double chokes, constant inductance type, 16 mf. condensers, tested 650 v., wire-wound resistances, safety fuses, and flex and adapter. Neat metal case.



I enclose 3d. stamps for 1933 Catalogue, packed with Technical Tips and Circuit

F. C. HEAYBERD & CO.,

10, Finsbury St., London, E.C.2 One minute from Moorgate Underground Starte



# WITH A KNIFFY

IN A JIFFY

WITH A KNIFFY
That's how quickly, neatly, anl easily
that unruly piece of flex or wire can be
made to "stay put" wherever it is
wanted.
The full-size Mustration shows the
double grooves at bottom and the
circular groove for the looping over of
flex, or for hanging pictures, etc.
There are hundreds of uses for the
Kniffy. But it must be a Kniffyrefuse substitutes. Made in many
colours to mach surroundings. State
colour required.
at dealer send 7d. worth of stamps direct

Reg. Design No. 772447. Patents Pending

KNIYETON CABLE WORKS LTD.. NSWAY, PONDERS END, MIDDLESEK QUEENSWAY, PONDERS

Fix it with a KNIFFY

BUY

**Amateur Wireless** 3d. Weeklu

A good Set needs adequate power. Get a Lively 'O' H.T. Accumulator and give your Set constant voltagegive it an abundance of smooth, silent power-give it the Power to be good! The Lively 'O' H.T. Accumulator only needs re-charging three to four times a year. H.T. supply is cheaper this way-much cheaper!

Right

up to the

moment when it is ready for re-charging, it is full of energy - full of electrical goodness.

Your dealer stocks it in handy size 10 volt units.

# TWO TYPES

Standard 10 volt unit capacity 2,750 milliamps - - - 5/6

Extra large capacity 5,500 milliamps (10 volt unit) - - 6/9

The Lively o'

H.T. ACCUMULATOR

Oldham & Son Ltd., Denton, Manchester. Est. 1865, and at London, Glasgow, Belfast and Dublin.

Q1457

# ON THE CREST OF THE WAVES—Cont. from page 640

ma'ed their finances for the purpose to all Italian transmitters. of installing a 1.5-kilowatt station which has been working almost nightly on a wavelength varying between 284 to 296 metres. At intervals, in defiance of the authorities, a call has been broadcast between items in the programme. It is "Hier de heimelijke Zender Gouda " (" This is the clandestine Gouda transmitter "), and the local police officers are still searching!

# HUNGARY

The Ministry of Commerce has applied to the Union Internationale de Radiodiffusion at Geneva for the allotment of an extra wavelength.

radio amateurs recently amalga- nights the performance is relayed country, a 20-kilowatt transmitter is

### LATVIA

To act as relays of the Riga programmes, stations are being erected at Goldingen (Courland) and at Kalzenau. The previous decision to put up a transmitter at Modon has been cancelled. Considerable development has taken place in broadcasting and the Riga station now possesses five studios.

# NORTH AFRICA

A wireless link has now been established between Algiers and Paris through the Radio Colonial (Pontoise) short-wave transmitter. to be installed at Bergen.

### RUSSIA

In order to symbolise the industrial characteristics of the Five Year Plan the Soviet government has decreed that all broadcasting studios in the country must use the same opening and interval signal, namely, the sound of a hammer striking an anvil. Curiously enough, between items in the programme, a somewhat similar signal may also be heard from Katowice (Poland); but it is slightly different in tone.

Tests are now being carried out by the new Moscow-Noghinsk transmitter (500 kilowatts) on 1,481 metres. Broadcasts of the old Komintern station have been recently carried out on 1,000 metres, and a new position in the waveband is to be found for Leningrad. Work on the construction of the Moscow Radio Palace has started; it is to possess forty-six studios, including two theatres and a large concert hall. Special rooms will be set aside for television transmissions.

# SPAIN

Political antagonism has already wrecked four attempts made by the state to take over control of the broadcasting system, but the Spanish government will shortly make a fifth effort to pass a new bill to this effect through the Cortes. In order to defray the expenses of operating the stations, the scheme provides for a special tax on all radio receivers and components. This levy would be made at the source, by the affixing of postage stamps to the invoice when sales are effected to their customers by radio dealers. The authorities also propose to introduce a listening tax based on a sliding scale according to the class of instrument used.

A Modern Fairy Godmother

A sweet Princess was born, and day by day
Her fairy godmothers arrived with gifts:

"I bring a lute," the first was heard to say,
"For music soothes, enlivens, and uplifts."

"I bring you books, my child," the second cried,
"That you may read of lands beyond the sea,
Of learned discourse, which may be your guide,
Poems of beauty, wit, and revelry."

The third exclaimed: "I'll butt in, if you've done;
I'm busy, kid, and couldn't stop to get
A lot of presents, lumped'em all in one,"
And gave the lucky babe a super-het!

LESLIE M. OYLER.

In the meantime the Magyarovar 1-kilowatt relay station is taking over the 210-metre channel hitherto used by Budapest (II), the latter having wavelength to 840 raised its metres.

### ITALY

Pietro Mascagni, the well-known composer and general musical director of the Italian broadcasting stations, has officially notified the authorities that in future any operas he may write will be submitted by radio to the listening public before being publicly presented on the Amica, one of his latest works, was recently broadcast from Turin, the opera house having been taken over as a studio. On such

In future Radio Alger will rebroadcast performances relayed by the Ecole Supérieure from the Paris Grand Opera House. In exchange, through the same channel, French listeners from time to time will be treated to oriental concerts from the North African coast.

# NORWAY

Some 11 millions of kronen have been voted by the Norwegian parliament for expenditure by the Ministry of Posts and Telegraphs on the construction of new broadcasting stations during 1933-4. According to plan, a complete reorganisation of the system is to be carried out. In addition to a number of relay stations in various parts of the

A special New Year number of "Wireless Magazine" will be published on Wednesday, December 21. Make certain of getting a copy as soon as it is published so that you have something interesting to read when the Christmas festivities begin to pall! It will contain many special features you cannot afford to miss!

# TRANSFORMER CURVES and what they SHOULD mean

Once again it is left for Ferranti to draw attention to a practice which many will find misleading.

It is a matter of radio history that, from the first, Ferranti have stressed the importance of response curves as an indication of transformer performance.

To be of any practical value the curve should be simple, clear, and above all, accurate.

There is, however, a tendency to prepare such curves on the basis of the decibel — which is used properly to indicate power ratios. Applied to transformers this method makes the curve of even the poorest transformer approximate to an even, horizontal line, and is likely to prove entirely misleading to the uninitiated.

The Audio Frequency transformer is a voltageamplifying device, and the object in plotting its curve is to demonstrate the transformer's amplification in relation to frequency. All experience proves that the clearest way in which this can be done is on a vertical linear scale.

The horizontal or frequency scale should, however, be drawn on a logarithmic basis which corresponds to a scale of equal octaves—the natural arrangement on which all music is based.

Ferranti curves are prepared always on the basi, indicated. It is a method which is scrupulously fair to the buyer, emphasising, rather than disguising, any defects which may be inherent in the transformer.

FREQUENCY IN CYCLES PER SECOND

OF PREQUENCY IN CYCLES PER SECOND

OF PRIMARY

PRIMARY

IS NOT COMMON TO SOUTH THE PRIMARY

PRIMARY

IS NOT COMMON TO SOUTH THE PRIMARY

OF COMMON TO SOUTH THE PRIMARY

OF COMMON TO SOUTH THE PRIMARY

OF COMMON TO SOUTH THE PRIMARY

PRIMARY

SOUTH THE PRIMARY

PRIMARY

SOUTH THE PRIMA

Every Ferranti Transformer is guaranteed to give a performance within 5% of the published amplification curve, AND within 5% of every other Ferranti Transformer of the same type. Ferranti are the only transformers so guaranteed.

# ER PRICES. ERRAN

A.F. TRANSFORMERS

FERRANTI LTD., Head Office & Works: HOLLINWOOD, LANCASHIRE.

London: Bush House, Aldwych, W.C.2,

TRANSFORMER PRICES.

A.F.3 Ratio 1/3.5 - 25/-A.F.4 Ratio 1/3.5 - 17/6 A.F.5 Ratio 1/3.5 - 30/-

A.F.6 Ratio 1/7 - 30/-A.F.7 Ratio 1/1.75 - 30/-A.F.8 Ratio 1/3.5 - 11/6

A.F.8 Ratio 1/3.5 - 11/6 A.F.10 Ratio 1/3 - 6/6



DEBURIX TRADE MARK to buy than ordinary batteries. When you use Pertrix Dry Batteries you should also use Pertrix Accumulators. With their sturdy plates and strong construction, they give years of trouble-free service.

# DRY BATTERIES & ACCUMULATORS

Advt. of Britannia Batteries Ltd., 233 Shaftesbury Avenue, London, W.C.2.
Telephone: Temple Bar 7971 (5 lines Works: Redditch (Worcs: Branches: Manchester, Glasgow, Bristo and Dublin.

# RACTS YOU SHOULD KNOW ABOUT THE MAZDA D.C.MAINS RANGE ...



THE DC 2/SGVM a variable-mu screened grid valve giving results fully equal to its A.C. counterpart.

THE DC 2/SG is for those who wish to use an ordinary screened grid valve.

THE DC 3/HL for the detector stage.

THE DC 2/P or DC 2/Pen for the output stage.

Full details of these and other useful Mazda types will be found in the Mazda catalogue, sent FREE on request.

Mazda valves are fitted by all the leading receiver manufacturers. All good radio dealers stock them.

# EDISWAN RADIO

100% BRITISH—Designed by British Engineers

The Edison Swan Electric Co. Ltd.



155 Charing Cross Rd. London. W.C.2

The amazing



A Special Section for Those Interested in Electrical Record Reproduction

# Radio Gramophones of To-day

WITH so many inexpensive radio gramophones now on the market, many listeners who previously had to put up with a straight radio set with external pick-up accessories are considering the purchase of one of the latest self-contained models.

These new radio gramophones are not entirely self-contained, but usually they need only an aerial and an earth to complete the installation. Good machines can now be purchased at prices ranging from about £25 to £100 or more.

### Automatic Changers

New ideas abound in the latest instruments for radio and record reproduction. Probably the most important step forward from the gramophile's point of view is the simplification of the automaticchanging device.

In the latest products we find that all the minor weaknesses of automatic changes have been eliminated.

It used to be an oft-repeated complaint that radio gramophones were all gramophone and very little radio. By which was meant that, although the low-frequency amplifier was adequate for the full loudspeaker reproduction of records

VITH so many inexpensive through the pick-up, the highradio gramophones now on the market, many listeners who meagre to give equally good previously had to put up with a results on the radio side.

> Now there can be no complaint on this score. We find quite inexpensive radio gramophones equipped with powerful super-het circuits, giving as much highfrequency amplification as ether conditions will allow.

To-day it is true to say that the radio gramophone is just as efficient in its high-frequency amplification as the corresponding straight type of set, and in many of the more expensive models there is an enormous reserve of power and range.

Where the radio gramophone of to-day does definitely score over the table radio set is in the larger baffle area offered to the loud-speaker. The result is a very noticeable improvement in the bass-note reproduction.

Arising out of this we have the latest idea—the use of twin loud-speakers—incorporated in more than one make of radio gramophone. It is an idea likely to spread considerably. It is especially valuable in a radio gramophone, where the only limitation to first-class record reproduction is the level of scratch.

What we mean is that, while the radio set must, under present ether conditions, be limited in frequency response owing to the necessity of eliminating heterodyne and other inter-station interference, the gramophone side can afford to develop along the lines of a greater frequency response.

This is what the new dual loudspeakers will do. They will, by a suitable choice of pairs of units, give an overall response of from 30 to 8,000 cycles, which means very much greater realism than is normally achieved at the present time with the single loud-speaker sets.

# Table Radiograms

The table radio gramophone would seem to fly in the face of all the previous arguments in favour of the large pedestal cabinets, but we think there is a logical place for such instruments. Not everyone has room for a large cabinet.

Then again, many people are in the habit of moving from one room to another from time to time, and here the table model has obvious advantages in easy transport.

Another point is that the table model can, of course, be more cheaply produced.

# BENJAMIN TRANSFEEDA

will give you distortionless amplification like this And this shows why



The Benjamin Transfeeda is the "Original Resistance Fed Transformer." It can be connected to suit any type of L.F. valve in place of expensive transformers by using the appropriate terminals for all low frequency amplification stages, thereby giving you all the advantages of purity and volume of reproduction, hitherto only attained

The sectional view opposite brings out its chief at prohibitive cost. advantages and you will find endorsement of this in the above oscillogram curve as obtained when a 50-cycle current is amplified by a Benjamin Transfeeda.

If your dealer is out of stock may we send you a copy of Leaflet W 1292 telling you all about the Transfeeda and showing circuits in which it can be used?

PRICE 11/6





## SACRED MUSIC

Sacred Songs (d.s.), Isobel Baillie, Catherine Stewart, Heddle Nash, and Norman Allin, 4s. COL DX373
When you get people like Isobel Baillie, Catherine Stuart, Heddle Nash, and Norman Allin singing sacred songs, even if you don't want sacred songs particularly, you may be inclined to buy the record. I think a medley of sacred songs is hardly in the best taste, but I cannot quarrel with the choral effects these four admirable singers produce. singers produce.

### **OPERATIC SELECTION**

★Rigoletto (d.s.), Heddle Nash with orch., 2s. 6d. COL DB932

Heddle Nash is always worth hearing. You will like him in the immortal "La Donna e Mobile." He is fine! Buy this

# CLASSICAL ORCHES-TRAL MUSIC

Concerto in B Minor, Op. 61
(Elgar) (d.s.), Yehudi Menuhin and the London Symphony Orch., 6s. each.

H.M.V. DB1751-1756
You should know what you are in for here. Please understand that Menuhin is a firstrate violinist, that the orchestra is the L.S.O., and that Sir Edward Elgar is the conductor. I have not been through all of it, but what I did hear impressed me very much. It is at least authoritative.

Authoritative.

\*\*Funeral March (Chopin)
(d.s.), B.B.C. Symphony
Orch., 6s. H.M.V. DB1722
The B.B.C. Symphony Orchestra, conducted by Adrian Boult,
so you can expect something for
your money. It is easily the bast
record of the "Chopin Funeral
March" I have ever heard. ★Funeral



ADRIAN BOULT

\*Magic Flute Overture (Mozart) (d.s.), Berlin State Opera Orch., 4s. h., 4s. DECCA CA8106

"Mozart's Magic Flute Over-ture," played by the Berlin Orchestra and conducted by Strauss, is surely enough recom-mendation! Buy it; you will get much pleasure out of it. I did!

★Polovitzian Dances (d.s.), rolovitzian Dances (d.s.), New State Symphony Orch., 2s. 6d. DECCA K643 I have always liked Borodin's music. I do not seem to know this orchestra, but I do not mind how many more of its records I hear if they are up to the standard of this one. Very good!

### LIGHT ORCHESTRAL MUSIC

(a) Amoretten Tanz (Gungl), (b) Bien Aimes (Waldteufel), (b) Bien Aimes (Waldteutel), Albert Sandler and His Orch., 2s. 6d. COL DB910 Two pleasant waltzes of the non-dancing variety, though you could dance to them if necessary. I look upon them as delightful pieces of instrumental music music.

\*Daughter of the Regiment (Donizetti) (d.s.), Berlin Philharmonic Orch., 3s. 6d. DECCA-POL 6301

Some very good playing is to be heard in this excellent orchestral record. The work is light in character and the disc will make a good test piece for your gramophone, because the effects are genuinely orchestral and so varied. I enjoyed it immensely!

Good-day, Vienna (d.s.), Edith Lorand and Her Viennese Orch., 2s. 6d. PARLO R1292-1298

Very pleasant lunch-time sort of music, with nothing very special to recommend it, except the recording, which is remark-ably good. This is not a negative



EDITH LORAND

review at all; I mean that it is an "idle-hour" record and as an "idle-hour" record and as such should have a ready sale. There are two discs of it.

Miniature Suite (Eric Coates)
(d.s.), Light Symphony
Orch., 4s. COL DX380
Written by Eric Coates and
arranged by Fletcher. This is
delightful light orchestral music
—well worth getting. 1 think it
will appeal to a good many
people.

(a) Perfection, (b) Waltz Vienorch., 1s. 6d. WIN 5514
The first rather attracted me.
It is a trumpet solo and very
well played. The orchestra is
very well known, so I need not
comment on it.

Sailor's Adventure, (b) Wedding of the Rose, Com-modore Grand Orch., 1s. 6d. WIN 5513

This orchestra is well worth recording. I always like its broadcast transmissions. These two works are light intermezzi and quite pleasant to listen to.

Stroll in the Vienna Woods (d.s.), Great Symphony Orch., 3s. 6d.

DECCA LY6043

This is quite a pleasant med-ley of the tunes of Johann Strauss. I do not generally recommend medleys, especially of the "stealing through the classics" sort. This, however, is quite worth hearing. quite worth hearing.

# LIGHT SONGS AND BALLADS

(a) Because (d'Hardelot), (b) Until (Sanderson), Alfred Piccaver, ten., 2s. 6d. DECCA M426 "Because" and "Until" have long since ceased to interest me,

but I like this man's singing of them. If you like these old tavourites, you cannot do better than have this version of them.

(a) Dark-haired Marie, (b)
You Brought My Heart the
Sunshine, Titterton, ten.,
28. DECCA F3210

Both songs are composed by a Mr. Lozanne, who accompanies Titterton here. Both are sung in Titterton's faultless style. Make a point of hearing them.

★(a) El Abanico, (b) Sons of the Brave, Peter Dawson, bass-bar., 2s. 6d. H.M.V. B4267 It is some time since I have



PETER DAWSON

heard Peter Dawson. The experience has agreed with me. He is splendid and I like the male chorus in this record. I think you will like this.

(a) Gentlemen, the Prince, (b)
Knights of the King, Raymond Newell and Chorus,
2s. 6d. COL DB931
This is worth having. His
voice is splendid, especially if
(Continued on page 652)

# ABBREVIATIONS USED IN THESE PAGES

baritone BRUNS.. BRUNSWICK .. COLUMBIA COL. comedian contralto DECCA-POLYDOR double-sided fox-trot

H.M.V. HIS MASTER'S VOICE orchestra PANA .. PANACHORD PARLO .. PARLOPHONE soprano sop. ten. tenor waltz EDISON BELL WIN ZONO .. ZONOPHONE (a) and (b) indicate the titles of each side of a record.

1

# RIC RA

ELECTRIC RADIO PERFECTED Designed by Telsen Technicians and Engineers, the "Macnamara" marks Engineers, the "Macnamara" marks an important advance in All-Electric Radio Receivers. Perfect in every detail, it incorporates the finest developments of modern Radio Design; operated from A.C. mains with a power consumption of only 58 watts. It has the rare combination of a remarkable range of reception with a superaltive degree of selectivity. Utilises four Mazda valves—Screened Grid Detector, Peniode and Rectifer.

SUPERB REPRODUCTION

SUPERB REPRODUCTION
Incorporates a specially designea
Moving Goil Speaker of the energised
field type, ingeniously fitted into a
rigid and solid cabinet, the product
of the foremost experts in Radio
Gabinet design. Exhaustive expertiments in the combination of cabinet
and speaker acoustics has resulted in
such outstanding fidelity of reproduction and tonal realism as to immediately inspire the phrase, "The
Golden Voice." Additional external
speakers and a gramophone pick-up
can be used if desired, sockets being
provided for their connection.

SPECIAL

provided for their connection.

SPECIAL

'SEPARATOR' CONTROL

A unique device of extreme value for adjusting the degree of selectivity when receiving both local and distant stations, with the unusual advantage that neither the tuning nor the fidelity of reproduction is affected. This control is also a valuable adjunct for varying the volume from maximum to a whisper, even on the local station.

to a whisper, even on the local station.

A JOY TO OPERATE
Single knob tuning—Illuminated Dial
marked in actual wavelengths. The
essence of simplicity. Turn the dial
to the wavelength of the station required—and there it is. Anyone can
obtain a large number of stations.
But so clever is the design that as
experience is gained the large catch
of the beginner is increased day by day.

AERIAL NOT ESSENTIAL
The principal home and continental
stations may be received without the
aid of an aerial, as a special device
incorporated in the receiver provides
for the use of the mains as an aerial.
Thus only when a very large number
of stations is required is an outside
aerial necessary.

aerial necessary.

CHOOSE YOUR CABINET
The receiver is available in two models—in a beautiful superbly finished solid walnut cabinet of restrained modern design (No. 315) at 15 gms. and in a plain oak-framed (unstained) cabinet (No. 312) at 12 gms. Model No. 312 is produced for those who desire to refit the receiver in a cabinet to their own particular tastes and requirements, whether it be in type, design, quality or finish.



# THE BEST THAT RADIO CAN OFFER

ESIGNED by the leading radio technicians, and built throughout of British components in Britain's largest radio manufacturing organisation, the MACNAMARA is the finest radio receiver of its kind ever produced. For

it is as nearly perfect as human minds and hands can make it-not only in its amazing range, its remarkable selectivity and its absolute simplicity, but also in its glorious tone ... that superb fidelity of reproduction which inspired the phrase "The Golden Voice"...

Hear it at your dealer's to-day. Until you do, you will never realise how much you have hitherto missed in radio reception, and how easily you can now afford to enjoy the best that radio can offer.

Manufactured by

MODEL 312 In a plain oak-framed (unstained) cabinet, produced for those who desire to refit the receiver in a cabinet to their own particular tastes and requirements.



OR CAN BE HAD ON 12 MONTHLY PAYMENTS OF 20/-., after payment of Initial Deposit of 35/-

MODEL 315 MODEL 315 In a beautiful superbly finished solid walnut cabinet of restrained modern design.



OR CAN BE HAD ON 12 MONTHLY PAYMENTS OF 25/-, after payment of Initial Deposit of 45/-

# YOUR CHOICE OF RECORDS—Continued from page 650

you have an electric machine. The orchestra is good also; the brass is really noble. A good

\*(a) Gipsy Moon, (b) Just to Linger In Your Arms, Richard Crooks, ten., 4s.

H.M.V. DA1283

Quite an outstanding record. Rather a high price for love songs, but the production certainly justifies it. A very good record, in my opinion.

John Watt's "Songs from the Shows" (d.s.), with Olive Groves and George Baker, 25 6d DECCA K683



GEORGE BAKER

This will go without pushing, Iniswill go without pushing, I imagine. It is excellent. Olive Groves and George Baker are the soloists and John Watt announces for them. A very good selection, too.

(a) 'Leven Pounds of Heaven,
(b) Speak to Me of Love
Layton and Johnstone,
2s. 6d. COL DB937
This is sung by Layton, of
Layton and Johnstone. Very
well worth hearing. His is a
charming voice.

(a) Little Yvonne, (b) You Loving Me, John McKenna, WIN 5519 1s. 6d.

A waltz song is not necessar-ily good for dancing. These are not. You will like them if you care for sentiment. There is plenty of that!

★(a) Marta, (b) You Loving Me, Titterton acc., is. 6d.

DECCA F3150
I cannot imagine a Titterton record missing the mark—his diction alone sees to that. Here he is at his best, singing at the top of his form. Strongly to be recommended!

recommended!

\*\*(a) Mexican Serenade, (b)
Silver Hair and Heart of
Gold, Richard Tauber, 4s.

\*\*PARLO R020198

Parlophone evidently has an
eye for a tenor. Tauber is one
of the best recording tenors in
the world probably. The
recording is—well, it is Parlophone at its best. Parlophone,
please send me some more
records of this standard. They
make my work as critic a make my work as critic a pleasure. Buy this, everybody!

★(a) Tell Me To-night, (b) La Danza, Jan Kiepura with orch. acc., conducted by I)r. Weismann, 4s.

PARLO RO20201

Both sides are from the film, Tell Me To-night. You must get it. This tenor is worth hearing. On a good electric machine he will fill your house with song. Take my word for it!

\*(a) There's a Man Goin'
Roun' Takin' Names, (b)
Water Boy, Jules Bledsoe,
15. 6d. DECCA F3113

This man is a real bass, with good quality in his middle and top registers. The voice is so pleasant that I recommend the disc on that account alone. The

songs are quite acceptable, but it is the voice in this instance that has attracted me. You can buy it safely; you will not be disappointed.

(a) Wine and Water, (b) Why Shouldn't I? Harry Dearth, 2s. 6d. COL DB913 Shouldn't1? Harry Deartn, 2s. 6d. COL DB913

Harry Dearth generally manages to make a good record. You will like "Wine and Water." He sings it with a delicate sugestion of preferring the former to the latter. I enjoyed both

# MILITARY BAND MUSIC

(a) Abide with Me, (b) Andante in G, massed bands, 4s. H.M.V. C2471 I recommend the title to your attention. It is "Abide With Me," and the bands are massed.

Aldershot Command Search-

ldershot Command Searchlight Tattoo, 1932 (d.s.),
massed bands of the Aldershot Command, 2s. 6d.
H.M V. B4256
The title tells you what it is.
l can't tell you much about it.
It is good of its kind. (I hate
tattoos, so perhaps I am
prejudiced!)

(a) Dot and Carrie, (b) Whist-ling Mose, Black Dyke Mills Band, 1s. 6d. WIN 5522 This is one of the best WIN 5522 of the best This is one of the best recorded military bands in my opinion. They are in their top form here. It is really a top-hole record!

(a) Hallelujah Chorus. Praise My Soul (Goss), and Edwinstone, massed bands, 4s.

H.M.V. C2470

(a) seems like Punch and Judy without Punch. They play it splendidly, but there ain't no Alleluya, so to speak. Why?

Alleluya, so to speak. Why?

Passing of the Regiments
March: Potpourri (d.s.),
B.B.C. Wireless Military
Band, 2s. 6d. COL DB908
Here you have nearly everything you have ever heard on a
military band. So if you like
military-band records, you must
certainly buy this. The playing
is pretty nearly perfect and the
recording above reproach. Also
a snappy bit of echo will cheer
you. Yes—buy it!

★Passing of the Regiment (d.s.), band of H.M. Coldstream Guards, 2s. 6d.

H.M.V. B4275

A military-band record of considerable value in the musical sense. I never heard the Coldstreams play better, and that's a fact!

# CORNET SOLO

(a) Post Horn Polka, (b) The Warrlor, Harry Mortimer, with Foden's Motor Works Band, 1s. 6d. ZONO 6198

I am not very keen on this-rather a rowdy record. That is the polka side. The warrior side did not interest me at all. Sorry, but I have nothing to say for it. It is simply uninteresting.

### NOVELTY RECORDS

(a) Moon Has Raised Her Lamp Above, (b) Watchman, What of the Night? Forty Stars, 2s. 6d. COL DB988 A very good male chorus and

splendid recording. If you like male voices you will enjoy this.

Old Brigade (d.s.), Debroy Somers Band, with Norman Allin and chorus, 4s. COL DX379 Well, it is Norman Allin and



NORMAN ALLIN

that is, of course, a recommenda-tion. All the same, the spoken matter is "tripe" for the most part.

part.

Woodland Idyll (d.s.), Alec Shaw, the Scottish "Bird Man," 2s. 6d. COL DB936 Alec Shaw is "The Scottish Bird Man." He is splendid. These imitations are well worth hearing. Obvlously Mr. Shaw is an ornithologist! A very good record.

'Appy 'Ampstead, (b) Let's All Sing Like the Birdies Sing, George Buck and the Roysterers, 1s. 6d.

WIN 5521 He is always good. (b) is quite good. I think it is funny, hut you may not, so I suggest you hear it. Give it a trial!

\*(a) Breakfast in Bed, (b) I Wonder if You're Missing Mo, Harry Lauder, 6s. H.M.V. DB4014

It is pleasant to hear him again. He seems a link with the past. He is as good as ever in this rather expensive record. The best record of him I have ever heard, bar none!

\*Grock in His Music-hall Sketches (d.s.), Grock and Partner, 2s. 6d.

\*PARLO R1307-1303

This is simply perfect. Those of you who remember Grock in the old days at the Coliseum will just revel in this. A pity we cannot see him slide down from the piano stool on the front "fall" of the instrument, or balance himself on the back of a chair, but we cannot expect all that, even on a Parlophone record. You had better buy these two discs before they are all gone. There will be a great demand for them if I am not very much mistaken.

(a) I'm the Landlord of the Inn

(a) I'm the Landlord of the Inn in Aberfoyle, (b) He's Been on the Bottle Since a Baby, Will Fyffe, com., 4s.

He is always good. I like "He's Been on the Bottle Since a Baby." Will Fyffe is one of our best comedians. You can safely invest in this.

New M.P. (d.s.), Flanagan and Allen, 2s. 6d. COL DB923
Quite good. Some really good humour. It is a little patchy, but, on the whole, it can be commended.

(Continued on page 656)



RICHARD TAUBER





All models are similar in external appearance. Size, 9 in. by 5 in by 31 in.

ten on the running costs of my threevalve set this year. It used to need four batteries a year, costing over fifty shillings. Nowadays I use an EKCO Power Unit—and the cost is one shilling a year."\*

Whatever your set, there is a suitable EKCO Unit. All you have to do is to connect the Unit in the place of your H.T. Battery, plug into the electric light or power supply, and switch on—that's all! No alterations to set, valves, or wiring. Ask your dealer or post coupon now for full details!

\*Based on three hours daily use of an average threevalve set.



To E. K. Cole, Ltd., Dept. W.M.I,	
EKCO Works, Southend-on-Se	a
Please send me illustrated FREE literature	of
EKCO All-Electric Radio.	
Name	
Address	
· · · · · · · · · · · · · · · · · · ·	

RADIO POWER UNITS

# RIVERS? GUIDE

Call and Hear the various models side. by-side and choose by comparison!

> His Master's Voice Columbia Marconiphone Brunswick Ekco McMichael Philco Philips Ultra Zetavox etc., etc.

# Models from £4/7/6 to 250 guineas

- M Home Demonstration without obligation.
- Unrivalled Hire Purchase Terms.
- Free Delivery and Expert Installation.
- Fair Exchange Allowance for old set.

# KEITH

159, New Bond Street, W.1. 48, Cheapside, E.C.2. 50, Fenchurch Street, E.C.3. 163, Regent Street, W.1.

5, Coventry Street, W.1. and other branches

everywhere.



THROUGHOUT THE WIRELESS MAGAZINE

the only resistances that can be absolutely relied upon never to break down.

never to break down. That is why most radio manufacturers use them exclusively, and why the "Wire-less Magazine" has specified 18 Erie Resistors for the "77 Super." Each Erie Resistor is absolutely silent, stable, and reliable. Made of solid carbon. Impervious to moisture. Each Resistor carries an UNQUALIFIED GUARANTEE against open-circuiting. All values from 50 ohms to 4 megohms. Tag identified and colour coded

# USEFULOFFER

Complete kit of eighteen hand-tested Erie Resistors as specified for the "77 Super" is offered complete in box for 18/-.

PRICE

PER WATT in all values

Write for leaflet with colour Code Chart.

LOOK FOR THE RADIO RESISTOR CO.,

I Golden Sq., Piccadilly Circus, London, W.I.

Mr. Ohms The sign of Eric Resistors



# TERMINALS

TERMINALS

Clix Improved Terminals are very robust; have completely insulated and non-removable neads. Note the HEXAGON SHOULDER which allows it to be held with a spanner while the nut behind is made tight. Red or Black, with full range of easily read markings. Type A. 2½d. Type B, with hexagonal shoulder





**PLUG** 

Price 2d.

This plug was specially designed for Mr. Scott-Taggart's "S.T.400" Receiver.

Whenever it is desired to apply the same H.T. or G.B. voltage to two points in a circuit, this double purpose wander plug quickly and efficiently solves any difficulty

Write for folder "M,"

CHEAPEST PERFECT CONTACT

CTRO LINX LTD., 254, Vauxhall Bridge Road, S.W.

FOR EVERYTHING ELECTRICAL AND RADIO

No Store in London has so compre-hensive a stock of Scientific Apparatus at such low

# BARGAIN PRICES

BARGAIN PRICES
For Aerials, Buzzers, Bells, BatteriesCondensers, Cable, Cases, Chokes, CoilsChargers, Dynamos and Motors, Engines,
Instruments, Lamps, Neons, Microphones, Meters, Receivers and Transmitters, Spark Sets, Testers, Valves,
Wavemeters and Wire.

Send for our new SALES LIST or call at Electradix House Showrooms

### FOR EXPERIMENTERS

Odd sets are dismantled and with Terminals, Panels, Holders, Chokes, Magnets, Switches, Fittings, Wires, etc., made up into useful assorted parcels. 7 lbs. 5/-. 10 lbs. 7/-. Post free. Extra weight to callers.

ELECTRADIX RADIOS.

218 UPPER THAMES STREET, E.C.4.

TAYLEX WET H.T. BATTERIES Give long service, improved volume and tone. Very conomical. Replacements for Taylor or Standard batteries at low prices; details post tree. Also Bargain List, Radio Kits and parts at lowest prices. B. TAYLOR, 57 Studley Road, STOCKWELL, LONDON

Buy

Amateur Wireless

Every Wednesday 3d.

When you send your order don't forget to say you " saw it in the 'W.M.'"



THE EVER READY CO. (GREAT BRITAIN) LTD., HERCULES PLACE, HOLLOWAY, LONDON, N.7

# YOUR CHOICE OF RECORDS—Continued from page 652

# ADDITIONAL RECORDS REVIEWED by CHOPSTICK

### LIGHT SONGS

(a) Love is the Sweetest Thing, (b) I'll Do My Best To Make You Happy, Al Bowlly, 1s. 6d. DECCA F3194 Both songs are from the film, Say It With Music, which fea-tures Jack Payne and his band. tures Jack Payne and his band.
Al Bowlly, late vocalist of Roy
Fox's Monseigneur Band, and
perhaps of Roy's new Café
Anglaise Band, has an inimitable
style which is extremely popular. I am not too keen, but if
you are a Bowlly fan, you will
enjoy it.

★(a) My Girl's Fine and Dandy (b) H'lo Baby, Max and Harry Nesbit, 1s. 6d. ZONO 6199

An excellent record for a Christmas party. Max and Harry Nesbit put some "pep" into their songs; there is none of this "lu-u-uv" business. One of them is an excellent guitar—or is it a ukulele?—player. I thoroughly enjoyed their "doob-a boob-doob" efforts. You should certainly get this.

We Just Couldn't Say Goodbye, (b) Moonlight on the River, Sam Browne, 6d. ZONO 6192 Sam Browne needs no introduction; his activities as vocalist in Ambrose's Mayfair Hotel



SAM BROWNE

Band are widely known. one of his best efforts at "crooners." Delicate orchestral and piano accompaniment is one of this record's strong points; in fact (b) is half light orchestral

(a) You're My Everything, (b)
We Just Couldn't Say Goodbye, Elsie Carlisle, 1s. 6d.
DECCA F3193

Two very light songs sung in a cute manner. Elsie Carlisle is accompanied by an instrumental trio. Her style is too well known to need any comment. These are both rather old numbers, but Elsie Carlisle manages to infuse fresh interest by her "confidential" style of singing.

# INSTRUMENTAL SOLOS

(a) Moon, (b) Ooh that Kiss, Len Fillis, 1s. 6d. DECCA F3201

lf you like guitar solos, Len Fillis is your man. (a) is one of those dreamy numbers; the piano accompaniment is almost planto accompanient is almost as good as the solo playing. Edgar Jackson and his dance band accompany Fillis on (b). This is also a dreamy arrangement, which appears to be a misfit between tune and arrangement. However, quite entertaining entertaining.

\*(a) Oodles of Noodles, saxophone solo by Jimmy Dorsey, (b) Down Among the Sheltering Palms, piano solo by Earl Hines, 2s. 6d.

BRUNS 1361

BRUNS 1361
Jimmy Dorsey plays a very complicated "sax" solo at amazing speed with wonderful precision on (a). Earl Hines, the famous American rhythmic pianist—syncopated is used for any Tom, Dick or Harry, and Hines deserves an exclusive title—gives a wonderful show. Students should get this record because (b) is undoubtedly an because (b) is undoubtedly an object lesson. Hines' technique is rather difficult to follow at first. (b) has to be heard several times before one is sure about Hines' ideas; they are rather complicated to the uninitiated.

### DANCE SELECTION

Hits of the Day (d.s.), The B.B.C. Dance Orchestra directed by Henry Hall, 4s. COL DX378

Henry Hall's first 12-in. dlsc gives a summary of all the styles and variations of his band. It is very pleasant light music and, I suppose, entertaining. The hits include "Lullaby of the Leaves," 'Let's Have Another Cup of Coffec "—one of Hall's best numbers—"Crazy People," and "Soft Lights and Sweet Music."

### COMEDY NUMBERS

★(a) John Willie's Farm, (b)

k(a) John Willie's Farm, (b)
Underneath the Arches,
Gracie Fields, 2s. 6d.
H.M.V. B4277
After I had been listening to
(a) for a minute or so, I took the
record off to make certain that
it was one of Gracie's. Really
she is a clever impersonator.
The style and sound of her voice
was so different from what I
expect from her. But she gives
herself away on (b) with her
extra high top notes. (a) is a
schoolroom sketch which is very schoolroom sketch which is very amusing and clever. Make a point of hearing her version of (b); I am sure you will like it.

\*There's Another Trumpet in the Sky (f.) (d.s.), Ray Noble and His New Mayfair Dance Orch., with John Henry, 2s. 6d. H.M.V. 6241

28. 6d. H.M.V. 6241
This is a comedy fox-trot, but I can hardly recommend it for dancing. It is hard to imagine John Henry, with his peculiar form of humour, and a dance band working together. Anyway it has been done, with the result that here we have a suitable absurdity for Christmas



JOHN HENRY

parties: Noble's queer noises are very amusing. If you get this you will have one of the best half a crown's worth of fun

## CINEMA ORGAN RECORDS

Musical Comedy Medley (d.s.), Sydney Gustard, 4s. H.M.V. C2469

H.M.V. C2469
A 12-in medley containing a selection of popular musical comedy excerpts, including "Song of the Vagabond "The Vagabond Kingly, Chocolate Soldier waltz, "If You Were the Only Girl in the World," and waltzes from Gipsy Love, Count of Luxembourg, and The Love Nest. The selection concludes with the waltz and finale from The Merry Widow. There is no need for further details. Gustard is a good organist, who knows how to produce pleasant effects from a Wurlitzer.

★Storm Fantasie (d.s.), Quentin Maclean, 2s. 6d

tin Maclean, 2s. 6d.

Quentin Maclean's past records have shown that he is a musician, but here he has turned up, apparently, in the role of a conjuror as well. How it is possible for two hands and two feet to work together and broduce a big storm effect with a background of hymn tunes is more than I can guess. The



**OUENTIN MACLEAN** 

fantasia is cleverly arranged, especially the way in which "snatches" from "Wagner's "Flying Dutchmau" and Mendelssohn's "Fingal's Cave" overtures are worked in to the musical impression.

(a) Song of the Islands, (b) Aloha Oe, Eddie Dunsted-ter, 2s. 6d. BRUNS 1360 A cinema-organ record really worth getting. Dunstedter makes artistic use of the trenulo with a peculiar background of piano-tone bass. Both tunes piano-tone bass. Both tunes are traditional airs, which lend themselves to this fancy treatment. The deep bass notes are well recorded

\*(a) Sylvia, (b) On the Road r(a) Sylvia, (b) On the Road to Mandalay, Jesse Crawford, 2s. 6d. H.M.V. B4249
I have thoroughly enjoyed listening to this disc. America's leading cinema organist can give our people over here a lesson in style. On (a) there is a remarkable likeness to a piano which there is a femarkable likeness to a piano which there is a femarkable likeness to a piano which there is a femarkable likeness to a piano which there is a femarkable in the style is a femarkable in the style in the styl emanate from such an instru-ment. Perhaps you can identify the noise.

the noise.

(a) Underneath the Arches,
(b) Wandering by an Old
Cathedral Garden, Alex
Taylor, 1s. 6d.

DECCA F3211

The "world's mightiest Wurlitzer" organ is played by
Alex Taylor at the Granada
Cinema, Tooting. Tooting is
fortunate in having one of the
umpteenth wonders of this
world. There is little style about
Taylor's (a) except for the vocal
chorus, which is quite well
sung. (b) is a descriptive piece,
with bells, imitation of a
sathedral organ playing, and a
spot of singing, but no birds. I
thought every Wurlitzer had a
bird stop!

(a 'Watch the Navy, (b) When

bird stop!

(a Watch the Navy, (b) When the Band Goes Marching Home, Reginald Dixon, 1s. 6d. ZONO 6189

This is the first record by Reginald Dixon, the popular Wurlitzer organist at the Tower Baltroom, Blackpool, for Zonophone. I thoroughly enjoyed it, because both tunes are lively and because Dixon plays softly and makes rather impressive use and makes rather impressive use of the extreme top and bottom notes on his instrument.

# DANCE MUSIC

\*(a) A Bungalow, a Piccolo and You (f.), (b) Under-neath the Arches (f.), Jack Hylton and His Orch., 1s. 6d. DECCA F3070
Another successful Hylton
record. Some fine solo work and



JACK HYLTON

that " just right" time for dancing are outstanding features.
(b), composed by Flanagan, of
the famous Flanagan and Allen
combination, needs no comment. This is the best version

\*(a) Crazy People (f.), (b)
How'm I Doin'? (f.),
Harry Roy and His
Rkolians, 2s. 6d.
PARLO R1312

There is plenty of "pep" on both sides of this good record, which is ideal for the

(Continued on page 660)



Advt. of The General Electric Co. Ltd., Magnet House, Kingsway, London, W.C.2

# To obtain REAL Selectivity



Coils ensures the finest selectivity obtainable. The coils are efficiently screened and perfectly matched. Separate coupling coils are provided for medium and long waves. There is positively no break through between the long and medium wave bands. The coils have the most perfect of all switching mechanisms-with definite gold-silver contacts, and have screen cans finished in distinguishing colours. The performance of

Formo Coils is nothing short of the selectivity provided by an efficient band pass filter. Their small size greatly assists compact set construction.

All coils are supplied separately or as dual and triple matched coils. Also assembled matched coils. Also assembled complete with Formo Ganged Condensers as the latest in Matched Band Pass Tuning Assemblies. If you have any difficulty in obtaining, write for Catalogue and send us your nearest dealer's address.

The latest in BAND-PASS TUNING FORMO GANGED ASSEMBLIES 33/6

46/6

Completed Dual Gang Assembly. Complete Triple Gang Assembly





Dual Matches Assembly 16/-


Triple Matched Assembly. 23/6

Head Office & Works Crown Works, Regent's Park, Southampton

London Office & Showrooms, 23, Golden Sq., Piccadilly Circus, W.I.

Advertisers like to know whence the business comes—please mention "W.M."

# A BATTERY SET BECOMES A BETTER SET WHEN ELECTRIFIED WITH REGENTONE



An all-electric receiver is constant in efficiency of output, because the supply of power never varies.

If you have a battery set or a battery kit set, why not enjoy the advantages of All-electric Radio in the cheapest way possible?

Join up a REGENTONE Mains Unit in the same manner as a dry battery, connect to the electric supply socket, and your set becomes permanently powered by the mains at a cost not exceeding 6d. per month. Regentone mains units cost from 39/6, or 8/- down.

# SIX STAR FEATURES COMMON ALL REGENTONE MAINS UNITS

- Seven voltage tappings.
- Line voltage output regulator.
- Solid drawn steel case.
- ★ High capacity smoothing.
- ★ One efficiency only.
- Price determines current output.



LOOK FOR THIS CARTON IN YOUR DEALER'S WINDOW

REGENTONE LIMITED, Regentone House, 21 Bartlett's Buildings, E.C.4.

Tel. Central 8745 (5 lines).

Irish Free State Distributors: Kelly & Shiel, Ltd., 47 Fleet Street Dublin.

# FILL IN THIS COUPON NOW

Please send me FREE and POST FREE full details of Regentone Mains Units

Advertisers like to know whence the business comes—please mention "W.M."

# YOUR CHOICE OF RECORDS—Continued from page 656

coming parties. The style is typically modern and noisy. I know you will enjoy it. The recording is free from the slightest trace of scratch and there is no cutting off of high

★(a) How'm I Doin'? (f.), (b) Moon (slow f.), Roy Fox and His Band, 1s. 6d. DECCA F3198

This is the goods! One of Roy Fox's best records. (a) is modern, with a snappy vocal by



ROY FOX

Nat Gonella accompanied by other members of the band. The drummer shows how drums should be drummed. (b) is one of Fox's quiet, dignified slow foxtots, which are ideal for dancing. By the way, Decca tells me that Roy Fox and his new Café Anglais Band are to record for Decca records.

(a) Hungarian Song (f.), (b) She Shall Have Music (f.), Jack Bund and His Brayour Dance Band,

Bravour Dance Band, 2s. 6d. PARLO R1300
This band is different to all others I have heard. Jack Bund is the planist—a clever one, too—and he believes in making himself heard. Furthermore, it is clearly evident that melody is his main object. Throughout is clearly evident that melody is his main object. Throughout both tunes the piano is the main instrument; in fact one might call it a concerto for dance orchestra and piano. Every dance band fan should get Bund record, because it is unique. Recording fine.

unique. Recording fine.

(a) If You Were Only Mine (slow f.), (b) Call It a Day (slow f.), Roy Fox and llis Band, is. 6d.

DECCA F3151

Both numbers are typical of the Roy Fox slow fox-trot treatment, dreamy, quiet arrangements—perhaps a shade too fast—with Al Bowlly's "appealing" style vocals. It is a pity that Roy has parted company with his boys. He is forming a new band, which will be playing at the Café Anglaisé.

(a) I'll Do My Best to Make You Happy (f.), (b) Love is the Sweetest Thing (slow f.), Ray Noble and His

f.), Ray Noble and His New Mayfair Orch., 2s. 6d.

H.M.V. B6245

Both numbers are written by Ray Noble and are from the film Say It With Music. Like all Noble's compositions, there is a pleasant nelody. You will not have forgotten his Good Night, Swetheart." I believe that the tuneful effect he gets is due to very careful use of the piano as a top-note background. Both have vocal choruses, fairly well sung.

★(a) 1'm in Good Form To-day (f.), (b) And Then? Jack Bund and His Bravour Dance Orch., 2s. 6d. PARLO R1276

Bravour Dance Ofen., 2s. 6d. PARLO R1276
I have taken a great fancy to Jack Bund's wonderful piano playing. It is clever. (b) is one of his own compositions, which I have thoroughly enjoyed. See the other Jack Bund record review in these columns.

review in these columns.

(a) I'm So In Love (tango), Harry Hiller's Dance Orch.

(b) Two Eyes (tango), Paul Godwin's Dance Orch., 2s 6d. DEC-POL P05050

Both German bands, of course. The vocal choruses on both sides are sung in German, but in spite of this disadvantage, the record is well worth hearing. There is no getting away from the fact that Continental orchestras are good at this type of work. On this disc pianos and accordions, in fact all the solo instrumental work, is of a high standard.

(a) In a Shanty in Old Shanty
Town(w.), (b) Same Old
Moon (f.), Joe Green's
Ambassadors, 1s. 6d.
PANA 25260

A good dance record. I am not too impressed with its style, which appears to be rather coarse. The guitars, piano, and marimba make a unique group in the fox-trot on (b).

★(a) La Flor Del Camino (tango), (b) Caminto (tango), Spaventa Con La Orquesta Tipica De Don Alberto, 2s. 6d.
BRUNS 1342

An excellent record. This time, which is the most important factor in a tango record, is correct. The drowsy atmosphere that is associated with a tango is realised here. Probably the reason is that Don Alberto's band is a real tango band and the avector probably incomplishing complishing complishing the arms of the product a not a modern rhythmic combination. Strongly recommended.

Decrease of the German Band (f.), (b) How Are You? (f.), Jack Hylton and His Orch., 1s. 6d. DECCA F3204

This is the best version of (a) I have heard, but even so I cannot raise any great enthusiasm for the tune. Anyway (b) makes up for all the deficiencies in (a). This is a real Hylton "rouser." It is a fine, lively quick-step, which will be ideal for the Christmas festivities. The plucked instruments—bances, guitars, etc.—are excellently recorded on (b). It is an unusual record in this respect.

record in this respect.

(a) Listen to the German Band (q.s.), (b) Drink Up (six-eight one-step) Debroy Somers Band, 2s. 6d.

COL GB508

Debroy Somers and his band have a distinctive style of their own. You can recommend their records with safety to any listener because they have little modern rythtmic style. They are merely a pleasant band which excel particularly at numbers like (e) and (b). Both are noisy enough for Christmas festivities.

★(a) Lola (tango), (b) Rose of Seville (tango), Ger-aldo's GauchoTango Orch. 2s. 6d. COL CB494 A delightful record! Both tunes have rather an unusual style; a deal of solo work is done by the pianist and string players. (b) has a vocal chorus, in which Geraldo's vocalist sings, not "croons," an unusual feature for a dance record.

Marta (slow f.), (b) A Great Big Bunch of You (f.), Sid Lipton and His Grosvenor. House Band, 1s. 6d.

I have heard so many "Marlas" lately that I am really at a loss to pass comment. This version, however, is one of the best; even the vocal chorus is well sung. On (b) there is a duet with a lady singer. Delicate orchestration is one of the best points of Syd Lipton's band.

band.

(a) Masquerade (w.), (b)
Wrap Your Arms Around
Me (f.), Jack Hylton and
His Orch., Is. 6d.

DECCA F3161

In (a) Hylton begins with bis
usual flourish, followed by a
much-too-fast version. The
time is almost quick enough for
an old-fashioned waltz. Record
companies as a whole would
do well to make their waltz
releases fit for modern dances.
(b) is splendidly done, with
some brilliant saxophone work.
The string bass is exceptionally
well recorded. well recorded.

well recorded.

(a) Masquerade (w.), (b)
Happy = go - lucky You,
Broken-hearted Me (slow
f.), Sid Lipton and His
Grosvenor House Band,
1s. 6d. ZONO 6185

(a) is the most delightful
waltz tune at the moment. Syd
Lipton's version is good, except
for a too-long vocal chorus.
This constant singing—or croon,
ing—of vocal choruses is not an
essential ingredient of a good
dance record. (b) is quite well
done, the brass instruments,
especially, do their "stuff," but
it is too fast for a real slow
fox-trot.

(a) My silent Love (f.), (b) I Wanna Be Loved (f.), Savoy Hotel Orpheaus, 2s. 6d. COL CB504 Pelightfully rendered with fine saxophone and piano playing as the main recommendations. The Savoy Orpheaus do not appear to favor the modern tions. The Savoy Orrheans do not appear to favour the modern rhythmic style, but simple, well-arranged "sweet" music. Both of these tunes will please anyone, no matter whether they are "hot" fiends or not. The style is irresistible.

★(a) Oh, How I Love My

(a) Oh, How I Love My Darling (quickstep), (b) Sweet Little You (quickstep), Edgar Jackson and His Dance Band, 1s. 6d.

DECCA F3156

Edgar Jackson, the dancemusic critic, shows his own ideas in practice. His band plays at the Spidy's Web, Bushey, a road hase just outside London. Both numbers are old favourites in modern style; at least, that is on the label. I rather like the original rhythmic background; still four beats in a bar, but all at well-pronounced and equal strength. You should certainly hear this record, particularly if you remember the original tunes.

★(a) She Was Only Some-body's Daughter (f.), (b) Marching Along Together,

lack Hylton and His Orch., is. 6d. DECCA F3148

Jack Hylton is in one of his bolsterous moods here. (a) is one of those "catchy-line" numbers—I expect you have heard this one—this time about an orphan child. Hylton manages to find a line the others haven't got. (b) is a march—rather well done—with vocal chorus sung either by a lady or one of the Scottish lads Hylton recently discovered—I cannot tell which. This is the type of record for a boisterous party at Christmas. Christmas.

She Was Only Somebody's Daughter (quickstep) (d.s) The Masqueraders, 2s. 6d.

COL CB509 If you think this number is worth half a crown for two sides, then get it. Funny noises and so-called funny rhymes are all here, but I have heard

(a) The Clouds Will Soon Roll By (slow f.), (b) Marta (slow f.), (b), B.B.C. Dance Orch., 2s. 6d.

Both are popular tunes just now. Henry Hall broadcasts them very often. I can only suggest that if you like his style, you will find this record quite enjoyable.

★Tiger Rag (f.), (d.s.), Duke Ellington and His Orch. 2s. 6d. BRUNS 1838 This acknowledged "classic" of rhythmic nusic is played



DUKE ELLINGTON

remarkably well by one of America's leading dance bands. Brunswick are to be congratulated for their good recording. The listener passes through stages of fascination, amazement, and admiration before the two sides are finished. The time is fine for quick-stepping. Of course, many people would hate it.

(a) Younger Generation (f.), (b) Mad About the Boy (slow f.), Jack Hylton and His Orch., 1s. 6d. DECCA F3185

Both these numbers are from Noel Coward's new show, Words and Music, which is now running at the Adelphi Theatre, in London. (a) seems to me to be just an ordinary type of number, rather dull if anything, but (b) is really a fine slow fox-trot, which here is notable for some excellent saxophone playing. The vocal chorus in (b) is sung by a lady with one of those husky voices and admirably fits in with the general tone of the tune.

**BUY YOUR** 

**FROM** 

# BUILD IT YOURSELF - with a OT AUTHOR

CASH - C.O.D.

# "SEVENTY.

As described in this month's issue.

Author's Kit of specifiel parts, with Base-board Assembly, but less valves and

Adaptagram cabinet.

Or 48/- deposit and 11 monthly payments of 27/3. - £6-10-0 Set of specified valves -

£22 - 10 - 0

kIT "B." As Kit "A," but with specified valves, less Adaptagram cabinet, cash or C.O.D., carriage paid, cash or C.O.D., carriage paid, cash or C.O.D., carriage paid,

CASH or C.O.D. Delivered Carriage Paid.

£29 - 17 - 0 Deposit 90/- and 11 Deposit £5-17-0 and 11 monthly payments of monthly payments of

1933 ADAPTAGRAM, SEE OUT-SIDE COLUMN FOR FULL DETAILS

48/ -.

# MPORTANT

Part Kits, miscellaneous components or accessories are available, CASH, C.O.D. or M.P., under our own Easy Way System. Send us list of your wants. We will quote by return without any obligation. Orders value over 10/- carriage or C.O.D. charges paid.

# as described in this month's issue.

Author's Kit of specified parts, including ready-drilled plywood panel, but less valves and cabinet.

Or 6 monthly payments of 6/10.

KIT "B." As Kit "A," including ready-drilled plywood panel, but with specified valves, less cabinet. Cash or C.O.D., carriage paid,

£3-9-6

kit "C." As kit "A," including ready-drilled plywood panel, but with specified valves and cabinet, cash or C.O.D., carriage paid,

CASH or C.O.D.

Delivered Carriage Paid.

£4-0-0

or 12 monthly payments of 12 monthly payments of 6/8.

Selected C.O.D. items for Economy S.G.3. You pay the postman; we pay post charges on orders value over 10/-

£ s. d. 1 Pair Pressland dual-range colls ... ... 1 12 Set of valves, as specified ... Peto-Scott cabinet, as specified ...

# These are the parts the Author used

1 Lewcos H.F. choke, type M.C.
2 Ferranti L.F. chokes, type B.1
1 Lewcos Bandfilter coil, type BPF/GR.
1 Lewcos oscillator coil, type TOS/GR...
3 Lewcos super-het intermediate coils, with pigtalls (type 1FTP)
20 7.6.6 fixed condensers: 1.00005 mrd., type 34; 3.0001 mrd., type 34; 2.0005 mrd., type 34; 1.001 mrd., type 34; 1.001 mrd., type 34; 1.001 mrd., type 34; 1.01 mrd., type 34; 2.0005 mrd., type 50; 2.2 mrd., type 50...
2 T.C.C. 2 mrd. fixed condensers, type 561
1 T.C.C. fixed condenser, 4 mrd., 400-voit D.C. working 2 8 10 6 0 8 6 11 Lissen 5-pin valve holders, type 593 Lissen 5-pin valve holders, type 593.
Pkt. 18 Erie fixed resistances, as specified Multitone graded resistance.
Lewcos 10,000-ohm potentiometer.
Parmeko type W.M.D. mains transformer.
Multitone L.F. transformer
Tunewell R.G. switch.
Becker double-pole on-off switch, type 482 0 3 0 ... 2 6 4 Belling-Lee marked terminals... 2 Belling-Lee terminal blocks 1 Belling-Lee twin fuseholder and fuses Defining-Lee twin tuseriouser and russ Vitility 10-in. rods and insulated couplers Peto-Scott brackets to specification ... Baseboard chassis assembly, complete with aluminium foil, as specified ... Screws, connecting wire, oiled cotton sleeving, shielded cable, and rubber-covered for 5 sleeving, shi 2 6

KIT "A," cash or C.O.D., carriage paid £16 0

Any Items supplied separately. Orders value over 10/- sent Carriage and C.O.D. Charges paid.

# CALIBRATOR

Described in last month's issue.
Author Kit, but less valves, cabinet, Motor, Pick-up, and speaker. (IT "A

Cash or C.O.D.
Carriage Paid

Or 12 monthly payments of 11/8

Valves, £2-2-6. Cabiner, £4-15-0. RADIOPHONE RADIOPAK. Cash or C.O.D., carriage paid, \$3, or 12 monthly payments of 5/6.

# PROSPERITY 3 (A.C.)

Author Kit including fol-covered baseboard assembly, but less valves, cabinet, mobut less valves, cabinet, mo-tor, pick-up, and speaker.

Carriage Paid £ 10:15:0

Or 12 monthly payments of 19/8 Valves, £2-12-6. Cabinet, £6-6-0.

# BUILD YOUR "SEVENTY-SEVEN"

into the 1933 WALNUT **ADAPTAGRAM** 

Trade-Mark

Constructed in Walnut, with Inlaid Walnut Veneers.

Weners.

MODEL A converts your existing set to a radiogram. Comes to you with vignetted front, as illustrated, to the converted of the convert

Carriage and packing 2/6 extra, England & Wales.

MODEL B, with Garrard Double Spring Motor. 12-in. Turntable, Automatic Stop, B.T.H. Tonearm with Pick-up, and Volume Control Complete. Automatic Needle Cup. Cash or C.O.D... GN payments of 12; Intellege Control Companyments of 12; Intellege Control Companyments of 12; Intellege Control Control



MODEL C, with Collaro Induction Electric Motor, with Tonearm, Pick-up, and Volume Control in one unit. 13 in. Turntable. Automatic Stop. Automatic Needle Cup. Cash or C.O.D. 7 Nonthly payments of 13/9.

Baffle Board 3/6 extra on all Models

Any speaker fitted for cost of speaker only.

# PETO-SCOTT WALNUT CONSOLE

Constructed in Walnut. with Contrasting Inlaid Walnut Veneers.

Walnut Yeneers.
Comes to you with vignetted front, as illustrated, ready to take your own set. tools all equived to transform your radio into a beautiful console instrument, presenting the professionally finished appearance of the most luverious radio receiver moreivous radio receiver morey or 12 month. By payments 22 feet.

Raftle Reard ready deilled

Baffle Board ready drilled 3/6 extra

Carriage and packing 2/6 extra England & Wales.



Dimensions: 36 in. high 217 in. wide, 154 in. deep. Panel 18 in. by 8 in. Baseboard, 14 in. deep. With lift-up lid

PETO	-SCOT	T (	30.	LTD.	77,	City	Rd.,	LONDON,	E.C.	1-

West End Showrooms:	62 High Holborn, I	London, W.C.2.	Telephone:	HOLBORN 3248
Dear Sirs, Please send me CASI	H/C.O.D./H.P			

for which I enclose £d.	CASH/H.P. Deposit.	Also send your FREE 1933 Radio Catalogue.

# THE EFFICIENCY OF THESE GUARANTEED THE NAME Standard



Type, \$.330. 3-valve Band Pass Receiver, for A.C. Mains: 100-250 volts, 40-60 cycles. Mains-energised moving-coil speaker, singlecontrol tuning. Walnut cabinet. Price, £16 16s. or £2 los, deposit and II monthly instalments of 29s. 3d.

(on right)

Type S.322. 2-valve A.C. Mains Receiver: 100-250 volts, 40-60 cycles. Three wavelengths, including ultrashort (25-70 M.). Mainsenergised moving-coil loud-speaker. Walnut cabinet. Price, £9 10s., or £1 8s. 6d. deposit and II monthly payments of 16s. 6d.

When you buy a Standard set, you can assure yourself that behind it are the brains and experience which have made the name Standard worldfamous in the electrical industry. Below are details of three receivers that fully live up to the Standard reputation.



Also, Type S.328. 2-valve Battery-operated Receiver, built-in speaker, automatic grid bias. Oak cabinet. Price, £5 or £1 deposit and 10 monthly payments of 9s. 3d.



Write for details of Sets, Micromesh Valves, and Loud-speakers to:—

Radio Merchandise Dept., St. Chad's Place, 364 Gray's Inn Road, W.C.1 Telephone: Terminus 6255

# Something Unusual in Gramophone Records

HE majority of even the keenest gramophone enthusiasts are unaware of the tremendous field covered by records. The ordinary catalogues and lists are naturally devoted to records for entertainment, but beyond these exist an enormous quantity which, whilst in many instances retaining the entertainment factor, possess great educational value.

Those who seek from the gramophone something further than mere entertainment will do well to obtain a copy of the educational catalogue published as a result of the fusion of the education departments of the Columbia Graphophone Co., Ltd., and that of

the Gramophone Co., Ltd.

# Special Series of Lecture Records

One of the most serious and brilliant contributions to present-day culture is the series of lecture records published by the International Educational Societya non-commercial undertaking whose records are published by the Columbia Graphophone Co., Ltd.

The scope of these records is not less amazing than the lucid and friendly manner of each lecturer. Every lecture is by an expert of international fame; they range from boy-scout training to the stars and an introduction to physics. The random subjects quoted are by Lord Baden-Powell, the late Professor D. H. Turner and Sir Oliver Lodge respectively.

Every lover of music will increase his enjoyment to an immense degree after hearing Dr. Percy Buck's "How to Listen to Music" series. (He elucidates the mystery of harmony and counterpoint in the most

fascinating way!)

And so on through the scale of human knowledge these ninety-eight lectures march. Here is a veritable treasure house of epitomised knowledge and culture -the basic principles of every art and science in the world. The opportunity presented is a rare oneeverybody should send for full details.

The subjects covered in the catalogue of the educational department of the combined companies are literally astounding. Children are generously remembered—nursery rhymes, children's bands, school marches, children's songs and stories being instances of a few classifications. There is folk-dance music, national songs in our national tongues, shanties, chants, and so on for adults.

# Culmination of A Lavish Syllabus

And as a final culmination of a lavish syllabus is that monumental series "The Columbia History of Music" (by ear and eye) and its companion, "Two Thousand Years of Music." Is the ordinary owner of a radio gramophone or gramophone aware of these delightful treasures?

Readers will be well repaid by sending a card to the Central Educational Offices, 98 Clerkenwell Road, London, E.C.1 (mentioning "Wireless Magazine "). They will be tremendously surprised and interested by the catalogue which will be sent them.

# NCREASE THE USE OF YOUR RADIO.....



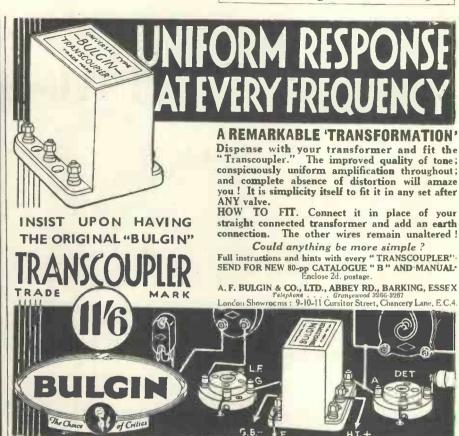
Ohe AMPLION
M.C.22
PERMANENT MAGNET
M.C. SPEAKER
Price 396

# fitting an additional speaker.....

You obtain real portability and also simultaneous Radio reception in all parts of the house—just the thing for Christmas. The Amplion P.M. speaker is particularly suited to these requirements on account of its Universal Transformer. Connect it to a 2-valve battery set or an all-mains super-het., and the quality will be the same, sweet and pure.

Write to-night for our leaflet W.M.802, which fully describes this speaker.

AMPLION (1932) LTD., 80/82 ROSOMAN ST., CLERKENWELL 5440



# TUNEWELL

have taken the Lead in Radio-Grams No "mass-produced" instrument can give such beautiful tone as this new TUNEWELL ALL-ELECTRIC RADIO-GRAMOPHONE. It is this exquisite difference—the rich, mellowed quality of tone—which has given Tunewell the lead.

Hear it; compare it with others. A demonstration will prove the superiority of this individually made instrument.

Great sensitivity and selectivity. Wide choice of stations. Band-pass tuning, giving constant 10 k.c. band width. Volume control, tone control, energised M.C. loud-speaker giving even response up to 10,000 cycles. Undistorted output, 21 watts. Illuminated dial marked in wavelengths.

MODEL 27 GNS. (Plus 25/Royalties)
For A.C. Mains. 100/120 Volts, 200/250 Volts, 50 Cycles.

DEFERRED PAYMENTS can be arranged

The Tunewell is by far the cheapest good Radio-gramophone obtainable. A demonstration entails no obligation. Send the coupon NOW for name of nearest dealer.

# To TUNEWELL RADIO LTD., 54, STATION ROAD, LONDON, N.II.

Please send me illustrated Radio-gramophon: Brochure and say where the Tunewell Radiogramophone would be demonstrated to me.

Vame . . . . . . .

Address

Mention of the "Wireless Magazine" will ensure prompt attention



ULLO, George, old man, you're the very chap I want to see. What about a little professional advice? You know I got married a few months ago-well, I want to knock up a little wireless set before Christmas. Must be cheap, you know, there are so many expenses to be met at this time of the year; what can you do to help me?"

### What the Problem Is

"Congratulations, Henry! I didn't know you were married, as a matter of fact and, as for a radio set, the "W.M." technical people have been talking about the kind of thing you want. Lots of people at this time of year want to start radio and we have been discussing what is the best that can be done for about five guineas. If you can spare a few minutes, I will explain what the problem really is."

"Why, what luck! I was afraid that you wouldn't want to tackle such small meat. I'm glad I ran into you."

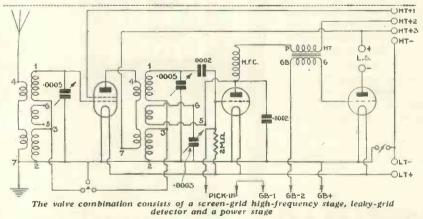
" Give me a piece of paper, Henry, and I will run through the proposition. First of all, we must have a loud-speaker; the cheapest complete one we have come across yet is a Lissen plaque for 8s. 6d.—you know

the kind of thing, a simple cone model finished off with a metal surround and fitted with a support at the back for standing on a table. Next you want a cabinet. That is rather difficult if you want a really good one, but Peto-Scott's can supply quite a neat little job for 10s. 6d.

"Then there are batteries to consider. For a small set, an ordinarycapacity high-tension battery will do; the Ever-Ready Winner is only 11s.

How many will the set have; I suppose you can only go to two valves in a five-guinea set?

"Oh, I don't know about that, Henry. Let's see if we can't run to three valves—a screen-grid is so useful, for you are always certain of getting a few foreigners then. Let us run through the prices, allowing for the best valves. A screen-grid type costs 16s. 6d., a detector will be 7s., and a small power valve will be




and you can get a grid-bias battery for 1s. And Oldham's do a 2-volt than I am, Henry. How much have accumulator for 5s. 6d."

" I see, but what about the valves?

8s. 9d. You are better at arithmetic we spent up to now?"

" Just a minute and I will tot it up

# ECONOMY



Why, that comes to £3 8s. 9d. already-not much chance of getting the rest of the stuff for £1 16s. 3d., is there?"

"I think it might be possible with a little thought. Of course, we shan't be able to afford the very best components, but that does not matter much—even the cheapest parts are excellent nowadays, practically as good as the best were five or six years ago.

"The chief trouble is the tuning gear, but we have just heard of some new dual-range coils that Pressland are putting out; I believe the price is to be only 4s. 6d. each, and the coils are to be screened as well. Then we could use bakelite-dielectric condensers instead of the usual airspaced type-that will save us a good

"Look here, Henry, I believe we can do it all right. I will go straight

back to the office and look up a few catalogues. It will take us a day or two to get all the parts and knock a set up, but I will meet you here at the same time next week and let you know what we have been able to do. If we can turn out a set for five guineas it will be extremely popular.'

"O.K., George, I'll be here next week. My, the wife will be bucked if we can have a set. She's been wanting one for months, you know. So long, see you later."

In the "W.M." Offices Back in the "W.M." offices, George began to get busy with the catalogue file and some sheets of paper to draw out circuits. Much discussion followed and a set was eventually rigged up. Only absolutely essential parts were used; there could be no 'trimmings" if the job was to be done for five guineas but, on the other hand, the set must work.

Eventually the set was licked into shape and given a proper test under ordinary listening conditions in South London. The circuit finally adopted is shown opposite.

The secret of success lies in the efficiency of the tuning coils, the cheapest screened coils yet produced

# COMPONENTS NEEDED FOR THE 1933 ECONOMY S.G.3

CHOKE, HIGH-FREQUENCY
1—Graham Farish, 2s. (or Lewcos, Telsen).
COILS
2—Pressland dual-range, 9s.
CONDENSERS, FIXED
2—Dubilier. 0002-microfarad, type 665, 1s.
(or Lissen, Telsen).
CONDENSERS, VARIABLE
2—Telsen .0005-microfarad, type W193, 5s.
(or Lissen, Polar).
1—Telsen .0003-microfarad, type W194, 2s. 6d. (or Lissen, Polar).

1—Telsen .0003-microfarad, type W194, 2s. 6d. (or Lissen, Polar).

HOLDERS, VALVE
3—W.B. four-pin, 1s. 6d. (or Lissen, Lotus).

PLUGS AND SOCKETS
7—Eelex wander plugs, marked: H.T.+3, H.T.+2, H.T.+1, H.T.—, G.B.+, G.B.—1, G.B.—2, 10½d. (or Belling-Lee, Clix)

Clix).
6—Belling-Lee terminals, type Q, 1s. (or

beling-Lee terminals, type Q, 1s. (or Eelex, Clix).

RESISTANCE, FIXED

1—Claude Lyons 2-megohm grid leak, 10\frac{1}{2}\text{d}.

(or Erie, Dubilier).

SUNDRIES

UNDRIES

—Packet Goltone braided cable, 9d.

Lengths of oiled-cotton sleeving (Lewcos).

Tinned-copper wire for connecting (Lewcos).

Length of rubber-covered flex (Lewcos).

SWITCHES

1—Sovereign three-point wave-change, 1s. (or Bulgin, W.B.).
1—Sovereign on-off, 7d. (or Bulgin, W.B.).
TRANSFORMER, LOW-PREQUENCY
1—Telsen Ace, ratio 1 to 5, 5s. 6d. (or 1.issen Torex, R.I., Dux).

BATTERIES ACCESSORIES

ATTERIES

1-Ever-Ready 120-volt high-tension,
Winner type, 11s. (or Lissen, Siemens).

1-Ever-Ready 9-volt grid-bias, Winner
type, 1s. (or Lissen, Siemens).

1—Oluhams 2-volt accumulator, type 025, 6s. 6d. (or C.A.V., Exide).

1—Peto-Scott, 10s. 6d.
1—Peto-Scott wood panel, baseboard and termonal strip, 2s. 3d.
LOUD-SPEAKER

1-Lissen plaque, type LN5077, 8s. 6d.


-Mullard PM12, 16s. 6d. (or Cossor 220SG, Mazda 215SG).

-Mullard PM1HL, 7s. (or Cossor 210HL,

Mazda HL2 -Mullard PM2A, 8s. 9d. (or Cossor 220PA, Mazda P220).

The prices mentioned are those for the parts used in the original set; the prices of alternatives as indicated in the brackets may be either higher or lower

# STARTING RADIO for FIVE GUINEAS—Cont.



BUILT IN A FEW HOURS AND GIVES YOU ENTERTAINMENT FOR YEARS!

Only essential parts are used in the construction of the 1933 Economy S.G.3, which is
therefore very simple to build

—and efficient into the bargain. So there was to be good news for Henry after all!

"Good afternoon, Henry. Well, we've managed to do it and, although I shouldn't say so, the set is remarkably good; in fact, on the long waves it was one of the best three-valvers we have had working in the laboratory."

"Fine, George, I'm so glad. Were you able to keep the screengrid valve in or was that too expensive?"

### Retaining the Screen-grid

"No, it wasn't too expensive, although we had doubts about it at first. The trouble was to keep the set stable. Unless great care is taken, screen-grids are inclined to 'go up the loop'—you know, whistles and howls when you don't want them. Actually, our final parts cost only £1 11s. 10d.—that leaves 4s. 5d for sundries like insulating sleeving, a wood panel, terminal strip, wire, and screws."

"What, do you mean that every other part is included in the total of £1 11s. 10d.?"
"Yes, that is just what I do mean.

"Yes, that is just what I do mean. Hardly credible, is it? But it's true, nevertheless. Look, here is the list."

And George showed Henry the list of parts that is printed on page 665.

"And here," continued George, "are some actual photographs of the finished set. As you can see, it looks quite snappy. Much better, in fact, than you would think a five-guinea screen-grid set *could* look."

"I agree, George. It does look good, but how does it work?"


"Ah, it works even better than you would suppose. Look, here's a log of the stations actually picked up on the loud-speaker. In one evening, one of our fellows got nineteen stations on the medium and seven on the long waves. Not bad going, is it? I'm sure you will find the set just what you want. If you don't want to listen to the British stations on Sundays—when you do get the set going I expect you'll find they are not up to much—you will always be able to get a few foreigners.

# Good Selectivity

"You will be able to get them on weekdays, as well, of course, the set is quite selective enough for that. I don't think you will have any great trouble about cutting out the locals when you want to."

"Thank you very much, George. I don't want to put you to any more trouble, but how am I going to build the set? I can't follow your circuit diagram, you know."

"I guessed that, Henry, so I've (Continued on page 668)



A SET THAT IS IDEAL FOR THE BEGINNER

Another view of the 1933 Economy S.G.3 which can be assembled complete with valves batteries and loud-speaker for five guineas



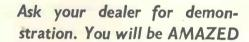
# A momentous discovery by the "W.B" research engineers

The new (patented) "Mansfield" Magnetic System lifts the whole subject of popular moving-coil speakers on to a higher plane. It makes possible a magnet 30 per cent. more efficient than the best cobalt steel magnet of the same weight and 10 per cent. more efficient than a chrome steel magnet of three times the weight. It enables a steel chassis to be used without magnetic loss. It eliminates the bug-bear of loss of magnetism.

There is nothing like It In the world. A magnet made on this principle comprises two steel alloys so arranged that the magnetic flux is concentrated in the small area where

the work is done instead of being distributed over the whole system. Thus, without extra weight or cost, sensitivity is materially increased and the range of reproduction improved.

This secret, now revealed, accounts for the colossal demand for the new "Mansfield" Permanent-magnet Moving-coil Speakers (Senior and Junior) ever since we introduced them at Olympia. We have had to make repeated large extensions to our works and engage and train hundreds of additional workers—and we can now meet demands for delivery. Write for booklet then




"Mansfield" Senior (Improved P.M.4) incorporates the new "Mansfield" system and gives astonishing results from any 2-, 3-, or multi-valve set

**42**<sup>L</sup> Complete with 3-ratio Transformer.

"Mansfield" Junior (P.M.5) also incorporates the above.

27/6 Complete with 3-ratio Transformer.



# "MANSFIELD"

# PERMANENT MAGNET

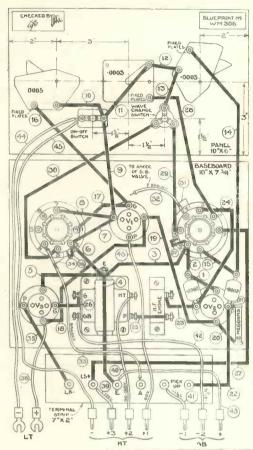
MOVING COIL SPEAKERS

# A revolutionary development /

Whiteley Electrical Radio Co., Ltd., Dept. W.M., Radio Works, Mansfield, Notts.

When replying to advertisements, please mention "Wireless Magazine"

# STARTING RADIO for FIVE GUINEAS—Continued from page 666



QUARTER-SCALE LAYOUT

A full-size blueprint can be obtained for hulf price (that is, 6d., post free), if the coupon on the last page of this issue is used by December 31. Ask for No. WM306

as you see, shows the positions of all the components. There is a coupon on the last page of every issue of 'Wireless Magazine.' If that is used by the end of the month, the sender can get a blueprint for half price. For instance, if you send the coupon on the last page of the Christmas number to us by December 31, with a postal order for 6d. and ask for No. WM306, we shall send you a blueprint post free."

"I see; I will tell my friends about that. Just a minute, though, I had better make sure of your proper address. What is it exactly?"

"Tell them to send to Wireless Magazine' Blueprint Dept., 58/61 Fetter Lane, London, E.C.4, and a copy will be sent by return of post."

"All right, I've got that down. Now, there are just one or two things more I should like you to explain. For instance, what are all these numbers on the blueprint?"

"Those numbers indicate the best sequence of wiring up the set. There is no need for me to explain to you how to fix the parts. You will have to drill one or two holes in the panel, of course, but all the rest of the work can be done with a screwdriver. If you have any trouble about recognising any of the parts, just have a look at the photographs.

# Sequence of Wiring

"But about those numbers. As I said, they show the best sequence of wiring up the set. If you start off with connection No. 1 and then carry on in numerical order, it will be impossible to make a mistake. To make doubly sure you can cross each number through on the blueprint as soon as you have completed the connection.

"The best way of making the connections is to get a piece of what is called oiled-cotton sleeving and cut off a length sufficient to reach easily between the two points you have to connect. Then take a piece of bare

tinned - copper wire and thread it through the sleev-Before you ing. cut it, though, remember to leave about & in. at each end for screwing under the terminals. You will need one or two small nuts and bolts for making connections to parts that are only provided with soldering tags."

"All right, George, I understand that. But how do I connect up the batteries?"


"The voltages are all marked on the blueprint. You will see that there are three high-tension connections; you simply

(Continued on page 670)

brought along for you an advance copy of the blue-print we shall supply for the set. Here it is." (See the quarter-scale reproduction on this page.)

"Good, I ought to be able to follow that all right, especially if you can let me have these photographs as well. You know, several of my pals at the office would like to build up this set; how can they get blueprints, because I shall want to keep the one you have given me?"

"Oh, that's easy enough. For every set we publish we prepare a full-size blueprint. which,



SPECIAL PHOTOGRAPHIC PLAN VIEW

This plan view of the 1933 Economy S.G.3 shows clearly the disposition of the parts on panel and baseboard. Remember that the set can be built complete with valves, batteries, cabinet and loud-speaker for five guineas





This trade mark on a rectifier is a guarantee of a constant and lasting high-tension supply.

A frequent cause of inefficiency in A.C. mains apparatus is the rectifier. Certain rectifiers require periodic renewal; and the worn-out part has, more often than not, to be replaced by a similar unit whose life is known to be limited and which will, after a specified time, cause further dissatisfaction.

By buying an A.C. mains receiver ncorporating a Westinghouse Metal Rectifier, this source of trouble is entirely eliminated, and a constant and lasting high-tension supply assured.

The "Set Buyers' Guide Supplement " contains full particulars of A.C. mains sets incorporating the Westinghouse Metal Notice how the great majority of the makers of quality A.C. mains receivers standardise Westinghouse. It is their guarantee that the performance of their products will not be impaired by deterioration of the high-tension supply.

If you would like to know more about the performance of this reliable Rectifier, or if you would like details of how to incorporate it in your present receiver, send 3d. in stamps for a copy of "THE ALL-METAL WAY, 1933."

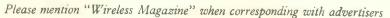
The WESTINGHOUSE BRAKE & SAXBY SIGNAL CO., LTD. 82 YORK RD, KING'S CROSS, LONDON, N.I

### COUPON

WESTINGHOUSE PUBLICITY, 82 York Road, King's Cross, London, N.I. Please send me "The All-metal

Please send me "The Ali-metal Way, 1933," for which I enclose 3d. in stamps.

Address ..... 



# STARTING RADIO for FIVE GUINEAS—Continued from page 668

# The Economy S.G.3 on

nomy S.G.3 has resulted in the list I did not identify, were also received of stations at the bottom of this at good strength. page. It was great fun!

miles from Brookman's Park and at reasonable strength with very the aerial used was an outdoor one. little interference. Prague at the

# Daylight Reception

The strength of London Regional strong signals. was so great that it was necessary to reduce the screen voltage to seems to give splendid light variety 36 volts to prevent overloading the programmes, was received without power valve. The quality of repro- interference. London National had duction from the small loud-speaker interference from some station or was quite pleasant—crisp and another, but I find that most lisclear.

were indeed satisfactory. On the I heard a dozen stations, of which medium waveband, Brussels No. 1, I managed to identify seven. Radio Langenberg, Leipsig, Hilversum, Paris was entirely free from Davenand Fécamp were heard at reason- try National. Eiffel Tower and able strength in addition to the Motala were also fine signals. usual British stations. On the long

COUPLE of hours knob- waves, Radio Paris, Daventry, twiddling on the 1933 Eco- Eiffel Tower, and one other which

At night the set was well "alive." The set was tested about twenty I heard about twenty or so stations top end of the medium waveband was entirely clear of North Regional After measuring the current con- and Langenberg was almost clear. sumption—10 milliamperes—I put The interference was very slight. the set on test; it was daylight. Rome and Beromuenster were very

Hilversum, a station which always teners are complaining of this fault The daylight reception results at the moment. On the long waves

A. BROCK LEA.

good reception with practically no aerial. And you had better use an earth connection—a wire twisted round a water pipe will do, or you can buy an earth tube and bury it outside the window."

"Well, I'm much obliged to you, George. I'll drop into our local dealer's on the way home to-night and ask him to get all the parts ready for me. That's about all, isn't it?"

# Results in Use

"Nearly all, Henry. But as a favour, I should like you to drop me a line to let me know how you get on with the set. We always like to know what sort of show our sets put upit's so useful in future designing to know what has happened in the

"Certainly, I'll let you know. And, what's more, I'll get some of my friends round to hear the set

when it is finished.

# Original Set on View

"That will be a good idea, Henry, but if there are too many of them send them round to sec Selfridge's windows. Every month we send them one of the sets described in the current issue of "Wireless Magazine"; you will find it usually in their Somerset Street windows. Your friends might like to go along and see the original model there.

"That's most interesting, I'll member that. Well, so long, remember that. George, thanks very much for all

your help!"

### LIST OF STATIONS IDENTIFIED

LONG WAVEBAND

Kalundborg Motala

Warsaw Eiffel Tower Daventry Nat. Radio Paris

Huizen

Fécamp London Nat. Heilsberg Hilversum

North Nat.

MEDIUM WAVEBAND Breslau Poste Parisien Milan London Reg. Toulouse

Leipsig Midland Reg. Stockholm Rome Langenberg


North Reg. Prague Brussels, No. 1 Vienna

plug the wander plugs into the holes on the battery corresponding to the voltages shown on the blue-Look up the paper slip inside the box of the power valve to see the exact grid bias the makers recommend; if you don't use enough grid bias you will run the high-tension battery down quickly. Of course, you won't forget to connect up the accumulator and the loud-speaker, as well."

# Aerial and Earth

"Shan't I need an aerial with this set, then?"

"Sorry, I had forgotten that this will be your first effort at radio. Of course, you will need some kind of aerial. Sling a wire of about 30 to 50 ft. in length somewhere out in the garden; nowadays you can get pretty



ASSEMBLED AND ALL READY FOR USE This view of the completed set with its batteries shows how neat it is in appearance



enjoy the Tonal Quality Mains Receiver with the Battery Moving Coil

# S.G.4



Or 12 monthly payments of 28/2d.

Ask your dealer

Ask your dealer to show you the Portadyne S.O.4 Challenger at £12.17.6 and the wonderful new M.C.2.... a battery operated pentode Moving Coil 2-valver at £6.19.6.or 13 5d. down.

Portable B.M.C.

Music has new delights ... speech ti gles with new life ... radio takes on new pleasure when you own the Portadyne B.M.C. Portable. Ask your dealer to let you hear it ... then you will see for yourself how you get the tonal quality of a Mains Receiver from the Batte y-operated Portadyne S.G. 4 MOVING COIL Portable. Fill in the coupon to-day for full, illustrated details.

To Portadyne Rad o (Prop.: Whittingham Smith & Co., Ltd.), Gorst Road, N. Acton, N.W.10. Details Please!

Name

B.B.C So don't take the risk of using

We had to abbreviate to get the title in the heading but B.B.C. stands for better Bakelite Condenser which is the new condenser

It is m de for the man who has produced by Utility. to eke out his shillings but the If your dealer does not stock we will supply you direct and post free. quality is the Utility standard and there is no higher standard.

Utility Works, HOLYHEAD ROAD, BIRMINGHAM, E.C.4
London Agent: E. R. Morton, Ltd., 22 Bartlett's Buildings, Holborn Circus, E.C.4

as illustrated

safety.

complete

PRICE

Condenser separate

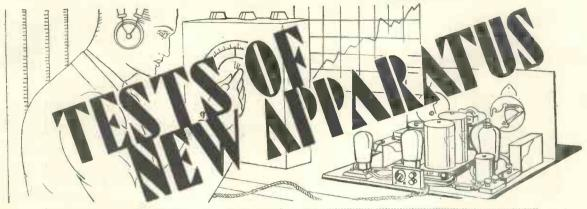
bracket

CONDENSERS

BETTER

eti Li

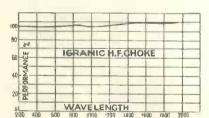




Igranic High-frequency Choke :: Univolt Radiogram Unit :: Clarion Pick-up
R. & A. Bantam Loud-speaker :: Wearite Whistle Filter



EFFICIENT H.F. CHOKE
The latest Igranic binocular high-frequency choke is particularly efficient



PERFORMANCE CURVE
This shows the by-pass effect of the
Igranic choke compared with a .0001microfarad condenser

# IGRANIC HIGH-FREQUENCY CHOKE

APPARATUS: High-frequency choke, TYPE: Binocular. PRICE: 4s. 6d.

NE of the best high-frequency chokes we have tested lately is the new Igranic binocular type.

is the new Igranic binocular type. The winding is accommodated on two formers,  $\frac{1}{4}$  in. in diameter and 2 in. high, mounted side by side. There are four slots on each former, and the windings are connected up in the usual fashion.

The moulding is a light mottled green, while green-enamelled wire is used, giving a distinctive colour scheme.

The inductance was measured to be 160,000 microhenries, with a D.C. resistance of 825 ohms. The relative impedance of the choke compared with a .0001-microfarad by-pass condenser was then determined and the performance factor was found to be well over 95 per cent. over the whole scale.

There was a complete absence of subsidiary resonances and the choke remained effective up to well over 2,000 metres. It may be used with confidence under the most severe conditions.

# UNIVOLT RADIOGRAM UNIT

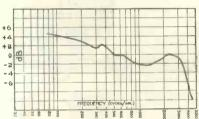
APPARATUS: Radiogram Unit. PRICE: Standord Model, £5 15s. 6d. Universal Model, £6 10s. 6d. MAKER: Univolt Electric, Ltd.

THE Univolt radiogram attachment provides a happy solution to the problem of converting your receiver to a radiogram with the minimum of trouble.

It consists of a shallow moulding carrying an electric motor of the induction type, while on a raised platform at one side is a pick-up mounting, volume control, and automatic start-and-stop mechanism.

There is also a small tumbler switch mounted on the casing and a speed control covering a range of about 70 to 90 r.p.m.

The pick-up is carried on a bronze-finished tonearm and is offset to give correct tracking; actually the tracking error is +10 degrees and —0 degrees. We suggest that this might be modified with advantage. The head swivels for convenience in inserting needles.



PICK-UP RESPONSE CURVE
A curve showing the response of the
Univolt pick-up at various frequencies

The response of the pick-up is good, although it was slightly lacking in top as compared with our standard. Sensitivity was high and the unit had a rising bass response, as can be seen.

The whole assembly is neat and compact—the height is only 2 in. (Continued on page 674)



RADIOGRAM ASSEMBLY WITH MOTOR AND PICK-UP The Univolt assembly consists of an induction motor, turntable, and pick-up. Added to any set provided with pick-up terminals, it forms a camplete radio gramophone

# WRITE TO-DAY FOR YOUR NOW - "SOUARE



COPY OF NFW THE WEARITE BOOKLET

Before you build any Wireless Magazine Set, or any other set, send for this book, No. MII, and have it by you. It contains a wealth of information on really up-to-theminute components. Colls, resistances, chokes, mains transformers, volume controls—indeed, every need of the constructor is covered. Get your copy now—and use the components made by the specialist—WEARITE. Before you build any Wireless


" Switch Section Dept Send our will your technical query—they help you in any difficulty.

AND REMEMBER-EARTH ALWAYS-THE WEARITE TUBE.

PRICE ... 3/6

WRIGHT & WEAIRE, LTD., 740, HIGH ROAD, N.17

TOTTENHAM Telephone: Tottenham 3847/8/19.



SPECIFIED FOR THE "WIRELESS MAGAZINE" " CALIBRATOR"

Model No. 19. A Radio-Gratuophone Cabinet, 3 ft. 3 in. high, 2 ft. 2 in. wide, 1 ft. 4 ft. deep, will take a baseboard 24 in. by 15 in., or smaller. The Top Panel above the Fret we will above the Fret we wi

above the Fret we will
cut to your specification. Should you be
using an ebonite panel,
a paper pattern must be
forwarded. Will accommodate any type of
Gramophone Motor.
Hand-polished Oak, Mahogany, Walnut.


Write for
Free Catalogue of Latest Models, Post Free.

(Frit W.M.). 338 ESSER 8d. STENIBAC LTD. (SEBI W.M.), 383 Essex Rd.

'Phone; Clissold 8065.



# YOUR OLD COMPONENTS



are worth money. Sort out the spare radio parts you no longer require and advertise them in the "Miscellaneous Columns" of AMATEUR WIRELESS. You will be surprised how quickly they will be snapped up.

Your announcement will cost you 3d. a word. Send your list of parts, together with your name, address and remittance, to:

Small Advertisement " Dept.,

AMATEUR WIRELESS

58-61 Fetter Lane, London, E.C.

# PEAK"



# SUPER-HETS

TABLE MODEL

Sockets for Pick-up. Provision for using an external speaker. Concealed handle for easy carrying.

List No. AP38. Undistorted output. 1,600 Milliwatts. Price 26 guineas (25 cycle Model, 1 guinea extra). Available on H.P. terms.

Overall dimensions: 16% high x 12" deep x 13" wide.

# CONSOLE MODEL

Sockets for Pick-up. Pro-vision for using an external speaker. No external con-trols on front or sides. Moving-coil speaker of extra powerful type.

List No. AP44. Undistorted output, 2,250 Milliwatts. Price, 35 guineas (25 cycle Model, 1 guinea extra). Available on H.P. terms.

Overall dimensions, 35" high x 15" deep x 20" wide.

Both Models are for A.C. Mains only. 100/120 or 200/250 v., 40/100 cycles.

Another triumph for "Square Peak" . . .

Station after station clearly heard, tuned by a single knob. All the bass and all the treblea tone-quality that keeps faith with the original.

Separate illuminated scales for long and short waves, changing automatically. British Movingcoil Speakers to handle the powerful signals. Walnut cabinets, striking in design and craftsmanship.

Solve your selectivity problems with a Super-het-but see it's "Square Peak" and get tone as well.

Write for FREE ART BOOKLET



Better service results from mentioning "Wireless Magazine" when writing to advertisers

# TESTS OF NEW APPARATUS—Cont. from page 672



### **CLARION PICK-UP**

APPARATUS: Gramophone pick-up. PRICE: £1 Is. MAKER: British Clarion Co., Ltd.

HE Clarion pick-up which has been put on the market is a worthy addition to this firm's range. It is supplied complete with a moulded-bakelite tonearm of pleasing appearance curved to give accurate tracking. Actually, we found that when properly set up the tracking error was less than 2 degrees.

### Conventional Construction

The pick-up itself is of conventional construction, a moving reed running through the centre of the coil. Rubber damping of a fairly stiff character is provided.

On test the results were well balanced and the upper frequencies strongly in evidence. The bass was not so marked as on our standard pick-up, but was still well reproduced down to 150 cycles. The general reproduction was good and the output was of the order of .5 to 1 volt.

# R. & A. BANTAM LOUD-SPEAKER

APPARATUS: Permanent-magnet movingcoil loud-speaker. TYPE: Bantam.

PRICE: £1 7s. 6d.

MAKER: Reproducers and Amplifiers, Ltd.

THE R. & A. Bentam loudspeaker is a really good lightweight model. It is of the movingcoil type, the magnetic field being provided by a small permanent magnet which must contain a high percentage of cobalt, since the sensitivity is quite up to standard.

# Output Transformer

A light pressed-steel frame holds the diaphragm, which is centred with a three-leg spider. An output transformer having three ratios is carried on the framework. The diaphragm is  $7\frac{1}{2}$  in. in diameter overall, while the depth of the loud-speaker is 3 in.

The test results showed a level response with a slight bass resonance

at 128 cycles. Frequencies up to 5,000 cycles were quite well reproduced. It handled inputs up to 1 watt quite satisfactorily, but was inclined to dither

beyond this point. This cannot be considered a defect since one cannot expect public-address results from a lightweight speaker. Altogether we were very pleased with the results.

The impedances at 512 cycles, measured at the input to the trans-



R. and A. BANTAM

For a lightweight model the R. and A. Bantam
gives excellent results


former, were 1,400, 2,200, and 6,200 ohms, on the 19, 33, and 52 to 1 ratios respectively.

# WEARITE WHISTLE FILTER

APPARATUS: Whistle filter. PRICE: 10s. 6d.

MAKER : Wright & Weaire, Ltd.

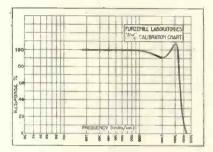
THE use of some form of whistle filter is becoming very popular. It enables one to cut out the whistles



HETERODYNE WHISTLE FILTER
The Wearite heterodyne whistle filter is connected between the output terminals o the set and the loud-speaker

and mush which often accompany reception, even from local stations. These interfering currents are caused by circumstances beyond the normal control of the listener and they must either be tolerated or removed by using a cut-off filter.

True, such a filter removes some of the upper frequencies in the re-



RESPONSE CURVE
Curve of the Wearite whistle filter,
showing the distinct cut-off at about
3,500 cycles


production, but this can be afforded to a much greater extent than is popularly supposed. The secret is to have a filter which cuts off really sharply.

### Two Models

The Wearite filter which we have just tested is an excellent example. Two types are made, one cutting off at 3,500 and the other at 5,000 cycles. The curve of the 3,500-cycle filter is reproduced here and it will be seen that all frequencies below the cut-off point are reproduced practically unaltered, but that there is a very sharp cut-off afterwards.

The filter is designed for connecting in the loud-speaker circuit. A few simple connections only are necessary and the instrument may be used with any existing loud-speaker. This gadget should interest listeners.





The Music Lover's Choice - Always!

PRICE:

£3.10.0

including transformer

# Selected for the new Seventy-Seven Super

by the "Wireless Magazine" for their new Rec. iver

BAKER'S "STANDARD" PERMANENT MAGNET MOVING-COIL SPEAKER

The fact that the "Wireless Magazine" has once more selected a Baker Speaker is convincing proof of its outstanding superiority. Baker Speakers are still unsurpassed for sheer brilliance and high quality of reproduction.

BRITISH MADE BY THE PIONEER MANUFACTURERS

BAKERS 'Selhurst'

New Factory:

75

38

77 SUSSEX

ROAD,

CROYDON,

SURREY.

Tele-hone:

Croydon

3441-2

# INSTANTLY CONVERT YOUR RADIO TO A RADIOGRAM without Cabinet or Mounting



# BY ATTACHING UNIVOLT TO YOUR SET

TO YOUR SET
Connected in an iostant, Univoit reproduces electrically all
recorded ausic through your Radio with full, clear, beautiful
volume . . . giving the performance of an expensive. Radiogranophone at the least possible cost. Absolutely selfcontained—only 2 in. high to top of turntable. Solid
walnut-grained bakelite Case. Silent and uniform running,
free from Radio interference. No overheating. Simple Voltace
Adjustment. Minimum Current Consumption. Speed Control
(70 to 90 r.p.m.). Invisible Itubber Insuisted Feet. On-off
Switch. Plex and Plugala Adaptor, Univoit Super Plekup with perfect tracking, Swivel Head, Weight-adjustable Arm,
and a sensitivity and frequency response hitherto never
attained. Square Law Volume Control. Automatic Start and
Stop. Terminals to connect to itadio. Univoit is needed
in every home where there is Radio.

Send for fully descriptive leaflet.

Send for fully descriptive leaflet.
FULLY GUARANTEED 2 YEARS

Standard Unit
For A.C. M. Ins as described above, somplete with pick-up and start-tand-stop equipment. Cash price 25-15-6, or 11 monthly payments of Send Direct to

F. PARKER-WOOD 51/52, Fenchurch Street, London, E.G.3. Royal 4014.

# GRIP

The "BOWSPRING" gives strong pressure over a far wider range of diameters than any p.ug we have so far tested.

Here are some tests with various well-known types of wander plugs. Starting from a small socket, each plug was pushed into progressively larger sockets until no contact was made, the force needed to remove the plug from each size of socket being measured in ounces.

In each case the "Bowspring" showed itself the better plug. Here is an example.

Socket diameter.	Grip of Bowspring.	Grip of typical split-pin Plug.
.127″	65 oz.	20 oz.
.133″	36 oz.	2 oz.
.134″	28 oz.	No contact.

The "Bowspring" continued to make contact until a socket just over .144" was reached.



Strong spring and wide self-adjustment. Side entry with Belling-Lee patent grip for flex. 12 indications and 6 plain colours.



2

Advt. of Belling & Lee, Ltd. Cambridge Arterial Road, Enfield, Mdx.

Further Notes for the Constructor

# COMPONENTS NEEDED FOR THE TABLE QUAD

CHOKE, LOW-FREQUENCY

1—Varley Nichoke II, type DP23, 10s. 6d. (or Bulgin, Tunewell).

CHOKES, HIGH-FREQUENCY
1—Telsen binocular, type W74, 5s. (or R.I.)
1—Ready Radio Standard, 1s. 6d. (or Igranic). COILS

Set of Formo coils, comprising: 1 pair of band-pass, types 62c and 63c, and 1 anode coil, type 61c, £1 2s. 6d.

- CONDENSERS, FIXED
  2—T.C.C. 0002-microfarad, type 34, 3s. (or
  Lissen, Telsen).
  1—T.C.C. 0002-microfarad, SP type, 2s. 4d.
  - (or Lissen, Telsen). T.C.C. .006-microfarad, type 34, 2s. 6d. (or
  - Dubiliet).
    T.C.C. .01-microfarad, type 34, 3s. (or
  - 1—T.C.C. .01-merotarad, type 34, 3s. (or Dubilier).
    1—T.C.C. 1-microfarad, type 50, 2s. 10d. (or Lissen, Telsen).
    2—T.C.C. 2-microfarad, type 50, 7s. 8d. (or Lissen, Telsen).

- CONDENSERS, VARIABLE

  1—Polar .0005-microfarad three-gang, Star
  type with disc drive, £1 10s. 6d. (or J.B.,
- type with disc drive, £1 10s. 6d. (or J.B., Utility).

  1—Telsen .0003-microfarad, type W188, 2s. (or Ready Radio, Polar).

  HOLDERS, VALVE

  4—W.B four-pin, miniature type, 2s. (or Lotus, Benjamin).

- Lotus, Benjamin).

  PLUGS AND TERMINALS

  7-Belling-Lee wander plugs, marked:
  H.T.+2, H.T.+1, H.T.-, G.B.+,
  G.B.-1, G.B.-2, G.B.-3, 1s. 2d. (or
  Clix, Eelex).

  2-Belling-Lee spade terminals, marked:
  L.T.+, L.T.-, 4d. (or Clix, Eelex).

  4-Belling-Lee terminals, marked: Aerial,
  Earth, L.S. (2), 1s. (or Clix, Eelex).

  RESISTANCES, FIXED

  1-Graham Farish 20,000-ohm Ohmite, 1s. 6d.
  (or Claude Lyons, Eerie).

  1-Graham Farish 40,000-ohm Ohmite, 1s. 6d.
  (or Claude Lyons, Eerie).

  The wives mentioned are those for the parts used

- 1-Graham Farish 50,000-ohm Ohmite, 1s. 6d.
  - (or Claude Lyons, Berie).
    Graham Farish 5-megohm Ohmite, 1s. 6d.
    (or Claude Lyons, Eerie).
    -Telsen 2-megohm grid leak, 1s. (or
- Dubilier)
- RESISTANCES, VARIABLE

  1-Varley 50,000-ohm potentiometer, type
  CP 159, 6s. (or Lewcos, Colvern). SUNDRIES
- Tinned-copper wire for connecting (Lewcos).
  Lengths of oiled-cotton sleeving (Lewcos).
  Length of rubber-covered flex (Lewcos).
  2—Sovereign terminal blocks, 1s. (or Lissen,
  Helling-Lee). SWITCH
- 1-Bulgin three-point, type S39, 1s. (or W.B.,
- TRANSFORMER, LOW-FREQUENCY
  1—Slektun, ratio 1 to 5, 8s. 6d. (or Ferranti
  AF8, Lissen Hypernik).

- BATTERIES Lissen 9-volt grid-bias, 1s. (or Siemens, Pertrix).
- 1-Lissen bevolt accumulator, type 2-RGC-9, 12s. 6d. (or Siemens, Pertrix). CABINET
- 1-Camco Empire in walnut or mahogany, £1 15s.
- EARTH
  1—Filt carth connector, 2s. 6d.
  LOUD-SPEAKER
- 1-Motor Minor permanent-magnet moving-coil, £1 10s. 6d. VALVES
- Cossor 220VSG metallised, 16s. 6d. (or Mullard PM12V). Mazda HL210 netallised, 7s. (or Six Sixty
- 210HL, Cossor 210HL).
  -Mazda L210, 7s. (or Six Sixty 210LF, Cossor 210LF).
- -Mazda P220, 8s. 9d. (or Six Sixty 220P, Cossor 220P). The prices mentioned are those for the parts used in the original set; the prices of alternatives as indicated in the brackets may be either higher or lower.

particularly efficient and they gang up without difficulty with a standard three-gang condenser.

It follows that there is only one tuning control for the set, which on test gave remarkably good results.

Readers may be reminded that fullsize blueprints of the 'l'able Quad are still available, but not under the special half-price scheme. The price of the blueprints is now 1s. 6d. each, post free. Applications should be sent to "Wireless Magazine" Blueprint Department, 58-61 Fetter Lane, London, E.C., and the reference No. WM303 should be quoted.

# Standard Components

Prospective constructors of the set will see from the list of parts reproduced on this page that most of the components used are standard lines; they can, therefore, be obtained from local radio dealers without difficulty.


One point of interest about the Table Quad is that it goes down to comparatively short wavelengths in the medium waveband, which is more than many coils will. Listeners in the Newcastle and Aberdeen areas will therefore have no trouble about picking up their local stations.

NE of the most popular fourvalvers for battery operation that has been described in these pages is the Table Quad, of which full constructional details were given in the "Wireless November issue of Magazine."


The valve sequence utilised in this set is a screen-grid high-frequency amplifier (of the variable-mu type), a leaky-grid detector, low-frequency amplifying stage, and a power valve. This combination has always been efficient and the Table Quad is no exception.

# "Colour-Code" Coils

Of course, the efficiency of any set depends a great deal on the tuning gear associated with it. In the Table Quad the "Wireless Magazine" Technical Staff made use of the new "colour-code" coils produced by Formo. These have been found to be



AN UP-TO-DATE FOUR-VALVER TO BE PROUD OF!
This photograph of the Table Quad shows how well it has been designed. Not a is the appearance attractive but the performance is all that can be desired



The exacting demands of selectivity make it essential that a very high degree of accuracy must be obtained. It is obtained with Polar "Star" Gang Condensers, and furthermore is maintained at all times and under all conditions.

We particularly call your attention to the outstanding features given below. Search where you may, it is impossible to meet better condenser design and construction.

# OUTSTANDING FEATURES:

TRIMMERS. These are conveniently operated from the top and cannot go out of adjustment.

VANES. Accurate spacing of vanes is obtained by precision machine assembly, thereby entirely eliminating possibility of

MATCHING. This is accurate to within & of I per cent. plus or minus I mfd.

FRAME. All-steel frame and rigid construction ensure that this accuracy will never vary.

BEARINGS. Strong spring journal bearings give absolute freedom from shake or end play



Write for Complete Polar Catalogue W.M. Correspondence in al languages

Specified for the "TABLE OUAD" STAR 3-GANG

Other Models: 4 x .0005 34% Super-het. type (Comprising two sections .0005 and one tracking section.) 27/6

(All prices include covers) Disc Drive Drum Drive

WINGROVE & ROGERS, LTD 188-189 STRAND, LONDON, W.C.2

Polar Works: Old Swan, Liverpool.

# RANGE, VOLUME AND QUALITY



THE BRITISH

# TRANSPORTABLE ELECTRIC RECEIVER

" Madrigal" is no newcomer-it is the acknowledged best Radio Receiver for musical quality-musicians confirm this.

This year, as in all R. I. sets since 1922, it embodies the most progressive principles of radio and electrical design. Its amazing superiority of performance and exceptional qualities, hitherto only possible to those who could afford such refinement, are now within reach of all. It is important to remember that "Madrigal," despite its low price, is not a mass production job. It is built by craftsmen and tested by technicians in cooperation with musicians to maintain its reputation as the best radio receiver money can buy. Ask your dealer.

# "MADRIGAL" FEATURES:

- Gives widest selection of stations home and abroad with or without aerial—a boon to flat dwellers
- Amazing fidelity of musical and aural tone at full speaker strength.
- Easy one knob tuning. Illuminated 3. dial marked in wavelengths.
- Can be used in any room—just plug in to the electric light or power socket—that's all.
- 5. Connections for gramophone pick
- 6. Latest nickel chrome moving-coil speaker.
- 7. HANDSOME MODERN POLISHED WALNUT CABINET.


PRICE INCLUDING VALVES
AND ROYALTIES
Or 50/- down and 12 payments
of 28/9.

### IMPORTANT!

You are entitled to hear every set before purchase -Ask for a Free Demonstration, of "Madrigal" in your home-Write for the name of the nearest R.I. dealer.



Radio Instruments Ltd., Croydon, Surrey, R



- To you realise that, except for a small number in a range of more than 600; all "W.M." and "A.W." blueprints are full-scale drawings? They are not small-scale drawings which, as you know, are useless as patterns and templates.
- To you appreciate the fact that they save much time and trouble in construction, as they can be used as panel and baseboard templates for marking the centres for drilling holes and laying out components?


Stability Four (HF, D, RC, Trans) AW182
£3 3s. Four (SG, D, RC, Trans) AW303
£3 3s. Four (Improved Model) AW303A
Four-star Four (SG, D, RC, Trans) AW318
The 50/- Four (SG, D, RC, Trans) AW331
Up-to-the-Minute Four (2SG, D Trans) AW356
Your Home Radiogram (SG, D, RC,
Trans) AW358

# FIVE-VALVE SETS

All these 1s. 6d. each, post free Regional D.C.5 (SG, D, LF, Push-pull) WM252 Ideal Home Super (Super-het) ... WM280 Easytune 60 (Super-het) ... WM284 Easytune 60 on a Frame Aerial (super-

# SIX-VALVE SETS

All these is. 6d. each, post free



A FINE A.C. SET The A.C. Quadradyne (W.M. 279), which was recently described in "W.M.," incorporates all modern refinements in A.C. receiver design

Send, preferably, a postal order (stamps over sixpence in value unacceptable) to-

### CRYSTAL SET

6d. post free 1931 Crystal Set ... .. AW308

### ONE-VALVE SETS

Is. encu, post free

Short-wave One-valver (6d.)			AW327
Easy-to-Build One	*50*		AW304
"B.B.C." One	0. 0	* *	AW344
Portable Short-wave One			AW354

# TWO-VALVE SETS

All these 1s. each, post free

Attitiese 1s. euch, post free	
	WM241
Music-lover's Two (D, Trans)	WM260
New Economy Two (D. Trans)	WM265
Family Two (D, Trans)	WM278
	WM286
	WM289
	WM 295
	WM299
Big-volume 'Fwo (D, l'en)	
Two Star 2 (D, Pen)	ATTTOLE
0.51 (1) (1) (1)	AW330
	AW336
Hiker's Two (D, Trans)	AW345
Inexpensive A.C. Two (D, Trans)	AW346
Midget Two (D, Trans)	AW348
Mascot Two (D. Trans)	
Ideal Regional Two (D. Trans)	AW357
Quality 30/- Two (D. Trans)	AW361

### THREE-VALVE SETS

Attinese Is. each, post free	3
Meridian Short-waver (D, RC, Trans)	
Five-Advantage Three (D, RC, Trans	s) WM257
Everybody's Radiogram (SG, I	),
Trans)	. WM258
Double Band-pass Three (SG, D, Trans	s) WM259
Everybody's Radiogram (with Automat.	ic
New Economy Three (SG, D, Trans).	. WM263

Each blueprint shows the position of all components and every wire, and makes construction a simple matter. Copies of "Wireless Magazine" and of "Amateur Wireless" containing descriptions of most of these sets can be obtained at 1s. 3d. and 4d., respectively, post free. Index letters "A.W." refer to "Amateur Wireless" sets and "W.M." to "Wireless Magazine" sets.

New Plug-in-Coil Three (D, 2 Trans)	WM270
Transportable Three (SG, D, Trans)	WM271
Multi-Mag Three (D, 2 Trans)	WM288
Percy Harris A.C. Radiogram (D, RC, Trans)	WM294
Prosperity Three for Batteries (SG, D, Pen). Prosperity Three for A.C. Mains (SG,	WM296
D, Pen) Prosperity Three for D.C. Mains (SG,	WM297
D, Pen)  \$\pm\$1933 Economy S.G. Three (SG, D)	WM298
Trans)	WM306 AW 293



A NOTABLE THREE The Wizard (A.W. 360) has been tested in all parts of the country and gives splendid results


***************************************	
Universal Short-wave Three (SG, D,	AW301
Trans)	
Trans) Olympian Three (SG, D, Trans)	AW306
Tonality Three (D, RC, Trans)	AW321
35/- Three-valver (D, 2RC)	AW323
Baby Three (D, RC, Trans)	AW324
World Wide Short-wave Three (D. RC.	
Trans) New Favourite Three (D, RC, Trans)	AW332
New Favourite Three (D, RC, Trans)	AW334
Home Lover's All-electric Three (SG,	
D, Trans)	AW335
P.W.H. Mascot (D. RC, Trans)	AW337
Home Lover's Battery Three (SG, D	
Pen)	AW341
New Regional Three (D, RC, Trans)	AW349
World-ranger Short-wave Three (D.	
RC, Trans)	AW355
Wizard (SG, D, Trans)	
" I I I I I I I I I I I I I I I I I I I	A 11 300
FOUR WALVE OFTO	

### **FOUR-VALVE SETS**

All these 1s. 6d. each, post free
Economy Radio Gramophone (SG, D,
RC, Trans)
A.C. Quadradyne (2 SG, D, Pen)
Ideal A.C. Home Super (Super-het)
Gold Coaster (AC Short-wave).
Triple-tune Four (2SG, D, Trans)
Calibrator (SG, D, RC, Trans)
Table Quad (SG, D, RC, Trans)
All-Europe Four (2HF, D, Trans) WM276 WM279 WM290 WM292 WM293 WM300

# from a BLUE

- Further than this, do you know that all the connecting wires are numbered separately, so that they can be assembled easily and automatically?
- Remember also that a blueprint of any set constructionally described in "Wireless Magazine" can be obtained for half price during the currency of the issue by using the coupon to be found on the last page.
- "Wireless Magazine" and "Amateur Wireless" are the only papers that can supply full-size blueprints of every set described.



A QUALITY TWO-VALVER The 30/- Quality Two (No. A.W. 361) is easy and cheap to build. It gives splendid results

### SEVEN-VALVE SETS

Super Senior  *Seventy-se het)	(Super-	uper (A	A.C. Su	рег-	
PC	RTA	BLE	SET	S	

Super 60 Portable (Super-het) WM238	1/6
Home and Garden Three (D, RC, Trans) WM246	1/-
Town and Country Four (SG. D. RC. Trans) WM282	1/6
Everybody's Portable (Super-het) WM291 General-purpose Portable (SGD, RC,	1/6
Trans) AW351	1/6
AMDITEERS	

All these 1s. each, post fi	66	
Radio-record Amplifier (DC Mains)		WM183
Selecto Amplifier (HI' Unit)		WM210
D.C. Fader		WM24.

# WIRELESS MAGAZINE Blueprint Dept., 58/61 Fetter Lane, LONDON, E.C.4.

Quality Amplifier (D.C.) 1s. 6d.		WM264
A-P-A (Public Address)		WM 275
A-P-A Radio Unit (SG, D)		WM281
Economy Gramophone Amplifier		WM277
Dual-speaker Amplifier (A.C.)		WM304
		AW 291
Add-on H.F. Screened-grid Unit		AW296
		AW309
"A.W." Record Player (LF, Push-pul		AW310
, , , , , , , , , , , , , , , , , , ,	-/	




A TWO-VALVE RADIOGRAM The New Style Radiogram described in the October issue of "W.M." is cheap to build and gives fine results

### MISCELLANEOUS

	WM214	1/-
	WM215	1/-
Super 60 A.C. Unit (for Battery		
Super 60)	WM248	1/-
Simple Neon Oscillator	WM251	1/

Plug-in Adaptor
Super-het Adaptor
A Simple Mains Unit
Short-wave Director (wavemeter)
Voltage Regulator
Simple Gramophone Amplifier
Novel Linen Diaphragm Speaker
H.T. Unit for A.C. Mains
Gramophone Tone Control
H.T. Unit and Trickle Charger for
D.C. Mains
2-Watt A.C. Amplifier
"A.W.' Selectivity Unit
B.B.C. Official Selectivity Unit
A.C. Trickle Charger
Amateur's Linen Speaker
D.C. H.T. Unit
Output Unit for Pentode Sets
"A.W." Short-wave Adaptor
Short-wave Plug-in Adaptor
Super-het Short-wave Adaptor
"A.W." Short-wave Adaptor
"A.W." Trickle Charger
Add-on Band-pass Unit WM267 1/-WM268 1/-WM283 1/-WM285 6d. WM287 1/-AW257 1/-AW260 1/-AW264 1/-AW272 AW283 AW290 AW294 6d. AW305 AW307 AW312 AW316 AW317 AW326 AW329 AW339 AW350

A blueprint of any one set described in the current issue of "Wireless Magazine" can be obtained for half price up to the date indicated on the coupon (which is to be found on the last page) if this is sent when application is made. These blueprints are marked with an asterisk (\*) in this list and are printed in bold type. An extension of time is made in the case of overseas readers.



# BLUEPRINT COUPON

Valid only until December 31, 1932 (or until January 31, 1933 for overseas readers)

### FOR ONE BLUEPRINT ONLY

If you want a full-size blueprint of any ONE of the sets constructionally described in this issue for half price, cut out the above coupon and send it, together with a postal order, to Blueprint Department, WIRE-LESS MAGAZINE, 58-61 Fetter Lane, London, E.C.4.

This coupon is valid for a blueprint of any ONE only of the following sets at the prices indicated:—

SEVENTY-SEVEN SUPER (page 620), No. WM305, price 9d., post free.

1933 ECONOMY S.G. THREE (page 664), No.WM306, price 6d., post free.

# INFORMATION COUPON

Valid only until December 31, 1932 (or until January 31, 1933, for overseas readers)

If you want to ask any questions, cut out the above coupon and send it, together with a postal order for Is, and stamped-addressed envelope, to the Information Bureau, WIRE-LESS MAGAZINE, 58-61 Fetter Lane, London, E.C.4.


Note that not more than two questions may be asked at a time and that queries should be written on one side of the paper only.

Under no circumstances can questions be answered personally or by telephone. All inquiries must be made by letter so that every reader gets exactly the same treatment.

Alterations to blueprints or special designs cannot be undertaken; nor can readers' sets or components be tested.

If you want advice on buying a set, a stamped-addressed envelope only (without coupon or fee) should be sent to the Set Selection Bureau, WIRELESS MAGAZINE, 58-61 Fetter Lane, London, E.C.4.

# For the Latest in Super-hets



For the Seventy-Seven Super it was decided to utilise the Baker standard model permanent-magnet moving-coil reproducer, of which a photograph appears above. This loud-speaker is provided with an output transformer.

PRADIO SUPPLIES

Send your list of Radio needs for our quotation. Kits,
Parts, Sets, etc. Everything in Radio stocked. Prompt
delivery; seven days' approval. Catalogue free.
Taylex and Standard Wet H.T. replacements stockel.
B. TAYLOB, 57 Studley Road, STOCKWELL, LONDU.

# SCOTT SESSIONS

# FOR EXPERT WORKMANSHIP

Have your "Wireless Magazine" set built, repaired or overhauled by experts.

You will be amazed at the wonderful improvements in performance.

No matter what your requirement, send us details and ask for free quotation.

# SCOTT SESSIONS & G.

RADIO ENGINEERS MUSWELL HILL LONDON, N.10

Telephone No. Tudor 5326
Contractors to H.M. Office of Works, etc.

# INDEX TO ADVERTISERS

ADVE	RT	IS	ER	S	72 age 663 675 675 649 r 578 663 662 662 662 662 662 665 665 665 665 665
Amplion (1932), Ltd.	A		9-1		ege 663
	В				
Baker Selhurst Radio Becker, Geo., Ltd Belling & Lee, Ltd. Benjamin Electric, Ltd. British Blue Spot Co. British Radiophone, Ltd. Burne-Jones & Co., Ltd.	• •	0-0	0-0 1		675 574
Belling & Lee, Ltd.		*			675
British Blue Spot Co.		32		Cove	r iii
British Radiophone, Ltd.			555,	2.4	578
Burne-Jones & Co., Ltd Bulgin, A. F., & Co.		. ,			663
	C				
Charterboure Radio					566
Clarke, H., & Co. (M/cr	.), Ltd				567
Chifford A. Pressland (Sale	s), Ltd.				554 653
Charterhouse Radio Clarke, H., & Co. (M/cr Chifford A. Pressland (Sale Cole, E. K Columbia Graphophone Cossor, A. C., Ltd.	o., Ltd.			Cove	569
	D		• • •		
Dubilier Condenser Co.,	Ltd.			24	579
	E				
Edison Swan Electric Co	. Ltd.		562,	639,	647
Electradix Ever Realy Co. (G.B.),					654 655
13761 Meady CO. (G.D.),	F.	• •	**		
Ferranti, Ltd Fluxite, Ltd					645
Fluxite, Ltd Formo Co					578 = 658 =
. c.mo ov , .	G	, .			
General Electric Co., Ltd				573	657
Gilbert, J. C Gramophone Co., Ltd., 7		1.	.,		6/4
Gramophone Co., Ltd., 7	he	10.0	• •		577
Branked C C A C	H				657 674 577 643 641 558
Heayberd, F. C., & Co.			0-0		043
	1				044
Igranic Electric Co., Ltd				• •	641
Jackson Bros.	J,	:.			558
SECREOR DECOS.	K		0-0	* *	000
Keith Prowse	17				654
Kniveton Cable Works,	Ltd.	4			643
	L				
Lectro Linx, Ltd					654
Lectro Linx, Ltd Limit Radio, Ltd London Electric Wire Co	and s	Smith	s, LtJ.		560 er il
London Electric Wire Co		Smith	s, LtJ.		560 er il 563
London Electric Wire Co			s, LtJ.	Cov	560 er il
London Electric Wire Co Lotus Radio Lyons, Claude, Ltd.	IVI	•	::	Cov	560 er il 563 570
London Electric Wire Co Lotus Radio Lyons, Claude, Ltd.	IVI	•		Cov	560 er il 563 570 561 558
London Electric Wire Co Lotus Radio Lyons, Claude, Ltd.  Marconiphone Co., Ltd. M.K. Electric, Lti. Mullard Wireless Service	IVI	•		Cov	560 er il 563 570
London Electric Wire Co Lotus Radio Lyons, Claude, Ltd.	IVI	•		Cov	560 er il 563 570 561 558 557
London Electric Wire Co Lotus Radio Lyons, Claude, Ltd. Marconiphone Co., Ltd. M.K. Electric, Ltd. Mullard Wireless Service Multitone Electric, Ltd.	Mi Co., L	itd.		Cov	560 er il 563 570 561 558 557 562
London Electric Wire Co Lotus Radio Lyons, Claude, Ltd.  Marconiphone Co., Ltd. M.K. Electric, Lti. Mullard Wireless Service	Mi Co., L	•		Cov	560 er il 563 570 561 558 557 562
London Electric Wire Co Lotus Radio Lyons, Claude, Ltd.  Marconiphone Co., Ltd. M.K. Electric, Ltd. Mullard Wireless Service Multione Electric, Ltd.  Oldham & Sons, Ltd. Osborn, Chas.	M  Co., L	itd.	· · · · · · · · · · · · · · · · · · ·	Cov	560 er il 563 570 561 558 557 562 643 578
London Electric Wire Co. Lotus Radio Lyons, Claude, Ltd.  Marconiphone Co., Ltd. M.K. Electric, Ltd. Mullard Wireless Service Multitone Electric, Ltd. Oldham & Sons, Ltd. Osborn, Chas. Partrike & Mee, Ltd. Parter-Wood & Co.	M  Co., L	itd.	· · · · · · · · · · · · · · · · · · ·	Cov	560 er il 563 570 561 558 557 562 643 578
London Electric Wire Co. Lotus Radio Lyons, Claude, Ltd.  Marconiphone Co., Ltd. M.K. Electric, Ltd. Millard Wireless Service Mullard Wireless Service Multitione Electric, Ltd.  Oldham & Sons, Ltd. Orborn, Chas.  Partris Ltd. Parker-Wood & Co. Pertris Ltd.	M Co., L	atd.	  	574,	560 er il 563 570 561 558 557 562 843 578 642 675 646 661
London Electric Wire Co. Lotus Radio Lyons, Claude, Ltd.  Marconiphone Co., Ltd. M.K. Electric, Ltd. Millard Wireless Service Mullard Wireless Service Multitione Electric, Ltd.  Oldham & Sons, Ltd. Orborn, Chas.  Partridge & Mee. Ltd. Parker-Wood & Co. Pertrig, Ltd. Peto-Scott, Ltd. Peto-Scott, Ltd. Peto-Scott, Ltd.	Mi Co., I	atd.	  	574,	560 er ii 563 570 561 558 557 562 643 578 642 675 646 661 580
London Electric Wire Co- Lotus Radio Lyons, Claude, Ltd.  Marcomiphone Co., Ltd. M.K. Electric, Ltd. Millard Wireless Servec Multitone Electric, Ltd. Oldham & Sons, Ltd. Osborn, Chas.  Partridge & Mee, Ltd. Parker-Wood & Co. Pertrix, Ltd. Peto-Scott, Ltd. Peto-Scott, Ltd. Peto-Scott, Ltd. Peto-Scott, Ltd. Peto-Scott, Ltd.	Mi Co., I	atd.	a of G.B	574,	560 er ii 563 570 561 558 557 562 643 578 642 675 646 661 580 574
London Electric Wire Co. Lotus Radio Lyons, Claude, Ltd.  Marconiphone Co., Ltd. M.K. Electric, Ltd. Millard Wireless Servec Mullitione Electric, Ltd. Oldham & Sons, Ltd. Osborn, Chas.  Partridge & Mee, Ltd. Parker-Wood & Co. Peririx, Ltd. Peto-Scott, Ltd. Peto	M Co., L	atd.	  	574,	560 er ii 563 570 561 558 558 557 562 642 675 646 661 584 574 560 571
London Electric Wire Co. Lotus Radio Lyons, Claude, Ltd.  Marconiphone Co., Ltd. M.K. Electric, Ltd. Multird Wireless Servace Multitone Electric, Ltd. Oldham & Sons, Ltd. Osborn, Chas.  Partridge & Mee, Ltd. Parker-Wood & Co. Petrix, Ltd. Philoc Radio & Televislo Philomel Radio Equipm	M Conponic	atd.	a of G.B	574,	560 er il 563 570 561 558 557 562 643 578 642 675 646 661 580 574 580 575
London Electric Wire Co- Lotus Radio Lyons, Claude, Ltd.  Marconiphone Co., Ltd. M.K. Electric, Ltd. Millard Wireless Service Mullitione Electric, Ltd. Oldham & Sons, Ltd. Osborn, Chas.  Partridge & Mee. Ltd. Parker-Wood & Co. Petrirs, Ltd. Peto-Scott, Ltd. Philos Radio & Televisio Philomel Radio Equipm Pickett Ero. Picto, Ltd. Potalogue Radio Fye Radio	M Corpo ent Co.	atd.	a of G.B	574,	560 er ii 563 570 561 558 557 557 562 643 578 642 675 646 661 580 574 660 575 660 575 660 576 661 560 576 661 560 560 560 560 560 560 560 560 560 560
London Electric Wire Co- Lotus Radio Lyons, Claude, Ltd.  Marconiphone Co., Ltd. M.K. Electric, Ltd. Millard Wireless Service Mullitione Electric, Ltd. Oldham & Sons, Ltd. Osborn, Chas.  Partridge & Mee. Ltd. Parker-Wood & Co. Petrirs, Ltd. Peto-Scott, Ltd. Philos Radio & Televisio Philomel Radio Equipm Pickett Ero. Picto, Ltd. Potalogue Radio Fye Radio	M Corpo ent Co.	atd.	a of G.B	574,	560 er ii 563 570 561 558 557 562 643 578 642 675 646 661 574 580 575 671 565
London Electric Wire Co- Lotus Radio Lyons, Claude, Ltd.  Marconiphone Co., Ltd. M.K. Electric, Ltd. Millard Wireless Service Mullitione Electric, Ltd. Oldham & Sons, Ltd. Osborn, Chas.  Partridge & Mee. Ltd. Parker-Wood & Co. Petrirs, Ltd. Peto-Scott, Ltd. Philos Radio & Televisio Philomel Radio Equipm Pickett Ero. Picto, Ltd. Potalogue Radio Fye Radio	M Corpo ent Co.	atd.	a of G.B	574,	560 er ii 563 570 561 558 557 562 643 578 642 675 646 661 574 580 575 671 565
London Electric Wire Co- Lotus Radio Lyons, Claude, Ltd.  Marconiphone Co., Ltd. M.K. Electric, Ltd. Millard Wireless Service Mullitione Electric, Ltd. Oldham & Sons, Ltd. Osborn, Chas.  Partridge & Mee. Ltd. Parker-Wood & Co. Petrirs, Ltd. Peto-Scott, Ltd. Philos Radio & Televisio Philomel Radio Equipm Pickett Ero. Picto, Ltd. Potalogue Radio Fye Radio	M Corpo ent Co.	atd.	a of G.B	574,	560 er ii 563 570 561 558 557 562 643 578 642 675 646 661 574 580 575 671 565
London Electric Wire Co. Lotus Radio Lyons, Claude, Ltd.  Marconiphone Co., Ltd. M.K. Electric, Ltd. Millard Wireless Servec Mullitione Electric, Ltd. Oldham & Sons, Ltd. Osborn, Chas.  Partridge & Mee, Ltd. Parker-Wood & Co. Peririx, Ltd. Petor-Scott, Ltd. Portadyne Radio Equipm Pickett Bros. Pilcon Ltd. Portadyne Radio Pye Radio Radio Instruments, Ltd. Radio Instruments, Ltd. Radio Resistor Co., Regentone, Ltd. Reproducers & Amplifit Rotax, Ltd.	M Corps	atd.	a of G.B	574.	560 er il 563 570 561 558 557 562 642 675 661 586 642 675 665 665 665 665 665 665 665 665 665
London Electric Wire Co- Lotus Radio Lyons, Claude, Ltd.  Marconiphone Co., Ltd. M.K. Electric, Ltd.  Millard Wireless Service Multitione Electric, Ltd.  Oldham & Sons, Ltd. Osborn, Chas.  Partridge & Mee, Ltd. Parker-Wood & Co. Pertirg, Ltd. Peto-Scott, Ltd. Peto-Scott, Ltd. Philos Radio & Televisio Philomel Radio & Televisio Philomel Radio & Televisio Phickett Bro. Pickett Bro. Pickett Bro. Pickett Bro. Pickett Bro. Radio Instruments, Ltd. Radio Resistor Co. Ragentone, Ltd. Reproducers & Amplih Rotax, Ltd.	M Corps	atd.	a of G.B	574.	560 er il 563 570 561 558 557 562 642 675 661 586 642 675 665 665 665 665 665 665 665 665 665
London Electric Wire Co- Lotus Radio Lyons, Claude, Ltd.  Marconiphone Co., Ltd. M.K. Electric, Ltd.  Millard Wireless Service Multitione Electric, Ltd.  Oldham & Sons, Ltd. Osborn, Chas.  Partridge & Mee, Ltd. Parker-Wood & Co. Pertirg, Ltd. Peto-Scott, Ltd. Peto-Scott, Ltd. Philos Radio & Televisio Philomel Radio & Televisio Philomel Radio & Televisio Phickett Bro. Pickett Bro. Pickett Bro. Pickett Bro. Pickett Bro. Radio Instruments, Ltd. Radio Resistor Co. Ragentone, Ltd. Reproducers & Amplih Rotax, Ltd.	M Corps	atd.	a of G.B	574.	560 er il 563 570 561 558 557 562 642 675 661 586 642 675 665 665 665 665 665 665 665 665 665
London Electric Wire Co- Lotus Radio Lyons, Claude, Ltd.  Marconiphone Co., Ltd. M.K. Electric, Ltd.  Millard Wireless Service Multitione Electric, Ltd.  Oldham & Sons, Ltd. Osborn, Chas.  Partridge & Mee, Ltd. Parker-Wood & Co. Pertirg, Ltd. Peto-Scott, Ltd. Peto-Scott, Ltd. Philos Radio & Televisio Philomel Radio & Televisio Philomel Radio & Televisio Phickett Bro. Pickett Bro. Pickett Bro. Pickett Bro. Pickett Bro. Radio Instruments, Ltd. Radio Resistor Co. Ragentone, Ltd. Reproducers & Amplih Rotax, Ltd.	M Corps	atd.	a of G.B	574.	560 er il 563 570 561 558 557 562 642 675 661 586 642 675 665 665 665 665 665 665 665 665 665
London Electric Wire Co- Lotus Radio Lyons, Claude, Ltd.  Marconiphone Co., Ltd. M.K. Electric, Ltd.  Millard Wireless Service Multitione Electric, Ltd.  Oldham & Sons, Ltd. Osborn, Chas.  Partridge & Mee, Ltd. Parker-Wood & Co. Pertirg, Ltd. Peto-Scott, Ltd. Peto-Scott, Ltd. Philos Radio & Televisio Philomel Radio & Televisio Philomel Radio & Televisio Phickett Bro. Pickett Bro. Pickett Bro. Pickett Bro. Pickett Bro. Radio Instruments, Ltd. Radio Resistor Co. Ragentone, Ltd. Reproducers & Amplih Rotax, Ltd.	M  Co., I  O  n Corny  R  R  Cables  S  Cables	atd.		574,	560 563 570 561 558 557 562 643 578 642 675 661 580 677 864 661 680 681 683 683 684 684 684 684 684 684 684 684 684 684
London Electric Wire Co- Lotus Radio Lyons, Claude, Ltd.  Marconiphone Co., Ltd. M.K. Electric, Ltd.  Millard Wireless Service Multitione Electric, Ltd.  Oldham & Sons, Ltd. Osborn, Chas.  Partridge & Mee, Ltd. Parker-Wood & Co. Pertirg, Ltd. Peto-Scott, Ltd. Peto-Scott, Ltd. Philos Radio & Televisio Philomel Radio & Televisio Philomel Radio & Televisio Phickett Bro. Pickett Bro. Pickett Bro. Pickett Bro. Pickett Bro. Radio Instruments, Ltd. Radio Resistor Co. Ragentone, Ltd. Reproducers & Amplih Rotax, Ltd.	M  Co., I  O  n Corny  R  R  Cables  S  Cables	atd.		574,	560 563 570 561 558 557 562 643 578 642 675 661 580 677 864 661 680 681 683 683 684 684 684 684 684 684 684 684 684 684
London Electric Wire Co- Lotus Radio Lyons, Claude, Ltd.  Marconiphone Co., Ltd. M.K. Electric, Ltd.  Millard Wireless Service Multitione Electric, Ltd.  Oldham & Sons, Ltd. Osborn, Chas.  Partridge & Mee, Ltd. Parker-Wood & Co. Pertirg, Ltd. Peto-Scott, Ltd. Peto-Scott, Ltd. Philos Radio & Televisio Philomel Radio & Televisio Philomel Radio & Televisio Phickett Bro. Pickett Bro. Pickett Bro. Pickett Bro. Pickett Bro. Radio Instruments, Ltd. Radio Resistor Co. Ragentone, Ltd. Reproducers & Amplih Rotax, Ltd.	M  Co., I  O  n Corny  R  R  Cables  S  Cables	atd.		574,	560 563 570 561 558 557 562 643 578 642 675 661 580 677 864 661 680 681 683 683 684 684 684 684 684 684 684 684 684 684
London Electric Wire Co- Lotus Radio Lyons, Claude, Ltd.  Marconiphone Co., Ltd. M.K. Electric, Ltd.  Millard Wireless Service Multitione Electric, Ltd.  Oldham & Sons, Ltd. Osborn, Chas.  Partridge & Mee, Ltd. Parker-Wood & Co. Pertirg, Ltd. Peto-Scott, Ltd. Peto-Scott, Ltd. Philos Radio & Televisio Philomel Radio & Televisio Philomel Radio & Televisio Phickett Bro. Pickett Bro. Pickett Bro. Pickett Bro. Pickett Bro. Radio Instruments, Ltd. Radio Resistor Co. Ragentone, Ltd. Reproducers & Amplih Rotax, Ltd.	M  Co., I  O  n Corny  R  R  Cables  S  Cables	atd.		574,	560 563 570 561 558 557 562 643 578 642 675 661 580 677 864 661 680 681 683 683 684 684 684 684 684 684 684 684 684 684
London Electric Wire Co- Lotus Radio Lyons, Claude, Ltd.  Marconiphone Co., Ltd. M.K. Electric, Ltd.  Millard Wireless Service Multitione Electric, Ltd.  Oldham & Sons, Ltd. Osborn, Chas.  Partridge & Mee, Ltd. Parker-Wood & Co. Pertirg, Ltd. Peto-Scott, Ltd. Peto-Scott, Ltd. Philos Radio & Televisio Philomel Radio & Televisio Philomel Radio & Televisio Phickett Bro. Pickett Bro. Pickett Bro. Pickett Bro. Pickett Bro. Radio Instruments, Ltd. Radio Resistor Co. Ragentone, Ltd. Reproducers & Amplih Rotax, Ltd.	M  Co., I  O  n Corny  R  R  Cables  S  Cables	atd.		574,	560 563 570 561 558 557 562 643 578 642 675 661 580 677 864 661 680 681 683 683 684 684 684 684 684 684 684 684 684 684
London Electric Wire Co- Lotus Radio Lyons, Claude, Ltd.  Marconiphone Co., Ltd. M.K. Electric, Ltd.  Millard Wireless Service Multitione Electric, Ltd.  Oldham & Sons, Ltd. Osborn, Chas.  Partridge & Mee, Ltd. Parker-Wood & Co. Pertirg, Ltd. Peto-Scott, Ltd. Peto-Scott, Ltd. Philos Radio & Televisio Philomel Radio & Televisio Philomel Radio & Televisio Phickett Bro. Pickett Bro. Pickett Bro. Pickett Bro. Pickett Bro. Radio Instruments, Ltd. Radio Resistor Co. Ragentone, Ltd. Reproducers & Amplih Rotax, Ltd.	M	ration		574,	560 563 570 563 570 568 558 558 557 562 643 578 644 660 675 671 671 672 673 674 674 675 674 675 675 675 675 675 675 675 677 673 673 673 673 673 673 673 673 673
London Electric Wire Co- Lotus Radio Lyons, Claude, Ltd.  Marconiphone Co., Ltd. M.K. Electric, Ltd.  Millard Wireless Service Multitione Electric, Ltd.  Oldham & Sons, Ltd. Osborn, Chas.  Partridge & Mee, Ltd. Parker-Wood & Co. Pertirg, Ltd. Peto-Scott, Ltd. Peto-Scott, Ltd. Philos Radio & Televisio Philomel Radio & Televisio Philomel Radio & Televisio Phickett Bro. Pickett Bro. Pickett Bro. Pickett Bro. Pickett Bro. Radio Instruments, Ltd. Radio Resistor Co. Ragentone, Ltd. Reproducers & Amplih Rotax, Ltd.	M	ration		574,	560 563 570 563 570 561 558 558 557 562 672 661 661 662 661 662 661 662 661 662 663 664 663 664 664 664 664 665 664 665 665 665 665
London Electric Wire Co- Lotus Radio Lyons, Claude, Ltd.  Marconiphone Co., Ltd. M.K. Electric, Ltd.  Millard Wireless Service Multitione Electric, Ltd.  Oldham & Sons, Ltd. Osborn, Chas.  Partridge & Mee, Ltd. Parker-Wood & Co. Pertirg, Ltd. Peto-Scott, Ltd. Peto-Scott, Ltd. Philos Radio & Televisio Philomel Radio & Televisio Philomel Radio & Televisio Phickett Bro. Pickett Bro. Pickett Bro. Pickett Bro. Pickett Bro. Radio Instruments, Ltd. Radio Resistor Co. Ragentone, Ltd. Reproducers & Amplih Rotax, Ltd.	M Co., I O P P Cables Cables T Lt.l. U U V	atd.		574,	560 563 570 563 570 561 558 558 557 562 672 661 661 662 661 662 661 662 661 662 663 664 663 664 664 664 664 665 664 665 665 665 665
London Electric Wire Co- Lotus Radio Lyons, Claude, Ltd.  Marconiphone Co., Ltd. M.K. Electric, Ltd.  Millard Wireless Service Multitione Electric, Ltd.  Oldham & Sons, Ltd. Osborn, Chas.  Partridge & Mee, Ltd. Parker-Wood & Co. Pertirg, Ltd. Peto-Scott, Ltd. Peto-Scott, Ltd. Philos Radio & Televisio Philomel Radio & Televisio Philomel Radio & Televisio Phickett Bro. Pickett Bro. Pickett Bro. Pickett Bro. Pickett Bro. Radio Instruments, Ltd. Radio Resistor Co. Ragentone, Ltd. Reproducers & Amplih Rotax, Ltd.	M Co., 1 P	atd.		574.	560 563 570 563 570 561 558 557 562 643 578 644 649 649 649 650 661 677 671 672 673 674 673 674 673 675 673 674 673 673 673 673 673 673 673 673 673 673
London Electric Wire Co- Lotus Radio Lyons, Claude, Ltd.  Marconiphone Co., Ltd. M.K. Electric, Ltd.  Millard Wireless Service Multitione Electric, Ltd.  Oldham & Sons, Ltd. Osborn, Chas.  Partridge & Mee, Ltd. Parker-Wood & Co. Pertirg, Ltd. Peto-Scott, Ltd. Peto-Scott, Ltd. Philos Radio & Televisio Philomel Radio & Televisio Philomel Radio & Televisio Phickett Bro. Pickett Bro. Pickett Bro. Pickett Bro. Pickett Bro. Radio Instruments, Ltd. Radio Resistor Co. Ragentone, Ltd. Reproducers & Amplih Rotax, Ltd.	M Co., 1 P	atd.		574.	560 563 570 563 570 561 558 557 562 643 578 644 649 649 649 650 661 677 671 672 673 674 673 674 673 675 673 674 673 673 673 673 673 673 673 673 673 673
London Electric Wire Co- Lotus Radio Lyons, Claude, Ltd.  Marconiphone Co., Ltd. M.K. Electric, Ltd.  Millard Wireless Service Multitione Electric, Ltd.  Oldham & Sons, Ltd. Osborn, Chas.  Partridge & Mee, Ltd. Parker-Wood & Co. Pertirg, Ltd. Peto-Scott, Ltd. Peto-Scott, Ltd. Philos Radio & Televisio Philomel Radio & Televisio Philomel Radio & Televisio Phickett Bro. Pickett Bro. Pickett Bro. Pickett Bro. Pickett Bro. Radio Instruments, Ltd. Radio Resistor Co. Ragentone, Ltd. Reproducers & Amplih Rotax, Ltd.	M Co., 1 P	atd.		574.	560 563 570 563 570 561 558 557 562 643 578 644 649 649 649 650 661 677 671 672 673 674 673 674 673 675 673 674 673 673 673 673 673 673 673 673 673 673
London Electric Wire Co- Lotus Radio Lyons, Claude, Ltd.  Marconiphone Co., Ltd. M.K. Electric, Ltd.  Millard Wireless Service Multitione Electric, Ltd.  Oldham & Sons, Ltd. Osborn, Chas.  Partridge & Mee, Ltd. Parker-Wood & Co. Pertirg, Ltd. Peto-Scott, Ltd. Peto-Scott, Ltd. Philos Radio & Televisio Philomel Radio & Televisio Philomel Radio & Televisio Phickett Bro. Pickett Bro. Pickett Bro. Pickett Bro. Pickett Bro. Radio Instruments, Ltd. Radio Resistor Co. Ragentone, Ltd. Reproducers & Amplih Rotax, Ltd.	M Co., 1 P	atd.		574.	560 563 570 563 570 561 558 557 562 643 578 644 649 649 649 650 661 677 671 672 673 674 673 674 673 675 673 674 673 673 673 673 673 673 673 673 673 673
London Electric Wire Co. Lotus Radio Lyons, Claude, Ltd.  Marconiphone Co., Ltd. M.K. Electric, Ltd. Millard Wireless Servec Mullitrone Electric, Ltd.  Oldham & Sons, Ltd. Osborn, Chas.  Partridke & Mee, Ltd. Parker-Wood & Co. Pertrix, Ltd. Parker-Wood & Co. Pertrix, Ltd. Portadyne Radio Pye Radio Pye Radio Pye Radio Radio Instruments, Ltd. Radio Resistor Co. Regentone, Ltd. Reproducers & Amplification Register Services Siemens Fros. Simpson's Electricals, I Stratton & Co., Ltd. Taylor, A. Telsen Electric Co. Telegraph Condenser Co. Telegraph Condenser Co. Telegraph Condenser Co. Tenewell Univolt Electric Ltd.  Varley	M Co., 1 P	atd.		574.	560 563 570 563 570 561 558 557 562 643 578 644 649 649 649 650 661 677 671 672 673 674 673 674 673 675 673 674 673 673 673 673 673 673 673 673 673 673

# You need a Modern Set to enjoy Modern Programmes

# BLUE SPOT

**Battery Operated** FOUR

HE modern Blue Spot is the complete answer to the listeners' question -"What's the use of getting stations by the dozen if you can only hear a few of them really well enough to enjoy the full programmes?"

The modern Blue Spot Receivers not only pick out the best programmes in Europe, they also shut off each one from all possibility of interference and consistently maintain a clarity of reproduction as good as that of your local station.

Such is the standard of performance offered exclusively by Blue Spot. It opens up a new world of pleasure to listeners. It gives a new meaning and point to foreign listening. For the first time the stations of Europe "received" are raised from the level of "that's Madrid, here's Rome" to the level of really entertaining programmes which can be enjoyed to the full because they can be heard to perfection. It is truly said: "Buy a modern Blue Spot and you will get the full value of the programmes."

K252-Table Model in walnut, as illustrated, 12 gns.

R336P-Pedestal Model in walnut with Pentode Valve and Output Filter, £17. 8s. 6d.

Send for Catalogue W.M.23.R. giving full particulars of Blue Spot Battery-operated Four-Valve Receivers and also the famous All-Mains Five-Valve Receivers.





# The Most Modern of All

# STUDY THESE SPECIAL FEATURES

- 1. Four latest type valves 2 Variable MU Screened Grid, Non Microphonic Detector, Power or Pentode Output.
- 2. Astonishing Selectivity.
- Simplicity of operationsingle knob tuning.
- 4. On off, medium and long 8. Walnut Cabinets.
- wave, and pick-up control on one switch.
- 5. Stations calibrated in wavelengths-important ones named.
- 6. Blue Spot Speakers.
- 7. Notable saving in A.T. battery consumption.

# -AND DON'T FORGET THESE SPEAKERS

### 100D

This very beautiful oak speaker has the famous 100U movement which experts are agreed is the equal of all but the very highest quality moving coils. It can be used with battery or all-mains sets, and even when Pentode Valves are employed no matching transformer is needed.

Price 52/6

Price 52/6

100U—the unit mounted to chassis, as used in 100D—costs only 32/6.



32.PM The dignity

and Leauty of this cabinet is such that it atvourable at-

tention at once. The movement is the remarkable Blue Spot 99 P.M. No other moving-coil speaker can compare with it for freshness and fidelity of re-production. It is the wonder of the industry. Frice £7/6

99 P.M. chassis only. Price 50/6.

# THE BRITISH BLUE SPOT COMPANY LTD.

BLUE SPOT HOUSE, 94/96 ROSOMAN ST., ROSEBERY AVE., LONDON, E.C.I Telephone: Clerkenwell 3570. Telegrams: "Bluospoi, Isling, London"

Distributors for Northern England, Scotland and Wales: H. C. RAWSON (Sheffield and London), Ltd., 100 London Road, Sheffield; 22 St. Mary's Parsonage, Manchester; 44-46 High Bridge, Newcastle; 37, 38, 39 Clyde Place, Glasgow.

# "Take it from me"

# STONE •

I have been an obstinate critic of radio and electrical reproduction up till now, but Olympia this year was an eye-opener to me when I was giving recitals on the new Columbia Radiograms.

Take my word for it the Columbia models are the last word—and the first choice.







MODEL 620. "Radiograph Four." Sinpiffed tuning with scale calibrated in wavelengths. Field-excited moving coil speaker. COLUMBIA CRADLE CHASSIS. Walnut Cabinet, Marconi Valves Standard

32 gns.

NAME

y Picase send me a free Magazine Catalogue of the 15 Columbia Models (£4.7.6 to 90 Gns.) + Please send me free a copy of Christopher, Stone's benk'at.

y cross out if not required.

ADDRESS

Cut this out and post it in unsealed envelope bearing 1d. stamp to Columbia, 98 108 Clerkenwell Road, London, E.C.1.