

Ferrodor Paint FOR IRON Double the covering GRIFFITHS BROS. FOR LEAD BERMONDSEY, SE 16

SULLIVAN INSTRUMENTS

Sullivan "Universal" Galvanometers and Shunts for Land and Sea Use. SULLIVAN TELEPHONE RECEIVERS

Fast Speed Wheatstone Automatic Transmitters and Receivers, guaranteed at 400 words per minute, and Wheatstone Apparatus generally. Precision and Standard Measuring Equipments for D.C. and A.C. (high frequency) determinations, Condensers of Low Power Factor, etc.

H. W. SULLIVAN

WINCHESTER HOUSE, LONDON, E.C., ENGLAND. Works: LIVERPOOL HOUSE, MIDDLESEX ST., LONDON, E.C.

Telegrams; "Deadbeat, London."

Telephone Office: 3518 London Wall.

Silk and Cotton Covered H.C. Copper Wire, Resistance Wires, Fuse Wire, Binding Wires, Chargool Iron Core Wire. Ashestas ORMISTON & SONS, 79, Clerkenwell Road, London, E.C. 1. Covered Wire.

(P. J. ORMISTON & P. H. O MISTON.) MISTON.)

and Twisted Wires, Bare

Copper Strand & Flexibles of any Construction, Wire

Ropes & Cords, down to the finest sizes, in Galvanized Steel, Phospher Bronze, etc.

NORMAN, SMEE & DODWELL

MANUFACTURERS OF HIGH-CLASS VARNISHES for Coach Builders and Decorators, Railway Carriage and Locomotive Builders, and Ship Builders. Special Insulating Varnishes for Electrical Purposes

Offices and Factory: MILES LANE, MITCHAM, SURREY.

THE BRITISH SCHOOL OF TELEGRAPHY, LTD., 179. Clapham Rd., London, S.W. 'Phone: BRIXTON 215.

EXPERT TRAINING FOR GENTLEMEN (15-25) IN INLAND, CABLE, & WIRELESS TELEGRAPHY.

THIS old-established and up-to-date School is recognised by the War Office. Admiralty, Wireless Telegraph and Cable Companies as a training centre for Operators for their Services.

GOOD APPOINTMENTS are open to our students as soon as qualified, the demand for Skilled Operators in all Services being greater than the supply.

SPECIAL COURSES for men desirous of entering the Royal Flying Corps, Royal Engineers, Royal Naval Reserve and Royal Naval Volunteer Reserve (Telegraph Sections).

SPEED PRACTICE for improvers daily and three nights weekly.


SPECIAL SHORT COURSE suitable for men wishing to obtain Government Certificate and enter the service of the Marconi Co.

At several recent Government Exams, all candidates obtained 1st Class Government Certificate.

No Branches or Postal Tuition. Fees moderate. Write for Prospectus. A. W. WARD (Manager).

E.C.C.

DYNAMOS,
MOTORS,
MOTOR-GENERATORS,
ROTARY CONVERTERS,
BOOSTERS, and
SWITCHGEAR.



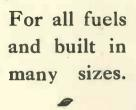
125 Kw. Singlephase to D.C. Induction Motor-Generator, 575 r.p.m.

THE ELECTRIC CONSTRUCTION CO., LTD.

HEAD OFFICE:

Dashwood House, 9, New Broad Street, LONDON, E.C.

Works: Bushbury, WOLVERHAMPTON.



ARDIER Works:

Wireless & Ship Lighting

FOR

NORRIS GARDNER

PATRICROFT LANCS.

87 Queen Victoria Street, London, E.C.4.

124 St. Vincent Street, Glasgow. Milburn House, Newcastle-on-Tyne. 66 Scottish Temperance Buildings, Belfast. 701-802 Tower Building, Liverpool.



CHAS. BAKER AND CO.'S STORES, LTD

LARGEST OUTFITTERS in LONDON

High-class Tailoring

AT MODERATE PRICES.

INDIAN, COLONIAL and FOREIGN OUTFITS.

Regulation Uniforms

Head Depot City Branch

271-274 HIGH HOLBORN 41, 43 LUDGATE HILL


137-140 TOTTENHAM COURT RD., 256 EDGWARE RD., &c.

"Magnet," Manchester, 7094 Central,

Orders, Cannon, London, 5370 City. OPENSHAW:

Manchester, England.

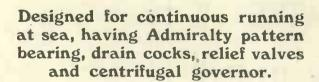
London, 49 Queen Victoria Street, E.C.



WIRELESS

and


LIGHTING



ALSO-

MOTOR GENERATORS AND PETROL DRIVEN DYNAMOS





PAXMAN "ECONOMIC"

Boilers are steam generators, which utilise to the utmost degree the heat from the fuel burnt.

DAVEY, PAXMAN & CO., LTD. COLCHESTER, & 78 Queen Victoria St., E.C.



WHITECROSS Co

WARRINGTON L

Manufacturers
of All Descriptions of

WIRE

and

WIRE ROPES



D. P.

STORAGE

BATTERIES

The D.P. Battery Co.

BAKEWELL DERBYSHIRE

No. 11 Victoria Street, WESTMINSTER, S.W.1.

INDEX TO ADVERTISERS.

					PAGE
Atlantic College of Wireless	& Cab	le Tel	egrar	рA	xiii
Baker & Co.'s Stores, Ltd.,	Charle	S		****	iv
British and Foreign Sailors'				404	xxi
British School of Telegraphy				***	2 Coyer
Daniman D		***			xvi
-	51.5				vii
	F++	•••	***		
	•••	***	***	•••	3 Cover
Chloride Electrical Storage	Co., L	td., Tl	ne	***-	xiii
City School of Wireless Tele		y, Lto	1.	***	xvii
Cleaver, F	***				xxii
Compagnie Française Ma	ritime	et		niale	de
Télégraphie sans Fil			***	***	
	1827	**7.	•••	***	
Crompton & Co., Ltd	*63	4000	500	0	
Davey, Paxman & Co., Ltd.	• • •	***	101	***	vi
D.P. Battery Co., Ltd., The					vi
Davis & Son (Derby), Ltd.,		4,0,5	,		xxiii
Davis & Timmins, Ltd.	4.0	7.	4,99	***	X
Communic Plantain Val					viii
Economic Electric Ltd. Electric Construction Co., L	T	•••	•••	•••	111
	ta., I		***	•••	
Electromotors Limited	*22	***	***		xxiii
Ellis, J. & H	35"	4.5	21		*** XX111
Fisher & Co., Ltd., Eden	•••	12.4	601		viii
Gamaje, A. W., L'd					xxii
Gardner, Locket & Hinton,		5	***		xxvi
Graham & Latham, Ltd.					iz, xxvi
Griffiths Bros. & Co	•••		***		1 Cover
	.444	fage	•••		
Halliday, F. C	***	,		***	xviii
Harveys'		•••	45.4		xiv
Henley's Telegraph Works	Co., L	td., V	/. T.	***	xili
Johnson & Phillips, Ltd.	•••		***		~ · ′ x
Liverpool Victoria Legal Fr				 h.o.	xxvi
London Telegraph Training	Cone	ge, Lt	a., 1	пе	XVIII
Mackie & Co., W	***	•••	***	***	xxiv
Marconi Wireless Telegraph			of An	nerica	X X V
Miller, Rayner & Haysom, I	_td.			***	XV
Nalder Bros. & Thompson,	Ltd.			***	3 Cover
Norman, Smee & Dodwell					2 Cover
Norris, Henty & Gardner, L		•••	***		iv
North British & Mercantile				***	xv
North-Eastern Schools of W					xvi
Officine Elettro-Meccaniche					X
Ormiston & Sons, P	• • •	· •••	***	***	2 Cover
Paterson, Ltd., J. & M.	4.75				vi, xvi
Paul, Robert W	5	***	19.9		xxvi
Pelman Institute, The				***	xi
Pinchin, Johnson & Co., Ltd		***		•••	xxiii
•					
Self & Son see				***	xii
	•••	••• ,	•	•••	xix
Simmonds Bros., Ltd	•••	••••		•••	xix 3 Cover
Simmonds Bros., Ltd Simplex Conduits, Ltd.	•••	••• ,	•	•••	xix 3 Cover xiii
Simmonds Bros., Ltd Simplex Conduits, Ltd Sloan, L. G., Ltd	•••	•••		•••	ziz 3 Cover xiii viii
Simmonds Bros., Ltd Simplex Conduits, Ltd., Sloan, L. G., Ltd Snewin & Sons, Ltd., C. B.	 N.	•••			xix 3 Cover xiii viii, xxiii
Simmonds Bros., Ltd Simplex Conduits, Ltd Sloan, L. G., Ltd Snewin & Sons, Ltd., C. B. South Wales Wireless Colle	N.	d.			xix 3 Cover xiii xiii xxiii
Simmonds Bros., Ltd Simplex Conduits, Ltd Sloan, L. G., Ltd Snewin & Sons, Ltd., C. B. South Wales Wireless Colle Sullivan, H. W	N.	•••			3 Cover xiii xiii xv
Simmonds Bros., Ltd Simplex Conduits, Ltd Sloan, L. G., Ltd Snewin & Sons, Ltd., C. B. South Wales Wireless Colle	N.	d.			xix 3 Cover xiii xiii xxiii
Simmonds Bros., Ltd Simplex Conduits, Ltd Sloan, L. G., Ltd Snewin & Sons, Ltd., C. B. South Wales Wireless Colle Sullivan, H. W	N. ege. Li	d.			3 Cover xiii xiii xv
Simmonds Bros., Ltd Simplex Conduits, Ltd Sloan, L. G., Ltd Snewin & Sons. Ltd., C. B. South Wales Wireless Colle Sullivan, H. W Syren & Shipping, Ltd. University Engineering Coll	N. ege, Lu	d.		•••	xix 3 Cover xiii viii, xxlii xv 2 Cover xxv xii
Simmonds Bros., Ltd Simplex Conduits, Ltd Sloan, L. G., Ltd Snewin & Sons, Ltd., C. B. South Wales Wireless Colle Sullivan, H. W Syren & Shipping, Ltd. University Engineering Coll Weston Electrical Instrume	N. ege, Lt	d.			xix 3 Cover xiii yiii, xxiii xv 2 Cover xxv xii xix
Simmonds Bros., Ltd Simplex Conduits, Ltd Sloan, L. G., Ltd Snewin & Sons, Ltd., C. B. South Wales Wireless Colle Sullivan, H. W Syren & Shipping, Ltd. University Engineering Coll Weston Electrical Instrume Whitecross Co., Ltd., The-	N. ege, Li	d.			xix 3 Cover xiii xiii xxiii xv 2 Cover xxv xii xix
Simmonds Bros., Ltd Simplex Conduits, Ltd Sloan, L. G., Ltd Snewin & Sons, Ltd., C. B. South Wales Wireless Colle Sullivan, H. W Syren & Shipping, Ltd. University Engineering Coll Weston Electrical Instrume Whiteeross Co., Ltd., The Widnes Foundry	N. ege, Lt	d.			3 Cover xiii xiii xxiii xvi 2 Cover xxv xii xix 4 Cover
Simmonds Bros., Ltd Simplex Conduits, Ltd Sloan, L. G., Ltd Snewin & Sons. Ltd., C. B. South Wales Wireless Colle Sullivan, H. W Syren & Shipping, Ltd. University Engineering Coll Weston Electrical Instrume Whiteoross Co., Ltd., The- Widnes Foundry Willoox & Co., Ltd., W. H.	N. ege, Li	d.			3 Cover xiii viii xviii xviii xviii xviii xv xviii xv xviii xvi xviii xviii xviiii xviiii xviiii xviiiii xviiiiiiiiii
Simmonds Bros., Ltd Simplex Conduits, Ltd Sloan, L. G., Ltd Snewin & Sons, Ltd., C. B. South Wales Wireless Colle Sullivan, H. W Syren & Shipping, Ltd. University Engineering Coll Weston Electrical Instrume Whiteeross Co., Ltd., The Widnes Foundry	N. ege, Li	d.			3 Cover xiii xiii xxiii xvi 2 Cover xxv xii xix 4 Cover

THE 1918 BURBERRY

A New Service Weatherproof

combines the most distinctive qualities of a Burberry Safeguard, and is made from materials which, unlike rubber or oilskin, ventilate naturally, and are healthful in all temperatures. Its design is an ideal combination of smartness and comfort.



As supplied to His Majesty the King.

During the War, Officers' Burberry Weatherproofs

CLEANED and RE-PROOFED

FREE OF CHARGE.

BURBERRYSLONDON, S.W.1 8 & 10 BD. MALESHERBES PARIS; also AGENTS



THIS little lever fills it!

Waterman's (Ideal) Fountain Pen

A Wireless Operator writes:

"It is always to be found by my side in my Wireless Cabinet; in fact, my 'Waterman' is as much on Active Service as I am myself, and to part with it would be like losing an old shipmate. I always recommend Waterman's Ideals to my fellow Wireless Operators and to anyone who needs a perfect writing instrument."

Styles specially recommended for Active Service, being extra strong and large: No. 14 P.S.F. (Self-Filler), 20/-; Patent Clip Cap, 1/- extra; No. 14 S (Safety), 20/-. Of Stationers and Jewellers. Booklet free from

L. G. SLOAN, Ltd., The Pen Corner, Kingsway, London, W.C.2.

The "RAVEN" Stylograph

A perfect writing Instrument, ready for use; easy flowing, requires no adjustment, and has a large capacity for ink. Length, in use, $4\frac{1}{2}$ "

EDEN FISHER & CO., LTD.

Wholesale and Export Stationers and Printers, 495, 96. & 97 FENCHURCH STREET, LONDON, E.C.

Owing to the restriction of supplies we may not te able to send above make in response to all orders, in which case a pen of equal value and make will be substituted

Complete with Filler, by Registered Post, to any part of the World,

4/6

CRYSTAL CUPS. INDUCTCONTROL OF THE CONTROL OF THE

With which is incorporated "The Marconigraph."

WIRELESS TELEGRAPHY AND TELEPHONY MAGAZINE DEVOTED TO

Registered at the G.P.O. for transmission by Magazine Post to Canada.

SUBSCRIPTION RATES.--United Kingdom and British Empire (outside North America), 12s. per annum, post free: United States, Canada, and Newfoundland, \$3.00 per annum, post free; and Europe, frs. 15 per annum, post free.

Single copies, 10d, each, or post free is. id.

Articles submitted for acceptance by the Editor (which will be paid for on publication) should be addressed to Marconi House, Strand, London, W.C.

Telegraphic Address: "Expanse, Estrand, London." Tel. No.: City 8710 (10 lines).

CONTENTS. CENEDAL

		OLIVI	21/17/1						0	
										PAGE
How the Skipper was Converted. By	y W.	D. Owe	en							69
Personality and Biography. Dr. Nice	olaas	Kooma	ans					7 +		76
			5.0			10. 4				88
Wireless Telegraphy in the War	• 7	± 0,00		7 +			H -19	6'-6		90
How to Become a Wireless Engineer				. 1	* *					94
Maritime Wireless Telegraphy		2 .	~ *	84				. ,.		98
New Wireless Companies	Y z	• 1	m or not	• ~	* 91					102
Correspondence	6 0,									103
Among the Operators	. ,	re All	-r.y.		ed eq					110
Imperial Wireless Chain Litigation				,e .	45	. 50	wit +			113
Library Table				***	2.50					123
Marconi Companies' Benevolent Fund	l Ann	ual Me	eting		1.90	4. 4	5.4			126
Personal Notes				, ~	n, w	5.0				127
Company Notes					4.4		• 7		4	128
		TECH	NICA	L						
The Evolution of the Thermionic Val-	ve (II	I). By	R. L.	Smith	h-Rose.	B.Sc.	etc.			78
	,									85
									10	101-0
Some Curves and Nomograms for Wi										104
To show although Audit 1.									**	117
0 1:										131
~										,
	MI	SCELL	ANE	DUS.						
4										
American Naval Radio Operators in	I rain	ing			: *					99
		••,			4.1					116
ĕ	٠,	• •			٠.					122
Institute of Radio Engineers			• •	***				٠.	# - 0	126
"Cobweb" Wire Trouble in Argentin	1a									,130

Attain Proficiency byPractising in your SPARE TIME.

Our List of SIGNALLING INSTRUCTIONAL INSTRUMENTS

Will be sent free to all applicants.

Write to-day asking for List YS2. GRAHAM & LATHAM, LIMITED, 104, VICTORIA STREET, LONDON, S.W.1.

GRATHAM INSTRUMENTS will enable you to attain SPEED and **PROFICIENCY**

JOHNSON & PHILLIPS LO

CHARLTON, LONDON, S.E.

MAKE A SPECIALITY OF

SWITCHBOARDS

HIGH FREQUENCY
FOR
WIRELESS TELEGRAPH
INSTALLATIONS

TRANSFORMERS
HOT WIRE AMMETERS
FREQUENCY METERS

Officine Elettro-Meccaniche

SOCIETA ANONIMA £4,000,000 interamente versato


RIVAROLO LIGURE (ITALY)

WATER POWER TURBINES
PELTON WHEELS :: REGULATORS

PUMPING MACHINERY

of all types and for every service

ELECTRIC MOTORS



KINDLY SEND US YOUR ENQUIRIES.
Full Illustrated Catalogues and particulars on application.



COMPAGNIE FRANCAISE MARITIME ET COLONIALE de TÉLÉGRAPHIE : SANS FIL :

Siège Social: 35, Boulevard des Capucines

Ateliers: 32, Rue de la Briche, St. Denis

Construction, installation et exploitation de stations de télégraphie sans fil. Au premier Novembre, 1913, 80 stations de bord en exploitation.

Transmission et réception des radiotélégrammes à bord des paquebots — S'adresser au télégraphiste du bord. S'adresser au Siège de la Compagnie, 35 Boulevard des Capuoines, à Paris.

des Capuoines, à Paris.

1º—Pour la transmission des

radiotélégrammes à destination des paquebots en mer. 2°—Pour la transmission par télégraphie sans fil (voie Marconi) des télégrammes à destination des Etats-Unis et

du Canada.
3°—Et pour tous renseignements.



WIRELESS - WORLD -

Volume VI.

No. 62.

MAY, 1918.



Reminiscences of an Operator

By W. D. OWEN

How the Skipper was Converted

From the very beginning the skipper made it perfectly plain to me that he resented the introduction of wireless telegraphy on his boat. Had he not spent forty years of his life on ships without it, and never been inconvenienced by its absence? Had he not sailed the Seven Seas and helped to make Britain's prestige what it was before wireless was invented? He considered it "darned impertinence" on the part of foreign Governments to "require apparatus and operators for radio communication" on British vessels that honoured their seaports by calling at them. Moreover he strongly objected to having a "passenger" on his articles for the sake of a few paltry signals, when all his officers were skilled in the use of flags, Morselamp, semaphore, and so on ad nauseam.

It may have been due to the latent conservatism of a sailor past middle age, or perhaps it was just a case of mental inertia, but the fact remained—I and my gear were not wanted. This, of course, was before the *Titanic* disaster had wiped out all such prejudices and demonstrated the advantages of wireless telegraphy

beyond all possibility of dispute. In pre-*Titanic* days shipowners were inclined to regard wireless as an unproductive expense, and skippers looked upon it with suspicion because it was probably the one thing on board that they knew nothing of. But Uncle Sam's laws must be obeyed by those who use his ports, particularly when \$5,000 is the penalty for default. So, as the lesser of two evils, I was permitted to remain.

The officers took their cue from the skipper and froze me out. The engineers might have taken kindly to me but for the fact that I used their "juice" and could demand to have the dynamo started up if required for wireless purposes. The idea of generating electricity for some other bounder to use was all the more distasteful because the bounder in question did not know the difference between a thrust-block and a spragging-iron, but probably knew more about their own dynamos than they did themselves.

So by the time we got round to "Gib" I was heartily sick of my own company, and would have kissed the bo'sun's mate if he'd spoken a kind word, but even he regarded me as "one of the blinking gold-lace brigade."


I amused myself by watching the scenery when there was any, and, failing that, by hanging over the bows and watching the flying-fish dispersing in all directions.

Driven to the seclusion of my cabin one day by a sharp shower, I found a decrepit copy of Haeckel's "Riddle of the Universe" stuffed into a ventilator to keep the draught out. The fact that I essayed to read it, and eventually got quite interested, indicates the state of my mind at the time. I must confess that I skipped "embryonic development," "psychic gradations," and "phylogeny of the soul," and had struck some really clever stuff about matter and ether. In my circumstances no wireless enthusiast would have resisted these pages.

While thus engaged I had my first visitor. It was the purser. He was a kindly soul, but there were other reasons for his visit, as I found out later. After a few banal generalities he picked up Haeckel and was visibly impressed. I poured silent blessings on to the head of the unknown owner of the book for the kudos he had bequeathed to me. I rather fancy that Haeckel saved me from certain vague unexpressed duties relating to the tallying of cargo and the copying of manifests. However, he told me in casual conversation as it were that the old man shied every time I got into his line of vision, and had said to him only that morning: "Can't you find that wireless chap something to do?"

Following up my advantage, I generously offered to "help him out" if he found himself "up against it," well knowing that he'd sooner die of overwork than ask me for help after that.

The s.s. Neuralgic was a pretty big cargo boat built on modern lines, with accommodation for a few passengers, who dined with the captain and officers in the saloon. Conversation was always brisk at the table, and covered every subject under the sun. So far they had totally ignored my presence, and did their talking past me, over me, and through me—a proceeding that interested me immensely, for it gave me the opportunity of discovering that the average man is a poor debater. My first few days at sea taught me that, although a few voyages might broaden a man's mind, a lifetime of it has just the opposite effect.



TYPHOON BAY, HONG KONG—THE CHINESE JUNKS' AND SAMPANS' REFUGE WHEN TYPHOON WARNING SIGNALS ARE DISPLAYED.

I was not at the captain's table, in fact I had my back to him, but his voice dominated the table talk. Curiously enough, wireless telegraphy was frequently mentioned one way and another, but I was not a party to these discussions, until one day the question of automatic calling-up apparatus was raised. A passenger had the temerity to question a statement to the effect that the wireless gear was useless unless "someone was glued to it all the time," and for the first time I was appealed to. Consciously or unconsciously the skipper had so worded his question as to constitute what was virtually an invitation to dig my own grave. "Suppose," said he, "the *Rheumatic* was within range and sent out distress signals in the middle of the night when you were in your bunk, would that box of tricks of yours enable me to render service?"

Momentarily I was nonplussed by the form of the question, and answered meekly enough that it would not. "What did I tell you?" he said, turning to the passenger. "It's just a fad, and nobody realises its limitations better than those who operate it."

"Excuse me, sir," I said, butting in, "but you based your argument on a supposition. Allow me to suppose that I was not in my bunk at the time, but was on duty, and the chances are in my favour, for I am never in my bunk more than seven hours out of the twenty-four; the story would have a very different ending, would it not?"

"Oh, I'm not saying it's altogether useless," he replied; "my contention is that its limitations are greatest in just those directions which offer the largest sphere of usefulness."

"But we haven't reached the zenith yet," I pointed out. "The story of wireless telegraphy is still in its opening chapters, and even now I make bold to say that there's not a single thing that you can do with your flags, semaphore, Morse-lamp and rockets that I can't do infinitely better with the wireless gear. The limitations to which you refer apply to your own signalling devices to at least the same extent, and I doubt if you'd care to sail without them."

The skipper seemed tickled by my spirited defence, and was by no means annoyed at being bested in argument; he merely said as a parting shot while folding up the serviette, "Very well, it's up to you to show us what you can do."

Some weeks afterwards I found that we had arrived in the typhoon region, and naturally the conversation frequently drifted to this topic. I heard many tall stories of the violence of these cyclonic storms peculiar to this part of the globe, and was firmly convinced that my leg was being pulled. So I remarked that I'd very much like to experience one, as it would give me something to write home about. The abuse I suffered convinced me that they were in earnest, and the typhoon as a topic of conversation was thereupon dropped.

The weather was champion, and we left Manila behind us, spent a few days in Hong Kong, and then headed for Kobé. I found Kohé a delightful place, and did not share the skipper's anxiety to get away, but the "autocrat of the saloon table" had his own way, and we were soon at sea again. Meanwhile a breeze had sprung up—a nasty jerky breeze that would almost take a door off its hinges one moment and fizzle out just as suddenly the next. The sea, too, had a peculiar motion, and the atmosphere was oppressive. These things were of no significance to me at the time, for this was my first voyage.

There was little wireless traffic about at the time. A Japanese station was busy with its monstrous code, and some U.S. Revenue cutters up north were exchanging signals. One of them made reference to a typhoon, and gave us some meteorological data, but it was addressed specifically to a certain ship, and it did not occur to me to mention the matter to the skipper. So, for a change of scenery, I went up on deck.

By this time the sea was running pretty high, and the horizon seemed perfectly inebriated. I found much interest in watching Dame Nature in a threatening mood, but I did not expect to see her lose her temper as she did. The motion of the ship became more and more accentuated, and the bo'sun got his men busy shifting all the loose tackle before any got lost overboard. And then the wind came! It howled and whistled and shrieked. At times the roar was like a prolonged explosion. Usually our boat had a slow roll, but she had now become quite frisky. Great waves broke over us and swished about from side to side. The weight of them was enormous; one of the port lifeboats crumpled up like matchwood. Every man on the ship got busy shifting or lashing down movables. We rolled about like skittles. One got his arm broken.

The captain ordered the bows to be brought round to the wind and rang down for half speed. Everybody was busy for a while—the officers in their respective departments, the engineers preparing for a busy night, crew battening down hatches, lashing tackle, etc., and the passengers all busy with urgent private affairs.

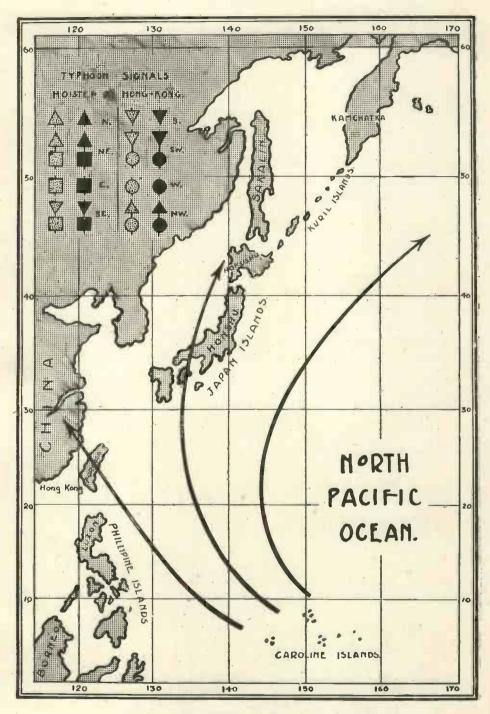


CHART SHOWING THE REGION AFFECTED BY THE TYPHOON.
POINT OF ORIGIN AND DIRECTION OF ITS TRAVEL.

My inexperience cost me rather a bad ducking, for one wave caught me and brought me to my knees. The water trickled out of my sleeves and trousers-legs, and the wind seemed determined to strip me of my clothes. So I moved round to the leeward.

Since we came round to the wind the motion of the vessel had altered. The roll from side to side was less marked, but she would duck her head and the propellers would come out of the water, then the racing of the engines would shake the whole boat. Once when she ducked the whole of the fo'castle-head disappeared in the water, and then rising again the water poured off like a miniature Niagara. The wind was so fierce that the crests of the waves were whipped off and driven before it with a force that made drops of water feel like leaden bullets.

One would see a mountain of water advancing, and watch it fall with a crash over the deck and deck-houses, pour through the alleyways to the scuppers. Number I hatch was stove in, and the mate fairly raved. In the cabins boots and shoes, stools and oddments swished about in the water.

I went to my cabin to send word ashore that the typhoon had struck us, but couldn't work as all the insulators were wet. The chief was alarmed at the sparking across the insulators and begged me to desist. So I shut up shop. For five solid hours were we submitted to this buffeting, and about half-past ten at night there was a lull. The wind vanished and the sea became reasonably calm, so we went to our bunks. But shortly before midnight it came on the starboard side with renewed vigour. The strain on the ship must have been tremendous. One could hear the bulkheads creaking, and through it all the great syren moaned as the wind tugged at the lanyard. Sleep was out of the question, for not only was the noise terrific but one had to hang on to the bunk or be pitched out.

Not until five o'clock in the morning did we run out of it, and then we settled down to a couple of hours' nap.

We had come clean through the centre of the typhoon!

It was a sore-headed and grumpy crowd that met at the breakfast table that morning, and the purser said to me: "Now you know what a typhoon's like I guess you won't be anxious for an encore." I agreed that I'd spent a restless night and had a marked objection to losing my beauty sleep, and mentioned incidentally that I'd intercepted a message about it the day before. "What?" he exploded, "you got a typhoon warning and kept it to yourself?" I nodded. "Well, if the old man ever gets to hear of it he'll make you feel like five cents in the dollar. You've missed the finest chance you're ever likely to get of showing him what you can do." Realising the significance of this remark, I felt at a discount right there, but I made a mental resolve to grab Mr. Opportunity by the forelock next time he came my way, and make him help me to redeem my slip. It was not until several weeks later, however, that I got another chance.

We were returning to the Orient after spending some time in ports on the Pacific coast of America and Canada, and once again the skipper found the barometer of more than usual interest. Apparently he had learnt something in the States, for he sent a quartermaster along with a message telling me to get a weather report from Choshi, in Japan. Although this was well beyond the normal range

of my set I was able to get a message through and copy the reply. This I sent to the skipper, who was now on the bridge. He sent it back, saying that it was no good, the particulars he wanted were not given. So I called up Choshi again, but th s time there was no reply; seemingly the operator had been struck deaf and dumb.

The second officer (who usually looks after meteorological matters) now came along and said the skipper was "cussing a treat." "For God's sake," he added, "get some more dope, or he'll bust his bellows." So I did my best to get through, but all to no purpose. While re-tuning my receiver I caught a feeble signal, and recognised my own call letters. It was the s.s. Sherbet. The operator had heard my efforts to get through to Choshi, and wanted to know what kind of weather we were having. I told him in unofficial parlance what I thought of it, and asked how things were his way. "It's hell with the lid off down here," he replied. "Get me an official weather report from your navigating officer and I'll do the same."

This cheered me up a bit, so I asked the second officer to "do the needful." After a brief interval the messages were exchanged, and, as luck would have it, I got all the skipper wanted, and more. The two references fitted together admirably, and clearly showed the skipper that we were on the track of a typhoon once again; so our course was altered accordingly. We managed to dodge it nicely, and got nothing worse than a bad blow.

The chief came along to my cabin and said, "Sparks, if ever you want a testimonial about that wireless you go to the old man. He's up there chuckling and rubbing his hands and can't find anything too good to say about it."

Next day we were doing a good fourteen knots when the look-out spotted a signal of distress to port. We veered round to investigate, and found a Japanese schooner with her masts broken and all her tackle overboard. She hadn't missed that typhoon!

We couldn't tow her at fourteen knots, and with 360 bags of mail we couldn't delay; so we sent a message to the nearest coast station and got assurance that help would be sent.

We got to Yokohama twenty-three hours late, but we'd dodged the typhoon, and converted the Skipper—so did I worry? Not a bit



SIGNAL HILL, HONG KONG. WEATHER WARNINGS ARE HOISTED FROM THE SUMMIT.

:0000

: On the

PERSONALITIES IN THE WIRELESS WORLD



DR. NICOLAAS KOOMANS



HE progress of wireless telegraphy in the Netherlands owes much to the support of Dr. Nicolaas Koomans, who from the first days of Senatore Marconi's great invention has followed its progress and maintained a firm belief in the usefulness of this form of communication

Born on December 18th, 1879, at Delft, Koomans studied mechanical and electrical engineering in his home town, receiving his certificate for these subjects at the age of twenty-one. During the next two and a half years he held positions as Assistant Instructor in Geometry and Assistant in Physics and Electrical Engineering at the Technical High School at Delft, subsequently entering the Government Telegraph Service as an Engineer.

In 1908 he graduated at the Technical High School at Delft, as Doctor in Technical Sciences, on the strength of a dissertation "Regarding the Influence of Self-Induction in Telephone Conducting-Wires." Dr. Koomans is joint founder and editor of the monthly Review of Telephony and Telegraphy, which, originally intended to be international in its scope, has been limited to the Netherlands by reason of the

war. He is also joint founder and member of the Managing Board of the Dutch Society for Radiotelegraphy and a member of the International Electro-Technical Commission. Dr. Koomans further holds an appointment as Instructor in Physics and Theoret cal Electrical Engineering at a school conducted by the Dutch Post and Telegraph Administration for the instruction of higher officials.

The Evolution of the Thermionic Valve (II.)

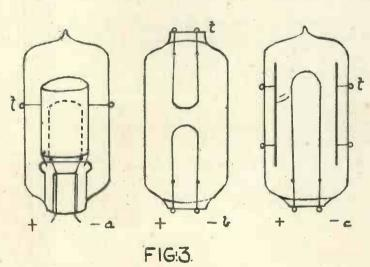
By R. L. SMITH-ROSE, B.Sc., A.R.C.S., D.I.C., Student I.E.E.

Read before the Students' Section of the Institution of Electrical Engineers on January 22nd, 1918.

Note.—The first part of this valuable paper appeared in our April issue, pp. 10 et seq.

THE FLEMING OSCILLATION VALVE.*

Professor J. A. Fleming in 1904 was the first to apply these phenomena of thermionics to the rectification of alternating electric currents, whether of high or low frequency.† The device which he made to effect this may take one of several forms, some of which are shown in the sketch, Fig. 3, and the photograph, Fig. 4. It consists of an ordinary carbon filament incandescent lamp provided with a separate insulated electrode, in the shape of a flat or cylindrical metal plate, or another carbon filament, sealed into the bulb. When the carbon filament is rendered incandescent by a source of electric current it will be found that a single cell will pass



a current through the vacuous space between the insulated electrode and the hot filament. provided that the negative pole of the cell is connected to the negative side of the filament. If the connections of the cell are reversed. practically no current passes, the small amount of obtained current being due to

^{*} J. A. Fleming, Principles of Electric Wave Telegraphy and Telephony, 2nd Edition, p. 476. † See British Patent 24,850, 1904.

positive ions formed from the residual gas in the bulb. This is what we should expect from the fact that the hot filament is emitting negatively charged particles, and in order to draw these across the gas space to the cold electrode the latter must be raised to a positive potential with respect to some portion of the incandescent filament.

The space between the cold and hot electrodes, therefore, possesses unilateral conductivity, and the arrangement acts as an "electrical valve," passing electric currents in one direction but not in the opposite direction. Fleming next found that this device could be used, on this principle, to convert electric oscillations into unidirectional currents, which may then be detected by means of an ordinary galvanometer.

The arrangement of connections for effecting this is shown in the diagram, Fig. 5.

The oscillation valve O has a sensitive galvanometer G, placed in series with the secondary coil S, of an oscillation transformer, connected between its metal plate or second electrode and the negative terminal of the carbon filament. If electric oscillations are induced in this secondary circuit by a primary coil p, then, when the carbon filament is rendered incandescent by the battery B, only one half of the oscillatory current is allowed to pass through the gas space, viz., that in which the movement of the negative electricity is from the carbon filament to the


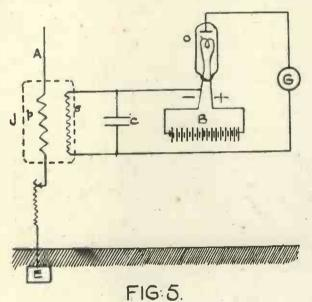


FIG. 4. ORIGINAL OSCILLATION VALVES USED BY DR. J. A. FLEMING, F.R.S., IN 1904.

second electrode. The galvanometer has passing through it a flow of electricity in one direction, and its coil or needle will, therefore, be deflected.

For use as a receiver in radio-telegraphy the primary coil p is connected in the antenna circuit between the aerial wire A and the earth connection E. The secondary circuit of the oscillation transformer is closed by a condenser C, adjusted to give resonance with the frequency of the incoming waves. The valve is connected as shown in the diagram, a telephone being inserted at G to give audible reception of signals.

The incoming electric waves excite oscillations in the antenna which are transferred to the secondary circuit sc. These oscillations are rectified by the unilateral conductivity of the vacuum valve and each train of oscillations produces a



singleunidirectional rush of electricity through the telephone receiver, producing a click.

The receiver diaphragm, therefore, will vibrate at a frequency equal to that of the trains of oscillations received. that is, equal to the spark frequency of the wireless telegraphic transmitter from which the signals are being received. The sound heard in the receiver will, therefore, be a low buzzing tone or a high musical note, according to this spark frequency, and the tone will be cut up into the dots and dashes comprising the signals, sent out by the transmitting kev.

While this property of *unilateral conductivity* enables us to use the Fleming valve as a rectifying detector of electric oscillations, we may also make use of it in another manner, depending upon the fact that the gas space inside the bulb does not obey Ohm's Law as a conductor.

If we apply a steadily increasing electromotive force between the second (cold) electrode and the filament (cathode) we find that the current does not increase uniformly, but rises fairly quickly to a maximum value (the saturation current for the gas space), after which it falls off very slowly. Corresponding to this, the conductivity or the ratio of current to voltage of the gas space rises to a maximum and then falls off.

Fig. 6 shows the current and conductivity curves taken by Professor Fleming, for an oscillation valve with a metal cylinder surrounding the carbon filament, the latter being heated to different temperatures. The valve is more completely unilateral the colder the metal cylinder is kept, for obviously, if we allow this cylinder

to become heated by radiation from the filament, it will itself commence to emit ions and the current between the filament and the second electrode will not be entirely in one direction.

Now, it will be seen from the current - voltage characteristics. that the curvature is not con-

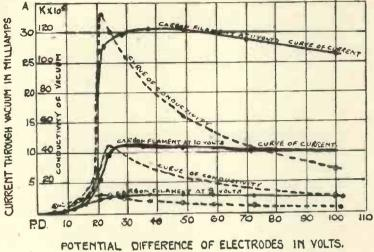


FIG: 6.

stant, and we can find a point near the "knee" of the curve at which the slope of the curve on one side of the point is much greater than on the other side. This point corresponds to a certain steady voltage applied between the plate and the filament, and a corresponding steady current flowing through the valve, and the difference in slope of the curve on the two sides of the point indicates that if the PD between plate and filament be alternately increased and decreased by a small amount, the corresponding increase in current through the valve in the one case will be much greater than the decrease in current in the other case.

If this alternate increase and decrease in voltage is effected by superimposing an alternating voltage on the steady voltage, then the corresponding currents have a mean value which is greater than the current corresponding to the steady voltage

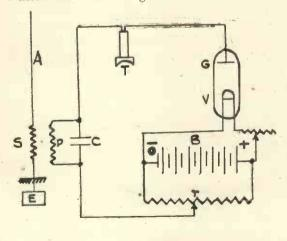


FIG: 7.

Hence, if we have a telephone receiver in series with the valve plate circuit under these conditions, a click will be heard in the receiver every time the alternating voltage is applied to the valve electrodes.

We can, therefore, apply this property of the valve having a non-linear characteristic for the detection of electric oscillations. the circuit arrangements being as shown in Fig. 7. One side of the oscillation circuit PC is connected in series with a telephone Tato the second electrode

of the valve, while the other side is connected to the sliding contact on the resistance r shunting the battery B which supplies the heating current for the filament. By this means we are able to apply an adjustable steady voltage across the gas space in the valve and also, from the oscillation circuit, superimpose on this an alternating voltage of frequency equal to that of the oscillations set up in the coupled antenna circuit.

If, then, we adjust the slider on the resistance r so that the voltage applied to the valve corresponds to the point on the characteristic curve at which a suddenchange of curvature takes place, then every time oscillations are set up in the circuit PC the effective value of the current through the telephone will be increased and a click will be heard in the receiver. Thus, when the complete circuit is adjusted to receive radiotelegraphic signals, the tone heard in the receiver will be of a frequency equal to that of the trains of electric waves received, i.e., equal to the frequency of the spark at the transmitting station.

With a good valve and by carefully adjusting the conditions under which it is operating, Fleming found that this arrangement provides a more sensitive detector than that employing the unilateral conducting property of the valve.

Fleming found later that greatly improved results were obtained when the valve was constructed with a tungsten filament and an insulated copper cylinder surrounding it.* This is due to the fact that the tungsten can be raised to a much higher temperature than carbon without volatilisation and gives a much greater electronic emission, and, as will be seen later on in the paper, this type of thermionic valve is almost universally constructed at the present time with either a tantalum or tungs en filament.

THE "AUDION" DETECTOR AND AMPLIFIER.

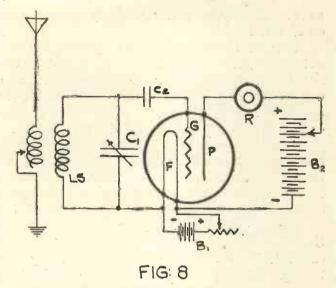
The next step in the evolution of the thermionic valve was made by Dr. Lee de Forest, of the United States of America, and consisted in the introduction of a third electrode into the evacuated bulb. Lee de Forest had been working on the simple rectifying valve containing a metal or carbon filament and one insulated electrode (already described) at practically the same time as Fleming, and his results were first described in a paper before the American Institute of Electrical Engineers in October, 1906.† Considerable controversy has since then ensued as to the relative priority of the inventions of the Fleming valve and the "Audion," the name assigned to the valve by de Forest; but this has now been settled in favour of Fleming for the original valve, Lee de Forest having the credit of introducing another insulated electrode into the bulb, thereby transforming it from a rectifying valve into a kind of gas relay, having an amplifying effect on the received oscillations.

This modification was described by de Forest in 1913 before the Institute of Radio Engineers. This third electrode consists of a metal strip or wire bent into the form of a "grid," and situated between the filament and the second electrode or "plate," and it serves as an independent path by which the electric oscillations are introduced into the vacuous space within the bulb.

^{*} British Patent 13,518, 1908. † Lee de Forest, Electrician, 58, p. 216 (1906). ‡ Lee de Forest, Electrician, 72, p. 285 (1913).

In studying the action of this "grid" we may consider the diagram shown in Fig. 8, which shows a simple method of connecting up the audion for the reception of electric oscillations.

The incandescent lamp bulb contains a tantalum filament F, which is lighted by a battery B_1 of 4-15 volts. Close to one side of, and parallel to the plane of, the filament is mounted a small rectangular nickel plate P. This plate is connected through



the telephone receiver R to the positive terminal of the dry-cell battery B_2 , giving from 15-40 volts, the negative terminal of this battery being connected to the positive side of the filament. Between the filament and plate is mounted the third electrode, G, a grid-shaped wire or perforated plate of nickel, at approximately one-sixteenth of an inch from both the plate and filament. Leads from the condenser C_2 in series with the grid G, and the negative end of the filament, are connected to the terminal of the variable condenser C_1 , which is adjusted to place the circuit LSC_1 in resonance with the received oscillations induced in the coil LS.

Now when no signals are being received the grid will be practically at the same potential as the negative side of the filament, which we will regard as our "zero" of potential, and a certain steady current will be flowing through R in the plate circuit, the value of the current depending upon the dimensions of the valve and electrodes, the temperature of the filament, the nature and pressure of the gas, and the voltage of the battery B_2 .

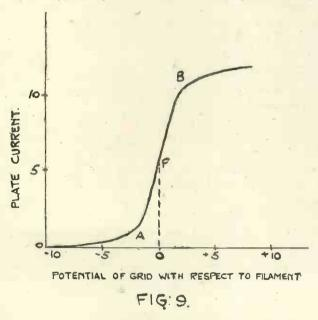
If now the grid be raised to a positive potential with respect to the negative end of the filament, the intensity of the electric field between G and F will be increased, and more negative ions will be drawn across this space than previously. Some of these will be drawn into the grid giving a small current in this circuit, but the majority of them will pass through the perforations in the grid and will subsequently be attracted to the plate under the field created by the battery B_2 . The net result, then, of imposing a positive potential on the grid will be to increase the current in the plate circuit, and within certain limits the greater the potential on the grid the greater is the increase in current. Similar reasoning will make it evident that the effect of raising the grid to a negative potential with respect to the negative side of the filament will be to decrease the current in the plate circuit.

A typical characteristic curve for an "audion" valve, showing the variation of current in the plate circuit with the potential applied to the grid, is shown in

Fig. 9. Normally, the grid is practically at zero potential indicated by the point P on the curve.

Now, when electric oscillations are induced in the circuit LSC_1 from the receiving aerial circuit, these are rectified between the grid and the filament and accumulate a negative charge on the grid and the connected plate of the condenser C_2 . This decrease of the grid potential causes a corresponding decrease in the plate current, as indicated by the above curve. As the train of oscillations dies away, the charge on the grid leaks away relatively slowly by means of the positive gaseous ions within the bulb, thus allowing the plate current to return to its normal value. This function takes place for every train of damped oscillations received, and hence the current in the telephone receiver alternately decreases and reassumes its normal value, at a frequency equal to that of the spark at the transmitting station, and the telephone diaphragm will therefore vibrate at this same audible frequency.

This three-electrode valve may also be used as a detector without employing the grid condenser C_2 . In this case the grid potential is maintained normally at one of the bends A or B of the curve in Fig. 9 by means of a separate adjustable battery. Then, as the incoming oscillations cause the grid potential to vary alternately on either side of this value, the resulting changes in plate current, on account of the asymmetry of the curve, are not symmetrically alternating about the normal



(To be continued.)

value, but have a direct current component. Hence each train of oscillations received produces a unidirectional impulse through the telephone receiver, and the diaphragm of the latter will vibrate at the spark frequency of the transmitter.

Whichever arrangement is used, the result will be the same in that a note of audible frequency will be heard in the receiver cut up into dots and dashes in accordance with the signals sent out by the transmitting key.

According to the *Journal Telegraphique*, the number of wireless stations opened on December 31st, 1917, was 6,113, of which 687 were coastal stations, and 5,338 on board ship, the remaining 88 being inland.

Digest of Wireless Literature

KELVIN AS A TEACHER.

At the Ninth Kelvin Lecture, delivered by Professor Maclean at the Institution of Electrical Engineers, many interesting facts were brought to light concerning the great scientist. Lord Kelvin, as many of our readers will remember, was the first to send a paid wireless message, and Professor Maclean happened to be the recipient.

In the opening words of his lecture, Professor Maclean stated that during the fifteen years he acted as Lord Kelvin's chief official assistant he attended every lecture he delivered, both to the Ordinary and to the Higher Classes, and always took notes. The lecturer then went on to give many interesting particulars regarding Kelvin's methods as a teacher. There was no systematic course of instruction in the laboratory, said the speaker. A number of Thomson scholars were always engaged in experimental research, and new students were attached singly or in pairs to each scholar, and had to help in making observations and devising new apparatus. In this way the students got practice in woodwork, sawing, planing, and fitting. Nothing was done for them. If a student had to solder he was required to do it himself, and with resin, no chloride of zinc being allowed. True, he had an opportunity of seeing how it was done by a senior student or scholar, while he was at the stage of looking on and helping. The Kelvin attitude to beginners is quite explicitly enunciated in a letter, wherein he says, "Let any students, if there be any, stand by and learn, and help when they can." Since then, said Professor Maclean, he had had 18 years' experience in the Royal Technical College, Glasgow, where students are put through their regular course of laboratory practice. Sheets of instructions are given them beforehand, apparatus laid out to be connected up by the students themselves, rules given for entering results and drawing graphs, all of which must be entered in special laboratory books which are examined and criticised by the teaching staff at frequent intervals during the session. Kelvin's method, or should he say, want of method, went on the speaker, had many disadvantages, but the more modern methods prevalent in every British laboratory are by no means free from defects also:

In the course of his lecture, Professor Maclean mentioned that during the session 1897–98 Mr. V. J. Blyth and he conducted experiments on coherers and spark discharges. The main object of the experiments was to determine whether the transmission was more effective in the direction of the spark, or at right angles to the direction. On June 3rd, 1898, Lord Kelvin visited the Needles Station and sent from there to Professor Maclean the first paid Marconigram as follows:—
"Maclean, Physical Laboratory, University, Glasgow. Tell Blyth this is transmitted commercially through ether from Alum Bay to Bournemouth and by postal

telegraph thence to Glasgow. Kelvin." A photograph of the original telegram and some notes regarding the occasion were reproduced in The Wireless World for December, 1915.

RADIO TELEPHONY.

Dr. Alfred N. Goldsmith, Director of the Radiotelegraphic and Telephonic Laboratory of the College of the City of New York, continuing his series of articles on Radio Telephony in the Wireless Age, deals in a recent issue with a number of points connected with reception. Speaking of selectivity, Dr. Goldsmith says that there is a fairly sharp conflict between the requirement of loud signals and extreme selectivity. The first of these generally requires sensitive detectors and powerful amplifiers used with close coupling to the antenna system, while the second tends in the opposite direction. Nor does beat reception solve this problem, as will be evident below. All that can be said is that a rational compromise must be effected in every case, this to be determined by the operating conditions in the neighbourhood of the receiving station. Thus the amount of interference in the vicinity of the receiver is an extremely important factor in determining the amount of power required at the transmitter to cover the desired distance. This is a factor which is often overlooked in the design of stations.

Interference from spark stations disturbs radiophone reception less than might be expected, partly because the dots and dashes constitute a more or less intermittent disturbance through which portions of the words can be heard, and partly because of the resulting "assistance of context" effect. Sustained wave station interference is, however, very serious, since this causes a continuous musical note by the beats with the incoming radiophone frequency, and this continuous musical note cannot be tuned out either by ordinary or beat reception, being a physically present phenomenon caused by two frequencies external to the receiving station In the neighbourhood of a large arc radiotelegraphic station, this may become a very grave matter, particularly if compensation waves are used by the arc station in transmission. In this latter case, there will generally be produced a long series of overtones of both the sending and the compensation waves, and there is very likely to be continuous beat interference. The author is very much of the opinion that radiation at non-useful frequencies should not be permitted, since the growth of the radio art will be much hampered thereby. Furthermore, provision should be made in all sustained wave stations to avoid the production of these series of overtones (which, it may be mentioned, are frequently not harmonics, but fall at non-integral multiples of the main and useful frequency).

With regard to telephone receivers, it might be expected that there would be no great difference between the various telephone receivers used in radio sets, so far as speech reception was concerned, but this is far from being the case. In addition to marked differences in intrinsic sensitiveness, the receivers show differences as to the extent to which they distort speech and the relative extent to which they respond to the sudden shocks caused by heavy strays. Generally speaking, the receivers with diaphragms of moderate thickness give good articulation, moderate sensitiveness, no inordinate response or "singing" when stray impulses

are received, and are robust. More sensitive receivers with very light diaphragms tend to give "tinny" speech, and more than proportionate response to impulses.

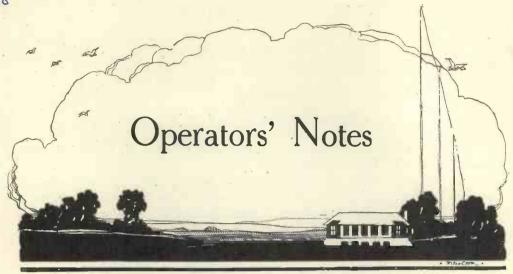
ELECTRICAL PHYSICS OF THE ATMOSPHERE.

A paper on the above subject was read recently by Mr. J. E. Taylor before the Institution of Post Office Engineers.

Mr. Taylor remarked that a knowledge of electrical effects in the atmosphere is very necessary to telephone and telegraph engineers, in order that the harmful effects of such phenomena on electrical communication might be guarded against and overcome. Effects due to electric stress, ionisation, lighting and other atmospheric sources of disturbance, are of great consequence in wireless telegraphy. The general constitution of the atmosphere was discussed in some detail, the constituents of the lower atmosphere being of special importance. Evidence based on meteor trains, auroræ, etc., was quoted to show the great height of the atmosphere, differences in constitution being confirmed by spectroscopic observations. The effect of radium emanations in the atmosphere and experiments showing the decomposing power of sunlight next received attention. The effect of temperature gradients and the isothermal layer were explained, and curves obtained at Kew were presented, showing the nature of electric atmospheric stresses and their dependence on weather conditions. Ionisation of gases as an index of chemical activity, changes in gaseous conductivity accruing from slow or rapid chemical action, and the effect of the degrees of gaseous conductivity met with in the lower atmosphere are most important. The causes of atmospheric ionisation in the lower regions were discussed. It was pointed out that permanent ionisation involves maintaining a constant supply of energy. An interesting analysis of thunderstorms and lightning phenomena followed. Various theories of thunderstorms, such as the "breaking drop" theory of G. C. Simpson, were given, but it was pointed out that the phenomena are not fully explained; a suggested cause of thunderstorms and the formation of hailstones, based on the decomposition and recombination hypothesis, was put forward. The conditions conferring immunity from lightning effects, the functions of lightning rods and other protective devices were explained, and the standard methods of protecting telegraph and telephone lines were subjected to some criticism. Finally, an analysis was made of the vexed question of wireless strays and disturbances, and an account was given of the Dieckmann antenna screen. The Paper concluded with some account of magnetic storms, and methods of recording meteorological data.—The Electrician.

THE DETECTION OF UNDAMPED WAVES.

With reference to our note in the "Digest of Wireless Literature" for April, entitled "The Detection of Undamped Waves," this idea is covered in England by the Patent number 11453 of 1913, granted to Marconi's Wireless Telegraph Company, Limited, and C. S. Franklin.



Tools and How to Use Them. By HAROLD WARD.

INITIATIVE, ingenuity, neatness and accuracy are the four essential qualifications which go to make a good craftsman, and only experience can teach the correct and proper use of tools, as practically all repairs require different handling. To those without any previous practical experience, the following hints should prove of use. It behoves all operators to familiarise themselves at once with the tools in their charge, and not wait until the necessity to use them arises.

Blow Lamps.—When heating up a blow lamp, do not hold the flame underneath that part of the jet which contains the wick. A scorched wick will not "feed" the spirit properly. Two or three turns of thick copper wire round the nozzle of jet will give a slightly better flame. If no methylated spirit is available, do not imagine the lamp is useless. It will work with almost any form of alcohol, the writer on one occasion having successfully employed brandy, there being no other suitable spirit on board!

Centre Bits.—These are only intended for boring holes in wood, and must on no account be used for metal.

Wood-handle Chisel.—This must not be used as a screwdriver. Do not hit the handle of chisel with a hammer, as boxwood splits. A block of wood, or, better still, a mallet made from a piece of hard wood, should be used. This tool is not for cutting metal, a cold chisel being supplied for that purpose. A chisel is of no use for cutting ebonite, as this material splits too readily.

Cold Chisel.—A cold chisel is constructed entirely of metal and has no handle. It is primarily intended for cutting fairly soft metal, such as copper strip, and is useless for hardened steel. It is often quicker and better to use the cold chisel in place of the pliers when cutting thick copper wire.

Counter-Sink.—This is a small conical drill used for finishing off holes intended for flat headscrews or rivets, so that their heads may lay flush with the surface.

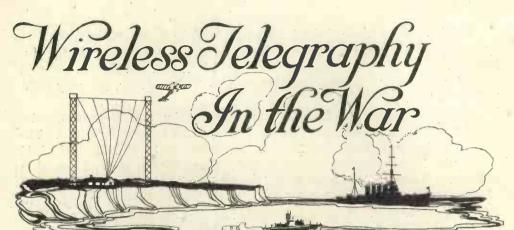
Drilling.—When drilling holes in material it is advisable to give the drill a start by using a punch first. A useful punch can be made by hardening the tip of a fair-sized steel nail, to do which the point should be heated and plunged into cold water several times. Care must be taken to hold the drill steady, as a very slight jerk will snap it.

Files.—Filing is an art which can only be acquired by constant practice, and a considerable amount of judgment is necessary to produce satisfactory results. The greatest difficulty in filing is to file flat. The article to be filed should be held securely in the vice about on a level with the elbow, care, however, being taken not to exert too much pressure with the jaws for fear of doing damage to the surface of the material. Stand with the left foot a little to left of the vice and with the right foot a little to the rear. Hold the file in right hand with the knuckles down and the elbow close against the side. The other end of file is steadied with the left hand. Start with firm, steady strokes, allowing the body to move with the file, taking care to keep the pressure even and the direction of each stroke as uniform as possible. Only the forward stroke should cut, so slightly relax the pressure on the return stroke without lifting the file. When filing contacts, bear in mind that platinum is more valuable than gold, so file away no more than is absolutely necessary. Use an old file for ebonite, as it quickly clogs. Flat files are used for flat surfaces, and most have one smooth "safety" edge to permit of their being used close up to a corner without doing damage to the side of the article. Half-round files are used for filing inside holes or curves and the strokes should be made with a sweeping motion from side to side in addition to the backward and forward motion. "Rat-tailed" round files are used for enlarging circular holes, such as the eyes of lugs. Triangular files are used for special jobs, such as clearing corners of square holes, slots, etc., or for notching a wire or rod prior to sawing or breaking it.

Hack Saw.—Though essentially a metal saw, this tool can be successfully employed in cutting wood and ebonite, provided care is exercised in using it. When cutting deeply into metal or wood a little grease applied to blade lightens the work considerably. Previous to commencing a cut see that the blade is tightly fixed with teeth pointing in a forward direction. Use in a manner similar to a file—i.e., exerting the cutting pressure on forward stroke only and steadying the saw with the left hand. It is advisable to make a small notch with a file before starting to saw a piece of metal. This ensures a clean start being made. Take great care to preserve an even motion, as a very slight twist will often break a blade. Relax the pressure when the cut is nearly completed.

Pliers.—These are supplied for use in twisting and cutting wires when jointing, and for holding small articles during filing or soldering. It is not advisable to use pliers for holding contacts during filing, as the hand is not sufficiently steady. Do not use your pliers as a hammer, nor for tightening up terminals, or the milling will become burred and unsightly. Thumb tightness is all that is required. Never use the cutting edges of a pair of pliers on hardened metal, as the knife edges are only made for comparatively soft wire.

(To be continued.)



SPIES AND THE JOURNALIST,

Spies and spycraft are an ever-fruitful source of inspiration to the newspapers, probably because on this subject it is possible to write so much with so little foundation. A good story can always be made by equipping the spy with wireless telegraphic apparatus, and as now and then a genuine case comes to light, the tale generally proves acceptable.

There are fashions in "spy writing" as in everything else, and, as in the early days of the war every alien had concrete foundation for a gun in his back garden, so at the present time the same person is equipped with his transmitter and receiver for communication with "Berlin."

Always Berlin, you will notice, not Norddeich, or a German coastal station very many miles nearer, with which it would be much easier to communicate!

A great deal of unnecessary scaremongering is done by "popular" writers, who, referring to what is alleged to be said by experts, cover their writings with a false appearance of authenticity. As an example of the pseudo-scientific nonsense served up for the delectation of the masses we would quote the following passage from a weekly journal of large circulation: "Personally I have no technical know-"ledge of such things, but I am told by those who are more scientific than myself "that the sending of a wireless message is not so conspicuous an affair as the "receiving of one. For this latter purpose a considerable installation is necessary—"a mast or other high erection to catch the message in its flight, whereas the sending of one requires no such eye-arresting apparatus, and might be done from a box "like a large camera or accordion, which a man could carry under a cloak and "instal in a room with an outlook towards the sea."

Now this is exactly the reverse of the actual facts. The receiving of a message requires far less apparatus than the sending of one, and is far more difficult to trace. Any wireless transmission can be immediately detected. Perhaps the obliging and more scientific friend of the author will oblige us with particulars of the wireless concertina which, if nothing else, should be capable of fine tuning.

As mentioned above, genuine cases occasionally come to light, such as that reported in a recent message from Paris. A wealthy foreigner was discovered to be in possession of a wireless receiving plant in his villa on the right bank of the Loire. With his valet he was promptly arrested and placed in prison at St. Nazaire.

PROGRESS IN FRANCE.

Writing of France reminds us that wireless progress in the land of our gallant Ally has not been slow during the war. The Eiffel Tower station—well known to amateurs in peace time by its daily transmission of time signals—is now infinitely better equipped than was the case prior to the outbreak of hostilities.

Great credit is due to the organising genius of Commandant Ferrie, in charge of French military wireless, for the work he has done to improve the radiotelegraphic equipment of the French installations.

Press reports from the United States have now revealed the existence of a new giant wireless station, erected by the French Navy, on the coast of France near one of the American naval bases. The size of the station may be gauged in some measure from the fact that the metal pylons supporting the aerial are each 600 feet high, while the generating plant is said to be rated at 600 horse-power. The station will mainly be used for keeping in touch with America and American ships on the way to Europe with troops and supplies. Our Allies are proud of the fact that the whole plant took but six months to erect. Test messages have already been received in Australia, and it has been widely proclaimed that the new installation is the "world's greatest wireless"—a statement, by the way, to be taken with a pinch of salt.


This is not the first instance of signals from European stations being received in the Antipodes, several other cases having recently come to light. The cause of reception of wireless signals over such phenomenally long distances is not so much due to the increase in power of transmitters as to the enormous advance made recently in wireless reception.

Jules Verne, himself a Frenchman, missed great opportunities by being born before the days of Marconi, and we can imagine how he would have been inspired by the opening of this great electrical station for the communication of intelligence by invisible waves.

AN ENEMY FREAK BOAT.

On our next page we give an interesting and detailed drawing, which recently appeared in the *Graphic*, showing the construction and method of working a German crewless boat. Our readers will remember that we referred to an Admiralty report regarding one of these boats, some months ago, and it was at first thought by many that the vessel was controlled by wireless. This belief was strengthened by the fact that such vessels are practicable, the United States having purchased, some while ago, the inventions of John Hays Hammond, Junior, who had demonstrated such a vessel on the American seaboard. However, it afterwards transpired that the mechanism

A German Freak Vessel



CREWLESS HUN BOAT LOADED WITH T.N.T. AND CONNECTED TO THE SHORE BY CABLE THROUGH WHICH IT IS ELECTRICALLY STEERED. THE COURSE IS SIGNALLED TO THE SHORE BY WIRELESS FROM A CONVOYING AEROPLANE.

was controlled from the shore by a long cable, an aeroplane fitted with wireless serving for "spotting" purposes. Such vessels have a very limited range of usefulness, and for this reason are not often heard of.

THE TRACK OF THE "WOLF."

In our April issue we wrote of the exploits of the German raider Wolf, and mentioned that few if any of her victims seemed to have been fitted with wireless. A thrilling story has now been related to the Australian Press Association by two Australian officers who were captured by the raider and were liberated by the stranding of one of her victims off the coast of Denmark. From this account we learn that two vessels at least had radio apparatus, their messages being tapped by the Wolf's own operator. One, the Matunga, was tracked by her wireless and captured in order to obtain her coal, of which the Wolf was desperately in need. Parts of the account read like a Guy Boothby novel of the Southern Seas. Listen to this, for example:—

"The Germans had their plans carefully prepared in advance. With the prize crew in charge, instead of our own navigators, and a German wireless operator in the seat vacated by our own 'Sparks,' we followed the Wolf to a prearranged destination. This proved to be a natural harbour on the north coast of Dutch New Guinea, an ideal place for the purpose, as well as being the most beautiful haven imaginable. At the entrance, less than a quarter of a mile wide, the Germans placed a couple of small guard boats. On the higher of the two hills that screened it from the sea they established a wireless plant and signalling station. The seaplane carried by the Wolf meantime scoured the neighbouring land and sea for a hundred miles around, while the transference of passengers and cargo proceeded, the two vessels being lashed together."

And again, later in the story, we read: "After remaining several days off "Singapore and in the China Seas, the Wolf entered the Indian Ocean, and pro"ceeded sufficiently far north to be able to pick up wireless messages from Berlin
"and Constantinople. The officers were chagrined, however, that these included
"no fresh instructions for them to follow. Although the Wolf's wireless was con"stantly at work picking up messages it could not, of course, be used to send them
"out without grave risk of detection. . . . The Wolf, after making various excur"sions in which among others an American barque was sunk, rounded the Cape
"of Good Hope, accompanied by the Igotz Mendi, and made for the Trinidad
"Islands off the Brazilian coast. A wireless message was, however, intercepted
"stating that Brazilian men-of-war had arrived there. Both vessels promptly
"turned and went full speed south-east."

And so the account proceeds, the narrators describing how the *Igotz Mendi* and the *Wolf* eventually reached Europe; the former grounded on the Danish coast, and the latter managed to slip back to Germany. Thus ends a true tale, unsurpassed for dramatic interest by even the best pirate stories of fiction.



How to Become a Wireless Engineer

Preparation for an Interesting Career

Although the life of a wireless telegraphist is highly interesting and attractive, that of the wireless engineer is even more so. While the operator spends most of his time on board ship, or in one particular land station, the engineer is required, in the course of his duties, to visit all parts of the world, frequently spending many months in wild and almost uninhabited parts of the globe, thrown on his own responsibility, and perhaps seeing no other white man from the beginning of the work to the end.

In view of the steadily increasing number of letters to the Editor asking for information regarding entry into the engineering staff of the Marconi Company, we have gathered together the following particulars, which will, we think, supply our readers' wants.

Firstly, it should be understood that the character and general education of the applicant are of the utmost importance, careful inquiries being instituted into both



A CLEARANCE IN THE JUNGLE AND THE FIRST STEP TOWARDS ERECTING A STATION.



UNLOADING "WIRELESS" MATERIAL FOR A TROPICAL STATION.

of these subjects before the would-be engineer is accepted on probation. Secondly, it is essential that the applicant should be thoroughly trained in general engineering and qualified to acquire, from the particulars available during the early months of employment, the special knowledge of the Company's methods and practice, which he will need in his future work. The age of joining as a probationer varies from 21 to 25 years, and unless the applicant is of robust health, and willing to proceed on the Company's business at any time, to any part of the world, he will stand little chance of admission.

In view of the fact that engineers are employed in distant parts of the world, in many instances far from advice and assistance, they require to have a good working acquaintance with the many different branches of engineering. These include the construction of buildings, masts and machine foundations; the election of masts, and installation of boilers, steam engines, oil engines, dynamo-electric machines and high-tension alternating and direct current electrical plant. They must, of course, in addition, understand the erection and tuning of wireless transmitting and receiving circuits. Experience has shown that for proper training it is necessary to devote at least two, and preferably three, years to college training in mechanical, electrical, and civil engineering subjects, and a further two years to mechanical engineering training in the workshops. A diploma in electrical engineering is necessary as evicence of competence. An engineer with only a college training has but a limited field of employment and little prospect of advancement. It is true that he may find occupation in research work, but even here the absence of practical experience will be a handicap in developing ideas for practical applica-

tion. Equally, an engineer with shop training alone is just as limited in his employment, for his training will not permit of his designing of new types of apparatus and, in fact, his field is limited to carrying out the rule-of-thumb operations which he has learnt by previous practice.

A suitable training for service with the Marconi Company's engineering staff can be obtained by attending the Degree or Diploma Course provided by many Universities and Technical Colleges, in combination with two years' whole-time employment in a good engineering works, either during or after the college course. Such a training is, of course, equally satisfactory for many other branches of engineering. The following is a list of some of the institutions providing a suitable engineering course :--

Institution.

Diploma or Second Division Certificate in Electrical Engineering.

COURSE.

Day Course Certificate in Electrical Engineer-

Diploma or Certificate in Electrical Engineer-

London. City and Guilds (Engineering) College A Pass in the Final or Honours Grade in Elec-City and Guilds of London Institute trical Engineering. Faraday House Diploma in Electrical Engineering. Finsbury Technical College King's College Four Years' Engineering Course Certificate. Northampton Polytechnic Institute University College ... Diploma in Electrical Engineering.



NATIVES UNLOADING CASES OF MARCONI APPARATUS IN EAST AFRICA.



CARRYING A MAST SECTION TO THE STATION SITE.

Dublin.

Royal College of Science for Ireland Diploma in Engineering.

Edinburgh.

Heriot-Watt College ... Diploma in Electrical Engineering.

Glasgow.

Royal Technical College ... Diploma in Electrical Engineering.

Liverpool.

University Diploma in Engineering in the Honours School

of Electrical Engineering.

Manchester.

Municipal College of Technology . . Certificate of Technology in Electrical Engineering.

Newcastle-upon-Tyne.

Armstrong College Diploma in Electrical Engineering.

In addition to purely engineering work, wireless engineers, before being placed in charge of contracts, whether large or small, must have some experience of the engagement and control of labour, the transport of goods, including customs arrangements, and must possess a working knowledge of accounts and correspondence. A certain amount of experience in these matters will be obtained by the engineer while serving as assistant; nevertheless, any previous training which adds to such experience is bound to count in the long run and accelerate promotion.

To illustrate this article, we have picked at random a few photographs, taken by wireless engineers while engaged upon their work in various parts of the world. These pictures will, perhaps, help the reader to realise the skill required in superintending the construction of foreign wireless stations.



CONVOYS AND WIRELESS.

It is not long since we had in the House of Commons a statement by Sir Eric Geddes showing how successful has been the convoy system. Nothing was said regarding the part played by wireless telegraphy in the elaborate organisation of this system of ocean crossing, but those acquainted with the facts would not hesitate to pay high tribute were they questioned on the subject. A writer in a recent issue of *The Daily Mail* lifted the veil a few inches when speaking of the work of the young lieutenants in charge of navigation. "'Number One,'" he says, "carried "steadily along with his 'watch,' answering the wireless messages, turning on the "signalman to flash short, concisely worded messages to consorts now and again, "and attending to the dozen and one other things that keep him busy."

It is the co-ordination of wireless and lamp or flag signals which is so valuable in the convoy system.

The telegraph guardship, with a keen young operator on watch, receives from sundry stations those orders on which so much depends.

Lamp or flag signals, with their limited range of visibility, serve for inter-communication between the ships of the convoy and, "fed" by the wireless, do everything that is required. So are the old and new combined.

Let those who think that the life of a wireless operator is one of comparative indolence remember the splendid and tireless service rendered by the "wireless men" on convoys.

With the safety of not one, but a number of vessels depending on their vigilance, with the telephones glued to their ears, ever listening for the faint signals of a coded message which may mean a complete alteration of course, they quietly serve their country in the steady defeat of the pirate craft on which the enemy so falsely banked their hopes.

A LITTLE-KNOWN COMMITTEE.

It may be news to many of our readers to learn that there sits at the Admiralty a "Merchant Ships' Gratuities Committee," which awards sums of money to merchant

officers and seamen for devotion to duly when in action with enemy forces. Already to date, awards have been made to some thirty Marconi operators, whose names we hope to publish in a forthcoming issue. Besides these cases which have come to the notice of the authorities, there are, of course, numerous others, known only to those whose lips are sealed in death, and numbers more which, unwitnessed and unspoken of by the main actors, will never come to light. And yet there are still some who, if they had the power, would not allow the wireless man the status of an officer!

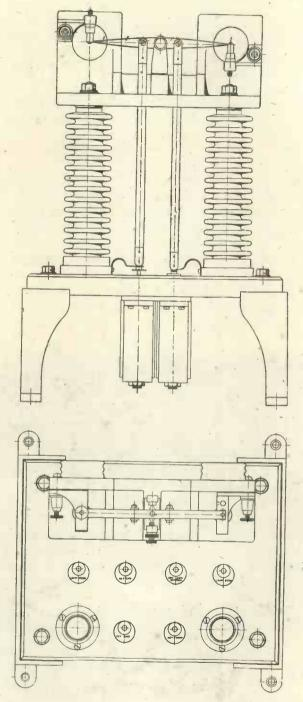
AMERICANS IN TRAINING.

The Allies in Europe are watching with keen interest the preparations by the United States for entry into the conflict which has now reached such a vital stage. Of the assistance to be rendered by the great Western Republic, not the least valuable will be in connection with the Mercantile Marine. Large numbers of young men are now in training for the wireless service of the U.S. Navy, both for service on warships and on merchant vessels, the radio communication of which is controlled by the Naval Authorities. The merry bluejackets shown at their studies in our photograph below are learning to send and receive wireless messages in the Philadelphia Naval Wireless School. Before long these young men will be taking an active part in the fight to defeat enemy submarines.

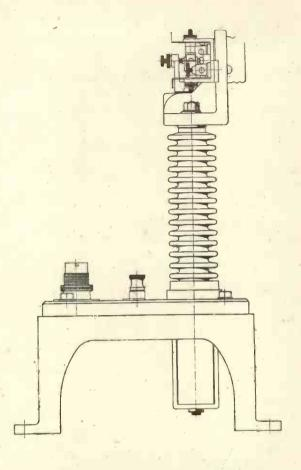


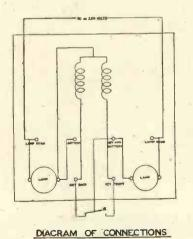
Topical Press Agency.

AMERICAN NAVAL RADIO OPERATORS AT THE PHILADELPHIA NAVAL WIRELESS SCHOOL.



High Tension Signalling





Switch, Plunger Type

New Wireless Companies

Some Recent Commercial Developments

OF the many recent commercial extensions of radiotelegraphy one of the most important is that of the Pan-American Wireless Telegraph Company, which seeks to establish communication between the United States, Mexico, Central and South America.

This new company is incorporated in the State of Delaware, with offices in New York, and has acquired the right to use all patents and concessions of the English and American Marconi Companies, as well as those of the Federal Telegraph Company (owning the Poulsen-Pedersen rights in the United States), for wireless telegraphic communication between the United States and the South American Republics. The Marconi Wireless Telegraph Company of America and the English Marconi's Wireless Telegraph Company, Limited, are each interested in the new company to the extent of 40 per cent. Mr. Edward J. Nally has been elected President of the Pan-American Wireless Telegraph Company, and the Hon. John W. Griggs, Chairman of the Board. The other officers are:—Washington Dodge, of California, Vice-President; David Sarnoff, of New York, Vice-President; C. J. Ross, of New York, Secretary; and John Bottomley, of New York, Treasurer. The Directors, in addition to those mentioned above, are:—James R. Sheffield, Edward W. Harden, Frank N. Waterman, all of New York, and J. L. Deahl and Edward H. Hopkins, of California.

Steps have already been taken for the immediate erection of a chain of high-power stations by which the various Republics will be brought into most intimate touch with the United States of America, and, in the words of our contemporary, the Wireless Age, "If better knowledge is the basis of better understanding and better "understanding of better friendship, the Americas may become more united than "ever, through the unifying influence of wireless communication."

Recent developments in France have resulted in the formation of a new Company entitled the Compagnie Générale de Télégraphie sans Fil, which was incorporated on February 5th last, with its head office in Paris. The Directors are H. Bosquet (President), Baron de la Chevrelie1e (Vice-President), A. L. Atthalin, M. Bloch, A. Dupont, Godfrey C. Isaacs, E. May and M. Pietri. M. Ernest Georges Sins is General Manager.

The Company, which has a capital of frs. 12,500,000, divided into 25,000 shares of frs. 500 each, has purchased all the rights and interests of La Compagnie Universelle de Télégraphie et de Téléphonie sans Fil.

Marconi's Wireless Telegraph Company, Limited, and the Compagnie des Cables Télégraphiques (known as the "P.Q." Company) are both largely interested in the new concern, which will do much to extend the use of wireless telegraphy in France, its Colonies and Protectorates.

Correspondence

The Editor of THE WIRELESS WORLD.

Dear Sir,—I have received from M. Blondel a letter with reference to my notice about the late Mr. Duddell. He says that he had not abandoned as hopeless the bifilar oscillograph, which Duddell improved so successfully. M. Blondel's pioneer work on oscillographs is so well known that it is only fitting to express the greatest appreciation of it which is felt by all who have experimented on methods of delineating the wave-shape of an alternating current. I regret that I have appeared to cast some reflection upon the skill with which M. Blondel developed this instrument. I may perhaps be allowed to quote the tribute which M. Blondel pays to the late Mr. Duddell:—

"Je profite de l'occasion pour payer un juste tribut de regret à votre éminent collaborateur, M. Duddell, qui a fait dans d'autres domaines, assez d'admirables découvertes, notamment en ce qui concerne l'arc musical, pour acquérir une gloire durable et mondiale. On a appris en France, avec une sincère sympathie, sa morte prématurée qui est une réelle perte pour la science."

Yours, etc.,

E. W. MARCHANT.

SIR,—With reference to the article "Some Remarks on the Morse Alphabet," by J. St. V. Pletts, appearing in the March issue, may I call attention to one or two facts of which the author is apparently unaware?

The statement "The introduction of the earth return and central battery made the reversing of the current impossible . . . "is not wholly correct.

Up till a few months prior to the outbreak of war I had occasion, at times, to work both Single Needle and Double Plate Sounder instruments which were using an earth return and common battery. The connections admittedly were not so simple as those of the original Single Needle and Double Plate Sounder, but the functions and usage were identical. Common Battery with earth return is now used in a much wider sphere than that of Central Battery. Further, the majority of Central Battery systems of telegraphy are entirely dependent on current reversal.

Referring to signalling speed and economy, has not the writer heard of the Baudot system of telegraphy now in extensive use on very busy lines? This system, which uses a metallic circuit, has a capacity of 2,160 letters per minute, i.e., six duplex channels, each channel capable of 30 words or 180 letters per minute.

The "letters" include the alphabet and figures plus nineteen punctuation marks and working signals. It is to be noted that all signals are of equal duration.

Should the writer of the article in question require any further information, a book entitled "The Baudot Printing Telegraph System" (Whittaker and Co.), written by Mr. H. W. Pendry, explains the working of this system.

This system, of course, is not suitable for other than very busy lines, but in cases parallel to those quoted toward the end of the article, viz., less busy circuits which are required to be worked by more or less unskilled operators, the telephone has been successfully introduced.—Yours faithfully, "Seactor."

Some Curves and Nomograms for Wireless Calculations (II.)

By P. BAILLIE, L.Sc.

Note.—The first instalment of this article appeared in our April issue, pp. 41 et seq.

SINCE capacity calculations, in connection with antennæ, oscillating circuits, or with any other subjects, may involve working with following formulæ:

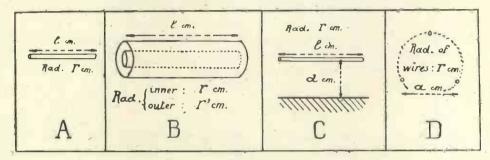


FIG. 7.

$$C = \frac{K l}{2 \operatorname{Log}_{\circ} \frac{l}{r}} \text{ giving capacity of an insulated cylinder (Fig. 7, A)}$$
 (6)

$$C = \frac{K l}{2 \operatorname{Log}_{\circ} \frac{r^{\ell}}{r}}$$
 capacity of two concentric cylinders (Fig. 7, B) . . . (7)

$$C = \frac{K l}{2 \operatorname{Log_e} \frac{2 d}{r}}$$
 capacity of a cylinder parallel to a plane (Fig. 7, C) . (8)

a nomogram (Fig. 8) has been drawn which solves those three formulæ. It may be noted that it solves, also, the formula

$$C = \frac{K l}{18 \operatorname{Log}_{e} \frac{a}{r}} . (9)$$

which gives the apparent capacity of a three phase air line, with the wires at the summits of an equilateral triangle.

Its use is clearly evident from small figure on nomogram (Fig. 8).

Mechanical calculations will be encountered in connection with masts and stays. It is hoped that the design of stays will be facilitated by use of curves (Fig. ro and Fig. 11). Notations are as shown (Fig. 9). Dotted curves on Fig. 11 give values of ratio length of cable.

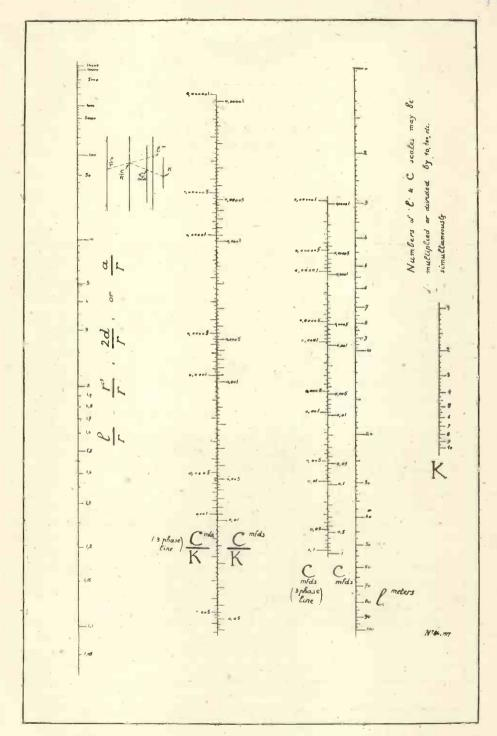


FIG. 8.

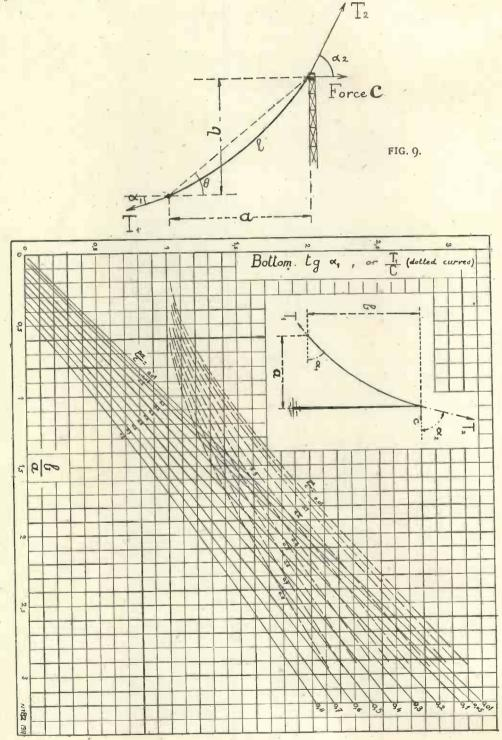
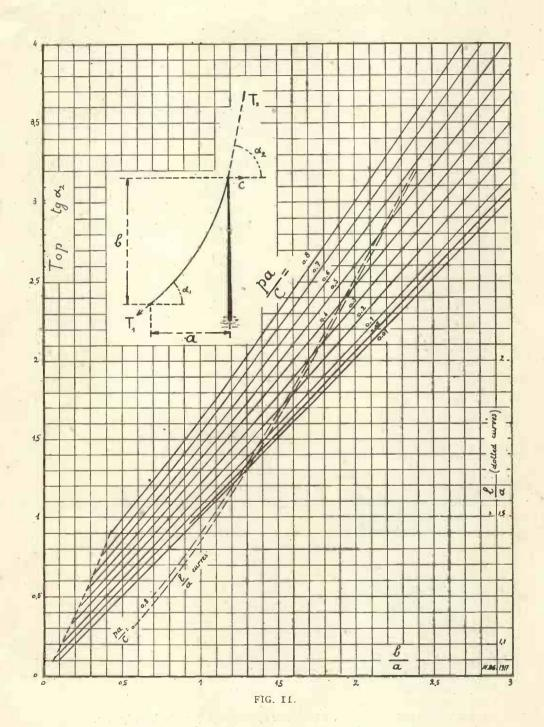


FIG. 10.

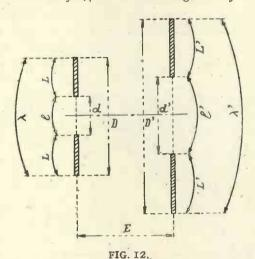


The section of the cable should be calculated (roughly and on the safe side) in order to support a strain $T = \frac{c}{\cos \theta}$.

The curves give in terms of $\frac{pa}{c}$ (p and c Kg., and a meters) the correct directions and consequently magnitude of top and bottom strains T_2 and T_1 .

The inductance of antenna circuit (distributed and localised) should be calculated from values of λ and C. A nomogram has been published in this magazine * which may be of some use.

For inductance design the reader is referred to a contribution of Lieut. Bertram Hoyle, to or to curves given by M. P. R. Coursey, in The Electrician



(September 10th, 1915). Tables are also given in the excellent book of Mr. W. H. Nottage.‡ When inductances having coupled flat coils are to be used, the reader may be referred to a paper of the author in *The Electrician*.§ Curves (Fig. 13) give the coupling coefficient in per cent. of two coaxial flat spiral coils (see Fig. 12).

The use of these curves is as follows:

I. Coils Wound to the Centre.

—Internal diameters = 0; external diameters, D and D'; space between coils, E. Calculate D'/E and D/E

and read off K (in per cent.) from curves (Fig. 13).

2. Coils with any Internal Diameters d and d' (see Fig. 12).

Calculate $\frac{D}{E}\frac{D'}{E}\frac{d}{E}$ and $\frac{d'}{E}$, and take from curves (Fig. 2) the coupling coefficient of the various wound-to-the-centre coils, according to table below.

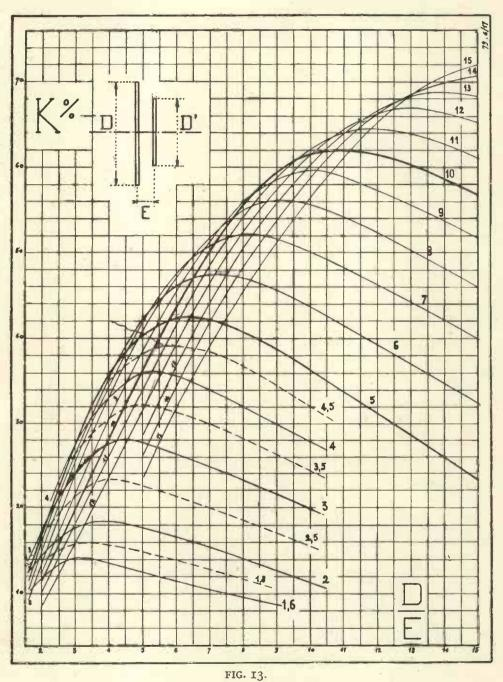
Effect of Coil.	On Coil.	Parameters for Curves. Fig. 13.		Obtained from Curves, Fig. 13.	Parameters for Nomogram, Fig. 14.			Obtained from Nomogram, Fig. 14.
λ	λ' l' l' λ'	D/E d/E D/E d/E	D'/E d'/E d'/E D'/E	$K(\lambda\lambda')$ $K(ll')$ $K(\lambda l')$ $K(l\lambda')$	Κ(λλ') Κ(ll') Κ(λl') Κ(lλ')	D d D d	D' d' d' D'	R = S = T = U =

^{*} THE WIRELESS WORLD, "Wave-length Calculations," February 1917.

[†] THE WIRELESS WORLD, December 1916.

[†] The Calculation and Measurement of Inductance and Capacity, Wireless Press, London.

^{§ &}quot;The Coupling Coefficient of Coaxial Spiral Coils," The Electrician, September 21st and 28th, 1917.



(To be continued.)

Among the Operators

It is our sad duty, month by month, to record the deaths of the brave operators who have lost their lives at sea by enemy action and other causes in the wireless service of their country. Owing to the necessity of preventing information reaching the enemy, the names of ships and localities of action cannot be published. With the exception of Mr. G. E. Robinson, whose ship was lost in a gale, the lives of the operators mentioned this month have been sacrificed through enemy action. Both for our own part, and on behalf of our numerous readers, we extend to the parents and relatives of these young men, who so nobly uphold the "wireless tradition," the deepest sympathy in their bereavement.

Mr. George Edward Robinson was born in Horbury on January 28th, 1900, and educated at St. John's School, Horbury Bridge, and Southdale Council School, Ossett. He was employed by Messrs. J. Ledbetter and Co., of Dewsbury, as a clerk, and left that firm to undergo training at the North Eastern Wireless Schools, Leeds, where he qualified, and after obtaining the P.M.G. certificate was appointed to the Marconi Company's staff in September, 1917.


Born in Mains, Forfarshire, on August 29th, 1893, Mr. Norman Scott Craig was educated at Harris's Academy, Dundee. After leaving school he obtained a position with Messrs: Stewart and McDonald, Glasgow, and subsequently entered the North British Wireless Schools, Ltd., in that city for training in wireless telegraphy. On gaining the P.M.G. certificate he received an appointment in the Marconi Company in July, 1915.

Mr. Robert Methven Deadman was born in Reading on June 23rd, 1900, and went to school there. Commencing his career in the office of the District Valuer, Inland Revenue, he subsequently attended the Marconi House School, and there obtained the P.M.G. certificate. Mr. Deadman's service with the Marconi Company dated from the beginning of this year.

Of Irish birth, Mr. Michael Peter Sinnott was 23 years old, and came from Gorey, Co. Wexford. He received his education at Blackrock College, and Skerry's College, Dublin, and was trained at the Atlantic Wireless College, Cahirciveen, where he gained the P.M.G. certificate. Mr. Sinnott was appointed to the Marconi Company's staff on September 16th, 1917.

Mr. William Harold Southcott was born in Morchard Bishop, North Devon, on April 18th, 1901. He was educated at the Elementary School there, and at Crediton Grammar School. Entering Marconi House School for training in wireless telegraphy, he gained the P.M.G. certificate, and was placed on the staff on December 9th, 1917.

ROLL OF HONOUR



READING FROM TOP LEFT TO RIGHT: OPERATORS PINDER, ELLIS AND WARDROP; DEADMAN AND SOUTHCOTT; CRAIG AND BULL; ROBINSON AND LALLY; SMITH, SINNOTT AND STEWART.

Dumfries was the birthplace of Mr. John Wardrop, and he was nearly 19 years of age. After receiving his education at North Kelvinside, Alan Glens School, and the University, Glasgow, he went to the North British Wireless Schools, Ltd., Glasgow, for training. When in possession of the P.M.G. certificate he was accepted by the Marconi Company, and joined the operating staff last September.

Mr. William Edward Pinder, born at Salford on December 28th, 1898, was educated at the Urmston Higher Grade School, after which he was employed as draughtsman by Messrs. Royles, Ltd., Engineers, Irlam. His wireless training was received at the Marconi House School, and on receipt of the P.M.G. certificate in August, 1917, he proceeded to sea in the service of the Marconi Company.

Mr. Thomas Stewart was born on July 13th, 1900, at Bury, and received his education at St. Chad's and the Technical Evening Schools. After leaving school he was employed by the Lancashire and Yorkshire Railway Company, and Messrs. Mellor, Ltd., Warth Mills, Bury, respectively, leaving the latter to take up wireless. Trained at the City School of Wireless Telegraphy, Manchester, Mr. Stewart qualified for the P.M.G. certificate, entering the Marconi Company's service in January last.

Born on September 3rd, 1896, at Ballyconnell, Mr. Michael Lally was educated at Kilbeacantry, Ballyturin, and Loughcutra, and trained in wireless telegraphy at the Irish School of Telegraphy, Cork. After obtaining the P.M.G. certificate, Mr. Lally was appointed to the Marconi Company's staff on May 31st, 1917.

Formerly clerk to the Professor in Civil Engineering, University of Liverpool, Mr. Henry Osborn Smith was born at St. Helens, Lancashire, on August 18th, 1899, and educated at the Higher Grade School there, and Kelvin College, Liverpool.

Greatly interested in wireless telegraphy, he took a course of training at the Liverpool Wireless Training College, and received the P.M.G. certificate. Mr. Smith entered the Marconi service in December, 1917.

Mr. Charles Ellis was born on August 28th, 1899, at Heywood, and attended the Reddish Council School where he was educated. For a time he was employed by the Broadstone Spinning Company, Reddish, after which his wireless training was received at the Manchester Wireless Telegraph Training College, where he qualified for the P.M.G. certificate. Mr. Ellis was placed on the Marconi operating staff on September 16th, 1917.

Mr. Jabez George Bull, a Gloucestershire man, was born at Hanham on February 15th, 1895, and received his education there and at Bristol. He was employed as a collector in the Post Office Telegraph Department at the latter city, where he learned telegraphy with a view to becoming an operator. Accepted as a student at Marconi House School, he soon qualified for the P.M.G. certificate, and was placed on the sea-going staff. Mr. Bull has been spoken of in high terms by the several commanders under whom he served since February, 1913.

Imperial Wireless Chain Litigation

Marconi Company's Petition of Right

On March 14th a Petition of Right by Marconi's Wireless Telegraph Company Limited came before the Court. The Company claimed a Declaration that the Postmaster-General was not entitled to repudiate an agreement dated July 30th, 1913, for the erection of a chain of wireless stations.

The case, which had been expected to extend over many weeks, concluded on the third day, when the Attorney-General intervened admitting breach of contract by the Government. Mr. Justice McCardie said that the course proposed on behalf of the Crown was a right one, and the result would be that there would be declarations that the Postmaster-General was not entitled to repudiate the agreement of July 30th, 1913, and that the agreement was wrongfully repudiated by him. The suppliants were entitled to have the damages assessed by some expert to be appointed.

Of the many comments which have appeared in the Press, perhaps the best is that published under the heading of "Chapters in Wireless History" in our enterprising contemporary. *Electrical Industries*. The position is so clearly stated that we take the liberty of reprinting the article in full.

The writer remarks that it is difficult to say, at present, whether the history of wireless telegraphy in Great Britain ought to be written by, say, Dr. Erskine Murray or by William Le Queux. There is, indeed, enough material for two histories, one by the man of science and another by the author who revels in spies, plots, intrigues, secret documents, startling revelations, and all the other elements in melodrama. Most phases of the electrical industry have had a rather stormy career, but not one of them can show anything like the tempests of personalities, accusations and counter-accusations, scandals and litigation which have raged around wireless telegraphy almost since Mr. Marconi demonstrated his apparatus to the Post Office. The latest outburst is characteristic in the suddenness with which it rose and the violence it displayed. During the hearing of the case for breach of contract brought by the Marconi Company against the Post Office a letter was read from two directors of the Telefunken Company to Mr. Godfrey Isaacs referring to an alleged offer by Sir Charles Hobhouse (then Postmaster-General) and Sir Henry Norman of support for Telefunken competition with the Marconi Company in Great Britain. Sir Charles made a speech in Parliament denying the statements in the letter; Mr. Isaacs asked him to "come outside" to settle the question; and Mr. Isaacs has now obtained a writ against Sir Charles for libel.

Apart from this case, we are surprised that anybody should be indignant over the accusation that he sought to introduce foreign competition against a British "monopoly." Only since August, 1914, has such conduct become heinous. Previous to that date it was the correct thing. During 1912, when the Post Office was arranging for the erection of the Imperial "wireless chain," the absence of any effective

competition with the Marconi Company was a serious embarrassment to the Government. In the House of Commons the contract was denounced by Mr. Arnold White as "a sinister precedent," and member after member treated the negotiations as a friendly conspiracy between the Post Office and the Marconi Company. Mr. Samuel (then Postmaster-General) proved that he had beaten the Marconi Company down on many points; he had also checked the Marconi prices with the aid of a technical committee, and he had secured terms much below those which the German Government had granted to the Telefunken Company in similar circumstances. In spite of his explanations, a Select Committee was formed to examine the agreement, and many precious months were wasted in talk which left the situation very much as it was before. "The Marconi Scandal" was of infinitely more importance to Members of Parliament than the development of wireless telegraphy on an Imperial basis. These were the days when the anti-Semites revelled in the alleged stockbroking sins of Samuel and Isaacs and the brother of Isaacs.

With that irrelevant aspect of wireless telegraphy in Great Britain we do not propose to deal. Practical interest lies in the organised attempt made to discourage a British industry. The number of Members of Parliament who took a sympathetic interest in the Poulsen Goldschmidt and Telefunken systems was extraordinary. In October, 1912, Sir Henry Norman quoted with approval a remark to the effect that "after all, wireless installation is only a superior kind of gas fitting," and he denounced the agreement as constituting a Marconi monopoly. In December, 1912, when giving evidence before the Marconi Enquiry, he returned to the subject. "A commercial company," he said, "receiving from the British Government a "concession giving it the British Empire for its chief field of operations would "thereby acquire so much prestige and such vast opportunities that wireless "inventors would be almost compelled to come to it hat in hand, and if their inventions were refused they would be gravely discouraged." He also repeated a suggestion that the Postmaster-General should use his statutory powers to get everything he needed from the Marconi Company without further payment.

From these extracts we may pass to the letter which was received by Mr. Godfrey Isaacs on July 21st, 1914, from two directors of the Telefunken Company:—

"Re Lepel.—As I told you upon the occasion of our meeting in Paris, when the "Postmaster-General and Sir Henry Norman were in Berlin they made an offer to "the Telefunken that they should start in keen competition in England with the "Wireless Company and that we could rely upon the Government's support provided "that the Telefunken would make offers lower than the Wireless. Having regard to "the arrangements which we have made, we told these gentlemen that we are "naturally competing with the Wireless in England, and that it would be practically impossible for us to make lower offers than the Wireless Company, having regard to the fact that our expenses on account of licences, etc., would be higher than those of the Wireless Company, besides which our patent position in England was uncertain.

"From this Sir Henry Norman formed the opinion that there would be little "question of relying upon the Telefunken Company as a competitor of the Wireless

"in England, and he therefore approached Herr von Lepel with the object of "encouraging him to form an English company and to obtain for him financial "assistance. With this object amongst others, we understand that these gentlemen are endeavouring to obtain financial support from Mr. Beit. We did not want to fail in giving you this information, and remain yours faithfully, Gesellschaft "fur Drahtlose, Telegraphie m.b.h.—Bredow, Solff.—P.S.—Mr. Hird knows more."

It is worth noting the terms in which Sir Henry Norman traverses this account in a letter to Sir Charles Hobhouse:—"It is of course ridiculously untrue, so far as "I know, for anyone to say that during our visit to Berlin you tried to induce the "Telefunken Company or Lepel, or anybody to start a wireless factory in England "in competition with the Marconi Company."

Nothing is said in the Telefunken letter about starting a factory, and there was no need for the Telefunken Company to do any such thing in order to do what so many Members of Parliament were anxious to see done—undercut the Marconi Company. The personal aspect of this dispute can be settled only in open court—where it will now be settled—but the Telefunken Company might have been forgiven if it treated Sir Henry Norman's visit as an invitation to come over and help the anti-monopolists. There was plenty of evidence that help—even German help—would be welcome. As we remarked in August, 1913, "the manner in which certain newspapers have continued to advertise foreign wireless telegraph systems and throw contempt on the Marconi Company—all, of course, without the slightest party bias and with a pure desire to serve the public interests—has been particularly nauseating. . . From start to finish . . . the Marconi case has proved that a British company need not expect the slightest consideration at the hands of Parliament."

Speaking at the subsequent annual general meeting of the company, Mr. Marconi said:—"I cannot learn of an instance where Parliament has ever before "had recourse to the sledge-hammer power which it possesses of placing a private "enterprise in such a position that its only alternative to making further con"cessions demanded of it would be the imperilling of its reputation and business "throughout the world."

Among the tangled uncertainties of wireless history there is one indubitable certainty. German wireless telegraph interests were not indifferent to the way in which British patriots were playing the German game. Knowing the German as we now know him one can be sure that every assistance was given to the anti-Marconi agitation. Long before the question of the Imperial contract came up, it was notorious that Germany was jealous of British pre-eminence in wireless telegraphy. The visits of Count Arco to Marconi demonstrations should not be forgotten nor his subsequent attempts to make piratical use of the information he secured. When the Marconi Company began to organise a successful maritime service, the German Government engineered the International Radiotelegraphic Convention, and used all its black arts of diplomacy to give the German wireless telegraph companies the full benefit of British enterprise. At every stage of the proceedings the Marconi Company had to fight, and fight hard, for elementary

rights. At no stage in its history did it enjoy anything within a thousand miles of the support which the German Government gave to companies which had, in spite of the vaunted superiority of German science and organisation, failed to draw level with the achievements of the Marconi Company. We take some credit for the fact that from the earliest days of commercial wireless telegraphy we were almost alone among our trade and other contemporaries in advocating the policy which is now a commonplace—the policy of fostering and safeguarding British enterprise. It is now easy for even the most obtuse Member of Parliament to see that if British wireless telegraphy had been given a fraction of the support which Germany lent to its inventors and manufacturers, the development of facilities for communication of immense strategical value would have been much more advanced in August, 1914, than it was in fact. But in those earlier days the representatives of the people seemed to be much more concerned in hampering a vital British industry and in encouraging German competition with a view to preventing that industry from being demoralised by prosperity. These broad aspects of wireless history are worth recalling, if only because there are still some strangely-constituted people who regard a successful British enterprise as a menace to the public and the Empire at large.

The Investors' Review, writing on the case in its issue for March 23rd, says:—
"Nothing could exceed the disagreeableness excited in the people's minds by the
"Marconi suit against the Postmaster-General. So bad apparently was the case
"of the Government, that it ought never to have been fought. If the Marconi
"Company was right—as the withdrawal of the Law Officers of the Crown after
"the hearing had gone on for several days seems to prove—then to whose stupidity
"do we owe the raking up of this scandal into the people's sight? The Marconi
"Company alleged breach of contract and claim damages. Its contention and
"claim have been proved well founded."

Share Market Report

LONDON, April 11th, 1918.

Business in the industrial market has been very restricted during the past month. Prices in the shares of the Marconi group have remained steady. The shares of the International Marine show a marked firmness. The very satisfactory report of the American Company was well received. The announcement of the formation of the new Pan-American Company, linking up the United States and dependencies with the Southern States, created a most favourable impression, and should greatly enhance the value of the present company. The closing prices as we go to press are:—Marconi Ordinary, £3 2s. 6d.; Marconi Preference, £2 12s. 6d.; Marconi International Marine, £2 8s. 9d.; Canadian Marconi, 10s.; American Marconi, £1 3s.; Spanish and General, 8s. 6d.

Instructional Article

NEW SERIES (No. 2).

EDITORIAL NOTE.—Below we give the second of a new series of twelve Instructional Articles devoted to Physics for Wireless Students. Although at first sight the subject of physics would not seem to have a very intimate connection with wireless telegraphy, yet a sound knowledge of this subject will be found of the greatest use in understanding many of the phenomena met with in everyday radiotelegraphy. As in previous series, the articles are being prepared by a wireless man for wireless men, and will therefore be found of the greatest practical value.

MATTER, FORCE, AND MOTION.

GENERAL PROPERTIES OF MATTER.

Most people are familiar with the doctrine of the indestructibility of matter, or, as it is also called, the conservation of matter. It states that we can neither create nor destroy matter, the sum total of which remains invariable. That we can change the state of matter is a fact of everyday experience which scarcely needs illustration. When we evaporate pure water it appears to be destroyed, but every schoolboy knows that by condensing its steam he can regain practically the whole amount of water with which the experiment began. Again, if water is subjected to the action of an electric current its bulk diminishes but invisible gases are formed which can be made to re-combine to form water. The burnt or consumed portions of a piece of coal, plus the ashes left behind, weigh as much as the coal itself, and many quantitative experiments have shown that we cannot increase or reduce the total quantity of matter. It is this test which is applied by the physical scientist to ascertain whether a phenomenon has real existence; if it is conserved it is a fundamental reality; if it is not conserved it has not physical existence. As we shall see later, energy also stands the test and takes its place as one of the only two things considered by physical science to be entities. Light and heat are produced during the burning of a piece of coal but finally disappear, leaving us with ashes, water vapour, certain gases, unconsumed carbon and perhaps sulphur and several other products. All of these added together will account for the weight of matter we began with, so that the loss of the light and heat makes no difference to the amount of matter though it has something to do with its change of form. The result of the fire is that we have destroyed that particular combination of atoms which is called coal, but we have not destroyed any atoms. If, however, it were possible to take the ashes and gases and reconstitute the piece of coal, we should find that we require the energy of the light and heat (though not necessarily in those forms) for this was essential to the making of the coal in the first instance.

Weight.—It was stated in the last article that a property of matter which distinguishes it from all else is that it occupies space. Another of its properties, equally

characteristic and more important for the student of physics, is Weight. Practically everyone knows what Weight is although not everyone can define it, and as in science we have to be quite clear and agreed about our definitions it is necessary to define certain familiar phenomena with a degree of precision which may appear to be somewhat overdone. As a matter of fact, in this instance we are confronted not with something simple but with a mystery, fundamental and inexplicable, which we can only refer to a cause, leaving the state of knowledge much as it was before. Hence Weight is described as the attraction between the earth and all matter. particular name given to this attraction is the Force of Gravity, a phrase which introduces another term requiring explanation, for we have not yet dealt with the idea of Force. Gravity tends to pull matter downwards in a vertical direction towards the centre of the earth, and it is this pull which we experience when we lift a body. The attraction between the earth and a mass of matter is mutual—that is, the force of attraction acts in both directions at once, so that the earth also tends to move towards the mass of matter. The reason why it is the smaller body only which appears to move is that no movement of the whole earth would be observed by us, for we do not even notice, save by the apparent variation of the positions of bodies outside it, the diurnal motion of the earth or its orbital movement round the sun

The weight of a body is not a constant quantity inasmuch as it varies for different parts of the world. As the earth is slightly flattened at the poles a body when in those regions will be nearer to the earth's centre than it would be at the equator, and consequently* will weigh more within the Arctic Circle than in Equatorial Africa.

Mass.—The mass of a body is said to be the quantity of matter it contains, and although this definition seems somewhat vague and unsatisfying it indicates one important truth very clearly—namely, that mass, in contradistinction to weight, is a constant quantity for any given body. A block of iron weighing a ton may weigh less if taken to another latitude, but it will contain just as much matter in one place as in any other; in fact, were it possible to remove it from the influence of the earth and all other bodies its mass would not be altered at all, whereas its weight would disappear.

For most practical purposes mass and weight may be regarded as the same when we are dealing with any one part of the world. This will be clearer to the student after he has read about the practical units of mass and weight, but he must not forget that Weight is a force but Mass is a quantity of matter.

Inertia.—Every mass possesses a property, inherent in even its timest particles and quite as mysterious as Weight, to which is given the name Inertia. The Inertia of a body is that property of it which opposes its movement and which, once the movement has begun, opposes its acceleration,† retardation, and cessation. We know very little more than this about inertia and to attempt to explain what it is and how it works would be as futile as to try and explain Time. The effects of Inertia are so far-reaching and important that we shall return to the subject again after certain considerations of Force, Motion, and Energy.

^{*} Because the force of attraction will be greater.

[†] Acceleration is here used in the ordinary sense, meaning increase of speed.

FORCE.

Two bodies, one charged negatively * and the other positively, * either move towards each other or tend to do so. If these bodies are both charged positively they either move away from each other or tend to do so, and a similar statement applies if they are both charged negatively. Neither of the bodies has the innate power to perform these movements, such power being possessed only by living bodies, so that it is not correct to consider their movement as originating within them. Nor would it be strictly accurate to say that they exert attractive or repulsive force for this would seem to endow them with will, or to imply that each possesses of itself the power to attract and repel, an implication quite contrary to facts. We give the name of Force to that which causes them to move or to tend to move. It should be understood, however, that Force is not a thing such as Matter or Energy, for, unlike these, it is not conserved. Causes such as those to which we give the name of Force can be both created and destroyed; hence Force has no objective existence. It is clear that we can bring into play a certain set of conditions as a result of which two bodies will move together, or will, in common parlance, exert attractive force; but it is equally obvious that we can eliminate that force (or cause of movement) by altering the conditions. In other words, we can destroy the attractive force. It is perhaps best to consider bodies as being acted upon by causes (called Forces, if we please) as a result of which there is a change of motion. In the case of a body starting from a position of rest and moving towards another there is a change from the motion of its particles to a combined motion—i.e., that of its particles and the motion of translation of the whole body.

If while the body is moving in a straight line another set of conditions arises, it may deviate from its direction along that line. Here, again, we must assume a cause (which we may call Force) responsible for the deviation, so that we can add to our first definition the statement that that which we call Force prevents or tends to prevent a body from moving uniformly in a straight line.

Certain conditions, arising whilst a body is moving at a uniform rate in a straight line, may result in a decrease or increase of the rate of movement. The cause of this variation of uniform motion is termed a Force.

Combining these ideas we define the cause known as Force as that which starts or stops, or tends to start or stop uniform motion in a straight line. In order to avoid repetition and circumlocution it is convenient to refer to the "force of attraction" or "the force exerted by a body," and so on; we can even measure "force" and agree upon an unit of "force," but it should be understood that we are only measuring the strength or degree of certain effects and not their causes which have no physical existence. When we speak of a "force of one dyne" we are merely referring, in terms of Time, Space and Mass, to what some cause can do or tend to bring about—that is, to give a mass of one gram an acceleration of one centimetre per second per second.

A Force is a *vector* quantity, for to describe it we have to specify: (1) its magnitude, (2) its direction—that is, the direction in which it acts—(3) its sense—that is,

^{*} It is assumed that the student understands these terms as a result of his work on the subject of electricity.

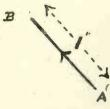


FIG. IO.

whether it acts towards or away from a given point. Fig. 10 represents a force of 10 dynes (scale: 10 dynes to 1 in.). The length of the line gives the magnitude of the force; the direction of the line—i.e., north-westerly—gives the direction along which it acts, and the arrow indicates its sense, which in this case is away from the point A. By the Addition of Vectors (see last article) we can determine the resultant of a number of forces acting at a point. For a development of this

subject let the student look up the Parallelogram of Forces in a book on Mathematics.

Notes on Units.—Any measurement of a physical quantity has to be expressed in terms of its unit, the expression taking the form of some number followed by the name of the unit—e.g., five seconds. The general form of any measurement can be written nU, n being a number and U an unit.

As a foundation on which to erect a working unitary system units of Length, Mass and Time have been agreed upon and are called fundamental units, not only because nearly all physical quantities are defined in terms of them, but because the ideas of Length, Mass, and Time are fundamental.

The English unit of length is the yard, that of the French being the metre. Taking the first case, if we call the unit L then any length can be written nL. Thus one inch equals $\frac{1}{36}$ L and two yards equal 2L; but L may stand for any agreed unit of length, such as an inch, a mile, or a centimetre, and, therefore, it obviously represents only the magnitude or dimensions of the particular unit employed. Thus 39.37 L (inches) = 1L (metres) = 1L (centimetres) = 1L, ooo L (millimetres). The dimensional unit of Length is L.

The Area of a square with sides of unit length can be written L^2 , because to find its area we square the length of a side. L^2 expresses the dimensions of unit Area. If the sides of a rectangle measure a units and b units respectively, its area is clearly $(aL \times bL) = abL^2 - e.g.$, Consider a rectangle with sides 4 in. and 5 in. Then Area $= (4L_{inches} \times 5L_{inches}) = 20L^2$ —that is, 20 square inches. In the same way the dimensions of unit Volume are L^3 .

The fundamental unit of **Time** is the *mean* solar day, its **dimensions** being denoted by [T].

The English unit of Mass is called the standard pound, which is the mass of a certain piece of platinum in the possession of the authorities. For most practical purposes this can be taken as the unit of Weight, as previously explained; but the distinction exists that this only holds good provided only one place is considered. Weight is proportional to mass and equal masses in the same place have equal weights.

The French unit of mass is the kilogramme.

The dimensional unit of Mass is [M].

It is customary to distinguish dimensional units by enclosing them in brackets—e.g. [T], [L].

Centimetre-Gram-Second (or C.G.S.) Units.—For the purposes of physics it is the general custom to employ the centimetre, gram, and second as the respective units of length, mass, and time. Calculation in these units is very simple and the units themselves are of a convenient size. Just as the mile is more appropriate for the use of the geographer and the ton more practicable for the civil engineer, than smaller measurements, so the centimetre and gram better convey ideas of the distances and masses most commonly investigated in physics. It would be absurd to describe the length of a spark-gap as some fraction of a mile and even the description of a four-millimetre gap as a fraction of a yard would not at once be plain.

The units derived from these fundamental ones are called absolute units. Although the centimetre, gram, and second are of a convenient size, some of the derived units are either too large or too small. To meet this difficulty practical units have been agreed upon. For example, the practical unit of capacity, the Farad, is equal to a thousand-millionth part of the absolute unit, and even this is too large; hence we generally use the microfarad, which is a millionth of a farad. (I mfd =10⁻¹⁵ absolute units of capacity).

Absolute C.G.S. Units.—Length=I centimetre (cm.).

Area=I square centimetre.

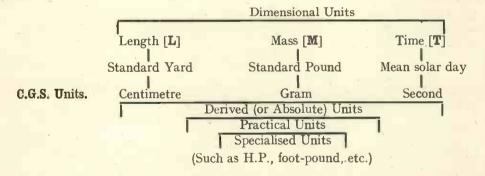
Volume=I cubic centimetre (I c.c.).

Mass=I gram (I grm.).

Time=I second.

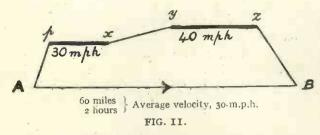
Force=I dyne.

Other units will be given and explained as the various physical quantities are considered.



Force (continued).—The foregoing section on units was interpolated in order to clear the way to a fuller treatment of Force. The C.G.S. unit of Force has been referred to as the dyne, to explain which we must here introduce the ideas of Velocity and Acceleration.

Velocity.—This may be defined as the rate at which change of position takes place in a given direction, and should not be confused with speed, which is simply rate of movement irrespective of direction. Velocity may be either constant or variable, terms which need no explanation. It may occur to the reader that in many common instances, such as the movement of a train, the velocity is sometimes constant and at other times variable. During, say, the first and last ten minutes



of a journey the velocity of a train will vary because the latter cannot start from a position of rest at its maximum velocity, and in order to stop (without being wrecked) it must gradually slow down. Fig. II represents graphically

(but not to scale) the various velocities attained by a train whilst travelling from A to B. The thin, sloping lines show those portions of the journey during which the velocity is changing, and the thick lines represent the portions in which the velocity is constant. Starting from A the velocity gradually increases from zero to 30 miles per hour at p and remains at that value until the point x is reached, when it again increases until at y it is 40 miles per hour. This velocity is maintained as far as z, where it begins to decrease for the stoppage at B. The direction is uniform from A to B, and although the velocity, considering the journey as a whole, is variable, yet from p to x and from y to z it is constant. As the train takes two hours to travel 60 miles the average velocity is 30 miles per hour, but over the distances px and yz its velocity is constant and measurable by dividing the distance travelled by the time taken.

v =Uniform Velocity $= \frac{l}{t}$.

The distance travelled in unit time measures the velocity of a point moving with uniform velocity. Unit time being the second, v will be centimetres, feet, or metres per second according to how l is measured.


Example.—A point moves over a distance of 100 cms. in a uniform direction at a constant velocity in 10 seconds. Its velocity at any instant is found by the formula $v = \frac{l}{l}$; l in this case is 100 cms. and t is 10 seconds. Therefore, v is 10 cms. per second—that is to say, the point moves through a distance of 10 cms. in unit time.

The dimensions of unit velocity are written $\frac{[L]}{[T]}$ or $[LT^{-1}]$; the C.G.S. unit of velocity is 1 cm. per second.

(To be continued.)

Changes of Address

THE Offices of the Wireless Press Inc, New York, have been removed from 42, Broad Street, to 25, Elm Street; and the offices of Superintendent E. T. Edwards from 25, Elm Street, to 42, Broad Street, New York. These changes make it possible to enlarge the Marconi School of Instruction, to meet war conditions.



"THE YEAR-BOOK OF WIRELESS TELEGRAPHY AND TELEPHONY,
1918." Price 6s. net.

The expansion of an industry may frequently be judged by the literature which gathers round it, and the recent appearance of *The Year Book of Wireless Telegraphy and Telephony* for 1918 comes as a timely reminder of the expansion of this world-wide science. Not inaptly does the writer of one of the special articles quote the words of Emerson concerning a man "who builded better than he knew" and apply them to Marconi.

It is no small boon to those whose daily avocations bring them into contact with wireless to have at their elbow a volume which contains all the current legislation on the subject, in over one hundred different countries and their colonies, translated into English from the various languages in which the laws were originally promulgated. This section has been very nearly doubled since last year, whilst we find included for the first time some interesting and useful summaries of earlier legislation and present organisation affecting wireless telegraphy in the different countries.

The section devoted to tabular information concerning Land and Ships' Stations records the "Call Letters" and general particulars of wireless installations all over the world. We note that the enemy vessels interned at the beginning of the struggle, and taken over by the various governments who declared war upon the Central Powers, figure in these lists under the new names which have been assigned them.

The stress of war has a marked tendency to press harder and harder every year upon those engaged in useful scientific and industrial work; but—in the face of all difficulties—the Wireless Year Book for 1918 shows continual improvement over its predecessors instead of deterioration. All wireless men will learn with satisfaction that Dr. J. Ambrose Fleming, who has contributed special original articles to every issue of the Wireless Year Book since its initiation in 1913, is still able to maintain continuity in this respect. His article on "Waves in Water, Air, Earth and Ether" fully maintains the high standard we have learned to expect from this distinguished scientist. Amongst the new items likely to prove of the greatest practical assistance to wireless workers we may call particular attention to the

inclusion of a series of analytical notes on the "Valve Patents Published During 1917."

Dr. N. W. McLachlan's essay on "The Magnetic Behaviour of Iron in Alternating Fields of Radio Frequency" and that on "The Energy Transmission in Wireless Telegraphy" contributed by the Dutch scientist, Dr. Balth. van-der-Pol, will be found to deal comprehensively with subjects which are occupying considerable attention of technical men at the present time.

An article entitled "Wireless Possibilities" sets forth a series of speculations upon the future of radiotelegraphy and its allied developments. Nor must we omit to mention the record (illustrated by photographs), under the title of "Heroism," of the gallant deeds of wireless operators at sea during the period covered by the volume.

Every wireless enthusiast is familiar with the time and weather signals, which are radiated on fixed programmes from important stations in various parts of the world; these arrangements have in recent years attained a world-wide development, and the Wireless Year Book brings this fact home very strikingly in an article on "International Time and Weather Signals." "The Achievements of Wireless Telegraphy in Life-Saving at Sea" are dealt with in a monograph which introduces the annually published list of "Timely Rescues," brought up to date.

The secretary of the United States "Institute of Radio Engineers" contributes a brief *résumé* of the way in which wireless telegraphy in the U.S.A. has been affected by America's entrance into the present world war.

The "Useful Data" section appears as revised for the last issue by Dr. Erskine Murray. The "Biographical Notices" have received numerous additional items, whilst the bibliography of the volumes and periodicals devoted to the subject displays the effects of revision and expansion. The Wireless Map of the World, which is bound in with the back cover, records the position of over 800 radiotelegraphic stations.

"SECRETS OF THE SUBMARINE." By Marley F. Hay. London: Skeffington & Son. 2s. 6d. net.

The Secrets of the Submarine would appear to us hardly to constitute a correct title for the volume under review. It provides, indeed, a highly interesting sketch of the features common to all under-water craft, together with some consideration of the various problems connected with sub-aqueous navigation; but—very properly—reveals no secrets concerning any of the varieties of craft dealt with.

The subject itself is, however, so interesting and novel—at all events as far as its later developments are concerned—that the little book published by Messrs. Skeffington is sure to find a large reading public. We hope that this may be so; for there are many plain internal proofs of the author's expert knowledge.

Perhaps the most illuminating chapters are those which deal with the Differentiation of Types, the Elements of Design, and the Sphere of the Submarine in Naval Policy. All these subjects, it will be noted, lend themselves readily to discussion in general terms; so that their exposition remains comparatively free from the disabilities inherent in the treatment of submarine matters at the present moment.

Mr. Hay fully sustains the claim made in his foreword, that his subject-matter is placed before the general reading public in non-technical language, a method of treatment which should enable an ordinarily educated person to form a very fair conception of what a submarine is, and how much may be expected from it.

The first item to attract the attention of wireless men is, naturally, that which affects the application of their own science to submarine practice. We find all the consideration accorded thereto by Mr. Hay on pages 57 and 58 of his volume. After a few general remarks about the superiority of wireless telegraphy over submarine bells, he goes on to state:

Experiments have been made with various forms of telescopic and folding masts; but a practical arrangement for mounting and dismounting the outboard part of the wireless installation, which can be operated from inside the vessel without requiring the presence of any of the crew on deck, is a problem that remains to be satisfactorily solved. Where a number of submarines are operating in conjunction, but separated by many miles, as is the case now with the German submarines operating on the coast of Great Britain, the desirability of coming to the surface, transmitting a message and disappearing again very quickly, if necessary, can easily be imagined.

When we pause for a moment to consider that every up-to-date U-boat is fitted with wireless apparatus, which constitutes one of the most important parts of its equipment, and that without this means of communication the present submarine campaign against Great Britain and her Allies would be almost impossible, such a summary treatment would hardly appear to be adequate. Of course, the exigencies of censorship preclude the publication of the most interesting particulars, but we have ourselves been able, working under the same disability, to publish in The Wireless World views of German under-water craft, showing pictorially more than one of the ways in which the enemy has been grappling with the problem.

As a submarine expert, and one who has devoted his whole life to the subject, Mr. Hay naturally approaches the question of "submarine antidotes" from a specialised point of view. Chapter VIII. deals exclusively with this side of the subject, and one device after the other is dismissed as ineffective. We have a general impression left, after finishing the perusal of this particular section, that the submarine is something which it is quite useless to combat! It can cut through nets; it can elude the observation of aeroplanes; the shooting away of its periscopes does little more than temporary injury; whilst the idea that one submarine can hunt another is scouted as ridiculous, save when the two craft are floating upon the surface and have, therefore, for the time being ceased to be submarines at all! Now, in treating of this matter at the present moment we are treading upon very delicate ground; but without going into particulars we may, at all events, enter a caveat against such special pleading. The submarine is vulnerable, one might almost say very vulnerable, and is becoming increasingly so every day.

Without pursuing the matter any further than this, we would like to point out to readers that we can recommend them strongly to seize an early opportunity of perusing Mr. Hay's volume; but at the same time advise them not to forget the point of view from which he approaches his subject.

Marconi Companies' Benevolent Fund

Annual Meeting at Marconi House

THE annual meeting of the Marconi Companies' Benevolent Fund was held in the Board Room at Marconi House on April 3rd last, Mr. Godfrey C. Isaacs taking the chair. After the Secretary had read the notice convening the meeting, the annual report of the Committee of Management for the twelve months ending December 31st, 1917, was presented.

The sum of £812 2s. 6d. is carried forward to the current year, an increase during the year of £416 4s. 9d.

The Committee regret to report the death of 17 members. The amount payable by the North British & Mercantile Insurance Company in respect of the life assurance of the foregoing members was £1,960, making a total of £4,300 since the inception of the fund.

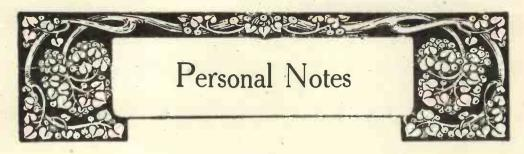
After the adoption of the Report the Chairman explained that the fund was growing, and would continue to grow from year to year under the conditions set forth in the constitution of the fund. The companies have provided, and will continue to provide, for all cases of temporary disablement, therefore the main object of the Benevolent Fund should be to provide for those cases where a man by accident or infirmity cannot continue in his employment and subscribe to the fund until the normal retiring age of 60. The idea should be to compensate for the difference between the pension which would be given at the time of such incapacity and that which the pension would be at maturity—viz., at the age of 60 years. The chairman was careful to point out that this was only his own personal view, and that he would like to hear any other views which members might have.

No other views being expressed the suggestion was adopted unanimously.

Institute of Radio Engineers

Temporary Suspension of Activities

Owing to conditions brought about by the war, it has been decided to suspend the meetings of the Institute of Radio Engineers, except on special occasions. Among other difficulties, that of securing new papers with regularity is perhaps the most prominent. All interested in wireless telegraphy will look forward with pleasurable anticipation to the resumption of normal conditions by this thriving society, to which the radio world owes so much.



LADY STUDENT'S SUCCESS.

MISS KATHLEEN M. VIDEON, of Skelton, has recently obtained a Postmaster-General's First-Class Certificate of Proficiency at the Rutherford Technical College Wireless School, Newcastle-on-Tyne, and is at present training as a mechanical inspector of wireless telegraph apparatus at the Regent Street Polytechnic, London.

PRESENTATION.

Mr. W. W. Inder, manager and chief instructor of the Scottish Wireless College, Aberdeen, and Mr. D. M'Kay, assistant instructor, were recently presented by the students at the school with a handsome silver-mounted pocket book and a tobacco pouch and pipe respectively, in token of esteem.

OBITUARY.

We deeply regret to announce the death of Captain W. H. Payne, of Amalgamated Wireless (Australasia), Limited, who fell a victim to smallpox at Bagdad in December last. Captain Payne had been attached to His Majesty's Forces but a few months at the time of his death. In our June 1917 issue we published a note regarding a tarewell luncheon given to this gentleman on his departure

from Australia. Captain Payne, who in peace time was deputy manager, was loved and respected by all who knew him, as was evident from the sincere tributes paid to the memory of the gallant officer at a meeting held in his honour at Wireless House, Sydney, on January The meeting opened with Chopin's 7th last. March Funèbre, which was followed by a speech by Mr. E. T. Fisk, managing director, who paid a touching tribute to his late friend and colleague. Messages and telegrams of sympathy from a number of prominent people were read, and a number of other officials of the company also spoke. A message of deep sympathy from the whole of the staff was conveyed to the widow, and the proceedings terminated with the " Dead March" in Saul.



THE LATE CAPT. W. H. PAYNE.

Company Notes

Report of the Directors of the Marconi Wireless Telegraph Company of America

The operations for the fiscal year show, before allowing for reserves, a net income of \$780,592.44 as compared with \$336,040.59 for the year 1916.

In last year's report you were told that when diplomatic relations between the United States and Germany were severed, on February 3rd, 1917, your General Manager promptly telegraphed the President of the United States, as follows:

"The Marconi Wireless Telegraph Company of America, in accordance with the Act to regulate Radio Communication, approved August thirteenth, nineteen hundred and twelve, hereby places at the disposal of the Government, for use in any emergency, its entire organisation and personnel, including its high power and coastal stations wherever situated, its manufactories, workshops and trained staff. Myself, associate officials, and staff, are subject to your orders or to the orders of any particular department of the Government which may need our services. I shall be glad to proceed to Washington for conference if you so desire."

Acknowledgment of the above was received from the President, also from the Secretary of War and the Secretary of the Navy, all of whom expressed their thanks, and their appreciation of the spirit of co-operation displayed by your company.

Following the declaration of war with the German Empire, the Director Naval Communications, on April 7th, telegraphed your company as follows:

"The President having ordered the immediate taking over by Navy Department of all radio stations including high-power stations in United States and possessions no commercial traffic whatever should be accepted for transmission via radio through any Atlantic and Gulf Coast radio stations. For the present radio service Pacific Coast between ship and shore, Pacific transoceanic, Alaska and Great Lakes continue, Naval control. Please cooperate."

This was followed by subsequent orders, under which no commercial traffic can be

accepted by your company for transmission via wireless through any station, and by the taking over by the Navy Department of all of your company's coast stations, as well as its high-power stations in New Jersey, California, Hawaii and Alaska, for military purposes, The Massachusetts stations, intended for communication with Scandinavia and Russia, and now in course of construction, have likewise been commandeered by the Navy Department, and the work of completion is being pushed forward as rapidly as possible, so that they may be turned over to that department without unnecessary delay.

All these stations are operated or will be operated for governmental and public message traffic, subject to censorship, all the operating staff being enrolled in the Navy.

Reasonable rental compensation arrangements have been agreed to, based on your company's investment in certain plants and on estimated traffic earnings under normal conditions of others.

With the stoppage of its commercial telegraph traffic, your company's officers turned their attention to ways and means whereby the facilities remaining under their control might be best used for the service of their country and the benefit of the stockholders in this emergency.

Our pressing needs of the hour, briefly, were:

First: Facilities and trained experts for the manufacture of the new wireless equipment for the large number of vessels built and commandeered by the United States Shipping Board and the Navy Department.

Second: A constant supply of capable, licensed wireless operators, for service on the rapidly increasing merchant marine.

Third: Trained construction men to instal wireless apparatus on the vessels, and engineers capable of coping with the many problems of wireless communication and production.

To meet the first need, your company has built two large additions to its factory in Aldene, New Jersey, and is now engaged in

Marconi Wireless Telegraph Company of America

Balance Sheet, December 31st, 1917

\$713,530.29 396,500.00 9,999,500.00	573,461.32 1,419,549.01
\$139,530.29 \$74,000.00 110,000,000.00 500.00 181,938,25 91,333.26 87,470.64	801,776.32 617,772.69
CURRENT LIABILITIES AND CAPITAL. Accounts Payable Total Current Liabilities Total Current Liabilities CAPITAL STORIC Total Current Liabilities CAPITAL STORIC Authoricated and Issued Apprilates CAPITAL STORIC Authoricated and Issued, 2,000,000 shares of \$5 each \$10,000,000.00 Less: In Treasury, 100 shares For Depreciation of Ship Stations: For Depreciation of Ship Stations: For Depreciation of Ship Stations: Add: Amount set aside from 1917 Profits Amount set aside from 1917 Amount set aside from 1917 Amount set aside from 1917 An ant Expiration of Patents: As at January 181, 1977 As at January 181, 1977 As at January 181, 1977 Profits As at January 181, 1977 Profits As at January 181, 1977 Profits As at January 181, 1977 As at January 181, 1977 Profits	Miscellaneous: As at January 1st, 1917 As at January 1st, 1917 Add: Amount set aside from 1917 profits Surerus: Balance per Certified Accounts, January 1st, 1917 Add: Net income for year ended December 31st, 1917, after charging \$162,819,75 Reserves
\$3,606,541.95 .546,000.00 5,700,327.96 202,565.16	\$13,102,540.62
\$63,729.11 730,838.73 1,492,533.75 1,319,450.36 418,761.58 556,406.46 321,620.68	
CURRENT ASSETS: Cash— A Banks and on Hand Accounts Recircle be (see Seerve). Inventories at cost (Market Value December 31st, 81,404,238,50) Inventories at Cost (Market Value December 31st, 104,238,50) Inventories at Cost Total Current Assets and Investments Scrocks Naver Suspire Contraits High-Dever Stations Cast Stations Other Real Estate, Buildings and Machinery Deferrer Clurres Parents, Patent Richts and Goodwill	

New York, February 20th, 1918. We have examined the Accounts and Records of harconi Wireless Telegraph Company of America, and have prepared therefrom the above Balance Sheet and accompanying Summary of Operations for the year 1917, which in our opinion correctly set forth the financial position of the Company at December 31st, 1917, and its operations for the year ended that date.

Certified Public Accountants.

building a third addition, which will soon be completed. This has resulted in more than trebling the capacity of its works, which are operating two shifts of mechanics a day, with a steadily increasing force of engineers in the manufacture of wireless apparatus for Government use.

In order to meet the second and third needs, your company has increased its school facilities for the training of wireless operators, and is financing the training of a force of junior engineers to deal with the many problems of wireless communication and production.

Following its proffer of its plant and personnel to the Government, about 270 Marconi employees have enlisted in the service of their country. In addition to its enlisted men, your company has turned over to the Navy Department in Washington a number of its experts in traffic and engineering matters who are rendering valuable service in the operation of the stations taken over by that department, as well as in the installation of wireless apparatus on Government controlled vessels.

In connection with the work which your

company has been doing for the country in this emergency, it has been called upon to sacrifice a number of its men in the cause of liberty. Four operators have lost their lives at sea in the performance of their duty, while thirty-one were rescued from torpedoed ships, of whom eight were submarined and rescued twice.

In every case the operators have shown the utmost fidelity and courage under the most trying conditions. In many cases their heroic work has been instrumental in saving many lives, and much valuable property.

EARNINGS AND RESERVES.

The net profits for the year, after utilising \$162,819.75 for Reserves, amounted to \$617,772.69, as against \$259,888.80 in 1916, or an increase of 138 per cent. This amount has been added to the surplus, increasing that account to \$1,419,549.01 at December 31st, 1917, and the reserves set aside at that date for depreciation amount to \$573,461.32 additional.

For the Directors, JOHN W. GRIGGS, President.

"Cobweb" Wire Trouble in Argentina.

In our Nov. 1916 issue we dealt at length with the troubles of the wire telegraph in Jungleland, and the advantages of wireless communication in such places. Some further facts bearing on this subject are dealt with in a recent issue of the *Telegraph* and *Telephone Age*.

Telegraph and telephone wires in Argentina are at certain seasons of the year subject to a partial or almost entire interruption, owing to the prevalence of spiders' webs, known colloquially as "Devil's Beard." These cover the wires for a distance of many miles, and as soon as the sun sets become saturated with moisture, causing contact between the various conductors. The webs themselves are flimsy threads, but are in such abundance that as much as II lb. in weight have been swept from a line of four wires over a distance of six miles. When swept together, the webs have the appearance of a mass of grey cotton waste, which will not flare up when lighted, but smoulders for a considerable time.

The webs are carried horizontally, so that in most cases it is the wires on the same arm that are put in contact with one another. Daily records, kept for a period of several years, show that the contacts are almost invariably between the same group of wires. The wires on the lower arms of the poles rarely suffer. This is probably due to the fact that, being level with or below the tops of hedges, shrubs, etc., the webs are caught before they reach the wires.

Questions & Answers

NOTE .-- This section of the magazine is placed at the disposal of all readers who wish to receive advice and information on matters pertaining to both the technical and non-technical sides of wireless telegraphy. There are no coupons to fill in and no fees of any kind. At the same time readers would greatly facilitate the work of our experts if they would comply with the following rules: (1) Questions should be numbered and written on one side of the paper only, and should not exceed four in number. (2) Replies should not be expected in the issue immediately following the receipt of queries, as in the present times of difficulty magazines have to go to press much earlier than formerly. (3) Queries should be as clear and concise as possible. (4) Before sending in their questions readers are advised to search recent numbers to see whether the same queries have not been dealt with before. This will save us needless duplication of answers. (5) The Editor cannot undertake to reply to queries by post, even when these are accompanied by a stamped addressed envelope. (6) All queries must be accompanied by the full name and address of the sender, which is for reference, not for publication. Queries will be answered under the initials and town of the correspondent, or, if so desired, under a "nom-de-plume." (7) During the present restrictions the Editor is unable to answer queries dealing with many constructional matters, and such subjects as call letters, names and positions of

"TRUENO" (Clapham).—(1) Yes, operators in the employ of the Marconi International Marine Communication Company, Limited, become eligible for the pension fund after the expiry of twelve months from the time they enter the service, or, if they have not reached the age of 21 by that time, on their 21st birthday. The pension scheme is an excellent and perfectly fair one; for although the employee contributes to it, the Company contribute an equal amount, and, further, should the man leave at any time before reaching the retiring age, he receives back his own contributions with interest. If he has served ten years before leaving, he receives not only his own contribution to the fund, but those paid in by the Company as well, in the form of a fully paid annulty bond. If the employee remains in the Company until the age of 60, he retires with a pension of practically half the salary he is receiving at the time of giving up his employment. (2) Yes, operators are compensated in such cases. (3) Yes.

A. T. I. (Manchester).—(1) The Marconi universal crystal receiver is covered by many patents. (2) We may possibly publish an article on the subject you mention at a later date.

L. C. H. (Brierley Hill, Staffordshire).—
(1) Cable telegraphy is a very broad subject, and there are many specialised books on particular branches, such as cable laying and cable testing. For a good book dealing with various aspects of cable telegraphy, we would refer you to Submarine Telegraphs, by Charles Bright, price £3 3s. net. (2) We regret we cannot give you the names of any books on this subject, as it is really outside our sphere.

MICA (South Shields) .- (I) The statement which you mention probably refers to the fact that the closer the electrodes are placed the better the cooling and, therefore, the quenched effect. As you probably know, in order to get a pure wave radiated from the aerial, the quench in the gap must be as perfect as possible. (2) Wireless Telegraphy, by Rupert Stanley, price 8s. 6d. post free from our publishers, deals with the system you mention and is recommended. Fuller and slightly more up-to-date particulars are given in Handbook of Wireless Telegraphy and Telephony, by W. H. Eccles, D.Sc., but this book has been out of print for some time, and the second edition has not yet appeared. (3). There is not a special commissioned rank in the Navy for men with a knowledge of wireless telegraphy, although there are many officers of various ranks specially occupied with this work.

S. E. (Clipston Camp).—Conditions of entry into the wireless branches of the sections you mention vary from time to time, so that it is difficult to give any up-to-date information. We would suggest that you apply for particulars to your commanding officer.

H. B. D. (Plymouth).—Particulars of the rates of pay for wireless operators in the employ of the Marconi International Marine Communication Co., Ltd., are obtainable on application to the Traffic Manager, the Marconi International Marine Communication Co., Ltd., Marconi House, Strand, W.C.2, and we cannot say what changes are likely to be made in the future.

W. E. (Plymouth).—(1) Yes, naval wireless telegraphists can sit for the Postmaster-General's Examination for the Postmaster-General's certificate if they so desire, and make application through the proper quarters. (2) The Postmaster-General's certificate is granted not only for the Marconi system, but for any other recognised system of wireless telegraphy which the candidate is competent to operate. (3) This is answered in (2).

KILKENNY CAT (H.M.T. --).-American wireless sets are clearly dealt with in Practical Wireless Telegraphy, by E. E. Bucher, obtainable through our publishers price 8s. 6d. post free.

NAVAL (H.M.T. ---). -- As we have stated on numerous occasions before, it is quite impossible to forecast what the requirements of the Marconi Company may be after the cessation of hostilities. With your accomplishments, however, we do not think it should be difficult to obtain employment, as thoroughly skilled men are always in demand. We are afraid this is the most we can tell you at the present

- G. R. H. (Sefton Park).—We believe that a certain number of commissions in the R.N.A.S. are being offered to men with the qualifications you mention. In view of the fusion of the R.N.A.S. and of the R.F.C. into one Royal Air Force your questions (2) and (3) do not need a separate reply. Application should be made in writing to the Royal Air Force, Hotel Cecil, London, W.C.2.
- J. M. (Farnborough).—The shore wireless section of the R.N.V.R. is specially constituted, and only a certain number of vacancies occur. We think the best thing for you to do is to apply to your commanding officer, stating that you wish for a transfer, and asking him whether anything can be done.
- A. N. Y. (Buenos Aires).-We are afraid the mistake you point out arose through a printer's error. It is correct as you state it.
- O. B. (Bradford).—The various circuits of the 11-kw. Marconi transmitter are carefully adjusted so as to give the best results with the particular power it is desired to use. With the converter running at its normal speed, and a correct amount of L.F.I.C.I. in circuit. the circuit composed of the converter (A.C. side) L.F.I.C.I., primary and secondary of the transformer, air core choke, high-frequency inductance, jigger primary and condenser will resonate at the A.C. frequency of the machine. Owing to the tightness of coupling of the transformer, the low and high tension charging circuits can be reckoned as one. It will, therefore, be seen that if the frequency of the machine is altered the efficiency will drop because the frequency of the converter is different from the natural frequency of the circuit, and in order that resonance may be restored, either capacity or inductance or both must be altered. An alteration of the L.F.I.C.I. will, of course, have an effect, but exactly what alteration is necessary depends on the change which has been made in the converter speed. It is not desirable to alter The simplest method of obtaining "THE the L.F.I.C.I., or other portions of the circuit, and if the best results all round are to be

the engineer. (2) We cannot agree that a closer tuning would be possible on the receiver you mention by shunting the variable inductance with a condenser, The construction of the particular aerial tuning inductance is such that inductance can be added or taken away in single turns, which is a sufficiently fine adjustment for all practical purposes. The effect of shunting the condenser across the inductance would be to add an additional tuned circuit, and it is probable that more would be lost than gained in the process.

With regard to your suggestions for the improvement of the magazine, we endeavour as far as possible to carry out the ideas you mention, but owing to the many restrictions placed upon us by the war, we are able to do far less than would be possible in normal times. The new feature of large diagrams, illustrative of particular pieces of apparatus, which has been introduced into the present volume will, we believe, appeal to you, but as practically all high-power stations are engaged on official work, particulars of them cannot be published. Lastly, with regard to the qualifications of a candidate for an inspector's position, it is absolutely essential that he should have had considerable experience in working the company's apparatus. Rather more theory than is sufficient to pass the Postmaster-General's examination for a first-class certificate is necessary, and, in fact, the more knowledge a man has of electrical subjects the better his chance or selection.

THIS MAGAZINE CAN BE SENT FREE TO OUR TROOPS ABROAD BY LEAVING IT AT A POST OFFICE.

A PARTMENTS, special terms to Marconi Students only, 15 minutes by tube to "The Strand," good table, excellent references, 16/6 per week inclusive.—MRS. BARRY YORKE, 22 Hogarth Road, Earl's Court, London, S.W.5.

OPERATORS' WHITE UNIFORM SUITS, nearly new. Trousers 4/6. Coats 6/6. Folding Camp Bedstead 16/6. ROMILLY, 70 Burdett Avenue, Westeliff-on-Sea.

THE YEAR-BOOK OF WIRELESS TELEGRAPHY & TELEPHONY.—We have had the opportunity of securing a few copies of earlier issues and can offer them as follows

1914 edition, 12 copies only, 3/- post free United Kingdom ; 4/- Abroad.

THE WIRELESS PRESS, LTD., Marconi House, Strand, London, W.C.2.

SPECIMEN COPIES.—We shall be pleased to send entirely free of charge a few specimen copies of The Wireless World to the friend of any reader likely to be interested in the magazine.—Send a postcard to Sales Manager, The Wireless World, Marconi House, W.C.2.

WIRELESS WORLD" — Place obtained the set should be left as fitted by standing order with your newsagent

AN AMAZING RECORD.

The Progress of Pelmanism.

MONG the many notable achievements of the past three years the triumphant progress of "Pelmanism" stands out as wonderful in every way.

Three years ago "Pelmanism" was an "idea" known only to a few. To-day it is recognised as a new force of tremendous possibilities—a force that is swiftly conquering the world.

That this is no empty phrase is proved by the amazing record of things accomplished in every field of human effort by the aid of this remarkable system of mental training.

Take the Army and Navy. Nearly 25,000 officers and men—including 83 Admirals and Generals and thousands of Colonels, Commanders, and other officers—have adopted Pelmanism and are daily reporting promotion, distinctions, and other advantages as a direct result. The number of officers who attribute their rank and their M.C., D.S.O., etc., to "Pelmanising" runs into hundreds. "The Pelman Course should be nationalised," writes one British General.—"Every soldier who takes his profession seriously should Pelmanise," writes another General.—Wireless operators, signallers, officers and men of the merchant service have taken up "Pelmanism" with great enthusiasm, and shoals of interesting letters have been received from them.

THE AMERICAN ARMY.

Officers and men of the U.S.A. force are also adopting Pelmanism-urged to it by what they have seen and heard of its value at the Front.

Business men are achieving what were heretofore regarded as "impossible" by the aid of those famous "little grey books" in which the principles of Pelmanism are so interestingly explained.

Businesses have been rapidly doubled and trebled and incomes enlarged in proportion by those who have been quick to realise what "Pelmanise" means to an enterprising and ambitious worker

Clerks, salesmen, typists, shopkeepers are, similarly, finding the study of "the little grey book" leads with certainty to bigger salaries and turnover. The Polman Institute has received thousands of letters reporting increases of salary up to 100 per cent., 200 per cent., and, in a few cases, 300 per cent and more.

Professional men (including Solicitors, Barristers, Doctors, Auditors, Accountants, Journalists, Clergymen, etc.) report in terms of gratitude and satisfaction. Many who began the Pelman Course in a mood of avowed scepticism became enthusiasts before the end of the Course.

"I thought Pelmanism was quackery," writes Sir James Yoxall, M.P. "Now I wish I had taken it up when I heard of it first."

"I started as a sceptic," says Mr. George R. Sims, the world-famous journalist. "When I finished I had become not only a believer but a disciple."

"Under a business Government," says the Editor of John Bull, "the Pelman System would become a part of our national education."

"MY BEST INVESTMENT."

Hundreds of Pelmanists describe the Course as "the best investment I have ever made." "A single one of the little grey books would be cheap to one at £100," is another remark often made.

"Before taking this Course," writes a business man, "I would never have believed it possible to reap such wonderful advantages in money, position, and economy of time and work."

Truth says, after investigating the records of Pelman students: "Not one has expressed dis-On the other hand, there are very many who have found the results exceed If the full significance of the facts set forth were fully their most sanguine expectations. recognised, the doors of the Pelman Institute would be literally besieged by those anxious to plant their feet firmly on the road to success " (Truth).

"Mind and Memory" (in which the Pelman Course is fully described, with a synopsis of the lessons) will be sent, gratis and post free, together with a full reprint of Truth's famous Report and a form entitling readers of The Wireless World to the complete Pelman Course at one-third less than the usual fee, on application to The Pelman Institute, 145, Wenham House, Bloomsbury Street, London, W.C.I.

ATTENTION

YOUR TECHNICAL TRAINING now will secure your early advancement in the "Trade-Boom" ahead. The "U.E.C." METHOD OF INDIVIDUALISED CORRESPONDENCE TUITION will effectively train you in any branch of Engineering. EXAMINATION COACHING our Speciality!

EXPERT PREPARATION by CORRESPONDENCE

with a MINIMUM of Expense and Energy

for the
A.M.I.E.E.
G.I.Mech.E.
A.M.I.M.E.
A.M.I.C.E.
Also for the

Stud.Inst.C.E.
Assoc. Mining E.E.
and the Examinations
leading to the Degree

B.Sc.Engg.

Also for B.O.E., B.O.T., Government Departmental Exams., etc. Com-PLETE MEDIUM and RE-VISION COURSES in each subject involved.

Right in line with official requirements.



PROFESSIONAL

in all branches of Electrical (D.C. and A.C.), Mechanical and Civil Engineering.

Special Courses in

Draughtsmanship, Practical Mathematics and Calculus for Engineers.

Telephony, Telegraphy— Land, Submarine—and "Wireless"

Mining; Metallurgy; Electro-Metallurgy.

HEATING, LIGHTING, VENTILATION

Special facilities for Foreign and Colonial Students.

Send NOW (saying what interests you) for the "U.E.C." No. 7 Prospectus FREE. It explains everything, describing over 50 "U.E.C." Specialised Courses, and showing how "U.E.C." Individualised Correspondence Tuition will help you, wherever you are. "U.E.C." GUARANTEES the Proficiency of every Student.

NINE YEARS of SUCCESSES. Elastic Payments. Strict Privacy. EXPERT ADVICE FREF.

WRITE now to—SECRETARY'S DEPARTMENT, UNIVERSITY ENGINEERING COLLEGE 3 St. Mark's Crescent, Regent's Park, LONDON, N.W.



SAMUEL BROTHERS, LTD

Naval & Military Outfitters

Regulation Marconi Uniforms a Special Feature.

Reliable Indigo-dye Cloths and best quality Laces only used.

Price List on Application.

65 & 67 LUDGATE HILL, E.C. 'Phone: 3030 CITY.
Within 3 minutes' Bus ride of Marconi House.

NEW WEST OXFORD CIRCUS, W. 'Phone: 4664 MAYFAIR.
END BRANCH (221 and 223 Oxford Street)

HENLEY'S CABLES



EVERY type of Electric Cable that has another, been manufactured by us. Many, types were made first by us. Our regular



ATLANTIC ATLANTIC ATLANTIC BLOMFIELD STREET LONDON, E.C. ATLANTIC Wireless and Subma Telegraphy, Cahira Send your boy to the car Telegraphic World, tar less or Submarine Most Succe by fully and the subma Most Succe The submarine T

M. M. FITZGERALD, A.M.I.E.E.,

Principal.



Simplex Indication Signs

can be supplied in Antique Brass, real Bronze, or Nickel Plated

Designs to Engineer's specification gladly submitted

SIMPLEX CONDUITS, LTD., GARRISON LANE. BIRMINGHAM

HARVEYS'

Harvey Robertson

17 London Street (Facing Fenchurch Street Station)

HOSIERY DEPT., 15 London St. OUIFITTING DEPT., 16 London St.,

LONDON, E.C.

TELEPHONE-AVENUE 2200

Business hours, 9-5.
Saturdays, 1.30.

Book to Mark Lane or Fenchurch Street Stations
TAILORS, OUTFITTERS,
HOSIERS, AND TRUNK
MAKERS



BRIDGE COAT



SPECIAL PRICES

FOR

SENIOR OR JUNIOR OPERATORS.

Uniform Serge Suit, fine quality, complete, gold lace and buttons ... 84/-Best Quality Cloth Uniform Suit, gold lace and buttons ...126/-Bridge Coat, gold shoulder straps and buttons, complete ... 70/-Naval Cloth Cap, Badge and Band 11/-Senior gold lace Cuffs ... Epaulettes Junior Epaulettes Badges ... Buttons, large ... per doz. small ... White Suits

> WE HOLD THE LARGEST STOCK OF WHITE SUITS IN LONDON.

> > Send for our List



Facing Fenchurch Street Station.



PATROL SUIT

MESS SUIT

ACKNOWLEDGED TO BE THE BEST HOUSE FOR THE WIRELESS OPERATOR.

Telephone-Avenue 2995.

ESTABLISHED 1818.

Telegrams: Milraysom, London

Contractors to H.M. Government and the Principal Steamship Lines, etc.

MILLER, RAYNER & HAYSOM, LTD.

Naval, Military and Shipping Outfitters.

OFFICERS' UNIFORMS FOR ALL BRANCHES OF THE SERVICE.

Complete Outfits for the Navy, Army, and the Mercantile Marine.

Regulation Uniform for Marconi Officers.

Head Offices:—110, Fenchurch Street, LONDON, E.C.3.

LIVERPOOL—24, Lord Street. SOUTHAMPTON—35/6, Oxford Street.

South Wales Wireless College, Ltd.

St. Mary Street, CARDIFF, and Castle Street, SWANSEA.

Our Colleges are fitted up entirely by the Marconi Co. with 1½ kw. installations. All our instructors have First-class Certificates with practical experience in Navy, Army, and Mercantile Marine. We have sent from our Colleges during 1917 over 200 Students to good permanent positions at good salaries.

Day and Evening Classes are held, and we have special terms for Students entering with a good Knowledge of the Morse Code for a short course. Situations are WAITING our Students immediately they qualify. Call or write for Prospectus. ESTABLISHED 1809

NORTH BRITISH & MERCANTILE

INSURANCE COMPANY

FIRE LIFE

ACCIDENT ANNUITIES

MARINE

Funds £23,800,000

Chief Offices:

LONDON: 61 Threadneedle Street, E.C.2

EDINBURGH: 64 Princes Street.



Write for Booklet W.W. and selfmeasurement Form. Post Free.

- - Brixton 780 Closed Wednesday at 1 o'clock

you both these essentials without any sacrifice in cut or finish. Be well advised and anticipate your 'Uniform' requirements while I still can supply pre-war Quality.

THE WIRELESS OPERATOR'S TAILOR.

5 Stockwell Road, CLAPHAM, S.W.9.

(Opposite Tube Station, Stockwell)



and see the World.

These are the only Schools in Great Britain fitted with complete standard Marconi, Poulsen and Telefunken Installations.

Day and Evening Classes. Complete Course for the Postmaster-General's First-Class Cer-tificate. At two recent Examinations 100 per cent. of our Day Students obtained the Post-master-General's +IRST-CLASS Certificate of Proficiency in various systems

NORTH - EASTERN SCHOOLS OF WIRELESS TELEGRAPHY

22 Blenheim Terrace, LEEDS. Central Chambers, High Street, SHEFFIELD.

18 Eldon Square NEWCASTLE-ON-TYNE.

WRITE NOW FOR ILLUS-TRATED PROSPECTUS.



REGARDING MARCONI UNIFORMS

A CUSTOMER WRITES:-

"The uniform arrived in quick time, fits well, and is very satisfactory.

F you are requiring a complete Sea Outfit Paterson's have made a special study of the requirements of Marconi officers, and guarantee correct regulation style. You should call and see their splendid range of superior cloth, the smart high-class make, the perfect fit and finish, and exceptional value.

TNIFORM 65/- 75/- 85/- & 95/-SUITS Complete in every detail

55/- 65/- 75/- & 85/-Perfect Fit Guaranteed BRIDGE

REGULATION 35/- 45/- & 55/ AINCOATS Oilskins & Waterproof Oilskins & Waterproofs

SPECIAL ATTENTION TO POST ORDERS Write to-day for scientific self-measurement form

J. & M. PATERSON · LIMITED

NAVAL AND MARINE TAILORS 301 ARGYLE ST., GLASGOW

Specially Recommended for Good Honest Value



WIRELESS OPERATORS
WANTED

A WIRELESS TRAINING

YOUNG MEN TRAINED for service in Navy, Mercantile Marine, Flying Services, Royal Engineers, &c. Tuition at Manchester, Birmingham, Nottingham or by post. Each School is equipped with a 1½ K.W. Standard Ship Set, etc. Day and Evening Classes. Students may join at any time. Fees moderate. For Illustrated Prospectus address your letter to the Principal, Mr. J. R. Halliwell,

CITY SCHOOL OF WIRELESS TELEGRAPHY

61 HIGH STREET, MANCHESTER County Chambers, 66½ Corporation St., Birmingham Guardian Chambers, 4 Bridlesmith Gate, Nottingham

Alternating and Continuous Current GENERATORS AND MOTORS



GENERATORS & SELF-CONTAINED
OIL AND STEAM GENERATING PLANTS
FOR WIRELESS AND SHIP LIGHTING
BATTERY CHARGING, &c.

Also Manufacturers of

HIGH FREQUENCY MACHINES

BOOSTERS CONVERTERS SWITCHGEAR INSTRUMENTS

ARC LAMPS PROJECTORS

PROTECTED TYPE C.C. MOTOR

PROMPT DESPATCH.

CROMPTON & CO., Ltd.

Telegrams :- Cromptoo, Chelmsford

CHELMSFORD.

Telephone:161 Chelmsford
(3 lines)



a sign of excellence in clothes

is the style, the fit, consistency in shape, combined with its quality and hard-wearing virtues. I specialise for Marconi Operators requiring the best high-grade materials, fashioned in correct naval cut, tailored by skilled workmen, and guaranteed to give satisfaction, at moderate prices.

UNIFORM REEFER SUIT.

In Hard-wearing Cloth, with 75/-lace and buttons ...

Ditto, in a finer material ... 84/-

Ditto, in super cloth, the very best to be had... ... 90/-

BRIDGE COATS.

Well cut and tailored, with 75/-

Dirto, better quality ... 84/-

Ditto, ia super cloth ... 95/-

CAPS, BADGES, RUBBER OILSKINS, etc.-Prices on application.

By appointment official outfitters to the well-known City Wireless Schools of Manchester, Birmingham and Nottingham. - Also maker of Naval and Military Uniforms.

Write for patterns of any of the above or for Illustrated List.

F. C. HALLIDAY, 52, Cannon Street, MANCHESTER.

Also 26, NEW BROWN STREET, MANCHESTER.

The London Telegraph Training College, Ltd.

TELEPHONE: WESTERN 2698 Morse House, Earl's Court, S.W.

STABLISHE

OFFICIALLY RECOGNISED BY THE WAR OFFICE AND POST OFFICE AUTHORITIES.

CABLE AND WIRELESS TELEGRAPHY.

PARENTS desirous of placing their sons in either of the above Services and of affording them the best training facilities should apply for particulars of Courses and the methods of instruction which place this Institution in the first rank. Cable Telegraphy offers at the present time excellent prospects to youths from 14½ to 15½ years of age, and the College has exclusive facilities for obtaining posts for qualified students in the leading Cable Companies at commencing salarles of £140 to £200 per annum, with yearly increments of £12 to £25, with ultimate possibilities of obtaining positions as Supervisors, Assistant Superintendents, Managers, etc.

In the Wireless Telegraph Service candidates are eligible for admission to the College up to the age of 17 years and 11 months, exemption being obtainable from Military Service until the age of 18 years and 3 months is reached. In this branch special short courses have been arranged for students approaching Military age.

No Correspondence Classes or Branches.

DAY AND EVENING CLASSES.

An Illustrated Prospectus containing all information will be forwarded on application to THE SECRETARY (Dept. H), 262 Earl's Court Road, Earl's Court, London, S.W.5.

Weston

Miniature Precision D.C. Instruments.

MODEL 268.



THIS Model normally indicates amperes, but upon pressing the contact button the pointer indicates volts so long as the button is held down.

Volt-Ammeters are very useful in all cases where space is limited or where first cost is a material factor.

The Switchboard form is well adapted for use in electrolytic work, charging and discharging small batteries, and for service in connection with D C. ignition systems.

It is suitable for all classes of work in which a single instrument is sufficient for indicating either potential difference or current.

The List Price of this Model is £3 12s. in all standard ranges.

Model 268 Switchboard Volt-Ammeter.

For full particulars write for List D 3.

Weston Electrical Instrument Co., Audrey House, Ely Place, Holborn, E.C.1

Telephone: Holborn 2029.

Telegraphic and Cables: "Pivoted, London."



THERE IS
NO
BETTER
VALUE

offered in

UNIFORMS

and

OUTFITS

FOR MARCONI SERVICES.



PRICES:

Suits to Measure ...from £2 10 0
White Suits ... ,, 8 11
Gold Cuffs (senr.) per pair 7 0
,, ,, (junr.) ,, ,, 3 11

Gold Badges... each 3 6 & 4 6

per pair 4

per pair 3 6
Caps ... from 3 6

TERMS-CASH.

SAMPLES AND PRICE LIST POST FREE.

Telephone: 139 Central.



SELF & SON, 79 Fenchurch St., & RAILWAY PLACE, opposite Fenchurch St. Station,

LONDON, E.C.



JUST PUBLISHED

THE

YEAR BOOK

OF

WIRELESS TELEGRAPHY AND TELEPHONY

Including Map of the World showing the Wireless Stations

Demy 8vo.

1918

1,250 Pages.

PRICE 6/- NET.

POSTAGE, INLAND, 9d. EXTRA.

PRESS OPINIONS.

- "Contains a mass of useful matter relating to Wireless Telegraphy and Telephony."-The Times.
- "To those interested in Wireless Telegraphy the work is indispensable, and, moreover, it is the only work of its kind available."—Marine Engineer.

MAP OF THE WORLD

NEW REVISED EDITION.
MOUNTED ON CLOTH,
FOLDED IN CLOTH CASE.

showing Wireless Stations

PRICE 2/- NET.

GIVES LOCATION OF ALL WIRELESS STATIONS AVAILS ABLE FOR PUBLIC SERVICE.

The Wireless Pocket Book and Diary, 1918

SENT POST FREE TO ANY PART OF THE WORLD.

PUBLISHED THE WIRELESS PRESS, LTD.

MARCONI HOUSE, STRAND, W.C.2.



When Ships are Sunk.

There have been many Wireless Operators among the 23,000 officers and men who have been brought into the care of the British and Foreign Sailors' Society during the past year, after their ships had been sunk by mine or torpedo. All their requirements—food, clothing, shelter, travelling expenses, telegrams to anxious relatives, medical aid for the injured and suffering—have been provided by the Society at its own expense.

The father of one of these brave men writes:—

"I am sending you a donation. I have a son who is a Senior Marconi Operator now on the high seas and amid all the perils—and he may need the good services of your valuable Society."

Have you sent vour Donation? If not, please post it to-day to Sir FREDERICK GREEN, J.P., Treasurer, Wakefield House, 30-32, Cheapside, London, E.C. 2.

British & Foreign

Sailors' Society

(Including the Port of London Society, founded 1818; incorporated 1905.)

General Secretary: Rev. T. EYNON DAVIES.

COUBRO & SCRUTTON

Head Office: 18, Billiter Street, London, E.C.

Telegraphic Address: Coubro, Fen. London.

Telephones: East 7, 716, 717.

Makers of

Wireless Masts and Accessories, Engineers and Smiths, Founders, Mast Makers and Riggers.

Contractors to: Admiralty, War Office, India Office, and Colonial Governments.

IN THE STRAND



THE BEST FIRM for

Marconi Uniforms

F. CLEAVER, 111 STRAND, W.C.

F. CLEAVER holds a splendid stock of the best grade materials, and is a Specialist in Marconi and Naval Outfits.

The convenient situation of the premises and the absence of tedious delays in completing orders are advantages well worth considering.

Patterns with pleasure .. Prices lowest in London.

F. CLEAVER, 111 STRAND, W.C.

A. W. GAMAGE Ltd. HOLBORN LONDON, E.C.1

TELEGRAPHIC APPARATUS SPECIALISTS IN

Wireless Apparatus can only be supplied to authorised persons.



Double Headband Receiver (as illustration). Double Pole Telephone Type, wound to 40 ohms, each earpiece complete with 5 ft. green cords. Price 17/6. Postage 4d.

THE "NAROH" TUNED BUZZER Patent No. 101171/16



This instrument, the result of exhaustive experiments, This instrument, the result of exhaustive experiments, will operate continuously at constant amplitude without changing its periodicity, and the note is instantly variable by the movement of a cam. A pure musical note with a range of three octvaes can be obtained. Sparking at the contact points is entirely eliminated by a small graphite rod which can be shunted either across the coil or the platinum contacts, and if desired cut out entirely. As a laboratory instrument, where constancy and reliability are essential, this Buzzer is invaluable.

Price 37/6

Mounted on poliched shorite base with bases over and

Mounted on polished ebonite base, with brass cover and lass top. Size over all 4½ by 3¾ in. Weight about 15 ozs.

IN STOCK BUZZERS, Keys Sounders, etc., etc.



Single Headband Receiver

(as illustration), double pole, Telephone Type, wound to 80 ohms resistance, Complete with 5 ft. green cords. Price 10/6 Postage 4d.



MARCONI OUTFITS. NAVAL UNIFORMS. OFFICERS' SERVICE KIT.

Blue Serges & Naval Cloths guaranteed to stand

ALL STUDENTS from ANY COLLEGE Requiring Uniform should pay us a visit. Inspection and Price List Free.

Enquiries from members of the Marconi Company will convince you that we are recommended for Cut, Workmanship and Finish.

OUR MUFTI DEPARTMENT

is complete with all the latest novelties and designs in Suitings and Overcoatings, which can still be offered at our usual Moderate Prices.

URGENT ORDERS EXECUTED IN 48 HOURS.
Officers' Trench Coats & British Warms ready for Immediate Wear.

18H ELLIS

Civil, Naval and Military Tailors,
200 & 201 STRAND, LONDON, W.C.

FACING LAW COURTS.



There is no mystery about

Standard Insulating Varnishes and Compounds. They are simply the best materials, correctly combined, to ensure proper insulation of all windings and armatures of electrical plant. They are the product of many years' standing, the result of many years' experience, and they have attained pre-eminence through many years of satisfactory service



Standard insulating specialties are regularly used by the leading electrical manufacturing firms, lighting and power stations, rallways, tramways, etc., which constitutes definite proof of their practical utility

Catalogue, and Expert advice where necessary from:

PINCHIN, JOHNSON & CO., LTD.

MINERVA HOUSE, BEVIS MARKS, LONDON, E.C.3

Standard Insulating Varnishes & Compounds

Motor Generator,
for Electric
Welding
MAWDSLEY'S
LTD
DURSLEY
G1.05



OAK FLOORINGS

HARDWOODS FOR HIGH-CLASS JOINERY

C. B. N. Snewin & Sons, Ltd.

BACK HILL

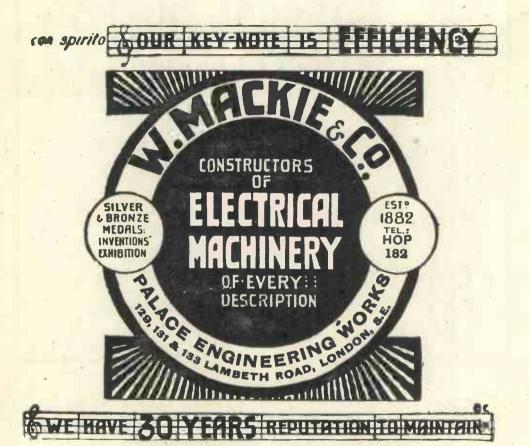
LONDON, E.C.

BRITISH SLIDE RULES for all Technical Calculations

"DAVIS-MARTIN"
WIRELESS SLIDE RULE

SEND FOR LIST 99

JOHN DAVIS & SON (Derby), Ld.
All Saints Works, DERBY



MAKERS OF MARCONI'S WIRELESS DISC DISCHARGERS ROTARY CONVERTERS, &c.

An Efficient Staff for Repairs

Inventors' ideas carefully and skilfully carried out from the preparation of detailed drawings to the completion of the finished article.

PUBLICATIONS OF The Wireless Press, Ltd. MARCONI HOUSE, STRAND, London, W.C.2

THE WIRELESS TELEGRAPHIST'S POCKET-BOOK OF NOTES, FORMULÆ AND CALCULATIONS. By J. A. FLEMING, D.Sc. 352 pages, Limp Cover. Price 9/- net. Post free 9/4.

THE HANDBOOK OF TECHNICAL INSTRUCTION FOR WIRELESS TELEGRAPHISTS. By J. C. HAWKHEAD and H. M. DOWSETT.

Second Edition, thoroughly revised and enlarged. Price 4/6 net. Postage 5d.

THE ELEMENTARY PRINCIPLES OF WIRELESS TELEGRAPHY.

By R. D. BANGAY. In Two Parts. Price 2/6 each. Postage 3d. Or in One Volume.

Price 5/- net. Postage 4d. Invaluable for Instructional Purposes. Used by H.M. Government. THE WIRELESS TRANSMISSION OF PHOTOGRAPHS. By MARCUS J.

MARTIN. Price 2/6 net. Postage 4d.

TEST QUESTIONS AND ANSWERS ON WIRELESS TELEGRAPHY. Invaluable in Self-Examination. Price 1/6 each. Postage 2d.

Series I.—The Elementary Principles of Wireless Telegraphy. (Part 1.) Series I.—Book of Model Answers. Series 2.—Technical Instruction for Wireless Telegraphists.

Series 3.—The Elementary Principles of Wireless Telegraphy. (Part 2.) Series 3.—Book of Model Answers. THE CALCULATION AND MEASUREMENT OF INDUCTANCE AND CAPACITY. By W. H. NOTTAGE, B.Sc. Price 3/6. Postage 4d.

A SHORT COURSE IN ELEMENTARY MATHEMATICS AND THEIR APPLICATION TO WIRELESS TELEGRAPHY. By S. J. WILLIS. Price 3/6 net. Postage 4d. Price 3/6 net. Postage 4d. Contents.—Logarithms, Geometry, Trigonometry, Vectors, Use of Squared Paper, Solutions to Examples, Useful Constants, Tables, etc.

THE MAINTENANCE OF WIRELESS TELEGRAPH APPARATUS.

By PERCY W. HARIS. Price 2/6. Postage 3d. A Book of Practical Hints, Explanations and Diagrams. Indispensable to all in charge of Wireless Stations on board ships.

"MORSE MADE EASY." By A. L. RYE (2nd Lieut. R.G.A.). A New Card (linen backed) for rapidly learning the Morse Code. Price 3.d., post free. The system enables the symbol for each letter to be indelibly impressed on the memory, so that there is no possibility of confusing one letter with another. Invaluable to everyone interested in signalling.

MARCONI WIRELESS TELEGRAPH COMPANY OF AMERICA



Universal communication with ships at sea Commercial office-42 Broad St., New York

Builders of every type of Wireless Apparatus Works at Aldene, New Jersey

School of Instruction for Operators-25 Elm St., New York

Transoceanic Service at reduced rates to and from United Kingdom, Japan, Alaska and the Hawaiian Islands.

Executive offices

WOOLWORTH BUILDING, NEW YORK

HUMOUR IN THE ROYAL NAVY

Being a Volume of Cartoons drawn by LIEUT, E. G. O. BEUTTLER, R.N.V.R. Price ONE SHILLING per copy, 1/3 post free.

Mr. Gossip in the Daily Sketch says:—"Beuttler is to the Navy what Bairnsfather is to the Army."

Orders can now be placed with
THE SYREN AND SHIPPING, LTD., 91 & 93 Leadenball Street, LONDON, E.C.;

AND AT

GLASGOW: 166, Buchanan Street,
"NewCASTLE: Mosley Chambers.
LIVERPOOL: 28, Ashfield Road,
HULL: 10a, Bishop Lane,
or with Smith & Son's Bookstalls.

HE ZODIAC

THE SURMARINE CABLE-SERVICE PAPER.

News from the Cable Stations and Ships, illustrated with many interesting photographs and drawings.

> Monthly, 6d.; or 6s. per annum, post free to any part of the world.

THE ZODIAC PUBLISHING COMPANY, LTD. Electra House, Finsbury Pavement, London, E.C.

PAUL INSTRUMENTS

As supplied to the British Navy and War Departments, the Marconi Companies, &c., for

EXPERIMENT, RESEARCH & MEASUREMENTS

of High-Frequency Current, Inductance, Capacity, Frequency, and all Electrical Quantities.

ROBT. W. PAUL, New Southgate, LONDON, N. Telegrams—"UNIPIVOT, LONDON."

Telephone—566 HORNSEY.

1 East 42nd Street, NEW YORK, U.S.A.


PRACTICE BUZZER SET

Here is an excellent instrument for learners to practise Morse Signalling. It comprises silent spring key, nickel-plated tuned buzzer, and $2\frac{1}{2}$ -volt dry battery. Size, $6\frac{1}{4}$ " \times $4\frac{1}{2}$ ". On polished mahogany base.

10 - POST FREE.



PRACTICE BUZZER TELEGRAPH



This instrument consists of high-note buzzer, spring key with line, receiver, and battery terminals, mounted on polished base. Also S.P. Telephone Receiver, with lead and connection.

22/10 POST FREE.

Send your Order to-day!

GRAHAM & LATHAM, LTD.

Electrical Engineers and Manufacturers,

[DEPT. YS2], 104 VICTORIA STREET, LONDON, S.W1.

Tel. Address—
"Gardlocket, London"

Telephone— 1650 Avenue (3 lines)

GARDNER, LOCKET & HINTON,

LONDON, CARDIFF, NEWCASTLE-ON-TYNE, GLASGOW, ETC.

Quotations and Specifications given for all descriptions of Welsh and other Steam and Manufacturing Coals.

Apply to Head Office:

3 FENCHURCH AVENUE, E.C.

FRIENDLY SOCIETY.

CHIEF OFFICE-ST. ANDREW STREET, LONDON, E.C.4

Claims Paid... £12,400,000
Invested Funds £6,800,000
War Claims Paid to Date £480,000

LIFE AND ENDOWMENT ASSURANCES AT POPULAR RATES.

Liverpool Victoria Approved Society. — Our numerous Branch Offices and Agents throughout the Kingdom transact National Health Insurance.

ARTHUR HENRI, Secretary.



Nothing can Surpass N.C.S. Instruments

where Accuracy is required

I T has taken 33 years to bring N.C.S. Ammeters, Voltmeters, Wattmeters, Testing Sets and other scientific measuring instruments to their present high state of efficiency. Quality is the one aim in producing these instruments so that they may be worthy to carry the N.C.S. trademark, which is the recognised hallmark of a good instrument.

NALDER BROS. & THOMPSON · LTD DALSTON LANE, LONDON, E.8



An efficient substitute for Ebonite and Vulcanite, possessing exceptional insulating properties. Supplied in various grades, Proven a satisfactory and reliable material effecting a considerable saving in cost. Samples and quotations sent willingly on request.





UNDERTAKE SUPPLY OF ALL REQUISITES FOR ENGINE ROOMS, POWER PLANT, MACHINE SHOPS, &c.

SEND US YOUR ENQUIRIES.

We shall be pleased to supply Electrical and other Engineers with copies of our

ILLUSTRATED LISTS

on receipt of application on business form.

W. H. Willcox & Co., Ltd.
32 to 38, Southwark Street, LONDON, S.E.1.



Our Specially Refined Lubricants are in use on every class of Machinery.

ATERTIGHT PLUGS ACCABLE Couplings

To Meet Home Office Requirements
5 to 250 Amps & 500 Volt Circuit

As used by H.M. War Office, Electric Supply Cos., Railway Cos., Marconi's Wireless Telegraph Co.

SIMMONDS BROS., Ltd 4,6 & 8 Newton St., Holborn, W.C

'Phones: 2600 Gerrard, 12061 Central Telegrams: 'Niphon, London' Patented in England & Abroad







Coupling Connecting Cables.

Please mention "The Wireless World" when writing to Advertisers.

THE

WIDNES FOUNDRY

COMPANY, LIMITED. **ESTABLISHED 1841**

UILDERS of STEEL BRIDGES, B PIERS, ROOFS, GIRDERS, and ALL KINDS of CONSTRUCTIONAL STEEL AND IRON WORK

Electrical Transmission Masts

CHEMICAL PLANT Manufacturers SEGMENT AND PIPE FOUNDERS CASTINGS FEVERY DESCRIPTION

Contractors to the Admiralty, War Office, India Office, and Crown Colonies. The leading British, Foreign and Indian Railways

Works:

WIDNES, LANCS.

Telegrams: "Foundry, Widnes?"

Telephone: No. 225 Widnes.

London Agents:
GEORGE F. WEST & CO,
13 VICTORIA STREET, LONDON, S.W.

Telegrams: "Westeelite, London.

Telephone; 4340 Victoria.

