

JANUARY 1956 TWO SHILLINGS

Wireless World

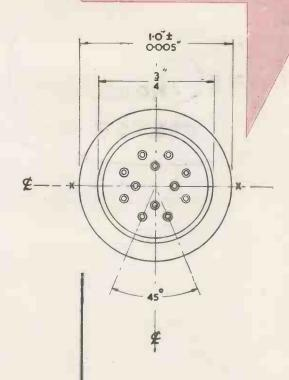
ELECTRONICS Radio · Television



FORTY-FIFTH YEAR OF PUBLICATION



STANDARD METAL-GLASS SEALS



Ediswan, who have specialized for many years in the production of hermetic seals, offer a wide range of Standard Metal-Glass Seals of first-class quality.

Two main types—multiple and single—are available. Both are equally efficient, the type selected depending on the particular application. These seals are casy to fit (usually soft soldering). They have high insulation resistance and provide vacuum-tight joints which will withstand all normal variations in pressure and temperature.

Experience has proved that these standard seals meet the majority of requirements, but our Engineers will be pleased to discuss applications outside the scope of this range.

INFORMATIVE CATALOGUE AVAILABLE ON REQUEST

THE EDISON SWAN ELECTRIC Co. Ltd., 155 Charing Cross Road, London, W.C.2 and Branches

Wireless World

ELECTRONICS, RADIO, TELEVISION

Managing Editor: HUGH S. POCOCK	, M.I.E.E.		
Editor: H. F. SMITH		JANUARY	1956
Assistant Editor: F. L. DEVEREUX	B.SC.		
	Editorial Comment		1
In This Issue	Further Notes on the Sensitive Three-Valve T.R.F. Receiver	H. E. Styles	2
	East-West Hemisphere V.H.F. Link		3
	World of Wireless		4
	Loudspeaker Enclosure Design—l	E. J. Jordan	8
	Ninth R.S.G.B. Exhibition		15
	Books Received		17
	Future of European Broadcasting	G. H. Russell	18
	Automatic Circuit Production		23
	Tetrodes with Screen Feedback		24
	Television Waveform		26
	Letters to the Editor		27
	UL Output Transformers D. M. Leakey and	R. B. Gilson	29
	Technical Man-Power		32
(A.m.	Television in Switzerland		33
	Ionospheric Scattering at V.H.F.	J. A. Saxton	36
VOLUME (0. NO. 1	Manufacturers' Products		40
VOLUME 62 NO. 1 PRICE: TWO SHILLINGS	Telegee	D. A. Levell	41
THIOE. TWO SHIBBINGS		Cathode Ray"	43
FORTY-FIFTH YEAR	Short-Wave Conditions		48
OF PUBLICATION	January Meetings 4,		49
	Random Radiations	" Diallist "	50
	Unbiased	" Free Grid"	-52

PUBLISHED MONTHLY (4th Tuesday of preceding month) by ILIFFE & SONS LTD., Dorset House, Stamford Street, London, S.E.1

Telephone: Waterloo 3333 (60 lines). Telegrams: "Ethaworld, Sedist, London." Annual Subscription: Home and Overseas. £1 12s. 6d.

U.S.A. and Canada \$5.00. BRANCH OFFICES: BIRMINGHAM: King Edward House, New Street, 2. Telephone: Midland 7191.

COVENTRY: 8-10. Corporation Street. Telephone: Coventry 5210. GLASGOW: 26s, Renfield Street, C.2. Telephone: Central 1265.

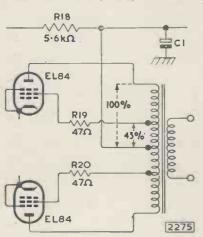
MANCHESTER: 260. Deansgate, 3. Telephone: Blackfriars 4412. OVERSEAS OFFICES: U.S.A.: 111, Broadway, New York, 6, N.Y. Telephone: Blgby 9-1197. CANADA 74, College Street, Toronto, 2, Ontario. Telephone: Walnut 4-5631.



CIRCUI \mathbf{z} HVES.

37. "DISTRIBUTED LOADING" FOR TWO MULLARD EL84's IN PUSH-PULL

A pentode push-pull output stage is conveniently operated with 'distributed loading' by connecting the two screen grids to tappings on the primary of the output transformer. The screen grid load is common with part of the anode load. Instead of being bypassed at a.f., as they are for normal pentode push-pull, the screen grids are fed with a voltage which varies during the a.c. cycle. In effect feedback is applied in the output stage itself, and the operation of the stage, in principle, is somewhere between that of a triode and a pentode. Connecting the output pentodes as triodes is equivalent to moving the screen grid taps to the anode ends of the primary. For the normal pentode connection, the screen grids would effectively be connected to the centre-tap. Power output is inevitably slightly less than can be obtained with conventional pentode operation, but distortion within the power range of the distributed load stage is very much lower than at the same levels in the normal push-pull pentode stage. In practice the distributed load stage results in a good compromise between the low distortion of a triode and the high output of a pentode, whilst retaining the high sensitivity of the pentode stage. Because of the voltage feedback via the screen grids, the output impedance of the stage is considerably less than with normal pentode operation, being about 8000Ω in this arrangement. A distributed load output stage for two Mullard EL34's has already been described



by W. A. Ferguson in his article in the May and June, 1955 issues of "Wireless World". A similar type of output stage can also be used for two Mullard EL84's in push-pull with an output transformer having the appropriate anode-to-anode loading and screen grid taps. The operating conditions are given in the table, the cathode current Ik being the sum of the anode and screen grid currents.

The circuit diagram shows the output stage of the Mullard '5-10' amplifier adapted for distributed loading. The screen grids are taken to the taps on the primary of the output transformer via the existing stopper resistors R19 and R20 of 47Ω . The centre-tap is fed from the reservoir capacitor C1. The

dropper resistor R18 in the h.t. line must be increased from $1.2k\Omega$ to $5.6k\Omega$ to maintain the same d.c. conditions in the first two stages, as it no longer carries the screen grid current.

The anode-to-anode loading should be $8k\Omega$, corresponding to the normal loading published for the original circuit. Best results are obtained with each half of the output transformer primary tapped at about 43% of its number of turns, counting from the centre-tap. Suitable output transformers are the Parmeko P2642 and the Partridge P4014. In the feedback loop C12 will normally be 100pF for a 15 Ω loudspeaker or 220pF for 3.75 Ω .

The lower part of the table gives a comparison between the performance of the '5-10' circuit with the original pentode push-pull (A) and distributed load operation (B). The measurements were made on circuits modified according to the information given in the "High Quality Sound Reproduction" booklet. Distortion is very much reduced in the distributed load circuit whilst retaining the original design rating of 10 watts. The maximum power output of 11 watts at the overload point (onset of clipping with sine wave input) is somewhat less than for the original circuit. However, the rate at which distortion increases beyond the 11-watt point (that is, the slope of the Pout/Dtot curve) is very much less than for the basic circuit driven beyond 14 watts. There is virtually no change in the frequency response. Overall stability is considerably better than in the basic design, partly because the lower distortion is obtained with reduced loop gain.



Reprints of this series of advertisements with additional notes can be obtained free from

OPERATING CONDITIONS

Each screen grid tapped into anode load at 43% of turns from centre tap (h.t.)

VALVE

$300\mathbf{V}$
300V
$2 \times 40 \mathrm{mA}$
$2 \times 45 \text{mA}$
270Ω
18V
8kΩ
11W
0.7%

PERFORMANCE OF '5-10' CIRCUIT

- A. Conventional pentode push-pull output stage
- B. Distributed load output stage

	A	В
Rated power output	10W	10W
Overload point	<u></u> 14W	±11W
Sensitivity across		
volume control	40 mV	40mV
Harmonic distor-		
tion (10W, 400c/s)	0.3%	÷ 0.1%
Intermodulation		
distortion (at 10W,		
for 40c/s and.		
10kc/s in 4:1 ampli-		
tude ratio)	2.0%	≑ 1.0%
'Beat-note' distor-		
tion at 10W for:		
(i) 9kc/s and		
10kc/s with		
equal ampli-	100=0/	0.050/
tudes	≑ 0.25%	0.25%
(ii) 14kc/s and		
15kc/s with		
equal ampli-	0.40/	0.000/
tudes	0.4%	0.33%
Loop gain at	06 170	00 F 1F3
1000c/s	20dB	20.5dB

MULLARD LTD., Technical Service Department, Century House, Shaftesbury Avenue, London, W.C.2

Wireless World

JANUARY 1956

Vol. 62 No. 1

New Style Electronics Exhibition

IN last month's issue we deplored the proliferation of exhibitions catering for radio and all its electronic offshoots and pleaded for a new kind of show which, for want of a better word, we described as professional. This might embrace virtually everything within the electronic field except domestic broadcast receivers and their ancillaries, which are already well catered for each year at Earls Court.

Why suggest still another exhibition, when there are already so many? The fact is that some of the smaller private and semi-private shows have outgrown themselves and in the process have changed their character. A case in point is that of the Physical Society's annual exhibition, at which commercially made electronic equipment for measurement and research has been predominant for many years. Private and "institutional" non-commercial exhibitors, at one time prominent, have receded into the background. There is also some duplication of effort, as many of the commercial exhibits are shown elsewhere. The exhibition held by the Radio and Electronic Component Manufacturers' Association is another example of a show that has been too successful, in the sense that it has outgrown its present accommodation. All the products shown by R.E.C.M.F. members, and most of the apparatus presented at the Physical Society, would fit admirably into a comprehensive professional exhibition of the kind suggested.

In general, the proposal for an annual professional electronics exhibition has been well received. In particular, it has been pointed out that the manufacturers of transmitting equipment at present have no "shop window" in which their diverse products can be shown to the world in a suitably impressive manner.

The idea of two big exhibitions—domestic and professional—does not necessarily mean the end of all the small and highly specialized exhibitions, provided they retain their original character. They can serve a useful purpose, and have several advantages. The visitor knows what he is looking for, and can find it quickly. The exhibitor's costs are low and his time is seldom wasted by questions arising out of mere idle curiosity. The British

Sound Recording Association's exhibition comes to mind as one that has filled a need for many years. However, the position here has been complicated by a proposal that has just been made to organize an Audio Fair in London next April. This is planned to be wider in scope and to appeal to a larger public than the B.S.R.A. show, but some overlapping seems inevitable. Anyway, this incident serves to point the moral that the organization of shows should be carefully considered and freely discussed.

Mobile Radio Economy

THE announcement that a "communal" mobile radio station had been set up in the Midlands caused something of a stir, for this seemed to indicate a change of heart on the part of the P.M.G. On investigation, however, it was found that the only thing communal about the station was that one mast was being used to support the aerials for a number of users of mobile radio. This, of course, is not new, for it has often been found that there is only one site in the neighbourhood suitable for the erection of an aerial. In such cases each user has his own remotely controlled transmitter, operating on a separate frequency, at the aerial site.

True communal operation of a mobile radio service by a number of small users in a locality would certainly mean a saving in money (only one fixed station would be needed), man-power (only one operator) and, of course, frequency space, as only one channel would be required to serve the half-dozen or so users. We were glad, therefore, to learn on enquiry that the P.M.G.'s mobile radio committee is actively considering whether licences should be granted to communal fixed stations.

In the United States they have what is known as the miscellaneous common carrier system under which a company sets up a fixed station for passing messages to an almost unlimited number of operators of radio-equipped vehicles. But over here, of course, such a scheme would run counter to the P.M.G.'s monopoly in radio communication.

Further Notes on the Sensitive Three-

PERFORMANCE IMPROVED BY ADDING A DIODE TO THE R.F. STAGE

By H. E. STYLES, B.Sc.

HE description of the above receiver published in the December, 1955, issue of Wireless World made reference to various special features of the circuit for which advantages of one kind or another were claimed. Subsequent experience with the receiver has brought to light one further special characteristic, in this instance one which must be regarded as a drawback although its elimination can readily be accomplished. As this particular feature may give rise to somewhat mysterious effects, it seems desirable to describe its nature, cause and methods of elimination.

It has been found that, in some circumstances, the automatic gain control of the receiver fails to function properly when the receiver is first switched on. The symptoms of this are severe overloading on local signals and oscillation without the characteristic "motor-boating" when reaction is sufficiently increased. When such trouble occurs, it can be overcome either by momentarily switching off the receiver or by momentarily short-circuiting the suppressor of the r.f. valve to its cathode. Following such action, the trouble has not been observed to recur during subsequent operation of the receiver, but it reappears when the receiver is switched on again after a period of disuse.

These facts leave no doubt that the abnormal behaviour can be attributed to the accumulation of

CRYSTAL DIODE

150Ω

150Ω

15μF

Left: Fig. 1. Method of wiring an EA50 or similar thermionic diode into the r.f. stage.

Right: Fig. 2. If a crystal diode is preferred it can be arranged as shown here:

a positive charge on the suppressor grid of the r.f. valve by the mechanism described in the letter from S. W. Amos on page 224 of the May, 1954, issue of Wireless World. That the trouble is not always encountered can probably be explained as follows:—

When the receiver is first switched on, all three valves are in a non-conducting state and, since the metal rectifier of the power supply functions without any time lag, the potential of the r.f. valve's suppressor grid becomes raised to the "no load" voltage of the power supply. If, then, the detector valve commences to draw current before the r.f. valve, the anode potential of the former drops to its normal working value as does the suppressor grid of the r.f. valve. In such case the circuit performs correctly and no difficulty arises.

If, on the other hand, the r.f. valve commences to conduct before the detector valve, it does so whilst its suppressor grid is still at a highly positive potential relative to its cathode. In such circumstances, the suppressor grid readily loses electrons by secondary emission and, owing to the high resistance in series with the suppressor, this may suffice to maintain the electrode at a high positive potential despite the subsequent fall in the detector anode potential when the detector valve commences to conduct. In such case, the functioning of the automatic gain control system is completely upset with consequent production of the previously described symptoms of abnormal behaviour. Momentary interruption of the power supply, or short-circuiting of the r.f. valve's suppressor and cathode, will both result in the removal of the accumulated positive charge on the suppressor grid, which will not reappear so long as the detector valve remains conductive.

It follows that the trouble may be cured by interchanging the detector and r.f. valves if these happen to be sufficiently different in respect of warming-up characteristics, but such procedure cannot be regarded as particularly satisfactory as valve characteristics may well change at different rates during life. Moreover, a circuit which is sensitive to such variations in valve performance cannot be regarded as very suitable for general use.

The employment of a power supply having a time lag greater than the warming-up time of the detector valve would presumably overcome the difficulty, which might also be avoided by inserting a small amount of resistance in the heater wiring of the r.f. valve, sufficient to lengthen its warming-up period without seriously affecting its working characteristics. Undoubtedly, however, the most satisfactory solution of the problem is the one mentioned in S. W. Amos' letter, to which reference has been made; namely, the connection of a diode between the suppressor grid and cathode of the r.f. valve so as to preclude the possibility of the suppressor becoming

Valve T.R.F. Receiver

appreciably more positive than the cathode. This

addition is shown in Fig. 1.

This may be effected either by substituting a 6F33 for the EF50 r.f. valve as the former incorporates the required diode as an integral part of its construction, or by adding to the circuit a suitable diode with its anode connected to the suppressor grid of the r.f. valve, the cathode of which is connected to the cathode of the diode. The author has adopted the latter alternative using an EA50 which, with care, can be soldered directly into the wiring of the receiver thereby avoiding any major alteration in the layout. This modification has proved to be a complete cure for the trouble in question though the receiver can no longer strictly be described as a three-valve set. An even simpler solution would be to employ a crystal diode, in which case one suitable for a peak inverse voltage of something more than fifty should be used; see Fig. 2.

The introduction of the diode makes no difference to the normal performance of the receiver but, since it prevents the r.f. valve's suppressor grid from going positive, the gain control potentiometer can be set so as to obviate attenuation of relatively weak signals; in other words the gain control can be given any desired degree of delayed action. If, however, this is done, it will be found that automatic control of reaction becomes less satisfactory, there being a tendency for weak signals to cause increased regenera-tion instead of the greater stability which characterizes the circuit when no delay of gain control is present. Apart from this drawback, which can probably be disregarded for most purposes, a small degree of delay is advantageous as a means of rendering the receiver less susceptible to changes in supply voltage and, in particular, as a means of ensuring that the receiver will function without trouble during initial stages of warming up.

East-West Hemisphere V.H.F. Link

THE first long-distance v.h.f. radio station in Europe utilizing the ionospheric scatter mode of propagation is nearing completion on a north-western slope of the Chiltern Hills. It is being erected by the United States Air Force and forms part of a comprehensive v.h.f. chain linking the U.S.A. and U.S.A.F. bases in the far north, and when the new station comes into operation, with bases in Europe also.

Since the Atlantic cannot be bridged in a single hop, 1,400 miles being about the maximum by this mode of propagation, the English station will transmit to and receive from an ionospheric scatter station in Iceland, which is integrated in the U.S.A.F. American continental chain of long-distance v.h.f. stations.

As the radio frequencies involved are no higher than our Band I television nothing unusual is required in the way of transmitters or receivers and the main interest

lies with the aerial system.

base to base.

propagation elsewhere in this issue a comparatively small stack of yagis will suffice for reception of ionospheric scattered signals; at the new U.S.A.F. station broadside arrays of four-in-line horizontal dipoles are used backed by a V-shaped reflecting curtain of wires. Each aerial system is about 160ft wide, 90ft deep and about 120ft high; one will be used for transmitting and two in space diversity for reception. Each dipole element is a cage-like construction of wires resembling two cones

As shown by an illustration in an article on scatter

Some of the towers supporting one of the v.h.f. aerial arrays used for direct communication with Iceland, a distance of some 1,100 miles or so, using frequencies adjacent to Band I television. Some idea of the great size of the array can be gained from the appearance of the erectors working on it

Unfortunately no details of the design gain, beam angle or bandwidth are available, but it is understood that the system is expected to provide facilities for simultaneous operation or at least eight communication channels. One or more may be speech channels and the remainder teleprinter or its equivalent.

Nothing definite can be gleaned as to the likelihood of exchanging television programmes with the U.S.A. over a link of this kind, but some of the technical personnel on the site were quite optimistic over its ultimate practicability. There is a lot yet to be learned of this newest mode of v.h.f. propagation, and it is interesting to record that reception on this site of the Icelandic transmitter is now being effected on a long-wire aerial and quite frequently on a single folded dipole. However, its location ensures a good signal-to-noise ratio.

This system of propagation is subject to variations in signal amplitude, but it is said there is a usable signal for about 98 per cent of the year.



WORLD OF WIRELESS

I.T.A. Goes North

COMMERCIAL television extends to the Midlands on February 17th. Although initially opening with a reduced effective radiated power of 50 kW, the service area of the Lichfield I.T.A. transmitter will not differ very much from that shown in our October issue. It is planned to increase the e.r.p. to 200 kW within a few months.

The transmitting equipment is provided by Pye and the mast and aerial system by Marconi's. As already announced, the station will operate in Channel 8 (vision 189.75 Mc/s, sound 186.25 Mc/s).

The site finally chosen for the Yorkshire I.T.A. station is Emley Moor, which lies between Huddersfield and Barnsley, and planning permission has been given by the Denby Dale Urban Council. The I.T.A. hopes to issue very soon a map showing the anticipated combined service areas of the Lancashire and Yorkshire stations.

The first annual report of the I.T.A. (H.M.S.O. 2s) sheds some light on the controversy which arose on the co-siting of stations. It was apparently suggested by the B.B.C. that at the Crystal Palace site the Corporation should broadcast the I.T.A.'s programmes on a relay basis, but this was not considered satisfactory as "it would have meant complete engineering dependence on the B.B.C."

New B.B.C. Stations

TWO links in the B.B.C.'s proposed chain of v.h.f. sound broadcasting stations, Pontop Pike and Wenvoe, were brought into service on December 20th. Each of the three transmitters at Pontop Pike, near Newcastle—one for each service—has an effective radiated power of 60 kW. They radiate on 88.5, 90.7 and 92.9 Mc/s. The transmitter at Wenvoe, near Cardiff, is a temporary set-up to permit the early introduction of a v.h.f. service in South Wales where medium-wave reception is particularly bad. The transmitter, operating on 94.3 Mc/s, has an e.r.p. of 30 kW. Two more transmitters will be ready in the Spring.

The B.B.C. has announced that owing to delays in the delivery of equipment the completion of the permanent aerials at the North Hessary Tor and Rowridge television stations will be delayed. They will not be in service until April and May, respectively. Also the opening of the v.h.f. sound broadcasting stations at Meldrum and Divis will be delayed until March.

Not Transferable

ASKED in the House of Commons if he would make car radio licences transferable with a car, the P.M.G. stated that a car radio licence, like a car driving licence, is in law a personal authority to the licensee and is not transferable with the car to another person. If the holder of a car radio licence sells his car and gets another, the licence can be made to cover his new car.

Organizational, Personal and Industrial Notes and News

Doyen of Technical Journals

HISTORICALLY speaking, the technical journal is quite a new thing. Specialist publications were rare until after the repeal in 1855 of the infamous newspaper tax—the so-called "tax on knowledge." One of the periodicals then launched was *The Engineer*, which is now celebrating its centenary.

During its long career *The Engineer* has missed little in the way of significant engineering developments in any field, and was quick to appreciate the possibilities of wireless telegraphy, a subject referred to several times in 1897. A leader on "ethereal telegraphy" described Marconi's apparatus as "extremely ingenious, having for its object the getting out of the Hertzian vibrations sufficient work for telegraphic purposes." The peroration displayed an appreciation of underlying principles that was often lacking in the literature of the period: "Finally, let us add that there is nothing in common between the ethereal telegraphy of which we have spoken and telegraphy by induction. The phenomena are wholly distinct."

Rolls-Royce Reproduction

A RECENT demonstration of sound reproduction in the best modern tradition was that arranged by Victor Buckland, of Derby, for the benefit of some 500 Rolls-Royce employees. It was more than a straightforward presentation of selected records for it opened with a brief history of sound recording, complete with working examples of early phonographs, progressing to the high-quality equipment made by several well-known companies, including G.E.C., Lowther and M.S.S.

The pattern for these lecture-demonstrations which are so fashionable to-day was undoubtedly set by G. A. Briggs at the Royal Festival Hall. Some readers will, however, recall the excellent demonstrations given by P. G. A. H. Voigt in pre-war days.

PERSONALITIES

On the resignation of Sir Edward C. Bullard, Sc.D., F.R.S., from the directorship of the National Physical

Laboratory, Dr. R. L. Smith-Rose, C.B.E., D.Sc., M.I.E.E., who is director of radio research in the Department of Scientific and Industrial Research, has been appointed acting director pending the appointment of a successor. Sir Edward, a director since 1949, has accepted a fellowship at Caius College, Cambridge. Dr. Smith-Rose has been director of radio research since 1948 and was previously superintendent of N.P.L. radio division.



Dr. William Shockley, "father of the transistor," has left the Bell Telephone Laboratories, where he has been director of transistor physics research, and has joined Beckman Instruments, of Fullerton, California. It was whilst leading a team working on a programme of solid state physics research at the Bell Telephone Laboratories, which he joined in 1936, that the transistor was evolved. Dr. Shockley is to organize a research group for Beckman Instruments on the development of semi-conductors.

When awarding Professor H. S. W. Massey, F.R.S., the Hughes Medal of the Royal Society, the president stated that "He was the first to apply the theories of attachment and recombination to problems of the ionosphere and he led the way in reviewing the results of the radio experimenters and in trying to explain them." Dr. Massey, who was a member of the Radio Research Board of the Department of Scientific and Industrial Research from 1946 to 1950, is Quain professor of physics at University College, London.

Dr. Willis Jackson, F.R.S., director of research and education with Metrovick, was a member of the delegation sponsored by the Atomic Energy Authority which recently visited the Soviet Union.

R. E. Burnett, M.A. (Oxon.), A.M.I.E.E., A.Inst.P., who joined the Marconi Company in 1950 as manager of education and technical personnel and principal of the Marconi College, has been appointed deputy general manager of Marconi Instruments, Ltd., of St. Albans. A few months ago he relinquished his educational appointment to become assistant to Marconi's general manager and has recently visited the U.S.A. to study industrial management at Columbia University. Before going to Marconi's he dealt with the Technical and Scientific Register of the Ministry of Labour.

Ananta B. Sarkar, M.Sc., Grad.Inst.P., Grad. Brit. I.R.E., has joined H. J. Leak and Company for research on sound reproduction problems, particularly the development of the combined electrostatic loudspeaker and bass cone-speaker system for domestic use. Mr. Sarkar, who is 27, received his M.Sc. from London University for his thesis on measurement of acoustic impedance which he wrote following research in the physics department of Chelsea Polytechnic. He also has a M.Sc. degree from the University College of Science and Technology, Calcutta. Since 1953 he has been with Standard Telephones and Cables.

Three more appointments to its technical staff are announced by Granada TV Network, contractors responsible for the week-day programmes to be radiated by the Yorkshire and Lancashire I.T.A. stations. D. J. Burton, who was from 1941 to 1953 in the operation and maintenance division of the B.B.C., is appointed technical supervisor of outside broadcasts. D. G. Thompson, who was for two years also in the same division of the B.B.C., is appointed an assistant sound engineer. R. W. Mills, who during the war was with the Air Ministry's Aeronautical Inspection Directorate as a supervisor inspector in the radio communications division and for the past three years has been on the recording staff of E.M.I. Studios, is also appointed assistant sound engineer.

OUR AUTHORS

D. M. Leakey, who is one of the authors of the article on "ultra-linear" output transformers in this issue, joined the General Electric Company in 1953 on completing a three-year course at the City and Guilds College where he specialized in communications and electronics. After a two-year graduate apprenticeship with the G.E.C., he is now back at the City and Guilds College on a G.E.C. scholarship studying for a higher degree. During his apprenticeship he spent six months in the acoustics laboratory at the Research Laboratories, Wembley, under F. H. Brittain, who is well known to W.W. readers for his work on the metal-cone loudspeaker.

R. B. Gilson, co-author with D. M. Leakey, has for thirty years specialized in the design of small iron-cored transformers for the electrical and communications industries. He is interested in high-quality sound reproduction as a hobby and is a director of R. F. Gilson, Limited, manufacturers of transformers and chokes.

E. J. Jordan, who is in charge of loudspeaker enclosure development with Goodmans Industries, Limited, contributes in this issue the first of two articles on this subject. Mr. Jordan, who is 27, is also responsible for the design of some of the company's loudspeakers. He joined Goodmans in 1952, prior to which he was for six years in the radio service department of the G.E.C. at Westminster.

OBITUARY

A. A. Kift, who retired in 1945 from the Marconi Company, has died at the age of 74. He joined the company in 1902 and after a course at the Marconi College, which was then at Frinton, was appointed to the engineering staff and was at one time assistant engineer-in-chief.

WHAT THEY SAY

Silence Wasn't Golden.—"It appears that the magnetic field set up by the generators in an aircraft can completely erase a tape recording, but it is understood that wrapping each recording tape carefully in tin foil prevents erasure."—G.P.O. spokesman, commenting on a spool damaged during air transport.

The Amateur Spirit.—"Has anyone had a crack at amateur radar?"—Sir Noel Ashbridge, at the opening of the R.S.G.B. Exhibition.

IN BRIEF

October's increase of 194,413 Television Licences (the greatest in any one month) brought the total to 5,078,262. The number of sound only licences at the end of October was 9.130,223, including 286,755 for car radio. The overall total for broadcast receiving licences in the U.K. was 14,208.485.

Television Receiver Sa'es for October were the highest ever recorded—282.000. This was undoubtedly due to the pre-Budget spending spree. Just over 50 per cent of the purchases were credit transactions.

Purchase Tax on sound and television receivers in the first nine months of 1955 contributed £6.75M and £21M, respectively, to the National Exchequer.

Servicing Exams.—We would remind prospective candidates for the 1956 examinations in radio and television servicing (held jointly by the Radio Trades Examination Board and City and Guilds Institute) that the closing dates are January 15th (television) and February 1st (radio). Entry forms and regulations are obtainable from the R.T.E.B., 9 Bedford Square, London, W.C.1. Since the formation of the Board in 1942, the number of candidates taking the radio servicing examination totals 2,652 and 609 have sat for the television examination introduced in 1950.

Aerial Link.—For the first television relay from Havana, Cuba, to the United States recently an aircraft, flying at about 12,000 feet above the Florida Straits, was used for the relay station. Signals from Havana were picked up by the aircraft and relayed to Miami, Florida, where they were injected into the network of the National Broadcasting Company. The distance between the two cities is approximately 230 miles.

Marconi Memorial in U.S.—Signora Degna Marconi Paresce unveiled a bust of her father in the Hall of Fame of the Engineering Societies Building in New York in October. At the unveiling the president of the American I.E.E. recalled that when addressing the Institute in 1922 Marconi forecast what we now know as radar. In his short-wave experiments he had noted

reflections from solid objects and expressed the opinion that this property might be utilized for the detection of ships or land in darkness or fog.

Membership of the Radio Society of Great Britain again showed a rather heavy drop during the year ended June 30th. This reduction of 1,576, bringing the total membership to 8,159, is attributed in the annual report to the decision reached at the end of 1953 to increase subscription rates. An analysis of the membership in the report reveals that 62 per cent are licensed amateurs.

If plans materialize the British Forces Network in Germany will this month cease broadcasting in the medium-wave band and go over entirely to v.h.f. Eight of the nine f.m. stations have been in use experimentally for some months.

S.I.M.A. Electronics Section.—The new chairman of the electrical and electronics section of the Scientific Instrument Manufacturers' Association is A. G. Peacock, director of Mervyn Instruments, Woking. He succeeds P. Goudime, the managing director of Electronic Instruments, of Richmond. The vice-chairmen of the section, which now has over forty members (nearly a third of the Association's total membership) are R. Y. Parry, of Ekco Electronics, and L. A. Woodhead, of Cossor Instruments.

QRP.—The winning entry in the QRP Society's contest for portable amateur equipment was a transmitter-receiver submitted by John J. Yeend (G3CGD), of Cheltenham. A miniature single-valve band-switch transmitter entered by V. E. Brand (G3JNB), of Surbiton, was second and a crystal check oscillator by G. B. Moser (G3HMR), of Windermere, was third. Sec.: John Whitehead, 92 Rydens Avenue, Walton-on-Thames, Surrey.

Two short courses on colour television and experimental servo-mechanisms begin at the Southall Technical College, Middlesex, in the next few weeks. The television course, at which the lectures will be given by members of the staff of E.M.I. Research Laboratories, is on Wednesdays at 7.0, beginning on January 25th (fee £1). The six lectures on servo-mechanisms open on February 2nd (fee 10s).

Among the papers to be read at the conference on Cloud Physics being held in the Department of Meteorology, Imperial College, London, S.W.7, on January 4th and 5th is one on radar studies of clouds and precipitation. The conference is being organized jointly by the Physical Society and the Royal Meteorological Society.

R. A. Cail (not Gail as stated last month) is the lecturer on January 19th at the Woolwich Polytechnic, London, S.E.18, in the series on Automation. His subject is automatic control of machine tools. On January 24th J. A. Sargrove will deal with automatic machine and process control. Lectures are free and seats can be reserved on application to the Polytechnic.

Lichfield Tests.—The aerial of Belling & Lee's Band III pilot transmitter at Lichfield has been raised to the 350-foot level on the permanent I.T.A. mast. Transmitting times are Monday to Friday 9.30 a.m.-12.30, 2.0-5.30, 7.30-8.30, Saturday 10 a.m.-1 p.m.

Design of Furniture for housing domestic soundreproducing equipment is the subject of the leading article in the January issue of Art in Industry.

EXHIBITION NEWS

Television Show.—The annual exhibition of the Television Society, scheduled to be held this month, has been postponed until March owing to the difficulty of securing suitable accommodation. It will be held at the Royal Hotel, Woburn Place, London, W.C.1, from March 6th to 8th. The first day is reserved for members of the society; admission on subsequent days being by ticket obtainable from the Television Society, 164, Shaftesbury Avenue, London, W.C.2.

Audio Show.—The eighth exhibition of sound recording and reproducing equipment, organized by the British Sound Recording Association, will be held on May 26th and 27th in the recently completed new hall of the Waldorf Hotel, London, W.C.2. There will be accommodation for over 40 exhibitors (last year there were 24) and some 12 rooms for demonstrations.

The annual P.A. Show, organized by the Association of Public Address Engineers, will this year be open to the public each afternoon. It will be held at the Conway Hall, Red Lion Square, Holborn, London, W.C.1, on April 25th and 26th.

The biennial Production Exhibition and Conference, sponsored by the Institution of Production Engineers, will be held at Olympia, London, W.1, from May 23rd to 31st. Among the members of the organizing committee is R. Telford, general works manager, Marconi's W.T. Company.

Montreal and Toronto will again be the venues for this year's Canadian Audio Shows, which will be held from January 18th to 21st (Montreal) and February 1st to 4th (Toronto). They are being organized by Emery Justus who was responsible for last year's Audio Shows, the first to be held in these cities.

Atoms, Electrons and Industry, is the title of an exhibition which the electrical and electronics section of S.I.M.A. is organizing in Bristol from June 6th to 8th.

BUSINESS NOTES

A new record company, Recordiscs (London), Limited, with offices at 23 Great Pulteney Street, London, W.1, has been formed to produce extended-play 78 r.p.m. records. The company has taken over a part of the factory of Norton Plastics, at Heanor Road, Ilkeston, Derbyshire, for the pressings. Recordiscs are sole British licensees for the system developed by the North American company, M. E. Kopelman, Ltd. The playing time of the discs, which will cost 5s 6d, including purchase tax, will be 6½ minutes. The company is also producing 10-in long-playing records which will cost 13s 8d.

Automation Consultants and Associates, Limited, is the name of a new company which has been recently formed to advise on matters connected with automatic production—technical, managerial, economic, social and architectural. The address is 18 Berkeley Street, W.1, and the directors include Sir Walter Puckey and J. A. Sargrove.

A joint demonstration of mobile military radio equipment has been staged by Mullard and Plessey. The two Army-type vehicles, which have toured Western Europe, are equipped with h.f. transmitter and receiver and four v.h.f. transmitter-receivers, all of which are designed to specifications drawn up by the Signals Research and Development Establishment (M.o.S.) and conform to N.A.T.O. requirements.

C. G. Mayer, European technical representative of the Radio Corporation of America, informs us of the setting up of Laboratories RCA, Limited, at Hardturmstrasse 169, Zurich 5, Switzerland, to provide facilities in Europe for fundamental research by R.C.A. The laboratories, of which Mr. Mayer is managing director, will be under the direction of Dr. Albert Rose.

It is announced in the annual report of Electric and Musical Industries that the company will shortly start test transmissions with colour television equipment, operating in Bands 4. and 5. The tests will be radiated from the 200-foot mast at the company's laboratories.

The annual report of Radio and Television Trust, Limited, which now has only one operating subsidiary company (Airmec, Limited), records that Crompton Parkinson, Limited, well-known electrical manufacturers, have acquired the whole of the cumulative redeemable preference stock and also 82% of the sinking fund certificates.

An agreement providing for the integration of the study and development of electronic control equipment for machine tools has been concluded between the E.M.I. Group and the Cincinnati Milling Machine Company, of America. E.M.I. has recently installed in a Norwich factory what is believed to be the first electronic analogue machine tool control equipment to be put on routine production work in this country.

Electro Methods, Limited, instrument makers, of Caxton Way, Stevenage, Herts., have completed an arrangement with Winchester Electronics Incorporated, of U.S.A., whereby they will manufacture certain components including connectors for printed circuits. The connectors are intended for use between printed circuitry and conventional wiring.

Plessey Development Company has been formed to control the establishment and development of a number of new Plessey enterprises in this country. It will be mainly concerned with Anglo-American collaboration in design and production. In order to unify the control of the research units set up by Plessey in various parts of the country, another new company, Plessey Research, Limited, has been formed.

Continental Radio and Electronics, Limited, which, as announced last month, has been formed to market in this country equipment manufactured by Continental-Rundfunk G.m.b.H., of Germany, is now established at 3, Farringdon Road, London, E.C.1. (Tel.: Chancery 4131.) At the same address is Diktar Limited, set up to market the tape recorder of that name.

The London representative of the A.R.F. Development Corporation, a subsidiary of the Armour Research Foundation of Illinois Institute of Technology, Chicago, has notified us that Collaro have concluded licence agreements with the Corporation enabling them to use the many patents held by Armour in the field of magnetic recording. E.M.I. have also made licence agreements with the A.R.F. Development Corporation.

Electric Audio Reproducers, Limited, have moved their offices, service department, stores and development section from the factory at Worton Road, Isleworth, to The Square, Isleworth. (Tel.: Hounslow 6256)

The service sections of Aerialite have been centralized at Congleton, Cheshire, where a department to deal exclusively with trade technical problems has been set up.

Woollett Sound and Wireless Equipment, of Wells Park Road, London, S.E.26, have appointed John Lionnet and Company, of 62/63, Queen Street, London, E.C.4, as sole export agents for the Woollett transcription gramophone turntable.

The Ministry of Transport and Civil Aviation has approved the Lustraphone noise-cancelling microphone and headset attachment for use in aircraft.

The Patent Department of Associated Electrical Industries, which incorporates the B.T.-H., Metrovick and Siemens Patent Departments, is now at 64-66, Coleman Street, London, E.C.2. (Tel.: Monarch 1030.)

Deroy Sound Studios, of Little Place, Moss Delph Lane, Aughton, Ormskirk, Lancs., who specialize in vinylite pressings, have substituted the word "Service" for "Studios" in their name.

Goldring Manufacturing Company, Limited, have closed their north London and Woodford, Essex, works and have now centralized manufacture at 486/488, High Road, London, E.11. (Tel.: Leytonstone 1081 and 1252.)

The external video modulation frequency given in our note on the Rohde and Schwarz v.h.f. signal generator last month (page 620) should have been 6.5 Mc/s. In quoting the price, mention should have been made that nearly £150 was duty and that exemption from this is in some cases granted by the Treasury.

OVERSEAS TRADE

An order for a complete new broadcasting station near Baghdad has been received by Marconi's. Four 100-kW transmitters will be installed, two being for the m.f. service and two for h.f. operation. The contract also includes the provision of a four-channel s.h.f. radio link between the studios and the transmitter, a half-wave mast radiator and a short-wave aerial system. The station is scheduled for completion by next October.

Iraq.—A fully automatic multi-channel radio-telephone network between Makinah (the headquarters of the Basrah Petroleum Co.), the oil fields at Zubair, fifteen miles south-west, and the loading port of Fao, has been set up by Automatic Telephone and Electric Company. The f.m. equipment carries up to 36 speech channels in the 160-Mc/s band and the voice frequency dialling equipment operates at 2,520 c/s.

H. C. Willson, chairman and managing director of Reproducers and Amplifiers, Ltd., of Wolverhampton, is on a two months' business tour of South Africa and the Rhodesias.

A contract, valued at approximately £40,000, for the supply of radar for the Jan Smuts airport—the largest civil airport in the Union of South Africa—has been awarded to Marconi's. The S232, which is being installed together with four display consoles and ancillary gear, was described in our May, 1955, issue.


Among the British instrument makers who participated in the joint display at the Atomics Exposition at Cleveland, Ohio, in December were Automatic Coil Winder, Burndept, Edwards High Vacuum, Electronic Instruments, Ekco Electronics, E.M.I. Research, Fleming Radio and Labgear.

U.S.A.—Lafayette Radio, of 100, Sixth Avenue, New York 13, N.Y., are seeking a source of supply in the United Kingdom of miniature electrolytic and by-pass capacitors.

Also from the U.S.A. comes an agency enquiry for a British combined a.m./f.m. broadcast receiver to retail at about \$85. Interested manufacturers should communicate direct with Alfred Blom-Cooper Co., Inc., 10927, West Pico Boulevard, Los Angeles, 64.

Uganda.—Electronics, Ltd., P.O. Box 1869, Kampala, who already represent a number of manufacturers of radio and electrical equipment, want to act as agents for manufacturers of tape recorders and tapes.

Denmark.—The Copenhagen importers, Ditz Schweitzer, have notified us that they have moved to Bredgade 37.



CONTROL CONSOLE for the sound reproduction system being fitted in the "Empress of Britain" by Pye Marine. It includes two 3-speed playing desks, tape recorder and an all-wave broadcast receiver.

LOUDSPEAKER ENCLOSURE

DESIGN

By E. J. JORDAN*

I.—Alternative Methods: Their Advantages and Disadvantages

IN the first part of this article the theory underlying the principal types of loudspeaker enclosure is reviewed, and formulæ associated with the major design factors are given.

This will be followed later by a discussion of some recent developments in which an improved low-frequency performance has been achieved in cabinets of relatively small volume.

HE loudspeaker enclosure has the task of doing something (useful or otherwise) with the lowfrequency radiation from the rear of the loudspeaker cone, which would otherwise cancel the radiation from the front of the cone.

Before examining various methods of overcoming this, let us establish the principles on which our

future arguments will be based.

We shall regard the moving parts of a loudspeaker as a mechanical system which at low frequencies is analogous to an electrical circuit, as shown in its simplest form in Fig. 1.

The complete analogy is revealed by an examination of the electrical and mechanical equations viz.

Force =
$$M \frac{d^2S}{dt^2} + R \frac{dS}{dt} + SK$$

E.m.f. =
$$L \frac{d^2Q}{dt^2} + R \frac{dQ}{dt} + \frac{Q}{C}$$

where M= mass, L= inductance, S= displacement, Q= charge, C= capacitance, K= stiffness and R= resistance.

There are, of course, other analogies, but the above lends itself more readily to discussions of the pro-

posed nature.

Assume for a moment that the loudspeaker is mounted on an infinite baffle. It will be seen, that the power developed in R_a (Fig. 1) is a function of the current through it. Comparing

the above equations it will be seen that $i\left(=\frac{dQ}{dt}\right)$

is analogous to the cone velocity $v\left(=\frac{dS}{dt}\right)$. Hence

it is the cone velocity, and not the displacement, that is responsible directly for the radiated output power, v^2R_a .

From this it would seem that, if the radiated power is to be independent of frequency, the resistive components of the circuit should be high relative to the reactive components. This is not so in practice, since at frequencies where the wavelength is longer than twice the cone diameter the value of Ra falls as the frequency is lowered. The reactance of M_c also falls, however, and the increasing velocity resulting from this may largely compensate for the fall in R_a to the extent that the radiation remains substantially constant, down to a frequency where

$$\omega M_c - \frac{1}{\omega C_c} \rightarrow 0$$
. Here the velocity of the cone

rises sharply, and is limited only by Ra, Rc and Ra. This produces an increase in the radiated power and is the resonant frequency of the loudspeaker.

Below this frequency, the impedance of the circuit rises as the frequency falls, due to the reactance of C_c , consequently the radiation falls very sharply. The resonant frequency may thus set the limit to the low-frequency response of the loudspeaker.

The above may be shown by considering the expression for the radiated power at the frequencies

P =
$$v^2 R_a = \frac{\text{Force}^2}{Z_M^2} \cdot \frac{2\pi \rho f^2}{c} \cdot (\pi r^2)^2$$
, where r is

the radius of the cone. Above resonance if $R_{M} << X_{M}$ (mass)

$$P \propto \frac{Force^2}{X_M^2} \cdot f^2$$

This is the condition of mass control, and since

This is the condition of mass control, and since $X_M^2 \alpha f^2$, P is independent of f.

Above, at, or below resonance, if $R_M >> X_M$ P $\alpha \frac{\text{Force}^2}{R_M^2} \cdot f^2 \alpha f^2$

$$P \propto \frac{Force^2}{R_M^2} \cdot f^2 \propto f^2$$

This is the condition of constant velocity, and P falls with f at the rate of 6dB/octave.

Below resonance if $R_{M} << X_{M}$ (stiffness),

$$P \propto \frac{Force^2}{X_M^2} \cdot f^2 \propto f^4$$

This is the condition of constant amplitude and P falls with f at the rate of 12dB/octave.

Above resonance if R_M is comparable to X_M

$$P \propto \frac{Force^2}{Z_M^2} \cdot f^2$$

and P falls with frequency at a rate determined by the ratio $\frac{1}{R_{\rm M}^2 + X_{\rm M}^2}$.

In all cases the radiation resistance is small

^{*}Goodmans Industries Ltd.

relative to the total mechanical impedance of the system; its effect on the velocity has therefore been

neglected.

So far, it has been assumed that the loudspeaker is mounted in an infinite baffle. The analogous circuit is similar to that of a loudspeaker mounted in free air, except that the baffle produces a large increase in R_a and a small increase in L_a .

It is very important to realize that any baffle or enclosure may be represented in the analogy by a series impedance Z_b which will tend to reduce the cone velocity, but, depending upon the nature of this additional impedance, partial compensation may be effected by resonant phenomena over at least part of the low-frequency range.

The effective mechanical impedance presented to

the cone, due to any acoustical impedance $Z_{\rm A}$ is given by: $Z_{\rm M}=Z_{\rm A}~(\pi r^2)^2$ where $Z_{\rm A}$ is the vector sum of Z_r and the acoustic impedance due to the mounting. At low frequencies

$$\mathbf{Z}_{r} = \mathbf{R}_{r} + j\omega \mathbf{L}_{r} \approx \frac{2\pi\rho f^{2}}{c} + j\frac{0.85\rho\omega}{\pi r}$$

Impedance Curves.—A very convenient way of measuring the effects of the enclosure on the output of the loudspeaker, is to plot the impedance/frequency curve of the loudspeaker, when housed in the enclosure. If a base line is drawn at a value equal to the clamped impedance of the voice coil, then the impedance curve relative to this line is directly proportional to the velocity of the cone.

The relationships between the electrical impedance (Z_E) the mechanical impedance (Z_M) and the velocity (v) of a loudspeaker system, are as follows: where B = flux density in the magnet system, I = length of voice coil conductor enveloped by

flux, i = current flowing in coil.

Back e.m.f. due to the motion of the coil:

$$\mathbf{E} \propto \mathbf{B} l v = \frac{\mathbf{B}^2 l^2 i}{\mathbf{Z}_{\mathrm{M}}}$$

Motional impedance of the coil:

$$Z_m = \frac{E}{i} \propto \frac{B^2 l^2}{Z_M}$$

Total electrical impedance:

 $Z_{E} = Z_{vc} + \hat{Z_{m}}$ where Z_{vc} is the clamped impedance of the voice coil.

From above $v \propto \frac{1}{Z_M} \propto Z_m$

If the component parts of Z_M are expressed in c.g.s.

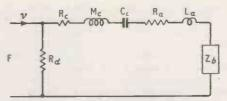


Fig. 1. Simplified electrical analogue of mechanical properties of a moving-coil loudspeaker.

terms then Z_m will be in electro-magnetic units. Impedance curves often give a far more accurate assessment of the performance of an enclosure than pressure response curves, since the latter depend not only on the cone velocity but, in the case of vented enclosures, upon the port radiation as well. Pressure curves are also greatly affected by diffraction and while they are invaluable in demonstrating the overall radiation from a loudspeaker system, they do not show clearly the action of the various acoustic components due to the enclosure on the loudspeaker cone.

Wall Mounting.—The nearest practicable approach to the infinite baffle condition is by mounting the loudspeaker in a wall e.g. a partition wall between two rooms.

This method of baffling a loudspeaker ensures complete separation between the front and rear radiation of the cone and imposes a relatively low mechanical impedance to the cone velocity. extent of the low-frequency response is limited

by the resonant frequency of the cone.

For wall mounting it is therefore desirable to use loudspeaker having a low-frequency, highlydamped cone resonance. The damping in this case will be mainly electromagnetic, i.e. a high value of R_d in the analogy, tending to produce constant velocity conditions and resulting in a falling low-frequency response, as we have shown. Since under these conditions the cone displacement at resonance does not exceed the level required to maintain the velocity constant, a considerable amount of bass lift may be applied from the amplifier to compensate for this loss at low frequencies. The bass lift required commences at the frequency at which the wavelength is equal to twice the cone diameter, and has a slope which may be determined either aurally, or from the expressions previously given, the latter being possible only when the necessary loudspeaker parameters are known.

		velocity of sound in air. compliance of air in closed	SYMBOLS $X_{cb} = \text{reactance of air in closed}$ $R_a = R_r (\pi r^2)^2$.
	_	cabinet. compliance of cone suspen-	R_o = resistance due to friction in Z_A = total mechanical reactance. Z_A = total acoustic impedance.
1	=	sion. force applied to cone. $\omega/c =$ wave constant.	R_d = mechanical resistance due to Z_r = acoustic radiation impedance. voice coil damping. Z_b = impedance due to loud-speaker mounting.
La	=	$L_r (\pi r^2)^2$. acoustic radiation mass	R_{r} = radiation resistance. Z_{M} = total mechanical impedance. Z_{m} = motional impedance of coil.
Me	=	mass of cone system mass of air in vent.	$R_r = \text{total resistance component of } \mu = \text{coefficient of shear viscosity.}$ $\text{vent} = R_r + R_s.$ $\rho = \text{density of air.}$
P		radiated acoustic power.	$v = \text{velocity of cone.}$ $\omega = 2\pi f.$ ustical quantities, and e.m. units for electrical, have been assumed throughout.

A consideration which should be borne in mind, particularly in the case of wall mounting, is that the aperture in which the loudspeaker is mounted will behave as a tube of length equal to the thickness of the wall or baffle, and in so doing will exhibit a number of harmonically related resonances and anti-resonances, causing irregularities in the treble response. There are, of course, a number of obvious remedies for this, e.g. bevelling the edges of the aperture or mounting the loudspeaker on a sub-baffle.

Finite Baffles.—If the baffle is finite, at some low frequencies, depending on its size, back-to-front cancellation will occur, and the limiting baffle size for a given low-frequency extension is:

$$l = \frac{c}{2f}$$

if the baffle is rectangular and *l* is the length of the smallest side.

If the bass response is to extend down to a reasonably low frequency, the necessary baffle size will be relatively large, e.g. a square baffle suitable for reproduction down to 60 c/s will have a side of 9.42ft. A loudspeaker acting as a treble unit in a crossover system should be mounted on a baffle large enough to work down to half the crossover frequency.

For the sake of convenience, baffles often take the form of open-backed cabinets. In such cases, in addition to the normal baffle action, the cabinet will behave, more or less, according to its depth, as a tuned pipe, and will exhibit a number of harmonically related resonances, the lowest of which will approximate to:

$$f = \frac{c}{2\left(l + 0.85r\right)}$$

where l is the depth of the cabinet, $r = \sqrt{A/\pi}$ if A is the area of the open back.

It is these resonances that contribute to the unnatural "boomy" quality evident in many commercial reproducers.

Closed Cabinets.—Alternatively a method of preventing back-to-front cancellation, is to completely enclose the rear of the loudspeaker cone. Under these conditions, however, the enclosed air will apply a stiffness force to the rear face of the cone.

This may be represented by a mechanical reactance X_{cb} the value of which is given by:

$$\frac{\rho c^2 (\pi r^2)^2}{\sigma V}$$

where πr^2 = piston area of cone and V = volume of enclosure.

In the analogy, this reactance appears as a series capacitance as shown in Fig. 2.

In order not to raise the cone resonance unduly, the value of C_b must be large relative to C_c . Since, for a given loudspeaker system, C_b is the only variable, it must be large.

It has been found that, for a 12-in loudspeaker having a fundamental cone resonance at 35 c/s, the volume of an enclosing box would need to be of the order of 12 cu ft for its reactance to be sufficiently low not to impair the low-frequency performance of the speaker.

There are a number of factors in the design of loudspeaker enclosures which should be considered,

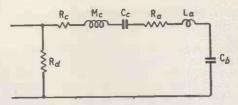


Fig. 2. Analogue circuit of m.c. loudspeaker in a closed cabinet.

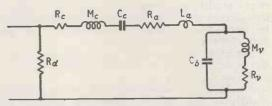


Fig 3. Analogue circuit of m.c. loudspeaker in a vented cabinet.

These are common to most types of enclosure and are:

Shape of the Enclosure.—As the frequency is lowered the radiated wavefront from the loud-speaker cone tends to become spherical, consequently the boundary edges of the loudspeaker enclosure constitute obstacles in the path of the wavefront. This results in (a) bending of the wavefront (diffraction), and (b) secondary radiation from these edges. This secondary radiation will produce interference patterns, causing irregularities in the frequency response of the system.

These effects are largely dependent on the shape of the enclosure, and will be smallest for a spherical enclosure, and greatest for a cube. Since the cabinet has to be a presentable piece of furniture, there are certain limitations on its shape. Fortunately, however, the effects of diffraction are not very serious, and it is not difficult to reach a compromise.

Corner Position.—Consider a source of sound that is small compared to a wavelength and situated in free space. The radiation from this source will be of equal intensity at a given distance in all directions, i.e. spherical.

If a large flat wall is placed near the sound source, then the total radiation will be concentrated into a hemisphere, and its intensity will then be doubled. Similarly, if a second wall is placed near the sound source at right angles to the first, the total radiation will be concentrated into one-quarter of a sphere and its intensity will be four times greater. A third wall at right angles to the other two will increase the intensity eight times.

A loudspeaker standing in the corner of the room may, at medium low frequencies, be regarded as similar to the second case, and approaching the third case as the frequency calls to a point where the wavelength is much greater than the height of the speaker above the floor.

Construction.—At frequencies where the wavelength is comparable to the internal dimensions of the enclosure, reflections between inside wall faces will occur, resulting in standing-wave patterns, which in turn will produce irregularities in the frequency response of the system.

These standing waves may be considerably reduced (a) by lining the enclosure walls with soft felt or wool thus providing absorption at points of maximum pressure, (b) by hanging curtains of the same material near the centre of the enclosure, thereby introducing resistance at points of maximum velocity.

A further point to be considered is that the material (usually wood) from which the enclosure is made, possessing both mass and compliance, will be capable of movement and will resonate at one or more frequencies and, in so doing, will (a) behave as a radiating diaphragm and (b) modify the air loading on the cone, both of which will produce unwanted coloration in the reproduction. The enclosure should, therefore, be made of as thick and dense a material as possible.

Vented Enclosures, Reflex Cabinets.—One method of overcoming the disadvantage of the closed cabinet, is to include in the cabinet wall an orifice or vent.

An enclosure, suitably vented, will apply to the rear of the loudspeaker cone an impedance which offers the cone a maximum degree of damping at, or near, its resonant frequency and the radiation from the vent around this frequency will be more or less in phase with the frontal radiation from the cone, i.e., the back radiation is inverted. Before we describe the nature of this impedance, we will describe the Helmholtz resonator, the principle on which the design of vented and reflex cabinets is based.

For the benefit of readers not familiar with this resonator, it consists simply of a partially enclosed air cavity having a communicating duct to the outside air.

An enclosed volume of air will have a stiffness reactance equal to $\rho c^2/\omega V$.

The air in the duct will move as a homogeneous mass, the reactance of which is given by:

$$\frac{\rho l' \omega}{\pi r_{\rm el}^2}$$

where πr_v^2 is the cross-sectional area, and l' is the effective length of the duct.

This system will have a resonant frequency at which the mass of air in the duct will move most readily, bouncing, as it were, on the elasticity of the air in the enclosure. This occurs when the sum of the reactances, which are opposite in sign, is zero.

Equating the two expressions and transposing for f, we have

$$f = \frac{c}{2\pi} \sqrt{\frac{\pi r_v^2}{Vl'}}$$

which is the usual expression for the natural frequency of a Helmholtz resonator.

In actual fact, this is only an approximation, since the full expression for the mass reactance should contain a Bessel term for the load on the vent, due to the air outside the cabinet, but in practice this is small enough to be neglected.

Some of the air adjacent to the end of the duct moves with the air in the duct, and thus becomes added to it. The effective length of the duct, therefore, is greater than its actual length. Rayleigh shows that the increase at each end is:

$$\delta l = \frac{8}{3\pi} r_v$$

where r is the radius of the duct.

The total effective length is, therefore:

$$l' = l + \frac{16}{3\pi}r_v = l + 1.7r_v$$

If the duct is not circular, $r_v = \sqrt{A/\pi}$, where A is the cross-sectional area of the duct.

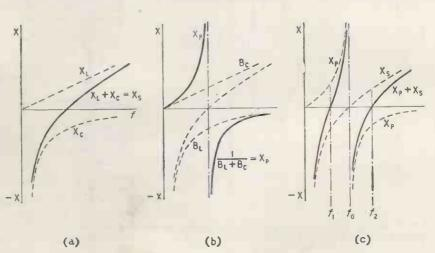
Returning now to the subject of loudspeaker enclosures, a vented cabinet containing a loudspeaker will exhibit a resonance in accordance with the above description, which will be reasonably independent of the loudspeaker cone resonance.

When the cabinet resonance is excited by the loudspeaker, the motion of the air in the vent will reach its maximum velocity and will be in phase with the motion of the cone. At this frequency, therefore, the air in the cabinet will come under the double compressive and rarefactive forces of both the cone and air in the vent; consequently, its effective stiffness rises, and the resulting impedance applied to the rear of the cone becomes much higher at this frequency than at any other.

If the resonant frequency of the enclosure is made to coincide with that of the cone, the latter receives maximum damping at its resonance and any peak in the radiated power at this frequency is removed.

In addition to this, the reduction in cone displacement results in a considerable increase in the power-handling capacity of the loudspeaker and

Fig. 4. Variation of reactance with frequency of the circuit elements of Fig. 3. $X_L =$ total mass reactance of series section; $X_O =$ total stiffness reactance of series section; B_L and B_C are the mass and compliance susceptances of parallel section, and X_B and X_P the total series and parallel reactances, respectively.



in a reduction of harmonic and intermodulation distortion. Although the velocity and therefore the power radiated from the cone is reduced around this frequency, the overall radiated power from the system is increased considerably, due to the very high air velocity at the vent. Unlike the cone there is no physical limitation to the displacement of the air in the vent.

Below the resonant frequency of the enclosure the stiffness reactance becomes high, and the system behaves as though the air mass in the vent were coupled directly to the mass of the cone. At some frequency the reactance of this combined mass will become equal to the stiffness reactance of the suspension system of the cone. A resonance will occur at this frequency, the amplitude of which will be considerably lower than that of the initial cone resonance, and the radiation from the vent will be in anti-phase with that from the cone.

Above the resonant frequency of the enclosure the mass reactance of the vent becomes high, and the cabinet behaves as though it were completely closed, presenting a purely stiffness reactance to the rear of the cone. At some frequency the combined stiffness reactance of the cone suspension system and the enclosure will become equal to the mass reactance of the cone. At this frequency a further resonance will occur, and again the amplitude will be considerably less than the cone resonance.

Now let us consider the nature of the impedance presented to the rear of the cone by a vented enclosure. Since this impedance rises to a maximum value, a parallel tuned circuit is indicated in the analogy Fig. 3, where \mathbf{R}_v and \mathbf{M}_v are the vent components.

By drawing the reactance sketches for the complete system, we are able to see clearly the derivation of

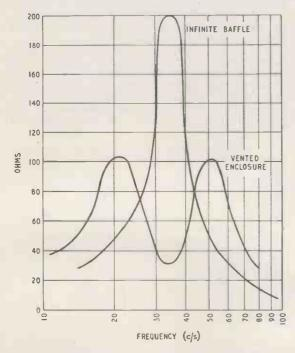


Fig. 5. Impedance/frequency response of a loudspeaker on an infinite baffle and in a vented enclosure.

the resonant frequencies described above Fig. 4.

Figs. 4(a) and 4(b) show the well-known reactance sketches for the series and parallel sections of the circuit respectively. When these are added, we have Fig. 4(c) which exhibits three critical frequencies f_1 , f_0 and f_2 . It will be noticed that at f_1 and f_2 the reactance falls to zero, and at f_0 rises to infinity. The corresponding impedance curve, together with the impedance curve, taken with a loudspeaker mounted on an infinite baffle is shown in Fig. 5.

Whilst a reflex (vented) enclosure is much smaller than a completely closed cabinet for a given bass extension, the reduction in size is limited by the mechanical impedance it imposes on the cone, at frequencies away from its resonance (f_o) . In the design of these enclosures it is important, therefore, to calculate the impedance over a wide range of frequencies, to ensure that this does not become excessive.

To accomplish this, the various components of the enclosure are expressed as follows: Referring to Fig. 3.

$$C_b = \frac{V}{\rho c^2}$$

$$R_v = R_s + R_r$$

$$M_v = \frac{\rho l}{\pi r_v^2}$$

R_s is resistance due to air viscosity in vent

$$= \frac{\sqrt{2\mu\rho\omega}}{\pi r_v^3} l$$
R_r is radiation resistance of port = $\frac{\rho ck^2}{2\pi}$

Having already met the first two expressions, the new symbols appearing in the second two expressions are: μ , the coefficient of shear viscosity and $k = \omega/c$, the so-called wave number or wave constant.

It is convenient to express all dimensions in c.g.s. terms.

The acoustical impedance of the enclosure Z_{ab} may be obtained from the usual expression for an $L \subset R$ circuit of this type, i.e.

$$Z_{ab} = \frac{R_v - j\omega[C_bR_v^2 + M_v(\omega^2M_vC_b - 1)]}{\omega^2 C_b^2 R_v^2 + (\omega M_v C_b - 1)^2}$$

where all terms are in acoustical units.

Expressing this as the modulus of the mechanical impedance, we have:—

$$|Z_b| \ = \left[\frac{R_v^2 + \omega^2 M_v^2}{\omega^2 C_b^2 R_v^2 + (\omega M_v C_b - 1)^2} \right] (\pi r^2)^2$$

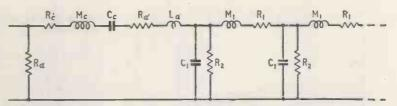
At the resonance of the enclosure, the right-hand expression in the denominator becomes zero, the

Z approximates to
$$\frac{M_v}{C_b R_v} (\pi r^2)^2$$
.

This is the dynamic impedance of the circuit and is the value of a purely resistive component which may replace the parallel circuit at a resonance in the analogy.

The "Q" of the enclosure is given by $\frac{\omega M_v}{R_v}$ and is normally much higher than that of the cone system and is therefore not critical. It has been found that an optimum performance is given by the reflex enclosure if the cross-sectional area of the vent

Fig. 6. Equivalent circult of m.c. loudspeaker mounted in a labyrinth, M_1 , C_1 , distributed mass and compliance of labyrinth. R_1 , R_2 , viscous resistance and absorption resistance respectively.



is made approximately equal to the piston area of the cone.

The required enclosure volume for coincident resonance is then obtained from a derivation of the formula for a Helmholtz resonator, and is given by:

$$V = \pi r^2 \left[\frac{c^2}{\omega^2} \cdot \frac{1}{l+1.7r} + l \right]$$

In this equation 1 is the length of the duct or tunnel, which usually extends into the enclosure, and the volume of the duct has therefore, been added to the expression. Broadly speaking, increasing the tunnel length decreases the overall volume until a point is reached where the increase in total volume, due to the increased tunnel length, is exceeding the reduction in the volume required to correctly tune the enclosure. The tunnel length for minimum volume is:

$$l = \frac{c}{\omega} - 1.7r$$

Another limitation on the length of the tunnel is that it must not exceed 1/12th of a wavelength at the resonant frequency of the enclosure, otherwise the contained air would not behave purely as a mass.

We have seen that the reduction in size of a reflex cabinet is limited by the increase in mechanical impedance presented to the cone.

There are, however, marketed enclosure designs which are based on the foregoing principle. These are extremely small, yet appear to have a substantial

bass response.

It is evident from the expression for the resonant frequency of a vented enclosure that the enclosed air volume may become as small as we like, and the resonant frequency made low by having a very small vent and tunnel area. Such an enclosure has a very high mechanical impedance, thereby limiting the cone velocity at very low frequencies. Also, owing to the very resistive nature of the vent, the two lower resonances shown for a loudspeaker in a vented enclosure are highly damped, and the upper resonance is prominent, resulting in an accentuated bass radiation around this frequency, hence, the apparent bass efficiency.

The amplitude and frequency of this upper resonance may both be reduced by facing the cone into a restricted aperture such as a slit, but this introduces serious irregularities in the response and

will be discussed in a subsequent article.

The Tuned Pipe.—This is based on the well-known organ pipe principle. In order to exclude modes of resonance other than the air column resonance, the end of the pipe remote from the speaker should be either fully open or fully closed.

In the case of the open pipe, resonances will occur at frequencies corresponding to all even numbers of quarter wavelengths, and anti-resonances will occur at all odd numbers of quarter wavelengths. For the closed pipe, the reverse is true.

One method of applying these properties to loudspeaker mounting, is to use an open pipe with the loudspeaker mounted at one end, the length of the pipe being such that its fundamental anti-resonance coincides with the cone resonance thus securing some of the advantages of a reflex enclosure.

A closed pipe may also be used in the same manner, in which case the length of the pipe need only be about half that of the open pipe. However, the impedance presented to the cone by this method is high, and a serious reduction in cone velocity may result at low frequencies. The radiation from the open end of the open pipe increases the radiation efficiency of this system to some extent.

The length of an open pipe for a given frequency of anti-resonance f is:

$$l = \frac{c}{2f} - 1.7 \sqrt{\frac{A}{\pi}}$$

where A is the cross-sectional area of the pipe.

The length of a closed pipe for a given and

The length of a closed pipe for a given antiresonance frequency f is:

$$l = \frac{c}{4f} - 0.85 \sqrt{\frac{A}{\pi}}$$

Whilst these pipes are a little more simple to construct than reflex enclosures, their overriding disadvantage is the presence of all resonances and anti-resonances occurring at every quarter wave length, and it is virtually impossible to damp the enclosure and to absorb all the resonances without severely attenuating the required fundamental. A way of partially overcoming this is described in a patent by Voigt. This is to mount the speaker in the wall of a pipe which is closed at one end and open at the other, the position of the loudspeaker being 1/3rd of the pipe length away from the closed end. By this means, the first resonance above the fundamental (3rd harmonic) will be cancelled.

The Labyrinth.—The labyrinth consists of a very long tube, usually folded and heavily lined with absorbing material, with the loudspeaker mounted at one end. The labyrinth is probably the cleanest way of disposing of unwanted back radiation, which, having left the rear of the loud speaker cone at one end of the tube does not reappear at the other. It does not really matter therefore, whether this far end is open or closed.

The analogous circuit is that of a transmission line and is shown in Fig. 6. The sound energy, due to the back radiation from the cone, is largely dissipated in the resistive components R_1 and R_2 , where R_1 is due to the viscous losses between the air in motion and the lining on the internal surfaces of the labyrinth, and R_2 is due to the absorption of sound energy at these surfaces.

As the frequency is increased, R₁ increases and R₂ decreases. Therefore, if the labyrinth is to be effective at the lower frequencies, the lining must be fairly thick. If, however, this begins to take

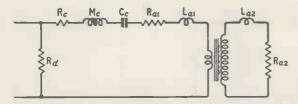


Fig. 7. Electrical analogue of m.c. loudspeaker with horn loading. R_{a1} and L_{a1} represent the air load on the side of the diaphragm not coupled to the horn. R_{a2} and L_{a2} constitute the air load at the mouth of the horn.

up an appreciable part of the cross-sectional area of the labyrinth, the air loading on the rear of the cone, which is normally quite high in this type of enclosure, will become excessive, resulting in a severe reduction in the radiated power at these frequencies. The cross-sectional area should, therefore, be at least equal to the piston area of the cone, and, to achieve the necessary dissipation of sound energy from the rear of the cone, the effective path length of the labyrinth should be as great as possible, the minimum length being set empirically at a quarter wavelength equivalent to the lowest frequency to be reproduced.

Under these conditions, the impedance presented to the rear of the cone is quite high and mainly resistive, so that the cone approaches constantvelocity operation and behaves in the manner

previously described for this condition.

The Horn.—Horn loading is the most efficient form of loudspeaker mounting and, if the horn were large enough, it would give a performance superior in every respect to any other form of loudspeaker mounting.

The action of the horn can be most readily grasped by consideration of the analogous circuit.

The major problem in all the systems so far discussed has been to compensate for the fall in R_{α} at low frequencies. The use of a transformer would be an obvious answer if this problem were an electrical one, and, applying this to the analogy, we have Fig. 7. Acoustically, such a transformer is analogous to the horn, which may be used to match the relatively high mechanical impedance of the loudspeaker cone to the radiation resistance, and, by making the mouth of the horn large, this resistance does not become so low at low frequencies.

From the analogy, since the effective radiation resistance reflected back to the primary of the transformer is very high, the cone operates under constant velocity conditions and no resonance is

evident.

Below a certain frequency the acoustic resistance of a horn falls sharply and its reactance (mass) rises. This cut-off frequency is determined by the dimensions of the horn and, since size-for-size an exponential horn maintains its efficiency to a lower frequency than a conical horn, the former is more often used. The cross-sectional area (A_x) of the exponential horn at any distance x from the throat is given by:

 $A_x = A_0 \epsilon^{mx}$ where A_0 is the throat area and m the flair constant.

The cut-off frequency is given by: $f_c = \frac{mc}{4\pi}$

The diameter of the mouth should not be less

than a quarter wavelength at f_c , otherwise the horn will tend to exhibit the resonances similar to a tuned

Most text books on electro-acoustics deal very fully with the horn, and there is little point in our doing so here, especially since, due to its size, an adequately large horn is rarely encountered. Although many small folded horn designs are capable of impressive (if not accurate) reproduction, let it suffice to say that a horn capable of presenting a constant radiation resistance down to 30 c/s to the cone of a 12-in loudspeaker would be over 12ft long and have a mouth diameter of about 9½ft.

Conclusion.—The different types of loudspeaker enclosures number as many as the possible combinations of L C R in series with the analogous cone circuit.

Some time ago, the thought arose that an excellent method of designing a loudspeaker enclosure would be to state the ideal velocity characteristics, and then determine an electrical impedance which, when placed in series with the analogous cone circuit, would produce these characteristics. It would then remain to transpose this impedance into acoustical terms and to evolve an enclosure having the required component values.

This line of development has been followed to a successful conclusion and will be described in the

second part of this article.

COMMERCIAL LITERATURE

Unit Radio Masts, built up from 10-ft triangular-section units in mild steel, with a maximum height of 150ft. Stays at 20-ft or 30-ft intervals. Weight: 7lb per foot of length. A light alloy derrick pole is used for erection. Descriptive leaflet from British Insulated Callender's Construction Company, 30 Leicester Square, London, W.C.2.

Miniature R.F. Cables, Polythene and Teflon insulated, with outside diameters from 0.12in to 0.255in and impedances from 50Ω to 115Ω . Also miniature r.f. screened connectors to fit. Leaflets from Transradio, 138a Cromwell Road, London, S.W.7.

High Quality Amplifier and pre-amplifier. Output (main amplifier) 10 watts with less than 0.1% distortion at 400 c/s. Frequency response 30 c/s-30 kc/s within ±0.5 dB. Feedback 26 dB in main loop. Pre-amplifier has tone controls, etc., and switch for selecting various input characteristics. Specification on a leaflet from Phillips and Bonson, Pond Works, 8 Millfields Road, London, E.5.

Precision Oscilloscope, for observing pulses and transient phenomena, with high beam-current c.r.t., maximum sweep speed of 0.05 µsec per centimetre, calibrated time and voltage scales, trigger with calibrated delay, and pulse generator for triggering external equipment. Specification from Newport Instruments (Scientific and Mobile), Newport Pagnell, Bucks.

Coils and Transformers for f.m. receivers, high-quality amplifiers and other equipments. Also two 12-watt high-quality amplifiers with different input sensitivities; distortion claimed to be less than 0.02% and frequency response of 10 c/s-25 kc/s ±1 dB. Leaflets from Stanley Sound and Vision Products, Stanley Works, The Green, Pirbright, Surrey.

Noise-Cancelling Microphone, for close talking in noisy surroundings, giving steep decline of output with increased distance from speaker's mouth. Output about 1 mV; impedance 25Ω; frequency response peaked at 1.7 kc/s and flat to 3.5 kc/s. Also microphone floor stands, table stands and table bases. Leaflets from Lustraphone, St. George's Works, Regents Park Road, London, N.W.1.

Long-duration Tape Monitor for logging of messages, instructions, reports, etc. Simultaneous recording of any number of channels and many other facilities. Brochure from Simon Equipment, 46-50 George Street, Portman Square, London, W.1.



THE LATEST AMATEUR EQUIPMENT; HOME BUILT AND COMMERCIAL

A N innovation at this year's amateur radio exhibition held by the Radio Society of Great Britain was the presentation of an appropriately worded plaque for the most outstanding piece of amateur-built equipment in the show. The award went to D. Deacon (G3BCM) for a very compact transmitter-receiver measuring 16in high, 12in wide and 7in deep, and which can be used as a fixed, a portable, or a mobile station. It covers all amateur wavebands from 10 to 160 metres either by crystal control or by v.f.o. Plug-in coils or crystals are used and the rated power is 10 to 12 watts.

The receiver, mounted below the transmitter, is a 7-valve superhet covering the medium waveband, as well as all amateur bands down to 10 metres. The coils are in a detachable unit which slides into a recess in the panel.

No important changes were apparent in singlesideband technique this year although the stand devoted to it was well equipped with a variety of units, including a receiver designed primarily for s.s.b. work.

The u.h.f./v.h.f. section yielded some interesting items; one was a 24-cm transmitter, or rather the final 72- to 24-cm tripler cavities and aerial system. The latter consisted of a spun aluminium paraboloid reflector with dipole and dummy aerials fed by 24ft of 50-ohm coaxial cable. Careful matching by coaxial tuning stubs enables this length of feeder to be used without appreciable loss. The aerial is said to give a power gain of 8 to 10. Motor rotation with remote control is employed.


From coherers to transistors is a long stride and there cannot be many active amateurs now who can claim to have used both. This thought was provoked by a 70-cm field-strength meter comprising a small trough line, silicon detector and transistor d.c. amplifier shown by H. W. Pope (G3HT), one of the shrinking band of pre-1914 amateurs. It was built into a 2oz tobacco tin and is said to be most useful for exploring around 70-cm aerial systems and measuring front-to-back

Amateur television was represented by two most interesting outfits. One was a 405-line 50-frame interlaced system using B.B.C. standards throughout shown by Ivan B. Howard (G2DUS/T). It used a Staticon camera for "live" transmissions, an impressive feature was the excellent "pictures' obtained in the hall with the minimum of lighting. The whole outfit costs about £250, but as an example of what can be done for, say, £25, M. Cox showed a 200-line 50-frame home-built television transmitter operating on a closed circuit


using "surplus" parts throughout.

The "camera," for stills only, works on the flying-spot principle and utilizes an ex-radar c.r.

The commercial section mustered some 13 firms.



Compact all-band transmitter-receiver shown by D. Deacon, adjudicated the most meritorious amateur exhibit.



Above: Avo Model TFM a.m./f.m. signal generator covering 5 to 225 Mc/s.

Right: Forty-inch paraboloid reflector with close-up view of doublecavity resonator tripling from 72 to 24 cms (S. C. Tucker G5DT).

not counting the Royal Air Force display and publishers of technical journals. Four exhibitors showed transmitters complete or in unit or kit form. The modern style of self-contained band-switched

self-contained band-switched "table top" set was exemplified by the Panda PR120V, covering 10 to 80 metres and operating at 150 watts input, telephony and telegraphy. It was accompanied by the Panda "Cub," a 25/40-watt version covering 10 to 170 metres (amateur bands only, of course). The former costs £150 and the latter £65.

Since many amateurs have power supplies and modulators available, the transmitter shown by Labgear (Model LG300 Mk II) is of special interest as it comprises only the r.f. portion. It is bandswitched for 10 to 80 metres, has a variable master oscillator, operates at 150 watts input and is fully screened and protected against spurious radiation on all bands. A very recent addition is a power and modulator unit assembled in a matching style cabinet. The transmitter, less 813 output valve, costs £57 15s and the companion power/modulator unit £80 complete.

The transmitter "foundation" units developed by the Minimitter Company have now been extended to cover the two-metre band and further two-metre equipment was shown by P.C.A. Radio. This firm had a most compact transmitter-receiver designed primarily for mobile use, but also applicable as a fixed station. It is crystal controlled, can be operated from a 12-V battery or mains, is rated at 12W and complete with all accessories costs £75 for battery operation. A mains unit costs £10 10s. This equipment is now available as a kit, which with drilled chassis and all parts, except valves and crystals, costs £25.

The latest in skeleton slots was seen on the J-Beam stand; known as the slot-beam, models were shown with from 2 to 24 parasitic elements. A typical 2-metre model, comprising three stacked slots with 6 reflectors, gives a gain of 14 dB (over dipole), has a horizontal beam width of 70 deg and

BACK OF AERIAL REMOTE CONTROL UNIT

COOLING FAN & MOTOR (REFLECTOR)

DIPOLE



A 70-cm field-strength meter using silicon crystal and transistor d.c. amplifier assembled in a 2-oz tobacco tin (A. W. Pope).

LIST OF COMMERCIAL EXHIBITORS

Automatic Coil Winder & Electrical Equipment Co. Ltd., Douglas Street, London, S.W.I. Cleminson's Agencies Ltd., 36 Clifton Gardens, London, N.W.II. General Electric Co. Ltd., Kingsway, London, W.C.2. Harwin Engineers Ltd., 101-105 Nibthwaite Road, Harrow,

Middlesex.

J-Beam Aerials Ltd., Cleveland Works, Weedon Road Industrial Estate, Northampton.

Labgear Ltd., Willow Place, Cambridge.

Measuring Instruments (Pullin) Ltd., Winchester Street, Acton, London, W.3.


MinImitter Co., 37 Dollis Hill Avenue, Cricklewood, London, N.W.2.

N. W. Z. Multicore Solders Ltd., Hemel Hempstead, Herts. Panda Radio Co. Ltd., 58 School Lane, Rochdale, Lancs. P.C.A. Radio, Beavor Lane, Hammersmith, London, W.6. E. J. Philpotts Metalworks Ltd., Chapman Street, Loughborough. Standard Telephones & Cables Ltd. (Brimar), Footscray, Sidcup, Kenr.

costs £7 10s (less mast). Models were shown for Band III television and 70 cm.

Single and multi-range test meters were shown by Pullin; Avo had their customary display of Avometers supported this year by a new a.m./f.m. signal generator covering 5 to 225 Mc/s on fundamentals. A.M. is available over the whole range, but f.m. over the 60- to 120-Mc/s portion only. F.M. is by means of a ferrite-type reactance unit giving up to $\pm 150 \,\mathrm{kc/s}$ deviation, continuously variable from zero. Provision is made for external modulation.

Since soldering plays a vital part in amateur-



Labgear LG300 MKII 10- to 80-metre transmitter with new power/modulator unit behind.

built equipment the newest in soldering techniques was most appropriately displayed by Multicore Solders. There were wire strippers, all kinds of flux-cored solder and for portable and outdoor use a low-melting-point solder-tape with which perfectly good joints can be made with an ordinary match.

BOOKS RECEIVED

Noise by Aldert van der Ziel. Analysis of the origins of fluctuation noise in electronic circuits, methods of measurement and the design of circuits for minimum noise level. Includes chapters on semi-conductor and electron beam devices. Pp. 450+X1; Figs. 97. Price 60s. Chapman and Hall, 37, Essex Street, London, W.C.2.

The Visibility of Noise in Television by R. D. A. Maurice, Ing. Dr., Ing. E.S.E., A.M.I.E.E., M. Gilbert, Ph.D., B.Sc., D.I.C., G. F. Newell, A.M.I.E.E. and J. G. Spencer. B.B.C. Engineering Monograph No. 3. Discussion of the effects of noise in transmission circuits using cameras with high- and low-velocity beams, visibility of noise as a function of frequency, and the subjective comparison of photographic records of different signal/noise ratios with the original picture. Pp. 23; Figs. 20. Price 5s. B.B.C. Publications, 35, Marylebone High St, London, W.1.

Proceedings of the XIth General Assembly of the International Scientific Radio Union—The Hague, 1954. Vol. X, No. 3. Reports and papers submitted to Commission III on ionospheric radio. Pp. 194; Figs. 23. Price 29s. General Secretariat of the U.R.S.I., 42, Rue des Minimes, Brussels.

R.S.G.B. Amateur Radio Call Book. 1956 edition, giving call signs of amateur transmitters in Great Britain, Northern Ireland, the Isle of Man, the Channel Islands and Eire. Includes call prefixes of foreign countries. Pp. 54. Price 2s 6d (2s 9d by post). Radio Society of Great Britain, New Ruskin House, Little Russell Street, London, W.C.1.

Hi-Fi for Pleasure by Burnett James. Guide for gramophone enthusiasts to the choice of high-quality

reproducing equipment, with a chapter on the playing of old records and advice on the problems of recording characteristics. Pp. 134; Figs. 14. Price 9s 6d. Phœnix House, Ltd., 38, William IV Street, London, W.C.2.

Repairing Record Changers by Eugene Ecklund, Serviceman's guide to the basic principles of recordchanger operation with special reference to American practice. Includes a chapter on magnetic tape recorder mechanisms. Pp. 278; Figs. 222. Price 44s 6d. McGraw-Hill Publishing Company, Ltd., 95, Farringdon Street, London, E.C.4.

CLUB NEWS

Cleckheaton.—The first meeting of the year of the Spen Valley and District Radio and Television Society will be held on January 11th, when a selection of films will be shown. On the 25th, A. Thompson (G2FCL) will speak about 2-metre transmitters. Meetings are held at 7.30 at the Temperance Hall, Cleckheaton. Sec.: N. Pride, 100, Raikes Lane, Birstall, near Leeds.

Coventry.—January meetings of the Coventry Amateur Radio Society will be held on the 2nd, 16th and 30th at 7.30 at 9, Queens Road. Demonstrations of 2-metre equipment will be given at the last meeing. Sec.: J. H. Whitby (G3HDB), 24, Thornby Avenue, Kenilworth, Warwicks.

Edinburgh.—A recorded lecture by C. H. L. Edwards (G8TL) on mobile operation (from the R.S.G.B. tape library) will be given to members of the Lothians Radio Society on January 12th. A fortnight later F. Tuck (GM3BBW) will deal with Band III convertors. The club meets at 7.30 at 25, Charlotte Square, Edinburgh. Sec.: John Good (GM3EWL), 24, Mansionhouse Road, Edinburgh, 9.

EUROPEAN BROADCASTING

A Plea for a New Approach to Planning

By G. H. RUSSELL, Assoc. Brit. I.R.E.

HAT the Copenhagen Plan has been a failure, no one can deny. That the B.B.C. has recognized this fact is proved by its decision to launch a nation-wide v.h.f. service. This can be regarded as a technological advance or as an admission of failure depending upon one's point of view. Nevertheless, the fact remains that the use of v.h.f. for broadcasting is spreading. Western Germany already has complete coverage, Italy's three programmes are radiated over a v.h.f. network of 18 stations and many other countries have adopted this form of transmission on a small or experimental scale. It is then, fairly safe to assume that by the time the B.B.C. v.h.f. programme is completed, a large proportion of Europe will be using these frequencies too.

This poses a question. What use, if any, is to be made of the progressively redundant medium- and long-wave bands? It can, of course, be argued that it does not matter anyway; that v.h.f. broadcasting will bring us the joys of high-quality, interference-free reception, and that in consequence, medium-frequency (m.f.) broadcasting is obsolete. This may be true from a purely technological aspect but the reasons for the continued expansion of broadcasting are not technological but social and political.

"1984 and All That"

From a political point of view, the argument against the abandonment of m.f. broadcasting is very strong. Both television and v.h.f. sound broadcasting —the main media of the future—are of short range. This fact raises the same objection as that made against wire distribution many years ago; that in the hands of an unscrupulous government use could be made of the listener's lack of choice to impart one point of view only. Such a prospect conjures up George Orwell's bizarre world of the "telescreen" but is none the less a possibility on that account. However, this is not a plea for propaganda broadcasting as such; there is far too much of it cluttering up the wavebands already, and the value of it is, to say the least, highly suspect. Rather, this is an appeal for the retention of m.f. broadcasting so that the listener is given the opportunity to listen to other shades of opinion.

From the serious political aspect, let us now turn to the lighter side of the question; that is the entertainment (or social) angle. With m.f. broadcasting it is theoretically possible to receive, in Europe, programmes from something like thirty different countries. With an average of two different programmes per country, there should be, theoretically, a choice of some sixty programmes. Do we need this number of programmes? The answer must surely be an unequivocal "yes"! There really cannot be too many programmes.

There undoubtedly was far more foreign listening in this country before the last war than there is to-day and the decline is almost certainly due to poor reception conditions. Therefore, if it is accepted that the continuation of m.f. broadcasting is desirable, reception conditions must be improved. To do this an examination of the present position must be made. Past errors must be reviewed in order to illustrate the reasons for the present chaos on the medium-and long-wave bands. History does not teach us, as many believe, not to make the same mistakes again, but only how not to make the same mistakes in quite the same way-but even this might prove useful. Finally, politics cannot entirely be eschewed, for many past errors were due to this cause rather than to technical considerations, and if any criticisms are made in this connection which seem anachronistic in the present atmosphere of international bonhomie, the reader is assured that they are made quite dispassionately and with a complete disregard for the geographical position of hypothetical curtains—be they ferrous or non-ferrous metal.

Copenhagen and Its Aftermath

Out of a total of 136 channels in the long- and medium-wave bands, 60 were allocated at Copenhagen as nationally exclusive. These then, are the channels, above all others, from which one would expect to obtain clear reception. After five years only 13 remain exclusive. In order to assess the practical effects of this situation a listening test was conducted at the peak listening hours during an evening in mid-winter, 1954-5. Two receivers were used; one being a wide-band receiver with eight tuned circuits and a pass band in the region of $\pm 7 \,\mathrm{kc/s}$, and the other a standard production domestic receiver with a pass band in the region of ±3 kc/s. The results obtained with a high outdoor aerial showed that only 18 stations could be classified as of entertainment value. In order to present as fair an assessment as possible a listening test was also conducted on stations operating on non-exclusive channels which gave a strong, intelligible signal. Of these, 12 could be classified as of entertainment value, giving a total of 30. However, this may be misleading as a number of stations carry the same programme, so the number of programmes that were received amounted to 20.

An analysis of the results obtained from the

An analysis of the results obtained from the listening test shows that of the 60 exclusive channels 17 were "pirated," 10 suffered from heterodyne whistles which were less than 9 kc/s in frequency, 7 from sideband splash, 4 each from "Luxembourg effect" and severe continuous fading, and 3 each from interference from jamming and navigational stations. Of the "pirates," 47 per cent were

German, 29 per cent Spanish and 23 per cent A.F.N.-Germany. Spain was responsible for 70 per cent of the heterodyne whistles, some of which were due to stations with a power output of as low as 200 watts. Three stations were responsible for causing Luxembourg effect. The biggest nuisance of the trio was the "Voice of America" station situated near Munich and transmitting on 173 kc/s. The other two were Luxembourg 233 kc/s and Allouis on 164 kc/s. The severe fading occurred, as one would expect, on the channels above 1250 kc/s.

This, it should be noted, was the position in London which, geographically speaking, may be regarded as a suburb of Europe. The situation in the centre of Europe can well be imagined, where receivers with "knife edge" selectivity and rotating ferrite aerials are used in an attempt to harvest something of value from the existing chaos; but it is a battle against impossible odds. Hence the popularity of v.h.f. broadcasting in Germany and wire

distribution in Switzerland.

Political Pressure

The position is being continually aggravated by the manœuvring of various transmitters endeavouring to give their listeners a better service; an activity which results in a vicious circle of ever-mounting powers coupled with a battle for the more desirable lower frequencies. It has been said that this chaos arose because the unavoidable demand for channels exceeded the supply. This, of course, is true but represents only part of the story. If only allocations had been made from purely technical and unbiased considerations things might have been very different! As it was, the Copenhagen allocations appear to have been made on the basis of politics, prestige, tradition and influence. Politics were responsible for the fact that neither Germany nor Spain were represented. Prestige and tradition were responsible for Denmark and ourselves retaining long-wave channels in the face of more deserving cases. Influence was responsible for Luxembourg and Monte Carlo being allotted high-power channels. The results were, to say the least, interesting. Germany was allowed a total radiated power of 560 kW and is at present radiating over 3,600 kW. Spain, for reasons of national pride, has shown great determination in using any frequencies but those allocated. A number of countries that were represented raised objections and were, in consequence, non-signatories to the Convention. These were Austria, Egypt, Iceland, Luxembourg, Sweden, Syria and Turkey.

Of these, the most interesting is probably that of Luxembourg; a country with an area of about 1,000 square miles and a population of around 300,000, which, for a number of years before the war, occupied a frequency in the long-wave band for commercial broadcasts to foreign countries. It thereby achieved the doubtful honour of revealing the phenomenon known as the "Luxembourg effect." As an inducement to vacate this valuable frequency, it was allocated an exclusive channel at the high-frequency end of the medium-wave band (1,439 kc/s) with a permitted power of 150 kW! Gratitude for this generosity was expressed by occupying this new channel as well as retaining the low-frequency one (233 kc/s). Even the courtesy of moving 3 kc/s to the new long-wave channel 10

(236 kc/s) to avoid a heterodyne of 6 kc/s on channel 9 has been refused.

There are a number of commercial broadcasting stations in Europe. They are usually situated in Duchies, Principalities, Free Territories and the like. There is nothing inherently wrong in commercial broadcasting except that these stations annex channels without any consideration for their neighbours and radiate powers out of all proportion to the needs of their population. Thus we find Luxembourg with two channels (one exclusive) radiating a total power of 300 kW, and Monte Carlo with an almost exclusive channel radiating 120 kW. More recently another commercial monster, situated in the Saar Territory and calling itself Europe No. 1, has appeared in the long-wave band. Having tried a frequency near that of Radio Luxembourg, thereby incurring the wrath of its rival, it has finally settled in channel 4 (182 kc/s). Andorra is another of these tiny States that have found commercial broadcasting a lucrative proposition. It seems to have lacked the influence of its bigger brother at Copenhagen and was only given a share of an International Common Frequency with a power limited to 2kW. Ever since, the 60-kW Andorra station has been trying to find a home in the medium-wave band.

To complicate the issue still further there are the American Forces in Europe. For the purpose of entertaining their Forces, the Americans were allocated channel 115 (1,554 kc/s) with a permitted power of 70 kW. As an occupying power America was represented at Copenhagen but, because it is not a European country, was not a signatory to the The delegation, moreover, informed Convention. the conference that the U.S.A. was not prepared to implement any allocation plan which provided for only one shared frequency for its Forces programmes and only one programme per zone in Germany. The American Forces Network in Germany now occupies 13 channels (curiously, channel 115 is not among them) with a total power of 400 kW. This attitude towards the Plan set a pattern of behaviour that has regrettably been followed by many lesser

lights.

The Last Straw

Finally, the "cold war" emerged and turned the remaining shreds of the Plan into pandemonium. Berlin, being the centre of the cold war, has also become the centre of lunatic broadcasting. It has no fewer than 11 transmitters radiating a total power of over 1,300 kW. The game there has been for one side to increase its power in an attempt to achieve a dominant position, whereupon the other side, anxious to maintain the status quo, raise theirs. At the time of writing East Berlin is winning by some 350 kW! There are also the propaganda stations. On our side of the "iron curtain" 7 channels are occupied, with a total power of 1,660 kW. It is rather difficult to assess the score on the other side but it is no doubt equally impressive. A side issue is the jamming stations—a development peculiar to Communist countries—which although occupying only channels used for propaganda, cause severe sideband interference. This sorry story can be closed with an idiotic tale. Long-wave channel 3 (173 kc/s) is occupied by Moscow, in accordance with the Copenhagen Plan, using a 500-kW transmitter. Some time ago "The Voice of America." commenced broadcasting on the same frequency with a power of 1,000 kW. The Russians replied with a high-power jamming station on this frequency with the result that they are jamming their own broadcasts!

So much for the past and present, but what of the future? The growth of v.h.f. broadcasting does give Europe a chance to approach the allocation of frequencies in the medium- and long-wave bands in an entirely new way. It is in the hope that Europe, having reached the heights of lunacy, is now willing to approach this subject in a saner mood that the following suggestions are made.

A New Frequency Plan

Three things seem to be desirable if Europe is to have an orderly broadcasting system. The first is a new plan; the second, an authority to implement it; and the third, powers to enforce it.

For any new plan to succeed, it must be based on fixed principles, however arbitrary. The only principles on which it seems possible to base such a

plan are area, population and language. Area being used to define frequency and power; population and language, the number of channels. Such a plan is bound to satisfy no one; but it does have the merit of giving every country a fair proportion of the frequency cake.

Table 1, shows the modus operandi of the suggested plan. Countries within the European broadcasting zone are listed in alphabetical order together with their area taken to the nearest 1,000 square miles, and their population taken to the nearest million. The recommended total power is calculated on a power-to-area ratio of 10:1, or 10 kW per 1,000 square miles. For comparison purposes, the total power permitted under the Copenhagen Plan and the total power now in use are also given. The number of nationally exclusive channels is calculated on the basis of one high-power channel for every country entitled to a minimum of 100 kW total power; one medium-power channel for each country entitled to a maximum power of between 50 and

TABLE I

	Approx.	Approx.	Total power	Total power	Recom- mended	Exclusive Channels			M.W. (B) National		
	(units of 1,000 sq. miles)	population (units of one million)	permitted in Copen- hagen Plan (kW)	in use	maximum power (kW)	L.W.	M.W. (A)	M.W. (B)	M.W. (C)	M.W. (D)	Network Channels
Albania	11	1	127	60	110	_	1	_	_	_	1
Algeria	80*†	9	320	256	800	-	2	-	_	-	-
Andorra	0.2	0.005	2	60	2	-	-	-	_	- 1	ī
Austria	32 12	7	324	575	320	1¶		-	_	-	1
Belgium Bulgaria	43	7	344 187	320	120	-	ī	2	-	_	ī
Communication	3.5	0.3	12	145	430 35	-		400.0	2		
Czechoslovakia	49	13	1084	970	490	-	2	-			
Denmark	1.77	4	294	290	170		î		_	_	- 1
Egypt	14*†	17±	80	102	140	_	i	Ī	_	-	_
Eire	27	3	154	110	270		i	_		-	1
Finland	130	4	494	460	1300	- 1	-	-	-	-	1
France	213	41	2559	1970	2130	1	3	-	ann.	-	-
Germany	138	67	140	3611	1380	1	5		100	_	-
,, A.F.N	-	-	70	390	100	**		-	gm.	-	-
B.F.N	51	8	70 189	8f 228	80	-	ş		-	-	- 7
Greece	36	10	320	548	510 360	_		_	-	_	
Iceland	41	0.2	106	111	410	-		-	-	_	i
Israel	8	2.2	45	79	80		-		2	_	_
Italy	131	47	976	1000	1310	ī	3	ī	_	-	-
Jordan	7*†	0.5	-	20	70	-	_	. 1	* par	_ \	-00
Lebanon	4	1	40	20	40	-	-	-	1	uta	-
Libya	15*†	1	52	-	150	una	- 1	-		-	1
Liechtenstein	0.06	0.01			1	-	-	-	-	- 1	-
Luxembourg	0.12	0.3	150	300	10	-	-	-	1	-	-
M	0.12	0.3	120	120		-	_	-			-
Morocco	120+	9	362	281	1200	-	2	-	_	1	_
Sp. Morocco	5*	í	302	14	50	_	_	_	2	_	_
Netherlands	13	Ti .	242	240	130	-	ī	_			1
Norway	125	3	524	510	1250	1	- 1	_	_		i
Poland	121	25	648	500	1210	i	- 1	1	-	-	-
Portugal	34	9	269	185	340	_	_i	-	-	-	1
Rumania	92	17	317	590	920	-	1	- 1		ute	-
Saarland	1		20	420	10	-	-	-	- 1	-	-
San Marino Spain	0.04 190	0.01	309	350	1000	-		-	-	-	-
C I	173	7	950	350 800	1900 1730	-	1		-	-	ī
Switzerland	16	5	357	350	250¶	19	Ϊ¶=	19	-	_	1
Syria	20*†	3±	74	74	200	171	17	17	-	_	ī
Tangier	0.2	0.1	2	115	200			-		ī	
Tunisia	30+	3	252	140	300		2	_		-	_
Turkey	220	18±	370	270	2200	1	_	1		_	_
United Kingdom	94	51	2451	1900	940		5	_	-	-	_
U.S.S.R. Byelorussia	81	11	240	100	810	-	Ī	-		-	1
" Estonia	18	!	120	120	180	-	1	-	-	-	- 1
" Finno-Karelia	70	1	120	120	700	-	1		-	-	1
" Latvia " Lithuania	25 32	2	142	140	250	-		-	-	-	1
Malalanda (45)	13	3	252 120	250	320	-		440	-	-	1
Dunnin	630†	40±	1452	1430	130 6300		1	-	-	_	
" Ukraine	225	41	882	840	2250	2 2	2	-	-	_	-
Vatican City	0.17	0.0009	100	5	2230	4		-		ī	-
Yugoslavia	96	17 -	934	680	960	-	2	_	-		_

*Populated area. †Estimated area to longitude 40°E. or latitude 30°N. †Estimated population within estimated area. ¶Special allocations—see text. §One channel shared with U.K. to carry same programme after dusk.

100 kW, one low-power channel for each country with a maximum power rating of 10-50 kW, and

The frequency range is divided into five bands,

each with a power limit:

150-285 kc/s (15 channels) 100 kW (53 channels) 100 kW (53 channels) 100 kW (53 channels) 50-90 kW (C) 1,304-1,493 kc/s (22 channels) 10-40 kW (D) 1,502-1,602 kc/s (13 channels) under 10 kW Long wave:

In the plan the l.w. band is reserved for countries with an area greater than 100,000 square miles, with three exceptions. Morocco would normally qualify for a l.w. channel, but taking into account the susceptibility of that part of the world to frequent electrical storms, a medium-wave (A) channel would appear to be preferable. The other two exceptions are Austria and Switzerland which, because of their mountainous terrain, should be given a l.w. channel

in preference to a m.w. one.

Extra exclusive medium-wave channels are allocated on a population and language basis; one (A) channel for every 10 million unit of population over 10 million and one (B) channel for every 5 million unit of population over 10 million. Countries where more than one language (not dialect) is spoken over a wide area are allocated one exclusive channel for each language group; the total permitted power being maintained. Thus, a bilingual country with a total permitted power of 100 kW would receive two (B) channels of 50 kW each instead of one (A) channel of 100 kW. Here again, Switzerland may be regarded as an exception for the reasons given above and it is recommended that in addition to one l.w. channel of 100 kW for the German language group, a further 100-kW m.w. (A) channel for the French language group be allocated, as well as a 50-kW m.w. (B) channel for the Italian language group. It should be noted, however, that language channels are normally not in addition to those based on population.

Power Limitations

Allocations within each band are made in ascending order of frequency according to descending area of territory, but a certain amount of rearrangement would be necessary to reduce adjacent channel interference to a minimum. The procedure for filling the bands is to allot each country one channel in the correct order, then the second channel for each country, then the third, and so on. Power in the l.w. band and m.w. (A) band is normally limited to 100 kW per channel except where the territory lies on the perimeter of the European area, when the maximum power may be raised to a limit of, say, 500 kW in the l.w. band, and 200 kW in the m.w. (A) band. The maximum permitted power shown in Table 1 is a "ceiling" which no country may exceed but does not necessarily entitle it to use that amount of power as a right. The amount of power a country may radiate will depend on the number of channels in each band available to it. This is reasonable since the largest countries receive the lowest frequency channels; a factor which tends to cancel the effects of power to some extent.

Channels may be used for national networks with certain obvious limitations as to power and geographical spacing in order to spread the power over a relatively wide area and to forestall any attempt to defeat the plan by concentrating a large number

of transmitters within a small area.

As well as a power maximum, every band also has a power minimum to prevent wastage of channels. Any country that cannot fulfil the power requirement of any channel allocated to it by the time the plan came into force (or within a reasonable time after) would have to accept a channel in the band appropriate to the power it can use. In the event of this occurring all the remaining stations in that band would be moved to the next lower frequency channel. This would leave a vacant channel at the h.f. end of the band which could be taken up by a country in the next band able to fulfil the power requirements without exceed-

ing its maximum permitted power.

When all the exclusive channels have been filled, 22 channels are left vacant in the m.w. (B) band, 13 channels in the (C) band and 8 channels in the (D) band. It will be found possible to give every country that has so far received only one channel, an exclusive national network channel in the (B) band. This is probably the best use that could be made of the vacant channels in this band and they should be distributed in order of area of territory. The vacant (C) channels could be shared by various countries, and these, in combination with the vacant channels in the (D) band, should be sufficient for the booster stations that are needed in various parts of Europe where there are local propagation difficulties. Low-power international common frequencies can be made use of, in the (D) band, as in the Copenhagen Plan.

Accommodating Commercial Stations

We now come to the question of the commercial broadcasting stations of which there are six at present. It is recommended that they are accommodated in the (D) band. The utmost discretion should be used when considering applications for frequencies for these stations as they also make use of short-wave broadcasting; Andorra uses one shortwave channel, Luxembourg one, Monaco two and Tangier as many as seven. All these territories, of course, would be entitled to the transmitter power and appropriate channel calculated on their area and population. Because the Vatican City uses ten short-wave channels to reach its audience, one medium-wave (D) channel should suffice to cover its

own territory.

The effect of the recommended plan can be seen in Table 2 on the next page. It shows the whole of the long-wave band and the first 20 channels in the medium-wave band. The allocations are in their calculated order and some rearrangement would be necessary to reduce adjacent channel interference. With this plan in operation, it should be possible to obtain reasonably clear reception from over 100 stations in Europe. This represents an improvement of more than three to one over the present situation. There is, however, nothing utopian about it; indeed, some countries may feel they would be making a bad bargain with this plan. If so, they should reflect that what they would lose in quantity, they gain in quality; and if the lack of channels should encourage them to accelerate any contemplated change to v.h.f. broadcasting, that is not necessarily a bad thing.

Certain principles of the Copenhagen Plan have been accepted. These are, the extent of the long-and medium-wave bands (150—285 and 525—1,605 kc/s), 9-kc/s channel spacing and the boundaries of

the European broadcasting area. This area is limited in the east by longitude 40°E, and in the south by latitude 30°N. These lines cut across Russia, Turkey, Syria, Jordan and N. Africa, and only the areas lying within these boundaries have been used as the basis of calculation. Further, large portions of some countries in the Middle East and N. Africa are virtually uninhabited and these areas too have been excluded. In the plan, Russia is regarded as a separate republic within the U.S.S.R. This is to some extent justified, owing to the different languages spoken in the different republics of the Union-Estonia, Byelorussia, Ukraine, etc. Regarding the question of languages, the following countries are regarded as having more than one language: Algeria, Belgium, Cyprus, Czechoslovakia, Israel, Morocco, Spanish Morocco, Tunisia and Yugoslavia, two each; Spain and Switzerland, three each. Whether all these countries normally broadcast in more than one language is a point that requires verification where it affects the number of channels allocated to them.

The most noticeable effect of the plan occurs in the long-wave band, where Austria, Germany, Italy, Spain and Switzerland take the places of Czechoslovakia, Denmark, Iceland, Rumania and the United Kingdom who occupied long-wave channels under the Copenhagen Plan. Of the countries which are eliminated from the band, only Iceland and Rumania

have not yet started a v.h.f. service.

As this is intended as an interim plan to cover the period of the changeover to v.h.f., it is of interest to note the latest position as taken from the Wireless World "Guide to Broadcasting Stations." number of v.h.f. transmitters in use in July, 1955, or planned to be brought into service shortly, were: Austria-11, Belgium-1, Czechoslovakia-1, Denmark-5, Finland-18, France-3, Germany-154, NATO Forces, Germany-8, Gt. Britain-33, Israel

TABLE 2

Channel	kc/s	Counti	гу	kW
	LONG-V			
- 1	155	Russia		> 500
2 3	164	Ukraine		>> 500
3	173	Turkey		>> 500
4	182	France	***	100
5	191	Spain		100
6	200	Sweden		100
7	209	Germany	***	100
8	218	Finland		100
9	227	Norway		100
10	236	Poland	4	100
ii	245	Italy		100
12	254	Austria		100
13	263	Switzerland		100
14	272	Russia		> 500
15	281	Ukraine	***	
15				>> 500
	MEDIUI	M-WAVE BAND	(A)	
1	529	Morocco		> 200
2	539	Jugoslavia		100
2	548	United Kingdom		100
	557	Rumania		100
4 5	566	Byelorussia	***	100
6	575	Algeria		100
7	584	Finno-Karelia	***	
8	593	Greece	***	100
9	602		***	100
10		Czechoslovakia	***	100
	611	Bulgaria	***	100
11	620	Iceland	*** ***	> 200
12	624	Hungary		100
13	638	Portugal	***	> 200
14	647	Lithuania	***	100
15	656	Tunisia	***	>200
16	665	Eire		100
17	674	Latvia		100
18	683	Syria		>200
19	692	Estonia		100
20	701	December		100
	701	Denmark	***	100

-7, Italy-35, French Morocco-8, Netherlands-6, Norway-2, Portugal-2, Saarland-1, Sweden-2, Switzerland—2, Ukraine—1, Vatican City—2, and Yugoslavia—1. From this it can be assumed that the pattern of medium-frequency broadcasting is changing from that of providing a primary national service, to that of providing a service to outlying or sparsely inhabited districts and, possibly, an international It is on this conception that the plan is based, and it is for this reason that the extended* medium-wave band and the 9-kc/s channel spacing of the Copenhagen Plan have been accepted. By about 1965, it may be possible to approach the problem in an entirely different light and listening in the medium-wave band may become a positive pleasure.

Frequency Planning Authority


To launch this plan, or something similar, would require an international conference, but only agreement on principles would be necessary, the details being left to a European Frequency Planning An authority of this nature is a long Authority. overdue necessity for Europe. It should have complete power over the frequency range, 100 kc/s-2 Mc/s and should wield its authority from a permanent headquarters in a politically neutral country. From there, the new plan and any further plans would be implemented and it would deal with all fresh applications for channels, increases or decreases in power, monitoring and so on. Its executive staff should consist of physicists, engineers and geographers, and, it should be needless to add, no politician should be allowed within its doors.

The thought has no doubt crossed the reader's mind that no plan can possibly succeed in this wicked world without enforcement. This is an issue that has hitherto been shirked, possibly through the lack of a suitable instrument of enforcement. Fortunately, the "cold war" has suggested a suitable method-that of jamming stations. How effective these are can easily be verified by tuning round the medium-wave band during any evening. Two or three high-power jamming stations situated at strategic points in Europe should deter recalcitrant broadcasting authorities from kicking over the traces. With a couple of thousand jamming kilowatts at its disposal, the authority should have little dfficulty in keeping law and order. Needless to say, the sites of these transmitters should have extra-territorial rights.

It is not suggested that this is an ideal plan—no plan can ever be—and it can, no doubt, be improved upon. Whatever variations may be possible, the basis of working on fixed principles should be adhered to. It is this factor which makes the plan equable and therefore more likely to be accepted by the majority. In any event, a new plan is a necessity and should not be long delayed. It should be possible to put it into operation before 1960. Given a reasonable amount of good will it should further be possible to set up the Frequency Planning Authority by that date. The importance of the Authority cannot be over emphasized. Without it no plan can succeed, any more than law can be maintained without a police force. It is up to Europe to decide whether it wants law or anarchy.

Perhaps the European Broadcasting Union would care to take the matter up from here.

^{*} At the Atlantic City Conference (1947) the medium-wave band was extended from 550-1,500 kc/s to 525-1,605 kc/s—ED.



General view of ECME machine (two complete batteries) from the input end. (Courtesy Central Office


of Information).

Automatic Circuit Production

Plans for an Improved Version of the Sargrove ECME

SINCE 1947, when John Sargrove introduced his revolutionary new method of manufacturing complete electronic circuits*, there have been quite a few developments in the field of automatic circuit production. The printed circuit has become commonplace and various methods of automatic assembly have been designed around it. In spite of this, and the fact that the Sargrove system was never really put into full operation, certain organizations have expressed such interest in the scheme that Mr. Sargrove has been asked to consider

A high-speed surface milling unit in the machine, showing a circuit panel emerging on the left.



a new version of the ECME† machine—a version more flexible than the original plant but still working on basically the same principle.

ing on basically the same principle.

The purpose of the ECME machine, it will be recalled, was to reduce the cost of circuit production (notably in broadcast receivers) by eliminating the work of component assembly and wiring normally done by human operatives. It did this by turning out a "compound" circuit in the form of a moulded panel which had components as well as wiring as integral parts of the whole. The panel contained grooves and indentations of various shapes, which, when filled with conducting material, formed the connections, the inductors and the capacitors. The filling was done by spraying the whole panel with the conducting material and then milling off the surplus from the raised parts afterwards. Resistors were fabricated by spraying on graphitic material through suitable stencils.

All this was done automatically by the machine, which was arranged on the conveyor-belt principle, and at the end it was only necessary for accessories such as valves to be added by human hands. Electronic control was used extensively throughout the plant, and after each production process there was an automatic inspection device for controlling that process. There were also devices for automatically testing the circuit before and after the valves were inserted.

Unfortunately this early machine was really only suitable for large production runs on the same type of circuit. The cost of making the

necessary new tools for a different circuit was quite large and could only be balanced by the savings obtained by automatic production on long runs. Improvements have now been worked out, however, which should make the second machine more versatile. The main one is a new design technique for the panel-moulding tools, based on the "Meccano" principle so that different indentation patterns can be more readily formed and altered. By this means it is expected that the normal preparatory period of 3 months before a production run will be reduced to something like one week-end. The Mk. II machine will be suitable for manufacturing television receiver circuits,

among other things.

On the question of the saving in cost achieved by automatic assembly methods, it is interesting to note that where conventional components are used, as in one recent American system, there is actually no reduction in the cost of assembly pure and simple. The saving arises from the fact that the system produces a much tidier job, which enables it to be inspected and tested by automatic methods. With circuits assembled methods. With circuits assembled by hand, the construction generally appears more complicated and tends to vary from unit to unit, so that the inspection and testing can only be done conveniently by skilled human operatives. This, of course, is where expensive bottlenecks occur in normal factory production.

and Associates, p. 6.

^{*} See "Automatic Receiver Production," Wireless World, April 1947.
† Electronic Circuit Making Equipment. See also note on Automation Consultants

Tetrodes with Screen Feedback

FURTHER LIGHT ON THE SO-CALLED "ULTRA-LINEAR" CIRCUIT

AFTER a period of caution, amounting in some quarters to undisguised scepticism, the "ultralinear" output stage^{1, 2, 3, 4} is undoubtedly here to stay. It was unfortunate, though, that Hafler and Keroes in popularizing this circuit for audio amplifiers should have chosen a term which, if it means anything, suggests that the transfer characteristic has been bent "beyond the straight" and is therefore still curved!

Several alternative descriptions have been suggested, the most plausible being "triode-tetrode" operation. This hardly does justice to the circuit, since, although at the extreme limits of the screen tapping (Fig. 1) the valve is undoubtedly operating either as a triode or a tetrode, the intermediate tapping points do not give a progressive transition, so far as distortion is concerned, from one set of

-+HT TAPPING POINT (Measured from +h.t.) Impedance Turns 0 22.4 31.6 0 10 38.8 20 44.7 25 50 30 50 54.8 70.8 100 INPUT

Left: Fig. 1. Basic connections of UL output valve.

characteristics to the other. When the screen tapping point is properly adjusted the transfer characteristic is more nearly linear and distortion is less than that of either the tetrode or the triode connection. Obviously some factor is at work which is not present in either of the limiting conditions and "triode-tetrode" is misleadingly simple. If it is called the "UL" circuit the special nature of its performance is underlined, and we do not have to grit our teeth over that "beyond the linear."

The UL nomenclature is, incidentally, adopted by F. Langford-Smith and A. R. Chesterman who have recently carried out an exhaustive experimental investigation of the push-pull circuit (Fig. 2). The results of their measurements with KT66s are given in Fig. 3 and it will be noted that they have taken the trouble to adjust the load resistance and bias for the best performance at each tapping point. This ensures that the effects of screen feedback will not be modified or obscured by unfavourable operating conditions.

The curve for maximum power shows a clear minimum for a screen tapping of about 15%, and a similar though less pronounced minimum occurs at about 20% under minimum distortion conditions. Both these minima are of lower value than the distortion present under optimum triode conditions.

Any reduction in inherent distortion in the output stage reduces the degree of overall feedback required for a given amplifier performance and so increases the stability margin, but the improvement over triode performance by itself would seldom justify the expense of the extra primary tappings. The real advantage of UL operation is that triode performance in the matter of low inherent distortion

is achieved with a power efficiency performance approaching that of a pentode. For a given audio-frequency power output and distortion level, smaller output valves and a less expensive power supply unit can be used with the UL circuit than would be necessary with triodes in the output stage.

For a given anode and screen supply voltage the available power output from a pair of valves in the UL circuit is always less than that given by the same valves operated as pentodes (tetrodes) (see Fig. 3), and the voltage gain is also less. It is sometimes argued that, provided the amplifier has a stability margin

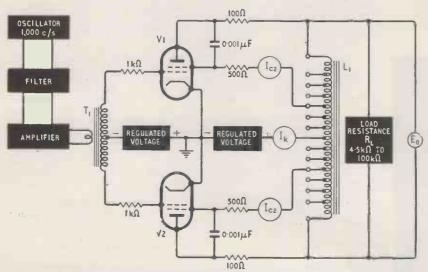


Fig. 2. Circuit used by Langford-Smith and Chesterman as a basis for measurements of power output and distortion given in Fig. 3.

capable of accepting the higher overall feedback necessary to reduce distortion, the same results will be obtained by using normal pentode operation. Langford - Smith points out3, that the voltage gain characteristic of a pentode stage (Fig. 4 (a)) is far from linear compared with the UL circuit, and that with pentodes the feed back near full power output will be reduced-just where it is most wanted. It is also stated that since the maximum-signal cathode current is less with UL than with pentode operation and the cathode current efficiencies approximately the same, it should be possible to increase the anode voltage to bring the UL power output up to the pentode level.

In the test circuit (Fig. used by Langford-Smith and Chesterman it will be seen that antiparasitic measures have been liberally applied and the authors mention a tendency towards instability which is attributed to the multiplicity of tappings and their associated switches. This tendency to instability in the UL circuit must not be overlooked. It is closely related to the of the output design transformer and is discussed in detail elsewhere in this issue.

"Mechanism" of the UL Circuit.—Although

the circuit behaves, so far as reduction of gain and output impedance are concerned³, according to the known laws of feedback circuits and shows a smooth transition from the pentode to the triode condition, the conventional feedback formulæ fail to account for the dip in the distortion curve at a critical screen tapping point (which varies from valve to valve).

It has been suggested that non-linearity in the screen/anode characteristic may offset curvature of the control grid characteristic, but this cannot be easily checked as the screen characteristics of power output valves are not usually included in the makers' literature. But is this basically the right explanation? If the screen curvature is sufficient to cancel the grid curvature at comparatively low levels of feedback (5% in the case of the 6V6) why does it not predominate and cause more than the observed distortion as the screen feedback approaches 100% (triode)?

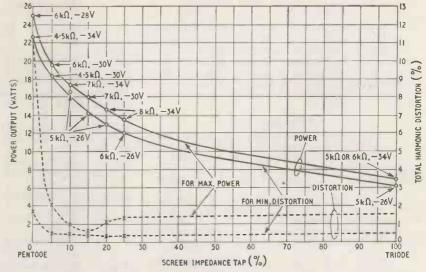


Fig. 3. Variation of total harmonic distortion and maximum power (peak input=grid bias) with screen tapping. Load and bias adjusted for optimum performance at each measured point using a pair of KT66 valves with 300V anode and screen supply.

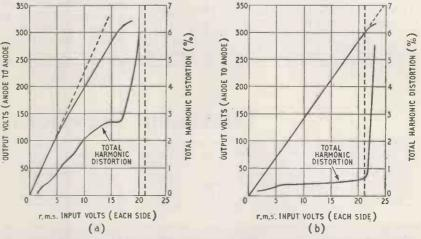


Fig. 4. Voltage transfer characteristics of KT66s, (a) as tetrodes, (b) under 20% tap UL conditions. The vertical dotted line indicates the level at which peak input equals the grid bias.

An alternative and more plausible hypothesis recently published6, takes into account the nonlinearity resulting from multiplicative mixing when feedback is applied to an electrode other than the input grid. It is known that non-linearity can be introduced into an otherwise linear valve characteristic by applying feedback to the suppressor grid. This form of distortion will be present also when the screen characteristic is itself linear. It is shown mathematically that feedback can be critically adjusted to cancel a particular harmonic (in practice the third) and that as all even harmonics are already cancelled by push-pull operation the residue must consist of higher-order odd harmonics. The analysis has not been extended to these higher harmonics, and although individually they are of amplitudes. approaching the experimental threshold of measurement, it is by no means certain that they may not have been increased by the same process which reduced the much stronger third harmonic. practice, judging from the subjective quality from UL amplifiers we have heard, this effect, if present, is negligibly small; but it would repay investigation (assuming that distortion measurements of sufficient precision are forthcoming) if only to throw more light on the fundamental processes of UL operation.

Acknowledgment. Figs. 2, 3 and 4 are based on Figs. 2 and 5 respectively of Radiotronics (Australia), Vol. 20, No. 5, May, 1955.

References

A. D. Blumlein. British patent No. 496,883 (1937).

"An Ultra-linear Amplifier," by D. Hafler and H. I. Keroes; Audio Engineering, November 1951.

"Amplifiers and Superlatives," by D. T. N. Williamson and P. J. Walker, Wireless World, September 1952.

ber 1952.

⁶ Correspondence: Graham Woodville, Wireless World, November 1954; P. J. Walker, N. F. Butler, Wireless World, December 1954.

"" "Ultra linear Amplifiers," by F. Langford-Smith and A. R. Chesterman, Radiotronics, May, June, July, 1955.

Editorial (W.T.C.), Wireless Engineer, August 1955.

"D.C. Stability of Transistor Circuits"

THE author of this article in the April, 1955, issue asks us to point out that the base current in the example (lefthand column, p. 167) should be calculated from equation (3) on p. 164 and not from equation (8) as shown. The numerical error is, however, small and the value of R_B is increased from 12,500 to 13,000 ohms and the stability factor S from 17 to 17.5.

Dates for Your Wireless World Diary

INDIVIDUAL announcements have already been made of the dates of some of this year's exhibitions, but for the convenience of readers we give below a list of the principal shows in 1956.

Television Society Exhibition Royal Hotel, Woburn Place, London, March 6-8

W.C.I.

Components Show (R.E.C.M.F.)
Grosvenor House, Park Lane, London, April 10-12 W.I.

British Industries Fair April 23-May 4 (Electrical Section), Olympia, London, W.14.

Association of Public Address Engineers Exhibition April 25 & 26

Conway Hall, Red Lion Square, Holborn, London, W.C.!.

Mechanical Handling Exhibition Earls Court, London, S.W.5. May 9-19

May 14-17

July 12-18

Physical Society Exhibition Royal Horticultural Society Halls, Westminster, London, S.W.I.

British Sound Recording Association Exhibition May 26 & 27

Waldorf Hotel, Aldwych, London, W.C.2. Institution of Electronics Exhibition College of Technology, Manchester.

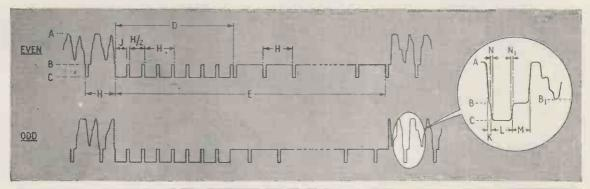
National Radio Show Aug. 22-Sept.I

Earls Court, London, S.W.5. Farnborough Air Show (S.B.A.C.) Sept. 3-10 Farnborough, Hants.

Television Waveform

ONE or two minor changes have been introduced in the British television waveform since the publication three years ago (August, 1952, issue) of the operating details of the various world systems (405, 525, 625 and 819 lines). To bring up to date the published informa-tion, the amended drawing of the 405-line waveform and the relevant tabular matter are reproduced below.

The first change is in the black level (B₁) which has been lifted by 5 per cent of peak white amplitude. What was previously known as black level (30% of peak carrier) is now called the suppression level (B). The second change, made a few months ago, was the lengthening of the pre-sync. suppression period, or front porch, (K) by 0.5 µsec.



A	H (line period [μ sec.]) J (frame pulse duration [μ sec.]) K (front porch [μ sec.]) L (line pulse duration [μ sec.]) M (back porch [μ sec.]) N (rise time [μ sec.]) N ₁ [μ sec.]	98.7 40±2 1.5-2 8-10 6-9 → 0.25 → 0.25
---	--	--

LETTERS TO THE EDITOR

The Editor does not necessarily endorse the opinions expressed by his correspondents

"Radio Navaids"

"RADIOPHARE," writing in your December, 1955, issue, compares hyperbolic rho-theta air navigational systems. There are many points on which I should like to take issue with him but to do so would make considerable claims on your space; I shall therefore restrict my comment to those portions of his article in which I feel he has done hyperbolic systems considerably less than justice. Although

Although "Radiophare" rightly emphasizes the accuracy of the hyperbolic aid, he glosses rather lightly over the other side of the story. He does not, in fact, explain how inaccurate rho-theta—or rather, theta—devices are. On this point I need do no more than commend him to an editorial in the American Aviation Week of August last, which complains, amongst other things, that aircraft on VOR radials 15 degrees apart frequently find themselves on collision courses.

We believe that the finest presentation is a pictorial display actuated by information derived from a highly accurate system. Obviously, of course, we have a vested interest in such devices and anything I say in this regard could be considered special pleading. Instead, I summarize a statement issued on 15th November, 1955, by British European Airways which gives their reactions to Decca after more than 30,000 flying hours with our

pictorial display—the Decca Flight Log.

B.E.A. found the Flight Log presentation of great value because it enabled predetermined tracks to be maintained precisely and "estimated times of arrival" calculated easily "with an accuracy we do not believe capable of achievement by any other contemporary system." Further, they found it invaluable in detecting sudden wind changes, frequently encountered at high altitudes, and in the ease and accuracy with which it enabled holding patterns to be maintained and a smooth and rapid transition to be effected from holding pattern to the final feed-in point. B.E.A. also stated that pilots were enthusiastic about the Flight Log display and consider that it eased the cockpit workload considerably.

"Radiophare" does not mention a major problem now facing aviation. This is the problem of air traffic congestion which is being caused by the wide separation standards imposed by Air Traffic Control. These separa-tion standards are necessary because the majority of aircraft have no accurate navigational facility. They therefore have to be protected, as it were, from the possibility of their own errors. Separations can only be narrowed if each aircraft in a traffic complex knows exactly where it is at any moment. The Decca Navigator system provides this facility and it allows the maximum utilization to be made of the air space. We do not believe that this "lateral track separation," as it is known, will be possible with a rho-theta system because of the intrinsic in-accuracies of such systems. In support of this point I would quote General Arnold, who was Chairman of the late VORTAC Committee, who said that he "held out little hope at this time of the idea of lateral separation with VOR and DME" nor, he added, "would lateral separation be practicable even with TACAN."

One final point. Radiophare talks about the ambiguity of hyperbolic systems as though this were a major disadvantage. He appears to overlook the fact that long base lines and hence ambiguities are essential to high accuracy, but that, even so, the ambiguities are then resolved to the point where they are no longer operationally significant. Further, it is by resolving these ambiguities in stages that Decca is able to offer a "fail safe" facility which is not, of course, available with the

rho-theta type of aid.

With a high-accuracy hyperbolic system it is always possible to keep a check on the functioning of the system itself and if anything goes wrong it is immediately dis-This is not so with a rho-theta device, which may give erroneous information without any indication that it is in fact in error.

E. R. BONNER

(Manager, Air Division, The Decca Navigator Company).

Art or Science?

IT is distressing to observe that Wireless World, the acme of correct terminology, has again described the science of electronics as an art (December Editorial).

Art implies intuition and whereas some experimenters may consider their work the result of imagination, they cannot then claim the title of engineer because the true engineer should be able to deduce why or why not a circuit is good by scientific reasoning, whereas the artist (musician, painter or otherwise) does not necessarily so judge his work.

Scanning your "Situations Vacant" advertisements one observes a marked preference by the industry for

B.Sc. degrees rather than B.A.
Radio is a science and the word art does not embellish it, but shows instead an attempt to find a better description where none is needed. St. Ives, Hunts.

H. S. KING (G3ASE).

" Component Tolerances"

IN his article in the November Wireless World, H. S. Jewitt appears to have over-simplified the question of component selection. His reasons for selecting composition resistors in preference to high-stability carbon resistors completely ignore the well known fact that these two types of resistors have marked differences as far as stability of value are concerned. It is pointless to specify a component to be within a selection tolerance of ± 5 of a nominal value if that component has a secular drift of as much as 25%. One of the major advantages of the high-stability carbon resistor over its cheaper counterpart is that its rate of drift is very much lower. The difference between selection tolerance and stability, which terms Mr. Jewitt seems to have confused, is made

clear in RCG 110, paragraph 10, which states:
"It should be noted that there is no connection between stability and selection tolerance. Thus a Grade 2 resistor, having a nominal value of 100 ohms and a section tolerance of 10% may be supplied originally at any value between 90 ohms and 110 ohms, but in certain conditions of use it may drift away from the initial value by as much as 25%. Hence it would be misleading to offer a selection tolerance of less than 10% for Grade 2 resistors, and only this tolerance is listed in RCL 112. In general, resistors within the range 1,000 ohms to 100,000 ohms possess a degree of stability in excess of the lower and higher values." RCS 112 (2.3) requires that Grade 2 resistors be stable

to ±25% under service conditions. Grade 1 resistors are required to be stable to ±5% under similar conditions.

It is surely false economy to save a few pence in the initial cost of expensive apparatus by using unsuitable components in critical positions and thus lay trouble in store for the purchaser as the cheaper components drift out of the specification limits and jeopardize the performance of the apparatus.

A further aspect of resistor selection which the author has not considered is that due allowance must be made for the changes in value which occur when resistors are operated under certain conditions of voltage and tem-perature. The high-stability carbon resistor shows to considerable advantage over the composition resistor when the temperature coefficients and voltage coefficients

of each type are compared.

RCS 112 gives a temperature coefficient limit of 0.08% for popular values of the Grade 1 component, and ±0.12% for similar values of the Grade 2 resistor. This resistors to 0.002% per volt, and that of Grade 2 resistors to 0.025% per volt (under 1 megohm) and 0.05% per volt (over 1 megohm).

It is evident that Grade 1 resistors will change 50% less than the Grade 2 component when subject to a similar temperature rise, and when both types are subject to the same magnitude of voltage stress the change in value of a Grade 2 component will be of the order of 10 times greater than that of a Grade 1 resistor.

The author's statement that in a batch of ±10% resistors there is a tendency for the values to lie in two bands towards the edges of the permissible range of values should be qualified by adding that this is only true of batches of Grade 2 resistors, which have been denuded of values in the middle range when the ±5% resistors were previously extracted from the batch. So far as this company is concerned, Grade 1 resistors are made to value by a process which yields 80% of the total production falling within $\pm 1\%$ of the nominal value. When small quantities are supplied from stock a slight bias in the distribution around nominal may be evident, but the distribution of values around nominal in a bulk quantity will be more even.

It is hoped that these observations have shown that there is much more to selecting a suitable resistor for a given application than considerations of price and delivery, as Mr. Jewitt implies, and that in critical applications where tability is invested to the tribulation. cations, where stability is important, the high stability resistor is preferable to the composition type.

G. FRANCE.

Welwyn Electrical Laboratories, Ltd.

H. S. JEWITT in his article in your November, 1955, issue, would appear to have overlooked the fact that a circuit when correctly designed must "tolerate" variations in its component values due not only to their

Take the author's simple example of the potentiometer made up of two resistors R_1 and R_2 . If by assuming a resistance variation of \pm 10% the circuit has been "tolerance engineered" to meet the minimum bias requirement, surely it would be asking too much to expect 100% success on reproduction, using 10%

The proper solution in this particular example would be to assume a resistance variation of $\pm 10\%$ (or more strictly speaking -9.75%, and +10.25%) and on reproduction use 5% tolerance Grade I resistors having a 5% stability. With such a solution one could say without doubt that the "all adverse" circuit condition had been well met; no other factor of safety would be needed.

Richmond, Surrey. E. NEWELL.

The author replies .- No consideration was given to the question of stability in my article, as the prime purpose was to indicate the need for tolerance engineering. If stability is to be included a fresh factor must be introduced in the tolerance calculation, as indicated by both correspondents. In answer to Mr. France, composition resistors are only selected in preference to high-stability types when their special properties of low inductance, low capacitance and low cost are impor-tant. In certain applications they are technically necessary, and one of the aims of tolerance engineering is to make it possible to use cheap components successfully rather than the more costly high-stability types.

There was no confusion between tolerance and stability in the article for only one of these topics was dealt

H. S. JEWITT.

" Q Measurement"

IN the article by S. Kannan in your December, 1955, issue, there was a mathematical error in the derivation as printed of the formula for Q (equation 2).

Inspection of the published formula reveals that Q would be less than unity for typical values of Q" and

Q".

We are of the opinion that the following method for determining the Q of a parallel tuned circuit incorporating variable tuning is somewhat easier to use and has the advantage of giving the Q value of the tuned circuit rather than that of the coil. It is, of course, the former Q value upon which the performance of an i.f. stage is partially dependent.

The procedure is as follows:—

(1) Set the Q meter to the frequency (f) at which

measurements are to be made.

measurements are to be made.

(2) Connect to the "Inductor" terminals a suitable coil (L_1) of fairly high Q value and resonate this to f with capacitance C_1 . Note the value Q_1 .

(3) Connect the parallel circuit $(L_2 \ C_2)$ under test to the "Capacitor" terminals and restore resonance by variation of either L_2 or C_2 (usually by means of the dust core).

(4) Note the magnification factor, Q_c, this being the Q value of L₁ with L₂ C₂ connected across C₁.

(5) Determine by inspection or measurement the value of C₂.

Then
$$Q_2 = \frac{Q_1 \ Q_c}{Q_1 - Q_c} \cdot \frac{C_2}{C_1}$$

where Q2 is the Q value of the circuit L2 C2.

This is derived as follows:—
At resonance L, C, behaves as a resistance, R, shunted across the "Capacitor" terminals and it may be shown that:-

$$R_2 = \frac{Q_c \ Q_1}{Q_c - Q_1} \cdot \frac{1}{\omega C_1}$$

$$R_2 = rac{Q_2}{\omega C_2}$$
Hence the expression for Q_2 follows.

K. W. STANLEY. E. SPIELBERG. Hayes, Middx.

Magnetic Tape

A. H. BEAN asks (your November issue) about "print through" on tapes that have been stored.

In my library of tapes I possess several which were recorded 5 years ago and I can find no trace of "print through." Some authorities have suggested that tapes the state of the several ways are contracted that tapes the state of the several ways are contracted that tapes the state of the several ways are contracted that tapes the state of the several ways are contracted to the several ways are contracted to the several ways are contracted to the several ways are several ways. should be re-wound every six months, but I have not adopted this policy, neither have I stored them in metal canisters but in cardboard boxes at normal room temperature.

All the same, I understand the B.B.C. do not rely on storing programmes on tape and that the Western German broadcasting organization re-record all their

tapes every 5 years.

Hemel Hempstead, Herts. RICHARD ARBIB.

UL Output **Transformers**

By D. M. LEAKEY*, B.Sc., and R. B. GILSON†

Stability of "Ultra Linear" Push-Pull Output Stages at High Frequencies

HE advantages afforded by the "ultra-linear" circuit for push-pull output stages have now been well established, but the necessary conditions to be met when designing the associated output transformer have not always been given the attention they deserve. This is especially true of the highfrequency performance, where one of the main troubles is the appearance of peaks in the frequency response, which in extreme cases lead to continuous oscillation. In this article it is hoped to explain the two main modes of possible oscillation and to show how, by suitable transformer design, and in extreme cases, with external components, these troubles can be minimized. Due to the distributed nature of the relevant components in a transformer (e.g., stray capacitance) any "lumped constant" explanation can at the best be only approximate, and the following arguments should not be taken

circuit. The maximum number of windings which can be dealt with if an equivalent high-frequency circuit is drawn is three, whereas in the above circuit there are effectively five windings. For a three-winding transformer the equivalent leakage inductance circuit can be drawn as three star-connected leakage inductances as illustrated in Fig. 2.

To consider the first cause of oscillation the original transformer winding arrangement must therefore be simplified as shown in Fig. 3.

Now, assuming this simplification is valid, it can be seen that if $L_{A1} >> L_{A2}$ then at high frequencies the screen of V1 becomes effectively coupled to A2 and not to A1. If, at the same time the screen of V2 becomes effectively coupled to A1, then a crosscoupled system similar to a multivibrator results. Besides this mode of cross-coupling it is also possible for one to be formed by stray capacitances.

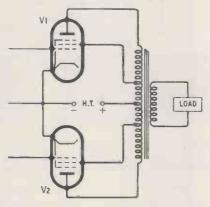


Fig. 1. Basic circuit of a push-pull UL output stage.

FREQUENCIES

Fig. 2. Three-winding transformer and its equivalent circuit at high frequencies. L₁, L₂ and L₈ are leakage inductance components associated with each winding. An "ideal" transformer should be inserted in two of the limbs to allow for differences in impedance level, but these will be omitted.

as rigorous proofs, but only as simplified indications of the factors involved.

To conclude the article a transformer suitable for an N709 "ultra-linear" push-pull output stage, such as in the Osram "912" amplifier, is described.

The two main modes of oscillation in a push-pull


UL stage can be classified as:-

(i) Oscillation involving cross-coupling between

the valves in the output circuit. (ii) Oscillation of one or both of the output stages,

more or less independently.

Fig. 1 shows a typical basic circuit of a pushpull UL output stage. Unfortunately an equivalent circuit at high frequencies consisting of an array of leakage inductances cannot be drawn for such a circuit. Hence, to show the causes of the above modes of oscillation it is necessary to simplify the



* Research Laboratories, G.E.C. † R. F. Gilson, L.d.

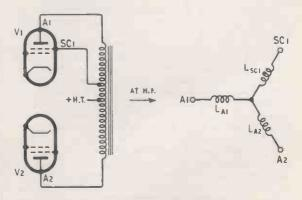
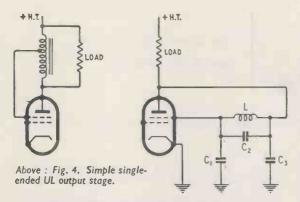


Fig. 3. Illustrating the origin of cross-coupling between opposite halves of a push-pull stage.



Above Right: Fig. 5. Equivalent circuit of Fig. 4. L Is leakage inductance and C_1 , C_2 , C_3 are stray capacitances.

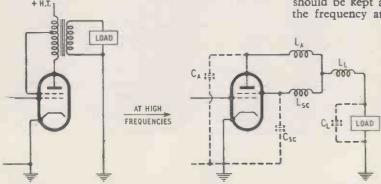


Fig. 6. The addition of a secondary winding modifies the conditions shown in Figs. 4 and 5. $L_{\rm A}$, $L_{\rm BO}$ and $L_{\rm L}$ are leakage inductances and $C_{\rm A}$, $C_{\rm SO}$, $C_{\rm L}$ stray capacitances associated with the three elements of the transformer (and load).

Hence for stable operation both of the above faults must be avoided. If a transformer happens to violate the above conditions, matters can often be improved by connecting small capacitors between anodes and their respective screens.

The second cause of oscillation can best be dealt with by consideration of a single-ended output stage. Fig. 4 shows the simplest of output stages with a tapped choke and the load connected directly to the anode.

Assuming that the choke can be represented as a two-winding transformer, an equivalent circuit as shown in Fig. 5 can be drawn.

This is the Colpitts oscillator circuit, and if the damping is sufficiently small and the ratio of the stray capacitances correct then oscillation can result. If this trouble occurs it can usually be cured by artificially increasing C₂ or better by increasing the damping at high frequencies only, by connecting a series resistor and condenser combination across C₂. The condenser is necessary to avoid loss of power within the working range.

The inclusion of a secondary winding on the simple tapped choke circuit of Fig. 4 produces an additional complication. Fig. 6 illustrates such a circuit with the equivalent high-frequency circuit.

By suitable winding arrangements it is possible to reduce either L_A, L_{SC} or L_L effectively to zero. Fig. 7 illustrates this point.

The first and second of these possibilities can be used, but in general the third should be avoided unless the load is purely resistive. If the load has a shunt capacitive component (as in Fig. 6) then a capacitance exists directly between the junction of L_A and L_{SC} and earth. A two-section L-C ladder filter type of network is then produced which causes considerable phase shift with little attenuation, so increasing the possibility of oscillation.

From the foregoing brief discussion the relevant conditions to be observed can be summarized as:—

(i) The inductive coupling between a screen and its associated anode must be kept tighter than with the other anode or the load.

(ii) Stray capacitive coupling between a screen and the opposite anode must be kept small.

(iii) The magnitude of the leakage inductances.

(iii) The magnitude of the leakage inductances, anode (1) to screen (1) and anode (2) to screen (2), and the anode and screen capacitances to earth should be kept as low as possible since the higher the frequency at which "single-sided" oscillations

are liable to occur the more easily they will be effectively damped.

To satisfy these requirements there is one main condition to be observed:—

"Each half-primary should, if possible, be wound without being sectionalized with the other half-primary or the secondary. If it is necessary to sectionalize each half-primary, then the sections must contain screen and anode subsections in the same propor-

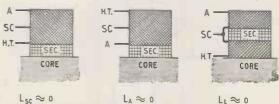
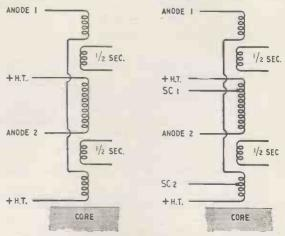
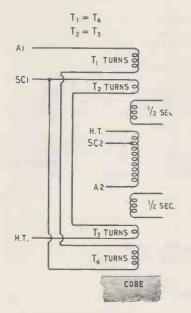
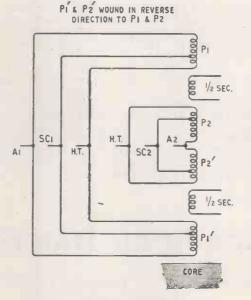


Fig. 7. Winding arrangements required to reduce any one of the three principal leakage inductances to a minimum.



Figs. 8 and 9. Typical sectionalization of output transformer for normal operation with triodes or tetrodes. If tapped for UL operation in this manner, instability is likely.





1/4 SEC. H,T, 000000000 SCI 1/2 SEC. A2 000000000 SC2 H.T. 1/4 SEC CORE

Fig. 11. Simplified winding arrangement for UL operation which gives good results in practice.

SERIES WOUND SECTIONS

PARALLEL WOUND SECTIONS

Fig. 10. Alternative ideal winding arrangements conforming to the criteria for stable operation in the UL circuit.

tion as the complete half-primary. Alternatively the sectionalizing can be done by connecting complete half-primary sections in parallel."

To clarify this statement the following case can be considered. Fig. 8 shows a typical winding arrangement for use with triodes or tetrodes. To convert this to "ultra-linear" operation the simple arrangement of Fig. 9 should not be used, since it violates the design condition and is liable to be unstable. Instead the arrangements shown in Fig. 10 can be used, both of which conform to the design condition. The first employs series-connected sections and the latter parallel-connected sections. Unfortunately both are rather complicated and if a very low halfprimary to half-primary leakage inductance is not of prime importance, then, by reversing the positions of the primary and secondary windings, a much simpler but nevertheless very satisfactory winding arrangement results. Fig. 11 illustrates this winding arrangement which is suitable for most "ultralinear" output stages up to the 30-watt class.

As a rider to this section it must be said that transformers not designed to the above principles are not necessarily unstable but in general require external SEC. 1 & 2 IN SERIES - IS A PARALLEL - 3.7 1

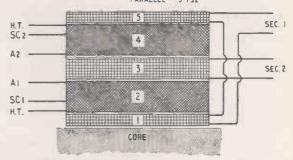


Fig. 12. Practical winding sequence equivalent to the circuit of Fig. 11. Details of a transformer for use with N709 valves in UL push-pull are given in tabular form below.

stabilization, whereas the above designs in general do not.

Before specifying the design of the output transformer, which as far as low and middle frequencies are concerned can be designed along conventional lines, one factor which is often questioned should

Design for UL Output Transformer for N709 Valves in Push-pull.

Core: 14-in stack of No. 29a, 0.014-in thick Stalloy laminations.

Windings (from core)—See Fig 12:

(1) 45 turns of 22 s.w.g. enamelled copper wire, wound in one layer.

2 turns of 5-mil. Empire cloth.

(2) 1,940 turns, tapped at 390 turns, of 38 s.w.g. enamelled, 178 turns per layer, 3-mil. paper interleaving each layer.

3 turns of 5-mil. Empire cloth.

(3) 90 turns of 22 s.w.g. enamelled in two layers.

3 turns of 5-mil. Empire cloth.

(4) 1,940 turns, tapped at 1,550, 38 s.w.g. enamelled.

178 turns per layer, 3-mil. paper interleaving. 3 turns of 5-mil. Empire cloth. (5) 45 turns of 22 s.w.g. in one layer. 1 turn of 5-mil. Empire cloth.

Test Specification: Primary d.c. resistance 520 ohms, anode-to-anode. Secondary d.c. resistance (on "15 ohms") 1.2 ohms. Primary inductance at 5V, 50c/s 75 H

Leakage inductance, primary—secondary, referred to 28-30 mH primary Leakage inductance A1 – SC1 Leakage inductance A2—SC2 10 mH

9 mH Leakage inductance ½ primary to ½ primary 24 mH be explained. It is often asked how such small "ultra-linear" transformers (e.g., Gilson W0710) can possibly have the low-frequency performance specified. This can be explained as follows. Distortion at low frequencies for a given transformer is ap-

proximately proportional to $\frac{\mathbf{r}_{\mathrm{a}} \times \mathbf{R}_{\mathrm{L}}}{r_{\mathrm{a}} + \mathbf{R}_{\mathrm{L}^2}}$

r_a=effective a.c. anode resistance and R_L=effective load resistance; and hence the lower the effective r_a the lower will be the distortion. Tetrodes have a high effective r_a , and triodes a low effective r_a but also, unfortunately, a low power efficiency. Transformer dimensions increase as the standing anode current increases owing to the greater space required for the primary winding which carries the sum of the standing valve current plus the current due to the power absorbed in the load. Now the "ultra-linear" circuit combines a low effective ra with a high efficiency and hence the transformer need not have an excessively large primary inductance and can be wound with relatively thin wire. This produces a transformer whose dimensions are therefore smaller than those of a similar component for either a triode or a tetrode output stage.

An important advantage of this is that in a practical case the leakage inductances can be kept small without complicated sectionalization, such as would be found necessary for a transformer in a triode output

stage.

TECHNICAL MAN-POWER

Education, Recruitment and Training of Engineers and Technicians

"WE are acutely aware that the demand for highly trained technologists is going to grow and at an ever-increasing rate as fields like electronics and nuclear energy are exploited and as more and more estab-lished fields of industry apply modern techniques. Only the strongest measures will prevent the present gap between supply and demand becoming greater than it is already." So concludes the report on the recruitment of scientists and engineers by the engineering industry, recently issued by the Government's Advisory Council on Scientific Policy*.

This is but one of the many warnings on the deficiency of technical man-power during the past few weeks. Whilst it is true that there is an increasing shortage in industry generally, it is particularly true of the radio

industry.

Speaking recently at a luncheon of the Radio Industries Club, Ian Orr-Ewing, M.P., who in addition to being a director of Cossor's is also a governor of Imperial College, reviewed the technical man-power position of the nation generally and the needs of the radio industry in particular and went on to outline steps that could be taken to meet this need. That there is a shortage is undeniable. Of 206 situations vacant in a recent issue of the Daily Telegraph, 142 were for technical personnel; unfilled vacancies on the Technical and Scientific Register of the Ministry of Labour on November 14th totalled 5,090. Not only is there a shortage in industry and in the technical branches of the Government services, but, by comparison with the U.S.A. and the U.S.S.R., we have—per head of population—less than one-half the number of technical and scientific staff in our technical schools, colleges and universities.

Increased Government Help

Much is, of course, already being done by the Government to increase the facilities for technological studies. In London £15M is being spent on expanding Imperial College and, as Mr. Orr-Ewing pointed out, the Government is stepping up construction of new buildings in other parts of the country, in fact the ex-penditure in 1956/57 will be double that of 1954. On the question of the expansion of university facilities for technological studies, opinions differ. One firm in the light engineering industry submitting evidence to the Committee on Scientific Man-power (set up by the Government's Advisory Council on Scientific Policy) stated:— "We believe that any large expansion of university facilities for technological students may well have an adverse effect on the quality of the boys entering industry as student apprentices."

To help independent and direct-grant schools where facilities for teaching science subjects are seriously inadequate through lack of capital resources an "industrial fund for the advancement of science education in schools" has been set up by seventeen major industrial organizations. Among the sponsors are Associated Electrical Industries (which includes B.T-H., Metrovick and Siemens), B.I. Callender's Cables, English Electric (which includes the Marconi companies) and G.E.C.

What can the radio industry do to meet its annual need of one thousand professional electronic engineers of graduate standard and several thousand technicians and technologists with National and Higher National Certificates? In addition, according to the Radio and Television Retailers' Association, there is at present an estimated shortage of some 5,000 trained service technical and the service technical and t nicians in retail shops. On this point, Mr. Orr-Ewing said that if and when colour television arrives we shall need science graduates as service technicians!

Many firms have apprentice schemes which, having been approved by the Ministry of Labour, provide for deferment of National Service until the completion of the apprenticeship. But, as Mr. Orr-Ewing pointed out, more than half the people in the radio industry are employed by firms with no such apprenticeship scheme. The growing tendency towards the introduction of sandwich courses for trainees (alternately six months in the works and six months at college) is a good thing but all too often boys having received their basic technical training in the radio industry leave to join other industries, many of which (although using electronics) have no such training scheme as that sponsored by the Radio Industry Council.

Among the many suggestions made by Mr. Orr-Ewing to "sell radio and electronics to the schools" was the fostering of friendly relationships between science and maths. masters and local firms. He pointed out that many of these masters could undertake consulting and laboratory work, technical writing and holiday jobs and thereby promote a two-way flow of ideas between the academic staff and industry. He also suggested that, in reverse, more part-time teachers could be lent by the industry to local schools.

^{* &}quot;Report on the Recruitment of Scientists and Engineers by the Engineering Industry," H.M.S.O.



High-altitude site of a microwave relay station.

Achievement in Turning Difficult Topography to Advantage

HEN a television service for Switzerland was first suggested the idea was viewed with misgivings by many technicians, who considered that the mountainous nature of the country would make reception poor or impossible in a number of areas because of local screening. It was thought that the only solution would be to operate a large number of low-power stations. The Swiss Post Office, however, which was given the task of investigating the possibilities of television, approached the problem in an original way and arrived at the conclusion that the mountains could be used as an aid to television rather than being a hindrance. By siting stations on high ground in suitable places not only would reception be possible over relatively long ranges, but the interconnection of the various transmitters by radio links would be simplified.

Moreover, with receiving aerials placed at the transmitting sites it would be possible for outside broadcasting vans to work into the network from considerable distances. In keeping with their international outlook, the Swiss also recognized that installations on high points would be of great value in the retween the various countries of Europe.

The philosophy of the P.T.T. (Post Office) was

accepted and a plan for an experimental service was put into operation some three years ago. This called for four stations working in thickly populated areas (see Table I) and the service given by these is now covering a large part of the country. There are actually two main programmes: a Germanlanguage programme which originates from studios at Zurich and is transmitted from Uetliberg, Bantiger and St. Chrischona, and a French-language programme which comes from studios at Geneva and is radiated from La Dôle. In addition there is a common programme which is transmitted several times a week by all the stations. The programmes run for about two hours every evening, starting at 8.30 p.m., and the average for the week is approximately 14 hours. As would be expected in Switzerland, the European standard of 625 lines with f.m.

Table I

DETAILS OF SWISS TRANSMITTERS

Station	Alti-	Area Served	Mean Altitude of Towns in Area	E.R.P. Vision	Frequency (Mc/s)	
	(feet)	Serveu	(feet)	VISION	Vision	Sound
Uetliberg	3,000	Zurich	1,500	20k W	55.25	60.75
Bantiger	3,500	Berne	1,800	30kW	48.25	53.75
La Dôle	5,000	Lausanne and Geneva.	1,500	100kW	62.25	67.75
St. Chrischona	2,000	Basle	900	3k W	210.25	215.75

sound has been adopted, and the stations operate on frequencies laid down by the Stockholm Plan.

The actual transmitters are of conventional design. They are crystal controlled and use low-level modulators followed by wide-band r.f. amplifiers. The two outputs from the vision and sound transmitters are fed into a filter in the form of a Maxwell bridge which prevents feedback between them when they are working into the common The aerial at the aerial. Bantiger station (see Fig. 1) consists of 24 dipoles in four groups of six on the sides of a 200-ft. tower. Microwave relay aerials are also mounted on the structure.

From Table I it will be noted that the transmitters are situated on high ground at least 1,000 ft above their respective receiving areas. In spite of the mountain sites of the stations, however, many towns are so positioned that there is no direct path between them and their nearest trans-

mitter, and indeed a number of towns and villages lie behind mountains. In such localities it would be reasonable to suppose that television reception would be either non-existent or very poor. In many cases, however, this is not so, as indirect reception by diffraction is utilized. The possibility of exploiting this effect was foreseen in the original survey made by the P.T.T. and, after being proved by field tests, was quite an important factor in

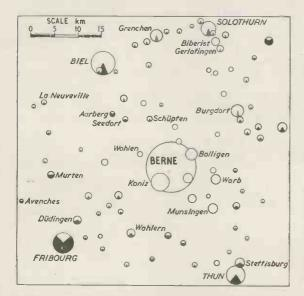


Fig. 2. Nethod used for presenting the coverage of Swiss television stations. This map refers to the Bantiger station at Berne.




Fig. 1. Aerial of the Bantiger station at Berne.

the development of the Swiss "orography television" philosophy.

The "ghost" problem is, of course, very real, when there are perhaps several mountain peaks reflecting back energy to a receiving site, but it has been largely overcome by the use of carefully arranged directional aerials-usually of the Yagi type. The mountains have also influenced to a large extent the choice of polarization, which is horizontal. It appears that there is a change of polarization when the waves pass over a sharp mountain peak, and the amount of this change -and the consequent reduction in signal strengthdepends on which plane of polarization is used. Immediately behind the peak the signal strength is greater with vertical polarization, but at distances beyond this, on the lower ground where the populated area is normally situ-ated, it is horizontal polarization which gives the better signal. Another small point

which partly controlled the choice of polarization was that the directional properties of horizontally polarized aerials are not so much affected by their vertical support masts.

Where an area to be served is situated on the side of a mountain it has been found advantageous to site the transmitter not on the highest possible point nearby but on the opposite side of the valley at a somewhat lower level. The effect known as "height gain" is then utilized and the populated area receives a stronger signal than it would if the transmitters were situated at a higher point.

The phenomenon of diffraction mentioned above, although useful in providing a signal for "shadowed" areas, can also be a cause of trouble. When the Stockholm Plan was formulated in 1952 and frequencies were allocated, it was naturally assumed that the Alps would form an adequate barrier against mutual interference between Swiss and Italian stations operating on the same frequencies. practice, the Alps, instead of acting as a screen, have been the cause of persistent abnormal reception in Switzerland of Italian transmissions-in particular from the station at Monte Penice, which is about 175 miles from Berne. The signal strength from Monte Penice in the Bernese Oberland area is, in fact, about $100\mu V/m$. It appears that the only way of overcoming the trouble will be an alteration of frequency.

When the P.T.T. were faced with the task of preparing field strength diagrams for the various stations they decided that the usual system of contours would be too complex and difficult to interpret with the particular topography of the country. A novel method was therefore developed in which sampling measurements were made in each town, using a 30-ft aerial and calibrated receiver, and the

results were classified by two standards of reception-passable and poor. The originality of the method lay in the manner in which the information was presented, and this can be seen in Fig. 2, which gives the results obtained from the Bantiger station at Berne. On this map each town is shown as a circle, the total area being proportional to the population, while the white area corresponds to passable reception and the black area to poor recep-From this it is possible to see immediately the kind of conditions to be expected in a certain town.

Field strength measurements are sometimes made by a travelling motor van with an aerial mounted on its roof. It is not practicable to make a direct record of the instantan-

eous field strength, however, since this tends to fluctuate violently as a result of reflections and standing-wave patterns as the van travels along. Instead a "gliding mean" is calculated from the measurements (by an analogue computer) for each kilometre of distance along the road and this is automatically registered on a recording device coupled to the van's compteur de kilometres. Maps are then prepared with the various mean values marked in different colours along the roads, and from these it is possible to shade in broad areas of country having a given field strength and to compile charts of the kind shown in Fig. 2.

As already mentioned, the mountains are used to good purpose in providing high-altitude sites for the relay stations of the 2,000-Mc/s radio-link system which feeds programmes to the transmitters. of the stations, Chasseral, Rochers de Naye and Monte Generoso, are about 5,000 ft above sea level, while the one on the Jungfrau is as high as 12,000 ft. One advantage of the high-altitude sites is that they either keep the radio beams well above the tropospheric disturbances occurring in the lower parts of the atmosphere or cause them to pass through these disturbances at a sharp angle (when, for example, one station is cn a mountain site and the other is at ground level). As a result the communication given by the radio-link system is extremely reliable and free from noise. In practice it has been found that a radio beam passing through the region of disturbances must do so at an angle greater than 1½° if good results are to be obtained.

Another advantage conferred by the mountainous country is its ability to disperse the ground reflections which can cause interference with the main beam between two relay stations. For this reason it has been found desirable to arrange the stations of a link so that the beam passes over a series of sharp peaks rather than a fairly smooth bowl or plain. The link between the Jungfrau and Monte Generoso

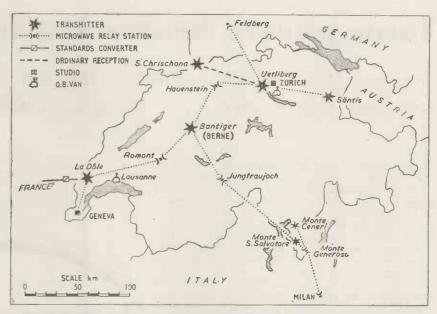


Fig. 3. A forecast of how the Swiss television network will be arranged by the end of 1957. The stations at Mte. Ceneri and Mte. S. Salvatore will broadcast mixed Italian, German and French programmes.

is particularly well placed in this respect. Apart from this, the P.T.T. have found it possible to mitigate the effects of ground reflections by using the diversity principle with aerials arranged at different heights.

Incidentally, one of the unexpected difficulties of operating the relay station on the Jungfrau is that the maintenance staff has to be very carefully selected to withstand the fits of "altitude depression" to which a great many people are subject at high altitudes. This malady may be caused by the lower content of oxygen in the atmosphere at 12,000 ft. It appears, too, that high altitudes also have a bad effect on television receivers in Switzerland, which suffer breakdowns of e.h.t. insulation at heights above 2,000 ft. If small c.r. tubes with anode voltages of 5-7kV are used, however, the trouble is not too serious.

Of course, the transmitters at present in use do not give coverage for every part of the country. To fill in the gaps the Swiss ultimately intend to set up a number of small local transmitters with output powers of 1-50 watts. These will work in a channel (216-233 Mc/s) reserved at Stockholm in 1952 and known as the "Swiss common channel."

Band-III Transmissions

THE possibility that Band-III television transmissions from different stations might overlap in some areas was mentioned at a recent I.E.E. discussion meeting on Band-I and Band-III reception (opened by E. P. Wethey). Investigations in the U.S.A. into the forward scatter properties of Band-III transmissions had shown that, depending on atmospheric conditions, these were far in excess of the calculated distances. It was suggested that viewers in the Midlands might well experience difficulty when the Band-III transmitter at Lichfield was operating on full power, as the Croydon transmissions were already being received in the area to be served by Lichfield.

Ionospheric Scattering at V.H.F.

Mechanism of Propagation: Practical Application to

Long-Range Communication

By J. A. SAXTON,* D.Sc., Ph.D., M.I.E.E.

HERE has recently developed a great interest in long-distance, or "beyond-the-horizon," propagation of very high frequency waves. It is known that scattering plays a large part in the establishment of these long-range fields, but there seems to be a certain amount of confusion as to whether the scattering takes place in the troposphere (lower atmosphere) or in the ionosphere. In fact scattering of radio waves can and does take place in both regions of the atmosphere, but the two processes are of importance for different distances of transmission and for different frequency ranges; there is also a considerable difference in the bandwidths which can be transmitted without distortion in the two cases. This article is mainly concerned with ionospheric scattering, but before discussing this in detail it is proposed briefly to describe the general features underlying all forms of scattering.

Scattering Process.—Whenever there is a change in the refractive index of the medium in which waves (of any nature, though our present concern is with electromagnetic waves) are travelling, scat-tering of the radiation takes place. If a number of scattering centres are involved the scattering may be either coherent at one extreme, or incoherent at the other. For example, at a smooth boundary between two media, large in extent compared with the wavelength, coherent scattering takes place, and we have the phenomena of reflection and refraction as generally understood. On the other hand, when there are random fluctuations of refractive index extending over a large region of the medium incoherent scattering occurs; that is the waves scat-tered from the various centres of irregularity arrive at any given receiving point with random phase relationships. In such a case the energy intercepted by a receiving aerial is the sum of the individual contributions from each of the scattering centres.

Consider first a single scattering centre, assumed for simplicity to be spherical. Suppose the deviation of the refractive index in the irregularity from the mean value of the surrounding medium is correlated over a distance of at least several wavelengths—looked at crudely this means that we have a scattering "particle" of diameter large compared with the wavelength. The re-radiated or scattered energy has a pattern in space characterized by maxima and minima, i.e., it has a "lobe" structure, when observed at a distance great compared with the size of the particle. As the diameter of the particle decreases the lobe structure begins to disappear, and when the diameter of the particle is of the order of the wavelength, and less, there is only a general diffuse scattering of incident radiation.

The principles which govern the scattering of light by particles small compared with the wavelength

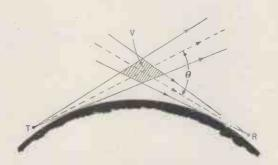


Fig. 1. Beyond-the-horizon reception by scatter propagation requires that receiving and transmitting aerial beams overlap.

were first discussed by Lord Rayleigh in 1871, and he showed that the energy of the scattered light varies inversely as the fourth power of the wavelength; thus blue light should be scattered about ten times as much as red, and it was in this way that Lord Rayleigh explained the blue colour of the sky. He further showed that the scattering from the individual molecules of the air, without help from particles of foreign matter, would be sufficient to give the observed amount of scattering. Later, Smoluchowski and Einstein suggested that the blue of the sky may be due not to air molecules acting individually, but to transient, very local, variations in density (and hence of refractive index) which are constantly occurring due to the random thermal motion of the molecules.

Tropospheric Scattering.—Such fluctuations of refractive index on the molecular scale are insufficient to produce any significant scattering of radio waves. The troposphere is, however, always in a state of turbulence, though the degree of this turbulence may vary from time to time and from place to place. As a consequence fluctuations of refractive index of the air occur on a much larger scale than that responsible for the scattering of light. Turbulence causes a series of eddies in the atmosphere in each of which the refractive index is different from the overall mean value; and the size of these eddies varies over a wide range, the most important from the radio point of view being of the order of a few tens of metres up to perhaps 100 metres in diameter. Such eddies are the cause of appreciable scattering of very short radio waves.

The theory of radio wave scattering in the troposphere has been developed by E. C. S. Megaw in this country, and by H. G. Booker and W. E. Gordon in the U.S.A. When the size of the scattering centres is small compared with the wavelength the scattered energy is inversely proportional to the fourth power of the wavelength (exactly as for Rayleigh scattering) but when the irregularities are

^{*} D.S.I.R. Radio Research Station, Slough.

large compared with the wavelength most of the scattering takes place within a narrow beam surrounding the forward direction of propagation of the incident radiation, and within this beam the intensity in a given direction is independent of the wavelength.

The conditions of scattering in the troposphere are such that the process can be usefully employed in the frequency range of roughly 500 to 5,000 Mc/s (wavelengths of 6 to 60 cm), though appreciable scattering occurs at lower and higher frequencies. The transmitting and receiving aerials (of high directivity) must be orientated so that their beams overlap, as is shown in Fig. 1, and energy is then received due to scattering within the common volume V: The scattering angle θ should be as small as possible. The bandwidth of signals which can be transmitted without distortion depends upon the dimensions of V, and it has been shown by H. G. Booker and J. T. de Bettencourt that bandwidths of several Mc/s should be obtainable; though to do this it is necessary to use aerials having apertures of the order of 10 to 20 metres in diameter. (The longer the wavelength the greater the aperture required.) With powers of the order of 10 to 100 kilowatts it should then be possible to relay multi-channel telephony or television signals over distances of 300 to 400 kilometres. Links using the mechanism of tropospheric scattering are, in fact, already being exploited in the U.S.A.

Îonospheric Scattering.—The fact that the E region of the ionosphere must be regarded as a complicated structure of ionic clouds with everpresent irregularities in the density of ionization (and therefore also of the refractive index) was pointed out by T. L. Eckersley some 25 years ago. His experimental investigations were mainly concerned with back-scattered radiation, or else with forward scattering at large angles over relatively short distances, but he certainly appreciated that scattering would be an important factor in practically all shortwave transmissions. Eckersley's observations were made in the wavelength band of 14 to 50 metres, and showed that there was more

scattering the longer the wavelength, for which he gave a theoretical explanation.

In 1952 there was a major development in the study of E region scattering. D. K. Bailey and a number of co-workers in America showed that forward scattering on a frequency near to 50 Mc/s occurred with an intensity such that, provided a high-power transmitter and directive aerials were used, it was possible to observe a continuous signal, though generally of rapidly varying amplitude, over a path of 1,245 km. The disclosure of this information aroused great interest amongst radio communication engineers, for it pointed to the possibility of providing long-distance point-to-point links in the v.h.f. band which would not be subject to the vagaries of performance experienced with h.f. links operating in the normal manner.

It appears that this American work on ionospheric scattering was stimulated by the knowledge previously gained concerning tropospheric scattering; for the ionospheric transmission experiments followed a theoretical prediction of the feasibility of such transmission at metre wavelengths which was based on an adaptation of the Booker-Gordon treatment of tropospheric scattering, it being assumed that the winds known to exist in the ionosphere would produce turbulent fluctuations of refractive index in the E region. The troposphere is for all practical purposes non-dispersive throughout the radio-frequency spectrum, i.e., the refractive index is independent of the wavelength, but this is not so with the ionosphere, where the refractive index, which depends on the electron density, varies with the wavelength. This leads to a different dependence of the characteristics of scattering due to turbulence upon the wavelength in the ionospheric as compared with the tropospheric case, quite apart from any differences in the sizes of the turbulent eddies.

It should perhaps be pointed out at this stage that there is a school of thought which maintains that the observed scattering of v.h.f. waves in the ionospheric can be explained solely on the basis of reflections from the ionized trails of meteors, which

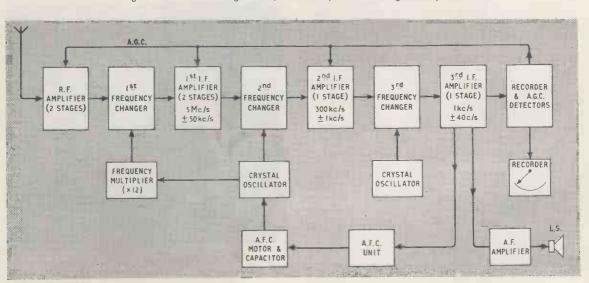


Fig. 2. Schematic arrangement of a receiver for scattered signal reception.

are constantly being formed in the E region. Both the turbulence and meteor-trail theories indicate that, other conditions being constant, the scattered power should decrease rapidly as the frequency is increased. The experimental results obtained both in the U.S.A. and in this country confirm this prediction, and suggest that the range of frequencies over which it is likely that use can be made of ionospheric scattering for communication purposes is from about 25 Mc/s to perhaps 60 Mc/s. It must, however, be remembered that many existing services make use of this band.

An account of an investigation of ionspheric scattering at v.h.f. carried out in the United Kingdom was given in a paper* recently read before the Radio and Telecommunication Section of the Institution of Electrical Engineers. The investigation, which was carried out jointly by the General Post Office and the Radio Research Station, D.S.I.R., covered measurements made at frequencies of 27, 41 and 89 Mc/s. and extended, in all, over a period of some eighteen months. The work included a detailed examination of the characteristics of the received signal, mainly over paths of 935 and 1,185 km, and also tests to explore the possibilities of this mode of propagation for frequency-shift

telegraphy and telephony transmissions.

The scattered signal is generally very weak, for what may be termed the average effective "reflection" coefficient is only of the order of 10-4 or 10-5, giving an attenuation of 80 to 100 dB relative to the free-space signal for the same distance. This means that high effective radiated powers, and sensitive receivers with strongly directive aerials are needed if a good signal-to-noise ratio is to be maintained. A receiver typical of the kind found useful for measurements on the scattered signals is illustrated schematically in Fig. 2; such a receiver with a final bandwidth of 80 c/s enables an accurate measurement to be made of signals as small as 30 dB below $1\,\mu V$ across a 75-ohm input. The order of magnitude of the e.r.p. required is several hundreds of kilowatts if the signal is to be received at all times.

Characteristics of the Scattered Signal.—A signal transmitted by the process of scattering in the ionosphere is always of extremely variable ampli-There is at all times a residual or "background" signal which varies rapidly over a range of 20 to 30 dB, though when the slow variations in the general signal level are included the total range of variation of the background signal is some 70 dB. The rapid variations occur at a rate of about 10 dB per second for most of the time, with level fluctuations of more than, say, $\pm 6\,\mathrm{dB}$ occurring at rates of about 30 per minute. The median level (i.e., the level equalled or exceeded for 50 per cent of the time) of the background signal is subject to large diurnal and seasonal variations. For a transmission path of about 1,000 km in length from the north to the south of Great Britain the daily maximum of the background signal occurs around noon; and for an effective radiated power of about 350 kilowatts at a frequency of 41 Mc/s, the noon median level appears to be about 0 to -5 dB relative to 1 µV across a 75-ohm receiver input in the

Superimposed upon the background signal are numerous sudden enhancements lasting for a time of the order of a second up to, on occasion, perhaps half a minute. It is considered that these bursts of signal, which cause increases above the background level of as much as 40 dB, or more, are due to reflections from the ionized trails of the larger meteors. Meteoric reflections can also produce short deep fades in the received signal when the component due to such a reflection is out of phase with the background signal and of appropriate magnitude.

Providing the frequency is not too high (not in excess, say, of 60 Mc/s at most) it is possible at times for very strong signals, 60 to 100 dB above the background, to be transmitted by reflection from clouds of sporadic E ionization. At such times, and at times of intense F region ionization in the years of maximum sunspot activity, it would be possible for mutual interference to occur between an ionospheric scatter link and other services operating in the same frequency band; though this might to some extent be mitigated by the use of highly directional aerials for the scatter link.

The manner in which the scattered power falls off with increasing frequency, other conditions being constant, is shown in Fig. 3. Here the relative received power has been plotted as a function of frequency, for a constant transmitted power, and for systems having aerials scaled according to the

frequency, i.e., of equal gain.

It is, as yet, not clear exactly what mechanism is responsible for the residual or background signal. The influence of large meteors is clearly apparent, and it is reasonable to suppose that the multitude

(Continued on page 39)

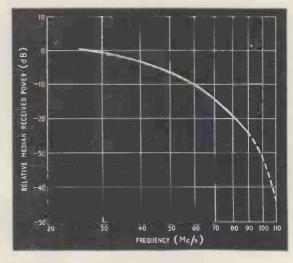


Fig. 3. Relationship between received signal power and frequency for scattered signal propagation.

summer months with a receiving aerial having a theoretical plane-wave gain of 18 dB: the corresponding level in the winter is about -5 dB and at the equinoxes -10 to -15 dB. The daily minimum signal occurs around 20.00 hours g.m.t. and the average difference between the daily maximum and minimum values varies from 10 or 15 dB in summer and winter to not much more than 5 dB in spring and autumn.

^{* &}quot;V.H.F. Propagation by Ionospheric Scattering and its Application to Long-Distance Communication," Paper 1920R, Part B, by W. J. Bray, J. A. Saxton, R. W. White and G. W. Luscombe; read on October 31st, 1955.

of smaller meteors which bombard the upper atmosphere make some contribution to the background signal. The daily minimum of this signal at 20.00 hours corresponds to the time of minimum meteoric ionization, and there is also evidence of a correlation between the seasonal variation of the signal and meteoric activity. On the other hand the behaviour of the background signal during daylight hours shows a correlation also with the variation of the total electron density in the E region, and this would appear to indicate that scattering due to turbulent fluctuations in the ionospheric refractive index may at such times play a more important part.

It thus seems probable that more than one mechanism may be responsible for the background signal, and that the relative importance of turbulence and meteors may vary from time to time. It should also be added here that G. A. Isted has further suggested that partial ionization of the E region by conduction currents of atmospheric electricity may be a cause of v.h.f. scattering. The accurate assessment of the relative importance of these various scattering processes must await the results of further

investigations.

Aerial Performance.-It has already been mentioned that aerials having high directivity are essential if the fullest use is to be made of ionospheric scattering. Rhombic aerials having planewave gains relative to a half-wavelength dipole of 18 to 20 dB have been used both for transmission and reception; a vertical array of four yagi aerials (gain 12 dB), as illustrated in Fig. 4, has also been used for receiving purposes. It appears, however, that the effective gain of a directive aerial (whether used for transmission or reception) is a variable quantity for ionospheric scatter propagation, and it is seldom that the full gain obtainable under ideal plane-wave conditions is achieved. In fact it seems that at best the median effective gain (i.e., the gain realized for 50 per cent of the time) is only of the order of the square root of the full theoretical gain; and there is little benefit to be obtained by increasing the gain of the transmitting aerial unless a receiving aerial of similar directivity is used, and vice versa.

Range of Propagation.—Since the scattering takes place in the E region of the ionosphere, and since the effective reflection coefficient is so small, only "single-hop" transmission is feasible. This means that the maximum distance over which useful scattered signals may be obtained is not likely to be much in excess of 2,000 km.

Application to Communication.—The geometry of the transmission path is similar to that shown in Fig. 1, but in view of the large distances involved and the great height of the ionosphere relative to the troposphere, the scattering volume V is very much larger in the ionospheric than in the tropospheric case, even with the most directive aerials likely to be achieved. This fact alone, which permits of large path differences between different components of the signal, and is conducive to selective fading, quite apart from the general nature of the signal, and its relatively low level even with high effective radiated powers, means that the bandwidth possible with ionospheric scattering is much less than with scattered signals in the troposphere.

The investigations carried out so far in this country do, however, show that it would be possible to establish on a continuous basis a 50-baud




Fig. 4. A vertical array of yagi aerials (gain 12dB) can be used for reception of scattered signals.

frequency-shift telegraphy service of quite low error rate, using a 200 c/s shift and a bandwidth of 300 c/s. To do this at a frequency of about 40 Mc/s would require some 60 kilowatts of actual radiated power together with transmitting and receiving aerials each having a median effective gain of 13 dB (implying a plane-wave gain of about 26 dB). If the radiated power were reduced to 35 kilowatts the circuit would still be available for continuous use during the summer months, and even in March (the time of lowest signal levels) the availability would be about 60 per cent, most of the lost time being during the night. Diversity reception can be used with advantage.

Some improvement in performance may be expected by using frequencies somewhat lower than 40 Mc/s, though the improvement is not likely to be large; on the other hand if frequencies appreciably higher than 40 Mc/s were used the system performance would deteriorate rapidly. The continuous operation of high-speed single-channel telegraphy links, or multi-channel time-division telegraphy links, is unlikely to be satisfactory, except perhaps for circuits carrying only a few channels.

The transmission of telephony is a much more difficult matter. Frequency modulation, phase modulation and single-sideband amplitude modulation systems have been investigated. Frequency modulation is definitely inferior to phase modulation, and the single-sideband amplitude modulation system appears to give slightly better results than the phase modulation system. Receivers having bandwidths of 3 to 5 kc/s were used for these investigations, and it appears that, whereas a continuous telegraphy circuit seems to be a possibility, a telephone circuit giving continuous service would necessitate an uneconomic or even impracticable transmitter power; though a service having over 50 per cent availability confined mainly to daylight hours is within the bounds of possibility.

One further point concerning the characteristics of the scattered signal should be added. The signal does not disappear at times of ionospheric storms and geomagnetic disturbance, indeed it has been suggested that it may even be enhanced. There is evidence, however, that when an aurora occurs over the transmission path the fading of the signal is so violent and so rapid that communication of any kind over the link becomes practically impossible.

Manufacturers' Products

NEW EQUIPMENT AND ACCESSORIES FOR RADIO AND ELECTRONICS

Compact Transmitter-Receiver

THE illustration shows the latest Redifon self-contained short-wave transmitter-receiver Type GR250 which is designed for fixed (a.c. mains) or mobile (12V d.c.) operation on c.w. or m.c.w. telegraphy and on radiotelephony. The transmitter can be operated either as a continuously tunable set over the range 2 to 12.5 Mc/s (in three ranges) or by crystal control on five spot frequencies with self-contained crystals. The power output is 25-50W into a $70\text{-}\Omega$ line. The normal reliable communication range is 200 to 300 miles on telegraphy and about half this on telephony. The receiver is an r.f.-mixer-2 i.f. superhet with

The receiver is an r.f.-mixer-2 i.f. superhet with b.f.o., noise limiter (2 crystal diodes), audio and output stages; it has a continuous coverage of 2 to 25 Mc/s in three ranges.

Transmitter, receiver and power supply unit are assembled in a single steel case with the panels recessed to give protection to the controls. The overall size is 31\frac{1}{4} in wide, 18\frac{1}{4} in high and 14 in deep. The total

TRANSMITTER RECEIVER

Short-wave transmitter-receiver, Type GR250, made by Redlfon.

weight, with a.c. power supply unit, is 135 lb, and with

d.c. power unit, 115½ lb.

A subsidiary facility is provision for a loudhailer for which the 20-W audio output from the transmitter modulator can be used. The makers are Redifon, Ltd., Broomhill Road, Wandsworth, London, S.W.18.

Cable Marking

REVERSE transfers, described as "PVC Decals," made especially for marking PVC covered cables are now obtainable in sheets of letters and numerals in three different sizes, \(\frac{3}{32}\)in, \(\frac{1}{8}\)in and \(\frac{1}{4}\)in respectively. The transfers are normally white and each sheet contains about an equal number of letters and numerals. While cables may be put into service within 15 minutes of marking, about 24 hours must elapse before the markings become really hard. They have a good appearance, are easy to apply, are acid, oil and petrol resistant and are available in colours if required. They are suitable also for application to polystyrene surfaces.

These decals must be applied by the special solvent 7640, of which the main constituent is cyclohexanone, which softens the PVC of the cable cover and the decal to some extent and so ensures a firm bond between the two. A coating of varnish 5607A gives the markings a hard surface finish.



Murry-Hill "PVC Decals" applied to PVC plastic sleeving.

The suppliers are The Murray-Hill Company, Link Hill, Sandhurst, Hawkhurst. Kent, and prices are as follows: sheets of 4in Decals, 1s 6d; $\frac{3}{2}$ in and $\frac{1}{8}$ in, 1s 3d; 7640 solvent and 5607A varnish, 2s each per bottle.

Record Friction Discs

WITH some types of gramophone record, particularly those of small diameter, trouble may be encountered through lack of driving friction between their surfaces when stacked on the turntable of a record changer.

To overcome this difficulty Richard Walker & Company, 7 Potters Lane, New Barnet, Herts, have devised a thin circular pad ("Grippadisk") for use as an interleaf to increase friction. The material, which

leaf to increase friction. The material, which is of a synthetic fibrous nature, resembles chamois leather.

Three sizes are available: Type A, for 78 and 45 r.p.m. discs with small centre hole; Type B for 45 r.p.m. discs with $1\frac{1}{2}$ in diameter centre hole; Type C, for $33\frac{1}{2}$ r.p.m. discs with normal small centre hole. Prices per set of nine pads are 4s 9d for Types A or B and 5s 10d for Type C, including purchase tax.

Epoxy Resin Adhesive

THE "Araldite" brand of adhesive, used among other things for bonding non-porous materials such as metals, glass and glazed ceramics, is now available in small kits from ironmongers and other retailers. The resin and hardener are packed in separate tubes and should be mixed before use in equal quantities. The new pack costs 6s and the makers are Aero Research, Ltd., Duxford, Cambridge.

TELEGER

Proposals for a New System of Air Navigation

By D. A. LEVELL, * M.Sc., A.M.I.E.E.

HIS article is aimed at promoting thought and discussion upon the possibility of using the timesynchronized signals received from three television stations of a synchronized chain as the means of determining the position of an aircraft in hyperbolic co-ordinates.

Since television stations that are operating as synchronized chains already exist on many aircraft routes, it appears that there would be considerable economic advantage in using such stations for navigation as an alternative to installing and maintaining special navigational-aid transmitting chains.

Facilities in the U.K.—Five B.B.C. high-powered (up to 100 kW) television stations operating in a synchronized chain on channels 1 to 5 are at present existing at Alexandra Palace, Sutton Coldfield, Holme Moss, Kirk O'Shotts and Wenvoe. stations are tied together by permanent links provided by the G.P.O. It would be necessary for the time delays introduced by the links to be kept at known constant values for the purposes of navigation.

The service area of each station is up to about 80 miles radius to receivers situated at ground level around the stations. The service area to aircraft would be considerably greater, due to the increased height of the receiving aerial. It would probably be more than 200 miles radius to aircraft above 10,000 feet and more than 400 miles radius to aircraft above 20,000 feet. Thus aircraft operating over Britain would be able to receive three B.B.C. stations in most

The vertical coverage pattern of a television transmitting station contains a number of regions of low signal strength where destructive interference occurs between the direct path signal and the ground reflected signal. However, the power transmitted from each station should be sufficient to enable a sensitive airborne receiver to detect signals in these

regions of low signal strength.

Possible form of the Airborne Equipment.—A wideband omni-directional airborne aerial could be used to feed three receivers tuned to the vision frequencies of three television transmitters. A receiver bandwith of only 1 Mc/s would be adequate on each channel. Each receiver contains a precision frame synchronizing pulse separator that provides an output at some predetermined time during the frame synchronizing pulse train; e.g., at the start of the eighth synchronizing pulse. The times between the arrival of the frame sync pulses in each receiver are then

measured, either by means of a calibrated trace on a cathode-ray tube such as in a Gee indicator, or by means of automatic time-measuring circuits such as in a DME meter indicator. A pair of hyperbolic co-ordinates are then obtained so that the position of the aircraft may be determined by reference to a chart similar to those used in the Gee and Decca

The airborne equipment could be provided with a multichannel turret tuner on the front end of each receiver so that the aircraft could operate on television chains in other countries. Switching could be provided to select positive or negative modulation on stations working with 405-, 525-, 625-

or 819-line systems.

The line sync pulses received at the aircraft might be used as calibration markers to simplify the airborne time-measuring circuits. There might also be some virtue in using phasemeters to indicate the relative phases of the line and frame pulses received from different stations. The accuracy of time measurements in both cases then depends upon the line repetition frequency which in turn generally depends upon the supply frequency of the electricity mains of the country in which the transmitters are

Similarity of Telegee and Existing Systems.-The Gee chains at present in use operate on frequencies in the band 20-85-Mc/s at peak pulse powers of the order 25-500 kW. The stations are normally sited some 80-100 miles apart and have transmitting aerial arrays similar to, but often not so high as, television transmitting aerials. A Gee chain comprises a master and two or more slaves that operate on the same frequency. Each station transmits a pulse of bandwidth 700 kc/s so timed that in all directions the master or A pulse is the first of the group received at the aircraft. The A pulse is transmitted 500 times per second whilst the B and C pulses are alternately transmitted 250 times a second. An additional A pulse, or "ghost", is transmitted a short time after the A pulse on alternate transmissions to enable an observer to discriminate on the c.r.t. display between a B or C pulse.

The coding information transmitted from Gee ground stations is insufficient to enable simple automatic circuits to be used to distinguish between, first, an A, B, or C pulse and, secondly, a Gee pulse and a noise pulse. Thus it has not, so far, been found possible to develop a satisfactory meter presentation of Gee co-ordinates. The development of a meter presentation of Telegee co-ordinates should, however, be a relatively simple task as, first, each station is separated by virtue of its r.f. channel, and, secondly, a train of at least six frame synchronizing pulses constitutes the trigger signal for the measuring circuits.

When two stations are separated by a spacing of 100 nautical miles, the maximum variation of time difference between arrival of the two signals at an aircraft is 1,230 microseconds. Thus a Telegee measurement is made during only about 16th of the 20-msec period between transmission of frame

synchronizing pulses.

Gee pulses are emitted at the high basic repetition frequency of 250 p.p.s. mainly in order to minimize the number of dividing stages carried in crystal controlled airborne time-measuring circuits. A basic rate of information of 50 p.p.s. would, however, be more than adequate to satisfy operational requirements.

^{*} A. C. Cossor, Ltd.

The number of stations that can be used in a Telegee chain is unlimited, as each operates at a different frequency, whereas a Gee chain is limited to about four stations on the same frequency.

The meter presentation of Telegee co-ordinates would be similar to that of the Decca system. However, compared with Decca, Telegee has the advantage of working at higher frequencies, thereby giving less susceptibility to interference and propa-

gation errors.

Shared Television Channels.—At the present time there are several existing low-powered television stations that share channels with high-powered stations that are transmitting in the same synchro-The signals from these stations would nized chain. interfere with those from the high-powered stations in certain areas of the system coverage. It is thought that airborne circuits can be designed that will ignore the weaker stations provided that the frame

synchronizing pulses of the weaker stations occur at times outside the interval of normal measurements. Thus a fixed delay of about 5-15 msec is required at a low-powered transmitter before retransmission takes place. Such delays can be achieved by mercury delay lines as used in M.T.I. radar.

Practical Problems.—It would be necessary to arrange that the delays between transmissions from stations in a chain be monitored and maintained at known constant values. In Great Britain this task would probably best be undertaken by the G.P.O. which provide the facilities for linking the stations.

A 24-hour service would be essential for navigational purposes, so relay facilities and transmitters would have to be permanently in service. Where desirable it could be arranged that a standby transmitter and aerial that sends out only frame sync pulses be put into service during television off-duty

Marine Audio Equipment

THERE is a side to the Marconi International Marine Communication Company's activities which is probably less well known than the installation, operation and maintenance of ships' radio apparatus with which they have been concerned for the past half-century. This was brought into the limelight at a recent demonstration

of their sound reproducing equipment.

Sound reproduction is interpreted in its widest sense, as equipment enabling passengers and crew to use their own broadcast receivers in cabins and quarters was included. This equipment, known as "Pantenna," is a communal aerial system and up to 80 receivers can be used simultaneously in various parts of a ship without mutual interference. Even a fraction of this number of personal aerials would be anything but a pleasing sight, quite apart from the disturbing effect they might have

on the ship's radio navigational aids.

The "Pantenna" covers 22 to 4.5 Mc/s and 1.5 to 0.5 Mc/s thus providing for reception on all normal broadcast wavelengths. Provision is made to reject the ship's transmitter frequencies.

So far as sound reproduction itself is concerned the main emphasis was on magnetic tape players for providing background music. Magnetic tape has obvious advantages at sea, but disc gramophone players are available when required; a combination tape and disc record

reproducer was among the various exhibits. The Marconi Marine Company have compiled a library of over 50 high-quality double-track tape recordings for use with their equipment aboard ship. It caters for all tastes in music and each spool gives about one hour's playing

time. A self-contained tape player is included.

The Mimco ships' sound reproducing equipment follows much the same pattern, whether for operating 10 or 200 loudspeakers. A typical installation comprises a radio set, a tape reproducer with or without a disc gramophone, microphone for announcements by the ship's officers over the system and, as an extra, an electronic alarm for broadcasting warning tones in the event of fire or other emergency. Switching enables three or more microphone positions to be employed with one taking overriding control of the whole system, should the need arise. The various functions mentioned are provided by separate units, which, like bricks, can be assembled to form a single installation of any desired pattern. Several other items of sound producing and reproducing equipment were shown on this occasion; an interesting one being a self-contained power megaphone operated by readily obtainable flash-lamp batteries.

Although primarily marine equipment, much of it is applicable to shore use, the "Pantenna" communal aerial, for example, being ideal for use in blocks of flats.



Display of the sound reproducing equipment, with murals showing some of its appli-cations, made by the Marconi International Marine Communications Company.

The Nyquist Diagram at Work

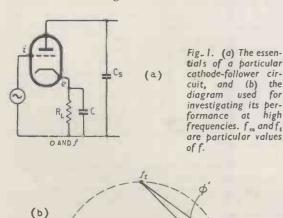
Dealing with Feedback over more than One Stage

By "CATHODE RAY"

ONSIDERING that a moving-coil loudspeaker was patented in 1888 and transatlantic radio was achieved in 1901, it is surprising that it was not until 1934 that anybody pointed out the usefulness of negative feedback. Another surprising thing about it is how much has sprung from such an extremely simple idea. So much, in fact, that the hi-fi fan who chooses to design his own amplifier instead of just copying someone else's is liable to get into a daze. It was with the object of ameliorating his condition—and that of anyone else in trouble with negative feedback—that last month I expounded the Nyquist diagram as an aid to visualizing the workings of feedback circuits. There was only time then to apply it to very simple situations. So now I propose to go on to the more complicated cases

where it really begins to pay.

But before doing so let us recapitulate. The basic idea of negative feedback is, as I said, so simple: some of the output voltage of the amplifier is put against the input voltage, so that to maintain the same level as without feedback the input voltage has to be increased until it is equal to the original input and the fed-back voltage combined. I say "combined," because although with perfectly negative feedback they would simply be added together, feedback can never be made perfectly negative at all frequencies simultaneously, and when the phase of the feedback is not exactly 180° simple addition fails. The thing can be dealt with by the usual methods for a.c., but a great help is a vector diagram, in which the original or net input voltage to the amplifier is shown as a fixed vector 1 unit long, at zero phase (denoted by pointing to 3 o'clock). The fed-back voltage is a vector that varies in



length and phase with frequency, and the gross input required is equal to both together.

As an example, shall we take the one I gave last month to work out? It was a cathode follower, Fig. 1(a), in which the valve had a g_m of 6 mA/V and an r_a of 10 k Ω , R_L was 4 k Ω , and C was $0.002\mu F$. C_s can be regarded as a short-circuit. The question was to find the "turning frequency" f_t (at which the total resistance and total reactance in the equivalent parallel or series circuit are equal) and the loss and phase shift caused by C at that particular

frequency

To facilitate comparison with last month's diagrams, I have used the same lettering. So e and i in Fig. 1(a) are the direct input terminals; and the unit signal voltage that is assumed to be maintained there, whatever the frequency, is represented in the vector diagram (b) by a line ei 1 unit long. The output terminals are eo, across which A units of signal appear, A denoting the voltage amplification. A fraction B of this output voltage is tapped off between terminals ef and fed back, this voltage being represented by vector ef. So the overall input terminals are fi. A special feature of the cathode follower is that all the output voltage is fed back (i.e., B = 1), so terminals o and f coincide.

Constructing the Vectors

The first stage of constructing the vector diagram in every case is to draw ei 1 unit long, pointing to 3 o'clock. The next is to calculate AB under perfect negative-feedback conditions and draw an ef vector that number of units long pointing in the opposite direction. In this case AB = A, and A can of course be calculated by the well-known formula derived from the valve equivalent voltage generator, which is expressed as follows:

$$A = \frac{-\mu R_{L}}{R_{L} + r_{a}}$$

The minus sign is to remind us that there is a phase reversal in the valve, if both output and input are reckoned from e. We were not told μ , but as it is equal to $g_m r_a$ it must be 60. So $A = -60 \times 4/(4+10) = -17.1$.

the

for

That would be the most likely method of calculation if C had not to be considered, but as it has we might as well adopt the equivalent current generator from the start, because being in parallel with the load it greatly simplifies calculation of parallel circuits. The reason I used the voltage equivalent just now is in case there are any doubters who need to be convinced that both equivalents give the same answer, and that it is purely a matter of convenience which is used. The current generated is $-g_m V_{ei}$, and as we have made $V_{ei} = 1$ it is equal to $-g_m$ in this case. The output voltage is developed by this current flowing through r_a and the load in parallel; and $10~k\Omega$ and $4~k\Omega$ in parallel is $2.85~k\Omega$, denoted by R. Therefore $A=-6\times 2.85=-1.71$

So to continue the diagram we draw ef 17.1 units to the left (that being the negative direction, in contrast to ei). To distinguish this particular f, corresponding to frequencies low enough for C to be ignored, let us call it f_m . The gain of the valve used as a cathode follower (i.e., with 100% negative feedback), denoted as usual by A', is the ratio of output to gross input, so is represented on the diagram by the ratio of $f_m e$ to $f_m i$, or 17.1/18.1 = 0.945. Note that the output voltage is reckoned from terminal f in Fig. 1(a), that being the "earthy" output terminal of a cathode follower, so the output voltage is represented by fe, not ef as in anodeloaded amplifiers, and is positive. This corresponds to the well-known fact that in a cathode-follower stage there is no phase reversal, and illustrates how the lettered diagrams help one to take strict account of signs.

The same result can, of course, very easily be found by using the basic formula A' = A/(1 - AB), in which A too must be reckoned as positive if f is the reference terminal:

$$17.1/(1 - [-17.1]) = 17.1/18.1 = 0.945.$$

Drawing the Diagram

Having got the position of f_m , we can draw the Nyquist diagram, because we found that for a single parallel combination of R and C it is a semicircle standing on $f_m e$ as diameter. We also found that the point representing the turning frequency f_t , at which the reactance of C is equal to R, is halfway along it, so that can be plotted and $f_t e$ and $f_t i$ d: awn in. Of course, the brighter boys wouldn't have bothered to draw ef_m or the semicircle at all; they would straightway have drawn ef_t at 45° , $A/\sqrt{2}$ long. All my rather lengthy rigmarole was for the benefit of any readers who were absent last month and started on this second article without a clue.

The actual value of f_t , for which you were asked, could have been worked out as soon as R, the resistance effectively in parallel with C, was found to be $2.85 \,\mathrm{k}\,\Omega$, for f_t is the frequency at which the reactance of C is equal to that; i.e., $1/(2\pi f_t \times 0.002 \times 10^{-6}) = 2,850$, from which $f_t = 27,900$ c/s. (The 10^{-6} is to bring $0.002 \,\mathrm{\mu F}$ to farads, as is necessary if f_t is to be in c/s rather than Mc/s; the bright boys would have left C in $\mathrm{\mu F}$ and R in $\mathrm{k}\,\Omega$ and got f_t in kc/s.)

The last thing to be found was the phase shift and loss in A' caused by C at frequency f_t . If there were no feedback, the phase shift would be 45° and A would drop from 17.1 to $17.1/\sqrt{2} = 12.1$; a loss of just on 30% or 3 dB. But in the cathode follower the phase difference between input and output is represented on the diagram by the angle between the corresponding vectors, marked ϕ' . When the diagram is drawn to scale (Fig. 1(b) is not) this angle turns out to be just over 3°—a remarkable improvement on 45°.

The new A' is represented by $f_t e/f_t i$ of course, and you will have to draw the diagram on an enormous scale to detect any difference between it and the medium-frequency A', given by $f_m e/f_m i$. According

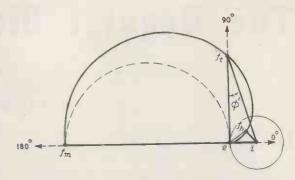


Fig. 2. Here the Nyquist diagram for a single CR circuit such as in Fig. 1, is repeated as a dotted semicircle, and the heart-shaped diagram for two such circuits is shown in full line. The small circle on the right marks the area withIn which feedback Is positive.

to my rough calculation it is between 0.1% and 0.2% less, or say 0.01 dB—anyway, utterly negligible. This just shows why cathode followers are so popular in spite of their non-existent voltage amplification; a severe capacitive shunt across the load fails to pull down the output voltage appreciably, and has very little effect even on the phase angle. Lest I be accused of flattery, I should add that if the gross input voltage fi is kept up, instead of being allowed to drop from f_{mi} to f_{ti} , the signal current through the valve goes up accordingly and there may be a risk of overloading. This particularly applies to sudden pulses, containing very high frequencies, which can put cathode followers momentarily out of action (see W. T. Cocking in the March, 1946, issue.).

More Complicated Situation

That has been rather a long recap, even though some cathode-follower lore has been thrown in for good measure, so we must get on with the more complicated cases; in particular, feedback over more than one stage. The importance of this is that feedback over a single stage, while it may be delightfully simple to apply and effective in reducing distortion, does rather cripple the amplifier as an amplifier—as we have just seen. The effectiveness of feedback depends on the quantity 1-AB, which also is the amount by which the original voltage amplification is divided. Now to be really worth having, -AB must be much larger than 1. One can then say that the effectiveness is approximately proportional to AB. As the books invariably point out, the basic formula A' = A/(1 - AB) then becomes $A' \simeq 1/-B$, which means that roughly the amplification depends only on the fraction of output fed back, which can easily be made very constant. In other words, the voltage amplification is virtually independent of the amplifier itself, and of any changes therein caused by ageing valves or fluctuating supply voltage—always provided that its amplification remains high enough for $-AB \gg 1$. The consequences of this particular condition can be seen in the diagram by making ei comparatively

In a single stage, applying such effective feedback destroys practically all its gain; but the same sacrifice in a three-stage amplifier still leaves the gain of two stages, which should be enough to reduce the input to a level at which feedback in

preceding stages, if any, is unnecessary.

All right, then; what are we waiting for? Let's apply feedback to three stages! If I may be allowed to restrain the natural impatience a little longer, however, may I suggest that as a preliminary step we first draw a Nyquist diagram for two stages? To simplify the process let us assume that the stages are identical and that there are no couplings other than those deliberately provided.

Fig. 2 shows the now familiar dotted semicircle for one stage, from which the diagram for two can be derived. Take the turning-frequency point f_t , for instance. The second stage shifts the phase another 45°, making a full right angle, and it reduces the amplitude by another factor of $1/\sqrt{2}$, making

it exactly half of the original efm. Filling in a sufficient number of such points to draw through, we get the full-line curve. Note that at f_t the phase angle ϕ' is still only a small fraction of the 90° lag that would be effective but for feedback. At a higher frequency still, f_h , we find that the input voltage $f_h i$ is actually less than it would be without feedback (ei). Consequently A' is greater than A; that is to say the effect of feedback is to increase the amplification, which means that it is positive. At that frequency the gain curve will not only not fall off; it will rise to a peak. (Even so, note that the phase lag with feedback is less than it would be without.)

It is quite easy to mark on the diagram the boundary between positive and negative feedback. Positive means that fi must be less than ei; negative, that it must be greater. So the boundary is where fi and ei are equal, which is on the circumference of a circle with radius ei (which is 1 unit) and Clearly, feedback that centre i. starts off purely negative can never be made positive by a single CR circuit, but with two it is bound to be positive at all frequencies above a certain figure. If you try different amounts of feedback on paper, by varying the size of the semi-heart" Nyquist trace, you will find that the greater it is the greater the phase lag (and there-fore the higher the frequency) before feedback becomes positive. But when it does become positive, it does it more thoroughly.

At this stage it will be a good idea to draw some ordinary graphs of the magnitude and phase of the output against frequency, corresponding to the Nyquist diagrams we already have. In doing this we will follow what is now the

standard practice with regard to the frequency scale: (a) using a logarithmic scale, so that 1 to 1 occupies the same distance as 0.1 to 1 and 10 to 100, and (b) making f_t the unit of frequency, so that the graph is of general application, and the scale readings only have to be multiplied by the particular value of f_t to adapt it to a particular case. (This practice is known as "normalizing" the scale.) advantage is that if the curves are turned around, left to right about $f/f_t = 1$, they apply in their entirety to the low-frequency cut-off caused by series coupling capacitors, where used. And as it is relative magnitude to output that matters, rather than actual voltage, we will show it in decibels. The result of this whole scale policy is that the shapes of the curves plotted will be standard. At least, that is so with no feedback. The shapes of the curves with feedback depend on how much is used.

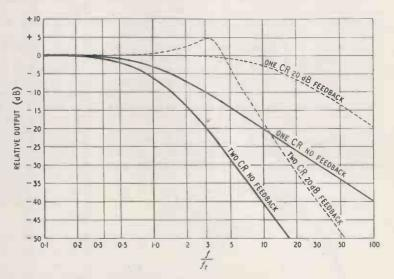


Fig. 3. Relative output plotted against frequency (relative to the turning frequency, f_i) for one and two CR circuits with and without 10:1 (= 20dB, feedback.

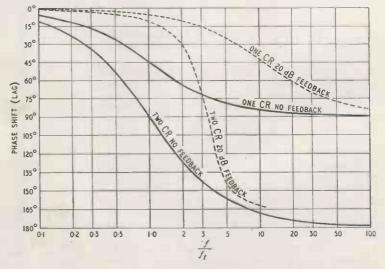


Fig. 4. Phase shift graphs corresponding to Fig. 3.

Fig. 3 shows in full line the relative-amplitude curves for one and two identical stages with capacitive top-frequency cut-off, and Fig. 4 the corresponding phase shift curves. (Note that if reversed to show low-frequency cut-off the phases would be leading, not lagging.) These curves show in a different way some of the things we already know; for instance, that at the turning frequency $(f|f_t = 1)$ the loss is 3 dB for one stage and 6 dB for two, and that the corresponding phase lags are 45° and 90°. They also show that at very high frequency the lag approaches double these figures. More clearly than the Nyquist diagram, Fig. 3 shows that at high frequencies the loss tends to increase at a steady rate. This rate is 20 dB (1:10 ratio) per decade of frequency (1: 10 ratio) for one stage, and 40 dB for two; but these rates are more often quoted as (almost exactly) 6 dB and 12 dB per octave (1:2 ratio).

Comparing Figs. 3 and 4 we see that these slopes are approached just as the 90° and 180° phase lags are approached. This is no accident; in fact it applies in the same proportion to any number of simple combinations of resistance and reactance or two opposite reactances (transmission lines and certain filters excluded). So if you look at a frequency characteristic curve of an amplifier (without feedback) in which the slopes are caused by such circuit combinations, and find that at some frequency the slope is at the rate of 12 dB per octave you are thereby provided with the important information that at that frequency the phase shift is 180°. If negative feedback were applied, it would at that frequency actually be positive, and if enough gain

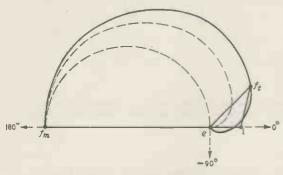


Fig. 5. Nyquist diagram for three CR stages, compared with those for one and two (dotted) repeated from Fig. 2.

were left at the same frequency to make the fed-back voltage at least equal to the input voltage the amplifier would oscillate.

There is no fear of that with one CR circuit; or even with two, for 180° shift is attained only at infinite frequency, at which the gain is zero.

Another fact is that at half the ultimate phase shift the dB curves have half their ultimate slope. It happens at $f/f_t = 1$, where the slope is 3 dB per octave with one CR and 6 with two. This might easily lead one to suppose that at one-third the phase shift the slopes would be 2 and 4 respectively, and so on, pro rata. I confess I thought so myself at one time, but on checking up mathematically found that this half-way proportionality was a fluke; the slope is not in fact proportional to the phase angle but to n times the square of the sine of one nth of that angle, n being the number of CR circuits.

However, you will not be so interested in how "C.R." came to see the light as in what happens when negative feedback is applied over the CR circuits. This is shown by the dotted lines in Figs. 3 and 4. They apply to 10:1 (= 20 dB) feedback; that is to say at f_m AB = 10, represented by making ef, in Fig. 2 ten times ei. The dotted curves were derived from Fig. 2 (or rather a larger scale version of it) by measuring distances, but afterwards in another burst of enthusiasm I worked out formulae for them and plotted them again by computation. Fortunately the two lots agreed (when finally I got the formulae right!), but for initial study I unhesitatingly recommend the Nyquist diagram, even though it does mean a bit of work with drawing instruments. The procedure is of course the same as for the cathode-follower example. The phase argle with feedback, marked \(\psi' \) in Figs. 1(b) and 2, is pretty obvious; but it may be as well to repeat that what are plotted in Fig. 3 (after conversion to dB) are the ratios of output/input ratio at the frequency in question to the same ratio at f_m . At f_t , for instance, it is represented by the ratio of $f_t e/f_t i$ to $f_m e/f_m i$; viz., $(f_t e \times f_m i)/(f_t i \times f_m e)$. It looks as if the dotted curves for one CR are the

It looks as if the dotted curves for one CR are the same as their full-line counterparts, except for being pushed higher in frequency. My original drawings help one to be more precise and suggest 11 times higher in frequency. This is 10 + 1, which leads one to guess that the use of n:1 feedback pushes the frequency characteristics n + 1 times higher in frequency. This time a mathematical check completely upholds the guesswork. It is a nice, simple thing to remember that feedback not only reduces gain n + 1 times but extends the frequency range (as regards cut-off and phase-shift) that number of rimes

Rise in the Gain Curve

Unfortunately this simple rule applies only to one CR circuit, which is not very useful in practice except in connection with cathode followers. A glance at the two-CR curves shows that their relationships are decidedly less simple. The effect of feedback on the gain curve is to make it rise before plunging steeply—a characteristic that is quite useful if not carried too far. The rise is nothing to be surprised about, seeing we have already observed in Fig. 2 that two stages bring us within the positive-

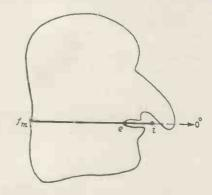


Fig. 6. This kind of Nyquist diagram, in which the oscillation point i is not enclosed, but which crosses the 0° axis beyond it indicates what is called conditional stability. Some Nyquist lines have very strange shapes.

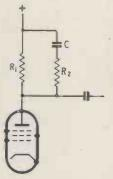
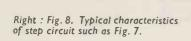
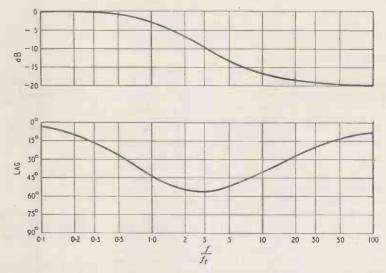


Fig. 7. One type of "step" circuit for cutting down gain without increasing high-frequency phase shift.





feedback circle. The more the feedback, the sharper the peak; but it can never go right through the roof and cause oscillation—with only two CR circuits. If this widening and peaking performance reminds us of the effect of over-coupling two resonant r.f. circuits, we may not be surprised to know that the mathematical formulae for the two things are somewhat similar in form.

As regards phase shift, we see that feedback postpones it to a higher frequency, but when the plunge

comes it is all the steeper.

One could meditate still longer over Figs. 2-4, but must hurry on to the more practically important The Nyquist diagram (full-line three-stage case. in Fig. 5) can be derived from the two-stage in the same way as that was derived from the one-stage semicircle; both of those are shown dotted for comparison. The vitally unpleasant feature about the latest curve is that it passes through 180° phase shift (0° line) when it still has quite an appreciable fraction of the original (f_m) gain. It is an easy matter to calculate how much. When the total phase shift for calculate how much. When the total phase shift for three circuits is 180°, each (being identical) must be contributing 60°. The semicircle diagram, or Fig. 4 in relation to Fig. 3, show that at 60° the amplitude is halved; and halving three times leaves one eighth. So if as much as 8:1 (=18 dB) feedback is used over three CR circuits having the same f_t there will be oscillation. Such a situation is represented by the Nyquist curve passing through point i.

Double Crossing Curves

Last month I gave a rather qualified answer to the awkward gentleman I imagined to be asking what would happen if the curve passed through the 0° line beyond i—to its right. The reason for the slight hesitation was that some of the more complicated kinds of amplifiers are known to give Nyquist curves that cross the 0° line beyond i, and then cross back again, also beyond it, as in Fig. 6. The rule that Nyquist achieved fame by establishing is that if the whole curve is drawn, to include all frequencies from zero to infinity, and it encloses the point i, then oscillation is certain. The state of affairs represented by diagrams such as Fig. 6 is called conditional

stability, which means that if the feedback is put into effect at the full force shown there will be no oscillation, but that if it grows gradually while heaters are warming up there probably will. It is unlikely that people who are reading this would find themselves keeping their amplifiers from oscillating by means of this sort of Nyquist curve, and if they did they would be well advised to think of some other way. For practical purposes we may regard the aim as being to keep the curve well to the left of *i* if it has to cross the 0° line at all. In other words, somehow we must increase the loss of the amplifier-feedback circuit—i.e., reduce AB—by the time the total phase shift amounts to 180°.

How to accomplish this aim is a big subject—too big a subject to start just now, and all I can do here is to refer readers to the practical procedure described in the March 1951 issue by Thomas Roddam.* Although something can be done by seeing that the stages do not all have the same turning frequency, the most useful weapon is the step circuit, which is a combination of a reactance with two resistances, as for example C, R₁ and R₂ in Fig. 7. The value of this device is that its amplitude curve doesn't continue to plunge for ever, like Fig. 3, but flattens out at a lower level. This reduction of slope is accompanied by a proportionate reduction of phase shift (Fig. 8). So what one gets at the high-frequency end is a substantial cut in gain without much phase shift. Which is just what one wants.

The need for such devices is all the greater because of the desirability of including the output transformer in the feedback loop. As regards high-frequency phase shift, a transformer is equivalent to two CR "stages," so even if there is only a single CR in addition it is enough to get one into difficulty.

Obviously, only just stopping an amplifier from oscillating isn't good enough; the slightest rise in mains voltage or change of load or valves or even a slight drift in component values might set it off again. Some margin is needed, and there should be a standard method of specifying how much.

One method gives it in the form of phase margin—the smallest angle between the Nyquist curve and i.

^{*} A short summary of it is given in Radio Designers Handbook, 4th edn., pp. 363-365.

In Fig. 1(b) this angle is 90°, which is more than adequate. But the diagram for two CR stages, Fig. 2, goes right down to 0°, which is no margin at all; yet we know perfectly well that oscillation is impossible, because this angle is reached only when the

fed-back voltage is down to zero.

So H. W. Bode† recommended a combination of an angle and an attenuation or loss. For instance, if the phase margin were 30° it would be bounded by the dotted radial lines in Fig. 9, which is a close-up of the ei end of an imaginary Nyquist diagram. This boundary itself would necessitate the amplifier cutting completely off at all frequencies giving a phase lag or lead of more than 150°, which is asking too much. So the Nyquist curve is allowed within the forbidden angle provided the designed gain is sufficiently below 1 (=0 dB) for there to be no risk of its reaching 1 with upper-limit valves, etc. One might decide that 6 dB margin was enough (gain $=\frac{1}{2}$), marked by the dotted curve pq. The danger area would then be as shown by shading. This particular Nyquist curve does trespass slightly at one corner, but a two-fold increase in gain would have to be combined with quite a considerable increase in phase lag to cause oscillation.

Seeing that i is the point to be avoided at all costs, a natural sort of margin is the distance between it and the nearest point on the Nyquist curve. We saw in connection with Fig. 2 that a circle drawn around i with radius ie (= 1) cordons off the area within which feedback is positive. If the whole curve for an amplifier keeps outside this circle, that means there is no frequency at which the use of feedback raises the overall gain A' above the feedbackless gain A. That, of course, is being excessively cautious. The nearest point on our Nyquist curve is f_n , and at that frequency the ratio of A' to A is ei/f_ni . This ratio, expressed in dB, is what W. T. Duerdoth‡ regards as the stability margin. A criticism I have of it is that a larger stability margin figure means a

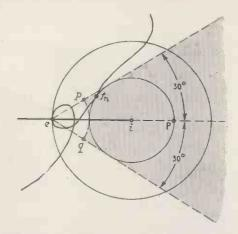


Fig. 9. Enlarged view of the positive-feedback region of a Nyquist diagram, showing the danger area (shaded) as specified by a Bode two-part stability margin.

smaller margin. In Fig. 9 $ei/f_n i = 2$, which is 6 dB; but if the nearest approach were on the outer circle the margin would be 0 dB, which sounds less but is greater. The number of dB really means the height of the peak caused by feedback. Another thing; using this margin alone, an amplifier that was only conditionally stable might yet have the same stability rating as a cathode follower! The 6 dB so-called margin in Fig. 9 would allow the Nyquist curve to follow the inner circle round to the point P, which a reduction in gain of only $3\frac{1}{2}$ dB would cause to coincide with i. So Duerdoth admits the need for the circular boundary to be supplemented on the right by a radial boundary, which, however, might be perhaps $\pm 15^{\circ}$ instead of the $\pm 30^{\circ}$ shown.

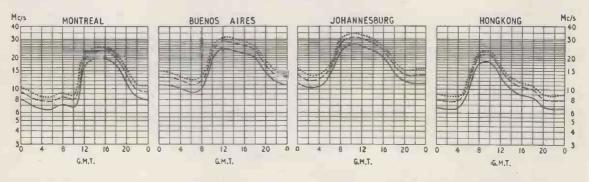
Other ways of specifying the margin of stability

Other ways of specifying the margin of stability could be devised, and all of them might be best for some particular purposes or conditions, but the Bode system should be good enough for most people

most of the time.

SHORT-WAVE CONDITIONS

Predictions for January



THE full-line curves given here indicate the highest frequencies likely to be usable at any time of the day or night for reliable communications over four long-distance paths from this country during January.

paths from this country during January.

Broken-line curves give the highest frequencies that will sustain a partial service throughout the same period.

--- PREDICTED AVERAGE MAXIMUM USABLE FREQUENCY

FREQUENCY BELOW WHICH COMMUNICATION SHOULD
BE POSSIBLE ON ALL UNDISTURBED DAYS

^{† &}quot;Network Analysis and Feedback Amplifier Design," p. 453. **Proc. I.E.E., Pt. III, May 1950, p. 142.

JANUARY MEETINGS

5th. Brit.I.R.E.—"Domestic tape recording applications with special reference to stereophonic reproduction" by M. B. Martin and D. L. A. Smith at 6.30 at the London School of Hygiene and Tropical Medicine, Keppel Street,

w.C.1.
9th. I.E.E.—Discussion on "The efficient use of technical personnel" opened by the president at 5.30 at Savoy Place, W.C.2.
11th. I.E.E.—"Pulse-time-modula-

tion terminals for music transmission over radio links" by R. F. Rous at 5.30 at Savoy Place, W.C.2.

13th. Radar Association.—"Radio astronomy" by Professor A. C. B. Lovell at 7.30 at the Anatomy Theatre, University College, Gower Street, W.C.1.

19th. Television Society.—Fleming Memorial Lecture, "Non-entertain-ment aspects of television" by Professor

ment aspects of television" by Professor J. D. McGee at 7.0 at the Royal Institution of Great Britain, 21 Albemarle Street, W.1. Admission by ticket only. 20th. B.S.R.A.—"Magnetic recording equipment in feature film production" by A. W. Lumkin and M. Bradbury at 7.15 at the Royal Society of Arts, John Adam Street, W.C.2. 23rd. I.E.E.—"Particle accelerators" by E. L. Wiblin at 5.30 at Savoy Place, W.C.2. 25th. Brit.I.R.E.—Symposium on

25th. Brit.I.R.E.—Symposium electronic methods of pictorial reproduction—"Facsimile communication" by H. F. Woodman and P. H. J. Taylor; "Facsimile transmission of duction—"Facsimile communication" by H. F. Woodman and P. H. J. Taylor; "Facsimile transmission of weather charts" by J. A. B. Davidson; "Tone reproduction with electronic stencils" by Dr. R. Lant and "Electronic engraving" by G. S. Allen at 6.30 at the London School of Hygiene and Tropical Medicine, Keppel Street, W.C.1.

27th. R.S.G.B.—Presidential address by R. H. Hammans (G2IG) at 6.30 at the I.E.E., Savoy Place, W.C.2.

BOURNEMOUTH
18th. I.E.E.—"Artificial reverberation" by Dr. P. E. Axon, C. L. S.
Gilford and D. E. L. Shorter at 6.30 at the Grand Hotel.

25th. Brit.I.R.E.—" Magnetic amplifiers" by Dr. O. I. Butler at 6.30 at University College of South Wales and Monmouthshire.

12th. Institution of Production Engineers.—"Electronic control in industry" by E. Heys (Metrovick) at 7.30 at the Assembly Room, Sun Hotel.

CHELMSFORD

10th. I.E.E. (Students).—"An introduction to the transistor" by A. V. Bryant at 7.0 at the Public Library.

CHESTER

25th. Society of Instrument Technology. — "Pneutronics" by J. E. Fielden at 7.0 in the Board Room of the Chester and District Hospital Committee, 5 Kings Buildings, King Street.

FARNBOROUGH

11th. I.E.E.—Discussion on "The applications and limitations of electronic and other computers" opened by Dr. L. G. Brazier at 7.30 at the R.A.E. Technical College.

9th. Institution of Production Engineers.—"Automatic inspection—the anatomy of conscious machines" by J. A. Sargrove at 7.0 at the Hotel Metropole, King Street.

LIVERPOOL.

4th. Brit.I.R.E.—" Electronic instru-mentation for nuclear power" by R. J. Cox at 7.0 at the Chamber of Commerce, 1 Old Hall Street.

LUTON

31st. Institution of Production Engineers.—"Electronic computers" by a member of Ferranti Limited at 7.30 at Skefko Ball Bearing Company's works.

MANCHESTER

5th. Brit.I.R.E.—"Radio and television interference—its growth and effects" by M. Smith at 6.30 at the Reynolds Hall, College of Technology,

Reynolds Hall, College of Technology, Sackville Street.

11th. Television Society.—"Aerials for Band III reception" by P. Jones (Aerialite) at 7.30 at the College of Technology, Sackville Street.

26th. B.S.R.A.—Exhibition and

demonstration of new reproducing equipment, pick-ups, motors, etc., at 7.30 at The Times Recording Studio, Deansgate.

NEWCASTLE-UPON-TYNE 11th. Brit.I.R.E.—"Some interference problems associated with the television service" by J. C. Belcher at 6.0 at the Institution of Mining and Mechanical Engineers, Neville Hall, Westgate Road.

16th. I.E.E.—"The application of

the Hall effect in a semi-conductor to the measurement of power in an elec-tromagnetic field" and "The design of semi-conductor wattmeters for powerfrequency and audio-frequency applica-tions" by Professor H. E. M. Barlow at 6.15 at King's College.

OXFORD

10th. Institution of Production Engineers.—"Production by electronics" by E. R. Davies (English Electric) at 7.15 at the Town Hall.

PORTSMOUTH
4th. I.E.E.—"Receiving aerials for
British television" by F. R. W. Strafford at 6.30 at the Central Electricity
Authority, High Street.

11th. I.E.E.—"A Transatlantic telephone cable" by Dr. M. J. Kelly, Sir Gordon Radley, G. W. Gilman and R. J. Halsey at 7.15 at 19 Friargate.

19th. Institution of Production Engineers.—"Electronics in industry" by J. A. Sargrove at 7.30 at the Social Club, Petters Limited.

SWANSEA

13th. Institution of Production Engineers.—"Electronics for produc-tion" by J. A. Sargrove at 7.30 at the Central Library, Alexandra Road.

WOLVERHAMPTON

WOLVERHAMPTON
11th. Brit.I.R.E.—"Computer control of machine tools" by H. Ogden at 7.15 at Wolverhampton and Staffordshire Technical College, Wulfruna Street.

THE

TRIX ELECTRICAL

COMPANY LIMITED

A.I.D. & A.R.B. approved

Manufacturers of the world-famous range of Quality Amplifiers and Trixette Gramophones, as well as specialised Sound Equipment for Aircraft, Railways and industrial uses, etc., require additional personnel for expansion and development.

The following vacancles exist for suitable applicants, with salaries in the neighbourhood of the figures indicated below and depending upon experience and qualifications.

DRAUGHTSMEN - DESIGNERS

Senior and Junior, for production and original development work -£650-£950 per annum.

TECHNICAL ASSISTANTS

for prototype and production work -£600-£700 per annum.

TESTERS

with good experience of amplifier test and inspection, for special equipment and production batches-£10-£12 per week.

INSTALLATION - SALES ENGINEER

to handle surveys and liaison to complete installations.

Modern Factory conditions in Central London; Pensions Scheme available for certain staff appointments.

Applications for these positions, preferably in writing, should give full details of Age, Qualifications and Previous Experience.

THE TRIX ELECTRICAL Co. Ltd

1-5, Maple Place, Maple Street, Tottenham Court Road, LONDON, W.I.

MUSeum 5817



RANDOM RADIATIONS

By "DIALLIST

On Low Power

AN editorial footnote to a recent paragraph in these notes pointed out that the B.B.C. does transmit an indication that the pictures from some of its stations are temporarily not up to standard. This takes the form of a superimposed vertical bar, appearing every so often. It is used at transmitters fed by direct radio reception to show that the received signal is below par: it isn't used as an indication that output power is below normal. What several readers have asked for (and I'm sure all harassed dealers would welcome) is a simple and unmistakable sign on the picture that the signal is "down" owing to one of those technical hitches. Well, here's some good news. I wrote to the B.B.C. on the subject and they've replied that they fully realize the importance of letting people know when any station is sending out a weakened signal and that the matter is now under active consideration. All being well, then, it shouldn't be long before the sort of indication that's wanted comes into use.

All for a Quiet Life

THINKING it over carefully, I'm not a bit sure that I'd like to live in one of those "high-fidelity homes" that have been described recently in Wireless World. It's not that I don't like good quality, for indeed I do. It's rather that I should view with something akin to horror and dismay the prospect of living in a house which had loudspeakers, concealed or otherwise, built into every room. The idea of wireless while I'm shaving or having my bath appals me. I don't want to get up to the sounds of "Bright and Early." Strange though it may seem to some, my ideal home is a quiet place. Unlike several people I know, I can't read or work with a background of noises, however sweet they may be. Give me one room with a first-rate television set and high-quality sound equipment and I'm content.

Music on Tap

Talking about background noises, someone recently back from America told me of a grim 24-hour service available in most of the bigger towns over there. You can, if you feel so minded (and many Americans must, or it wouldn't pay), subscribe to a concern called Background Music Inc., or something of that kind. Your house, your office, your workshop, or whatever it may be is then supplied with soft music the livelong day and night. This comes from a central distributing station, provided with a vast collection of l.p. records. Originally these were changed by operators, who worked round the clock in shifts. But now I understand that the centres work unattended save for regular visits for magazine loading and maintenance. I sincerely trust that in this country we shall be spared from continuous piped background music, for I personally can't imagine a much more awful experience than a visit to the home of one of its addicts.

Looking Forward

THE PART of East Anglia in which I now live is for the time being rather badly served by both sound and vision broadcasting. We're on the very outside edge of the fringe area of the temporary Norwich trans-

mitter, with the result that even high, four-element aerials often don't bring in a good enough signal to make viewing worth while. Pictures are frequently so jittery and so full of "noise" that it tears the eyes out of your head to look at them. All that should be a thing of the past in a few months when Tacolneston (may I remind you that it's pronounced "Tackleston"?) gets its permanent transmitter to work. The trouble with sound broadcast reception is mainly interference, which can be pretty bad at times. Here the improvement won't come quite so soon, for the f.m. transmitter at Tacolneston isn't due to start regular transmissions before next summer.

Deceiving the Eye

HAVE YOU noticed how low are the standards of picture quality that satisfy the average non-technical user of a television receiver? He or she will call your attention to the "perfection" of an image which is suffering from some bad fault—or even at times from a combination of several. In some ways it is as well that, up to a point, this should be so. If, for example, the eye of the domestic viewer was offended by

"WIRELESS WORLD" PUBLICATIONS ILIFFE Price Post SECOND THOUGHTS ON RADIO THEORY. "Cathode Ray" 25/-26/2 GUIDE TO BROADCASTING STATIONS 1955-56. Compiled 2/10 WIRELESS WORLD F.M. TUNER. S. W. Amos, B.Sc. (Hons.), A.M.I.E.E. and G. G. Johnstone, B.Sc. (Hons.) 2/-2/3 RADIO LABORATORY HANDBOOK. M. G. Scroggie, B.Sc., M.I.E.E. 6th Edition 25/-26/5 STUDIO ENGINEERING FOR SOUND BROADCASTING. B.B.C. Engineering Training Manual by members of the B.B.C. Engineering Division. General Editor J. W. Godfrey. 25/-25/11 INTRODUCTION TO VALVES. R. W. Hailows, M.A. (Cantab.), M.I.E.E., and H. K. Milward, B.Sc. (Lond.), A.M.I.E.E. ... RADIO INTERFERENCE SUPPRESSION: As Applied to Radio and Television Reception. G. L. Stephens, A.M.I.E.E. 8/6 9/2 2nd Edition .. 11/1 SOUND RECORDING AND REPRODUCTION. A B.B.C. Engineering Training Manual. J. W. Godfrey and S. W. Amos, B.Sc. (Hons.), A.M.I.E.E. 31/-ADVANCED THEORY OF WAVEGUIDES. L. Lewin ... 30/-30/10 FOUNDATIONS OF WIRELESS. M. G. Scroggie, B.Sc., M.I.E.E. 5th Edition 12/6 13/3 A complete list of books is available on application. Obtainable from all leading booksellers or from

ILIFFE & SONS LTD., Dorset House, Stamford Street, London, S.E.1.

quite small lapses from true linearity, the large-screen sets which are now so popular would necessarily cost a great deal more than they do. The whole basis of television presentation is to deceive the eye by making it believe it sees something which isn't really there; if it were able to follow the movements of the scanning spot, there couldn't be TV on the present lines.

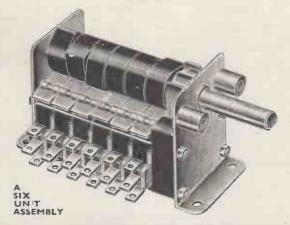
Try it and See!

It's not to such minor imperfections that I'm referring, for they are neither here nor there. What does so often surprise me is to find people looking quite contentedly, and apparently unconscious that anything is amiss, at pictures of the soot-andwhitewash kind, or considerably out of focus or with height and width controls so badly adjusted that quite a bit of any scene is off the screen altogether. It's best, I think, not to comment on such things, unless you're asked whether you can improve the picture. Go to it then with a will, showing your friends how each adjustment is made and then getting them to do it under your supervision. Point out as you juggle with the contrast and brightness knobs how their correct setting brings out the detail of the picture. Convince them that the line linearity control does good work by letting them see how much more comely are the Television Toppers when their ensemble doesn't appear to consist of fat ones on the left and thin ones on the right. Demonstrate the improvement made by good focusing. Do these and other things and they'll be delighted and full of gratitude. But drop in a week later and you'll find them gazing enraptured at an out-of-focus, soot-and-whitewash, mis-shapen picture. . . .

Feeling the Draught

CURIOUS how anxious people are to have bigger and bigger television screens. With a 21-inch, or even a 17-inch, receiver in the average living room it has too often to be a choice, when the weather is bitter, between warmth cum lininess and shivering far enough from the screen but much too far from the fire. I must say I regret the passing of the 12-inch c.r. tube. Very few of this year's sets have them, though there's a lot to be said for them. Even in a small room you can usually manage to sit the necessary five or six feet from their screens; and when a replacement becomes necessary it's not nearly so heavy a blow to one's bank account.

POLYMICHO



SIX OR TWELVE UNIT ASSEMBLIES

"POLYMICRO." This revolutionary new design in Micro-Switches incorporates the Bulgin S.P.C.O. Miniature "M" type Micro-Sensitive switches, ganged together in a highly-plated metal frame in any number, up to 12 units.

Operated by Polished Bakelite Cams threaded on to a hexagon shaft in any number of different positions up to six, and actuated either manually or automatically.

Each individual switch is basically S.P.C.O. for S.P.M.B. or S.P.B.M. and can be stacked to give many different switching arrangements. Dimension of 6-unit switch— $2\frac{51}{64}$ in long x $1\frac{47}{64}$ in. high x $1\frac{3}{16}$ in. wide. For full technical details and electrical data, send for your copy of the Bulgin 144-page catalogue (No. 195/WW). Price I/- post free.

Six-unit and twelve-unit models available only, at present, but special models with less units, and without stops for continuous rotation, if desired, can be made to customers' specifications at extra cost or to quantity orders.



A. F. BULGIN & CO · LTD · BARKING · ESSEX

Telephone: RIPpleway 5588

(Private branch exchange)

UNBIASED

By FREE GRID

M & B Tablets

THIS month marks the thirtieth anniversary of the first demonstration of television, for it was on January 27th, 1926, that Baird ushered television into the world in that small room in Frith Street, Soho. There is a commemorative tablet on the wall of the house just as there is an outsize tablet on the monument at Poldhu to commemorate Marconi's bridging of the Atlantic on December 12th, 1901.

tic on December 12th, 1901.

Indeed there are, I believe, quite a few of these M & B tablets scattered about the country commemorating the fact that one or other of these two pioneers was born, lived, died or did something there. The latest is to be erected at Ballycastle, Co. Antrim, to commemorate Marconi's experiments in linking Ballycastle and Rathlin Island. I hear, incidentally, that there is a controversy as to the date to be quoted on the plaque; was it 1898 or 1905? On good authority, I can assure the Antrim County Council that the earlier date is correct.

It is high time, I think, that radio should honour these two men by something more lasting than a stone tablet or graven image. It was once popular to discredit to some extent the importance of the work of Marconi and Baird in their respective spheres. Nowadays it is, I think, fully realized that even if these two famous men did not actually give birth to sound and sight radio respectively they did act as their midwives and deliver them to a notvery-interested world.

I have previously suggested in this journal that Marconi should be commemorated in the same way as Faraday and others by giving his name to some electrical unit of measurement. The Editor's words in the issue of December, 1947, con-

firmed me in my opinion that Marconi's key contribution to radio was the aerial. It seems obvious, therefore, that the Marconi should be the unit of effective radiated power; one Marconi equals 1kW e.r.p.

Now we must find a unit for Baird. What feature of television is especially associated with his early work and is still used, even if in modified form, in modern TV? The thing which comes to my mind is Baird's use of 30 lines for his original system of television. Could we not call 30 lines one "Baird." This would mean that we spoke of 13.5 Bairds instead of 405 lines, 819 lines would become 27.3 Bairds, 625 lines is a little more awkward.

This idea is merely a rather crude suggestion and I don't doubt that there is a much better unit to which the name of Baird could be attached if I could only think of it.

Sound-proof Houses

ONE of the worst bugbears of domestic wireless, no matter whether it be television or blind broadcasting, is the over-loud loudspeaker. I am not referring so much to the summer time when thoughtless people take a portable into the garden with the wick turned fully up, as to winter listening. In semidetached houses and in flats the dull thumping of neighbours' noisy sets can be very irritating doubtedly leads to a lot of ill-feeling which is sometimes ventilated in the local police court as it usually leads to language or conduct "whereby a breach of the peace might have been occasioned."

The long-term policy lies in the hands of those who design new houses. They haven't yet woken up to the fact that we are living in 1956 and not 1906, and so they make not

t h e slightest attempt to build flats or semidetached houses with soundproof party walls.

They could, in fact, kill two birds with one stone by running our cold water pipes through the insulating material in such walls, for materials like sawdust and seaweed which are not good conductors of sound are also poor conductors of heat. would pre-This vent the annual



Ventilators in the local police court.

freeze-up and so the cost of such insulation would be more than offset by the saving of the annual bill for damage caused by burst pipes.

Wisley Wisdom Wanted

LAST August I apologized in these columns for my ignorance of the fact that as long ago as 1939 it had been shown that r.f. oscillations affected the growth of plants. Glancing through some thirty-year-old issues of Wireless World, I find that the influence of aerials on vegetation was well known even then.

It is made clear in the Editor's correspondence columns of several issues of W.W. in 1925 that the presence of an earthed aerial over the garden can have a baneful effect on vegetation as it shields the ground from the influence of atmospheric potentials which are beneficial to plants

It is all very confusing and I hope the Editor will invite some wizard from the Royal Horticultural Society's testing grounds at Wisley to give us his views on this matter.

Pirates' Corner


I SEE from a recent issue of the Airport Post that the G.P.O. authorities have threatened to swoop on the owners of the many pirate receiving sets which are said to be operating at London Airport. I am very glad to hear it and am wondering how many other nests of pirates have yet to be unearthed. The position so far as receivers in offices and works are concerned is analogous to those in homes. One licence covers any number of receivers in a building so long as they are operated by members of the licensee's family or business. Each separate company in a building must, therefore, have a licence to use a receiver.

What would be my position under the law if I took my portable on a transatlantic trip? Quite frankly I don't know. The occasional use of a portable away from my house is, of course, permitted by my licence but I doubt whether this extends to a sea voyage. I presume all members of the crew who take sets to sea are covered by the licence of the ship's wireless installation.*

* Free Grid's set would also be covered by the ship's licence.—ED.



From my scrapbook: Baird at the 1926 Manchester radio show.



The AVO Valve Characteristic Meter Mark III offers the Radio Engineer far more than is generally implied by the words "a valve tester".

This compact and most comprehensive Meter sets a new high standard for instruments of its type. It will quickly test any standard receiving or small transmitting valve on any of its normal characteristics under conditions corresponding to a wide range of D.C. electrode voltages.

A new method of measuring mutual conductance ensures that the instrument can deal adequately with modern valves of high slope and short grid-base such as are commonly used in T.V. receivers.

List Price

£75

A comprehensive Instruction Book and detailed Valve Data Manual are provided.

PROVIDES all necessary data to enable Ia/Va, Ia/Vg, Ia/Vs, etc., curves to be drawn.

MEASURES mutual conductance up to 30mA/V.

DETERMINES inter-electrode insulation with heater both hot and cold.

GIVES direct measurement of "gas" current.

TESTS rectifying and signal diodes under reservoir load conditions.

COVERS all normal heater voltages up to 117V.

CIRCUIT improvements provide accurate setting and discrimination of grid voltage over the full range to 100V negative.

A relay protects the instrument against damage through overloading the H.T. circuits and also affords a high measure of protection to the valve under test.

The instrument is fitted with a hinged fold-over lid which protects the valve holders when not in use.

Regd. Trade Mark

THE AUTOMATIC COIL WINDER & ELECTRICAL EQUIPMENT CO. LTD.


AVOCET HOUSE . 92-96 VAUXHALL BRIDGE ROAD . LONDON . S.W.I.

Telephone: VICtoria 3404 (9 lines)



MULTI-WAY

plugs & sockets



4 WAY

8 WAY

12 WAY

20 WAY

28 WAY

PRESSURES

DESIGNED FOR HUMID CONDITIONS

FOR RACK UNITS

AND
FLYING LEADS

ALD & A.R.B - APPROVED

POWER CONTROLS

LIMITED

EXNING RD., NEWMARKET

PHONE: NEW 3181/2/3







NODE currents as high as 18 amps and voltages up to 20 kV are among the characteristically high ratings of the QV20-P18 a hard valve designed specifically for pulse modulation. Good electrical performance and a thoroughly rugged mechanical construction combine to make the OV20-P18 the most advanced British valve in its class. It is an exact equivalent of the American 4PR60A and can be used as a plug-in replacement for the types 5D21 (CV2814) and 715C (CV598). The Services' type number for the QV20-P18 is CV2752.

For Pulse Modulation

		Max. Ratings	Typical Operation	
Heater voltage	26 V			
Heater current	2.25 A			
D.C. anode voltage	(kV)	20	20	
D.C. grid voltage	(kV)	-1.0	-0.6	
Peak positive grid voltage	(V)	300	100	
Peak anode current	(A)	18	18	
Peak positive anode voltage	(k V)	-25	25	
Average anode dissipation	60			
Pulse power input	(kW)	_	320	
Pulse power output	(kW)	_	305	
Anode output voltage	(k V)		19	

Data and Operating Recommendations for the QV20-P18 will be gladly supplied on request.

Mullard

MULLARD LIMITED, COMMUNICATIONS AND INDUSTRIAL VALVE DEPARTMENT
CENTURY HOUSE, SHAFTESBURY AVENUE, LONDON, W.C.2

TAYLOR RADIO & T.V. TEST INSTRUMENTS



MULTIRANGE UNIVERSAL METER Model 77A

Highly sensitive multirange meter for radio and T.V. servicing requirements, low-loss contacts and trouble-free operation. Sensitivity 20,000 o.p.v. D.C., 5,000 o.p.v. A.C. Accuracy, 2% D.C., 4% A.C. Automatic overload protection.

Ranges: Volts D.C. 0-7.5, -30, -75, -300, -750, -3,000. Volts A.C. 0-7.5, -30, -75, -300, -750. Milliamperes. D.C. 0-15, -1.5, -15, -150, -1,500. Amperes D.C. 0-15. Resistance: 10 ohms-50 megohms. High voltage adaptor, model 477, up to 30 KV.

CASH PRICE £15-0-0. Prompt Delivery

SIGNAL GENERATOR Model 67A

For Radio and Television up to 240 Mc/s. (Band III) The Colpitt's oscillator circuit used gives good frequency stability and waveform over the wide frequency range.

Frequency range: 100 Kc/s-240 Mc/s in six bands. Total Scale Length: 48in. Accuracy: = 1%
Modulation: 400 cycles, 30% depth.
Output impedance: 75 ohms.
Direct A.F. output provided.
Attenuation: 100 dB continuously variable.
Automatic cut-out against mains overload.

CASH PRICE £22-0-0. **Prompt Delivery**





NEW VALVE TESTER Model 45c

A comprehensive valve tester which may be used to measure the mutual conductance of most types of British, American and Continental receiving valves. Measures for over 4,000 different valves.

Testing Facilities.

Mutual Conductance: Two ranges: 0-3 m A/V and 0-15 m A/V. Cathode Leakage: Tests for Heater/Cathode insulation up to 10 megohms, with heater hot. Emission: Rectifiers and Diodes may be tested for emission. Inter Electrode Shorts: Short circuits between electrodes are shown on the meter.

Heater Continuity: Meter indicates continuity of heater or filament.

Gas Tests: Press-button "gas" tests show abnormal positive or negative grid current.

T.V. cathode ray tube adaptor, model 445 available.

CASH PRICE £28-10-0. Prompt Delivery



MONTROSE AVENUE, SLOUGH, BUCKS.

All Taylor Instruments are available on advantageous HIRE PURCHASE Terms and on SEVEN DAYS' APPROVAL. You can also PART EXCHANGE your old Taylor Instrument for a new one.

Write for full details and catalogue.

ELECTRICAL INSTRUMENTS TAYLOR LTD.

Telephone: Slough 21381. Cables: Taylins, Slough.

Response is not all the story

THE FERROGRAPH was the first portable Tape Recorder to be designed and wholly manufactured in Britain. To-day the bewildered buyer may well hesitate when confronted with a choice of so many makes offered. But if he is serious — and not lightly choosing something for his casual enjoyment — he would do well to ponder the following fact.

Frequency response is often popularly quoted in advertisements as 50-12,000 c.p.s. This, of itself, means nothing in evaluating the excellence or otherwise of a recorder. Two other interdependent factors must be regarded, viz.—signal/noise ratio and distortion,

if the true worth of the instrument is to be gauged.

Furthermore, the limits in which the response is held must be given or the statement is again valueless. The Ferrograph frequency response is guaranteed to be within ± 3 db up to 10,000 c.p.s. at $7\frac{1}{2}$ i.p.s., although the response does, of course, extend much beyond this.

No exaggerated claims are made for the Ferrograph since its established reputation makes such claims unnecessary. Simple conservatism has always been a feature of Ferrograph publications and advertisements, and experience has shown the discerning user prefers it that way.

MODEL 2A/N 3\frac{3}{4} and 7\frac{1}{2} i.p.s. 76 gns. MODEL 2A/NH 7½ and 15 i.p.s. 86 gns.

Ferrograph

BRIEF SPECIFICATION

Twin Track (to International standards) Playing British and American pre-recorded tapes

Playing Time with 1,750 ft. Reel
45 minutes per track at 7½ i.p.s. (otherspeeds prorata)

Quick Rewind in less than 60 seconds

Signal Level Meter giving positive reading

Frequency Response ± 3 db 50/10,000 c.p.s. at $7\frac{1}{2}$ i.p.s.

"Wow" and Flutter Less than 0.2% at $7\frac{1}{2}$ i.p.s.

Signal to Noise Ratio Better than 50 db, 200/12,000 c.p.s. Unweighted, including hum, 45 db.

Less than .5% variation

Output Power
21 watts into 15 ohms

WRIGHT & WEAIRE LTD

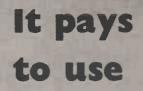
Dealerships in several of the

principal towns are still open

and applications are invited.

131 SLOANE STREET . LONDON . SWI Tel: SLOane 2214/5 & 1510





Cyldon

Capacitors

and Inductance Tuners

for TELEVISION and AUTO-RADIO

SYDNEY S. BIRD & SONS LTD.

Contractors to Ministry of Supply, Post Office, and other H.M. Govt. Depts.

POOLE · DORSET

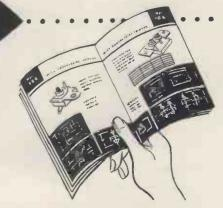
Address for enquiries and sales correspondence:—

LONDON SALES & TECHNICAL LIAISON OFFICE,
3 PALACE MANSIONS, PALACE GARDENS, ENFIELD, MIDDX.
Telephone: Enfield 2071-2

Telegrams: "Capacity, Enfield."

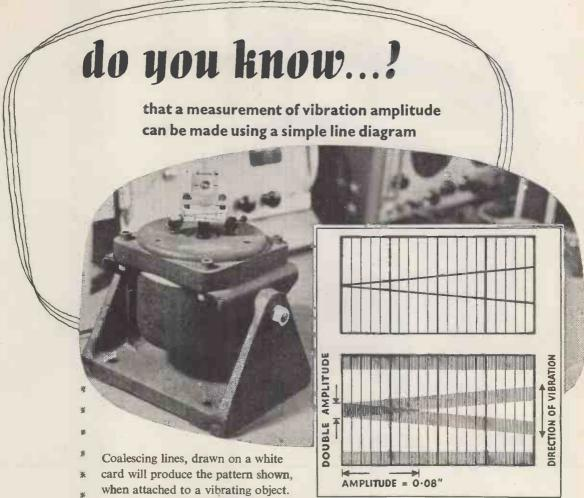
for Precision, Stability & Long Life

Designers and users of radio and electronic equipment know that they can rely implicitly on the efficiency and dependability of "Cyldon" Capacitors and Tuners. They know too that the exceptionally wide variety of types in the standard "Cyldon" range covers most day-to-day requirements, but that when special types are needed the full resources and specialised experience of the manufacturers are entirely at their disposal.



Equipment manufacturers are Invited to write for literature covering Cyldon "Teletuners" (Catalogue TV.1953) and Cyldon Trimmers (Catalogue T.1951), together with details of our complete range of Variable Capacitors and list of Agents for Home and Overseas,

THE FOURTH IN A SERIES IN THE INTERESTS OF A BETTER UNDERSTANDING OF VIBRATION TECHNIQUE



- * when attached to a vibrating object
 The length of the dark shaded
- * triangle is then a measure of the amplitude. In the original triangle, the ratio of the height
- * to half the base gives the apparent magnification, so that the vertical lines can be spaced
- to represent vibrations of known amplitudes.
- e.g. If the base of the triangle is 0.4" and the height 2" then the magnification is 10 (see
- diagram). The vertical divisions spaced at 0.1" will, therefore, represent a vibration
- * amplitude of 0.01". In the lower drawing the intersection occurs at the eighth division
- * indicating a vibration amplitude of 0.08". As the vibration amplitude is increased the apex of the shaded triangle can be seen to spread across the vertical divisions so that the
- * amplitude can be quickly estimated.

If you have a vibration problem-



fatigue testing, torsional or flexure testing or structural investigation—consult Goodmans first. The Goodmans Vibrator Range includes models developing \pm 500 lb. to a midget with force output of \pm 2 lb.

Write for full details to "Vibration Dept. W."

Goodmans

-Vibration Generators-



Designed

for real fidelity...

. . . and what is more, designed by engineers who have been in on the "art and mystery" of tape recording from the word go.

The Simon is one of the very few machines which can offer a frequency response of 50-12000 c.p.s. plus or minus 3 db at 7½ i.p.s. Its appearance is a delight—above and below the deck. Its performance is superb. An instrument of precision and versatility—a switch converts it from Tape Recorder to 10-watt Amplifier or Record Reproducer.

Ask for a copy of "Affairs of Tape." It gives the inside story of the SP/2 and its companion, the SP/3, which at 79 gns. has a walnut veneer cabinet.

- 1 tape recorder...
- 2 10 watt amplifier...
- 3 record reproducer

Simon is Sound recording

SIMON SOUND SERVICE LTD., 46-50, GEORGE STREET, PORTMAN SQ., LONDON, W.I. Telephone: WELbeck 2371 (5 lines).

Northern Depot : J. D. MORRISON & CO. LTD., WAKEFIELD HOUSE, 11/13 NEW WAKEFIELD STREET, MANCHESTER, 1. Telephone : Central 2959.

AUDIO PERFECTION



Garrard

THE
FINEST
RECORD PLAYING
EQUIPMENT
IN THE
WORLD



m-i-n-u-t-e-s into seconds...

with the brilliant NEW Superspecial Soldering Iron

MANUFACTURED FOR ENTHOVEN SOLDERS LTD. BY SCOPE LABORATORIES, MELBOURNE, AUSTRALIA

STAR FEATURES

- ★ Heats up from cold in 6 seconds—by a light thumb pressure on the switch ring.
- ★ When not in use, current is automatically switched off—thus greatly reducing wear of copper bit. Electricity consumption is correspondingly reduced.
- ★ It is 10" long, weighs 3½ ozs., can be used on 2.5 to 6.3-volt supply. 4-volt transformer normally supplied.
- More powerful than conventional 150-wait irons and equally suitable for light wiring work or heavy soldering on chassis.
- ★ Simple to operate, ideal for precision work. Requires minimum maintenance at negligible cost. Shows lowest operating cost over a period.
- * Can be used from a car battery.
- ★ It is by far the most efficient and economical soldering iron ever designed for test bench and maintenance work.

STAR APPLICATIONS

Designed on an entirely new principle, this light-weight, versatile iron is eminently suitable for soldering operations in the RADIO, TELEVISION, ELECTRONIC and TELECOMMUNICATION industries, particularly for all SERVICE work. For general purpose work the Superspeed Iron is the ideal stand-by soldering tool.


The Superspeed soldering iron is available MOW



Write for full particulars, including guarantee terms and free trial facilities, to the sole concessionaires in this country—

ENTHOVEN SOLDERS LIMITED

(Industrial Equipment Division), 89 Upper Thames St., London, E.C.4. Telephone: MANsion House 4533



PROGRESS, PROGRESS. PROGRESS. This has certainly been the battle cry of the electronic tube industry during 1955. We pride ourselves that we have kept abreast of it.

More and more new types have been introduced; we have them, but equally important is the fact that as a result of this progressive policy, manufacturers are reluctant to produce old types. We had foreseen this and guarded against it.

Take advantage of the services offered by this unique organisation whose stocks comprise 3,000,000 valves and include more than 1,500 types. 99 per cent. of your requirements can be taken care of by us.

Results during this year have been most gratifying. Exports of both transmitting and receiving valves have exceeded our export sales during 1954 by 80 per cent.

Our latest competitive price list for 1956 is available on application, together with stock list.

Our organisation is A.R.B. Approved.



HALL ELECTRIC LTD

HALTRON HOUSE, 49-55 LISSON GROVE, LONDON N.W.1.



Tel.: Ambassador 1041 (5 lines)

Cables: Hallectric, London

Attention is drawn

to the EDDYSTONE 7/7/0)



Communications Receivers

Specially suited for Monitoring Field Tests Laboratory ETC.

Superbly engineered and of advanced design, the two models offered

Gor highest grade equipment possess excellent electrical characteristics and are robustly constructed for service in any climate. The "77OR" has continuous AM/FM coverage from 19 Mc/s to 165 Mc/s; the "770U" from 150 Mc/s to 500 Mc/s. Both incorporate six-position turret tuning assembles of unique design and giving high reliability. Self-contained when operated from AC mains and with provision for use on external power supplies. Fully descriptive literature with illustrations and performance curves available on request.

Manufacturers: STRATTON & Co. Ltd., Birmingham, 31.

9 Octave realism

The G.E.C. metal cone loudspeaker gives lifelike reproduction of any type of sound over a range of 9 octaves. This includes the whole musical fundamental range with overtones. This gives the true tonal quality and character that all music lovers demand.

from a single unit

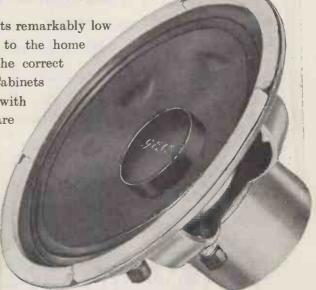
Sound engineers will appreciate the simplification—and the improvement in performance—which has been achieved by combining these qualities in a single unit—*smooth response over a range of 9 octaves with extremely good low frequency response . . . *negligible inter-modulation . . . *unequalled transient response due to special coil and cone construction.

for only £9.5.0

This is a professional instrument but its remarkably low price makes it particularly valuable to the home constructor. It must be used under the correct conditions to obtain optimum results. Cabinets have been specially designed for use with this speaker. Home constructors are invited to write for details.



Metal Cone Loudspeaker



-RELAYS

AMERICAN RELAYS FOR OFFSHORE CONTRACTS

We are already tooled to manufacture many types of these relays, and through our association with the Guardian Electric Manufacturing Company of Chicago, we have access to full information on other types.

ENOUIRIES ARE INVITED.


TELEPHONE: NEWMARKET 3181-2-3

TELEGRAMS: MAGNETIC, NEWMARKET



MAGNETIC DEVICES LTD

MD.7



Suflex and miniaturisation



Engineers are constantly expected

to get more and more out of smaller, and still

smaller, equipment. If you are beset by a toothy

problem of this sort, you will find the Suflex Polystyrene Capacitor

a very useful chap—it's quite small in size, yet

great for performance.

Suflex Polystyrene Capacitors

- High insulation resistance
- Low dielectric loss
- Good capacitance stability

A quality component which may be economically used in commercial equipment





25 NEW INSTRUMENTS INCLUDED

The publication of a new edition of the Complete Catalogue of Marconi Instruments is an annual event which is eagerly awaited by everyone in the world of electronics. The 1956 edition, now being distributed, once again brings the record of developments in the radio communication and industrial fields up to date, and provides a comprehensive survey of all Marconi measuring and test equipment, including twenty-five new instruments.

The demand for the catalogue is greater than

ever, and reflects the confidence of users of Marconi instruments everywhere. The reason for this confidence in our products is not hard to find: we believe in paying meticulous attention to detail in all phases of design, development and manufacture, ensuring that Marconi instruments combine supreme reliability with outstanding technical merit, plus that little extra in the way of operational convenience. Our new catalogue has been produced in the same spirit.

MARCONIINSTRUMENTS

AM & FM SIGNAL GENERATORS · OSCILLATORS · VALVE

VOLTMETERS · POWER METERS · Q METERS · BRIDGES

WAVE ANALYSERS · FREQUENCY STANDARDS · WAVEMETERS

TELEVISION AND RADAR TEST EQUIPMENT · AND SPECIAL

TYPES FOR THE ARMED FORCES

Complete stability independent of Load"

. . Amplifier is unique in that the performance is obtained with stability which is complete. It is thus entirely independent of load or signal conditions,"

NAME OF TAXABLE PARTY OF TAXABLE PARTY.

THE PERSON NAMED IN COLUMN TWO

"The specification is fully met with random valve replacement from standard commercially tested valves.

The state of the s

A STATE OF THE STATE OF THE STATE OF "The frequency response is completely free from 'ears.' The input is not prone to embarrass. ment by the presence of frequencles outside the audio range."

AND STREET, ST



"... ideally shaped for most applications including that of rack mounting. Engineers will appreciate the compactness and the accessibility of all components."

4.00

"The small size of the output transformet resulting from optimum choice of flux and material should be noted."

"... high tolerance of reliability due to the fact that all valves are operating well below maximum dissipation, and the H.T. supply does not exceed 340 volts."

THE RESERVE OF THE PARTY OF THE

是自由的人的一种的人的特别。

SPECIFICATION

Figures for response, distortion, sensitivity and background are the pass figures on final test.

POWER OUTPUT:

15 watts throughout the range 20-20,000 c/s.

FREQUENCY RESPONSE:

Within 0.2 db 20-20,000 c/s. Within 0.5 db 10-50,000 c/s.

DISTORTION (Measured at 12 watts output):

Total 3rd and higher order: less than 0.1% at 700 c/s. Higher order alone: less than 0.03% at 700 c/s. Valve mismatching up to 25% (introducing 2nd harmonic) not to cause distortion to exceed 0.18%. Total distortion at 25 c/s not to exceed 0.25%.

INPUT:

Sensitivity: 1.4 V. rms for 15 watts output. Load imposed on input: 1.5 $M\Omega$ in parallel with 10 μ F.

BACKGROUND:

-80 db referred to 15 watts.

OUTPUT IMPEDANCES:

15 Ω and 7Ω . Effective output resistance: 1Ω for 15Ω ouput.

MECHANICAL:

All windings impregnated and housed in compound filled casings. All metal work fully rust-proof processed and stoved steel grey. Metal work, rust-proofing, finishing, transformer winding, tropicalisation, assembly and tests, all carried out under constant supervision by our AID approved inspection section. The equipment is suitable for use under all climatic conditions

POWER SUPPLIES:

INPUT: 200-250 A.C. single phase (or 100-130 A.C.).

80 watts consumption (excl. control unit, tuners, etc.

H.T. and L.T. supplies available for external equipment:
330 V. 40 mA.
6.3 V. 3.5 A. (heater C.T. to chassis).

VALVES:

QUAD II MAIN AMPLIFIER

 $2 \times EF.86$ (Z.729 or 6267), $2 \times KT.66$ (5883 or 6L6G matched), $1 \times GZ.32$ (54KU or 5V4G).

WEIGHT:

1811b. (8.3 Kg.)

DIMENSIONS:


13 × 43 × 63 in.

ACOUSTICAL

QUAD III

For the closest approach to the original sound

ACOUSTICAL MANUFACTURING CO. LTD., HUNTINGDON, ENGLAND





Second Way, Exhibition Grounds, Wembley, England

Telephone: WEMbley 1212

Telegrams: BEECEECEE

20 Mc/s FREQUENCY MONITOR


The Automatic Frequency Monitor (20 Mc/s) is but one of a series of high grade monitors now in course of manufacture for the accurate measurement of frequency.

Employing hard valve techniques throughout, it will measure any frequency in the range 10 c/s to 20 Mc/s to an accuracy within \pm 1 part in 10 6 .

The result, in decimal notation, is presented on eight panel mounted meters each scaled from 0 to 9 and the unknown frequency is automatically remeasured every few seconds.

This new equipment presents a considerable advance in frequency measuring techniques and apart from normal laboratory applications, is ideally suited for incorporation in production testing routines.

Full technical information on this and other frequency measuring equipment is available on request.



CINEMA TELEVISION LTD

A COMPANY WITHIN THE RANK ORGANISATION LIMITED

WORSLEY BRIDGE ROAD · LONDON · S.E.26
HITHER GREEN 4600

SALES AND SERVICING AGENTS:

Hawnt & Co. Ltd., 59 Moor St. Birmingham, 4

Atkins, Robertson & Whiteford Ltd., 100 Torrisdale Street. Glasgow, S. 2

F. C. Robinson & Partners Ltd., 122 Seymour Grove, Old Trafford, Manchester, 16


TECHNOGRAPH LIGENSES R CA

Technograph Printed Circuits Ltd. announces an agreement between its associated American company, Technograph Printed Electronics Inc. and the Radio Corporation of America. This agreement licenses RCA to manufacture printed circuits under the Technograph (Eisler) patents.

NEW FACTORY FOR TECHNOGRAPH

To supply the British electronics industry with printed circuits on a large scale, Technograph has acquired a new factory in this country.

Enquiries are now invited for the supply of circuits printed with a variety of conductors on rigid or flexible bases.



TECHNOGRAPHI PRINTED CIRCUITS LTD



UNDERGROUND

MOVEMENT

In the last decade of the nineteenth century the Railway Companies turned their attention to the use of electricity as a means of tractive power.

The long vision of Thomas Taylor who saw the future for porcelain insulation in the development of the electrical industry was concomitant with these new lines of progress. Electricity was on the move, and the combined engineering and ceramic skills of Thomas Taylor and William Tunnicliff enabled them to lead the field in guiding it into safer channels.

Electricity made possible the underground lines of London, and in the first twenty years the considerable far-reaching advances made in electrifying lines all over the world, justified the foresight of Taylor and the visions that had inspired the layout and policy of the firm he had helped to found.

Today with Railway Development again in the news Taylor, Tunnicliff once more are called upon to play their part in its electrified progress.

OVERHEAD LINE INSULATORS
SWITCHGEAR INSULATORS
BUSHES AND BUSHINGS
DIE MADE ARTICLES FOR LOW VOLTAGE APPLICATIONS
CERAMICS FOR RADIO FREQUENCIES
REFRACTORIES FOR HEATING APPARATUS
FISH SPINE BEADS, ETC.



TAYLOR TUNNICLIFF AND COMPANY, LIMITED

Head Office: EASTWOOD, HANLEY, STAFFS. Stoke-on-Trent 2 5272-5

London Office: 125 HIGH HOLBORN, W.C.1 Holborn 1951-2



Designed for the outdoor connection of Specialized Remote Control Units, Centimetre Radio Links, Ground Radar, Television Camera and Industrial Electronic Equipment.

Moulding techniques ensure a tough, permanent, moisture-resistant assembly which virtually eliminates the possibility of conductor breakages at the coupler.

Screwed lock rings provide forced engagement and withdrawal. The overall metal housing is replaceable if damaged.

The cable itself is designed with a symmetrical cross section to provide the greatest reliability during handling.

The conductors are embedded in the moulding in the same geometric formation as in the cable so that each contributes to the strength of the connection.

Both panel mounting and cable couplers can be supplied, with insulated tails and cable lengths respectively cut to meet individual requirements.



BRITISH INSULATED CALLENDER'S CACLES LIMITED
21 BLOOMSBURY STREET, LONDON, W.C.I

Full details of our standaru range of Polypole Couplers and Cables are available on request.

BICC are always glad to advise on the use of Polypole Couplers and Cable to meet customers' special requirements.

Announcing THE Advance Q'METER



• Direct reading of "Q" Range 10-400

• " C" by substitution.

The ADVANCE "Q" Meter is different! It is small, portable and has an excellent specification —a useful addition to any electronic laboratory and well suited for production testing. Furthermore, it is offered at a price to suit all applications. With the T1, RF measurements can be made of "Q" inductance, impedance, capacitance and power factor at frequencies between 100 kc/s. and 100 Mc/s.


• Rapid calculation of "L" and "Z"

• No " Set-Zero " problems

• Small and portable

Full details in leaflet W/31 which we will be pleased to forward on your request.





- ★ 25 WATTS UNDISTORTED OUTPUT
- * INFINITE DAMPING FACTOR
- ★ PLUG-IN PICKUP COMPENSATORS

PRICE

40 GNS

COMPLETE



POWER AMPLIFIER

26 db. negative feedback and an output from 2-160,000 c.p.s.

A combination of negative and positive feedback raises the damping factor of the amplifier to infinity, thereby ensuring full control of loudspeaker speech coil movement.

Output transformer specially designed to meet exacting specification of amplifier Amplifier can be controlled from distances up to 20 ft (6m). Cathode follower output from remote control unit minimises cable losses.

REMOTE CONTROL UNIT

Smooth, highly flexible controls and facilities for record player, tape recorder, microphone and radio tuner inputs • 5 types of plug-in compensators available to match all known types of pick-up • Four switched inputs and a choice of four record replay characteristics for U.S. COL. L.P., R.I.A.A. or EUR. L.P., U.S. 78, or EUR 78 • Continuously variable lift and cut controls for bass and treble with clearly marked level positions • Treble filter control gives three sharp cut-off frequencies and an unrestricted response position.

Provost Proctor

POWER AMPLIFIER HF25
REMOTE CONTROL UNIT HF25A

Pye Corporation of America, 270 Park Avenue, New York.

Pye (New Zealand) Ltd., Auckland, New Zealand. Pye (Ireland) Ltd., Dublin, Eire.

Pye (Canada) Ltd., Ajax, Canada, Pye Radio & Television (Pty.) Ltd., Johannesburg, South Africa.

Pye Limited, Tucuman 829, Buenos Aires. Pye Pty. Ltd., Melbourne, Australia.

> Pye Limited, Mexico City.



for the Services and all professional equipment applications



TYPE H.

TYPE BJ.

TYPE H. $1\frac{1}{2}$ watts — sealed. The most reliable potentiometer for Services and special requirements, Approved to RCL 122.

TYPE LH. ½ watt — sealed. For special applications. Approved to RCL 122. Can be supplied with or without locating peg ring.

TYPE BJ. 1/10 watt — sealed, Ideal for all miniature applications — used on airborne radar and wherever size and weight are important factors.

Manufacturers' and export enquiries direct to MORGANITE RESISTORS LIMITED

= .00.000000

Bede Trading Estate, Jarrow, County Durham.



Important



New Orthophonic High Jidelity

Expert public and musical opinion has suggested that the terms "High Fidelity" or "Hi-Fi" are not always used in the sense in which they were originally conceived, namely to describe the very peak of performance in sound reproduction.

There would appear to be a need for standards to be established, and to be adhered to, by all who would wish to use these terms. In the absence of such an agreement at the present time, RCA announce that their range of "High Fidelity" products will henceforth be styled "New Orthophonic High Fidelity" and that this name will be used only in respect of audio equipment of pinnacle performance.

★ ORTHOPHONIC (adj.) facsimile sound (music) a faithful reproduction of the living performance. (Ortho correct phonic pertaining to sound)

Hear RCA Today!

You've only to hear the "New Orthophonic High Fidelity" equipment to realise that RCA have indeed achieved the closest approach to concert hall realism so far. Your dealer will be pleased to arrange a demonstration. Meanwhile may we send you a fully descriptive folder.



£48 0 0 Complete

RCA PHOTOPHONE LIMITED

An associate Company of Radio Corporation of America

LINCOLN WAY, WINDMILL ROAD, SUNBURY-ON-THAMES, MIDDLESEX

Sunbury-on-Thames 3101



to put your speaker where it sounds best...

sense...



XIOM 22 MK II

AUDIOM 60

AXIOM

nclosures

THE A.R.U.

. in the

These enclosures are only two-thirds the size of the conventional cabinets -

because they incorporate the

Acoustical Resistance Unit

The A.R.U. is a new idea in Loudspeaker loading, enabling better acoustical performance than ever before to be obtained in a cabinet having a volume only two-thirds that of the reflex cabinet for the same speaker. A.R.U's are available to suit one AXIOM 22 Mk II, one AXIOM 150 Mk II, one AUDIOM 60 or one AUDIOM 70 (Model 172 A.R.U.) or for the AXIOM 80 in combinations of one, two or four units (Models 180 A.R.U. 280 A.R.U. and 480 A.R.U.)

Goodmans

172 A.R.U. 55/3

180 A.R.U. ---51/-

280 A.R.U. 59/6

480 A.R.U. -71/6

Cabinet drawings supplied free on application.


GOODMANS INDUSTRIES LTD. AXIOM WORKS, WEMBLEY, MIDDX. Tel: WEMbley 1200



U.S.A. Agents, Rockbar Corpn., 215 East 37th Street, New York 16, N.Y. U.S.A,



PRECISION MONITOR



high quality pictures.

Wide frequency response to enable the monitor to be used for picture quality checks.

Will operate on either a composite signal or separate video and synchronising waveforms.

* Separate heater and power transformers with dual primary windings to cover wide range of a.c. power input voltages.

★ Design incorporates stabilised B+ supply and a 14 kV regulated high voltage system for the cathode ray tube.

★ Optional use of either a d.c. restorer or a black level clamp by means of internal plug and socket selector switch.

* All picture controls are arranged on the front recessed panel.

★ Front panel controls for d.c. operated vertical and horizontal picture shift circuits.

Provided with easily removable top, bottom and side panels tofacilitate maintenance.

Silent extractor fan on rear panel ensures stable temperatures during long periods of operation.

★ Mobile adjustable stand, waterproof hood, and rack mounting attachment available as accessories.

PYE are supplying 200 of these Monitors to the B.B.C.

Other customers include:

Ministry of Works

The G.P.O.

High Definition Films Ltd.

Bristol Aeroplane Co.

U.K. Atomic Energy Authority

Associated Broadcasting Co.

Associated Rediffusion Ltd.

Granada TV Network Ltd.

Independent Television Authority

CAMBRIDG

Pye (New Zealand) Ltd., Auckland C.I., New Zealand.

Pye Radio & Television (Pty) Ltd., Johannesburg, S. Africa.

Cables: Pyetelecom, Cambridge.

Pye Canada Ltd., Ajax, Canada.

> Pye Limited, Mexico City.

Pye Pty. Ltd., Melbourne, Australia.

> Pye Limited, Tucuman 829, Buenos Aires. Argentina

Pye (Ireland) Ltd., Dublin, Eire.

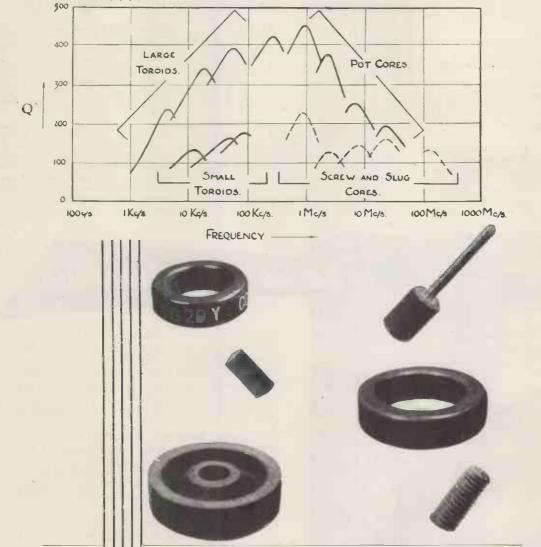
Pye Corporation of America, 270, Park Avenue, New York.

Telephone: Teversham 3131

GECALLOY CORES

serve the Gelecommunication Industry

FROM LOWEST to HIGHEST FREQUENCIES



For further details apply to:

SALFORD ELECTRICAL INSTRUMENTS LTD

PEEL WORKS SILK STREET SALFORD 3 LANCS
LONDON OFFICE: MAGNET HOUSE KINGSWAY TEMPLE BAR 4669
A Subsidiary of THE GENERAL ELECTRIC CO. LTD. of ENGLAND

RADIO SERVICES (contd.) NORTHERN

COLLARO 2010 less pickup, £14/15/-; with Studio pickup and transcription cartridge £19/10/-.

LENCO GL50 4-speed, continuously variable from above 78 r.p.m. to below 16 r.p.m. Special autostop. Price with Studio "O" or "P" head or Goldring variable reluctance head £21/17/6.

LENCO GL55 as above but without pickup and Autostop and fitted with special device for Groove Location and knob which completely disengages drive wheel. Suitable for use with any Pickup including the best. Price £17/10/-.

CONNOISSEUR 3-variable speeds

GARRARD 301 3-variable speeds, €26/8/-.

BURNE-JONES (B.J.) PICKUP

Revolutionary new type to eliminate tracking errors, takes three-pin heads such as Decca XMS and new type Acos HGP55 hi-fi heads directly. Price £3/3/-Head fitted Collaro transcription cartridge to fit £3.

OTHER PEOPLE'S AMPLIFIERS AND RADIO FEEDER UNITS.

If any reader should have his mind set on a high-priced amplifier of another make and would like to save money if possible, we should like to make the following

"Symphony" No.1 F.M. TUNER

We are pleased to announce that after extensive research our new High Fidelity F.M. TUNER has been placed on the market and is available for immediate delivery from stock. It incorporates the latest type of permeability-tuned coil assembly of advanced design housed in die-cast protective anti-radiation shroud. The Tuner employs the most modern types of valves newly developed especially for F.M. circuits —ECC85, 2 x EF89, EB91.

The efficiency of the general circuit ensures extreme sensitivity and a very high music-noise ratio. The output impedance is \$\frac{1}{2}\$ megohm, rendering it suitable for feeding into any normal amplifier especially those of the highest fidelity class.


of the highest fidelity class.

A volume control is incorporated to adjust for varia-A volume control is the protect of a digist of variations in signal strength and amplifier input sensitivity.

A radio-gram selector switch and pickup socket are also incorporated, and the unit is readily linked to an A.M. Tuner without external changeover switch. to an A.M. Tuner without external changeover switch. The slow-motion tuning drive is especially smooth and free from backlash and the glass dial is illuminated. Overall size is: 9in, wide x 6in, deep x 6in, high. The power requirements are: 6.3 v, at 2 amps, and 250 v, at 40 mA. Our model FMI Power Pack is ideal for providing this power and has capacity for the average A.M. Tuner as well.

The price of this high grade F.M. Tuner is only £15/8/tax paid, and the Power Pack £3/7/6 extra if required.

"Symphony" No.2 A.M./F.M. TUNER



We are proud to announce this extremely We are proud to announce this extremely high-grade Tuner which combines all the wave-bands and virtues of our No. 2 Superhet Tuner and the "Symphony" No. I F.M. Tuner. It is fully self-powered and will plug into any amplifier. It is worthy of amplifiers of the highest fidelity class. Controls: On/Off/Gain — AM/FM/Gram—Wavechange—Tunion/Dimensions: 13 Line, wide by 7 Line. Tuning. Dimensions: 13½ins. wide by 7½ins. approx. deep by 8½ins. high. Price 25 gns. Carr. & Pkg. 7/6.

clear-cut offer: If he buys one of our "Symphony" Model Amplifiers (Standard, Decca or Studio version) and is not entirely satisfied with it he may return it for full credit against any other amplifier or tuner on the market. It should be emphasised at this stage that as Retailers we can supply any Amplifier, Radio Tuner, etc. advertised in the Wireless World or Gramophone

COME AND HEAR the above amplifiers, Tuners, and Gram units playing through a variety of loudspeakers in appropriate Acoustic Cabinets in our Showroom. They include Wharfedale, W.B. and Goodmans. The experience and information gained will sove you time, money and trouble.



ELECTRICAL REVIEW is complementary to Wireless World in the rapidly expanding field of electronics, providing a comprehensive survey of the progress and needs of each branch of industry.

This weekly journal has for over 80 years been Britain's recognised authority on every aspect of the generation, distribution and utilisation of electricity.

In addition, ELECTRICAL REVIEW provides that frequent analysis of technical developments and news from all spheres of industry which is so essential to every progressive electrical engineer. Add ELECTRICAL REVIEW to your regular reading, available from all newsagents or direct from the publishers.

Published Fridays 1s. 6d. Annual subscription Home and Overseas £4 10s. 0d. U.S.A. and Canada \$14.00.

BRITAIN'S ELECTRICAL JOURNAL-FRIDAY Is. 6d.

DORSET HOUSE, STAMFORD STREET, LONDON, S.E.I

HIGH FIDELITY at modest cost. REAL

• Manufacturer-to-Consumer policy saves you at least one-third cost!

We are now specialising in the supply of units for making up highfidelity Radio and Record-reproducing Equipment for use in the Home, small Halls, Schools and Gramophone Societies and single items for replacing in existing equipments and radiograms,

Our Chief Engineer, who is operating a Technical Guidance Service,

is available daily, including Saturdays, from 10 a.m. to 6 p.m., or will deal with enquiries by return of post. Our new illustrated Catalogue and Supplement will be a great boon to those desiring high quality equipment for modest expenditure. Send two 21d. stamps for your copy now. It may well save you pounds.

No. I "SYMPHONY" AMPLIFIER is a 3-channel COLLARO 3-SPEED SINGLE RECORD UNIT "SYMPHONY" BASS RE-5-watt Gram/Radio Amplifier with astonishingly flexible AG3/554 and COLLARO 3-SPEED MIXED-RECORD FLEX CABINETS (below). Fully tone control. You can lift the treble, the bass, or—and AUTOCHANGER RC54. Both above fitted with finished in figured walnut, oak or here is the unique feature—the middle frequencies to either Studio Type "O" or Studio Type "P" pickup mahogany 12in. speaker model, suit your own ear characteristics and the record or radio programme being heard. It is thus possible to arrange £13/17/- respectively. Transcription cartridge 7/- extra. Carriage according to area. Each the frequency response of the amplifier to a curve equal suit your own ear characteristics and the record or radio programme being heard. It is thus possible to arrange the frequency-response of the amplifier to a curve equal and opposite to the resultant curve of the other items in the chain so that what finally registers in the brain is as per original. This flexibility of control is even more important than the nominal linear response of the amplifier, as the plck-up, speaker, etc., are not linear. Independent Scratch-Cut is also fitted and special negative-feedback circuit employed. The Amplifier can accommodate a wide variety of records from old 78s to new L.P.s. Input is for all types of pickup of 0.1 v. output or more and there is all types of pickup of 0.1 v. output or more and there is full provision (and power) for Radio Tuner. It is available to match 2/3 or 15 ohms speakers. Price II gns. (carriage 5/-). Fitted in portable Steel Cabinet, 2 gns. extra.

No. 2 "SYMPHONY" AMPLIFIER as No. I but Heads to fit this unit: Decca XMS, 54/6, Decca Crystal, with 10-watt Push-pull triode output and triodes 30/-. Acos HGPS5, 44/-. Garrard Standard Magnetic, throughout. Woden mains and output transformers and 30/-, miniature magnetic low impedance, 30/-, miniature choke. Output tapped 3, 7.5 and 15 ohms. Full provision magnetic high impedance, 40/-. Post on heads I/-. throughout. Woden mains and output transformers and choke. Output tapped 3, 7.5 and 15 ohms. Full provision and power for Tuner. Competes with the most expensive amplifiers on the market yet costs only 16 gns. (carriage S/-). Fitted in portable Steel Cabinet

sil the facilities of the above standard models together with valve amplification stage and precise tone correction circuits (separate for Std. and L.P.) to match the Studio Type "P" or Transcription and the Decca XMS Magnetic Heads respectively. Prices: No. 1, 13 gns. No. 2. STUDIO AND DECCA "SYMPHONY" AM-PLIFIERS, Models I and 2. These amplifiers possess all the facilities of the above standard models together

"SYMPHONY" RADIO FEEDER UNITS

"SYMPHONY" RADIO FEEDER UNITS
No. 1 "SYMPHONY" TUNER. A T.R.F. model designed for the quality reception of local stations. Quality is adequate for amplifiers of the highest fidelity class. Infinite impedance detection. Controls: gain, wave-change and radio/gram switch. Illuminated engraved glass dial. Latest miniature valves. Overall dimensions: 9in. wide x 6in. deep x 6in. high. Power required: 6.3 v. at 1 amp. and 250/300 v. at 15 mA. Price £7/15/-Carr. and pkg. 5/-.

No. 2 "SYMPHONY" SUPERHET TUNER. Three wavebands, advanced circuit, very newest valve types, floodlit glass dial with bronze escutcheon provided. Suitable for use with the best amplifiers. Overall dimensions: 12in. wide x 8½in. high x 7in. deep. Controls: on/off/gain, radio/gram, wave-change and tuning. Dial cut-out: 8in. x 4½in. either horizontally or vertically (state which required). Tuner can be readily mounted at any angle. Requires 6.3 v. at 1.5 amp. and 250/300 v. at 20 mA. Price £12. Carr. and pkg. 5/-.

No. 2/VS VARIABLE-SELECTIVITY SUPERHET TUNER. As No. 2 but incorporating on the wavechange switch an extra position for radio, giving T.R.F. bandwidth. Price £14/5/-. Carr. and pkg. 5/-.

CONSOLE AMPLIFIER CABINETS (right). 33in. high, lift-up lid with piano hinge, take Tape Deck, Gram Unit or Auto-changer, Amplifier and Radio Feeder Unit, finished medium walnut veneer. De Luxe version, price II gns. Oak or mahogany veneers 20/- extra. Special finishes to order. Carriage according to area, we will quote by return.

NEW MODEL PORTABLE RECORD PLAYERS. NEW MODEL PORTABLE RECORD PLAYERS.

We are pleased to announce the entry on to the market of two "Symphony" Record Players designed to represent the greatest value in this line ever offered. Model No. 1 contains the Collaro 3-speed single record playing unit AC3/554 and model No. 2 contains the Collaro Autochanger RC54. They are available with either Type "O" insert, "P" insert or transcription Insert. Prices (in attractive Rexine case), No. 1 Ilgns. No. 2 I5gns. Carr. 7/6. Transcription insert 7/- extra.

12 monthly instalments.

State which required.

NORTHERN RADIO SERVICES

II, KINGS COLLEGE RD., ADELAIDE RD., LONDON, N.W.3. Phone: PRImrose 8314

Tubes: Swiss Cottage and Chalk Farm.

Buses: 2, 13, 31, 113, 187.

COLLARO PICKUPS AND HEADS. Studio Pickup Arm, 14/6. Studio Pickup head type "O" or "P" £3/3/-. Pickup complete £3/17/6. Studio Transcription Pickup Arm with Studio "P" head, £5. Ditto with Transcription head £5/7/6.

MODEL TA 3-speed unit, with plug-in turnover head Type GC2, or with Acos HGP 37 head, £11/6/-, or with Collaro Studio Type "O" or "P" head, £12/3/-. Unit less heads, £9, post 2/6.

MODEL TB as above, but with long pickup arm. Less heads, £9, post 2/6.

2 gns. extra.

"SYMPHONY" AMPLIFIERS with REMOTE ton quality. Price LESS HEADS £15/5. Price with CONTROL. Both the above model Amplifiers are available with all controls on a separate Control Panel with up to 4ft. flexible cable which simply plugs into the amfort controls on a control panel with up to 4ft. flexible cable which simply plugs into the amfort control panel with up to 4ft. flexible cable which simply plugs into the amfort control panel with up to 4ft. flexible cable which simply plugs into the amfort control panel with up to 2ft. flexible cable which simply plugs into the amfort control panel with up to 2ft. flexible cable which simply plugs into the amfort control panel with two Decca XMS Heads £18/10/- or two Acos Higher up. Extra cost 2 gns.



HIRE PURCHASE FACILITIES

AVAILABLE on orders of £12 or over Send one-third deposit with order, balance over 6 or

finished in figured walnut, oak or mahogany 12in. speaker model, £11/10/-; 10in., £11, 8in. £10/10/-Carriage according to area. Each size gets the best possible response out of appropriate size speaker and provides full, rich bass.

TREBLE BAFFLE, Veneered to match for mounting treble speaker

in twin-speaker outfits, optional extra 50/-.



"SYMPHONY" BASS FLEX CABINET KITS. speaker model, 97/6; 12in, speaker model, £5/7/6. The design is the final result of extensive research in our own laboratory and is your safeguard of optimum acoustic results. Carriage 7/6. Ready built, 15/- extra.

GOODMANS CORNER CABINETS for the AXIOM 150 Mark 2 manufactured by us to Messrs. Goodmans' specification and approved by Messrs. Goodmans. Height 44in. Price: complete kit in plain board and lin. thick

Height 44in. Price: complete kit in plain board and lin. thick felt, 8 gns. Price: ready built, 10 gns. Finished in figured walnut, 16 gns. Other veneers to order. Carriage extra according to area. Ourstation by results

Quotation by return.

NEW TYPE GOODMANS
AXIOM ENCLOSURES.

Soundly constructed of our heavy non-resonant patent acoustic board to Messrs, Goodmans' specification and fitted with lin. thick felt.

Unveneered.
Model 172CS for Axiom 150
Mark 2, Axiom 22 Mark 2, Audiom
60 or Audiom 70. Price 8 gns. Acoustic Resistance Unit (172 ARU) to fit, 55/3. Model 180CS for Axiom 80 only.

Price 8 gns.

A.R.U. to match 51/-. Immediate delivery. Carriage and packing in England 15/-. We will quote for elsewhere. Veneered models to order.

NEW improved



Now completely automatic with safety interlock, new design tape deck and Pilot lamp indicator. Ideal for pre-recorded tapes. Independent Bass and Treble controls. For A.C. mains 200-250V. Complete with microphone and spool of Emitape.



available from stock now



The smallest lightweight COMPLETE Tape Recorder giving a FULL HOUR'S PLAYING TIME. Complete and ready to use with a self-contained wide range amplifier and high flux elliptical loudspeaker. Simple to operate joystick control for all operations. Fixed in elegant two types joystick control for all operations. Fitted in elegant two-tone suitcase only 12½ in. x 10in. x 5½ in.—total weight less than 17lb. For A.C. mains. Additional Facilities for use as an Amplifier.

gns.

Complete with microphone and tape Or on Easy Terms

The Custom Built

Burgoyne R.G.I

RADIOGRAM CHASSIS

Every feature you have always wanted in this 8-valve superhet Radiogram Chassis now available on interest free terms

BRIEF SPECIFICATION

- ★ Illuminated full vision col-oured tuning scale 11½in. ×
- * 8 valves—6C9, 6F15, 6LD20 6LI (2)-6P25, UU7 and 6MI.
- ★ Separate bass and treble controls for cut and lift.

 ★ Wave bands 16-50, 190-550, 1,000-2,000 metres.
- ★ Magic eye tuning indicator and precision flywheel tun-
- * 8 watts push/pull output. * Clear long distance recep-

tion.

- ★ Heavy gauge steel chassis specially treated against corrosion.

 * Special mains transformer
- with smoothing circuit reduces hum to a minimum. Speech coil impedance 3 or 15 ohms.
- Extension speaker sockets. Size 9½in. high × 13in. wide × 8in. deep—chassis

GNS. Yours for 51/4 down and 8 equal monthly payments No increase in price!

Buy all your equipment on the M.O.S. PERSONAL CREDIT PLAN

The Radio Centre

33 Tottenham Court Road : London : W.I : Tel : MUS 6667

Buy on the M.O.S.

PERSONAL CREDIT PLAN

Send 15% deposit with order, balance spread over any period up to 18 months or on Credit Sale Terms.



For Incomparable FIDELITY



TWO-SPEED TWIN TRACK
TAPE RECORDER

When you need the best in Tape Recorders

your choice will be a "CONCERTONE"

The "Concertone" tape recorder will give you the ultimate listening pleasure that comes from High Fidelity recording. Simple, absolutely reliable, rugged, compact, lightweight and easily portable, the "Concertone" will, wherever there are sounds to be recorded, serve faithfully, earning justly, unqualified praise. It will re-create the true image of the original performance.

48 GNS COMPLETE

SHORT TECHNICAL SPECIFICATION

Tape Speeds
Heads
Erase frequency
Tape loading
Type of brakes
Head units
Inputs accommodated
Power Output
Frequency response 7½in./sec.
Frequency response 3½In./sec.
Fast Forward time
Past Rewind time
Overall size, closed
Gross weight

7½In./sec. and 3½in./sec.
Two half track
51 kc.
Single slot, Drop-in
Servomatic
By Wearite
Mic, Rad, Gram.
3-4 watts
50-12,000 cps.
50-6,000 cps.
60 secs.
45 secs.
16½in. by 12in. by 7in. approx

You must hear the Concertone, before you buy a tape recorder. You can hear the incomparable Concertone in the following towns:

ACCRINGTON ALTRINCHAM AYLESBURY

BROMLEY BURNLEY BIRMINGHAM BRIGHTON

BOURNEMOUTH BOSCOMBE

BURTON-ON-TRENT

BATH BELFAST BEDFORD BRISTOL BOLTON

CANVEY ISLAND CARDIFF CARLISLE CHELTENHAM

CAMBRIDGE DUBLIN

DONCASTER DEAL DERBY

EDINBURGH

FRIERN BARNET

GRANTHAM GLASGOW GREENOCK GRIMSBY GATESHEAD

HALIFAX
HAVERHILL
HOUNSLOW
HUDDERSFIELD
HULL
HARROW
HASTINGS

KETTERING KIDDERMINSTER KING'S LYNN

LONDON
LEEDS
LEICESTER
LEAMINGTON SPA
LICHFIELD
LIVERPOOL
LUTON

MACCLESFIELD
MAIDSTONE
MELTON MOWBRAY
MANCHESTER
MARGATE
MARKET

HARBOROUGH MONMOUTH MAIDENHEAD

MANSFIELD NEWCASTLE NEWCASTLE-

UNDER-LYME NORTHAMPTON

NEWPORT NOTTINGHAM NEWARK

OLDHAM ORPINGTON

PORTSMOUTH PRESTON

ROCHDALE SALTCOATS

SOUTHALL STAMFORD SUTTON COLDFIELD STOCKPORT

SEVENOAKS ST. ALBANS SHREWSBURY STAFFORD STOCKPORT

STOCKPORT STOKE-ON-TRENT STOCKTON STRATFORD-ON-

AVON

SUNDERLAND SLOUGH SIDCUP

TONBRIDGE WELLS

WALSALL

WEST BROMWICH WELWYN GARDEN CITY

WARRINGTON
WATFORD
WOLVERHAMPTON
WORCESTER

WORCESTER WORTHING YORK

These are a few of the towns where specially appointed dealers will be be pleased to demonstrate this super instrument. Send a postcard for the name of your local dealer now.

FISHER ELECTRONICS CO. LTD.

BREWER STREET, LONDON, W.1
TRADE ENQUIRIES CORDIALLY INVITED

TELEPHONE :

NEW ARCOLECTRIC SIGNAL LAMPS

For Low Voltage or Mains

Illustrated are a few signal lamps taken from our wide range. The insulation of every Arcolectric signal lamp will resist a flash test of 1,500 volts A.C. The S.L.90 illustrated here is a typical Arcolectric low voltage signal lampholder. It is designed to accept popular M.E.S. bulbs. The bulb is accessible from front or rear of panel. The domed plastic lens surrounded by a polished chrome bezel gives a most attractive panel appearance. This holder can be fixed in a single $\frac{3}{4}$ in. hole. The mains voltage signal lamp SL88/N is supplied complete with an M.E.S. neon tube and a suitable series resistance.

Write for Catalogue No. 129











ARCOLECTRIC

CENTRAL AVENUE, WEST MOLESEY, SURREY.

TELEPHONE: MOLESEY 4336 (3 LINES)

Another DALY Electronic Achievement



CAPACITORS IN REDUCED SIZES WITH FULL VALUES AND WORKING VOLTAGES

SEND NOW for new leaflets with up-to-date information on this new range of capacitors.

DALY has succeeded in maintaining full capacity values and working voltages in more compact designs specially suited to ultra-modern equipment.

PHOTO-FLASH EQUIPMENT · DEAF AIDS · PRIVATE TELEPHONE INSTALLATIONS · AMPLIFIERS · D.C. POWER UNITS · SPOT WELDING EQUIPMENT · TEST-GEAR · MAGNETISATION EQUIPMENT

Behind **DALY** capacitors lies 20 years of making only electrolytics, highly specialized experience which engineers throughout the world are finding invaluable, and which is readily available to you.

DALY

ELECTROLYTIC CAPACITORS

CONDENSER SPECIALISTS FOR OVER 20 YEARS

LOUDSPEAKER SPECIALISTS

FOR OVER 30 YEARS

ROLA
CELESTION
TRUVOX

Rola Celestion Ltd.

Rola Celestion Ltd.

FERRY WORKS, THAMES DITTON, SURREY, ENGLAND TELEPHONE: EMBERBROOK 3402/6

MULTITONE

SPECIALIZE
in equipment for the DEAF
and for PHYSIOTHERAPY



The ADAPHONE

enables the deaf to hear TV and Radio programmes in comfort and safety and with a clarity unobtainable when using a hearing aid for this purpose. It is also ideal for those with normal hearing who wish to hear the programmes without disturbing others.

The Adaphone has an attractive grey plastic case (3in. x 2in. x 1½in.). Weighted straps hold it in position on any chair arm. The input is matched for 2 to 10 ohms connection and the transformer tested to withstand 2,000 volts D.C. The listener can adjust the volume to his individual need without affecting the loudspeaker volume.

Tone control is obtained by alternative output sockets; 'Normal' and 'High.'

The M3 model has Automatic Volume Compression.

A low-impedance insert-type magnetic miniature receiver of D.C. resistance 30-40 ohms is supplied, but a bone-conduction receiver is available instead, at extra cost, for those who prefer it.

MODEL M4. Complete with miniature earplece, standard earmould, and leads	£4	19	0
MODEL M3. Incorporating Automatic Volume Compression, complete as above	£5	15	0
MODEL M5. Incorporating Loudspeaker Switch for 'silent' listening	£5	15	0

Obtainable through all leading Radio Dealers or direct from Multitone Electric Company Limited.

Inquiries should be addressed to

MULTITONE ELECTRIC CO. LTD.

223-227 St. John Street, London, E.C.I.

PIONEERS IN SOUND AMPLIFICATION

MAINS TRANSFORMERS

FULLY INTERLEAVED

SCREENED AND IMPREGNATED. ALL GUARANTEED

ALL PRIMARIES ARE 200/250 v. Half Shrouded HSM 63 (Midget). Output 250-0-250 v. 60 m/a., 6.3 v. at 3 amps., 5 v. at 2 amps.
HS63. Output 250-0-250 v. 60 m/a., 6.3 v. at 3 amps., 5 v. at 16/3 16/6 2 amps. Output.

HS2. 250-0-250 v. 80 m/a.

HS3. 350-0-350 v. 80 m/a. 19/-. HS30. 300-0-300 v. 80 m/a...

HS2X. 250-0-250 v. 100 m/a., 21/-. HS75. 275-0-275 v. 160 21/-HS30X. 300-0-300 v. 100 m/a., 21/-. HS3X. 350-0-350 v. 21/-100 m/a. Fully Shrouded FSM63 (Midget). Output 250-0-250 v. 60 m/a., 6.3 v. at 3 amps., 16/9 5 v. 2 amps.

5 y. 2 amps.

Output 250-0-250 v. at 60 m/a., 6.3 v. at 3 amps. 17/3 Output.

FS2. 250-0-250 v. 80 m/a...
FS30. 300-0-300 v. 80 m/a., 21/-. FS3. 350-0-350 v. 80 m/a...
FS2.X. 250-0-250 v. 100 m/a., 23/-. FS75. 275-0-275 v. 100 m/a.
FS30.X. 300-0-300 v. 100 m/a., 23/-. FS3.X. 350-0-350 v. 100 21/-23/m/a.
All the above have 6.3 4-0 v. at 4 amps., 5-4-0 at 2 amps.
FS43. Output 425-0-425 v. 200 m/a., 6.3 v. 4 amps., C.T. 6.3 v.
4 amps., C.T. 5 v. 3 amps. Fully shrouded.
FS50. Output 450-0-450 v. 250 m/a., 6.3 v. 2 amps., C.T. 6.3 v.
4 amps., C.T. 5 v. 3 amps. Fully shrouded.
F35X. Output 350-0-350 v. 250 m/a., 6.3 v. 6 amps., 4 v. 8 amps.,
4 v. 3 amps., 0-2-6.3 v. 2 amps. Fully shrouded.
FS160X. Output 350-0-350 v. 160 m/a., 6.3 v. 6 amps., 6.3 v.
8 amps., 5 v. 3 amps. Fully shrouded.
FS6. Output 250-0-250 v. 100 m/a., 6.3 v. 6 amps., C.T. 5 v.
9 amps. For receiver R1355. Half shrouded.
HS150. Output 350-0-350 v. 150 m/a., 6.3 v. 3 amps., C.T. 5 v.
9 amps. Half shrouded. 23/-67/6 65/-441-26/6 27/9 29/6 29/9 31/6 OUTPUT TRANSFORMERS MIDGET OP. 5,000 Ω to 3Ω FILAMENT TRANSFORMERS All 200/250 v. Input 16/6 17/9 17/6 17/6 © 10 amp. 12 v. @ 10 amps. cr 5 v. @ 10 amps., cr 12 v. @ 5 amps., cr 10 v. @ 5 amps. ...

F6/4. Four windings at 6.3 v. tapped 5 v. @ 5 amps. each, giving ..£4/10/-

Quotations, etc., stamped addressed envelope please

by suitable series and parallel connections up to 6.3 v. @ 20


amps,

C.W.O. (add 1/6 in £ for carriage)

Export enquiries invited

H. ASHWORTH (Dept. W.W), 676, Gt. Horton Road, Bradford 7, Yorks.

Phase Measuring Equipment Type RX 103



SPECIFICATION

Frequency Range: 50 kc/s-20 Mc/s.

Minimum Input Level: 66 db below I volt.

Maximum Input Level: 27 db below | volt.

Maximum Level Difference
39 db between the two
points at which measurements are to be made.

Accuracy:

Attenuation Measurement: + 0.5 db.

Phase Measurement: + 3°.

This equipment has been developed and manufactured by Airmec from a General Post Office Research Branch design. It was primarily intended for the measurement of the loop phase-shift and gain of feedback repeaters over the frequency range 50 kc/s—20 Mc/s, but it is equally suitable for the measurement of these qualities in amplifiers, filters, equalisers and other four terminal networks.

Full details of this or any other Airmec equipment will be forwarded gladly upon request.

AIRMEC LIMITED

HIGH WYCOMBE, BUCKINGHAMSHIRE, ENGLAND

Cables: Airmec, High Wycombe.

Telephone: High Wycombe 2069.

PDT. (



ACTUAL SIZE OF MAGNET

Murex 'Sincomax' Magnets permit this construction of a magnetic system which has the lowest possible leakage, and a high stable uniformity of flux distribution over 100° coil movement.


Write for Standard Magnets Booklet. Technical representatives are always available for consultation and advice.

Photograph of the New Weir Moving Coil Meter by courtesy of The Weir Electrical Instrument Co. Ltd.

MUREX LTD. (Powder Metallurgy Division) RAINHAM · ESSEX · Rainham, Essex 3322

Telegraphic Address: Murex, Rainham-Dagenham Telex

London Sales Office: CENTRAL HOUSE, UPPER WOBURN PLACE, W.C.1. EUSton 8265



RECEPTION OF F.M. PROGRAMMES MADE EASY WITH MAXI-O COMPONENTS

Components for the MAXI-Q F.M. TUNER
Full constructional details, point-to-point wiring diagram and alignment instructions are given in Technical Bulletin DTB.8, 1/6.
Ratio Discriminator Transformer, RDT. 1/10.7, 12/6.
Phase Discriminator Transformer, PDT. 1/10.7, 9/-.
I. F. Transformer IFT. 11/10.7L, 6/-.
I.F. Transformer IFT. 11/10.7L, 6/-.
F.M. Scale, 9/-. Chassis and Screens, 7/6. Variable Condenser 3.5/15 pF,

6/6. "MAXI-Q" "MAXI-Q" F.M. TUNER UNIT, completely assembled with valves, £7/2/6, plus P.T. £2/17/-.

£7/2/6, plus P.T. £2/17/-. Exclusively tested components for the "OSRAM" F.M. TUNER Chassis, Base Plate, Gold finished Front Panel, Printed Dial Plate, Drum, Drive Spindle, Pointer, Brackets, Glass Clips, Screws, Spring and Cord. 37/6. (Chassis only 14/6.)
Aerial Coil 0/T1, 2/9. R.F. Coil 0/L1, 2/6. Oscillator Coil 0/L2, 2/-. 1st, 2nd and 3rd. IFT'S, IFT.11/10.7, 6/- each. Ratio Discriminator Transformer, 0/T2 (T5), complete with crystals, 19/6. Polythene Coupling, 2/6. Extension Spindle, 6d. Spin Wheel, 3/6. Variable 2-Gang Condenser 6-17.5 ps., 17/6.

RDT.1

Specially prepared components for the "MULLARD" F.M. TUNER.
Aluminium Chassis, completely punched, 12/-. I.F. Rejectors, Ref. 510/
IFF, 2/6. Aerial Coil L1/L2, Ref. 510/AE, 4/6. Choke L3, Ref. 510/RFC, 2/-.
Oscillator Coil L5/L6, Ref. 510/OSCL, 4/6. 1st IFT. L7/L8, Ref. 510/IFT1, 7/6. 2nd IFT. L9/L10, Ref.
10/IFT2, 7/6. Ratio Detector Transformer L11/12/13, Ref. 510/RDT, 12/6.
Components obtainable from all reputable stockists or in case of difficulty direct from works. GENERAL CATALOGUE covering techcal information on full range of components. 1/- post free R.F. Coil L4, Ref. 510/RF, 2/6.


DENCO (CLACTON) LTD. 357/9 Old Road, Clacton-on-Sea, Essex

"MULLARD FIVE-TEN AMPLIFIER" Main Chassis, completely punched
Gold finished Front Panel, complete with control markings
Type "A" pre-amplifier Chassis and panel (unprinted in
bright aluminium only)
Type "B" pre-amplifier Chassis and panel (unprinted in Type "B" pre-ampundonly)

"OSRAM", "912 PLUS" AMPLIFIER

, , , , , , , , , , , , , , , , , , , ,		
Gold finished Front Panel with brown control markings	7	6
Chassis, aluminium, completely punched	14	6
Pre-amplifier Chassis, completely punched	6	0

AN IMPORTANT DECISION AT A



"Antex" "X" aerial for chimney mounting, completely factory assembled and with ½ in. dia. rod elements. The aerial is tuned for peak performance and ready for immediate installation. Supplied complete with 6ft. mast and chimney lashing equipment.

for fine FM performance. The patented "U" bolt attachment enables it to be speedily attached to existing aerial masts from \(\frac{2}{1}\)in. to 2in. dia. Fully assembled and with \(\frac{2}{3}\)in. dia. rod elements.

3-element Band 2 aerial tuned

For easy attachment to existing aerial masts of from in. to 2in. dia. this aerial incorporates the "U" bolt clamp and is designed to provide perfect dual band reception. Rod elements are of in. dia.

- Lower in price.
- Rods and insulators completely pre-assembled and aligned for peak performance.
- Seamless tubing of highgrade aluminlum throughout.

COMPOSITE AERIALS

Antiference HI-LO Composite Aerials are available for dual band reception on Channels 1 and 9, 2 and 9, 4 and 8. All incorporate the unique Antiference electronic coupling principle and have ONE JUNCTION UNIT ONLY. All are directional on both bands.

- Boom and rod ends sealed to avoid aerial noise.
- Monobloc junction units of high-grade Bakelite for fully weatherproofed cable connections.
- All Antiference Aerials are fully covered and protected by patents or patents pending.

BICESTER ROAD, AYLESBURY, BUCKS.

TELEPHONE: AYLESBURY 1467/8/9



Aerialite PRODUCTS FOR THE

ELECTRONICS INDUSTRY



CO-AXIAL PLUG Part No. 166

A universal fitting plug which ensures effective cable and bralding clamping, and ensures quick and easy fitting. It is specifically designed for attachment to a wide range of cables.



It is of robust construction and competitively priced. Co-axial plug Part No. 166 is available in large quantities and we shall be happy to quote for your requirements.

CO-AXIAL PLUG Part No. 148

Ease of assembly is but one of the salient features of this two piece co-axial plug. It is, like model 166, a well designed plug which conforms to R.E.C.M.F. standards.



Body finish is bright nickel plating and the plug pin is silvered. Competitively priced and available in quantities.

CO-AXIAL SOCKET Part No. 149



Robust construction, positive contact and low loss aerial connection are the reasons for the success of the co-axial socket. Most of the leading television receiver manufacturers now specify and fit the Aerialite Co-axial Socket as a standard Item.

RADIO CONNECTING WIRES

Aerialite connecting wires are being increasingly used in the Radio, Television and Electronic Industries due to their flexibility, wide colour range and low cost. Thermoplastic insulation ensures a higher dielectric plus the advantages of greater mechanical strength, fire resistance and permanence. Aerialite connecting wires are easy to handle, easy to strip, and save valuable time on the production floor. Please send for leaflets and prices.

AERIALITE

LTD.

HARGREAVES WORKS · CONGLETON · CHESHIRE



HARTLEY-TURNER SOUND EQUIPMENT

The Hartley-Turner 20 Watt Amplifier is designed for those who want the highest degree of quality and realism.

With a power handling capacity of 20 watts the full dynamic range from the quietest note to the crescendo of a full orchestra is reproduced without distortion.



This amplifier when used in conjunction with the Hartley-Turner "315" loudspeaker provides quality of reproduction which will challenge comparison with any other equipment whatsoever.

Having once obtained technical excellence there is only one thing left to complete the pleasure of your listening. We refer to the Hartley-Turner Long Play Record Service. We supply records which are guaranteed to be in mint condition and which can be ordered from and despatched to any part of the world.

Full particulars of this service and our Sound Reproduction Equipment will be sent post free on application to:—

H. A. HARTLEY CO. LTD. 66, WOODHILL, WOOLWICH, LONDON, S.E.18

Telephone: WOOlwich 2020, Ext. CB32

AN **OUTSTANDII**







60-WATT H.F. FIXED STATION

1.6 - 14 Mc/s

Newly designed to use the most modern valves and components available, this station incorporates local or remote pushbutton selection of up to four channels, remote control being possible to a distance of 15 miles.

50-WATT V.H.F. FIXED STATION

60 - 184 Mc/s

Employing the latest techniques, this most efficient station is of particular value for fixed and mobile V.H.F. schemes, groundto-air control of aircraft and point-to-point links. Six-channel operation is available if required.



Telecomi ications

CAMBRIDGE



ENGLAND

Pye (New Zealand) Ltd. Auckland C.I., New Zealand

ye Radio & Television (Pty.) Ltd. Johannesburg South Africa

> PYE LIMITED

Pye Canada Ltd. Ajax, Canada

Pye Limited, Mexico City

Pye Pty., Ltd. Melbourne, Australia

Pye Limited Tucuman 829, Buenos Aires Argentina

CAMBRIDGE

Pye (Ireland), Ltd. Dublin, Eire

Pye Corporation of America 270, Park Avenue, Building A New York 17. N.Y.

ENGLAND


Cables: Pyetelecom, Cambridge

hone: Teversham 3131

Buller'S CERAMICS

High quality material and dimensional precision are attributes of Bullers diepressed products.

Prompt delivery at competitive prices.







We specialise in the manufacture of -PORCELAIN

for general insulation

REFRACTORIES

for high-temperature insulation

FREQUELEX

for high-frequency insulation

PERMALEX & TEMPLEX

for capacitors



BULLERS LIMITED

MILTON . STOKE-ON-TRENT . STAFFS

Phone: Stoke-on-Trent 21381 (5 lines) • Telegrams & Cables: Bullers, Stoke-on-Trent Ironworks: TIPTON, STAFFS London Office: 6 LAURENCE POUNTINEY HILL, E.C.4 Phone: Tipton 1691

TELCON CELLULAR POLYTHENE INSULATED DOWNLEADS

This new range of 75 ohm coaxials has been especially designed for the reception of Band II (FM sound 87.5 – 100 Mc/s.) and Band III (Television 174-216 Mc/s.).

Attenuation db/100 ft.	ET5M	ET6M	ET7M	ET8M	ETION
10 Mc/s.	1.3	. 1.5	. 1.0	1.1	0.6
50 ,,	3.0	. 3.4	. 2.3	2.6 .	1.5
100 ,,	4.3	4.8	. 3.2	3.6 .	2.2
200 ,,	6.3	7.2	. 4.9	5.3	3.3

Dimensions (inches)

 Centre Conductor
 1/0.022
 7/0.0076
 1/0.029
 7/0.010
 1/0.044

 Over Cellular TELCOTHENE
 0.093
 0.093
 0.128
 0.128
 0.200

 Over Wire Braid
 0.117
 0.117
 0.152
 0.152
 0.230

 Over TELCOVIN sheath
 0.157
 0.157
 0.202
 0.202
 0.290





please ask for a copy of Publication TV5

THE TELEGRAPH CONSTRUCTION & MAINTENANCE CO LTD, TELCON WORKS, GREENWICH. SEIO. TEL: GREENWICH 3291

BRANCHES: BIRMINGHAM, CARDIFF, LONDON, MANCHESTER, NEWCASTLE AND NOTTINGHAM

THE

DUOMAGNETTE

THE LATEST

ELAC

FOCALISER

Improved beam focus and picture positioning with minimum effect on scan coils and ion trap assemblies.

- Fitted with latest type dual "Magnadur" sintered Oxide Magnets.
- Magnets DO NOT ROTATE during adjustment.
- Friction damping ensures smooth positive movement without back-lash
- Rapid and easy adjustment of focus and picture position.

For wide angle tubes with 38 mm.

RETAIL PRICES IN U.K.

Туре	FD12/90	(Low flux)	22/6
Туре	FD13/90	(Medium flux)	23/-
Туре	FD14/90	(High flux)	25/-

Leading the field in TV components



ELECTRO ACOUSTIC INDUSTRIES LIMITED

Stamford Works, Broad Lane, Tottenham, N.15

Telephone: TOTtenham 0505-7





ELECTRONIC MINIATURES

Make contact with Ardente Acoustic Laboratories Limited, for details of high-quality Miniature Earphones, Transformers, Switches, Volume Controls, Plugs and Sockets; also of the widely-known ARDENTE Hearing Aids.

The Finger-Tip VOLUME CONTROL





Diameter (A) ·680" (17·3 mm.). Thickness (B) ·170" (4·3 mm.). Length of Contact (C) ·110" (2·8 mm.).

The miniature finger-tip Volume Control is widely used in small radios, hearing alds and electronic equipment as a dust-sealed potentiometer or volume control.

Its unique construction, with bearing surfaces at the periphery, ensures that rotation of the control is wobble-free. The side plates, which do not rotate, are slightly proud of the peripheral rotating ring, enabling the control to fit tightly in any slot without fouling when turned.

Semi-logarithmic and linear laws are available in all values between $5K\Omega$ and $3M\Omega$; in addition, logarithmic laws are available in all values above $10K\Omega$ up to $3M\Omega$.

Life-tests (at 30 complete cycles per minute) up to 30,000 cycles on production samples, plus rigid mechanical and electrical tests of each individual unit, guarantee a reliable product.

THE SUB-MINIATURE TRANSISTOR TRANSFORMER will be featured in a following advertisement in this series; details will gladly be sent on request.



ELEGTRONIC COMPONENTS

Details on request to

ARDENTE ACOUSTIC LABORATORIES LTD.
Springfield Works, Horn Lane, Acton, London, W.3
Telephone: ACOTA 4161-1282

UNISON UL3



The UNISON UL3 Amplifier has been designed by unitelex engineers to meet the demand for an economical amplifier which will nevertheless do full justice to modern gramophone recordings and VHF/FM radio transmissions. By the use of specially planned components, careful circuitry, and the elimination of unnecessary features, a level of performance and versatility has been attained which is unique in amplifiers within this price bracket.

OUR TRADE MARK "UNISON" SYMBOLISES THE PERFECT CONCORDANCE OF ORIGINAL AND REPRODUCED SOUNDS.



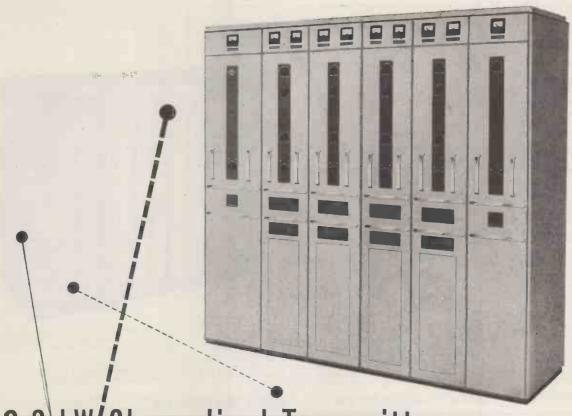
Three separate inputs are provided on the UNISON UL.3: for gramophone pick-up, radio, and microphone, all of which may be left plugged in, and selected by a four-position switch, which also provides equalisation for either 78 r.p.m. or L.P. records. Input sensitivity is high—90 mV. on gramophone and radio, 30 mV. on microphone. By virtue of the high level of Negative Feedback utilised (20 db), amplifier distortion has been reduced to a point (less than 0.5% for 3 watts at 1 kc.) where it may be neglected. A frequency response of 30/30,000 cycles ± 3 db is attainable. Total output is 5 watts ultra-linear, with matching for 15 ohm or 3 ohm loudspeakers. Separate Bass and Treble Controls are provided. Adequate H.T. and L.T. supplies for a radio tuner unit are available via a 4-pin plug and socket at the rear of the amplifier. Modern long-life B.V.A. valves are utilised. The amplifier is completely enclosed, and finished in

metallic gold stove-enamel.

The UNISON UL3 Amplifier, retail price 10½ guineas, is obtainable from your Hi-Fi Dealer, or direct from the manufacturers. Trade and export enquiries are invited.

unitelex (london) ltd. 2/4, PAGNELL STREET, LONDON, S.E.14

_Tel.: TIDeway 5842__



2-3 kW/Channelised Transmitter

The GFT.560/2 is a 2-3 kW channelised transmitter with a frequency range of 1.5-30 Mc/s. It consists of three basic cabinets-r.f. unit, modulator unit, and power supply unit-combinations of which can be used to provide multi-frequency working as well as a number of different types of emission. The wave change facilities of the transmitter are both rapid and reliable—a valuable asset when the operating frequency is changed many times each day. The GFT.560/2 is fully tropicalised, and its unit construction facilitates future expansion of the initial installation, should the need arise.

For use in conjunction with the GFT.560/2 there are ancillary units that enable the transmitter to be remotely controlled over a two wire telephone circuit: operational adjustments are dialled to the transmitter.

The versatility and reliability of this new Mullard transmitter make it particularly suitable for h.f. en-route, ground-to-air services and point-to-point communication networks. A team of Mullard communication engineers is available to advise on the use of the GFT.560/2 in such applications.

> ABRIDGED DATA Frequency Range 1.5-30 Mo/s Frequency Stability To Atlantic City 1947 standards Power Output 3kW. c.w., 2kW m.c.w. or r/t Types of Emission c.w., m.c.w., telephony, frequency shift A,1, A2, A3, F1 Output Impedance 600 ohms balanced twis feeder Power Supply 400V, 50-60 c/s, 3-phase.



The Ormstrong
Specialists in High Quality Reproduction for over 20 years.

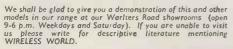
Super Radiogram

We guarantee that this will be the FINEST Radiogram you have ever heard

A beautifully styled and well-made cabinet finished in Walnut veneer.

vencer. Twin speaker system with cross-over network incorporating the WHARFEDALE Golden 10in. (cloth suspension) and special TWEETER unit with aluminium voice coil in a heavily lagged acoustic chamber. The ARMSTRONG 8-watt push-pull chassis incorporating negative feedback and independent Bass and Treble lift and cut controls—a worthy successor in the long line of tried and proven Armstrong radio chassis. The latest COLLARO RCS4 High Fidelity Autochanger with Turnover Crystal Pickup and Sapphire Stylus.

£90'8'- (inc. tax)



TRIAL IN YOUR OWN HOME. Your money will be returned if for any reason you are not satisfied after 7 days' trial.



The ARMSTRONG F.M. 56 Tuner designed to give the FULL benefit of the superb V.H.F. transmission will be fitted if specified (£21/1/ μ) extra).

GUARANTEE: All our models are sold under full and unconditional money back guarantee of satisfaction. HIRE PURCHASE facilities are available.

Other radiograms in our range: STANDARD £76/4/- (inc. tax). TWIN £62/16/- (inc. tax).

ARMSTRONG WIRELESS & TELEVISION CO. LTD.

Wariters Road, Holloway, N.7

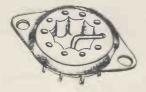
Telephone: NORth 3213

McMurdo

FLYING LEAD VALVEHOLDERS

Designed for the new "Special Purpose" B7G/F and B9A/F valves which have flexible leads in place of pins; these valve-holders provide many advantages.

- Connecting tags for both valve leads and circuit wiring
- Low loss and minimum capacitance with PTFE insulation
- Assisted valve cooling by specially designed bulb clamp
- Standard fixing dimensions as for conventional valveholders
- May be fully screened by adding standard screening cans
- Full mechanical protection of valve when assembled







Full details on request

THE MCMURDO INSTRUMENT CO. LTD. ASHTEAD, SURREY

Telephone ASHTEAD 3401

FLV I




INSTRUMENTS

X-BAND MICROWAVE WATTMETER — TYPE U.181

A feed-through torque vane wattmeter for absolute measurement of power in the wavelength range 3.05 to 3.45 cms. It will measure power in the range 1 to 100W or the equivalent mean of pulsed power. Accuracy between 100 and 10 watts is $\pm 2\%$ falling to $\pm 10\%$ at 1 watt. VSWR better than 0.9.


Price £275 net ex works



R.F. BRIDGE — TYPE B.601 15 Kc/s TO 5 Mc/s

A highly accurate transformer ratio arm bridge for the measurement of capacitance, resistance and inductance within the range 0.01 pF to 0.02 μF , 10 Ω to 10 M Ω and 0.5 μH to 50 mH. It can be used to measure complex impedances, balanced or unbalanced, or between any pair of terminals in delta formation.

Price £125 net ex works.



VIDEO OSCILLATOR — TYPE 0.22B


A portable instrument covering the range 10 Kc/s to 10 Mc/s with an output of +10 dbs to -50 dbs on 1 volt p. to p. amplitude stabilised to 0.5 dbs over its full frequency range. It includes a 50 cps. square wave output and facilities for direct reading of the modulus of the load impedance.

Price: Portable £165 net ex works Rack mounted £158 net ex works.



FOR FURTHER DETAILS WRITE OR TELEPHONE

AVAILABLE NOW!!



TAPE DECKS MARK IIIU SERIES

Technically identical with the world-famous Deck supplied, in bulk, to Recorder Manufacturers. With B.S.S. sense of tracking, it is fully approved for playback of pre-recorded tapes. List Price remains at 22 gns.



Details of complete recorders incorporating the TRUVOX Tape Deck are available on request.

The full range of Truvox Tape Recorder Components and Accessories is listed below—send for fully descriptive leaflets.

TAPE DECKS AMPLIFIER RADIO JACKS
FOOT CONTROL TELEPHONE ADAPTOR
MONOSET & STETHOSET HEADPHONES
CORNER DIFFUSION SPEAKER

TRUVOX LIMITED

Sales Office. 15, LYON ROAD, HARROW, MIDDX.
Tel.: Harrow 9282


Tech. & Service Depts.: 328, THE BROADWAY, STATION ROAD, HARROW, MIDDX. Tel.: Harrow 4455

WHY ENGINEERS SPECIFY

EGEN

potentiometers-

Egen Potentiometers are based on long experience of requirements of television and electronic equipment manufacturers. In design, dependability, accuracy and freedom from wear they are *outstanding*, but, above all, they are completely NOISELESS.



DUAL POTENTIOMETERS with concentric operating spindles. The new Egen Dual Potentiometers incorporate all these outstanding design features — multiple contact rotors, smooth easy movement, thorough screening between sections, plus a convenient soldering tag for earthing screened connec-

tions on each metal case. Switch and Potentiometer soldering tags are of high-grade brass heavily silver plated for easy soldering; they are positively located and withstand soldering heat and bending without loss of rigidity. Control spindles can be supplied to suit customers' requirements.


PRE-SET POTENTIOMETERS. Completely enclosed in high-grade phenolic mouldings. Solder tags heavily silver plated for quick soldering. Fully insulated spindles with integral control knobs. Tapped for 2-hole 6 B.A. fixing on \$\frac{x}{2}\$ centres. Type 126, wire-wound. Type 127, carbon.



STANDARD CARBON POTENTIO-METERS. Made by an entirely new method ensuring a highly stable resistance element, which is also very durable. Silent and smooth in operation, these controls offer both mechanical and electrical reliability. Soldering tags are heavily silver plated to resist oxidisation, and the mains switch has an efficient quick make-and-break action.

PRE-SET RESISTOR. This has a wire-wound resistance element, traversed by a nickel-silver slider. Adjustment is effected by a worm drive spindle fitted with a knurled and slotted knob. This

component is smooth and noiseless in action and is designed to meet the many and varied requirements of the Electronic Industry. Egen pre-set resistors can be supplied in multi-bank assemblies to suit individual requirements. There are also twin-track models, and types with an electrically divided slider, giving adjustment on two resistors with one operation.



EGEN ELECTRIC LTD. Charfleet industrial Estate, Canvey Island, Essex · Phone: Canvey Island 691/2

RADIO HAM SHACK Inc.

368 GREENWICH ST., NEW YORK, N.Y., U.S.A. CABLES: HAMSHACK, NEWYORK

SPECIALISTS IN MILITARY & COMMERCIAL ELECTRONICS EQUIPMENT:

AIRCRAFT - GROUND - MARINE - MOBILE

LARGEST STOCKISTS IN THE WORLD

WE SELL WE BUY

TRAN	ISMITTERS AND RE	CEIVERS
APN-1	Altimeter aircraft	
ARB	Receiver aircraft	195-9050 KC
ARC-1	Tranceiver aircraft	100-156 MC 100-156 MC 140-144 MC
ARC-3 ARC-4	Tranceiver aircraft	100-156 MC
ARC-5	Tranceiver aircraft Xmitter and receiver	140-144 MC
ARN-1	Altimater aircraft	TH-MI-HE-AHL
ARN-5	Altimeter, aircraft Glide path receiver	332.6-335 MC
ARN-6	Radio compass airborn	e 100-1750 KC
ARN-7	Radio compass aircraft	t 100-1750 KC 234-258 MC
ARR-2	Receiver, aircraft	234-258 MC
ARR-3	Sonobuoy receiver	60-72 MC-FM-
ART-13	Transmitter	200 KC-18 MC
BC-191	Transmitter	200 KC-12.5 MC 2-5.2 MC 1.7-18 MC 1.2-18 MC 200 KC-18 MC 200 KC-18 MC
BC-223 BC-312	Transmitter, marine	2-5.2 MC
BC-342	Receiver Receiver	1.7-18 MC
BC-348	Receiver	900 KO 19 MC
BC-375	Transmitter	200 KC-18 MC
BQ-645	Tranceiver	490-500 MC
BC_611	Handy talky	3-6 MC
BC-610	Transmitter	2-18 MC
BC-639	Receiver	100-156 MC
BC-640	Transmitter	100-158 MC
BC-1023	Transmitter Tranceiver Handy talky Transmitter Receiver Transmitter Beacon receive Beacon receive Handy talk Xmitter, emergency Direction finder groun Direction finder marin Tranceiver/direct. find.	75 M.C
BC-1206	Beacon receiver	195-420 KC
CRC-7	Handy talky	140.58 MC
CRT-3	Xmitter, emergency	500 KC-8280 KC
DAB	Direction finder ground	d 2-18.1 MC
DAK	Direction inder marin	e 250-1500 KC
DAV-2 ET4338	Tranceiver/direct. find	er 2.3-4.5 MC 2-20 MC
FRC-1	Transmitter Tranceiver	1.5-12.5 MC
GRC-9	Trancaciner	2.5-12.0 MC
.MN-23	Radio compass	130 KC-12 MC
PPN-1	Beacon transvr. groun	1 01 4 00 4 340
PPN-1 RAIODB	Compass receiver	150 KC-10 MC
RAK-7	Receiver	15-600 KC
RAL-7	Raceiver	150 KC-10 MC 15-600 KC .3-23 MC 2-5.8 MO 103.3-110.3 MC 160-186 MC 200-1750 KC
RBZ	Receiver, portable Recvr, glide path	2-5.8 MC
RC-103	Recvr, glide path	108.3-110.8 MC
RC-192	IFF systems	160-186 MC
SCR-269G	Radio compass	200-1750 KU
SCR-274N SCR-284	Airborne command sets	TIL "MIL" ALL " VILL
SCR-291	Rec/xmltter, mobile Radio direction finder	3.8-5.8 MC
SCR-300	Tranceiver, portable	1.5-30 MC 40-48 MC FM 100-3000 KC
SOR-503	Tranceiver, portable Radio direction finder	100-3000 KC
SOR-508	Receiver/transmitter	· 2-6 MC
SCR-508	Recr/xmitter, mobile	20-27.9 MC FM
SCR-509	Tranceiver	20-27.9 MC FM
SCR-510	Tranceiver, mobile	2-6 MC 20-27.9 MC FM 20-27.9 MC FM 20-27.9 MC FM 2-6 MC
SCR-511	Tranceiver, portable	2-6 MC
SCR-522	Tranceiver, mobile	100-156 MC
SCR-536	Handy talky	100-156 MC 3-6 MC 168-445 MC 18-65 MC 5-00 KC 27-38.9 MC FM 27-38.9 MC FM
SCR-543	Tranceiver, mobile	168-445 MC
SCR-555	Radio direction finder Transmitter	18-00 MC
SCR-578 SCR-608	Receiver/transmitter	27-29 0 MC FM
SQR-609	Tranceiver	27-88.9 MC EM
SCR-610	Tranceiver	27-38.9 MC FM
SCR-625	Port. metal detector	01 0010 Into 1 Int
SCR-694	Tranceiver	3.8-6.5 MC
SCR-718	Altimeter, high alt.	0-40 000 PT
TBY	Altimeter, high alt. Transmitter, portable	28-80 MC 1.5-12 MC 70-99.9 MC FM
TCS	Receiver/transmitter	1.5-12 MC
TRC-1-3-4	Radio relay station Radio relay station	70-99.9 MC PM
TRC-8-11-12	Radio relay station	230-250 MC FM
TRC-10 VRC-3	Tranceiver, portable Tranceiver	2-12 MC 40-48 MC FM
19 MK-2	Tranceiver 2	30-240 MC 2-8 MC
27AA	Transmitter 30	0-500 KC 2-15 MC

VALVES INDUSTRIAL AND MILITARY TYPES

Receiving Transmitting	Voltag	ge Regulato	ers s
Klystrons Magnetrons	Gas St Photo	witching	
Thyratrons	lgnatr Transi	ons	
Cathode Ray Microphones	Кеуя	Heads	
BMC-1 MA T-17 HA	ND J-38	H-16U HS-23	HI IMI
	SK J-47	HS-33 L	OW IME OW IME
	LIP J-48 HERS AVAILA		

Over one million tubes of all types in stock. Your inquiries will be promptly answered.

	RADAR	
APA-10	Paneramic adapter	.5-3000 MC
APA-11	Pulse analyser	10-0000 1110
APA-16	Bombsight marker	
APA-17	Direction finder	.25-1 KMC
APA-23	Auto, sig. recorder	.20-1 R MO
APA-38	Paneramic adapter	10 MC band
APN-4A	Loran	TO DIO DAILG
APN-4B	Loran	
APN-9	Loran, lightweight	
APN-7	Transponder, IFF	8-band
APN-19	Radar beacon	S-band
APQ-5	Blind bombing	D-Dand
APR-1	Search receiver	40-3400 MC
APR-2	Search recr/recder	15-1000 MC
APR-4	Search receiver	38-4000 MC
APR-5	Search receiver	1-3.1 KMC
APR-6	Search receiver	6 10 KMC
APS-2	Airborne search	8-band
APS-3	Airborne search	X-band
APS-4	Airborne search	X-band
APS-6	Search/gun aiming	X-band
APS-10	Airborne search/nav.	X-band
APS-13	Aircraft warning	420 MC
APS-15	Bearch/blind bomg	X-band
APT-4	Radar jammer	165-780 MC
APT-5	Radar jammer	
APX1/2	Transponder, IFF	157-212 MC
CPN-3	Ground beacon	S-band
CPN-6	Ground beacon	X-band
CPN-8	Ground beacon	8-band
CPN-17	Ground beacon	S-band
SCR-682 A	Harbor search	8-band
SCR-584	Ground radar	8-band
SCR-602	Ground radar	220 MC
SCR-720	Radar aircraft	8-band
TPL	Mobile ground	S-band
TPS-1	Ground portable	1100 MC
UPN-1	Radar, beacon, IFF	8-band
UPN-2	Radar, beacon, IFF	8-band
SD-SF-SG-	SK-SL-SN-SO-SQ Navy Radar	
AC-AD-AE	-VF-VG remote radar repeaters	

DYNAMOTORS-GENERATORS-INVERTERS

m	FF - A 141	fra	97 - 4 - 445
Type	Used with BC-191	Type	Used with
BD-77	BC-191	MG-149H	
BD-86		MG-153F	
BD-94		MP-10G	TA-2J-24
DA-19A	RTA-1B	PE-59	SCR-240
DM-21	BC-812	PE-73	BC-875
DM-28	BC-848	PE-75	MANY
DM-32	COMMAND	PE-77	EE-97
DM-33	COMMAND	PE-86	RC-19
DM-34	SCR-508	PE-94	SCR-522
DM-35	SCR-508	PE-95	SCR-499
DM-86	SCR-508	PE-98	SCR-522
DM-37	8CR-508	PE-101	SCR-515
DM-40	SCR-506	PE-103	SCR-284
DM-41	SCR-506	PE-104	SCR-284
DM-42	8CR-506	PE-108	SCR-543
DM-43	8CR-506	PE-109	SCR-269
DM-53	RC-103	PE-125	SCR-245
DM-64	8CR-808	PE-218	SCR-519A
DM-65	8CR-808	PE-237	SCR-694 and
DY-1	ARR-2X		GRC-9
DY-2	ARR-2	PU-7	VARIOUS
DY-9	ARC-1	PU-16	VARIOUS
DY-10	ARC-4	800-I	VARIOUS
DY-11	ART-13	PE-110	8CR-584
DY-12	ART-13	PE-112	SCB-518
DY-17	ART-13	PU-6/TPS-1	TPS-3
DY-21	ARC-3	PP-4	APO
DY-22	ARC-3	PP-51	APO
GN-35		PP-87	APT-4
GN-37	8CR-178	PP-104	APT-5
GN-45	8CR-284	RA-34	BC-191
GN-50	PE-162	RA-38	SCR-268
GN-58	8CR-694	RA-42	BC-639
HRU-28		RA-62	SCR-624
MG-149F		RA-87	TELETYPE

TELEPHONE AND TELEGRAPH

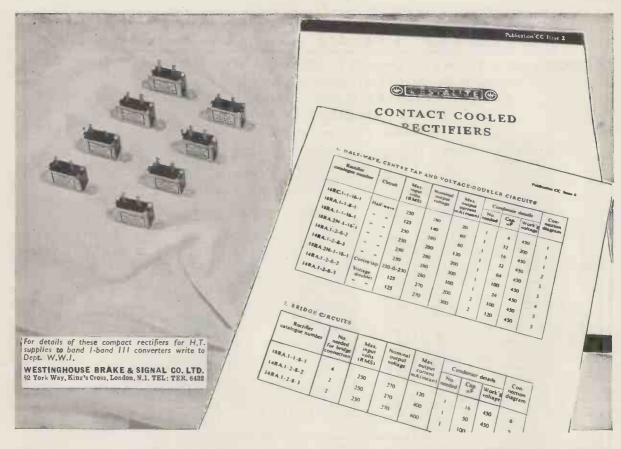
BC-1016	CW ink tape recorder
BD-71	6 line switchboard
BD-72	12 line switchboard
EE-S	Field phone
EE-65	Line test set
EE-99	Telephone repeater
RC-261	Remote control
TG-5	Code oscillator
TG-10	Ink tape reproducer
TG-34	Code practice keyer
TP-9	Long range field phone
Civilian and	military telephone and telegraph
centrals, ca	rriers, switchboards, facsimile
and teletype	
ware county Iv	**

RADIO HAM SHACK is proud of its reputation founded on years of efficient, reliable service to our overseas clients.

Fifty thousand square feet of testing laboratories, reconditioning shops and warehouses is your assurance of the very finest service and stock. All our equipment and material are pretested and checked out with a full money-back or replacement guarantee. Complete inspection facilities are available on our premises.


TC.7/ACO	Power and freq. meter Magnetic compensator	8-band
TS-3/AP TS-7/ASQ TS-10/APN TS-12/AP TS-13/AP	Altimeter test set	Delay line
TS-12/AP TS-13/AP	Altimeter test set Standing wave ind. Sig. gen. freq. mtr. Sig. gen. pwr. mtr.	Delay line X-band VSWR X-band
TS-14/AP	Sig. gen. pwr. mtr. Fluxmeter	B-band
TS-15/AP TS-16/APN	Fluxmeter Altimeter test set	1.2-4.5K GAUSS 340-7250 CYC
TS-18/AP	Altimeter test set Voltage divider	100:1-15:1 491.04 MC
TS-14/AP TS-16/AP TS-16/APN TS-18/APP TS-19/APQ-5 TS-23/APN TS-24/ARR-2 TS-27/TSM TS-28/UPN TS-32/TBC-1 TS-33/AP TS-33/AP	Calibrator Altimeter test set	491.04 MC
TS-24/ARR-2	Test oscillator Line test set 0-50	246 MC
TS-28/UPN	Synchroscope	MEG, .1-3 MFD
TS-32/TRC-1	Test oscillator 1 KC	FM, 70-100 MC
TS-34/AP	Frequency meter Portable oscilloscope	X-band Fast sweep
T8-35/AP	Big. gen. pwr. and freq.	Fast sweep mtr. X-band X-band
TS-45/APM-3	Forcaste oscinoscope Sig. gen. pwr. and freq. Power meter Power and freq. meter Frequency meter Signal generator	X-band
TS-46/AP TS-47/APR	Frequency meter	8-band 40-500 MC
TS-51/APG-4 TS-56/AP	Goniometer	
TS-56/AP	Standing wave ind.	L-band High alt.
TS-59/APN TS-61/AP	Standing wave ind. Delay line altimeter Echo box	8-band
13-02/AP	MUNIO OUX	X-band
TS-69/AP	U/with BCl03/ABNS Calibrator freq. meter Attenuator and phantom Test meter Wave guide kit Phantom antenna Voltage divider Echo box Broad band alignment Decade resistor	.4-1KMC
TS-74/UPM	Attenuator and phantom	u/with T876 U/with T845
TS-76/APM-3	Wave guide kit	U/with T845
TS-78/U TS-89/AP	Voltage divider	100-156 MC X-and S-bands
TS-91/TPS-1	Echo box	1050-1110 MC 20-250 MC
TS-92/AP TS-98/AP	Decade resistor	
TS-100/AP TS-102/AP	Oscilloscope circular swei Range calibrator Sine BF dummy load	ep
TS-102/AP TS-108/AP	RF dummy load	X-band
15-110/AP	Ecno box	2-0800
TS-111/CP	Wavemeter Wavemeter, absorption RF wattmeter 20-100 Sig. gen. pwr. meter	S-ban:l S-band
TS-118/AP	RF wattmeter 20.100	0 MC, 5-500 W
TS-120/UP TS-125/AP	Power meter	8-band
TS-125/AP TS-126/AP	Radar range calibrator	400 YD. PIPS
TS-127/U TS-131/AP	Wavemeter Wavemeter, absorption RF wattmeter 20-100 Sig, gen, pwr. meter Power meter Radar range calibrator Frequency meter Fleid strength meter Wavemeter Wavemeter FM Sig, gen. wave and p Sig, was pay freq. mete	20-3000 MC
TS-131/AP TS-133/UPM-1 TS-134/UPM-1	Waysmeter	115-235 MC
TS-146/UP	FM Sig. gen. wave and p Sig. gen. pwr. freq. mete	w.mtr. X-band
TO TANITTO	Succession on a broom	V hand
TS-155/UP	Spectrum analyser Pulse generator Sig. gen. pwr. freq. mtr. Test oscillator Frequency meter Frequency calibrator Frequency calibrator Signal generator Echo box	8-band
TS-159/TPX TS-170/ARN-5	Sig. gen. pwr. freq. mtr.	150-200 MC 932 6-335 MC
TS-173/UR	Frequency meter	90-450 MC
TS-174/U TS-175/II	Frequency calibrator	29-280 MC
TS-182/UP	Signal generator	85-1090 MC 157-187 MC 400-430 MC
TS-192/CPM-4		
TE COALAR		S-band
13-204/MF	Reflectometer	S-band
TS-204/AP TS-218/UP TS-226/AP	Reflectometer	S-band V-band
TS-226/APM-48	Reflectometer Tuned cavity Wattmeter to K KW Wavemeter	X-band 400-425 MC 215-275 MC
TS-226/APM-48	Reflectometer Tuned cavity Wattmeter to K KW Wavemeter	X-band 400-425 MC 215-275 MC
TS-226/APM-48	Reflectometer Tuned cavity Wattmeter to K KW Wavemeter	X-band 400-425 MC 215-275 MC
TS-226/APM-48	Reflectometer Tuned cavity Wattmeter to K KW Wavemeter	X-band 400-425 MC 215-275 MC
TS-226/AP TS-247/APM-48 TS-250/APN TS-251/UP TS-258/UP TS-263/TPS-10 TS-268/U	Reflectometer Tuned cavity Wattmeter to K KW Wavemeter Attimeter calibrator Loran sig. generator Sig. gen. pwr. and freq. n PM signal generator Sig. gen. wattmeter Ktal rect. test set	X-band 400-425 MC 215-275 MC
TS-226/APM-48 TS-250/APM TS-250/APM TS-258/UP TS-259/AP TS-263/TPS-10 TS-268/U TS-270/UP TS-278/AP	Reflectometer Tuned cavity Wattmeter to K KW Wavemeter Altimeter calibrator Loran sig., generator Sig. gen. pwr. and freq. n PM signal generator Sig. gen. wattmeter Xtal rect. test set Echo box Test set	X-band 400-425 MC 215-275 MC
TS-226/APM-48 TS-250/APM TS-250/UP TS-258/UP TS-263/TPS-10 TS-268/U TS-276/AP TS-278/AP TS-278/AP TS-278/AP	Reflectometer Tuned cavity Wattmeter to K KW Wavemeter Altimeter calibrator Loran sig, generator Sig, gen, pwr, and freq. n FM signal generator Sig, gen, wattmeter Xtal rect. test set Echo box Test set Multimeter Sweep generator	X-band X-band 400-218-275 MC Delay line 1700-2010 KC ttr. X-band S-band
TS-228/APM-48 TS-250/APM-48 TS-250/APM TS-251/UP TS-259/AP TS-259/AP TS-268/UP TS-268/UP TS-270/UP TS-277/UT TS-328/AP TS-327/UT TS-328/UR	Reflectometer Tuned cavity Wattmeter to K KW Wavemeter Attimeter calibrator Loran sig. generator Sig. gen. pwr. and freq. n FM signal generator Sig. gen. wattmeter Xtal roct. test set Echo box Test set Multimeter Sweep generator Sweep generator	S-band X-band 400-425 MC 218-276 MC Delay line 1700-2010 KC ttr. X-band X-band 8-band 400-420 MC
TS-228/APM-48 TS-250/APM-48 TS-250/APM TS-251/UP TS-259/AP TS-259/AP TS-268/UP TS-268/UP TS-270/UP TS-277/UT TS-328/AP TS-327/UT TS-328/UR	Reflectometer Tuned eavity Wattmeter to K KW Wattmeter to K KW Wavemeter Altimeter calibrator Loran sig, generator Sig, gen, pwr, and freq. n PM signal generator Sig, gen, wattmeter Xtal rock test set Test set Multimeter Sweep generator Frequency meter Multimeter Voltmeter	S-band X-band 400-425 MC 218-275 MC Delay line 1700-2010 KC thr. X-band X-band 8-band 400-420 MC 5-65 MC
TS-228/APM-48 TS-250/APM-48 TS-250/APM TS-259/UP TS-259/AP TS-259/AP TS-268/U TS-278/AP TS-278/AP TS-278/AP TS-278/AP TS-227/U TS-309/U TS-322/U TS-352/U TS-375/U TS-375/U TS-375/U	Reflectometer Tuned eavity Wattmeter to K KW Wattmeter to K KW Wavemeter Altimeter calibrator Loran sig, generator Sig, gen, pwr, and freq. n PM signal generator Sig, gen, wattmeter Xtal rock test set Test set Multimeter Sweep generator Frequency meter Multimeter Voltmeter	S-band X-band 400-425 MC 218-276 MC Delay line 1700-2010 KC ttr. X-band X-band 8-band 400-420 MC
18-228) AP 18-227) APM-48 18-250/APN 18-253/UP 18-258/UP 18-258/UP 18-263/TPS-10 18-263/TPS-10 18-270/UP 18-270/UP 18-297/U 18-399/U 18-328/U 18-328/U 18-328/U 18-358/U 18-358/U 18-358/U 18-358/U	Reflectometer Tuned cavity Wattmeter to K KW Wavemeter Altimeter calibrator Loran sig, generator Sig, gen, pwr, and freq. n FM signal generator Sig, gen, wattmeter Ktal rect. test set Echo box Test set Multimeter Sweep generator Frequency meter Multimeter Voltmeter Audio osciliator Vac, tube volkmeter Machineter Machineter Multimeter Audio osciliator Vac, tube volkmeter Machineter M	X-band 400-425 MC 218-275 MC 218-275 MC Delay line 100-2010 KC X-band X-band 400-420 MC 5-65 MC 100 KC 0-1000 MEG
TS-220/APM-48 TS-250/APM-48 TS-250/APM-87 TS-250/APM-87 TS-250/APM-87 TS-258/UP TS-258/UP TS-268/TPS-10 TS-270/UP TS-287/U TS-287/U TS-287/U TS-328/UP TS-328/UP TS-328/U TS-328/U TS-328/U TS-35/U TS-35/U TS-35/U TS-36/U	Reflectometer Tuned eavity Wattmeter to K KW Wavemeter Attmeter calibrator Loran sig, generator Sig, gen, pwr, and freq. n PM signal generator Sig, gen, wattmeter Xtal rect. test set Echo box Test set Test set Test set Wetp generator Frequency meter Multimeter Voltmeter Audio osciliator Vac. tube voltmeter Megohmeter Wheatstone bridge	X-band 400-425 MC 218-275 MC Delay line 1700-2010 Kc X-band X-band 400-420 MC 5-65 MC
TS-220 AP M-48 TS-250	Reflectometer Tuned eavity KW Wattmeter to KW Wavemeter Altimeter calibrator Loran sig, generator Sig, gen, pwr, and freq. n PM signal generator Sig, gen, wattmeter Xtal rock. test set Test set Multimeter Sweep generator Frequency meter Multimeter Voltmeter Audio oscillator Yac, tube volkmeter Megommeter Wheatstone bridge Tube tester voltometer Signal generator	X-band 400-425 MC 218-275 MC 218-275 MC Delay line 100-2010 KC X-band X-band 400-420 MC 5-65 MC 100 KC 0-1000 MEG
15-220/APM-48 T5-250/APM-48 T5-250/APM T5-250/APP T5-258/UP T5-258/UP T5-263/TFS-10 T5-270/UP T5-270/UP T5-270/UP T5-270/UP T5-270/UP T5-328/UP	Reflectometer Tuned cavity Wattmeter to K KW Wavemeter Altimeter calibrator Loran sig. generator Sig. gen. pwr. and freq. n FM signal generator Sig. gen. wattmeter Xtal rect. test set Echo box Test set Multimeter Sweep generator Frequency meter Multimeter Voltmeter Audio oscillator Vac. tube voltmeter Wheatstone bridge Tube tester voltohmeter Signal generator Dynamotor test set Dynamotor test set Dynamotor test set	X-band 400-425 MC 218-276 MC 218-276 MC 170-2010 KC
15-220 AP M-48 T5-250 (AP M-48 T5-250 (AP M-48 T5-250 (AP M-48 T5-250 (AP M-48 T5-258) (AP T5-268) (AP T5-368) (AP	Reflectometer Tuned cavity Wattmeter to K KW Wavemeter Altimeter calibrator Altimeter calibrator Altimeter calibrator Sig, sen, byc., and freq. n PM signal generator Sig, sen, byc. and freq. n PM signal generator Sig, sen, byc. and tree, a Multimeter Sweep generator Frequency meter Multimeter Voltmeter Audio oscillator Vinc, tube voltmeter Musconiter	X-band 400-425 MC 218-276 MC 218-276 MC 218-276 MC 1700-2010 KC 1700-2010 KC X-band 400-420 MC 5-65 MC 100 KC 0-100 MEG 0-10 MEG 100 KC-32 MC 470 MC
18-220 AP M-48 18-227/AP M-48 18-227/AP M-48 18-227/AP M-48 18-228/AP TS-228/AP TS-228/AP TS-228/AP TS-228/AP TS-228/AP TS-279/AP TS-279/AP TS-279/AP TS-279/AP TS-279/AP TS-279/AP TS-28/AP TS-328/AP TS-328/	Reflectometer Tuned cavity Wattmeter to K KW Wavemeter Altimeter collector Altimeter collector Sig gen, bye, and freq. n PM signal generator Sig, gen, bye, and freq. n PM signal generator Sig, gen, bye, and freq. n PM signal generator Echo box Test set Multimeter Wattmeter Sweep generator Frequency meter Multimeter Voltmeter Audio oscillator Viac, tube voltmeter Audio oscillator Viac, tube voltmeter Viac, tube voltmeter Signal generator Dup sandor test set Generator Signal generator Radio ADF test set Signal generator	S-band X-band 400-425 MC 218-275 MC 218-275 MC 100-2010 KC 1tr. X-band S-band 400-420 MC 5-65 MC 100 KC 0-1000 MEG 0-10 MEG 100 KC-52 MC 470 MC 100-156 MC
TS-220 AP M-48 TS-250	Reflectometer Tuned eavity K W Wattmeter to K K W Wavemeter Altimeter calibrator Loran sig, generator Sig, gen, pwr, and freq. n PM signal generator Sig, gen, wattmeter Xtal rect. test set Echo box Test signal set set Test signal set set Test signal set set Well set	S-band X-band 400-425 MC 218-276 MC 218-276 MC 218-276 MC 218-276 MC 218-276 MC 218-276 MC 218-28 MC 218-
TS-220 AP T-S-250 AP T	Reflectometer Tuned cavity Wattmeter to K KW Wattmeter Attmeter callbrator Loran sig, generator Sig, gen, pwr, and freq. n PM signal generator Sig, gen, wattmeter Xtal rect. test set Echo box Test set Echo box Test set Echo box Test set Waitimeter Wellimeter Violimeter Audio osciliator Viol. tube violimeter Megohmeter Westchone bridge Tube tester voltohmeter Signal generator Opynamotor test set Generator Opynamotor test set Generator Rignal generator Rignal generator Rignal generator Radio ADF test set Signal generator Bignal generator	S-band X-band 400-425 MC 218-275 MC 218-275 MC 100-2010 KC 1tr. X-band S-band 400-420 MC 5-65 MC 100 KC 0-1000 MEG 0-10 MEG 100 KC-52 MC 470 MC 100-156 MC
TS-220/APM-48 TS-260/APM-48 TS-260/APM-87 TS-260/APM-87 TS-260/APM-87 TS-260/APM-87 TS-268/UP TS-268/UP TS-268/UP TS-276/UP TS-276/UP TS-276/UP TS-276/UP TS-323/UP TS-323/UP TS-325/U TS-382/U TS-382/U TS-36/UP	Reflectometer Tuned cavity Wattmeter to K KW Wattmeter Attmeter callbrator Loran sig, generator Sig, gen, pwr, and freq. n PM signal generator Sig, gen, wattmeter Xtal rect. test set Echo box Test set Echo box Test set Echo box Test set Waitimeter Wellimeter Violimeter Audio osciliator Viol. tube violimeter Megohmeter Westchone bridge Tube tester voltohmeter Signal generator Opynamotor test set Generator Opynamotor test set Generator Rignal generator Rignal generator Rignal generator Radio ADF test set Signal generator Bignal generator	S-band X-band 400-425 MC 218-275 MC 3-band 400-420 MC 5-65 MC 100 KC 0-1000 MEG 0-10 MEG 0-10 MEG 100 KC-32 MC 100-156 MC 100-156 MC 100-156 MC 8-band 1.9-45 MC 8-230 MC
TS-220 AP M-48 TS-250	Reflectometer Tuned cavity Wattmeter to K KW Wattmeter Attmeter callbrator Loran sig, generator Sig, gen, pwr, and freq. n FM signal generator Sig, gen, wattmeter Xtal rect. test set Echo box Test set Echo box Test set Multimeter Sweep generator Frequency moter Multimeter Audio oscillator Yuc, tube volumeter Megohmeter Wheatstone bridge Tube tester voltohmeter Signal generator Dynamotor test set Generator Gignal generator Rignal generator Signal generator Signal generator Signal generator Rignal generator	X-band 400-425 MC 218-275 MC 218-275 MC 100-2010 KC 1tr. X-band S-band 400-420 MC 5-65 MC 100 KC 0-1000 MEG 0-10 MEG 100 KC-52 MC 100-156 MC 100-156 MC 100-156 MC 100-156 MC
18-220 AP M-48 TS-250	Reflectometer Tuned cavity Wattmeter to K KW Wattmeter Attmeter callbrator Loran sig, generator Sig, gen, pwr, and freq. n FM signal generator Sig, gen, wattmeter Xtal rect. test set Echo box Test set Echo box Test set Multimeter Sweep generator Frequency moter Multimeter Audio oscillator Yuc, tube volumeter Megohmeter Wheatstone bridge Tube tester voltohmeter Signal generator Dynamotor test set Generator Gignal generator Rignal generator Signal generator Signal generator Signal generator Rignal generator	S-band X-band 400-425 MC 218-276 MC 128-276 MC 100-2010 KC 100-2010 KC 100 KC 100 KC 100 KC 100 KC-32 MC 100 KC-32 MC 100-156 MC 100-156 MC 100-156 MC 100-156 MC
TS-220/APM-48 TS-250/APM-48 TS-250/APM-48 TS-250/APM-78 TS-250/APP TS-259/APP TS-259/APP TS-259/APP TS-270/IDP TS-278/AP TS-270/ID TS-328/ID TS-32	Reflectometer Tuned eavity Wattmeter to K W Wattmeter to K W Wavemeter Altimeter calibrator Loran sig, generator Sig, gen, pwr, and freq. n PM signal generator Sig, gen, wattmeter Xtail rect. test set Echo box Test signal sign	S-band X-band 400-425 MC 218-276 MC 128-276 MC 128-276 MC 128-276 MC 100-2010 KC 100-2010 KC 100 KC 0-1000 MEG 0-10 MEG 0-10 MEG 0-10 MEG 100-156 MC
TS-220/APM-48 TS-250/APM-48 TS-352/APM-48 TS	Reflectometer Tuned cavity Wattmeter to K KW Wavemeter Altimeter calibrator Loran sig, generator Mattineter Matineter Matineter Matineter Ktal rect. test set Echo box Test set Multimeter Wutimeter Wutimeter Voltmeter Voltmeter Voltmeter Voltmeter Voltmeter Mustimeter Voltmeter Magohmeter Wegohmeter Wegohmeter Wegohmeter Megohmeter Signal generator Signal generator Signal generator Bolometer Signal generator Handy talky test et SCR552 test set SCR552 test set SCR552 test set FF test set IFF test set IFF test set IFF test set IFF test set Signal generator	X-band 400-425 MC 218-276 MC 218-276 MC 1700-2010 KC 1- X-band X-band 400-420 MC 5-65 MC 100 KC 0-1000 MEG 0-10 MEG 100 KC-32 MC 100-156 MC 1-9-45 MC
TS-220/APM-48 TS-250/APM-48 TS-250/APM-48 TS-250/APM-48 TS-250/APM-49 TS-259/APT-18 TS-259/APT-18 TS-259/APT-18 TS-259/APT-18 TS-270/UPT-18 TS-270/UPT-18 TS-270/UPT-18 TS-328/UPT-18 TS-328/UTT-18 TS	Reflectometer Tuned cavity Wattmeter to K KW Watemeter Altimeter calibrator Loran sig, generator Mattimeter Matimeter Matimeter Stal rect. test set Echo box Test set Multimeter Wutimeter Wutimeter Voltmeter Voltmeter Voltmeter Voltmeter Voltmeter Musimeter Voltmeter Magohmeter Wheatstone bridge Tube tester voltohmeter Mignal generator Rignal generator Rignal generator Rignal generator Signal generator Test receiver Signal generator Test receiver Signal generator Test receiver Signal generator	S-band X-band 400-425 MC 218-276 MC 128-276 MC 128-276 MC 128-276 MC 100-2010 KC 100-2010 KC 100 KC 0-1000 MEG 0-10 MEG 0-10 MEG 0-10 MEG 100-156 MC
TS-220/APM-48 TS-250/APM-48 TS-352/APM-48 TS	Reflectometer Tuned eavity Wattmeter to K W Wattmeter to K K W Wavemeter Altimeter calibrator Loran sig, generator Sig, gen, pwr, and freq. n PM signal generator Sig, gen, wattmeter Xtail rect. test set Echo box Test signal si	S-band X-band 400-425 MC 218-276 MC 218-28 MC

TEST EQUIPMENT





Supreme test of Speaker Performance



CARNEGIE HALL, October 9th, 1955

An audience of 2,400 assembled to hear the lecture demonstration given by G. A. Briggs, when two R-J cabinets and four Wharfedale corner speaker systems were demonstrated. The following extracts from the New York press give an indication of American reaction to this Experiment in Sound:—

THE NEW YORK TIMES

OCTOBER 10, 1955

The English sound engineer Gilbert A. Briggs, who sold out a London concert hall for his recent demonstration of recorded sound equipment duplicated this feat at Carnegie Hall yesterday afternoon. He proved hi-fi enthusiasm to be at an equally feverish pitch on both sides of the Atlantic. A feature of the démonstration was the playing of records in conjunction with live performance of the same works by the same artists.

One listener found the pipe-organ demonstration most impressive. Mr. Briggs' battery of sound equipment reproduced it all, from the highest squeal of the "mixture" stops to the boom of the pedal diapason. An observer looking away from the stage could not detect the moment at which the record stopped and E. Power Biggs, at the console took over. The mellow tone of the Philadelphia woodwinds, too, was projected with almost startling fidelity to the sound of the players in person.

WORLD TELEGRAM AND SUN OCTOBER 10, 1955
HI-FI BATTLES REAL THING IN CARNEGIE

A championship bout between live and recorded music was fought out in amiable and friendly style in Carnegie Hall yesterday afternoon. Actually, it was a stupendous demonstration of how far Hi-Fi has travelled in achieving the illusion of live music.

My hunch is that both side won recruits yesterday—many Hi-Fi enthusiasts must have noted down Carnegie as a good place to visit between hook-up sessions at home. And even more concert goers, still minus a Hi-Fi system of their own, must have vowed to repair the omission at the first opportunity. Mr. Briggs couldn't have been more impartial in expressing the claims and qualifications of each contender, although his heart spoke for the record from the start. He is a white-haired man with rosy cheeks and a sense of humor to match.

STARS AND STRIPES OCTOBER 12, 1955
HI-FI ENGINEER FOOLS FANS WITH "CANNED"
ARTISTS.

A Briton demonstrated high fidelity at the Carnegie Hall here and some recordings were so true to life the audience could not tell where the canned music stopped and real performance began.

English sound engineer Gilbert A. Briggs showed all kinds of recording and reproducing equipment and demonstrated its high fidelity by playing tapes and records and switching to live performances by the same artists.

Most convincing was a performance of organ playing where a listener—his face averted from the stage—was not able to tell when the recording was switched to the "live" organist.

WORLD TELEGRAM, NEW YORK OCTOBER 15, 1955
CROWD SPELLBOUND BY HI-FI DISCOURSE

A fascinating aspect of Gilbert Briggs' Hi-Fi demonstration in Carnegie Hall last Sunday afternoon was the audience. This was one of the most alert and earnest crowds I ever observed in Carnegie Hall, and I believe I have seen every possible variety. They followed Mr. Briggs' discourse with grave intentness, watched the technical activities on stage with studious care, laughed easily at highly technical curies.

Mr. Briggs was in good form and so was the crowd. The result was a marvel of mutual understanding and respect ordinarily reserved for great musical events. And speaking of music, I must say that on both sides of the demonstration there prevailed a reverent attitude toward musicians and their manifold works. This was a moving and reassuring experience for me. These were not just faddists indulging mania for the latest gadget, or the latest twist of the latest gadget. They were, most of them, a body of music lovers sedulously seeking ways of bringing music into the home without distortion and without bringing the concert hall along, too.

Whatteda & Wireless Works Ltd. · IDLE · BRADFORD · YORKSHIRE

TELEPHONE: IDLE 1235/6 (2 Lines)

TELEGRAMS: WHARFDEL, IDLE, BRADFORD



PARTNERS

invite you to consult them for all your high quality audio equipment requirements..

Our recommendations will include:

★ We also have pleasure in introducing
a new range

Equipment

of Traditional and

Contemporary Consoles

TO CHILD THE PERSONAL PRODUCTION OF A PRODUCT OF A PRODUC

Send for details of these, and our range of Specialised Loudspeaker enclosures.

- ACOUSTICAL
- CHAPMAN
- DYNATRON
- GOODMANS
- LEAK
- R.C.A.
- TANNOY

- ARMSTRONG
- COLLARO
- GARRARD
- GOODSELL
- ORTOFON
- ROGERS
- WHARFEDALE

H.P. TERMS AVAILABLE

* Come and hear it for yourself at B.K. PARTNERS LTD.

Demonstrations daily 10,30 a.m —5,30 p.m. Saturday 10,30 a.m.—12,30 p.m. 229 REGENT ST. LONDON W.I. (ENTRANCE HANOVER ST.)

Phone: REG 7363

"What we need for *this* job is a 10 Mc/s millivolter

-but who makes them?"

"Furzehill, of course-they're the only people who do!"



TYPES-

V 200 100 microvolts to 1000 volts 10 c/s to 10 Mc/s

and of course

378B/2 lmV to 100V. 10c/s to 500 kc/s 281C/2 0.1 to 150V. 50c/s to 250 Mc/s

Write for leaflet V. to Dept. WW3.

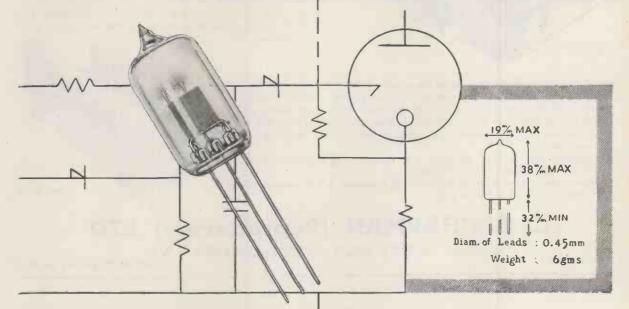
Furzehill Laboratories Ltd.

Clarendon Road, Watford, Herts.

Telephone: Gadebrook 4686

Osram VALVES

Cold Cathode Triode



Specially designed for circuit applications in which sequential switching is achieved by the transfer of voltage level in the steady state from one valve to the next.

Ratings

Anode supply voltage range...... 190-250 Volts

Normal anode operating

current range I - 5 mA

Peak anode current — maximum 40 mA

Circuit Limits

The following circuit specification limits are those which would apply to the valve up to the point of failure in service.

Control gap breakdown voltage 70 — 90 Volts (Anode open circuited

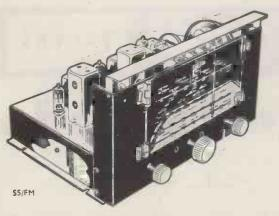
Trigger load 47KΩ)

Main gap breakdown voltage 250 Min. Volts (Trigger connected to cathode through $470 \mathrm{K}\Omega$)

Main gap breakdown voltage 250 Min. Volts (Trigger biased +60V with respect (Suddenly applied) to cathode through $470K\Omega$)

Main gap maintaining voltage at I_a = 5mA 65 — 80 Volts (Trigger open circuited)

For further details write to the Osram Valve and Electronics Department



-TUNERS-


The combined V.H.F. Frequency and World Wide Amplitude Modulation Tuner uses a tuned R.F., self oscillating additive mixer, 2 x I.F. amplifiers, and Radio Detector on the V.H.F. band II with completely stable tuning. The AM section uses a tuned R.F. stage, F.C., High gain I.F. amplifier with variable selectivity, and delayed Amplified A.V.C. on all wave bands. A Cathode Ray tuning indicator is fitted and operates on all channels and bands. Available in two types.

S5/FM 16-50 m.; 195-550 m.; 800-2,000 m. A.M. 87.5-100 mc/s. FM. S5E/FM 12.5-37 m.; 35-100 m; 90-250 m.; 190-550 m. AM. 87.5-

100 mc/s. FM.

For three years the FM81 has received the acclaim of the trade and private user alike. Completely stable tuning, distortionless output, high AM reject ratio, and tuning indicator are some of the many features that make it the most sought after FM tuning unit to-day! New valves and circuits now make possible the FM81 Mark II. Similar in size and appearance to its famous predecessor but with the following improved features.

- Increased gain at the aerial of over 20 db.
- into aerial.
- Very low radiation High level noise limiter
- Easier installation with choice of three Improved A.V.C. characteristics. escutcheons: Gold, Silver, Bronze,

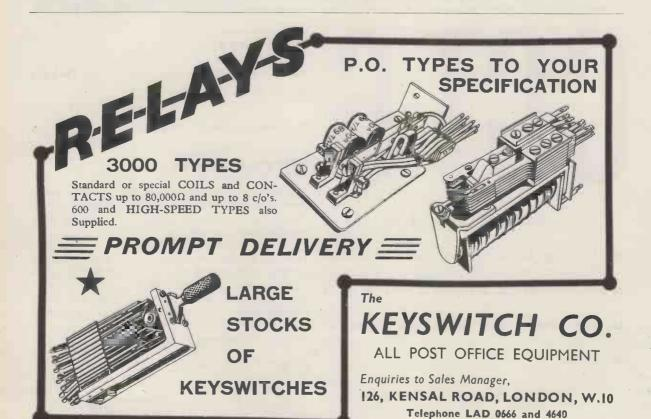


C. T. CHAPMAN (Reproducers) LTD

RILEY WORKS, RILEY STREET, CHELSEA, S.W.10


FLAxman 4577/8

Export Enguiries Invited



Improved filter units





with Ferroxcube pot cores

- 1 High performance combined with small size and light weight.
- 2 Designed and built to customers' individual requirements.
- 3 Long term stability, even under conditions of temperature variation.


High quality electrical filter units built around Ferroxcube cores can now be supplied to communications equipment designers' individual specifications. These filter units have significant advantages over comparable types designed without the use of Ferroxcube, particularly in the frequency range 300 c/s to 500 kc/s. For audio frequencies the use of Ferroxcube cores permits the winding of compact coils with very high inductances. This results in a considerable reduction in the size and cost of the associated condensers and hence of the filter unit as a whole. The high Q values obtained for a given volume, especially above 10 kc/s, enable sharp cut off characteristics and low pass-band losses to be achieved, while negligible stray flux facilitates the production of compact and mechanically robust filters. Electrical filter units are among a number of high quality components now being made available by Mullard. Full details of the complete series of components will be gladly supplied upon request.

Mullard



'Ticonal' permanent magnets Magnadur ceramic magnets Ferroxcube magnetic cores.

An essential reference book for ALL users of TRANSFORMERS & CHOKES



The full catalogue is available free to industrial concerns. An abridged edition is forwarded to private users.




GARDNERS RADIO LTD., Somerford, Christchurch, Hants. Tel. Christchurch 1024

-towards perfection-

LOWTHER FM Mk.II TUNER UNIT

EXCLUSIVE LOWTHER DESIGN AND BUILD



Lowther FM Mk.II Tuner £22. Plus £8.15.7d P.T.

Existing AM/FM tuner units can be modified for A.F.C. Apply for details.

Advanced circuit technique includes • tuned R.F. Pentode stage • separate oscillator valve • Pentode mixer • high gain I.F. stage • limiter stage • FOSTER-SELEY discriminator • Automatic frequency control valve • cathode follower output • 50 c.p.s. injection "check tune."

N.B.—Only Lowther offer all these features

No finer sound than that which is broadcast can be attained. Lowther gives you just this.


LOWTHER MANUFACTURING

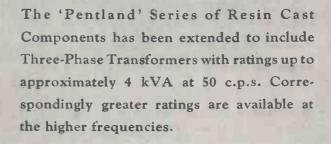
LOWTHER HOUSE, ST. MARKS RD., BROMLEY, KENT, ENGLAND.

Tel.: RAVensbourne 5225

FERRANTI

Three Phase Resin Cast Transformers





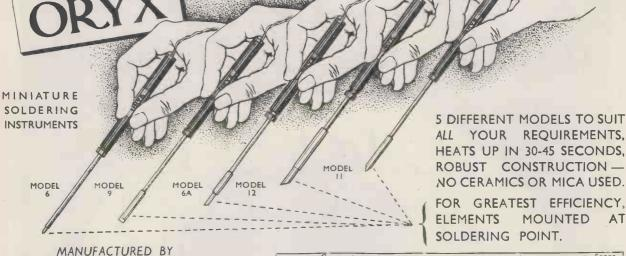


List ES/T/6a includes full details of the range

FERRANTI LTD · CREWE TOLL FERRY ROAD · EDINBURGH 5

London Office: KERN HOUSE, 36 KINGSWAY, W.C.2





ORYX ELECTRICAL LABORATORIES LTD.,
BRIGHTON

SOLE DISTRIBUTORS

ANTEX

3 TOWER HILL LONDON, E.C.3 Phone: ROYal 4439

SELLING BRISKLY IN MORE THAN 16 FOREIGN COUNTRIES—WHERE SUPERIOR QUALITY IS ALSO APPRECIATED

Model	Con- sumption	Voltage	Bit Diameter	Weight	Length	Price	Spare Bits
12	12 watts	6, 12, 24 or 50	3/16" (4.8 mm)	0,5 oz.	6‡"	25/-	2/-
11*	10 watts	6 only	5/32" (4 mm)	0.5 oz.	6"	35/-	7/6
9	8.3 watts	6, 12 & 24	5/32" (4 mm)	0.25 oz.	6"	25/-	1/8
6A	6 watts	6 only	3/32" (2.4 mm)	0.25 oz.	6"	25/-	1/8
6	6 watts	6 only	1/16" (1.6 mm)	0.25 oz.	6"	251-	fixed bit

Model II—Special High Temperature Model.

There's a wonderful future for you in ELECTRONICS

TRAIN WITH US

to meet the need for pioneers in this expanding field

Every day the demand for the expert in electronics grows. Radio, television, radar and the whole field of industrial automation are rapidly expanding and the trained specialist assures for himself a well-paid career in this quickly developing profession. Here is your opportunity to enter for

ONE-YEAR COURSE

in Modern Radio & TV Techniques

A full-time day course in the Principles and Practice of Radio and Television.

Next course commences May 22nd, 1956.

THREE-YEAR COURSE

in Telecommunication Engineering

(including opportunity for nine months' practical attachment in E.M.I. Laboratories and Workshops). Final qualification is the City and Guilds Full Technological Certificate.

Next course commences September 11th, 1956.

E.M.I. INSTITUTES

Dept. 127G, 10 Pembridge Square, London, W.2.

Telephone: BAYswater 5131/2

The College associated with a world-wide electronics industry, including "His Master's Voice," Marconiphone, Columbia, etc.



By Appointment to the Professional Engineer



CARBON RESISTORS

 $\frac{1}{4}$ w., $\frac{1}{2}$ w., $\frac{3}{4}$ w., 1w. and 2w. types available at 1%, 2% or 5% Resistance Tolerance.


Complete range fully R.C.S.C. Approved.

For full details please request High Stability Carbon Resistor Leaflet, HSC1/3.

Painton High Stability Carbon Resistors are now available with an improved coating protecting the carbon film, and the smaller sizes (Types 72 and 73) can be supplied as insulated Resistors.

PAINTON Northampton England

ATTENUATORS AND FADERS . STUD SWITCHES . TOGGLE SWITCHES . PUSH BUTTON SWITCHES FIXED AND ADJUSTABLE WIREWOUND RESISTORS HIGH STABILITY CARBON RESISTORS "METLOHM" STABILITY RESISTORS . WIREWOUND POTENTIOMETERS . MIDGET R.F. CHOKES KNOBS, DIALS & POINTERS . TERMINALS . PLUGS AND SOCKETS



REMOTE CONTROL of ELECTRONIC EQUIPMENT

- RADIO TUNING
- INSTRUMENT CONTROL
- COMPONENT COUPLING

Flexible Shafts give freedom in design because they can be run between any two parts and eliminate alignment problems.

> The S. S. White Company produce Remote Control Shafts to meet any requirement.

CO. OF GREAT BRITAIN LTD. MDUSTRIAL DIVISION

Britannia Works, 25-31 St. Pancras Way, London, N.W.1 Telephone: EUSton 5393

R.C.1

INSTRUMENT **CONTROL KNOBS**

AN UNEQUALLED SERVICE FOR MANUFACTURERS OF :--

> Oscilloscopes, Signal Generators, Tape Recorders, Monitors, Communication Receivers, Capacity Bridges, Amplifiers, Power Units and other equipment.

> All mouldings will accept 1" spindle and carry a high polish finish.

> Superb quality—competitive prices-very good delivery.

GET INTO TOUCH WITH US TO-DAY FOR FULL DETAILS AND PRICES.

UNCLES, BLISS & CO. LTD.,

NEW PARADE . CHERRY ORCHARD ROAD EAST CROYDON . SURREY Telephone: CROydon 3379, 6390, 6770



TYPE "A"

1§in. dia, x §in. deep. Large ribbed knob in walnut, ivory or black. 4 B.A. grub screw and locknut fixing.



TYPE " B"

1}in, dia. × §in. deep. Small ribbed knob in walnut, ivory or black. 4 B.A. grub screw and locknut free Matches type



TYPE 324

1in. dia. 'x fin. deep. Medium-sized fluted knob in black or white, Brass insert and one 4 B.A. grub screw for fixing.



TYPE X5
1\(\) in. dia. \times \(\) fin. fluted instrument knob with brass insert. Fixing: two 2 B.A. grub screws Black or cream. two

TYPE X9
1\(\) in. dia. \times \(\) im. deep.
Identical to Type
X5. Black or cream.

TYPE X7 op 11 in. dia. Base 11 in. dia. 1 in. deep.

1½ in, dia. ½ in, deep. Flanged instrument knob with pointer. Brass insert. Fixing: Two 2 B.A. grub screws. Bl'k or cream. TYPE XII
Top: 1½ in. dia. Base 2½ in. dia., ½ in. deep. Black or cream.

TYPE 5060

1lin. long, 1in. wide, in deep.
Useful pointer control knob in black with white nose ng. Fixing: marking. Fixing: grub screw and lock-

TYPE 327

1jin. long, jin. wide, in. deep.
Popular instrument
knob in black or ropular instrument knob in black or cream with suitable nose marking. Moulded with brass insert. Fixing: one 4 B.A. grub screw.

TYPE D.2265

lin. long, lin. wide lin. deep. Cream pointer knob with black nose marking. Positive fixing by means of one 4 B.A. grub screw. In black for quantity orders









'Araldite'

epoxy casting resins

epoxy

053

'Araldite'

epoxy resin adhesives

epoxy surface coating resins

'Araldite'

These versatile resins have a remarkable range of characteristics and uses. Tor porting and sealing electrical components.

* for porting and sealing electrical components. They are used * for bonding metals and ceramics. * for producing jigs, fixtures, patterns and tools. * for producing glass cloth laminates.

- * as protective coatings for metal surfaces. * as fillers for sheet metal work.

epoxy casting resins

'Araldite'

Araldite is a Registered Trade Mark

FULL DETAILS WILL BE SENT GLADLY ON REQUEST

Aero Research Limited

A Ciba Company

Duxford Cambridge. Telephone: Sawston 187

AP 264-141A

ng resins

O-88/F

O-88/U

OUS MICROPHONES

popular microphones by Ronette

Our O-88 series has been especially developed for use with magnetic recording equipment. These microphones are equally sensitive to sound reaching it from all directions. They are obtainable with different voltage/fre-

> Ask for leaflet Nr. 508 describing our patented cartridges.

quency response curves, to suit your special requirements.

Sole distributors for Gt. Britain:

TRIANON ELECTRIC Ltd. LONDON NW10 95, Cobbold Rd., Willesden

Telephone Willesden 2116

Megohm/Volt!

The UNIQUE Instrument— TRANS RANGER

O-88



- Very High Input resistance.
- Equipped with D.C. Transistor amplifier.
- No current drain instant readings.

This multi-range transistor voltmeter is the first instrument of its kind to measure true open circuit voltages in high resistance circuits—having a resistance of one megohm per volt. Independence from valve maintenance results in the instrument being immediately ready for operation, no warming-up period being necessary. Complete specification will be supplied on request.

BRITISH PHYSIC


Radlett, HERTS.

LABORATORIES

Tel.: RADLETT 5674/5/6.



Circuit covered by British Patent No. 710514



George-where art thou?

Sounds like a song of woe, old boy.

It is-I can't see you.

Don't worry, I'm not visible.

Working your wonders unseen?

Indeed, old boy-exactly like Parmeko-quietly, efficiently, unseen.

But why the disappearing act?

This my friend, achieves the symbol for a choke—and Parmeko, despite their addiction to transformers, do make very many, very fine chokes—Power Chokes, Filter Chokes, Swinging Chokes, Charging Chokes...

I get you, George—one could say, in fact, that you've been choked off.

I suppose it could be put that way, old man!

PARMEKO of LEICESTER

ONE OF A COMPREHENSIVE RANGE OF VERDIK PRODUCTS

THE



2 SPEED TAPE RECORDER

Employs the current Lane Tape Unit and latest amplifier techniques and is suitable for playing pre-recorded tapes at their best.

Verdik Sales Ltd., are manufacturers of high-grade magnetic recorders, amplifiers and associated equipment.

VERDIK SALES Ltd.

8 Rupert Court, Wardour St., London, W.1 'Phone: Gerrard 8266



THE LATEST
ADDITION
TO THE
RANGE OF

Hudson

RADIO-TELEPHONES

This new model has been designed to embody the most up-to-date specifications and embrace a wide variation in methods of use, thus. making it extremely suitable for every requirement. Note these features.

MODEL AM.102 RECEIVER
SENSITIVITY
1 microvolt gives 8 dB

signal to noise ratio.

MODEL AM.102

TRANSMITTER

amplitude modulated

OUTPUT
7 watts to 175 Mc/s

RECEIVER SELECTIVITY

60 dBs down. 50 Ke/s off tune.

- Dual vibrator system enabling operation from either 6 or 12 D.C. supply. Separate external power unit available for 220 A.C. mains operation.
- Operation on up to 6 close spaced channels.
- Suitable for 50 Kc. channel spacing up to 175 Mc/s.
- Built-in aerial for portable operation. Aerial socket available for normal vehicle or fixed station aerial.
- Can be operated direct or via extension control unit up to 50 feet away.
- Suitable for permanent boot-mounted vehicle installation or temporary emergency installation on passenger seat next to driver.
- Fitted with protective plastic shock absorber strips to protect car upholstery when used for emergency installations.
- Hermetically sealed changeover relay and 60 watt doublecontact vibrator for maximum reliability.
 Supplied to Electricity Authorities and Home Office.

HUDSON ELECTRONIC DEVICES LTD.

KNIGHT'S HILL SQUARE, WEST NORWOOD, LONDOM, S.E.27. GIPsy Hill 2384.





Both for studio and outside broadcasting of television programmes Marconi equipment is required at every stage of production and transmission. Cameras, Picture and Waveform Monitors, Vision Mixers, Telecine Equipment where film sequences are included, Microwave Links, Transmitters and Aerial must all be matched as components of a completely integrated system with a designed performance. The long experience and advanced technical knowledge of the Company's Broadcasting Division are at the disposal of all who are responsible for television, throughout the world.

Mk. III Camera for 4½" or 3" image orthicon tube. It combines technical excellence with optimum operating facilities. On the right is a typical Marconi
Television Aerial array.

Marconi Television Equipment is installed in every one of the B.B.C.'s Television stations and has been supplied to countries in North and South America, Europe and Asia. Compatible colour television was first demonstrated in Britain by Marconi's.



Lifeline of communication

MARCONI

Complete Broadcasting and Television Systems


MARCONI'S WIRELESS TELEGRAPH CO. LTD., CHELMSFORD, ESSEX

Partners in progress with the 'ENGLISH ELECTRIC' Company Limited

COMP

8 CAMDEN HIGH STREET, LONDON, N.W.I. Tel: Eus 7844 (near Mornington Crescent Underground)

F M TUNER



An extremely sensitive 5-valve tuner with internal power supply for AC Mains 200/250 volts. 2 position switch for Gram and F.M. (tuner switched off in Gram position).

Permeability tuned and temperature compensated against drift.


Geared drive with illuminated calibrated dial Valve Ilne-up: ECC85 twin triode as grounded grid RF stage and mixer. 6BJ6 l.F. amplifier 6BJ6 limiter 6AL5 ratio detector 6V4 rectifier. Your existing radio or amplifier converted to FM in a few minutes.

Price £13 15 0 Complete

(including Tax)

Carriage and Packing 7/6 extra.

EMPRESS 9 VALVE AM/FM RADIOGRAM CHASSIS



Push Pull Output. Negative Feedback. Magic Eye Tuning. Large Interleaved Output Transformer. Permeability Tuned F.M. Section. Geared Tuning Drive. Ferrite Rod Aerial for MW and LW. 300 ohms Folded Dipole for F.M.

LW-MW-SW-FM-GRAM. Latest B.V.A. Sub Miniature Valves.

DIMENSIONS: Length 15in. Height 8in. Depth 71in.

Large Illuminated Glass Dial 15in. x 8in. Amazing Sensitivity on all Bands. Minimum Radiation on F.M. Sockets for Pick-up and Extension Speaker. Complete with Knobs.

PRICE, including Tax, £27 6 0 Carriage and Packing 7/6 extra. Trade enquiries Invited for Tuners and Chassis. Dept. 4c.

M. R. SUPPLIES Ltd.

(Established 1935)

Largest stockists of F.H.P. GEARED MOTORS—full details in our List GM/355, copy on request. Production and Research managers please note. The following special offers, all new and perfect makerial, are for limmediate delivery. Prices nett.

all new and perfect material, are for immediate delivery. Prices nett.

DRAYTON RQ. GEARED MOTORS. 250/250 v. 50 c. 1 ph. Capacitor/Induction, final speed 10 r.p.m., double-ended shaft, brand new, £51/176 (despatch 2/6).

ONE-EIGHTH H.P. MOTORS (E.E. Co.). 230/250 v. 50 c. 1 ph., ball bearings, Cap/Ind., 2,800 r.p.m., new £51/15/- (des. 7/6). Also ONE-HALF H.P. MOTORS (Newman) 230/250 v. 50 c. 1 ph., ball bearings, Cap/Ind., 1,425 r.p.m., new, £61/15/- (des. 7/6).

Also UNIVERSAL, 1/15/th H.P. 200/250 v. AC/DO. open type, ball bearings, size 44in. by 44in. by 21n. Handy units for Drills, Small Grindstones, Cine Projectors, Mixers. Stirrers, etc., new, 37/6 (des. 2/-). Also COMPLETE SEWING MACHINE MOTOR OUTFITS, really high quality job and the last at this low price. 200/250 v. AC/DC., fitted suppressors, including motor with fixing bracket, foot control, needle light with switch, belt. etc., with instructions for fixing to any machine, £6/15/- (des. 2/6). Also CRO/DON F.H.P. MOTOR; 3,20/250 v. AC/, cap/Ind. Ball bearing, suitable for vertical or horizontal use for stirrers, fans, etc., 1,400 r.p.m. very quiet running. Body 5in. dis. by 5in., shaft 1/in. proj., 49/6 (des. 2/).

We can fill a large variety of SMALL MOTOR requirements from stock. Als THEERMOSTATS. We now offer the latest and most useful Klett model with range adjustable from 35 to 90 deg. F, with close differential of 2 deg. Capaclty 15 amps. A. C. (250 v.). Fitted enson indicator and hanging lug, in smart lvory plastic housing 44/in. by 21n. Undoubtedly the best for rooms, laboratories, greenhouse, etc., 47/6 (des. 2/).

A.C. (250 v.). Fitted neon indicator and hanging lug, in smart foory plastic housing 44in. by 210. by 2in. Undoubtedly the best for rooms, laboratories, greenhouse, etc., 4716 (des. 1/3).

LONDEX RELAYS. Very special limited offer. Type LF, 230 v. A.C. coil; 2-pole make, 6-amp, switching (Ex-Govt. new), 22/6 (des. 1/-). Also Londex ML, miniature type, 230 v. A.C. coil; 2-pole co. 6 amps., 27/6.

SYNOHRONOUS TIME SWITCHES, 200/230 v. 50 cycles. Brand new Sangamo-Weston, in compact black plastic housing sin. dia. by 34in. deep, providing up to three on-off operations per 34 hours. with day-omitting device (use optional), capacity 20 amps. A.O. (250 v.), ES/S/6 (des. 2/-). Also Smith's "Relyon' 200/250 v. 50 c. (synchronous) Controlling TWO direuits, each with up to 2 on-off operations per 34-hours, each 20-amps. capacity, in dis-cast housing 64 by 44 by 3in., 28/18/6 (des. 2) v. 50 c. (synchronous) Controlling TWO direuits, each with up to 2 on-off operations per 34-hours, each 20-amps. capacity, in dis-cast housing 64 by 44 by 3in., 28/18/6 (des. 2) v. 50 c. with spindles for hours, mulutes and seconds bands. In plastic dust cover 34 in. dis., Ch. deep, with flex, ready for use, 27/6 (des. 1/-). Set of three Hands, in good style, for 5/7in. dial, 2/-. (We have soid over 20,000 of theset, O.P.O. type, brand new. Hig. square by 4in. long. Counting up to 9390. Resistance 2,300 ohms, 15/6 (des. 94). Also DUAL two separatory compacts of the counters each counting up to 9390 at high speed. In cylinderical housing 34/in dis. by 5in. deep, suitable for panel mount. Brand new, well packed, 37/6 (des. 2/6).

EXTRACTOR FANS. Very well made units much below normal price. 20/230 v. A.O., induction motor—no interference. With mounting frame and back grille, ready for easy mount. Sin. impeller (12,000 c.t/hr.), £5/5/1. Ioin. Impeller (15,600 c.t/hr.), £5/12/6 (des. etc., 1/2).

We carry stocks of B.P.L. Measuring Instruments, Stuart Centrifugal Pumps, Philips Variable Transformers.

M. R. SUPPLIES, Ltd., 68, New Oxford St., London, W.C.1 Telephone: MUSeum 2958

Transformers Transformers Transformers

OUALITY-RELIABILITY

For the Mullard Amplifier. For the Osram 912 Amplifier. For the Williamson Amplifier. C.R. Tube Isolation Transformers. Instrument Transformers, and all popular types.

FROM

Ellison Transformers LIMITED

62, BRIDGE ST. NORTHAMPTON AND ALL LEADING COMPONENT DEALERS

ESSENTIAL for the alignment of VHF/FM Broadcast Receivers



Model 1324 Receiver Alignment Generator

With the forthcoming nation-wide extension of VHF/FM transmissions by the B.B.C. and the tremendous interest already shown in them by the public, every service engineer will find the FM Receiver Alignment Generator an essential part of his equipment.

Used in conjunction with a Cathode Ray Oscillograph, all alignment procedures, including examination of the discriminator curve may be carried out with Model 1324 which covers the complete FM broadcast band from 87.5 Mc/s to 100 Mc/s and has provision for testing the intermediate frequency of 10.7 Mc/s generally employed.

Send for leaflet CL 125 giving the full specification.

COSSOR INSTRUMENTS LIMITED

Dept. 1) COSSOR HOUSE - HIGHBURY GROVE - LONDON - N.5

TELEPHONE: CANonbury 1234 (33 lines)
TELEGRAMS: COSSOR, NORPHONE, LONDON
CABLES: COSSOR, LONDON

CI.78



GILSON TRANSFORMERS

MULLARD 5-10 AMPLIFIER

Mains Transformer WO825	£3	0	0
Output Transformer 696A/8K	£2	7	6
Output Transformer 696B/6K	£2		6
Distributed load Output WO710/8K	£2	12	6

OSRAM 912 AMPLIFIER

Mains Transformer WO741B Output Transformer WO710 Choke 10Hy, 150 mA.	£3 £2 £1	12	0 6 0

NEWEST ACOS

HI-G HEADS



HGP.39 HGP.45	Std. or L.	P. for G.P.20 arm P. for Garrard RC75	. 44/4

HGP.55						
Blarn	1		ale			 45/-
GP.59 Tu	rnov	erP	ick-up	cartrids	ge	 41/3

IN STOCK

(See catalogue for details)

ARMSTRONG FC.48 8 valve 8 watts radiogram chassis. ARMSTRONG F.M. Tuner. CHAPMAN F.M. Tuner. LOWTHER F.M. Tuner. SOUND SALES F.M. Tuner. LEAK F.M. Tuner. ACOUSTICAL F.M. Tuner. RCA AMPLIFIER and, of course, LEAK and QUAD amplifiers,

"Q-MAX" CHASSIS CUTTERS

STILL the easiest and quickest way of cutting holes in SHEET METAL.





Patent No. 619178



" Q-MAX " MODELG.D.O.I.A GRIP DIP OSCILLATOR

is an idealinstrument for the determina-tion of tuned circuit resonant frequency, tuning transmitters without application of power, for the determination of coil

HI-STAB RESISTORS

Full range of WELWYN & LAB. Close toler-ance in stock.

HIRE PURCHASE AVAILABLE OVER £10.


25, HIGH HOLBORN, LONDON, W.C.I

Tel.: HOLborn 6231

HAVE YOU HAD OUR ENLARGED AND FULLY ILLUSTRATED CATALOGUE? 61. Post

POST OFFICE TYPE

3,000 and 600 relays to specification



- Specialists in tropical and Services jungle finish
- GUARANTEED TO FULL A.I.D. & I.E.M.E. STANDARDS PROMPT DELIVERIES, PROTOTYPES 7 TO 10 DAYS

Manufacturers to H.M. Govt, Depts. and leading Contractors

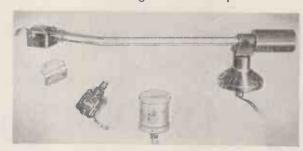
L. E. SIMMONDS LTD. S BYRON ROAD, HARROW, MIDDX Telephone: Harrow 2524 0315

Now available

with our Equipments

The

Moving Coil Pickup



- Separate heads for L.P. and 78 r.p.m. records.
- The Ortofon arm with ball-bearing mounting and special quick-locking ring.
- Suitable matching transformer for use with our pre-amplifiers.

 Type 384 with triple mu-metal screen for hum rejection and a copper screen against stray R.F.

Demonstrations: London area:

Messrs. B-K Partners Ltd., The Classic Electrical Co. Ltd.

NEW-special PFA PRE-AMPLIFIER for use with the above, now available. GOODSELL LIMITED, 40, Gardner St., Brighton, 1

Telephone: 26735



but there is no substitute for QUALITY

There are many makeshift methods of reproducing music, and if you are satisfied with inferior results, some of them may please you. But if, like most people, you want really faithful reproduction—reproduction which is indistinguishable from the original—you must use real high fidelity equipment. If you want to be certain that your equipment will produce the results you want, come to Classic for it.

Here at Croydon we have the widest possible selection of first-class equipment, and unusual facilities for comparative testing and demonstration. So that even if you can't pay us a personal visit, you can be sure of unbiased and expert advice and service. This is especially valuable to our overseas customers, whose numbers are increasing rapidly. Our 24-page 2-colour catalogue for 1956 will be available in January. Write for your free copy.

For the finest Quality in HI-FI, FM or TR, call, write or telephone

GLASSIC

ELECTRICAL CO. LTD.

THE QUALITY SPECIALISTS

352-364 LOWER ADDISCOMBE ROAD, CROYDON, SURREY

Telephone: ADDiscombe 6061/2

Keflectograph THE

RR SERIES 100

A high quality Record/Reproducer utilizing separate record, and a transistor playback amplifier with full monitoring facilities during recording.

The transistor head amplifier and equalizing stages of the playback unit permit an extremely low hum level, while the playback quality from this amplifier is of the highest order.

The RR series 100 Recorder is also available with a double-track stacked head and twin playback amplifier for the reproduction of Stereosonic tape records.

For full information on the Reflectograph Range write to the Manufacturers

LTD DARLINGTON (ELECTRONICS) RUDMAN

Wednesfield, Staffs. Tel: Wolverhampton 31704

For use overseas, or for continuous operation at

high ambient temperatures,

preamplifier unit. Frequency response 45-11000 cycles + 3dB 30-12000 cycles-6dB. Signal

to Noise Ratio-48dB (unweighed). Output Voltage 300 mV. Pre-set Bass and

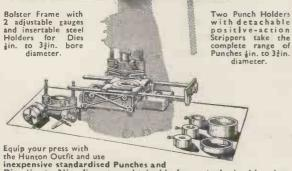
Treble Controls.

this instrument is now available with a high quality three-valve

JW-Ad

REDUCE YOUR PRESS TOOL COSTS

THE HUNTON UNIVERSAL BOLSTER OUTFIT FOR SHEET METAL PIERCING AND BLANKING ON FLY PRESSES



Dies fin. to 3fin. diameter, obtainable from stock-in fin. sizes when required.

Standardised Tools also available at short notice for Square, Oblong and other shapes, Louvre Forming (up to 8in. long), Corner Notching, Corner Radiusing, Angle Iron Notching and Piercing, etc.

Get the Outfit now-Buy Punches, Dies and Tools as you need them

Descriptive brochure and price list W.B. on request,

HUNTON LIMITED

Phoenix Works, 114-116, Euston Road, London, N.W.1 Telephone: EUSton 1477-8-9 Telegrams: Untonexh, London



S. G. Brown provide Headphones and as-sociated equipment for all known purposes. Brochure W' sent on request.

These Headphones are extremely light in weight—only $3\frac{1}{2}$ ounces. They can be worn for long periods without the slightest discomfort. They do not disarrange the hair and are designed to ensure long and reliable service.

SHAKESPEARE STREET, WATFORD, HERTS.
Telephone: Watford 7241

The new 4" EMITRON Oscilloscope

with

POST - DEFLECTION ACCELERATION

4 EPI





ERFECT COMPANION

MOISSP

TRANSCRIPTION MOTOR

We introduce the Super Lightweight Pickup Mark 11. No other pickup has all these outstanding features:

- Frequency range 20 cycles to 20,000 cycles at 331 r.p.m.
- 4 grams downward pressure. Total armature mass 4 milligrams suspended on nylon.
- Armature retracts into head if accidentally dropped. The armature system is easily replaceable at home.
- 100% screening of coil by magnet to minimise hum.
- No needle talk from surface to record.

 Voltage output 15 m.V. from L.P. disc.

 Immediately replaceable with the Connoisseur Mark I head.

Price: Pickup and head, Diamond armature, £8/15/-, plus P.T. £3/14/10. Head only, £6/12/-, plus P.T. £2/16/5. Replaceable Armature System, £4/10/-, plus P.T. £1/18/6. Pickup and head, Sapphire armature £5/13/-, plus P.T. £2/8/4. Head only £3/10/-, plus P.T. £1/9/11. Replaceable Armature System £1/4/-, plus P.T. 10/4.



Gramophone fans all over the world use the "Connoisseur" Variable 3-speed Gramophone Motor, 12in. turntable, virtually vibrationless with mechanical speed change (not braking action) gives finest reproduction.

Price: £20. plus P.T. £8.11.0.

A. R. SUGDEN & CO. (ENGINEERS) LTD.

OVERSEAS AGENTS:

SOUTH AFRICA: W. L. Proctor (Pty.) Ltd., 63, Strand Street, Cape Town. CANADA: The Astral Electric Co. Ltd., 44, Danforth Road, Toronto 13, Ontario. NEW ZEALAND: Turnbull & Jones Ltd., Head Office, 12/14, Courtenay Place, Wellington. HONG KONG: The Radio People Ltd., 31, Nathan Road, Hong Kong.

WELL GREEN LANE, BRIGHOUSE, YORKSHIRE. Phone: Halifax 69169. Grams: Connoiseur Brighouse.

MAIN DISTRIBUTORS:

AUSTRALIA: British Merchandising Pty. Ltd., 183, Pitt Street, Sydney, and J. H. Magrath (Pty.) Ltd., 208, Little Londsdale Street, Melbourne. EAST AFRICA: International Aeradio (East Africa) Ltd., P.O. Box 3133, Nairobi. MALAYA: Eastland Trading Co., 1, Prince Street, Singapore.



Instruments manufactured in Moving Coil and rectifier types to B.S. 89-1954.



SMALL PANEL INSTRUMENTS



2in., $2\frac{1}{2}$ in. and $3\frac{1}{2}$ in. enclosed in cases of black moulded insulating material and provided with scales printed in black on matt white enamelled metal dials.

Available as Ammeters, Voltmeters. Milliammeters and Microammeters.

MANUFACTURED BY

THE WEIR ELECTRICAL INSTRUMENT CO. LTD. BRADFORD-ON-AVON WILTSHIRE TELEPHONE 1378



CONVERTERS

for changing low voltage DC to a higher voltage DCproviding anode supply to amplifiers, radio transmitters, etc. Prices from £7.6.0.

accepted

as the

standard

. . by Leading Manufacturers, the Trade and the Aircraft Industry.

DC-AC CONVERTERS

for use with

ELECTRIC GRAMOPHONES · RADIOS RADIOGRAMS · AUTOCHANGE RADIOGRAMS . TELEVISION TAPE RECORDERS . TV from **Country House Lighting Plants (price** according to instrument).

> Prices: From £8. 16. 0—for small motors—or from £11.16.6—for radiomotors—or from £11.16.6—for grams (including 3-speed types).

Inputs: 6, 12, 24, 32, 50, 110 or 200/250v D.C.

Outputs: 110v. or 230v. 50 or 60 c/s. 30w. to 300w.

Units complete & ready for use.

Write for descriptive folder W.W.

Specialists in Converters since 1937 NEW CHAPEL RD., HIGH ST., FELTHAM, MIDDX.

Service Dept: 57 Fortess Road, N.W.5.

Tel: FELTHAM 4242
GULliver 5165 & 7202 Overseas enquiries to nearest E.M.I. Organisation Depot.

for

Band III Convertors

use


SenTerCel

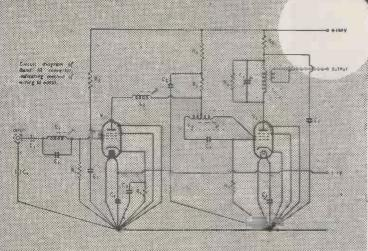
selenium rectifiers

as recommended in the "Wireless World" (May 1954 issue)

From a range of miniature rectifiers designed for domestic Radio and Television receivers, types RM 0 and RM 1 are recommended for use in T.V. Band III Converters.

It may be covenient to use type DRM1; an assembly of two RM1 rectifiers on a spindle and bracket.







Send for Brochure F/SRT.9

TYPE	RM0	RMI	
Maximum ambient temperature Maximum output current (mean) Maximum input voltage (r.m.s.) Maximum peak inverse voltage Max, instantaneous peak current Weight	35°C 55°C 30mA 15mA 125V 350V Unlimited 0.82 oz.	35°C 55°C 60mA 30mA 125V 350V Unlimited 1 oz.	



Standard Telephones and Cables Limited

(Registered Office: Connaught House, Aldwych, W.C.2)

RECTIFIER DIVISION: Edinburgh Way, Harlow, Essex.

Telephone: Harlow 26811 Telegrams: Sentercel, Harlow, Essex



TRARE

MAGNETIC RECORDING

TAPE

GIVES ALL for that little extra...

professional use 1,200 ft. on plastic spool 600 ft. on plastic spool 300 ft. on plastic spool 150 ft. miniature tape for postal recordings Special tapes for GRUNDIG TK.9, TK.819 and STENORETTE and The New Thin Long Playing Tape on

1,000 metre for

... because it possesses ALL the qualities essential to a product that is outstanding in its field.

This PVC based recording tape is naturally a little more expensive than some other makes . . . but the initial cost is more than offset by its performance and extra-long life.

F. A. HUGHES & CO. LTD

DEVONSHIRE HOUSE · PICCADILLY · LONDON · W1

Telephone: Mayfair 8867

Trade only supplied

the same spool, giving 50% more tape.



Quartz Crystals of any shape and size cut and ground precisely to specification and coated, If required, with Gold, Silver or Aluminium, etc.

ROOKES

Suppliers to Ministry of Supply, Home Office, B.B.C., etc. 181/3 TRAFALGAR ROAD, GREENWICH, LONDON, S.E.10 Phone: Greenwich 1828 Grams: Xtals, Green, London. Cables: Xtals, London Introducing The New Spotlight **SOLDERING GUN**



SHORT TECHNICAL DATA

Cable Length 6 feet	Heating Time Effective Area Weight	ion	
---------------------	--	-----	--

THE

Price 72/6

IS AVAILABLE AS BEFORE

One Year's Guarantee

Sole Distributors

S. KEMPNER LTD.

29, Paddington Street. LONDON, W.I

Phone HUNTER 0755




Introducing the \J "Super 90"

A New TANGENTIAL Pick-up Arm using new Friction Free Spherical Type Bearings. Sliding counterweights combined with Adjustable Pedestal give complete FINGER TOUCH Adaptability. Equipment complete with 2 plug-in shells 11 gns., plus Pur. Tax 92/5d. Ask your dealer for details.

WEYRAD

A COMBINED AM/FM RECEIVER ENABLES YOU TO ENJOY THE HIGH QUALITY OF B.B.C. TRANSMISSIONS ON V.H.F. WHILE RETAINING FACILITIES FOR THE RECEPTION OF MEDIUM AND LONG-WAVE BROADCASTS.



COMBINED AM/FM COIL PACK-TYPE B.60.

Completely assembled with four-position switch, valve holders, screens and all associated components. Designed for use with valves types 6AM6 (R.F. amplifier on FM only) and 6BE6 (frequency changer AM and FM).

Dimensions—width $3\frac{1}{4}$ in., length $4\frac{1}{2}$ in. (plus switch spindle). Overall Depth $4\frac{1}{2}$ in.

PRICE 71/9 plus 28/- P.T.

TUNING CONDENSER

The B.60 is designed for use with a special 2-gang condenser having separate sections mounted on a common rotor shaft. The low capacity sections are selected by the switch for FM tuning.

PRICE 22/-.

TUNING SCALE TYPE TS60.

Printed on glass in 3 colours. Calibrated with station names on L.W. and M.W. Frequency calibration only on FM band. Size 9in. x 43 in. Pointer travel 7in. horizontally. PRICE 5/8.

COMBINED AM/FM I.F. TRANSFORMERS AND RATIO DETECTORS.

I.F. type P21/I, price 12/6. R.D. type P21/2, price 14/2.

THESE COMPONENTS CAN BE ALIGNED WITH VERY SIMPLE TEST EQUIPMENT, CIRCUIT DIAGRAMS AND ALIGNMENT INSTRUCTIONS SUPPLIED.

WEYMOUTH RADIO MFG. CO., LTD., CRESCENT STREET, WEYMOUTH, DORSET

NEW!

PROFESSIONAL TAPE

RECORDER

- * 3 heads
- ★ 2 speeds
- * B.B.C.—type Programme
- ★ C.C.I.R. Recording Standards
- * Moderately Priced

To be released shortly — write now to receive details as soon as they are available.

ARIEL SOUND LTD.

57 Lancaster Mews, London, W.2.

Tel.: PADdington 5092

WORLD FAMOUS
ELECTROLYTIC CONDENSERS

We can supply the complete range of: Subminiature Minilyt Mico and Panclimatic Condensers.

Your enquiries are invited.

Technical specification and catalogues on demand.




(Sole Agents for Great Britain)


TRIANON ELECTRIC LTD. 95, COBBOLD ROAD.

WILLESDEN , LONDON, N.W.10 TELEPHONE: WILLESDEN 2116

Serves
a dozen
different
ways



- 2. Production Testing
- 3. General Electronics
- 4. AC/DC Voltage Measurement
- 5. Arc Welding Research
- 6. Electro-Medical Research
- 7. Engineering Training Schools
- 8. Television Servicing
- 9. Dealer Servicing
- 10. "Services" Workshop Testing
- 11. Radio Servicing
- 12. Technical Colleges



NEW MINIATURE MEASURING

OSCILLOSCOPE

TYPE W.M.1.

Price £49



E.M.I. ELECTRONICS LTD

HAYES MIDDLESEX ENGLAND TELEPHONE SOUTHALL 2468 (Ext. 655, 857, 1013 & 858)

Ultrasonic Power

for Industry

Simple in operation and robustly built, Mullard Ultrasonic Generators can be employed with confidence in those industrial processes where a continuous source of ultrasonic power is required. Write for full details of the new generators announced below and other Mullard ultrasonic equipment.

NEW LOW FREQUENCY GENERATOR E.7696 Output Frequency: from 10 to 30 kc/s. Output Power: variable up to 2 kW. Output Impedance: 50Ω with 25Ω tap. Polarising Supply: 10 amps, 3 to 12 volts. NEW HIGH FREQUENCY GENERATOR - L.187 Output Frequency: from 650 to 1,150 kc/s. Output Power: variable up to 2 kW. Output Impedance: 2 to 80Ω .



SPECIALISED ELECTRONIC EQUIPMENT



MULLARD LIMITED . Equipment Division . CENTURY HOUSE . SHAFTESBURY AVE. . W.C.2



WALMORE ELECTRONICS LIMITED

PHOENIX HOUSE, 19/23 OXFORD STREET, LONDON, W.I.

Telephone: GERrard 0522

Cables: Valvexpor

EXPORTERS OF RADIO, TELEVISION AND INDUSTRIAL TUBES, HAVE PLEASURE IN INTRODUCING THEIR BRAND



AND INVITE ENQUIRIES FROM BUYING AND CONFIRMING HOUSES EXCLUSIVELY FOR EXPORT

We wish to advise our many friends in the trade that we are unable to supply the home market and that all previous lists and quotations must be considered cancelled.



STL

Transformers incorporating "C" cores or conventional

construction

STL TRANSFORMERS

based on sound design and are manufactured to the highest standards called for in the electronic and communication fields. Consult us for your next transformer requirements.

STEWART TRANSFORMERS Ltd.

75, KILBURN LANE, LONDON, W.10 · LADbroke 2296;7

PRECISION Stight Fidelity 4 SPEED TRANSCRIPTION UNITS



OTHER MAIN FEATURES

Speed continuously variable from above 78 r.p.m. to below 16 r.p.m. Pre-set adjustable "click-in" positions for 78, 45, 33\frac{1}{3} and 16 r.p.m.

These features are invaluable for:

Playing old celebrity discs requiring speeds above 78 r.p.m.

Tuning record pitch to a musical instrument. Correcting for mains frequency variations.

- Accurately balanced heavy precision made turntable eliminates Wow and Flutter.
- Unique VERTICAL EDGE-DRIVE PULLEY principle eliminates Rumble.
- Less than 1% change in speed for up to 13% change in Line Voltage.
- Large resilient 4-pole constant velocity motor.
- External adjustment provided for precision diecast arm with plug-in shell. Fitted as standard on models GL50-3, GL50-4 and GL56 with the superb Goldring Variable Reluctance Cartridge No. 500.

Diamond Styli now available at £3/15/0. P.T. £1/4/6.

Type GL50-4 Four speed. Price **£15′15′0** 110-250 volts, 50 cycle. P.T. £5/2/7

Type GL55 Four speed. Price 110-250 volts, 50 cycle ess pick-up and arm.

£12/12/0 P.T. £4/1/11

Type GL50-3 Three speed. Price £15/15/0 100-250 volts, 40-60 cycles. P.T. £5/2/7
The above are not fitted with groove location device.

Type GL56 Four Speed. Price 110-250 volts, 50 cycle with pick-up arm and cartridge number 500.

Price £16′16′0
h pickn pickn p.T. £5/9/2

e. The above have groove location device.

Sole Concessionaires for Great Britain and the British Commonwea'th.

GOLDRING Manufacturing Company (Great Britain) LTD.
486/488, HIGH ROAD, LEYTONSTONE, LONDON, E.II. LEYtonstone 1252 & 1081

OHMS? RATING? TOLERANCE?

.... it's easy with Continuous Storage Units



Thousands of LAB Continuous Storage Units are daily solving the problem of control and storage of the great range of resistors. Compact, and capable of storing up to 720 separate resistors, LABpak make selection positive, simple and speedy. Now that Ceramicaps, Histabs and Wirewound resistors have been added to the carded range, the usefulness of LABpak storage units is enhanced.

FREE with any purchase of the LABpak range, these units are the complete answer to the storage problems of small production units, laboratories, etc.

MAKE UP YOUR ORDER TODAY — DELIVERY EX-STOCK

All LABpak resistors are carded in ohmic value, rating and tolerance, colour indexed and tabbed for easy selection.

The LAB Continuous Storage Units are available from your normal source of supply, but more detailed information and literature can be obtained from:

THE RADIO RESISTOR CO. LTD.

50 ABBEY GARDENS LONDON N.W.8 Telephone: Maids Vale 5522

SMITH'S FOR TECHNICAL BOOKS



Books on radio theory, practice and maintenance for the

beginner and books on new developments in circuit design, new components, methods of application, and the established text books

can be obtained through your local Smith's shop or bookstall. Books not in stockat the branch can be quickly obtained from Head Office.

Your stationery and printed matter can also be supplied librough our local branch.

W. H. SMITH & SON

FOR BOOKS ON ELECTRONICS

Head Office: STRAND HOUSE, LONDON, W.C.2

IF YOU LIVE IN THE NORTH

L.H.F. of MANCHESTER can supply from STOCK all your QUALITY AUDIO EQUIPMENT requirements:—

AMPLIFIERS:—every leading make including the new

R.C.A. HIGH FIDELITY

a truly magnificent piece of audio engineering.

LOUDSPEAKERS:—All the Wharfedale range; Pamphonic; Tannoy; the Goodmans range; Barker; etc., etc.


GRAM MOTORS:—all types, including the Lenco, and the Garrard RC90.

And ancillary items such as $\rm AM/FM$ Tuner Units, Radiogram chassis, Cabinets, Tape Recorders & Microphones.

FINEST DEMONSTRATION FACILITIES IN THE PROVINCES
HIRE PURCHASE AND CREDIT TERMS

LANCASTER HI-FIDELITY CO. (ARDWICK 5762) 144 OXFORD ROAD, MANCHESTER 13

Bus route: 41 or 42 (ask for Roxy Cinema). If coming by car drive towards the University.



A.T.E. Telegraph Equipment

TELEGRAPH DISTORTION MEASURING SETS

This equipment is available either in portable form or arranged for standard width rack mounting. There are two units each 18½" x 11½", both mains driven. Either may be used independently for certain tests or both may be used in combination to cover a comprehensive series of tests. These tests, which need not interfere with normal transmission, cover transmission and reception. The transmitting urit can send perfect or distorted signals at any speed from 20 to 80 bauds. It can generate reversals and character repetitions and incorporates a 100 character test message sender. An additional feature of this unit is its use as a relay tester.

An additional feature of this unit is its use as a relay tester.


The receiver unit indicates the distortion on a working circuit without interrupting the service. Each element of a start-stop signal appears separately on the CRT which produces a spiral time base display, suitable for operation at speeds from 20 to 80 bauds.

REGENERATIVE REPEATER

A mains operated, start-stop, five unit code equipment. Designed for use in both radio and line teleprinter circuits to regenerate and correct distorted signals, it also arranges for the automatic insertion of correct length stop-elements and the rejection of spurious signals.




Designed to work in conjunction with conventional receivers for the reception in dual diversity, of wide or narrow band frequency-shift and on/off, or reversed on/off, hand or automatic radio telegraph and teleprinter signals. Up to 85 db of rapid variation in input signal level can be accepted with frequency-shift working, and up to 35 db with on/off or reversed on/off, working. Keying speeds up to 200 bauds can normally be handled—this range can be extended if required. This versatile receiver is also suitable for use with the new 50 c/s Pilot Carrier frequency shift system.



Details of these and other telegraph equipments will gladly be sent on request.





AUTOMATIC TELEPHONE & ELECTRIC COMPANY LTD.

(RADIO & TRANSMISSION DIVISION) Strowger House, Arundel Street, London, W.C.2.

Telephone: TEMple Bar 9262. Telegrams: Strowgerex London. Strowger Works, Liverpool 7.

THE CENTRE FOR QUALITY EQUIPMENT

TAPE-RECORDING EQUIPMENT ★ AMPLIFIERS ★ LOUDSPEAKERS ★ PICK-UPS ★ MOTORS ★ TUNERS

SUNDRIES	STEEL METER CASES WITH ALUMINIUM PANEL SLOPING FRONT
0-30 M.A. Meter 7/6	4in.×4in.×4in. 8/6 5in.×5in.×8in. 13/6
813 Valve Bases (new) 10/-	6in.×6in,×12in. 22/6
40 H. 50 mA. Woden	SMALL STEEL TEST METER CASES WITH ALU- MINIUM PANEL
Chokes 12/6	4in. × 4in. × 2in. 6/- 6in. × 4in. × 3in. 8/-
-K Colvern Preset Wire-	8in, x 6in, x 3in. 10/- 10in, x 6in, x 2iin. 12/-
wound Potentiometers, 6	STANDARD STEEL CASES WITH ALUMINIUM
for 9/-	PANEL
2K Colvern 15-watt Pre-	10in.×7in.×7in. 22/6 16in.×9in.×8in. 45/- 12in.×7in.×7in. 28/- 14in.×7in.×7in. 32/6 19in.×1iin.×10in. 58/-
cision Potentiometers 8/6	14ln.×7ln.×7in. 32/6 14ln.×9in.×8in. 41/6
E.M.I. 100-1 Microphone	18 S.W.G. ALUMINIUM CHASSIS 8in.×6in.×2iin. 7/6 14in.×5in.×2iin. 9/6
Transformer, heavy screen 7/6	10in. × 6in. × 24in. 8/3 14in. × 8in. × 24in. 10/6 12in. × 6in. × 24in. 8/6 14in. × 10in. × 24in. 11/-
PEN46, New and boxed 8/6	12in. ×8in. ×2jin. 9/6 17in. ×10in. ×2jin. 12/6
	18 S.W.G. STEEL CHASSIS
866A. New and boxed 10/-	14in.×8in.×2½in. 9/8 14in.×10in.×2½in.10/3 17in.×10in.×3in. 12/6
HVR2A. New and-boxed	FULLY DRILLED CHASSIS FOR WILLIAMSON AMPLIFIER 27/6
ELLISON MAINS	G.E.C. OSRAM 912 AMPLIFIER DRILLED
TRANSFORMERS	CHASSIS 21/-
TELETRON COILS	G.E.C. OSRAM 912 FRONT PANEL 14/6 "PANL" CRACKLE PAINT, BLACK, per tin. 3/-
	ilable on orders for £10 or more,
• Promptest possible	e delivery to any part of the world.

Expert advice without bias or obligation.

Guaranteed satisfaction and a fair deal at all times.

	FOR HIGH-FIDELITY ENTHUSIASTS		
	FUR HIGH-FIDELITY ENTHUSIASIS		
6	• AMPLIFIERS		
7-	Tele-Radio Williamson, kit Tele-Radio Williamson, assembled, tested Tele-Radio P.A.I. Pre-amp., kit Tele-Radio P.A.I. Pre-amp., assembled	£6 16	0 6 6
- - - -	Osram 912 Plus, kit 1, with Pre-Amp. Compensating Unit Kit 2, with Passive Comp. Unit Mullard 5-10 Kit, with valves. Also Leaf, Quad, Unitelex.	£21 14	0
M	• LOUDSPEAKERS		
6	G.E.C. Metal Cone Speaker Octagonal Cabinet for same	£9 5 £13 13	0
6 6 7-	WHARFEDALE £7 9 1 W.12 Super SCS AL £7 2 0 W.12C8 Super SCS/AL £7 2 0 W.12C8 Super SCS/AL £7 9 1 Super 12C8/AL Golden IO. £8 3 3 W.15 Golden C.S.B. £8 17 6 W.15C8 GOODMANS, W.B., etc., etc. etc. etc. etc.	£9 15 £10 5 £17 10 £17 0 £17 10	0 0 0
	• Pick-Ups, Motors, Autocha	nger	'S
6	COLLARO Transcription Studio PX DECCA XMS with 78 and L.P. heads CONNOISSEUR Pick-Up, with one head (diamond)	_	57250
6	LEAK Pick-Up with diamond stylus COLLARO Transcription with Studio "PX" Pick-Up COLLARO R.C. 54 changer with Studio Pick-Up	£12 1 £19 10	5 0
]-	GARRARD Transcription 301	£26 8	3
/6	GARRARD R.C. 90 changer de iuxe GARRARD R.C. 110 changer with Pick-Up	£23 10	11
1/-	CONNOISSEUR Variable Speed Transcription WOOLLETT Transcription	£28 11	0

TELE-RADIO (1943) LTD

189, EDGWARE ROAD, LONDON. W.2 Telephone: PADdington 4455

Shop Hours-Mon-Sat. 9 a.m. to 6 p.m. Thursday 1 p.m.



METERS

LARGE AND VARIED STOCKS AVAILABLE FOR IMMEDIATE DELIVERY

EXAMPLES OF TYPES AVAILABLE IN 2½in. FLUSH PATTERN MOVING COIL INSTRUMENTS (as illustrated)

AMPERES D.C. 0-1, 2, 3, 5, 10, 15, 20, 25, 30, 50.

MILLIAMPS. 0-1, 1-0-1, 0-5, 10, 15, 20, 25, 30, 50, 100, 250, 500.

MICROAMPS. 0-25, 0-50, 100, 200, 230,

MICROAMPS. 0-25, 0-50, 100, 200, 230, 400, 500, 750, 50-0-50, 100-0-100, 250-0-250, 500-0-500.

AMPS. R.F. 0-1, 3, 5, 10, 15, 25, 30.

VOLTS D.C. 0-1, 5, 10, 15, 25, 50, 100, 250, 500, 750, 1,000, 1,500, 2,500.

VOLTS A.C. 0-5, 10, 15, 25, 50, 100, 250, 500, 750, 1,000.


We can supply meters with NON-STANDARD CURRENT and VOLTAGE RANGES to any specification. DELIVERY 7-14 days. MOVING IRON, THERMO & ELECTROSTATIC INSTRUMENTS. Zin. SQUARE FLUSH, 34in. ROUND FLUSH AND INDUSTRIAL INSTRUMENTS ALSO AVAILABLE FOR PROMPT DELIVERY.

ANDERS ELECTRONICS LTD.

91, HAMPSTEAD ROAD, LONDON, N.W.I.

Telephone: EUSton 1639

Suppliers to Govt. Depts., B.B.C., Tech. Colleges. Leading Manufacturers & Research Laboratories



MODEL "S" FOR

STRIP WINDING

ALSO MANUFACTURERS OF

AUTOMATIC AND HAND COIL WINDING MACHINES

ETA TOOL CO.

(LEICESTER) LTD.

29A WELFORD ROAD, LEICESTER



TYPE G.M. 4530 is recommended where high sensitivity is required (max. gain 10,000 X) for general laboratory use.

Frequency Range 0 - 200 Kcs (-3dB) for sinusoidal voltages. 0 - 50 Kcs for pulse voltages

Attenuators 1:1 to 300: 1 in 6 steps, symmetrical

Gain Max 10,000 X

Input Resistance Constant 1M Ω

Input Capacity Max 50 pf min 20 pf.

input Voltage 100 volt p.t.p. max.

Output Voltage 350 volt p.t.p. max.

Output Impedance $1-3\Omega$

Internal Calibrating Voltage 10 mV to 10 V in 7 steps.

TYPE G.M. 4531 has been designed to operate with moving coil pen recorders e.g. Kelvin & Hughes.

Frequency Range 0 - 50 Kcs (-3dB)

Gain Max 200 X continuously variable

Input 0.5 MQ and 45 pf.

Output Max 100 volt

Output Impedance 50 - 200 Q (dependent on load conditions)

Built in Shift Voltage ± 250 volts.

Full technical data on request to the Instrument Department of



INDUSTRIAL PRODUCTS DIVISION

CENTURY HOUSE · SHAFTESBURY AVENUE · LONDON · WC2



MULLARD AMPLIFIER

This remarkable development will meet the most exacting high fidelity requirements at an extremely low price. Meticulous inspection at each stage ensures that the Spectone Mullard 5-10 Amplifies fully meets Mullard specification.

One for radio tuner, microphone, etc., and one for pickup. The pickup input has two switch positions for equalisation—L.P. and Standard. Plug-in equalisers are available to suit various pickups.

CONTROLS

Besides the input and equalisation selection switch, volume, treble and bass controls are provided. The treble control is continuously variable from + 10db to - 10db and the bass + 11db to - 5db.

MAXIMUM OUTPUT 15 watts

OUTPUT IMPEDANCE

POWER OUTPUT for pre-amplifier 300 volts at 12 milli-amps. 6.3 volts at 2 amps.

HUM & NOISE 73db referred to 10 watts

15 ohms

FREQUENCY RESPONSE ± 0.5db 10 c/s to 20,000 c/s.

Price £18.18.0. Pickup Equaliser Plug 12/6.

Send for leaflet.

SPECTO LTD. Vale Rd Windsor

TRANSMITTER/RECEIVER No. 22

2 mc-8 mc. complete with all valves, power pack for 12 v. D.C., both installed in a carrier, headgear and microphone assembly. All in excellent condition, very economical current consumption. Ideal for mobile use. Price £11/15/- each. Carriage 20/- extra.

JOHNSON'S VARIABLE CONDENSERS

Type 100ED20 split 100pF 2,000 v. Price 11/Type 100E20 single 100pF 2,000 v. Price 6/Type 250F20 single 250pF 2,000 v. Price 7/6
Type 500E20 single 500pF 2,000 v. Price 8/Type 500E30 single 500pF 3,000 v. Price 17/6

METERS

0-300 microamps D.C. 2in. round	22/6
0-10mA D.C. 2in. round	.7/6
0-150mA D.C. 2in. round	.6/6
0-300mA D.C. 2in. sq	.5/6
0-15 v. A.C. 2½in. round	25/-

HALLICRAFTERS Vibrator-Dynamotor Power Unit. Input 12v, output 250v 70mA d.c. and 350v 165mA d.c. Brand new in original overseas packing. Ideal for mobile transceivers. Price £3. Carr. 15/-.

WILCOX-GAY Crystal Multipliers, type MI-194684 for R.C.A. Transmitter, type E.T.4336, including (1) 807 valve. Brand new £2/5/-. Carr. 15/-.



MICROPHONES & RE-CEIVER HEADGEAR

Assy. No. 2 (ZA 2905) consisting of 100 ohms impedance MC headphones, Tannoy high power microphone.

18/- each

" Precision " U.S.A. ANALYSER

20,000 Ω/V . (movement 60 microamps.) A.c./d.c. volts up to 6,000V. Amps up to 12 amps. Ohms up to 60 M/Ω . Decibels -12



to +16. Wooden case $9 \times 10 \times 5$ in. with leather handles and leads compartment. Invaluable for Television Engineers. Few only. Price £12/10/-.

GOVT. SURPLUS VALVES. New—original box—tested. RK60 15/-, VR53 6/6, VT120 3/3, VT238 3/3, ID8 6/6, IE7 5/-, IG4 6/-, IQ5 7/-, IT5 7/-, 2X2 4/6, 3A8GT 4/6, 5Z4 8/-, 6A3 8/-, 6K7GT 5/-, 6N7 5/9, 6Q7GT 8/3, 6SA7 7/6, 6SC7 7/-, 6SK7 5/6, 6SR7 8/-, 6SS7 7/-, 7C5 7/6, 35Z4 7/6, 866A 14/-, 1613 (6F6) 6/6, all post free.

J. P. ELECTRIC

MAIL ORDER
DEPT.

156 ST. JOHN'S HILL · LONDON · S.W.11.

A MAGNIFICENT RECORDER

The Celsonic, known by connoisseurs throughout the world for superb high-fidelity reproduction on standard and pre-recorded tapes, has a superimposing device for recording words over music and a synchronising unit for converting silent films to sound.





Long playing times are possible with reels up to 3,280ft. FULL track and HALF-TRACK recorders are available.

Send for details

EXCEL SOUND SERVICES LTD., (Dept. W.D.U.)

Garfield Avenue, Bradford, 8, Yorkshire. Tel.: 45027
Please PRINT your name and address



HOME T.V. CONSTRUCTOR

Suitable for home constructed receivers—including "The Wireless World", "Magnaview" "Teleking", "Premier", etc.
Complete with fitting instructions

Bracket for fixing tuner to cabinet 2'6

SPECIAL OFFER

Cyldon 5 channel band I tuners. £2.10.0 incl. valves ECC81 & EF80. £1.5.0 less valves. I.F. output 9.14 mcs.

SERVICING BY FACTORY TRAINED ENGINEERS

SUPER-VISION LIMITED

136, High Street, Teddington, Middlesex. Tel: Kingston 4393.

REPLACEMENTS

The most COMPLETE

The most COMPLETE
TY COMPONENT REPLACEMENT
SERVICE in Great Britain

Over 2,000 different Line Output Transformers in stock.

All types of T/V Controls, and special sliders. Please state value and type when ordering.

Frame and Line Oscillator transformers for nearly every type of television set.

With the increased demand for MS4 Silicone grease for applying to the glass of E.H.T. rectifiers, on sets using 12 Kv. and over, we are pleased to announce a reduced price of 9/- a tube including packing and postage.

IMPORTANT—Please do not send line output transformers, or any other time base transformers for rewind before making prior enquiries. Most of our new trans-quiries. Most of our new trans-quiries.



Handbooks are still available at 1/- each

REPLACEMENTS

134/136 LEWISHAM WAY . NEW CROSS .S.E.14 TIDeway 3696-2330. Telegraphic: FLIBAK, London, S.E.14

QUALITY Stanley COMPONENTS

A.M.

F.M.

Hi-Fi

Just four examples:

SET OF F.M. TRANSFORMERS, comprising 1st 2nd I.F. and Discriminator, complete with recommended circuit and alignment procedure. 17/6 per set.

HIGH FIDELITY OUTPUT TRANSFORMER.

Guaranteed frequency response within 1 db, 10-25,000 c/s. Output 3.5 or 15 ohms. 32/-.

MAINS TRANSFORMER. Fully shrouded. Suitable for Mullard 510 Amplifier, etc. 25/6.

A.M., I.F. TRANSFORMERS. 455/475 kc/s.,

Q = 120. Permeability tuned with fly leads, 7/6 per pr. All STANLEY material is guaranteed for 12 months.

CASH WITH ORDER OR C.O.D.

Buy direct from the manufacturers and save pounds and ensure entire satisfaction. Have you had details of our High Fidelity Amplifiers?

Send for our complete catalogue to Dept. W.

STANLEY SOUND & VISION PRODUCTS LTD. STANLEY WORKS, THE GREEN, PIRBRIGHT, SURREY

Phone · Brookwood 2233

(Regd. Trade Mark)

SOLDERING INSTRUMENTS & ALLIED EQUIPMENT



ILLUSTRATED

DETACHABLE t BIT MODEL LIST No. 64

Protective Shield List No. 68

CATALOGUES HEAD OFFICE SALES & SERVICE

ADCOLA PRODUCTS LTD., GAUDEN ROAD, CLAPHAM HIGH ST., LONDON, S.W.4

TELEPHONES: MACaulay 4272



VHF/FM

Constructed to VHF standards throughout. Covers the band 2 with RF, Mixer, 2-IF, and ratio detector stages. Provision is made for single or push pull output, or added Short Waveband. Although "hand built" in small quantities, an attractive price is maintained.

Model "A," FM tuner. A popular and small unit, with good sensitivity. These are in use from Bognor to Ely, and little changed since first described by Amos and Johnstone in the "Wireless World." New "hammer" finish front plate and tuning scale carries a magic eye; this and power unit are optional.

Our new Linear Amplifier is condensed to only 12 x 5in. plan with symmetrical front layout. Linear Hi-Fidelity Amplifier £14 10 0.

CB4 FM/MW feeder unit, mains driven	£21	0	. 0	
CB4/2, with push pull output	€26	0	0	
" A '' basic tuner			6	
"A" tuning scale, magic eye	£2	0	0	
"A" power unit	€3	0	0	

Welcome to MARLBOROUGH YARD, N 19, evening demonstrations also arranged.

BEL SOUND PRODUCTS CO.

ARC. 5078

Sound Reading!

SOUND REPRODUCTION by G. A. Briggs

Third edition, second impression, 368 pages, 315 illustrations. Chapters on Resonances, Third edition, second impression, 300 pages 315 illustrations. Chapters on Resonances. Cabinets, Roomacoustics, Response curves with oscillograms, Crossover networks, Recording systems, Records, Pickups, etc. Total sales exceed 35,000. 17/6. (18s. 6d. post free).



LOUDSPEAKERS The Why and How of Good Reproduction by G. A. Briggs

New 4th Edition. 92 pages. 45 illustrations. Standard reference work on loudspeakers. Detailed information, easy-to-follow dia-grams, description of Electrostatic speaker and demonstrations in Royal Festival Hall. Total sales exceed 40,000 7/6. (7/9 post free). PIANOS, PIANISTA AND SONICS by G. A. Briggs

Invaluable to students, teachers, etc. Chapters on: History, Construc-tion, Harmonic Analysis, Room Acoustics, Touch, Tone and Tuning. 192 pages, 102 illustrations. 10/6 192 pages, 102 (11/- post free).

Wharfedale Wireless Works Ltd. Bradford Rd, Idle, Bradford, Yorks

Click! and it's in! AMAZING SELF-BU

PARTS FIT LIKE MAGIC SEE HOW EASY

IT IS!

Anyone can make it! Saves Pounds! No skill, no special tools!

Think of it! High-grade furniture—mainly in SOLID Oak, Walnut, or Mahogany—for about half the cost of ordinary furniture! Our

done . how to save pounds with wonderful Furni-Kit. Absolutely no skill needed—just a screwdriver and hammer and you your wife . anyone . can assemble it in no time. There's a whole range of lovely things for your home—everything from a luxury Needlework Cabinet on rubber-tyred wheels to a big Kitchen Cabinet.

Send for fascinating FREE BOOK in colour you owe it to yourself to read this remarkable book. Find out how you can save pounds and pounds with Furni-Kit and have furniture that is so much better. The book is fully illustrated with real photos and gives dimensions, details of easy terms—in fact, everything you'll want to know about this thrilling new idea. Send for your copy today—FREE.

YOU MUST READ THIS BOOK

MAINLY IN SOLID OAK WALNUT OR MAHOGANY Needlework

Cabinets Kitchen Cabinets Tea Trolleys Occasional

Tables Bookcases Bedside Cabinets Nursery

Furniture Bathro om Furniture Etc. Etc. SUPERB QUALITY

. . Please send me free book

NAME

ADDRESS.

(WS/8)

LUXURY SELF-BUILD FURNITURE

29/31, Wright's Lane, Kensington, W.8 like magic! No skill needed

TRANSFORMERS

LARGE OR SMALL QUANTITIES TRADE EN QUIRIES WELCOMED

SPECIALISTS IN

FINE WIRE WINDINGS

MINIATURE TRANSFORMERS, PICK-UP, CLOCK AND INSTRUMENT COILS, ETC. VACUUM IMPREGNATION TO APPROVED STANDARDS

ELECTRO-WINDS

CONTRACTORS TO G.P.O., M.O.S., L.E.B., ETC.

123-5-7 PARCHMORE ROAD, THORNTON HEATH, SURREY LIVINGSTONE 2261 EST. 1933

G



L. WESTWOOD · 46 GEORGE STREET · OXFORD

E RADIO COMPONENTS AND ELECTRONIC EQUIPMENT

TELEPHONE: OXFORD 47783

MODERN ELECTRICS

164 Charing Cross Road, London, W.C.2.

Export enquiries welcomed.

Immediate delivery from stock.

TAPE RECO	RDERS
GRUNDIG TK12	70 gns.
GRUNDIG TK5	
GRUNDIG TK81	
GRUNDIG TK8	
3D	98 gns.
FERROGRAPH 2	
N	
VORTEXION 2A	80 gns.
VORTEXION 2B	£99
The following Rec	cording Tapes
are available from s	tock, 1.200ft. 600ft.
1,/5016.	1,200ft. 600ft.
FERROGRAPH	
£3/3/-	
FERROGRAPH	45/- 26/9
GRUNDIG BASE	40/- 25/-
SCOTCH BOY	35/- 21/-
EMI 88	48/- - 35/- 21/-
AGFA	37/6 22/6
GEVAERT	35/- 21/-
PURETONE	20/
FERROVOICE	32/6 —
SOUNDMIRROR	/
Long Playing Tapes	now in stock.
RECORD REPR	ODUCING
EQUIPM	ENT

COLLARO TRANSCRIPTION

GARRARD UNITS RC80M AC RC80M AC/DC 30l Transcrip Type TA/AC Type TA/B with Decca heads	£26 8 £11 6	8 5 3 7	AVO Model 8 Model 7 Unimino Electroni
CONNOISSEUR Variable 3 speed SPEAKERS PLESSEY 12in. 15 ohm	£28 £1 6	0	Wide Bar Valve C Meter D.C. Mir 10kV M Model Carrying
W.B. STENTORIAN HF.610 HF.812 HF.912 HF.1012 tapped coil, 3 7.5 or 15 ohms	£2 13 £4 3 £4 8	6 6 6	Models ADVANC H.I. (Sig.) E.2 (Sig.) P.I
GOODMANS Axiom 150 Mk. II Axiom 102	£10 7 £6 18	9 6 0	Oscillose Oscillose Volt: Ca
WHARTEDALE WISCS Super 12CS/AL WI2CS Golden 10 CSB Super 8CS/AL Super 3 Bronze 10 in. Bronze 8 in. W.B. Crossover Unit W.B. Tweeter Unit. Kelly Ribbon Tweeter	£17 10 £10 5 £8 14 £7 6 £7 0 £4 17 £3 10 £1 10 £4 4	0 0 0 11 11 11 3 0 0	PICKU ACOS, CONNO RANTI, PHILIPS.

	, , , , , , , , , , , , , , , , , , , ,	
_	TEST EQUIPMENT	
8	AVO	
3	Model 8 £23 (C	0
6	Model 7 (latest) £19 10 Uniminor Mk. II £10 10	0
۰	Electronic Meter £40 0 Wide Band Sig/Gen £30 0	0
0	Valve Characteristic Meter Mk. Ill £75 0	0
	D.C. Minor £5 5	0
	10kV Multiplier for Model 8 £3 5	0
0	Carrying Cases for Models 7, 8 and 40 £3 0	0
6	ADVANCE	
6	H.I. (Sig./Gen.) £28 0	0
9	E.2 (Sig./Gen.) £32 10 P.1 £22 5	0
7	COSSOR	
9		
9	Oscilloscope 1035£120 0 Oscilloscope 1052£104 0	0
6	Volt: Calibrator 1433 £18 5	0
	TAYLOR	
0	All new Taylor Test Gear	in
0	stock.	
	PICKUPS AND PLAYERS	

PICKUP	SAND	PLAYE	RS
ACOS,	DECCA,	COLL	ARO,
CONNO	SSEUR,	LEAK,	FER-
RANTI,	B.J.,	GARR	ARD.

el.: TEMple Bar 7587. Covent Gdn. 1703.

Cables: Modcharex, London.

Prompt attention to post orders				
ACOS				
Mic 22 (Crystal) £4 4 0 Mic inserts for above £1 0 0 Mic 33-1 £2 10 0 Mic 35-1 (Crystal) £1 5 0				
LUSTRAPHONE M/C High Imp £5 15 6 LFV59 Dynamic £8 18 6				
RESLO URA Ribbon £7 5 0 RVA Ribbon £9 0 0 VMC (lowimp.) £6 0 0				
FILM INDUSTRIES Ribbon £8 15 0				
MICROPHONE STANDS Floor, 3 extensions £3 12 6 Table Stand £1 5 0				
LEAK AMPLIFIERS TL.10 complete				

TRIX 4 watt		
ALL GARRARD,		
COLLARO H		
SAPPHIRE and DI		

NOW AVAILABLE.

QUAD, Mk. II £42 0 0 MULLARD £18 18 0

Use.

REGO

ELECTRICAL INSULATING all Departments

0

The 'Delanco' range of materials includes: Vulcanized Fibre-Sheet, Rod and Tube Leatheroid-Sheet, Roll and Tape Laminated Bakelite-Sheet, Rod and Tube, Ebonite-Sheet, Rod and Tube Presspahn-Sheet, Roll and Tape

Sleevings-Glace Cotton, Rayon and Glass Fibre all Unvarnished and Varnished, Nylon and Terylene (both Unvarnished)

Varnished Fabrics and Tapes-Cambric, Nylon, Silk, Terylene and Glass Fibre

Interleaving Papers and Composite Insulations Mica-punchings in all qualities

Terylene is a registered trade name of Imperial Chemical Industries Ltd.

* LAMINATED BAKELITE

★ S.R.B.P. COIL FORMERS

* MACHINED AND PRESSED **COMPONENTS**

* VARNISHED CAMBRIC AND **SLEEVING**

* MICA PARTS AND MATERIALS

* LEATHEROID, PRESSPAHN IN COIL AND SHEET

★ FIBRE GLASS LAMINATES AND PARTS

* VULCANIZED FIBRE IN SHEET, COIL AND ROD

Write for the 'Delanco' catalogue specially prepared for the Electronic Engineer. It will be posted by return.

ANGLO-AMERICAN VULCANIZED FIBRE CO CAYTON WORKS · BATH STREET · LONDON · E.C.I. CLE 3271 Grams: "PROMPSERY," LONDON

ASK ARTHURS

Valves and C.R.T.s in great variety

AVO METEKS IN STOCK				
Avo Model 7	£19	10	0	
Avo Model 8	£23	10	0	
COSSOR Oscilloscope Model 1035	120	0	0	
COSSOR Oscilloscope Model 1052	104	0	0	
ADVANCE AND TAYLOR Meters always	in S	TO	CK	
LEAK TL/10 Amplifier and "Point One"				
Pre-Amplifier. Complete	£28	7	0	
LEAK F.M. Unit with built in Power				
Supply	£33	15	0	

JASON F.M. Unit with Power Pack £19 7 0

CHAPMAN F.M. 81 Unit £21 0 0

VALVE MANUALS Mullard 10 6 Osram Part 2..... 10 0 Brimar No. 6.....
Mullard Replacement Guide ...
Art and Science in 2 6 Sound reproduc-tion by F. H. Brit-tain, D.F.H. 2 6 Postage 6d. extra.

LOUDSPEAKERS, RADIO, TELEVISION, RECORDERS LEADING MAKES

Goods offered subject to being unsold and to price alteration

WE WELCOME YOUR ENQUIRIES on Radio and Electrical

PROPS: ARTHUR GRAY, LTD

GRAY HOUSE, 150-152 CHARING CROSS ROAD, LONDON, W.C.2
TEMple Bar 5833/4 and 4765
Cables: TELEGRAY, LONDON

BUILD ONE OF THESE RADIOS NOW



Total building cost £5/7/6 including choice to beautiful walnut £5.7.6 of beautiful walnut veneered cabinet or lvory or brown bake

of beautiful walnut 2...6

ivory or brown bakeilite. This is the lowest possible price consistent with high quality. No radio knowledge
whatever needed ... can be built by
anyone in 2-3 hours, using our very simple,
easy-to-follow diagrams. This terrific
new circuit covers all Medium and Long
waves with optional negative feedback,
has razor-edge selectivity, and exceptionally good tone. Frice also includes
ready drilled and punched chassis, set of
simple, easy-to-follow plans—in fact,
everything! All parts sparkfing brand-new
-no junkf Every single part tested before
easily the selection of the selection of the selection of
eeding into 5196 anode-bend detector
triode, coupled to 6V6G powerful output
heam-power tetrode, fed by robust
rectifier. For A.C. Mains, 200-250 Volts
(low running costs—approximately 18
Wattel) Bise 12in. x Sin. x Sin. Build
this long-rance powerful midget NoW.
Send 2/- for priced parts list, testimonials,
etc., or send £5/7/8 for all parts and set
of plans. (Add 2/6 for packing and
post.) C.O.D. 1/6 extra. All orders despatched by return carefully packed.

Mail Order Only.



Build this exceptionally Build sensitive twin twin - triode 49/6 assembly system and can be built by anyone

without any radio knowledge whatever in 45 minutes. Handsome black-crackle steel case with specially made black and gold dial with stations printed. Size of radio only 6 in. × 5in. × 3in. Covers all Medium and Long waves—uses one only slidry battery which costs 7s. 9d. and lasts shary battery which costs is. 9d. and lasts many months, as H.T. consumption is only 1 to 1.5 mA. Ideal for Bedroom, Garden, Holldays, etc. Many unsolicited testimonials. Mr. Norton, of Oxted, writes, Festerday evening on the Medium waveband I counted \$2 separate stations: I am very planed with the set which is sail west the pleased with the set, which is well worth the money. Cost of all parts, plans every-thing down to last nnt and bolt, 49/6 including post, packing, etc, or send 2; for priced parts list, testimonials, etc Note: We stock complete range of com-ponents and valves, orders despatched by

Mail Order Only.

CONCORD ELECTRONICS (Dept. W.W.2) 39, Queens Road, BRIGHTON, I

PRE-SET CONTROL LOCK

Designed to lock the spindles of pre-set potentiometers or trimmers without rotational or lateral displacement of shaft.



Will accept wide range of panel thicknesses.

TYPE P Very attractive

appearance for panel mounting. Send for leaflet 12.





SUTTON COLDFIELD ELECTRICAL **ENGINEERS**

TYPE C

Reddicap Trading Estate, Sutton Coldfield, 'phone SUT 3038 & 5666



5mm. & 7.5mm. Pea Bulbs

CAP. L.E.S. to British Standard 98/E5. Diameter 5mm. Length 8mm.

BALLOONS, Tubular 5mm, Spherical 7.5mm. OVERALL LENGTH (Balloon and Cap). Tubular 15mm. ± 1mm. Spherical 16mm. ± 1mm. RATINGS. All standard voltages up to 24 volts. Amperage from 0.3 on low voltages to 0.06 on higher voltages

VITALITY L.E.S. BULBS

Vitality Bulbs Ltd., Neville House, Neville Place, London, N.22. Phone: BOWes Park 0016

OSMOR

Tree! Send 7½d. in stamps for circuits, practical drawings, of F.M. Tuner, Band III Converter, 5 and 6 valve S'het, Battery S'het T.R.F. and various Miniature circuits, Switching circuit, Price Lists, etc.

SPECIALISTS IN R.F. COILS

418 BRIGHTON ROAD, SOUTH CROYDON, SURREY Tel. CROydon 5149

PROTOTYPE, DEVELOPMENT & BULK WAVE-WINDING OF HIGH "Q" COILS, COIL PACKS, ETC.

Components and information concerning most published circuits in WIRELESS WORLD PRACTICAL WIRELESS RADIO CONSTRUCTOR (Circuits and Drawings 73d, on request)

M. *BAND III UNER CONVERTER

="You can rely on us"=

Stockists of all Radio and Electronic components for manufacturers, laboratories, Educational authorities, and the amateur.

Stockists of Bulgin, Denco, Hunt, T.C.C., Belling and Lee, W.B., Whiteley, Wharfedale, etc., etc.

Mullard 510 amplifier and G.E.C. 912 amplifier—all parts stocked and available on H.P.

Taylor and Avo instruments from stock. (H.P. terms available.)

RADIO SERVICING COMPAN

82, SOUTH EALING ROAD, LONDON, W.5.

Telephone: EAL. 5737

Next to South Ealing Tube (TURN LEFT) 9 to 6 p.m. Wed. 1 o'clock.



- + 14 ranges
- ★ 200/250 volts A.C. mains operation
- ★ Condenser leakage test
- * Internal standards of
- * Fully guaranteed

MODEL CR50 BRIDGE measures from 10pf to 100 mFd and from

10pF to 100 mFd and from
I ohm to 10 megohms in
fourteen ranges, having a
inches. Indication of balance is given by a magic eye fed from a high
gain pentode amplifier. Designed for bench use with case and panel of
steel, finished black crackle. Complete with valves and instructions
ready for use from A.C. mains. ONLY £7/18/- plus 4/6 carr./packing.

SG50 SIGNAL GENERATOR covers 100 kc/s to 80 Mc/s in six ranges on fundamentals (not harmonics), modulated or CW. Uses two type EF91 valves and SenTerCel rectifier. Mains transformer. The directly calibrated scale length is greater than 60 inches. In olive green case 9in. x 13in. x 4in. with front panel of green Perspex engraved white. ONLY £8/10/-, plus 6/- carr./packing.

VV50 VALVE VOLTMETER measures up to 250 volts A.C., R.F., and D.C. with input impedance of [1] meghoms. ONLY £7/19/6, plus 4/6 carr./packing.

Please send a stamped and self addressed envelope for further details, sent by return post. H.P. terms available. Callers only-Charles Britain (Radio) Ltd., 11 Upper Saint Martin's Lane, W.C.2.

Post and H.P. orders to-

GRAYSHAW INSTRUMENTS

PARK STABLE YARD, LEYTON ROAD, HARPENDEN, HERTS.

AUTOMATIC COIL WINDING MACHINE

Type A1/1. (25-50 S.W.G.) Type A1/X. (19-46 S.W.G.)

This machine is the most modern on the market and it possesses many exclusive refinements including:

- Dustproof construction throughout.
- Provision for winding up to four coils simultaneously.
- Micrometer traverse setting.
- Wire Gauge Indicator engraved with various wire gauges to which the machine can quickly be set.
- All steel parts are either cadmium or chromium plated.
- Instantaneous re-set counter reading up to 100,000 Turns.
- Entirely new Wire Tensioning Stand to hold two reels of wire.

send vou an illustrated leaflet giving a full technical specification on request.



73 UXBRIDGE ROAD, EALING, LONDON, W.5

Ealing 8322



HIGH QUALITY TAPE RECORDING **EOUIPMENT**

· · · · · · · · · · · · · · · · · · ·			
TAPE DESKS AVAILABLE:			
Model SD (taking up to 101in reels)	€50	0	D
Model SC (taking up to 92 in reels)	€47	10	ñ
Madel ED (soline up to 7in sools)	643	0	ñ
All 'the Caking up to /in. reeis)			~1
All with two speeds, 3% and 121.p.s. I win track heads. Push butto	n co	ntr	01.
Three heavy duty motors. Three separately shielded heads.			
HALF TRACK HEADS AVAILABLE:			
	43		0
Plodel SKP Record/Play Head	43.	15	~
Model 6RP Super Fidelity Record/Play Heads	£3	15	U
(Used in conjunction with 6RP head)	€3	5	0
Model SE Frase Head	€3	5	0
	Model 5D (taking up to 10½in, reels) Model 5C (taking up to 9½in, reels) Model 5B (taking up to 7in, reels) All with two speeds, 3½ and 7½ i.p.s. Twin track heads. Push butto Three heavy duty motors. Three separately shielded heads. HALF TRACK HEADS AVAILABLE: Model 5RP Record/Play Head Model 6RP Super Fidelity Record/Play Heads Model 5R Record Head (Used in conjunction with 6RP head)	Model 5D (taking up to 10½in, reels)	Model 5D (taking up to 10½in. reels)

(Used in conjunction with 6RP head) Model 5E Erase Head Commercial "friction" type mounting stems Standard Heads—High Impedance, Low Impedance Heads and Special Heads made to order.	£3 5 £3 5 4/= ext
SCREENING CANS:	

All-Mumetal

Composite (Steel/Mumetal) 4/6 each We specialise—that is why deck manufacturers standardise our heads. STEREOPHONIC HEADS:

Suitable for use with the new Stereosonic pre-recorded magnetic tapes. Price £14/10/- each.

We have pleasure in announcing that we now stock GOLDRING No. 500 High Fidelity Pickups and GOLDRING 3-speed Lenco Transcription motors. Demonstrations by appointment. Trade

Trade supplied.

Send for Lists.

RRADMATIC IIMITED

STATION ROAD · ASTON · BIRMINGHAM 6

Phone: EAST 2881-2

Grams: Bradmatic, Birmingham

FDDYSTONE COMMUNICATION RECEIVERS



Model 840A illustrated

Now available an attractive Hire Purchase Terms.

				De	pos	31	Mo	onth	ly
840A	£55	0	0	€19	0	0	£3	6	0
750	£78	0	0	£23	0	0	£4	15	4
680X	€106	0	0	£36	0	0	£6	8.	5
			C	ARRIAGE P	AII)			

Model 840A, is for A.C. or D.C. 110/250 v. making it especially suitable for universal use. 750 and 680X 110/240 v. A.C. The very large tuning dials are clearly marked with band spread logging. Silky gear driven flywheel loaded tuning mechanism. These sets are the choice of the discerning professional and amateur users. Descriptive literature gladly forwarded.

Latest EDDYSTONE Component Catalogue I/-.



The Eddystone **Specialists**

SERVICES LTD.

55 COUNTY ROAD, LIVERPOOL, 4 Telephone: AINTREE 1445 ESTAB. 1935

Branch Address: MARKET CROSS, ORMSKIRK

HANNEY OF

ORRAM 912. Lab. resistors, 32/4; T.C.C. condensers, 55/-; PARTRIDGE Components with loose lead terminations. Mains trans., 65/6; Output trans., 85/6 (price includes Partridge carriage/packing charge). Dence 16 8.W.G., All. chassis with bronze printed panel, 21/-; W.B. output trans. 32/-; A.B. Switches, 14/- pr. VALVES: 7.729, 23/3; U.709, 16/7; B.309, 23/3; Two N.709 matched, 34/6. Small parts (each), T.17, 5d.; L.734, 2/6; L.356, 3/6; L.1001/W, 4/8 pr.; K.370, 1/6; WSP/33/0, 2/-; D.170/R, 2/6; P.73, 4/6; P.437, 6/6; C.114, 4/-; S.300 PD, 6/-; McMurdo valveholders, 1/-, W.B. Choke 18/9.

Complete kit of parts for the 912, as above, £21/10.

MULLARD 540. Eric resistor/pots., 37/6; T.C.C. Condensers, 45/s; Elstone mains trans., 36/s; Elstone output trans. (6000 or 8000 \(\Omega\), 45/s; Denco drilled chassis 44/6; Frinted front panel, 6/6; VALVES: EF-86, 23/3; EOC.83, 23/3; GZ.30 13/11; EZ.80, 13/11; Two EL.84, matched, 34/6; Small parts (Bulgin and Belling-Lec). Knobs with dial, 3/s; Mains awitch, 3/9; Fuse holder, 4/s; Plot knop holders, 2/6; Mains P/skt., 4/6; Input P/8, 2/6; Output P/8, 4/s; V.1 tag board, 2/3; V3-34 tag board, 4/s; McMurdo valveholders, 1/s. Complete set of parts for the Mullard 510, as above, £14/14/s.

WILLIAMSON AMPLIFIER, All parts available as previously advertised.

MAXI-q-DENCO F.M. FEEDER UNIT. Chassis set, 7/8; Coil set, 11/9; 10.7 Mc/s IF*s, 6/- each; Natio discrim. trans., 12/6; Phase discrim. trans., 9/-; Technical Bulletin giving circuit, point-to-point wirisg et., 7/£ 1F.

COLLPACKS. DENCO CP 4/L and CP 4/M, 33/4; CP 3/370 pf. and CP 3/500 pf., 42/S. OSMOR "Q" HO, 48/-; LM, 40/-; Batt., 50/-; TRF, 40/-; RF stage for HO pack, 20/-; ETA 4-station pack, 43/S. We stock COILS by Weymouth, Osmor, Wearlte, Denco and R.E.P.

WIDE ANGLE COMPONENTS. ALLEN. Teleking Chassis, 50/-; Coll sets (TK and Super-Visor), 44/6; LO.308, 40/-; FO.308, 21/-; DC.300c., 39/6; FC302, 31/-; CL.15 and 18, 7/6 each; SC.312, 21/-; AT.310, 30/-; OP.117, 9/-; BT.314, 15/-; DENCO Chassis Magnaview, 37/6; Chassis, Super-Visor, 51/6; Coll sets Magnaview 41/2; WA/DCA1, 42/-; WA/FCA1, 31/-; WA/LC1 and WC1, 7/6 each; WA/FMA1, 21/-; WA/LOT1, 42/-; WA/FBT1, 16/-

SUNDRIES. Pre-set controls, 3-watt wire wound, all values $10\,\Omega$ to $30\,\mathrm{K}\,\Omega$, 3/- each. Ditto $\frac{1}{2}$ -watt carbon, $50\,\mathrm{K}\,\Omega$ to $2\,\mathrm{M}\,\Omega$, 3/- each. Dence MTO.1 Test Oscillator with valve, 75/-, Dence TPA.1, TV pre-aup, with valve, 29/6. Also over $100\,\mathrm{values}$ in close tolerance filter Micas. 20,000 Erie resistors ex stock in all preferred values and wattage.

Send S.A.E. for list. Please add 2/- to all orders under £3 (any excess returned)

F. HANNEY

77 LOWER BRISTOL ROAD, BATH

Tel.: 38!1



B.B.C. or Commercial Programmes at will London Model Type AC29 Retail Price Midland Model Type AC32 E71(0)-Designed to simplify the conversion of existing Band I TV receivers for Commercial Programmes without alteration. Connect converter externally to TV receiver. Mottled silver grey appearance.

REBUS CONVERTER

REBUS CONVERTER


This converter is housed in a pleasing, high polished, walnut veneer case. Tuneable over band frequency. Master switch controlling mains input to receiver, also incorporated two valves 277 and ECC81. Size $7\frac{1}{2} \times 5\frac{1}{2} \times 5\frac{1}{2} \times 5\frac{1}{2}$. May we also remind you we are stockists of Bands I and III and FM aerials by Wolsey and Aerialate.



Send for our current monthly bulletin of Replacement Radio/Radiogram chassis, Tape Recording equipment, etc. Trade Only Supplied

V.E.S. WHOLESALE SERVICES Ltd.

Dept. (W.W.), 11, Gunnersbury Lane, Acton, W.3 Tel.: ACOrn 5027




IMPREGNATE your coils with ease

BLICKVAC

High Vacuum Impregnators meet the most stringent specifications and yet are easy to handle.

Full range of models available to meet the needs of the large-scale producer, the research laboratory or the small Rewind shop



Outstanding Features:

- Ease in control.
- Ease in cleaning.
- Elimination of vibration.
- Unequalled flexibility and performance
- Simple attachment of
- Units available suitable for Varnish, Wax, Bit-umen and Potting Resins.

Users include M.O.S., N.C.B., G.E.C., Pye, Mar-coni, Metro-Vick.

If your problem is COIL IMPREGNATION or impregnating or casting with Potting Resins consult:

BLICKVAC ENGINEERING LTD.

Bede Trading Estate, Jarrow, Co. Durham. 96/100 Aldersgate Street, London, E.C.:.

Monarch 6256/8

RECHARGEABLE CELLS -hermetically sealed too DISC. CYLINDRICAL & RECTANGULAR CELLS DEAC from 60 mAh PERMA-SEAL to 20 Ah cap. fully patented DETAILS FROM SOLE CONCESSIONAIRES: G. A. STANLEY PALMER LTD

DaG 600

AUTOMATION!!!

MAGNETIC RELAYS. TYPES 3000 and 600

Built to specification and to stand the most rigid test.

Tropical or Jungle finish

Prototypes at short notice and reasonable deliveries on quantities.

HIGH SPEED, A.C. & TELEGRAPH **RELAYS IN STOCK**

KEY SWITCHES

P.O. & MUIRHEAD TYPES

ELECTRO MAGNETIC COUNTERS

MAJOR or MINOR TYPES

Four figures—any resistance—D.C. WKG. 00000000000000000000000000000

(RELAYS) TUDOR PLACE, LONDON, W.I

MUSEUM 7960

LANGHAM 4821 ()

000000000000000000

THE OUTPUT MUST BE RESTRICTED

Telephone: Temple Bar 1610

Arundel Street · Strand · London · WC2

to maintain the waveform, so say all the books. But not so with the HATFIELD oscillator, nor is it necessary to work near the point

of instability.

COMPLETE STABILITY, LESS THAN 0.28 of 1% distortion, R.M.S. output voltage 50% greater than the H.T. voltage, I valve, I coil, simple circuit.

simple circuit.
Sounds Incredible, but it is GUARANTEED.
Send for copy of N.P.L. report and see our ad, in April issue of "W.W." The HATFIELD oscillator is now made with 3 output impedances to suit any Head on the market. 4S Kc/s to 50 Kc/s

TAPE RECORDISTS! Are you Completely satisfied with your recordings? Bad waveform in an oscillator can cause DISTORTION due to intermodulation, NOISY BACKGROUND due to D.C. component in an asymmetrical waveform and INTERFERENCE with radio due to harmonics beating with incoming signal. The fundamental cannot do this! COIL, complete with circuit, 10/6 post free. Patent-app. for.

BIAS REJECTOR COILS

Maxwell House

Even a small amount of bias frequency getting into the amplifier can cause a lot of trouble, and nearly all tape recorders need a rejector to prevent this.

COIL, complete with Instructions, 5/6 post paid.

MOTEK TAPE DECKS

The famous K6 deck; twin track, two speed, with push buttons and electronic braking, is a beautifully finished job at only £19/19/-. Post free. Or £3 down and 12 monthly payments of £1/10/-.

TAPE AMPLIFIERS
The HATFIELD amplifier is complete with oscillator as above, and magic eye, less speaker, at £12/15/-. Or £2/10/-down.

COMPLETE RECORDERS

The HERGA recorder incorporates ALL the above items together with a first-class crystal mike and one reel of SCOTCH BOY tape in an attractive two-tone portable cabinet, absolutely complete at 39 gns. Or £7 down and 12 payments of £3.

Further details and H.P. forms from.

HATFIELD RADIO

78 STROUD GREEN RD., LONDON, N.4



Telephone: AMBassador 4033 and PADdington 3271.



ALU	MINI	UM	CHASSIS 18 s.w.g.			
	made	from	Bright	Aluminium	with	fou
es: ×5½ ×2in.		4 -	1	0 × 9 × 8in.		7/-

side

7 × 3½ × 21n. 9½ × 4½ × 21n. 10 × 8 × 2½1n. 12 × 9 × 2½1n. 14 × 9 × 2½1n.	4/3 5/6 7/- 7/6	12×10×3in. 7/9 14×10×3in. 7/11 16×10×3in. 8/3 16×8×2\(\frac{1}{2}\)in. 8/-	
ALUMIN 7 × 6ln. 9 ½ × 6ln. 10 × 9ln. 12 × 9ln. 14 × 9ln. 16 × 9ln. 20 × 9ln. 22 × 9ln.	1/3 1/8 2/2 2/8 3/2 3/8 4/8	PANELS 18 s.w.g. 7*4in. 1/-91 9½*4in. 1/5 10×7in. 1/11 12×7in. 2/5 14×7in. 2/11 16×17in. 3/5 20×7in. 4/5 22×7in. 4/11	

ILLUSTRATED LIST AVAILABLE
GIVING FULL DETAILS OF BUREAU
TYPE CABINETS

A RANGE OF BAND 3 AND F.M. AERIALS IS NOW AVAILABLE

Air spaced co-axial wire, 1/9 per yard.

Teletron Ferrite Rod Aerials. Medium Wave 8/9. Medium/Long Wave 12/9.

PREMIER VARIABLE IMPEDANCE
"MATCHMAKER" M.O.I5 OUTPUT
TRANSFORMERS

Designed to meet the demand for an efficient variable ratio Output Transformer 11 ratios from 18:1 to 80:1, ill centre tapped and can be used to match any output valves either single or push-pull Class' A. 'AB1' AB2' or 'B' to any low impedance speech coil or combination thereof. Primary Inductance 50 henries 15 watta audi 100 mA. Price 45/-.

MINIATURE TUNING CONDENSERS -gang .0005 mfd. with trimmers, 6/9.

RECTIFIERS

		E.H.T. Pencil Type S.T.C.	
Туре	K3/25	650 v. 1 m.A.	4/7
11	K3/40	3.2 kV. 1 mA	6/-
11	K3/45	3.6 kV. 1 mA	8/2
	K3/50	4 kV. 1 mA	8/8
11	K8/100	8 kV. 3 mA	14/8
12	N3/160	12 kV. 1 mA	21/6
**	K3/180	14.4 kV. 1 mA	24/6
		H.T. Type S.T.C.	
Type	RMI	125 v. 60 m.A	4/-
21	RM2	125 v. 120 mA	4/6
	RM3	125 v. 125 mA	5/6
17	RM4	250 v. 250 mA	18/-
		L.T. Type Full Wave	201
12 v.	1 amp.		8/-
	2 amp.		10/9
12 v.	4 amp.		19/6
	- Lange		T010

BARGAIN OFFER

DARK SCREEN FILTER IN TRIPLEX GLASS 18" x 14" SUITABLE FOR ALL TUBES UP TO 17" 10/-. PLUS PAGKING & POSTAGE 1/64. LACEST TYPE RUBBEE ESCUTCHEON SUITABLE FOR 17" RECTANGULAR TUBES AT A SPECIAL PRICE OF 10/-. PLUS PACKING & POST 1/64

2 volt 16 amp 5/11	
LOUDSPEAKERS	ŀ
ELAC ELLIPTICAL 7in. × 4in	
PLESSEY 12" 37/6	
ELAC-24in. dia. Moving Coil, 15 ohms imp 15/-	
ELAC-8in. dia. Moving Coll 3 ohms imp 19/6	1
PLESSEY-8in. dia., Mains Energised, 3 ohms	1
imp (600 ohms field) with Pentode Transformer 10/8	1 3

ng and carriage.

PREMIER MAINS TRANSFORMERS

	THEITER PARTY INAMSFORME	42
	Aff primaries are tapped for 200-230-250 v. mains sycles. All primaries are screened.	40-10
	SP175B, 175-0-175, 50 mA., 4 v. @ 1 a., 4 v. @	
	2-3 a. SP350A, 350-0-350, 100 mA 5 v. @ 2-3 a., 6.3 v.	15/-
	@ 2-3 a	21/-
	3-6 a., 4 v. @ 1-2 a., 4 v. @ 1-2 a	30/-
1	\$P352, 350-0-350, 150 mA., 5 v. @ 2-3 a., 6.3 v. @ 2-3 a., 6.3 v. @	30/-
1	SP425A, 425-0-425, 200 mA., 6.3 v. @ 2-3 a., 6.3 v.	001-
	@ 3-5 a., 5 v. @ 2-5 a	52/6
	250-0-250, 80 mA., 6.3 v. @ 4 a., 5 v. @ 2 a	19/6
	350-0-350, 80 mA., 6.3 v. @ 4 a., 5 v. @ 2 a	19/6
	200-230-250 output 3 v30 v., @ 2 a	17/6

PUSH-PULL OUTPUT TRANSFORMERS. 2×6v6 into 2/3 ohms, 5/6, post free. T.1154. BRAND NEW COMPLETE WITH VALVES, 22/196, post and carriage 7/6. WETER RECUTFIERS. Miniature type with leads 1-5 mA.

MAKE YOUR OWN ROD AERIAL

Ferrite rod, 6in. x ½ in., complete with descriptive constructional details. These aerial rods are suitable for medium and long wave reception. Price 6/-, plus pkg. and post, 6d.

PORTABLE TAPE RECORDER CABINETS

All Rexine covered

Tape Deck	Amplifier		Price
Lane Mk. VI	Premier	Mk. VI	£4/19/6
Truvox Mk. III	E.A.P.	T.D.1	£4/4/-
Truvox Mk. III	Premier	T.D.2	24/4/-
Truvox Mk. III	Trovox C	T.D.3	£4/4/-
Plus	Postage and	Packing 5/	

We carry a comprehensive stock of components by all leading Manufacturers.

Germanium Crystal Diodes. G.E.C. wire ended, 2/6 24/n doz.

PREMIER RADIO COMPANY

207 EDGWARE RD., LONDON, W.2.

TELEPHONE: AMBASSADOR 4033 & PADDINGTON 3271

Get better value for your money

SEND 21d. STAMP FOR OUR LATEST CATALOGUE




Grade 2, slightly soiled, complete with 10 valves, frequency range 18.5 Mc/s.-75 kc/s. in 5 wavebands. Cash £7/19/6, plus 10/6 packing and carriage.

A Power Supply Unit with output stage is available for above Receiver, the unit includes a built-in 6in. speaker. Cash £5/5/-, plus 5/packing and carriage.



COMMUNICATION RECEIVER P.C.R.2

6-Valve 3 wavebands 13-50, 190-570 and 900-2,000 metres, in black case with crackle front, illuminated calibrated dial, flywheel tuning, size $17\frac{1}{2} \times 10 \times 8in$. Cash £7/10/-, plus packing and carriage 10/6. Supplied complete with built-in A.C. Power Supply. Brand new and ready for use. Cash £9/19/6, or H.P. terms. Deposit £3/6/8 and 9 monthly payments 17/-, plus packing and carriage 10/6.



9 Valves (including Magic Eye), output 2 x 6BW6 valves in push-pull, output suitable for 3 or 15 ohms speakers. Ferrite Rod Aerials on medlum and long, "Gorler" permeability Unit on F.M. A.C. mains 200/250 volts, chassis 15in. long, 7½in. deep, 8in. high, dial 14½in./8in. Cash price £27/6/-, or on H.P. terms. Deposit £9/2/- and 12 monthly payments of £1/13/4, plus packing and carriage 7/6 extra.

These NEW PREMIER designs



BAND SUPERHET RECEIVER

BUILT FOR £7.19.6 Pkg. & Postage

Latest type Superhet circuit using 4 valves and metal rectifier for operation on 200/250 v. A.C. mains, waveband coverage short, medium and long. The attractive cabinet to house the Receiver is 12in. long, 64in. high, 54in. deep, can be supplied in either Walnut or Ivory Bakelite or wood. Instruction book 1/- post free, includes full constructional details and list of priced



TRF RECEIVER

BUILT FOR £5.15.0 Pkg. & Postage

The Receiver uses the latest type TRF circuit and includes 3 valves and metal rectifier for operation on 200/250 v. A.C. mains, waveband coverage medium and long. Cabinet details as for the 3-band Superhet. Instruction book 1/- post free, includes full constructional details and list of priced components.

LATEST TYPE 3 SPEED

SINGLE PLAYER By famous manufacturer with Crystal Turn-over Head for use on 100/250 v. 50-cycle A.C. mains, £6/19/6, plus packing and postage 5/-



ALL DRY BATTERY PORTABLE RADIO RECEIVER

MAY BE BUILT FOR £7.8.0 Pkg. & Postage

4 Miniature valves in a superhet circuit covering medium and long waves, Rexine covered cabinets 11½in. x 10in. x 5½in., in two contrasting colours, wine with grey panel or blue with grey panel. Please state choice when ordering. Instruction book 1/6 post free, which includes full constructional details and list of priced components.

BATTERY CHARGER

Will charge 2 v., 6 v. and 12 v. car battery at 1 amp. input 200/250 v. A.C. mains. Strong metal case finished in green hammered enamel, size 6in. long, 3\(\frac{7}{2}\)in. wide, 3\(\frac{7}{2}\)in. high, guaranteed 12 months. 35/6, plus 2/6 packing and postage.



T.S.L. ELECTROSTATIC SPEAKERS

By adding one or more of these Units to existing domestic loudspeaker systems the remarkable quality of the V.H.F. transmission and the superb brilliance of modern L.P. recordings can be faith fully reproduced, instructions supplied with each

Type LSH518 Price 17 6 Type LSH100 Price 21/-

Type LSH57 Price 12/6








by dealing with PREM




Complete with built-in power supply, ready for use. Cash £13/15/-, or on H.P. terms. Deposit £4/11/8 and 10 monthly payments of 20/4, plus packing and postage 5/-.

Magic Eye Tuning Indicator, ready to plug in, 19/- extra. This is a 5-valve permeability tuned Unit with illuminated and calibrated dial, two-position Switch, Gram. and F.M. (tuner switched off in Gram. position), A.C. mains 200/250 v. Dial size 11\(\frac{1}{2}\)in. X 3in. These Units have been "Soak Tested" before calibration to avoid Frequency Drift. Frequency Drift.



RADIOGRAM CHASSIS

5-Valve 3-waveband Superhet Receiver covering short, medium and long waves, Ferrite Rod Aerials, overall chassis size 12in. × 8in. high × 7in. deep, dial aperture 10in. × 4jin. Brand new and ready for use. Cash £12/12/-, or on H.P. terms. Deposit £4/4/- and 8 monthly payments of £1/3/6, plus packing and carriage 10/-.



BAND 3 CONVERTER 2 MODELS MIDLAND OR LONDON

Suitable for Premier 6in., 9in. or 12in. Televisors, or any home-built or commercial Televisor, will fit into existing Cabinet, complete with own A.C. power supply, tested and ready for use, switch operated for either Band 1 or Band 3 programmes. Price £7/7/-, plus packing and postage 3/6.

are all laboratory tested



4 WATT AMPLIFIER

MAY BE BUILT FOR £4.10.0 Pkg. & Postage

Instruction Book 1/- post free.

Instruction Book 1/- post free.

A steel case finished in black crackle with engraved panel is now available at 21/- extra. Valve line up 6SL7, 6V6 and 6X5, for A.C. mains of 200/250 v. Output transformer suitable for either 3 ohm or 15 ohm Speakers, negative feedback. Any type of pickup may be used, overall size 9in. x 7in. x 5in. The Amplifier may be supplied complete, tested and ready for use for £5/5/-, plus 3/6 packing and postage, or fitted into steel case, finished black crackle with engraved panel for £6/6/1. plus 3/6 to the proposed of the steel case, finished black crackle with engraved panel for £6/6/1. plus 3/6 to the proposed of the steel case, finished black crackle with engraved panel for £6/6/1. plus 3/6 to the proposed of the steel case, finished black crackle with engraved panel for £6/6/1. plus 3/6 to the proposed of the steel case, finished black crackle with engraved panel for £6/6/1. plus 3/6 to the proposed of the steel case, finished black crackle with engraved panel for £6/6/1. plus 3/6 to the proposed of the steel case, finished black crackle with engraved panel for £6/6/1. plus 3/6 to the proposed of the steel case, finished black crackle with engraved panel for £6/6/1. black crackle with engraved panel for £6/6/-, plus 3/6 packing and postage.



WILLIAMSON AMPLIFIER

MAY BE E15.15.0 Pkg. & Postage

or on H.P. terms. Deposit £3/18/9 and 12 monthly payments of £1/1/8. Absolutely complete and all components are guaranteed to Author's specification. May be supplied completely wired and tested for cash £20, or on H.P. terms. Deposit £5 and 12 monthly payments of £1/1/6, packing and postage 10/-. Williamson Output Transformer (to Author's specification), 3.6 ohms secondaries £4/10/-.


£4/10/-. Williamson Chokes, 12H., 150 mA., fully shrouded, 19/6, 30 H., 20 mA., fully shrouded, 11/9.

PRE-AMPLIFIER AND TONE CONTROL UNIT MAY BE

£5.5.0 Pkg. & Postage BUILT FOR

Suitable for use with the "Williamson" or any other Quality Amplifier. Two switched inputs with pre-set volume controls. Tone control, bass boost and cut, reble boost and cut, Output volume control, fitted into Steel box 10½in. X 3in. X 3in., silver hammer finished, complete with black Perspex panel engraved in silver. Power requirements LT 6.3 volts, 9 amp. HT 250 volts 5 mA. Kindly state HT voltage available, if over 250 volts, to enable the correct dropping Resistor to be fitted in the Pre-amplifier. Completely wired, tested and supplied with Valves.

B.S.R. MONARCH 3 SPEED **AUTOCHANGER**



(Dept. W.W.) 207 EDGWARE RD., LONDON, W.2.

Telephone:

AMBassador 4033 & PADdington 3271

TERMS OF BUSINESS

Cash with order or C.O.D. over £1. Please add 1/- Post Orders under 101-, 1/6 under 401-, unless otherwise stated.



take up too much of your time?

The necessity for "end of the line tests" is recognised on every radiogram production line. But you can save time here, as many set makers have discovered.

When you specify the Monarch Automatic Record Changer, a final gram test is unnecessary. You can depend upon the B.S.R. inspectors for this, for at the B.S.R. factories their word is final.



Harassed production engineers may like to know more of the Monarch. Literature is available upon request.



NOTE THESE STAR POINTS

- Exclusive "Magidisk" automatically selects 7in., 10in., and 12in. records, intermixed.
- ★ Plays up to 10 records at 33½, 45 or 78 r.p.m.
- ★ High compliance crystal cartridge fitted with dual sapphire styli.
- * "Rotocam" centralized control is simple, foolproof and trouble-free.
- ★ Independently tested Monarchs have completed equivalent of over 90 years' faultless performance.

MONARCH

world's finest autochanger



BIRMINGHAM SOUND REPRODUCERS LTD · OLD HILL · ENGLAND

Wireless World

ELECTRONICS, RADIO, TELEVISION

Managing Editor: HUGH S. POCOCK,	M.I.E.E.			
Editor: H. F. SMITH			JANUARY	1956
Assistant Editor: F. L. DEVEREUX,	B.SC.			
	Editorial Comment			1
In This Issue	Further Notes on the Sensitive Three-Valve T.R.F. Receiver		H. E. Styles	2
	East-West Hemisphere V.H.F. Link			3
	1177 1 1 C 1177 1			4
	Loudspeaker Enclosure Design—1 .		E. J. Fordan	8
	Ninth R.S.G.B. Exhibition			15
	Books Received			17
	7 47 5 4		G. H. Russell	18
				23
	Tetrodes with Screen Feedback .			24
	TO 1 1 1 1 1 1 1 1 1 1 1 1 1 1 1 1 1 1 1		4	26
	T TITLE			27
	UL Output Transformers D. M. Lea			29
	Technical Man-Power			32
	Television in Switzerland			33
		•	J. A. Saxton	36
VOLUME 62 NO. 1	Manufacturers' Products			40
PRICE: TWO SHILLINGS	Telegee		D. A. Levell	41
	The Nyquist Diagram at Work	. "(Cathode Ray"	43
FORTY-FIFTH YEAR	Short-Wave Conditions			48
OF PUBLICATION	January Meetings			49
	Random Radiations		" Diallist"	50
	Unbiased		" Free Grid"	-52

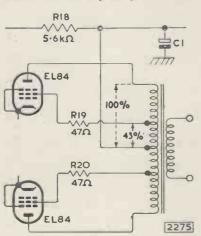
PUBLISHED MONTHLY (4th Tuesday of preceding month) by ILIFFE & SONS LTD., Dorset House, Stamford Street, London, S.E.1
Telephone: Waterloo 3333 (60 lines). Telegrams: "Ethaworld, Sedist, London." Annual Subscription: Home and Overseas. £1 12s. 6d.
U.S.A. and Canada \$5.00. BRANCH OFFICES: BIRMINGHAM: King Edward House, New Street, 2. Telephone: Midland 7191.
COVENTRY: 8-10. Corporation Street. Telephone: Coventry 5210. GLASGOW: 26B. Renfield Street, C.2. Telephone: Central 1265.
MANCHESTER: 260, Deansgate, 3. Telephone: Blackfriars 4412. OVERSEAS OFFICES: U.S.A.: 111, Broadway, New York, 6, N.Y Telephone: Dlgby 9-1197. CANADA: 74, College Street, Toronto, 2, Ontario. Telephone: Walnut 4-5631.



CIRCU VALVES. £

37. "DISTRIBUTED LOADING" FOR TWO MULLARD EL84's IN PUSH-PULL

A pentode push-pull output stage is conveniently operated with 'distributed loading' by connecting the two screen grids to tappings on the primary of the output transformer. The screen grid load is common with part of the anode load. Instead of being bypassed at a.f., as they are for normal pentode push-pull, the screen grids are fed with a voltage which varies during the a.c. cycle. In effect feedback is applied in the output stage itself, and the operation of the stage, in principle, is somewhere between that of a triode and a pentode. Connecting the output pentodes as triodes is equivalent to moving the screen grid taps to the anode ends of the primary. For the normal pentode connection, the screen grids would effectively be connected to the centre-tap. Power output is inevitably slightly less than can be obtained with conventional pentode operation, but distortion within the power range of the distributed load stage is very much lower than at the same levels in the normal push-pull pentode stage. In practice the distributed load stage results in a good compromise between the low distortion of a triode and the high output of a pentode, whilst retaining the high sensitivity of the pentode stage. Because of the voltage feedback via the screen grids, the output impedance of the stage is considerably less than with normal pentode operation, being about 8000Ω in this arrangement. A distributed load output stage for two Mullard EL34's has already been described



by W. A. Ferguson in his article in the May and June, 1955 issues of "Wireless World". A similar type of output stage can also be used for two Mullard EL84's in push-pull with an output transformer having the appropriate anode-to-anode loading and screen grid taps. The operating conditions are given in the table, the cathode current Ik being the sum of the anode and screen grid currents.

The circuit diagram shows the output stage of the Mullard '5-10' amplifier adapted for distributed loading. The screen grids are taken to the taps on the primary of the output transformer via the existing stopper resistors R19 and R20 of 47Ω . The centre-tap is fed from the reservoir capacitor C1. The

dropper resistor R18 in the h.t. line must be increased from 1.2kΩ to 5.6kΩ to maintain the same d.c. conditions in the first two stages, as it no longer carries the screen grid current.

The anode-to-anode loading should be 8kΩ, corresponding to the normal loading published for the original circuit. Best results are obtained with each half of the output transformer primary tapped at about 43% of its number of turns, counting from the centre-tap. Suitable output transformers are the Parmeko P2642 and the Partridge P4014. In the feedback loop C12 will normally be 100pF for a 15Ω loudspeaker or 220pF for 3.75Ω .

The lower part of the table gives a comparison between the performance of the '5-10' circuit with the original pentode push-pull (A) and distributed load operation (B). The measurements were made on circuits modified according to the information given in the "High Quality Sound Reproduction" booklet. Distortion is very much reduced in the distributed load circuit whilst retaining the original design rating of 10 watts. The maximum power output of 11 watts at the overload point (onset of clipping with sine wave input) is somewhat less than for the original circuit. However, the rate at which distortion increases beyond the 11-watt point (that is, the slope of the Pout/Dtot curve) is very much less than for the basic circuit driven beyond 14 watts. There is virtually no change in the frequency response. Overall stability is considerably better than in the basic design, partly because the lower distortion is obtained with reduced loop gain.



Reprints of this series of advertisements with additional notes can be obtained free from

VALVE OPERATING CONDITIONS Each screen grid tapped into anode load at 43% of turns from centre tap (h.t.)-

V_a	300V
V_{g_2}	300V
.Ik(0)	$2 \times 40 \text{mA}$
Ik(max. sig.)	$2 \times 45 \text{mA}$
Rk (per valve)	270Ω
Vin (g1-g1) r.m.s.	18V
R _{a-a}	$8k\Omega$
Pout	11W
Dtot	0.7%

PERFORMANCE OF '5-10' CIRCUIT


A. Conventional pentode push-pull output stage

B. Distributed load output stage

			A	D
	Rated power output		10W	10W
	Overload point		≐14W	≐11W
	Sensitivity across		•	
	volume control		40mV	40mV
	Harmonic distor-			
	tion (10W, 400c/s)		0.3%	≐0.1%
	Intermodulation		0.0 70	/0
	distortion (at 10W,			
	for 40c/s and			
	10kc/s in 4:1 ampli-			
	tude ratio)		2.00/	≑1.0%
	'Beat-note' distor-		2.0 /0	-1.0 /0
	tion at 10W for:			
	(i) 9kc/s and			
	10kc/s with			
	equal ampli-		0.050/	0.25%
	tudes	*	-0.23 70	0.23 %
	(ii) 14kc/s and			
,	15kc/s with			
	equal ampli-		0.40/	0.000/
	tudes		0.4%	0.33%
	Loop gain at		0435	
	1000c/s		26dB	20.5dB
ú				

MULLARD LTD., Technical Service Department, Century House, Shaftesbury Avenue, London, W.C.2

BRIMAR



ransistors are good!

These long life transistors in your circuits will save space and power and incidentally save weight.

Brimar transistors are the result of extensive development. Exhaustive tests have proved their reliability over a long period.

Brimar are now able to offer several types in small quantities for development work.







The BRIMAR TP1 and TP2 are point contact, in type, germanium transistors.

Type TP1 may be used in control and switching circuits at frequencies up to 100 Kc/s, and will work consistently and reliably within this range.

Type TP2 may be used as an amplifier or oscillator at frequencies up to 2 Mc/s.

Collector dissipation 150 mW max. at 20°C.

The BRIMAR TS1, TS2 and TS3 are p.n.p. alloyed junction transistors intended for use in low frequency applications up to 500 Kc/s. These transistors replace the earlier types TJ1, TJ2 and TJ3, and are fully hermetically sealed. They are thus immune from the effects of humidity and noxious atmospheric conditions. The small size and low power consumption of these transistors permits the design of light, compact equipment. Since the cases are of metal there is little danger of accidental fracture, and the transistors are also thereby rendered lightproof.


Collector dissipation 50 mW at 20° C.

Send for data sheet of these transistors to

Standard Telephones and Cables Limited

Publicity Department: FOOTSCRAY, SIDCUP, KENT. FOOtscray 3333

ATLAST ...



A CERAMIC PICK-UP CARTRIDGE WITH ALL THE ANSWERS...

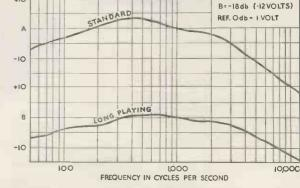
FOR ALL CLIMATIC CONDITIONS \
MECHANICAL ROBUSTNESS \

SMOOTH RESPONSE \
LOW HARMONIC AND INTERMODULATION DISTORTION \
HIGH NEEDLE TIP COMPLIANCE \

GOOD OUTPUT \



Here it is at long last—a ceramic gramophone pick-up cartridge that will readily withstand the rigours of climatic extremes of temperature and humidity and yet has all the other virtues hitherto not associated with ceramic-type pick-ups. Consider the features listed above; they add up to a very good pick-up by any standards and represent a genuine triumph for Cosmocord research and production. The G.P.61 is of the turnover type and the easily replaceable cantilever styli are so designed and mounted as to damp out completely any stylus or other resonance.



A= -846 (-4 VOLTS)



. . always well ahead

ACOS devices are protected by patents, patent applications and registered designs in Great Britain and abroad.

"BELLING-LEE"

NOTES

FURTHER THOUGHTS ON LICHFIELD

By the time this is in your hands, we expect to have the aerial of our band III test transmitter on the I.T.A. site near Lichfield, raised from the 85ft. "Skytower" to the platform level of the I.T.A. mast, which is approximately 340 feet above the 500-foot site. This should make a tremendous difference to the signal received in the Wolverhampton-Birmingham area; much of which is at present in the shadow of the Sutton Coldfield ridge. engineers have prepared a contour section on the Lichfield-Droitwich radius and this is reproduced below graphically showing the relative conditions.

Those responsible for the erection of aerials are urged to take advantage of every possible day to get the maximum number of aerials erected before snow and frost conditions set in. It is not advisable to erect multi-element aerials on a bearing only, the array should be lined up on a picture, and where the television receiver on the site does not cover band III, and is not of the kind where a converter is easily plugged into the aerial socket, it may well be worth while taking a suitable band III receiver to the site to enable the aerials to be correctly orientated. Set conversion work can, of course, be carried out in comfort in all weather.

It is estimated that out of 800,000 receivers in the area likely to be covered by the I.T.A. Lichfield transmitter, there may be 100,000 which cannot be converted, for economic or other reasons. This leaves a potential 700,000 to be converted to receive both the B.B.C. and the I.T.A. bands.

There is a tremendous amount of work to be done if all viewers are to be able to see the commencement of the I.T.A. transmissions.



Cross-section through Lichfield, Sutton Coldfield and Birmingham.


Advertisement of

BELLING & LEE LTD.

GREAT CAMBRIDGE RD., ENFIELD.

MIDDX.

Written 24th November, 1955



PRINTED CIRCUIT CONNECTORS

The "Belling-Lee" range offers a very wide choice of mounting arrangements, covering most present applications. Moulded from phenolic material and based on a 4-contact unit, they can be mounted end to end to produce a practically unlimited line of contacts, or they can be "stacked" (with spacers) for compound mounting.


They are suitable for mounting on ceramic and laminated plastic printed circuits. On small-sized printed circuits the connector socket assembly will often give mechanical support as well as electrical connection. The ribbon contact strips are gold-plated for indefinite storage life and are provided with holes in the tag for the anchoring of wires before soldering. The free end of each contact is looped back into the moulding, thus retaining its sprung position. These strips retain sufficient flexibility for insertion into drilled or punched holes in mating circuits and can be bent as required.

Plugs and sockets are mounted with standard 8 BA nuts and bolts. Their length is governed by the thickness of the mounting plate.

COAXIAL OUTLET BOXES

The L763 Double Outlet Box has two standard coaxial outlet sockets and a "Star" matching network between the incoming cable and the outlets, which prevents initial interaction. When two receivers are connected, the input to each is 6 dB down. It is designed for use in demonstration rooms, workshops and laboratories; or where neighbours in semi-detached or terraced houses wish to share a television

aerial installation.



L735 (shown) Single Coaxial Outlet Box. This popular surface mounting outlet box is designed primarily for neat and efficient termination of television aerial installations. It is also suitable for certain laboratory and test bench installations. It will accommodate feeders up to 5/16 in. dia.

The die-cast casing maintains continuity of screening.

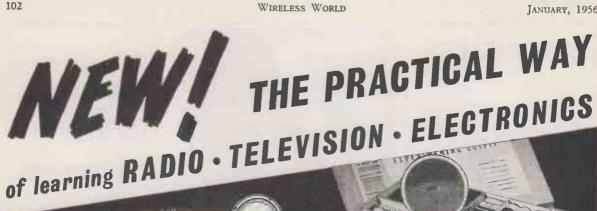


BELLING & LEE LTD

GREAT CAMBRIDGE RD., ENFIELD, MIDDX., ENGLAND

Telephone. Enneld 3322

leiegrams Kadiobel, Enrield





COMPLETE EXPERIMENTAL COURSE in RADIO ENGINEERING and SERVICING

An entirely new series of courses designed to teach Radio, Television and Electronics more quickly and thoroughly than any other method. Specially prepared sets of radio parts are supplied and with these we teach you, in your own home, the working of fundamental electronic circuits and bring you easily to the point when you can construct and service radio receivers, etc.

Whether you are a student for an examination; starting a new hobby; intent upon a career in industry; or running your own business — these Practical Courses are ideal and may be yours at very moderate cost.

With these outfits, which you receive upon enrolment and which remain your property, you are instructed how to build basic Electronic Circuits (Amplifiers, Oscillators, Power Units, etc.) leading to designing, testing and servicing of complete Radio and Television Receivers.

NEW TELEVISION COURSE including a complete set of equipment dealing with the design, construction and servicing of a high quality television receiver.

Courses (with equipment) also available in many other engineering subjects.

COURSES FROM 15/- PER MONTH

An educational organisation serving the E.M.I. Group of Companies which include "HIS MASTER'S VOICE," MARCONIPHONE, COLUMBIA, ETC.



Dept. 127X, Grove Park Road, London, W.4.

Please send me your FREE book on Practical Courses.

Subject(s) of interest......

NAME

ADDRESS

JANUARY/56 IC.68A

MARCONI-SIEMENS


Five Band Split Privacy Radio Telephone Equipment

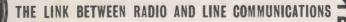
(TYPE HW 12)

This equipment, which may be switched in or out of use at the radio terminal, provides a very high degree of privacy for speech on a radio-telephone circuit by:-

- (1) splitting the speech band of 250-3000 c/s into five sub-bands of 550 c/s and recombining them in different relative positions,
- (2) inverting the frequency range of any one or more of the sub-bands, and
- (3) rearranging the combination of the sub-bands simultaneously at both ends of the radio-circuit in accordance with a pre-arranged sequence at controlled intervals between 4 and 20 seconds.

The resulting speech band, which modulates the transmitter, is unintelligible and the frequent regrouping of the sub-bands, with or without inversion precludes any simple method of interception. A reversal of the process at the distant terminal restores the original speech. The processes involved are reversible, thus common channel equipment can be used for both transmission and reception. Amplifiers in the privacy path compensate for the losses in band splitting and recombining. The simultaneous switching system, operates by means of relays under the control of a synchronous motor driven by a high precision crystal oscillator, this does away with the need for a transmitter pilot tone.





Full technical details of this and other Marconi-Siemens equipment, which provides completely integrated radio and line telegraph and telephone systems may be obtained from either

MARCONI'S WIRELESS TELEGRAPH COMPANY LIMITED, CHELMSFORD, ESSEX OR SIEMENS BROTHERS & CO., LIMITED, WOOLWICH LONDON, S.E.18

ilimited space:

THERE'S THE

PLACE

Plessey "CASCAP"

GAPAGITORS

With the birth of CASCAP, many of the Inherent difficulties in the design and production of certain types of Radio and Electronic equipment were instantly overcome. They were, of course, mainly considerations of space and economy in relation to the final product's performance. Compact, reliable and inexpensive, CASCAP capacitors ranging in value between 0.0005 mfd, and 0.01 mfd, are readily available. They are ideal for radio and electronic applications such as R.F. decoupling where precision of capacitance value is not of primary importance.

A NEWER APPLICATION. The present-day demands for compact items of electrically operated merchandise-mostly in the mass consumer field—give CASCAP a new and important role to play.

In view of the legal obligation to Install suppressors in such products as electric razors, hair driers and the like and the space limitation factor in fabrication, CASCAP certainly provides a timely answer to what would otherwise have been a considerable problem to manufacturers.

Further information is supplied in Plessey Publication No. 764/1. A copy will be mailed, together with a sample Cascap capacitor, at your request.

ASCAD

-01 500 V

Cascap Capacitors are produced by

Special ELECTRONIC APPARATUS for Industry and Government Departments



This specially adapted 12-channel electro-encephalograph was supplied by Ediswan for electro-medical recording in conjunction with the "mancarrying" centrifuge

at the R.A.F. Institute of Aviation Medicine.

Special equipment such as this is regularly being developed and produced by Ediswan for Industry and Government Departments.

Ediswan Engineers have wide experience and they are backed by first-class drawing offices and factories accustomed to working to the appropriate Government specifications.

Enquiries for this type of equipment will receive careful attention.




THE EDISON SWAN ELECTRIC COMPANY LTD., 155 Charing Cross Road, London, W.C.2

Telephone: Gerrard 8660

Member of the A.E.I. Group of Companies

Telegrams: Ediswan, Westeent, London



POST THE COUPON TODAY FOR OUR BROCHURE ON THE LATEST METHODS OF HOME TRAINING FOR OVER 150 CAREERS AND HOBBIES

THE ADVANTAGES OF E.M.I. TRAINING

- The teaching methods are planned to meet modern industrial requirements.
- ★ We offer training in all subjects which provide lucrative jobs or interesting hobbies.
- ★ The student is taken carefully and thoroughly through his chosen subject.
- A tutor is personally allotted by name to ensure private and individual tuition.
- ★ Free advice covering all aspects of training is given to students before and after enrolment with us.

NEW

LEARN THE PRACTICAL WAY — COURSES WITH EQUIPMENT

With many courses we supply actual equipment thus combining theory and practice in the correct educational sequence. The equipment, specially prepared and designed, remains your property. Courses include: Radio, Television, Electronics, Draughtsmanship, Carpentry, Photography



Equipment supplied upon enrolment and remains your property.

PRIVATE AND INDIVIDUAL TUITION IN YOUR OWN HOME

Advertising
Aeronautical
Engineering
Automobile
Engineering
Banking
Book-keeping

Accountancy

Banking
Book-keeping
Building
Business
Management
Carpentry

Chemistry
Civil Service
Civil Engineering
Commercial Subjects
Commercial Art &
Drawing

Customs & Excise Officer Draughtsmanship

Economics
Electrical
Engineering
Electronics
Fashion Drawing
Heating &
Ventilating

Engineering
Industrial
Administration
Journalism
Languages
Marine

Engineering Mathematics M.C.A. Licences
Mechanical
Engineering
Motor Engineering

Photography
P.M.G. Licences
Police
Production
Engineering
Public Speaking
Radar

Radio & Television Servicing Radio Engineering Refrigeration Retail Shop

Management Salesmanship Sanitation Secretaryship Shorthand & Typing

Sound Recording Structural Engineering

communications
Television
Time & Motion
Study

Tracing
Welding
Writing
Workshop Practice

Works
Management
and many others.

Also courses for University Degrees, General Certificate of Education, B.Sc.Eng., A.M.I.Mech.E., L.I.O.B., A.C.C.A., A.C.I.S., A.M.Brit.I.R.E., A.M.I.I.A., City & Guilds Examinations, R.S.A. Certificates, etc.

Courses from 15/- per month

EMI

INSTITUTES

THE ONLY POSTAL COLLEGE WHICH IS PART OF A WORLD-WIDE INDUSTRIAL ORGANISATION

POST THIS COUPON TODAY

Please send without obligation your FREE book.

E.M.I. INSTITUTES Dept. 127k,

Grove Park Road, London, W.4.

NAME

ADDRESS

SUBJECT(S) OF INTEREST
(We shall not worry you with personal visits)

JANUARY

1C38a



Most reliable sets are fitted with

EDISWAN

MAZDA


VALVES & ALUMINIZED TELEVISION TUBES

V.15

THE EDISON SWAN ELECTRIC CO. LTD. 155 Charing Cross Road, London, W.C.2 and Branches Telephone: Gerrard 8660 · Member of the A.E.I. Group of Companies · Telegrams: Ediswan, Westcent, London

MARCONI CRYSTALS

for precision filters 40-700 Kc/s






Lifeline of communication

MARCONI

Partners in progress with the 'ENGLISH ELECTRIC' Company Limited

MARCONI'S WIRELESS TELEGRAPH CO., LTD., CHELMSFORD, ESSEX. Tel: Chelmsford 3221

VORTEXION TAPE RECORDER



The amplifier, speaker and case, with detachable lid, measures $8\frac{1}{4}$ in. \times $22\frac{1}{2}$ in. \times $15\frac{3}{4}$ in. and weighs 30 lb.

PRICE, complete with WEARITE TAPE
DECK 484 0 0

 \bigstar The total hum and noise at $7\frac{1}{2}$ inches per second 50-12,000 c.p.s. unweighted is better than 50 dbs.

The meter fitted for reading signal level will also read bias voltage to enable a level response to be obtained under all circumstances. A control is provided for bias adjustment to compensate low mains or ageing valves.

★ A lower bias lifts the treble response and increases distortion. A high bias attenuates the treble and reduces distortion. The normal setting is inscribed for each Instrument.

★ The distortion of the recording amplifier under recording conditions is too low to be accurately measured and is negligible.

A heavy mu-metal shielded microphone transformer is built in for 15-30 ohms balanced and screened line, and requires only 7 micro-volts approximately to fully load. This is equivalent to 20ft. from a ribbon microphone and the cable may be extended 440 yds. without appreciable loss.

The .5 megohm input is fully loaded by 18 millivolts and is suitable for crystal

P.U.s, microphone or radio inputs.

A power plug is provided for a radio feeder unit, etc.
Variable bass and treble controls are fitted for control of the play back signal.

The power output is 3.5 watts heavily damped by negative feedback and an oval internal speaker is built in for monitoring purposes.

purposes.

The play back amplifier may be used as a microphone or gramophone amplifier separately or whilst recording is being made.

The unit may be left running on record or play back, even with 1,750ft. reels, with the lid closed.

POWER SUPPLY UNIT to work from 12 volt Battery with an output of 230 v., 120 watts, 50 cycles within 1%. Suppressed for use with Tape Recorder. PRICE £18 0 0.

We supply and recommend the Jason F.M. Feeder Unit. PRICE £16 12 7, including Purchase Tax.

3-WAY MIXER AND PEAK PROGRAMME METER

FOR RECORDING AND LARGE SOUND INSTALLATIONS, ETC.

One milliwatt output on 600 ohm line (.775V) for an input of 30 micro-volts on 7.5-30 ohm balanced input.

Output balanced or unbalanced by internal switch. The meter reading is obtained by a valve voltmeter with I second time constant, which reads programme level, and responds to transient packs.

Calibration in 2 db steps, to plus 12 db and minus 20 db referred to zero level. Special low field internal power pack supplies 8 valves including stabilising and selenium rectifier, consumption 23 watts.



Manufactured by

VORTEXION LIMITED, 257-263, The Broadway, Wimbledon, London, S.W.19

Telephones: LIBerty 2814 and 6242-3 Telegrams: "Vortexion, Wimble, London."

WESTON panel instruments

Both round and rectangular models of moving iron, moving coil, A.C. rectifier and H.F. thermocouple types are offered. In the range of rectangular instruments, which have been introduced to give the advantage of long, easily-read scales and to harmonize with rectangular panels, certain models are available with illuminated dials. Full particulars of types and ranges available are to be found in leaflets List Nos. W.1 and W.2, copies of which are available on request.

> Larger instruments, both round and rectangular and for switchboard or panel mounting are also available. These have scale lengths of 6" and 64" respectively.

SANGAMO WESTON LIMITED



Rectangular panel instruments are available with scale lengths of 2.5", 3.2", and 4.2". These offer the advantage of an increase in scale length of approximately 50% over their equivalent round models, for which they can be used as direct replacements using the same panel fixing below.



Round models are housed in cases of 2", $2\frac{1}{2}$ " and $3\frac{1}{2}$ " diameter and have scale lengths of 1.7", 2.1" and 2.8" respectively.

Enfield, Middx · Tel: ENField 3434 (6 lines) & 1242 (6 lines) Grams: Sanwest, Enfield

Scottish Factory: Port Glasgow, Renfrewshire. Port Glasgow 4151
Branches: London, CHAncery 4971 . Glasgow, Central 6208 . Manchester, Central 7904
Leeds, Leeds 30867 . Liverpool, Central 0230 . Wolverhampton, Wolverhampton 21912
Bristol, Bristol 21781 . Southampton, Soton 23328 . Brighton, Brighton 28497

Newcastle-on-Tyne, Newcastle 26867 Nottingham, Nottingham 42403



THE FINEST TAPE RECORDERS IN THE WORLD

See your nearest Grundig dealer or write to us for full details. GRUNDIG (GT. BRITAIN) LTD. (Dept. W) 39/41 NEW OXFORD STREET, W.C.1. (Electronics Division, Gas Purification & Chemical Co. Ltd.) G/TK 105



The Grundig TK 12 70gns. plus microphone from 64gns. Attractive H.P. terms available

TRADITION

YOUNG INDUSTRY

The oldest high fidelity amplifiers in the world are of LEAK manufacture. In 1945 as the result of war-time research in our laboratory we were able to offer, to an astonished world of audio engineers, amplifiers with a distortion content as low as 0.1%. A survey of engineering literature will confirm that we were the first manufacturers in the world to design and market amplifiers with such a small distortion content, and the magnitude of this advance can be gauged when it is remembered that the then accepted standard for laboratory amplifiers was 2% distortion. Our figure of 0.1% was received with incredulity, but it was subsequently confirmed by the National Physical Laboratory and this criterion is still an expected with increducing the confirmed by the National Physical Laboratory and this criterion is still an accepted world-wide standard.

With this clear lead on low-distortion amplifiers we were able to build up an export market much greater than the domestic one, and the increased volume of manufacture resulted in lower prices, which, in turn, brought real high fidelity amplifiers within the reach of the music-lover at home.

We have devoted 21 years entirely to the development and manufacture of audio products and we are proud of our position as the leaders in this field. We are also proud of the fact that the "Point One" amplifiers supplied to our first customers are still giving them results which, even now, cannot be surpassed. Our research and development departments are ever active, our pre-amplifiers have been re-designed for use with the latest input devices, and we have made great progress in the war on prices. From long experience, by the employment of new techniques and by extreme attention to design details during development work on the pre-production models, we enable our labour force to achieve a high output per man-hour. The labour costs thus saved offset the increased costs incurred for high-grade materials, components and finishes, and this together with quantity production (made possible only by a world-wide market) explains how quality products may be sold at reasonable prices.

To our old customers we give our thanks for their support and recommendation—the basis on which our Company has grown. Those who are seeking to obtain the highest quality of gramophone and radio reproduction would be wise to hear and inspect LEAK products which, with their tradition of excellence, represent the best that can be obtained.





TL/IO AMPLIFIER 'POINT ONE' PRE-AMPLIFIER

27 gns. complete

TL/10 POWER AMPLIFIER

A triple loop feedback circuit based on the famous TL/12. The output transformer is the same size as in the TL/12.

Maximum power output: 10 watts.

Frequency Response: ± | db 20 c/s to 20,000 c/s.

Harmonic Distortion: 0.1%, 1,000 c/s, 7.5 watts output.

Feedback Magnitude: 26 db, main loop.

Damping Factor: 25.

Hum: - 80 db referred to 10 watts.

Loudspeaker Impedances: 16 ohms, 8 ohms, and 4 ohms.

Write for leaflet W *

"POINT ONE" PRE-AMPLIFIER

The handsome gold escutcheon plate contributes to the elegant appearance, and blends with all woods.

Pickup
The pre-amplifier will operate from any pickup generally available in the world. A continuously variable input attenuator at the rear of the pre-amplifier permits the instantaneous use of crystal, movingiron and moving-coil pickups.

Radio
The radio input sockets at the rear permit
the connection of the LEAK V.S. tuner
unit. An input attenuator is fitted. H.T.
and filament supplies are available from the pre-amplifier

★ Distortion Of the order of 0.1%.

★ Hum Negligible, due to the use of recently developed valves and special techniques.

A Input selector
Radio, tape, records; any and all records
can be accurately equalised.
Treble
Continuously variable, + 9 db to — 15 db

at 10,000 c/s

★ Bass Continuously variable + 12 db to — 13 db

at 40 c/s.

* Volume Control and Switch ★ Volume Control and Switch The switch controls the power supply to the TL/10 power amplifiers

to the IL/II power amplitiers

**Tape Recording Jacks

An exclusive feature. Readily accessible jacks are provided on the front panel for instantaneous use with Tape Recorders which have built-in (low level) amplifiers.

ELECTROSTATIC LOUDSPEAKERS

Reprints of "The Gramophone" article (May, 1955), by H. J. Leak, summarising his work and findings on Electrostatic and Dynamic Loudspeakers, are available on request, free of charge.

H. J. LEAK & CO, LTD., BRUNEL ROAD, WESTWAY FACTORY ESTATE, ACTON, W.3

Phone: SHEpherds Bush 1173/4/5

Telegrams: Sinusoidal, Ealux, London

Cables: Sinusoidal, London

2

5

2

Ţ

,

THE "ESTRONIC" BAND III CONVERTOR



One of the most successful circuits for Band III conversion was published in the "Wireless World." May 1954. We offer a complete kit of parts including the specified EF80 valves, wound colls, drilled chassis, in fact, everything including a copy of the circuit diagram.

Mains components. If

Price only 42/6, post 2/6 extra. required, 25/- extra. READY TO WORK MODELS, 59/6 or with mains com-

BAND III AERIAL KIT

An interesting aerial, "The Folded V," was described in the July number of a T.V. magazine. We tried this and found it to be most efficient. It is simple to make. Kit comprises alloy elements and connectors, girstic centre place and swidle for mounting. Price \$/6, plus 1/p post.



THE TWIN 20 This is a complete fluorescent lighting fitting. It has built-in ballast and starter - stove

REGORD PLAYER FOR £4/10/-.



3-SPEED INDUCTION MOTOR

i-speed motor with metal turntable and rubber mat. Latest rlm drive with speed selection by knob at the side.

HI-FI PICK-UP

Ising famous Cosmocord HI-G turnover crystal. Separate to the speak supplier for each speed. Next bakelite case with sized juster for weight compensation.

SPECIAL SNIP OFFER THIS MONTH

The two units for £4/10/-, or 30/- deposit and four payments of 18/-, post and insurance, 5/-. Or fitted upon base, is illustrated, £5/10/-, plus 7/6 post and insurance.

MINI-RADIO



Uses high-efficiency Uses high-efficiency coils—covers long and medium wavebands and fits into the neat white or brown bakelite cabinet — limited quantity only. All the parts, including cabinet, valves, if fact. everything, \$\frac{24}{10}\left|-, plus 5\right|-post. Constructional data free 1/6.

with the parts, or available sparately, 1/6



MULLARD AMPLIFIER "510"

MULLARU AMPLIFIER "510"

A High Quality Amplifier designed by Mullard engineers. Robust high fidelity with a power output exceeding 10 watts and a harmonic distortion less than .4% at 10 watts. Its frequency response is extremely wide and level being almost; flat from 10 to 20,000 C.P.S.—three controls are provided and the whole unit is very suitable for use with the Collaro Studio and most other good pick-ups. The price of the unit completely made up and ready to work is £1;210/-, plus 10/- carriage and insurance. Alternatively, if you wish to make up the unit yourself we shall be glad to supply the omponents separately. Send for the Mullard amplifier shopping list.



MAINS ALL THREE

A handy midget 3-valve mains receiver giving powerful reception over medium wave band. All component parts, including valves, colls, tuning con-denser, resistors, etc., but not loudspeaker and cablnet, will cost you only 22/6 plus 2/6 post—data available separately 2/-. post free

MAKE A CONVECTOR



Almost any metal case can be converted into a useful convector type electric heater if you use our porcelain mounted element 250 watts small size. Price 2/6, post 6d.

CAR STARTER/CHARGER KIT

All parts to build 6- and 12-volt charger which can be connected to a "flat" battery and will enable the car to
be started instantly. Kit comprising the following:-
Malns transformer 19/6
5-amp, rectifier 17/6
Regulator Stud Switch 3/6
Resistance Wire 2/-
Resistance Former 2/6
Mains on/off Switch 1/-
0-5-amp. Moving Coil Meter 9/6
Constructional Data
or if bought all together price is 52/6, plus 2/- post and
packing

SOMWEAVE



This really lovely loudspeaker fabric we offer at approximately a third of to-day's cost. It is 42in. wide and our price is 12/per yard, or panels 12in. × 12in., 1/9 each. This is also very suitable for covering plaln wooden case, portable radio amplifiers, etc.

TRANSFORMER SNIP

11/6

Post 2/-Fully shrouded-standard 200-250 V. primary, 280-0-280 at 80 mA., 6.3 v. at 3 amp., 5 v. at 2 amp.



CONNECTING WIRE SNIP





This tuner is based upon the very successful circuit in the booklet published by Data Publications. We have made up nodels at all branches and will be right to demonstrate. Cost of all parts I cluding valves, prepared metal chassis, we and colls and stove enamelled scale, slow motion drive, pointer, tuning knob, in fact everything needed to make the complete unit, is 26/12/6. Data is included free with the parts or is available separately price 2/-.

WE ALWAYS HAVE A GOOD SELECTION OF CHASSIS

Redesigned and now built by the Cleveland Company-very good reports received.

THE "WINDSOR 5"



This is a 5-valve A.C. superhet covering the usual long, medium and short wavebands. It has a particularly fine clear dial with an extra long pointer travel. The latest type loctal valves are used and the chassis is complete and ready to operate. Chassis size 15 × 6 × 6in. Price £9/19/6, complete with 8in. speaker, Carriage and insurance 10/-H.P. terms if required.

THIS MONTH'S SNIP -



During the month only we are offering the famous R.A.F. Receiver Type R1155 at £1 below normal. Grade 1 condition £7/19/8. Grade 2 condition £8/19/6. All are aerial tested before destatch—circuit diagrams free. Non-callers please add £1 for carriage and transit case.



MAINS POWER PACK WITH OUTPUT STAGE

Plugs into and works the R1155 from the mains without any alteration, price £5/10/0.

CABINETS

WE CARRY A VERY VARIED STOCK **PLEASE** CALL

The one illustrated is the "Empress," it is undoubtedly a beautiful piece of furniture. It is elegantly veneered externally in figured is raised to convenient leve but is not drilled or cut. The lower deck acts as the motor board, again is uncut, it measures 16 × 14 and has a clearance of 5in, from the lid there is a compartment for the storage of recordings. Overall dimensions of this essentially modern cabinet are 3ft. wide, 2ft. 8ln. high and 1ft. 4lin. deep.

Price £14/14/-, carriage and insurance 20/-.



THIS IS ON OFFER AT APPROX. HALF COST TO MAKE

An impressive costly looking cabinet originally designed for T.V. but simple modification makes the cabinet sultable for radiogram; amplifier, tape re-corder, or reflex speakersize 23in. wide, 22in. deep and 37in. high. Limited quantity at £8/15/- each. carriage 12/6.

INDUSTRIAL OVERHEAD HEATER



This is a new type of overtype of over-head heater which in the main warms only the area within its radiant rays, and by so doing effects a very con-siderable saving of fuel. One user in fact claims much to run

much to run.

Perhaps one of
the best points about The Intray Major is that its
benefits are left innmediately, there is no warming-up
period. It is essentially a personal type of heater, having
its controls within easy reach of the operative. The
controls give four variations of heat and "Off."

At maximum heat the unit consumes 1 kW., which means
that overall cost of heating can be controlled at 1d. per
hour per operative (based on the average cost of electricity,
1d, per unit).

FINSBURY TAPE RECORDER



This is a fine instrument using the now-famous Truvox Model TR7U tape deck, in conjunction with a 4-valve amplifier specially designed tape work. for

It will provide recording and play-back of the highest fidelity. Its performance

most proprietary recorders of simiand as good as lar many marketed much higher prices

It will take all standard tapes up to 1,200it, providing up to two hours playing. It will also play new pre-recorded

tapes.

The instruments are carefully checked before dispatch and can be heard working at any branch.

Price, complete and ready to work \$9 gns., plus £1/10/-carriage and insurance, partly returnable.

carriage and Insurance, partly returnable. FOR HOME CONSTRUCTORS wishing to build equipment into their own cabinets the amplifier and tape deck are available separately, prices as follows:—
Travox TRTU Tape Deck. £23/2/- plus 10,- carriage. Finsbury Hi-FI Amplifier, complete with 8in. Speaker, £14/14/- plus 10/- carriage. Plus 10/- carriage. The first Microphone £2/10/-. Reel of Tape, £1/15/-. Speaker and Reel of Tape, £33/10/-, plus £1 carriage and insurance.

P.V.C. HEATER WIRE

This has a resistance of 16 ohms per it. It is wound on non-hygroscopic insulation and covered over with P.V.C shrunk sleeving Quite suitable for use underground or under water. Ideal also for twistlry around nones to stop freezing or to preheat liquid. Price 1/6 per yard.

SCRAMBLER EQUIPMENT



As used by Ministries and Forces for holding secret conversations. Works in conjunction with normal telephone equipment.

saving of fuel.

One user in Items available, all new and unused, are:—

Items of a standard G. P.O. desk type instrument with scrambler switch, complete with lead and junction box, price benefits from a standard convector type costing struction book. 21 refunded if returned within 14 days.

EX-ROYAL NAVY SOUND POWERED

TELEPHONE

These requires no batteries and will go for long periods long period without attention. Comment Complete generator sounder tion. that overall cost of heating can be controlled at id. per hour per operative (based on the average cost of electricity, id., per unit).

The infray Major is of particular use:—

(a) In large rooms, warehouses, lofts, machine shops, etc., where the cost of heating the whole room to a comfortable level would re too great.

(b) In airy rooms, garages, even in the open where ordinary heating is almost impossible.

(c) In rooms which, in the main have to be kept cool.

c.g., food storage chambers, beer cellars, etc.

(d) For cubicle heating particularly in hospitals and clinics where spasmodic but immediate heating is required.

(e) Ia any situation where local heating is required occasionally but quickly.


(f) In the sick bay, over the emergency couch, where large with the sick bay, over the emergency couch, where and the warment of the word of the w and sounder
which gives a
high pitched
note, easily
heard above any other
noise. Also fitted with
an indicator lamp which
in wife altuations can



STANDARD
OPEN RACK
6ft. bigh and 19
in. wide, heavy
steel construction. Holes driled and tapped at
the standardized
spacings. Price anacings. £3/15,-, plus

ENCLOSED
RACK
with sheet metal
enclosed sides
(vented), fitted
handle and closling bars. Price
\$6/15/-. plus
carriage.

TETRODE TYPE VT31



This is a high-powered air-coooled tetrode. Specification of which is as follows:— Hester volts 11.25, heater current 8 amp. maximum anode voltage 5 kV., anode dissipation 250 wats, size approximately 14in long and 6in across the bulb. Limited quantity only at £4 each still in original sentance.

IMPORTANT NOTE

Owing to the bulkiness of many of the items listed on this page, it may not he possible to keep stocks at branches, therefore please telephone confirmation that the item is actually at the branch before Journeying specially to see a contact of the property of the proper

UNITS FOR CONTROLLED AUTOMATIC ROTATION



We have brand new still in original unopened packing cases as shipped from America, two items of equipment which form part of the radar system RG4. These two units work together to form a still the still th

part of the radar system RC84. These two units work together to form a Tower rotating device, with remote control. Item 1, known as Tower 24A, is in fact the geared driving motor which rotates the mast. This is quite a heavy construction and would rotate the mast. This is squite a heavy construction and would rotate which enables the azimuth position of Tower 24A to be controlled from a remote point. Conversely, it enables the azimuth position of the tower to be known at any time. Both the Tower and the Indicator contain selsyn transmitter/receivers and it is these that provide the impulses which cause the aerial to totate backwards or forwards. The equipment is intended for 11 voil A.C. mains but will perste from a law line is the mast and the provide the impulses which cause the aerial to totate backwards or forwards. The equipment is intended for 11 voil A.C. mains but will perste from a law line is formered through step down in the law of the law of

CHARGING SWITCHBOARD



reed this Switchboard through a Mains Transformer and tectifier giving 24 volt D.G. up to 50 amps. and you have an excellent multi-circuit charger for simultaneously charging several batteries at different currents. This is no ex-Government switchboard rated at 550 watts 18 volts fitted into steel cases with doors. It contains three reverse current relays, one voltmeter, one main ammeter, two secondary ammeters and three variable resistors for controlling circuits. These are brand new, in original wases. Price £4/10/*, carriage 10/*.

We can supply a 12 volt., 50 amp, Mains Transformer at £4/5/* plus 5/* carriage.



AUTOMATIC MOTOR STARTER

Ī

remote control of motor between 1 D.C. motor between 1 and 3 kw., adjustment for 100 v. or 230 v. Unused and in first-class condition, complete with metal and wired glass cover. Price £10, carcover.

RELAYS P.O. 3000 TYPE



ELECTRONIC PRECISION EQUIPMENT LTD.

Kilburn Phone: MAI 4921 Thursday 249 Kilburn High Road,

42-46, Windmill Hill, Ruislip, | 152-153 Fleet St., E.C.4 Middlesex Phone: RUISLIP 5780 Half-day Wednesday

Phone: FLEET 2833

Half-day Saturday

29 Stoud Green Road, Finsbury Park, N.4 Phone: ARCHWAY 1049 Half-day Thursday

Post orders should be addressed to E.P.E. LTD., M.O. Deot 2, 123, TERMINUS ROAD, EASTBOURNE. All enquiries to Eastbourne address and please enclose S.A.E., terms are cash with order Grams . " Radiotrade '

TRADERS

	Thone ito. delitidid sirilo	
1	BARGAIN OFFER OF BATTERIES	ı
ĺ	44 v. Heavy Duty Bell Battery. Size 61 x 41 x 21 in 4/6	ı
	72 v, H.T. 1.5 v, L.T. Size 6 x 5 x 12 in	
	150 v. H.T. Size 2½ x 5½ x 1¾in	
ľ	6/4 v. Size 2½ x 1½ x 3½in	
	All batteries sealed and unused. All plus 1/0 post and pkg. Special	

reduction for quantities.		_
ELECTROLYTIC CONDENSERS	Per	
16 mfd. 375 v., 2/- each		21/-
20 x 20 mfd. 275 v. 2/3 each		24/-
24 mfd. 350 v. 1/6 each		15/-
24 mfd, 450 v, 2/3 each		24/-
Condenser Clips for above		3/6
BIAS CONDENSERS		
50 mfd. 12 v. Single Hole Fixing I/- each		10/6
100 mfd. 6 v. Tag End 10d, each		9/-
50 mfd, 50 v, 1/3 each		12/-

BLOCK PAPER	CONDENSERS		
4 mfd. 400 v. D.C	. 3/6 each. Many other	types in stock.	Your enquir

invited.			
MIDGET MICA CONDENSERS0001, .0002, .0003, .0004, .	0005		
200 Assorted Moulded Micas. Popular Values	£2	10	0
200 Assorted Silver Micas. Popular Values			0
200 Assorted Carbon Resistors: 1, 1 and 1 watt. Good selection		10	0
SPECIAL OFFER			

			T L CIAL OIT LN	
1	0.1 6-1	2 000	t Mansbridge Condensers.	Height 64in.
а	\A/: d. L 21:	Donah 21in	Fixing Centres 4in. Plus I	1- nose 516
١	AAIGEU 2211	n. Depth agin.	rixing Centres vin. rius i	1- hose 2/0

PAXOLIN SHEET

-- No GER--- 2977/8

 $18 \times 4\frac{1}{2} \times 1/16$ in., 1/= each; $10 \times 10 \times 1/32$ in., 1/= each; $20 \times 10 \times 1/32$ in., 2/-

RESISTORS

Carbon † watt 2/6; † watt 3/-; 1 watt 4/-; 2 watt 6/- per doz.
WIRE WOUND AND VITREOUS. 5-watt 1/6; 10 watt 2/6; 15 watt

			Guaranteed 8/6 each
0-500 mA.	21in. Flush Mounting.	Brand new.	Guaranteed 10/6 each.

4-Way push button units 2/6 each	
Push Button Knobs	
SLEEVING. 2 mm. 2/6; 3 mm. 3/6; 4 mm. 4/6; 5 mm 5/6 pe	
POINTER KNOBS. Small black with white line, standard fin.	

spindle	
WANDER PLUGS. Red and Black	
PHILIPS TRIMMER TOOLS. I/- each	10/6 doz.

•		 	 		1
				Limited quantity,	
П	price	 	 	£2 10	0 each

WEARITE COILS. PA4, PO4, PA5, PO5, 1/3 each	
VALVE HOLDERS. Moulded B9A 7/6; B7G 6/-; Int. Oct. 9/-;	
Eng. Oct	4/6 doz.
VALVE HOLDER FITTED WITH LOWER CAN I/6 per doz. extra	
Screening Cans for B7G and B9A	
Paxolin V/H Int. Oct. B9A, B7G 5/- per doz.; Eng. Oct., 5-pin,	-, -,-
I avenue the mer occi - it is a to be come and a come but	

7-pin STANDARD SCREENING CANS 3-piece 1/- each; Spring loaded BELLING-LEE PLUGS AND SOCKETS, 5-pin 1/9; 7-pin 2/-; 2/6 each AIR SPACED TRIMMERS 5, 10, 15, 20, 25, 50 and 75 of pre-

set and spindle types 21- each 21/- doz. PYE PLUGS AND SOCKETS 1/6 per pair, "Tee" pieced 1/9 each 8/6 gross POST OFFICE LAMP JACKS No. 10 1/- each 9/- doz. 3/- doz. BULGIN P73 3-pin plugs and sockets, and P74 2-pin plugs and sockets are

OUTPUT TRANSFORMERS. Multi-ratio, 5/- each; Pentode

or power 4/- each WESTECTORS, WX5, WX12, W12, W4, 1/- each 9/- doz. ARCOLECTRIC (Whitney Lamp), Red, Green, Clear, 1/6 each 15/- doz. SIGNAL LAMP HOLDERS. Panel mounting, complete with adjusting lampholder, 2/- each 21'- doz

JONES PLUGS AND SOCKETS. 4-pin 2/6; 6-pin 3/-; 8-pin 3/6; 10-pin 4/-; 12-pin 61- pair CASH WITH ORDER OR C.O.D. ALL ORDERS DEPT.W.1
ALL ORDERS FOR LESS THAN £2 ADD POSTAGE

We Invite your enquiries for items not listed

Trade Counter open 9 to 6 Monday to Friday Callers Welcomed

WHOLESALE, MANUFACTURERS' AND EXPORT ENQUIRIES INVITED

-MIDLAND INSTRUMENT CO.-

HAND GENERATORS, generates 28-v. L.T. and 300-v. H.T. through enclosed gearbox coupled to the generator, complete with ratchet handle, with data for converting in a few minutes to a 200/250 v. A.C./D.C. motor with final drive of approx. 60, 12 and 2 r.p.m., unused 17/6, post and packing 2/6

HOOVER ROTARY TRANSFORMERS, midget type, input 12 v., output 365/310 v. at 30 m/A., size 4½in. long, 2in. dia., weight 20 oz., new boxed, 15/-, post 1/3.

BOXEd, 15/-, post 1/3.

ROSS ACHROMATS, unmounted, 5 types all 40 mm, dia., t/1.7, f/2, f/2.3, f/2.7, t/3, focal lengths are approx. 2½in., 3in., 3½in., 4in. and 4½in. respectively, new and perfect, 10/- each, post 6d.

SELSYN TRANSMITTERS (Magslips), 3in. type, pure synchron x-y-1-2-3, suitable as master or slave, 50 v. 50 cycle single phase A.C. operated. When two or more of these are wired up, the rotation by hand (or other means) of one, will result in a 100 per cent. follow in the other(s), both clockwise or anti-clockwise, supplied brand new with test report, in tropicalised sealed cartons. Value, £8 each, our price 25/-, post 2/-, 2 for 50/-, post paid with wiring diagram.

HIGH-LOW IMMERSION HEATERS, 230-250 v. 2,000 watts, removable link for 3-heat control, plated copper stem 18in. long from fixing screw, requires 19in. dia. tank hole, removable brass top termination cover with insulated cable bush, new, unused, 45/-, post paid.

INFRA-RED RECEIVERS TYPE 5C/3157. A hand-held instrument for INFRA-RED RECEIVERS TYPE 50/3151. A hand-held instrument for direct viewing of otherwise invisible sources of infra red, consists of the focussing optica lsystem, infra-red filter, image invertor cell, eyepiece magnifier with length of screened H.T. cable, requires 2 kV. to 4 kV taking infinitesimal current to operate, size 6in. long, 22in. dia., weight approx. 1 lb., new unused, fraction of original cost, 30/-, post 1/6.

VENNER TIME SWITCHES, 200/250 v. (state voltage), A.C. mains, 10-amp. mercury switch contacts, A.C. sync, motor loads the spring-driven jewelled lever clock movement, runs for 40 hours disconnected, "in" and "out" within the 24-hour automatically compensated solar dial, external on/off switch, in diecast cases with glass window in hinged lid, guaranteed perfect, original cost about £12. Our price 60/-, post 2/6.

RADIO SETS AN/APS-13. R.C.A. manufacture, complete with 17 valves, of which 16 are miniat. res, nine 6AG5, five 6J6, two 2D21-RMA, and one int. oct. OC3/VR-105, also motor generator input 27 v., output 285 v. at .075 m/A., relay and many other components, contained in a very smart black crackle aluminium case size 15in. × 7in. × 7in., brand new in sealed cartons with Instruction manual, a real bargain as many of the valves are worth 25/- to 32/6 each, our price 75/-, carriage 5/-. Scot. 7/6, N.I. 10/-.

Many other bargains; send 3d. with S.A.E. for current lists. MIDLAND INSTRUMENT CO., MOORPOOL CIRCLE, BIRMINGHAM, 17 Tel.: HAR 1308_

RCA TRANSMITTERS. Type ET-4331. I kW. (telephone); 1.4 kW. (telegraph). Frequency range 3 Mc/s to 20 Mc/s.

S.C.R. 399 complete with petrol generator P.E.95G (10kw.). BC610 TRANSMITTERS with speech amplifier, aerial tuning unit, etc. Brand new.

RCA TRANSMITTERS. Type ET-4336. Complete with original speech amplifier, crystal multiplier and VFO units. Unused and reconditioned. Can be supplied with very large quantity of spares. RCA TRANSMITTERS. Type ET-4332 modified by R.A.F. for use on crystal or master oscillator. Complete with speech amplifier.

MULTI-CHANNEL TRANSMITTER T-4/FRC, with modulators MD-1/FRC, 2 Mc/s to 18 Mc/s. Each channel 400 w. output. W.S. No. 19 & 22. Both complete with installation kit. Tropicalised, New.

MAGNETO 10 LINE U.C., 40 Line F & F TELEPHONE SWITCHBOARDS (complete).

MARCONI SIGNAL GENERATORS Type T.F. 144G. As new, checked.

A.R.88Ds, BC.312, BC.342, R.109.

METAL RECTIFIERS Type IB, D.C. output 10 amps at 22 v., input 200/250 v., 50 c/s.

All above items in excellent working condition. Working demonstration upon request.

SPARES A large selection available for SCR399 (BC610), ET4336, SCR610, EE8 Telephones, and Teleprinters type 7B.

TX VALVES 805, 807, 813, 861, 66A, 100TH, 250TH, and many

Large stock of Tx condensers, crystals and other components.

New Address, Offices and Works

BEAVOR LANE, HAMMERSMITH, LONDON, W.6

Telephone: RIV 8006/7

JASON for F.M.

STANDARD TUNER £15.17.0

(including tax)

Four valves type Osram Z.77, one being used as a limiter. This tuner has better than average sensitivity, and the tuning drift is negligible. Useful range at least 60 miles from Wrotham. Permeability tuning. Totally enclosed case. Station names marked on the scale.

Ask your local high fidelity dealer for a demonstration or visit one of the following:-

Arthurs (Arthur Gray Ltd.), 150-152, Charing Cross Road, W.C.2. TEMple Bar 5833.
City Sale & Exchange Ltd., 93-94, Fleet Street, E.C.4. CENtral

Classic Electrical Co. Ltd., 352-364, Lower Addiscombe Road, Croydon, Surrey. ADDiscombe 6061.
Clyne Radio Ltd., 18, Tottenham Court Road, W.I. MUSeum

H. C. Harridge, 8, Moor Street, W.I. GERrard 7108. Holley's Radio, 285, Camberwell Road, S.E.S. RODney 4988. Home Radio of Mitcham, 187, London Road, Mitcham. MITcham

A. Imhof Ltd., 112-116, New Oxford St., W.C.I. MUS 7878. Lanes Radio, II, Gardner St., Brighton. Brighton 20773. Rogers Developments Co., 116, Blackheath Road, S.E.10. MUS 7878 TIDeway 1723

TiDeway 1723.
Tele-Radio (1943) Ltd., 189, Edgware Road, W.2. PAD 4455.
The Gramophone Exchange, Ltd., Astra House, 121-123,
Shaftesbury Avenue, W.C.2. TEM 3007.
Vortexion Ltd., 257-263, The Broadway, Wimbledon, S.W.19.
LiBerty 2814.
Webbs Radio, 100, Dean St., W.I. GER 7308.
F.M. COMPONENTS. Coils and chassis with attractive dial available to build the Tuner described in the Data Publications book which costs 2/-.

In case of difficulty please contact:-

THE JASON MOTOR & ELECTRONIC CO.

CRICKLEWOOD LANE, LONDON, N.W.2 5PEedwell 7050

SAMSON'S ===

SURPLUS STORES

R.A.F. 36tt. AERIAL MAST. Type 50. Complete kit consists of 9 tubular steel section length 4ft., dia. 2in. Set of pickets. Top plate. Base plate. Guys and all fittings. Supplied unused in maker's canvas carrying bag. Ideal for TV aerial masts, £7/10/-, carr. 7/6. Extra sections, 15/- ea., carr. 2/-.

TELEPHONE CABLE TYPE D8 TWIN. 1 mile drums, £7/10/-. carr. 10/-. Type D3 Twin 1 mile drums, £3 carr. 7/6.

COMMANDO ASSAULT TELEPHONE CABLE. P.V.C. 1,000 yd drums, many uses, 12/6 per drum. P.P. 1/6.

Brand New American 110 v. HOT AIR BLOWER'S MOTOR 28 watts element 350 watts, 2½in. dia. outlet. £3/15/-, carr. 3/6. Special Offer of heavy duty L.T. TRANSFORMERS offered at a fraction of maker's price. All types 230 volts No. 1 11 volts, 150 amps., £7/10/-, carr. 7/6. No. 2 50 volts 40 amps., £6/5/-, carr. 7/6. No. 3 tapped 28, 29, 30, 31 volts, 21 amps., £4/5/-, carr. 6/-. No. 4 tapped 10, 12 volts, 16 amps., 32/6, carr. 4/-. No. 5, 5 volts, 150 amps., £4/5/-, carr. 4/-. No. 6 8.4 volts 10 amps., 22/6, carr. 2/6. All TRANSFORMERS listed above. Conservatively rated. HEAVY DUTY SLIDING RESISTORS 0.4 ohm 25 amps. geared control, 17/6, 1 ohm 12 amps., 12/6. 50 ohms 1 amp., 7/6. 10 ohms 3.5 amps., 7.5 ohms 5 amps., 15/-, 100 ohms 1.5 amps., 22/6. 152 ohms 2 amps., 32/6.

Carr. on all resistors, 2/-, low wattage IMMERSION HEATERS comprises high grade element in brass cylinder 350 watts, length 8in. dia., 2in. 6/6, P.P. 6d. 250 watt length 5½in. dia. 1in., 5/6, P.P. 6d.

= 169/171 Edgware Road, ==

London, W.2. Tel.: PAD 7851

125 Tottenham Court Road, W.I.

Tel.: EUS 4982

All orders and enquiries to our Edgware Road branch please. day Saturday. This is open all



1925

EASY

TERMS

LEAK EQUIPMENT for the Connoisseur

If you want the Finest Quality Reproduction together with Workmanship of the Highest Order your choice must be LEAK.

AS USED BY BROADCASTING CORPORA-TIONS THROUGHOUT THE WORLD.

LEAK "TL/10" AND "POINT ONE" PRE-AMPLIFIER. Cash Price £28/7/-, or sent for £4/10/- Deposit and 18 monthly payments of 30/-, carr. and crate free.

LEAK DYNAMIC PICK-UP

Complete with two detachable diamond heads and transformer. Cash Price £21/19/9 or sent for £4 Deposit and 10 monthly payments of 40/-. Post and packing paid.

Delivery of all the above is from stock. We can also supply the LEAK F.M. TUNER. Wharfedale, Goodmans and Tannoy loudspeakers, etc., Connoisseur Variable 3-speed and Motors all other Quality Equipment on EASY TERMS. Please let us have your requirements.



5'-SEND ONLY

(returnable Deposit) for 14-day Free Trial . . then 15/- balance after trial if satisfied and 8 monthly payments of 24/6 (or 19/6 if you send your old shaver).

Cash Price £10/4/3.

Here is The Supreme Shaving Instrument—the latest super-styled model, with larger effective shaving area. Double-insulated Built-in Motor. AC/DC 200/250 v. Immediate delivery in luxury Suede-finish presentation Case.

* 40/- ALLOWED FOR YOUR OLD SHAVER—any

make, any condition—if you buy a New Remington Super 60 after trial for Cash or Terms. Send for FREE BROCHURES.

The L.R. SUPPLY CO., LTD., Telephone BALCOMBE · SUSSEX

BATES SURPLUS STORE

SANGAMO WESTERN. 0-1 m/a, meter. Knife edge. Pointer 4in. cir. Panel mounting flush. 45/- each. 2½in. cir., 17/6 each. MAINS TRANSFORMERS. Input volts. 100-110-200-210-230-240-250. 50 crs. Output volts. 300-0-300 at 100 mA. 0.5-4 v.-5v.-6 v.-7 v. at 1 amp. 50 v. at 15 mA. 5 v. 3 amps. 6.3 v. at 5 amps. (Services ratings) 25/- plus 21/6 care. 2/6 carr. V.H.F. RECEIVERS, 140-170 megs. Valve line up 5Z4 EB34 EC52. CU63, 2-P61, 6-SP61, 3-VR92, J.50 rect., 17/6 each, carr. 5/-. P.O. RELAYS, 3030 ser. 6037 ohm. 2 C.O. 7/- each. 600 ser. 1000 ohm. Singe. com. very sen. type at 3/6 each. Londex Type 24 v. 2 B at 3/6 each. BULGIN PANEL IND. LAMPS. Wide vision type. Red, green, blue, and the sent and or clear, domes, 2/6 each.

V.H.F. RECEIVERS. 145-175 mc/s. New. Complete with valves, 1-5Z4, 1-EC52, 1-UR63, 1-EB34, 2-UR66, 6-SP61, 3-UR92, J.50 rec., etc., 17/6 each. Port 51-.
V.M.F. RECEIVER TYPE 1392A 100-150 Mc/s. 15 valves, 2 R.F. 3 1.F.
Op. I.F. = 4.86 Mc/s. Bandwidth ± 25 Kc/s 9 + 6 D.B. Down. Voltages 250
v. at 80 m/a., 6.3 v. at 4 a. A supersensitive receiver £5/10/- each. C.P.
England Scorland Wales only. Envland Scorland Wales only.

T.R.F. RECEIVERS BATTERY. Type R1545, 4 valves, type ARP12.

"YP23" co erinn distress band. New, 27/6 each. Carr. 2/6.

BENDIX RECEIVER, TYPE RA10. Brand new. 8 valves, all metal types, one each 6K8, 6R7, 6k 6 6C5 6H6, 3 or 65K7, complete with all valves only 43/10/- each, carr. 7/6.

COLVERN W.W. POTS, 5K and 50K, 2/6 each.

YAXLEY S.W. 3 pole, 6 way, 3 bank, 3 for 4/6.

VU39 (MU14) 7/- each. 6AC7 4/- each. KT36 6/- each. 6SN7 8/- each. Set of 5 SP6IS 7/6. Set of 5 5rols //o.
PHILLIPS TYPE 39992/13 PORTABLE RADIATION MONITOR.
Simplified transportable Beta/Gamma Monitor. Suitable for checking
radioactive contamination. Can also be used as rough-Gamma Ray dose
meter. Incorporating non-self quenched Giger counter tube with suitable electronic circuits, a meter being used to indicate radiations Mains operated 220 v.-110 v. Price £12/101- each.

PROBE UNIT TYPE P.R.200. Compact Head. Amplifier enabling G.M. tubes to be worked remotely from scaler or power unit with a gain of up to 25 times, £3 each.

49 IVY STREET - BIRKENHEAD

(by main Tunnel entrance)

FOR MODEL CONTROL—12 v. D.C. geared motor with 4 relays operating independent clutches and speeds. Overall size 4in, x 3in, x 3in, Weight 28 ozs. Uses only 75 mA. 17/6.
VALVES, ex W.D. New 807 4'—, 5U4 6/6. EF50 5/—, SP61 3/6.
100 yds. fine braidec COPPER WIRE, wound on fishing rod type reel, 3½in, x 1¾in, 6/6.
RHEOSTATS, 12 v. 1 a., 2/6. 12 v. 5 a., 10/6.
NEW ACIDC MOTORS, 24 v. 2 a. 6 x 2¾in. Spindle 1 x ¼in., 18/6.
NEW FREQUENCY CRYSTALS, 10/6 each. Lists sent on request.
MAINS TRANSFORMERS, Input 200/240 v. Output 350-0-350 or 250-0-250 volts 80 mA. and 4 and 6.3 v. 4 a. and 4 and 5 v. 2 a. Price 21/6. Input 200/240 v. Output tapped 3, 4, 5, 6, 8, 9, 10, 12, 15, 18, 20, 24, 30 volts, 2 amp., 21/6. Output 17-11-5 volts 5 amp., 22/6. Output 17-11-5 v. 1¼ a., 16/6, 6.3 v. 2½ a., 8/6, All with one year's guarantee. D.P.D.T. RELAYS. Operate at 200/300 volts D.C., 8/6. We can supply any type of voltage and contacts at varying prices.
NEW SELENIUM RECTIFIERS, F.W. 12/6 volts 3 amps., 14/6; 4-amp., 23/6; 6 amp., 30 -; 1 amp., 8 6; 12 v. 100 mA., 3/-; H.W., 250 v. 100 mA., 9/-; 250 v. 275 mA., 17/6.
GERMANIUM or SILICON CRYSTAL DIODES 3 %. M/C MIGROPHONES with matched Trans., 15/6.
NEW ELECTROLYTIC CONDENSERS, 60-250 MFD. 275 v., 10/6. TRI 196 TRANSMITTER SECTION. New and complete but less valves. 4.6-6.8 Mc/s. Easily converted, 15/-. With valves TTI1, EL32, EF50, £2. Circuit included.
L.R. ARMY HEADPHONES 9/6.
TIME DELAY RELAYS. We specialise in units giving varying time constants. Please send us your requirements or problems. FISHING ROD AERIALS. Set of 3 7/6, set of 2 5/-. Plus 1/6 rail charge.
VCR97 TUBES. Brand new, in original crates, picture tested, 45/-. VCR97 TUBES. Brand new, in original crates, picture tested, 45/-. SPECIAL OFFER SELENIUM RECTIFIERS, 12 v. 16 amp., full wave, 50/-. CARBON TWIST DRILLS. Set of 9, 1/16 to 3/16, or 1/16 to 2 set 7, MINIATURE RELAYS. 10 amp. Silver Contacts, 12 or 6 v. D.C. Types S.M. 7/6, S.M. or B. or S.C.O.. 8/6. Post paid SPECIAL OFFER G.E.C. 8/in. EXTENSION SPEAKERS in polished wood cabinets fitted with volume control. List price £5/19/6. price £3/10 Precision time clocks with continuous ½ second switch 15/-. Remote contactors 24 v. 15/-.

> All Carriage Pa'd in the U.K. from Dept. W.W. Lists gladly sent on request.

THE RADIO AND ELECTRICAL MART 309, HARROW ROAD, WEMBLEY, MIDDLESEX.

Phone: WEMBLEY 6655

RE-OPENING AGAIN— AFTER 8 MONTHS CLOSED

MULTI-RANGE TEST METERS by Weston, Radio City Products and other well-known makers

ducts and other well-known makers.

SPECIAL OFFER of Constructor's parcel of 100 assorted resistors comprising \(\frac{1}{2}\), \(\frac{1}{2}\), \(\frac{1}{2}\) and \(2\) watt from 10 meg.- 22 ohms. \(\frac{12}{6}\).

MEGGER SAFETY OHMMETERS. Perfect, \(\frac{43}{2}\).

H.R.O. SENIOR RECEIVERS. With A.C. P.P., 5 coils, \(\frac{428}{2}\).

D.S.T. 100 RECEIVERS, as new. Coverage is 7 bands from 30 Mc/s. to 50 Kc/s., \(\frac{420}{2}\) each.

HALLICRAFTERS SX28, S27, S41, S38, etc. Perfect cond. AR88LF, AR88D, CR100, from stock. R1155 RECEIVERS and "N" models available, new.

CANADIAN R.103 RECEIVERS, as new, modified, for A.C. working. \(\frac{41}{6}\).

CANADIAN KIND RECEIVED RESERVED RESERVE

NEW M/C MICROPHONES, hand type, with 12 yds. heavy

duty screened cable, £3 each.
TEST EQUIPMENT. We hold a comprehensive stock. Multi-range meters at 1,000 and 20,000 o.p.v., valve testers, signal

genes. 10,000 OHMS POTENTIOMETERS, large size, by Colvern, enclosed, 8/6 each. 100 k., 15 w., 9/6 each.

MAINS TRANSFORMER. 350-0-350 v. Ellison at 120 mA.
63 v. 5 a., C.T. 5 v. 3 a., 37/6. Full range of all types of Ellison
products in stock.

F.M. DEVIATION METER, in perfect working order, 6 VOLT (3 at 2 v.) BOXED ACCUMULATORS, 14/-. H.R.O. COILS, 46-96 Mc/s., etc., at £2/5/- per coil.


Your post enquiries welcomed. S.A.E. for reply, please. Orders, C.W.O. or Pro-forma Invoice, no C.O.D. Prices quoted do not include carriage and packing.

Callers welcomed-all stock must be sold within six months. Great Bargains.

SERVICE RADIO SPARES

4, LISLE STREET, LONDON, W.C.2

Telephone: GERrard 1734



FREQUENCY METERS

 $2\frac{1}{2} - 8^{\parallel}$ up to 10,000 cycles

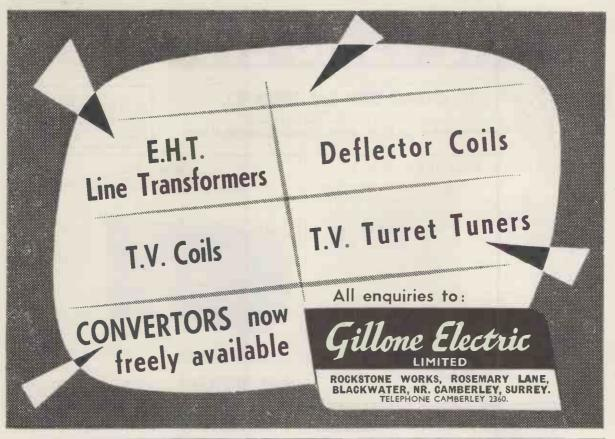
DIFFERENTIAL A.C. CURRENT **METERS**

COMPARING THE MAGNITUDE OF TWO CURRENTS.

A full range of switchboard and portable instruments, including four types of Millirange Meters.

THE **ELECTRICALINSTRUMENT** CO. (HILLINGTON). LTD.

Boswell Square Industrial Estate, Hillington, Glasgow, S.W.2. Halfway 1166 and 2194



3-D Stereophonic Sound Is Here

ANOTHER SOUND BARRIER OVERCOME BY TSL

GOLD PLATED DIAPHRAGM

With a gold sputtered polythene diaphragm for purity of tone these electrostatic loudspeakers, recently introduced into this country by TSL, are designed to reproduce the very high frequencies in the sound spectrum and to operate between 7 and 20 Kc/s where the ordinary dynamic loudspeaker sounds flat and lifeless when reproducing certain symphonic passages. To obtain life-like high quality reproduction and reception just add one or more high fidelity TSL electrostatic speakers to your receiver, radiogram, television or AM/FM receiver.

THREE MODELS AVAILABLE

To meet differing conditions and types of amplifiers TSL market three models of their electrostatic "tweeters." Type LSH 75. For single ended output and push-pull amplifiers. Type LSH 518. A high output wide-angled model for medium power amplifiers. Type LSH 100. A high power diffused model for all classes of amplifier.

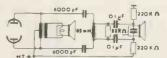
INSTALLATION. TSL electrostatic loudspeakers must be operated from a high impedance source, i.e., from the primary of the existing output transformer. are not suitable for connection at speech coil impedance.

To fit an LSH 75 the best unit centrally in front of the method is to suspend the When two or more electro-BLE FOR static units are to be added OUTPUT, they should be mounted

TECHNICAL SUPPLIERS LTD..

as near to the dynamic loudspeaker as possible. Leads from the equipment to the electro-static "tweeters" should be kept to the minimum length.

TYPE



SYMMETRICAL NETW PUSH-PULL

The circuits illustrated are but two CIRCUITS of many ways in which electrostatic units may be added to existing receivers and amplifiers. Circuit values are the same for each model. Resistor and capacitor, or choke and capacitor values, have been chosen to provide necessary filter constants to prevent frequencies

of the middle and lower registers reaching the electrostatic units. Type LSH 75.....12/6d., Type LSH 518.....17/6d., Type LSH 100.....21/-. (Purchase Tax Free)
Full Instructional data supplied with
each model. The frequency response of each model is identical and is as follows:— + 0dB +13dB +15dB 3 kc/s response = 8 ke/s ,, 10 kc/s 12 kc/s + 18dB 14 kc/s +18dB +18dB +13dB +10dB

EXPORT ENQUIRIES INVITED. Ask your local retailer, or in case of difficulty write, call or phone :-

16 kc/s

18 kc/s

20 kc/s

Hudson House, 63 Goldhawk Rd., W.12. SHE 2581/4794.

YNE RADIO

THE "TELETRON" BAND IN CON-

18, TOTTENHAM COURT ROAD, LONDON, W.1.

MUSeum 5929/0095.

(50 yards only from Tottenham Court Road Tube 1) All post orders please to: -24-26, HAMPSTEAD RD., LONDON, N.W.1

FUSton 5533/4/5

PURCHASE TAX
We still have very large stocks of chassis
tuners by Armstrong, Dulei, Chapman,
Jason, etc., at pre-budget prices. Also
speakers by Whatfedale, W.B. Goodmans,
etc. Let us have your enquiries!

HIRE PURCHASE
We are pleased to announce advantageous hire purchase facilities on any single item over £5. Ask for details, mentioning what you are interested in. We regret we cannot extend this facility to kits.

The Teletron Band III Converter!



THE "TELETRON" BAND III CONVERTER !!!

This Converter which is built around two valves type EF80 (2719) is for use with most T.R.F. or Superhet band I Television receivers. Complete set of TELETRON coils only, with practical and theoretical wiring diagram. 15/- post free. Chassis measuring 7in. × 3in. × 14in. ready drilled to specification (3/9 plus 9d. packing and post. Alternatively construction details only with separate chemostrating this converter at Tottenham Court Boad.


N.B.—We can now supply combined chassis surtunding all the above, valves, etc., down to the last must be complete kit as required for converter and and bolt, can be supplied at 48/6 only, plus 2/- packing and post.

H. I a complete kit is required for converter and power pack with combined chassis, the price is the same as with two separate chassis, i.e., 73/6, plus 2/- packing and post.

MK. H. FRINGE AREA MODEL! "Cascode Version." We can now ofer to fringe area users the MK. II version. Built on exactly the same chassis, price for kit complete includes the price is the same and post.

Complete set of TELETRON coils only, and because the same chassis, price for kit complete includes all the above, valves, etc., down to the last must be some chassis, price for kit complete includes the price is the same and post.

We can now ofer to fringe area users the MK. II version. Built on exactly the same chassis, price for kit complete includes the same chas



THE JASON F.M. TUNER

Based on the booklet by Data Publications Ltd., 2]- post free, including our individually priced Parts List. Highly sensitive, free from drift. Incorporates 4 valves 6AM6 and 2 specially graded G.E.C. Crystals. The kit supplied included drilled chassis with tuning condenser, seale calibrated in me/s., and attractive bronze stove-enamelled front plate already mounted (illustrated). Front plate size 8in. × 5in., chassis 7in. × 4in. × 1in. Complete standard kit £6:15; plus 2/5 p. and p. Fringe area kit £7/15/-, plus p. and p.

THE T.S.L. F.M. TUNER!

We can now supply this FM/VHF adaptor either in kit form, or fully assembled, wired and tested. Our price for the ready-built unit which incorporates its own power supply is £13/15/e only, tax paid, bits 5/p, and p. or H.P. terms £4/13/deposit plus p. and p. and 10 monthly payments of 20/e, or the kit complete as specified £10/19/6 plus 3/6 p. and p. The booklet P.M. TUNER CONSTRUCTION '(32) pages) with full technical data and point-to-point wiring diagrams, together with our separately priced parts list is available at 2/6 post free.





SUPER-QUALITY 6-VALVE
RADIOGRAM CHASSIS
Very limited quantity by Britan's leading
quality manufacturers, 3 waveband, superhet,
valve line-up 6V6G, EZ40, EC642, L63,
E741, and EBC41. Combined pick-up
amplifier and A.F. amplifier on Radio and
Gram. Employs a special drivuit for gramophone pre-amplification. Large glass dial
horizontal funing measuring llin. × 3in.
Chassis measurement: 14iin. × 9in. × 8in.
This is a superior chassis designed to sell
originally in a Radiogram costing 279.
Our price is 212/19/6 only, tax paid, plus
5/- packing and carriage. We will gladly
demonstrate this chassis or any other working
item from our stocks, to personal callers!

THE R.C.3/4 WATT AMPLIFIER KIT.

AMPLIFIER KIT.

Just released Compare the advantages:
Treble bass, AND middle controls! For
crystal or marnetic pickup! A.C. Mains,
200/250 v. Valve line-up, 6V6GT, 8677,
metal 6X5GT Negative feedback. Built
on stove enamelled steel chassis, measuring
only 8in. × 4in. × 14in. Four eneraved
cream knobs are included in the price of
the complete kit with all necessary practical
and theoretical diagrams, at £415/- only,
plus 2/6 packing and post, or Instruction Book,
tully illustrated, for
1/-, post

tra1/-, post
free! This
amplifier can
be supplied
assembled,
tested, and
ready for ready for use at £5/5/-plus p. and p. Hearing is believing!



A.M/F.M.!

INTRODUCING DULCI RADIO/RADIOGRAM CHASSIS TYPE H4!



JUST ARRIVED! The "Imperial" AM/FM Radiogram replacement chassis. Overall measurements 13in.×8in.×7in. hlgh. Dial cut-out required only 10jin.×2jin. Covers long, medium and short waves, plus F.M. Features include very attractive black and gold dial, 4-button push-button nait; gram position, separate F.M. tuning, continuously variable tone control, A.C. mains 110/230 v. Valve line-up El-Al, ECOS, EASCO, EFS9, ECES1, plus metal rectifier. Price complete 223/19/6 tax paid. H.P. terms available.

THE GRADIENT F.M. TUNER FMT4

THE GRADIENT F.M., TUNER FMT4

Introducing our latest F.M. Tuner Of advanced design, employing new technique.

Tuned resonator R.F. Stage. "Ultrastable co-axial oscillator." High sensitivity.

"Gorier I.F.T.s and discriminator. This tuner is completely stable with no warm-up drift. Easy to construct and align. The ready-drilled chassis not only includes diat and drive assembly complete, with tuning condenser, but volume control ready mounted. Attractively finished in bronze, black and gold, dial ready calibrated in megacycles. Front panel measures \$\frac{1}{2}\text{in.} \times 4\text{in.} \times 1\text{if.} \times \text{if.} \times 1\text{if.} \times



DENCO F.M. TUNER, This highly successful kit is still available at inclusive price of 26/7/8, plus 2/6 P. and P. This kit includes all components and the five valves required for the extra I.F. Stage for frings are reception. It required, "Denco" dail and drive assembly is available for the above at 9/- extra. Full constructional details 1/6 post

THE R.C. GRAM REPLACEMENT CHASSIS KIT



THE R.C. GRAM REPLACEMENT CHASSIS KIT

To meet the very great demand for this type of receiver, we have produced this unit. For Long, Medium and Short Waves, Valve line-up: 6K8 Prequency changer, 6K7. I.F. Amplifier, 6Q7 1st Audio Detector and A.V.C. 6V6 Output, 6X5 Full-wave rectifier output. Excellent quality. High sensitivity. For A.C. mains 200/250 volts. 4 watts output. Excellent quality. High sensitivity. Provision for gram. Attractive illuminated black, red, green and gold daid for horizontal tuning. Four controls are: Tuning, L/M/S Gram. Vol./on/fol. Tone (variable). Chassis size: 184m. X 91m. Dial size: 184m. X 91m. Dial size: 184m. X 91m. Dial size: 184m. X 91m. Assembly a simplified by the value of the state of t packing

THE "ECONOMY FOUR" T.R.F. KIT. A three-valve plus metal rectifier receiver. A.C. mains 200/250 v. Medium and Long waves. We can supply all required components right down to the last nut and bolt. Valve line-up 6KT, 6J7 and 6V6. Chassis ready drilled—Cabinet size 12in. long by 6in. high by 5in. deep—Choice of Ivory or brown Bakelite, or wooden walnut finish cabinet. Complete instruction booklet with practical and theoretical diagrams. Each component brand new and tested priori to packling. Our price 25/10'- compilete—Remember this set is being demonstrated at our suppremises! We proudly claim that our fully premises! We proudly claim that our fully premises! We proudly claim that our fully premises! We proudly claim that our fully premises? We proudly claim that our fully premises? We proudly claim that our fully remember available for this type of receiver—Booklet available at 1/6 post free. This is allowed if kit is purchased later. Please, 2/0 packing and carriage for complete kit.





THE "SUPERIOR" FOUR KIT. Our new four-valve receiver. A.C. mains, 200/250 v. M. and Long waves. As with our very successful "Economy Four" all required components are supplied. Valve line-up: 2 6807, 6 X50T and 6 V66T. Chassis ready drilled. Cabinet size, 10\(\text{in}\), a violate of the component brand new and tested prior to packing. Complete instruction booklet with practical and theoretical diagrams is provided. Booklet available at 1/6 post free. Our price for complete kit, 26/9/61 Please add 2/6 packing and carriage. If preferred, we can supply Cabinet Assembly only, comprising Cabinet and bracket wave-change switch, dial, pointer, drum pulleys, drive sprindle, drive spring and knobs, at 45/-, plus 2/6 packing and carriage. N.B.—Our kits are even supplied with sufficient solder for the job.

N.B. All our T.R.F. Kit circuits now include specially wound Denco "Maxi-Q" coils on polystyrene formers, improved performance! Price remains the same.

SURPLUS BARGAINS!

		METERS		
F.S.D.	Size	Туре	Fitting	Price
50 microamp	D.C. 2in.	M.C.	R.P	50/-
50 microamp	D.C. 34in.	M.C.		85/-
100 microamp	D.C. 21in.	M.C.		15/-
200 microamp	D.C. 2(n.	M.C.		30/-
500 microamp	D.C. 2ln.	M.C.		18/6
1 mA.	D.C. 21n.	M.C.		7/6
1 mA.	D.C. 2in.	M.C.		22/6
1 mA.	D.C. 2lin	M.C.		27/6
1 mA.	D.C. 21in.	M.C.		30/-
5 mA.	D.C. 21n.	M.C.		(0/- I
50 m.A.	D.C. 2in.	M.C.		8/6
150 m.A.	D.C. 2in.	M.C.	F. 8q.	7/6
.5 amp.	R.F. 21n.	Thermo		6/6
1 amp.	R.F. 21in.	M.C.		10/-
20-0-20 amp.	D.C. 2in.	M.C.		76
150 amp.	A.C. 4in.	M.I.		15/-
1 amp.	R.F. 211u.	Thermo		7/6
3 amp.	R.F. 2in.	Thermo		6/-
5 amp.	D.C. 2in.	M.C.		3/6
6 amp.	B.F. 2lin	M.C.	Thermo F.R.	7/6
20 amp.	D.C. 2in.	III.O.		10/6
25 amp.	D.C. 2lin.	M.I.	F.R.	6/6
30 amp.	D.C. 2lin.	M I.		12/6
15 volt	A.C. 24in.	M.I.		0/-
20 volt, (5 mA)	D.C. 2in.	M.C.	F. Sq.	7/6
15.0-15 volt	D.C. 21in.	M.C.	F. Sq.	17/6
300 volt	A.C. 21in.			
300 4010	A.O. 28111.	M.C.	F.R	35/-

SPECIAL. U.S.A. 0-1 mA. 2 in. taken from equipment but perfect, 22/6 each. R.P. = Round Projection. M.C. = Moving Coil. Thermo = Thermo-coupled. F. Sq. = Flush Round. M.I. = Moving Iron.

METER RECTIFIERS, 1 mA. by G.E.C., at 8/6, also 5 mA. by G.E.C., at 8/6.

COMMUNICATION RECEIVER PCR.21
3-wave band, 13-50, 190-570, 900-2,000
metres. Vaive line-up 6V6, EBC.33, X61
and 3-EF.39. Illuminated calibrated dial
fly-wheel tuning, aerial trimmer. In black
crackle case size 174 in. x 101n. x 81n.
Output socket for 3 ohm speaker, or headphones. Absolutely brand new in original
cartons, manufactured for Govt. by PYE
LTD.

LTD. At present wired for 12 w. power supply. Price 27/10/- only, plus p. and p. 10/- With each set we supply full conversion details for A.C. mains. All required components for conversion available at 32/6, post paid. Limited quantity 1:

ponente for conversion available at 32.6 post paid. Limited quantity: I

MAINS TRANSFORMER BARGAINS:
Limited quantities. Manufacturers' Surpins 350-0-350, 80 m.A., 6.3 v. 3 a., 5 v. 2 a.
Half shrouded, drop-through, 14/6 only, lus 1/6 P. 4 P. 110/210/240 v. 1nput. 250-0-350, 120 m.A., 6.3 v. 1.5 a., 5 v., 3 a., tropicalised drop-through type. 21/- only, plus 2/6 P. a P. 110/210/240 v. 1nput. 250-0-250 follow, and, 6.3 v. a., 5 v. 2 a. Upright mounting, 21/- plus 2/- P. 4 P. 3 a., 4 v. 2 a. Tropicalised drop-through type. 3/6 only, plus 1/6 P. a P. 1 Input 110/230 v. Auto load 230 v. 750 m.A. 250-0-350 m.A. Tapped filament winding 6 v. 3 a., 15 v. 3 a., 21.5 v. 6 a., also 5 v. 5 a., 5 v. 6 a., 200/230 visits 1/2 p. 6 m. 2 v. 1 p. 2 v. 1 p. 4 p. 2 v. 1 p. 2 v. 1 p. 2 v. 1 p. 2 v. 1 p. 2 v. 2 a. Tropicalised drop-through type. 3/6 only, plus 1/6 P. a P. 1 p. 1 p. 2 v. 1 p. 2 v. 1 p. 2 v. 1 p. 3 v



R1155A RECEIVERS guaranteed service-able in original packing cases. £7/19/6. Fully assembled Prower Pack and output stage. to plug straight into R1155 for A.C. 200/250 voits at 79/6. We have a few brand new R1155A at £11/19/6, also in original packing cases—deduct 10/- if purchasing either receiver together with power pack. Plus 10/- packing and carriage.

THE R.C. RAMBLER ALL-DRY PORTABLE

Full assembly details with practical and theoretical diagrams can be supplied at 1/6 post free. This is a truly professional 4-valve superhet—all dry—for medium and long waves. A gream plastic top panel, with dial engraved in red and green, adds to the very imposing appearance of this model which is housed in an attractive cream and grey leatherette covered attache-case type cabinet; measuring only 9in.×7in.×5pin. Weight less batteries 4|lb., with batteries 6|lb. This set really has everything? Built-in frame aerial, high quality, extremely sensitive, and very adequate volume from the 5in. speaker. Valve line-up 3V4, 1R5, 1R5, 1T4. Also the required components, exactly as specified, including cathinet, can be supplied from stock at the special inclusive price of £7:77/- plus 2/6 p. and p. (less batteries). Uses Ever-Ready 90 v. H.T. type B128 at 9/3. Also L.T. 1.5 v. A.D. 35 at 1/4.



RAMBLER MAINS UNIT! At last we are able to offer our special mains units kit for using our popular all-dry "Rambler" on A.C. Mains. Complete kit, which when assembled fits snuty into battery compartment, can be supplied at 47/8, plus 1/8 packing and postage. Price includes all required components, and full assembly instructions. N.B.—This unit is completely self-contained in a metal box measuring in. × 24in. × 14in. and is ideally suitable for ANY all-dry battery portable requiring 90 v. H.T. and 1.5 v. L.T.

The R.E.P. ONE-VALVE BATTERY RECEIVER MIT. Simple one-valve all dry battery receiver for head-phones, easily built in one evening. All required components including head-phones, can be supplied at inclusive cost of 42/- plus 2/- p. and p. Operated by Ever-Ready B114 type battery available at 7/9. Full assembly details available separately at 9d. plus 3d. post.

RC.54. Special Purchase! Latest type 3-speed, incorporating "T" type turnover head. Cream finish (Illustrated). Original manufacturers cartons. £9/19/6 only, plus 3/6 p. and p. H.P. terms available.



VALVES.

We have perhaps the most up-to-date valve stocks in the trade. A stamp will bring complete list but the following is a selection only of brand new imported valve types, fully guaranteed. Purchase Tax Paid.

EABC80 EAF42 EB41 EB91 EBC41 ECC81 ECC81 ECC83 ECC84 ECC85 ECF82 ECH42 ECH61 ECL80 EF41 EF80 EF85	10/- 10/- 7/6 10/- 11/6 9/- 9/- 15/- 11/6 11/6 11/6 10/6	DAF96 DF96 DK96 OT 39/6 OT 39/6 OT 604r. EL41 EL84 EM80 EX551 EZ40 EZ80 PCF82 PCF82 PCC84 PL81	10/6 11/6 9/- 12/- 8/6 8/6 12/6 12/6 13/6	PY80 PY81 PY82 PY83 UBC41 UCH42 UF41 UL41 0AQ5 6AT6 6BA6 6BA6 6BA6 6BA6 6BA6 6BX4 35W4	10/6 10/- 9/6 11/6 10/6 10/6 10/6 10/6 8/- 8/6 8/- 8/6 7/6

In addition we naturally have all usua surplus types available such as 6V6GT, etc All in our valve price list?

BRAND NEW C.B. TUBES.—By leading manufacturer. 14KP4A. Tinted. Latest type 14in. rectangular 6.3 v. heater. 12-14 Kv. in original scaled cartons. Limited quantity only at £13/19/6. Ditto, 17in. type 17ABP4. Price £18/19/8. Both H.P. available. Plus 15/- packing, carriage and insurance.

TRANSISTORS! MULLARD TYPE OC.71. Available ex stock at new list price of Available ex stock at 30/- each, post free



COLLARO RC/54 PLAYER! Just released. Fawn leatherette covered portable case incorporating very latest Collaro 3-speed unizer-changer. Cream finish. Lightweight turn-over crystal pickup head. Only 213/5/cash, plus 5/c p. and p. complete, or 87/deposit plus p and p. and 12 monthly payments of 16/4.

B.S.R. MONARCH. The very latest cream 3-speed mixer Auto-changer. Complete with turn-over crystal pick-up. Complete in original manufacturer's cartons. fully guaranteed. Price only 27/13/6. Buy now! Quantity at this price strictly limited.

TABLEGRAM CABINETS. Manufacturer's Surplus! Handsome dark walnut finish. Size 16§1n. x 13§1n. x 11§1n. high. Motorboard aiready cut for latest type B.S.R. Monarch Auto-changer. Provision at side for amplifier controls. Price 796(5, plus 5)-P.&P. Baffeftted for 7in. x 4in. Elliptica speaker for which we can supply latest BOLA at 21/6.

ROLA at 21/6.

RECORD PLAYER CABINETS. Specially made to house any type of single record unit. Finished in dove-grey leatherette. Baseboard measures 14in. × 12in. Clearance above and below board 3in., 45/- plus 3/- & P. & P. We can also supply equally attractive dove-grey cabinet to house any standard auto-changer at 69/6 plus 3/- & P. We carry a large selection of cabinets for all purposes. A stamp will bring illustrated cabinet leaflets.



BUREAU CABINET. Handsome wainut finish, French polished. 334jn. high × 34jin. x 16,5in. Already cut out for B.S.R. Monarch but suitable for RC.54, etc. Uncut hoard for amplifying portlon measures 14jin. x 103jin. Two record storage compartments. Price £15/15/- plus 15/carriage. R.P. TERMS AVAILABLE

/NE RADIO LTD.

18, Tottenham Court Road, London, W.I.

This

ORDER BY POST IF YOU CANNOT CALL SAVE POUNDS! LASKY'S.

V.H.F./F.M. The Latest Tuners



DULCI F.M. TUNER

A very successful Tuning Unit which incorporates its own power supply and provides complete F.M. coverage, including Police, Fire Brigades, etc. Operates with most radio receivers and any make of Amplifier. Valve line up: ECC85, two ER89, EABC80, 6X4 (Rect.), EM80 Indicator. Incorporates GORLER Inductance Tuning Heart, and magic eye tuning indicator. Dial 10½ x 6in. Overall size of chassis, 9 x 6 x 5½ in. high.

16 GNS. Carr. & Pkg. 7/6.

THE JASON F.M. TUNER

Special Parcel containing Data Book, chassis, dial and drive, tuning condenser, full set of coils, I.F.s, ratio detector, etc., 68/9 Post 2/6.

Post 2/6.

Book only, including our fully itemised price list 2/-, post free. The above Tuner uses 4 6AM6 and 2 crystals, and can be built for £6/15/- plus 2/6 post.

We can also supply the above Unit built by the Jason Co., aligned and tested for £15/17/-including P. Tax.

DENCO


Unit radio set or radiogram into a modern VHF receiver, enabling you to hear radio under absolutely perfect onditions free of any interference. It incorporates the latest Gorler components including the permeability tuned front end. Freq. coverage 86-103 Mc/s. Two controls. Valve line-up: ECC85, two 6BJ6, 6AL5, Post 3/6.

"EMPRESS" TUNER UNIT COMPLETE WITH POWER SUPPLIES



EMPRESS in CABINET with magic eye £16.16.0 Post 3/6.

This Tuner can be built for 10 gns. All components available separately for home construction. Front End UT340 59/5. Chassis, drilled, 10/-. Dial and drive assembly, 37/6. I.F. Trans. UF376, 7/-. Ratio/Det. URF377, 10/6. Full list on request.



HANDBOOK giving full details home construction, 2/6 post free.

The DENCO Feeder Unit. Uses 6AM6, 12AJ8, EB91, and two 6BA6. Complete parcel £6/7/6. Post extra. DATA BOOK, 1/6 post free. All components available separately.

DENCO F.M. COM-PONENTS. Coils, each 3/11. I.F.s, each 7/-. Ratio Discriminator, 12/6. F.M. FEEDER UNIT
All components and valves in stock.

Chassis, and Screens 7/6.
Dial and Drive, 9/-.
VALVES complete set of VALVES.
Five, 42/6.
Post 1/-.

HI-FI AMPLIFIERS HI-FI AMPLIFIERS

LEAK, Point One . £28 7

LEAK, TL12 43 gr

RODGERS Minor . £12 17

RODGERS Junior £26 0

TRIXETTE £16 10

ACOUSTICAL QUOD£42 0

GRAMPIAN 510 £21 0

UNITELEX £8 18

UNITELEX-UNISON

UL3 £11 0 43 gns. £12 17 6 £26 0 0

CERAMIC CONDENSERS for F.M. All values 9d. each.

"WIRELESS WORLD." Feeder (Amos & Johnson) Reprint 2/-, post free.

Converters-All Leading Band Types

The "UNIVERTER" FOR ALL AREAS

A Band III Converter for home-constructed or factory-made Band I receivers. Uses two Z77, one B309, one U78. Contains its own power supplies. Contains its own power supplies. No alteration to circuit necessary, simply connect to aerial. In Walnut cabinet, with all instructions, **£8.10.0** Post free.



FAMOUS MAKERS' TURRET "TELETUNER"

Post 2/6

Knob.

Previously supplied to Set manufacturers only. This 12-channel Tuner consists of a turret having 12 clip-in aerial and mixer coil strips. When the turret is rotated the appropriate when the turret is rotated the appropriate strip locates on a contact panel providing the necessary connections to the valves and circuit. Supplied with coils for Bands I and III London and Birmingham, B.B.C. and I.T.A. (4 sets of coils).

This type of tuner construction enables you to clip in pre-aligned coils for the reception of any station not already provided for in Bands I and III, at the same time affording for maximum gain, high stability and minimum noise, which

are essential in a modern tuner. Valves used: PCC84 R.F. double triode, cascode R.F. amplifier, PCF80. Triode pentode f.c. and mixer. Will work with most sets. Full instructions and circuit diagram supplied free.

FAMOUS MAKE 12 CHANNEL TUNER

COVERS Band I and II. Complete with valves EF80 and ECC81. Ceramic valve holders, finest quality components, precision made. Switch and fine tuning. I.F. output 20-25 Mc/s. Freq. coverage 50-87 Mc/s. and 175-215 Mc/s. Supplied with full details and circuit diagram.

LASKY'S PRICE

POST 3/6. Kpdb 2/9 extra

Post 3/6. Knob 2/9 extra.

TELETRON BAND III CONVERTER COIL SET

For use with TRF and superhet Band I TV receivers. Uses two Z719. Circuit, wiring diagram, alignments, full details with each set, 15/-. Post 1/6.

TELETRON BAND III CONVERTERS

MARK I. The complete Kit to build this Converter, including drilled chassis, condensers, resistances, coils, 2-FF80 valves etc., 48/8. Post 1/6. Full instructions and circuit diagram supplied. Drilled chassis only, 3/9.

MARK II. Uses latest type valves, Cascode R.F. amp. and triode pentode P.C., ECC84 and ECF82 or PCC84 and PCF80. The COIL

and Ecros or SET, 17/6.
SET, 17/6.
Complete Kit of parts, including valves, driled chassis and diagram, 59/6. Post 1/6; Circuit Diagram only, 3d.

VALRADIO BAND III TUNERS Full range in stock. Price £6. Post extra.

HI-FI ELECTROSTATIC SPEAKERS



LSH75. Inherent cap. 800 pf. For outputs up to 6 watts. Size 3 × 3 × 1 in., 12/6. Post free.



BARGAINS ON NEXT PAGE MORE MONEY-SAVING LASKY

RADIO · TELEVISION · HI-FI · ELECTRONICS · RECORDERS



HIRE PURCHASE TERMS available on certain goods.
WRITE, STATING REQUIREMENTS.

SPECIAL OFFER OF GARRARD "T" UNITS

3-speed single record player, A.C. mains, complete with two Decca XMS fff high fidelity pick-up heads. Limited quantity only. Listed at £14/14/-LASKY'S PRICE £12/12/0

PORTABLE GRAM **AMPLIFIER**

Uses 3 latest miniature valves, U78, N78, DH77. Volume, bass and treble controls; extension L.S. socket and internal L.S. switch, indicator lamp. Mounted on wood baffle, overall size 14 × 4 \(\) 4 \(\) 4 \(\) in. with speaker centralised. All top quality new components. For A.C. mains, 200-250 v. Ideal for portable record players, input will match Monarch, RC54, RC3/554, etc.

Price, complete with 3 new Osram valves, 7 × 4 \(\) 4 in. Goodmans elliptical speaker, metal speaker grille, mains lead, and knobs.

£5.9.6 Post & Pkg. 5/-

3-SPEED

RECORD CHANGERS TRANSCRIPTION TURN-TABLES, RECORD UNITS

Large stock of all types. Ex	kamj	ples	:
GARRARD RC80M	£17	9	6
GARRARD RC80M (AC/			
DC)	£26	13	5
GARRARD RC.110	£13	19	7
GARRARD RC.111	£14	8	0
GARRARD 301	£25	3	6
CONNOISSEUR	£27	2	6
COLLARO 2010	£18	3	9
Ditto, less p.u	£14	3	10
COLLARO 3/554	£8	18	4
GARRARD T Units			
(less head)	£8	10	11
	****	-	

The above are at PRE-BUDGET PRICES and are offered subject to being unsold. Large stocks of Pick-ups, P.U. Heads, Cartridges, Arms, etc., all leading makes.

LATEST COLLARO RC.54

3-speed High Fidelity Mixer Changer, Studio O crystal turnover pick-up. LASKY'S PRICE £9/19/6

Carrlage 3/6. Also supplied with Studio P crystal pick-up. 15/- extra.

Announcing LASKY'S NEW 1956 **SUPERHET**

RADIOGRAM CHASSIS



Very latest circuit covering L. M, & S wavebands as well as F.M. 8 valve p.p. output, Ferromagnetic aerial, p.u. sockets, ext. speaker sockets and provision for electrostatic Tweeter. Magic eye tuning indicator.

For A.C. mains 200-250 v. Valve line up:—ECC85, ECH81, EF89, EABC80, ECC82, two 6BW6 (p.p.), 5Y3 rect. Incorporates latest Gorler EF89. F.M. components including the wellknown front end UT340. Large full vision dial, actual size $14\frac{3}{4}$ x 6in. Overall measurements of complete chassis, $15 \times 7\frac{1}{2} \times 8in$. high.

26 GNS. Carriage PRICE 10/6 extra The performance of this new AM/FM radiogram chassis will amaze you.

LASKYS RADIO

SPECIAL OFFER!



FAMOUS MAKE 3-SPEED TRANSCRIPTION MOTORS

All component parts can be supplied for building this handsome unit at home. Heavy lathe turned non-ferrous turntable with rubber mat, metal motor board size 12in. × 13in., 4-pole motor, etc. Condenser starting. All parts brand new and available separately, list on request. CAN BE ASSEMBLED BY YOU IN ABOUT ONE HOUR at a cost of

£6.19.6 assembly instructions and diagram

Full supplied.

HI-FI SPEAKERS

Fullest range of all makes and sizes, 3-15 ohms. The following are at PRE-BUDGET PRICES and are offered subject to being unsold.

WHARFEDALE

Super 3	£6 13 3
Bronze 8 66/8: Bronze	8AL 73/4
Super 8	£5 19 11
Super 8CS	£6 13 3
Super 8CS/AL	£6 19 11
Bronze 10	£4 12 8
Golden 10	£7 13 3
Golden 10, CSB	£8 6 7
W10/CSB	£12 9 10
W12	£9 15 0
W12/CS	£10 5 0
Super 12 CSAL	£17 10 0
W15	£17 0 0
W15/CS	£17 10 0

All types of Wharfedale Output Transformers.

GOODMANS					
Audiom 60	£8	12	6		
Axiom 150	£10	5	6		
Axiom 22	£14	4	0		
All other types in stock.					

W/B STENTORIAN 2 . . 99/9: HF.812 . . 83/9 HF.1012 . . 99/9:

G.E.C. Metal Cone, 8in. £8 15 0
Also BAKERS/SELHURST & TANNOY



B.S.R. MONARCH 3-SPD. AUTO CHANGERS

LATEST 1955 MODEL, NEW & UNUSED


Takes 10 records of all sizes (mixed) in one loading. HGP.37 crystal turnover pick-up. Handsome cream finish. Supplied some cream finish. Sup complete in maker's cartor

LASKY'S PRICE £7/19/6

CABINET NOW AVAILABLE.



An attractive contemporary design Cabinet, oak veneer, to take the above Auto-changer and Radiogram Chassis shown on right, can now be supplied. 28'15'0 Carr. 17/6.



6-VALVE RADIOGRAM CHASSIS COMPLETE WITH VALVES

Famous Manufacturer's Surplus.

6 valve 3-wave Superhet, 13-50 m.
short, 200-550 m. medium, 1,000-2,000
m. long. Brand new Mullard valves:
ECH42, EF41, L63, EB41, 6V6 g.t.,
EZ40, and finest quality components.
Gram. switch, 465 Kc/s I.F., tone
control. 3-colour
dial. Overall size:
13½ × 5, height 12½,
Aperture required
for dial and controls
11 × 3½in. Complete with valves,
716 cytra

716 cytra

0 utput trans., knobs

Carr. & Pkg. 7/6 extra

output trans., knobs

MORE MONEY-SAVING LASKY BARGAINS ON NEXT

LASKYS RADIO

3-WATT MIDGET A.C./D.C.

AMPLIFIER. PUSHPULL. VERY
HIGH GAINS. 4
valves: 2 UL41 in
push pull, 1 UCH42
and 1 UAF42.
Input voltage
100/100 A.C./D.C.
Very easily converted to 230 volts.
Supplied with circuit diagram
and all details. Size 9 x 4 x 4in. Uses
two metal rectifiers, one each RM2 and
RM3. Heal for ships, record players,
tape recorders, home record players, baby
alarms, etc., etc. Supplied complete fully
assembled and wired, with four valves.

LASKYS PRICE

Carr. free.

65/-

4-WATT A.C. AMPLIFIER KIT

Uses 1 each 6SL7, 6V6, 5Z4. All components, chassis, valves, output trans., mains trans., £4/5/-. Post 2/6.

INSTRUCTION BOOK and shopping list, 1/-, post free.

P.M. SPEAKERS Large stocks of all sizes A few examples:— Elac. Elliptical, 7 × 4..... Plessey 12in. 2gin. miniature With Trans. 6lin. 19/6. 21/-25/-



Anti-clockwise, shaded pole. Special offer. Limited quantity only. COLLARO, 25/-, GARRARD, 26/6. Post extra.

EX-GOVT. ACCUMULATORS. 2 volt, 10 a.h. Size 13in. square x 51in. high. Made by Canadian

LASKY'S PRICE 4/6. Post 1/-.



COMPLETE 5-VALVE RADIO CHASSIS

Brand new and unused. A.C./D.C. 200/250 volts. I.F. 465 ke/s. A.V.C., 4 wate output, 3-station pre-set, frame serial, fully aligned, chassis 10 × 5\(\frac{1}{2}\)in. max. helght 5\(\frac{1}{2}\)in. Completely wired and ready for use, with the addition of a speaker and output transformer. Two controls, volume and station switch. Valves used: 10Cl, 10F9 or UF41, 10LD11, 10F14, U404 or UY41.

LASKY'S PRICE 69/6 less valves. Post 3/6 extra. With valves £5/19/6.

SAVE POUNDS! ORDER BY POST IF YOU CANNOT CALL

Famous Amplifiers Built on T.C.C. Printed Circuits

The latest advance in Amplifier design. We can now supply The latest advance in Amplifier design. We can now supply from stock two famous Amplifiers, the Osram 912 and Mullard 5/10, built on the new printed circuit technique. All specified components, T.C.C. condensers, Lab. resistors, etc., are used and you have your choice of transformers and chokes by Partridge, Haddon, W/B or Ellison. Demonstrations given any time strations given any time.



The MULLARD 510 AMPLIFIER, built on T.C.C. printed circuit, supplied fully assembled complete with valves, ready for use. Price, depending on make of transformers used

15 Gns.

Printed Circuit separately 22/6.

New Mullard Amplifier Book, 3/6.

The OSRAM 912 AMPLIFIER, built on T.C.C. printed circuit, supplied fully assembled complete with valves, ready for use. Price depending on make of 19 Gns. Printed Circuit separately, 50/s. Book of the Osram 912, price 4/s.



DRILLED CHASSIS AND DIAL ASSEMBLY

DIAL ASSEMBLY
Size 13½ × 7 × 2½in. drilled for five latest type miniature valves, mains trans., I.F., etc. Dial 13 × 14in., for horizontal or vertical mounting. Spin wheel tuning. All pulleys and spindle supplied. Post 3/LASKY'S PRICE 19/6

ALUMINIUM CHASSIS

18 S.W.G., undrilled, 4 sides, reinforced corners. Depth 2½in. 6 × 44/- 12 × 87/- 16 × 10 8/3 8 × 6 5/- 14 × 9 7/6 12 × 3 4/9 10 × 7 6/- 16 × 9 8/- 12 × 6 6/6 Post 1/- per chassis extra.

DULCI RADIO CHASSIS Full range 3 and 6 wave, £6/19/6 to 21 gns.

GANG CONDENSERS

O005, less trimmers.
2-gang, standard, 5/6, min., 6/6.
3-gang, standard, 7/6, min., 10/6.
4-gang, standard, 10/6.
With Trimmers:
2-gang, standard, 7/11, min., 7/6.
Post extra.

SPECIAL OFFER OF PICK-UPS

Standard play. Offered at AL-MOST HALF PRICE. Goldring Bantam magnetic. 25/-

SPECIAL PURCHASE



ACOS TURNOVER CRYSTAL CARTRIDGES, complete with styli GP29. List 42/11.

LASKY'S PRICE Post 1/-.

PICK-UPS, HEADS, ARMS L.P. or standard, by Collaro, Gar-rard, Goldring, Acos, B/J, Decca, etc., all types. Full stocks of all styli. Also full range of pick-up styli.

SPECIAL!
PLASTIC COVERED WIRE, stranded copper, B07. All colours in 100ft. lengths. Per coil 2/6. Post 9d.

SENTERCEL METAL RECTIFIERS RM2 RM3 4/3 5/6 RM1 RM4 3/8 16/-Post extra.

SENTERCEL. E.H.T. RECTIFIERS 83/45 K3/50 K3/100 8/2 8/8 14/8 Post extra. K3/40

L.V. RECTIFIERS 12 v., all types in stock. 1 amp., ½-wave, 3/6. 2 amp., ½-wave 4/11. 4 amp., full wave, 15/-. 6 amp., full wave, 21/-. Post extra.

RECORD PLAYING UNITS 3-speed, auto and hand change. All types in stock—Garrard, Collaro, types in st B.S.R., etc.

SPECIAL OFFER OF TAPE DECK CASES

35/-

• As illustrated. Will take Truvox • Tape Deck with space for amplifier, • feeder unit and speaker. Overall • dimensions with lid closed, 19in. X

construction.

19/6 • 14in. × 13in. 32/6 • LASKY'S PRICE • Carriage 5/-.

Components above Amplifiers

supplied separately, for

printed circuit or con-

AH

aither

ventional

Price Lists on

TRUVOX TAPE DECKS

Latest model Mk. III NU, twin track, two-speed, three motors, press button control. \$23/2/-

TAPE SPECIAL COMBINED OFFER

DECK above, together with the above
MOTORS Turvox Tape Deck. £24/10/-



MIKE FLOOR PLATED STANDS, telescopic, folding base (slightly soiled), height 3ft. to 5ft. 3in., 32/6. Post 3/6.

RECORDING TAPE

ACOS MIC22/2, with stand as illustrated. List 4 gns.

LASKY'S PRICE 42'
TABLE MIKE STANDS. Chrome heavy base, 2 sections, 12/6. Post 2/6. Post 2

CYLDON TAPE SPOOLS 5in., each 1/6.



TELETRON FERRITE ROD AERIALS Medium wave, 5in. long, Long wave, 8in. long, 12/6.

IGRANIC JACK PLUGS Standard type, each 2/6

LATEST BRENNEL TAPE EQUIPMENT

The DECK. Three-speed, 33, 7½ and 15in. per sec., three motors, record and play-back. 18 Gns. All latest refinements. The AMPLIFIER Mk. II. 4 watts, for use with 3 ohms speakers. Magic eye, high fidelity. Provisional price, subject 18 Gns. to alteration.

The CARRYING CASE, £5/18/-.

Write for full details.

HIRE PURCHASE TERMS AVAILABLE

on certain goods. Write stating your requirements.

MORE MONEY-SAVING LASKY BARGAINS ON NEXT PAGE

EVERYTHING FOR HOME CONSTRUCTOR & SERVICEMAN

SPECIAL OFFERS OF CABINETS BUREAU RADIOGRAM CABINETS

Handsome design, solidly constructed, beautiful Walnut veneer finish, generous record storage space. Further details and illustration on request. LASKY'S PRICE 14 gns. Carriage 17/6. Available on 14 gns. L.P. Terms.

OCTAGONAL SPEAKER CABINETS Special design for use with the G.E.C. metal cone Speaker. Exactly per £12/10/specification. Carriage 6/6.

SPECIAL OFFER!
GOODMANS "H" type OUTPUT TRANS.
30 watts, 10,000 ohms. 3 × 15 ohms. Listed
at £4. LASKY'S PRICE 45/- Post 2/6.

MAINS TRANSFORMERS

All 200-250 v. 50 c.p.s. primary finest quality, fully guaranteed. MBA/3. 350-0-350 v. 80 mA. 6.3 v. 4 a., 5 v. 2 a. Both filaments tapped at 4 volts

5 v. 2 a. Both filaments tapped at 4 volts.

18fMBA/6. \$25-0-325 v. 100 mA. 6.3 v. 3 a.,
5 v. 2 a. With mains tapping board, 22/6.

MBA/7. 250-0-250 v. 80 mA. 6.3 v. 3 a., 5 v.
2 a. Both filaments tapped at 4 volts, 18fMBA/10. 500-0-509 v. 150 mA. 6.3 v. 4 a.,
5 v. 3 a., 32/6.

AT/3. Auto trans. 0-10-120, 200-230-240 v.
100 watts, 17/6.

OUTPUT TRANSFORMERS

Min. type (384, etc.). 3/6 All components available separately. Midget 3/3. Multi ratio 3/11 Standard pendode, 4/6

BRIMISTORS

1/6 CZ3 CZ3

LARGE STOCKS OF BAND III **AERIALS OF ALL TYPES**

KING PIN, indoor loft

WOLSEY MINOR, indoor loft 12/6
WOLSEY TWIN-LOFT combined
Bands I/III 17/6
AERIALITE 3-element loft 32/6
AERIALITE 5-element loft 42/6
LARGEAR, 3-element loft
LABGEAR, combined Bands 1/111 27/6 Outdoor Band 111 Aerials for fitting to
Outdoor Band III Aerials for fitting to
existing masts:-
AERIALITE, 3-element
AERIALITE, 4-element, 36/6
AERIALITE, 5-element, 42/6
Wall-fitting Bracket and Arm, 20/- extra.
Chimney lashing and Mast, 32/8 extra
Antiference, Belling Lee, K.A., Transvision
and other well known makes of Aerials
in stock.
ODOGGOVED DOVES . Labour 15:

CROSSOVER BOXES: Labgear, 15/-.
Antiference, 12/6, Wolsey. 15/-.
Belling Lee Diplexes, 12/6.
CO-AXIAL ØABLE. semf-alrapaced, yd. 9d.
AERAXIAL, vd. 10/d.
300 ohms FEEDER, yd. 9d.

AERIAL MASTS 2 teles. section, extending to 15ft. Complete with guys, etc., 25/-. Carriage 3/6.

AERIAL RODS

Steel, heavily copper-plated. Any number fit together. 12in. long 2/6 doz., post free.

}-in. ARMOUR PLATE GLASS

12in. actually 13 x 101 3/6 14in., actually 131 × 103 5/6 17in., actually 171 × 15 7/6 Post extra.

HIRE PURCHASE

Terms available on certain items. Write stating your requirements.

OVER 50,000 VALVES

One of the largest stocks in England. All makes and types, B.V.A. and ex-Govt. Also C.B. Tubes.



★ LASKY'S RADIO CONSTRUCTOR PARCELS ★



With your choice of Cabinets illustrated.

PARCEL No. 1

Contains everything to build a 4-valve, 3-wave superhet for 200/250 A.C. mains, do long wave. Uses 6K8, 6K7, 6C7, 6V6 valves. Attractive wood cabinet, walnut veneer, or plastic cabinet as illustrated. Size 12 × 6½ × 5½in. deep. CAN BE BUILT FOR 27/19/6

Carr. and packing 2/6.

CARTINGE OF THE PARCEL No. 2

Contains everything to build a T.R.F. 3-valve set for 200/250 A.C. mains, medium and long wave. Uses 6K7G, 6J7, 6V6, and use the start rectifiers. Next plastic eabinet, wall or just proposed to the contains of the contai

INSTRUCTION BOOK for either above sets, 1/- post free. CABINETS ONLY, plastic or wood, 17/6 Carriage 2/6.
All components available separately.

All other types by Partridge, Ellison.

Haddon, Parmeko, etc.

THE DE LUXE. Complete with mask, eglass, castors, shelf, bearers, C.R.T. neck end protector, back, speaker, fret and baffle board. Finished in beautiful figured medium etc. 3/11. in. For use with hearing aids, transistors light or dark walnut veneer, with high polish etc. 3/11.

FILAMENT TRANSFORMERS

6.3 v. 1.5 amp. 5/11
6.3 v. 3 amp. 7/6
200-250 v., special 0-30 v. tapped, all voltages at 2
amps. 18/
18/
18/-



WITH FULL-LENGTH DOORS veneered both sides, polished to match the cabinet and mounted with full-length piano hinges. £14/9/6. H.P. Terms arranged for any of above Cabinets.

TRANSISTORS GERMANIUM DIODES

types in stock

SPEAKER FRET

Large selection.
Plastic, tygan, cloth
expanded metal.



Recondhand, Grade 1 2019 6
Secondhand, Grade 1 2019 6
Secondhand, Grade 2 719 6
Carriage 17/6 extra, including 10/- returnable

ASSEMBLED ROWS.

ASSEMBLED POWER PACK-OUTPUT STAGE FOR R.1155 RECEIVER FOR use on 200-250 v. A.C. mains. Complete with two valves. In metal case. size:12 x 7 x 34in 79/6. Carriage 5/-Power Pack for above. Fitted with 64in p.m. speaker. £5/5/-. Carriage 5/-



WIDE ANGLE 38 mm.

Line E.H.T. trans., ferrox-cube core, 9-16 kV 25/Scanning Colls low imp. line and frame Ferrox-cube cored Scanning Colls and Line Output Trans. 10-15 kV, EY51 winding. Line Trans. Incorporates width and linearity control. Complete with circuit diagram, the pair. 50/Frame Output Transformer 10/6 Scanning Colls low imp. line and frame 17/6 frame or line blocking osc. transformer
Focus Magnets Ferrox-dure
P.M. Focus Magnets, Iron Cored.
Duomag Focalisers
300 m/s. Smoothing chokes
Electromagnetic focus coll, with com-bined scan colls 19/6 22/6 15/-25/-

STANDARD 35 mm. Line Output Transformers. No E.H.T. Line Output Transformers 6-9 kV. E.H.T. and 6.3 v. winding Ferrox-12/6 19/6 Scanning coils. Low imp. line and Ditto by Igranic
Frame or line blocking oscillator transformer transformer
Frame output transformer
Focus Magnets:
Without Vernier
With Vernier
Focus Colis. Electro-magnetic
200 m/a. Smoothing chokes

MIN. CRYSTAL DIODES

Glass type, wire ends, each 1/6. GLEX.34 and equivalent types, various makes, 3/8.

FULL RANGE OF TYPES IN STOCK.

RII55 RECEIVERS

NOW AVAILABLE ON EASY TERMS



TWO ADDRESSES FOR PERSONAL CALLERS Open all day Saturday. Early closing: Thursday. 370 HARROW ROAD,

42 TOTTENHAM COURT ROAD, W.1.

Between T.C.R. and Goodge St. Stns. MUSeum 2605.

PADDINGTON, W.9. (Opposite Paddington Hospital) CUNningham 1979/7214.

ALL MAIL ORDERS TO HARROW ROAD PLEASE





5. HARROW RD., PADDINGTON, W.2. PADDINGTON 1008/9 and 0401. CABLES : HENELEC, LONDON.



Manufactured by "PYE RADIO LTD." M.O.S. ATOMIC RESEARCH STATION.



PIRANI CONTROL UNIT



PIRANI BRIDGE UNIT



PYE SCALAMP GALVANOMETER



THIS COMPLETE VACUUM TESTING EQUIPMENT (5 ITEMS AS SHOWN) OFFERED BRAND NEW IN ORIGINAL CARTONS.

£35'-'- CARR. PAID.

(SPARE PIRANI GAUGE HEADS, EDWARDS TYPE M6, LESS CALIBRATOR, 15/- EACH.)

INFRA-RED RECEIVER MK. 1(T) (ZA23119). Known as "Tabby." These units are completely self-contained, i.e., the caesium cell and lens are housed with the Zamboni Piles in a metal case, 5in. × 8in. (overall) × 2½in. wide, with press button switch and leather carrying strap. Supplied in strong leather case. Price 3(f)-, plus 2/6 post. BATTERY OSCILLATOR. This is a 2-valve Push-Pull Oscillator. Freq. range 54 to 86 me/s., directly calibrated on slow-motion dial. Output is 6W or PRF Contains two LP2 Triodes, Twin gang 100 pf. Tuning Condenser, two Toggle Switches, etc. With the addition of a modulator can be made into a useful sig, gen. for TY use, etc. Circuit and suggested mods. supplied free with unit. Price 15/-, plus 2/6 carriage. Components required can also be supplied free with unit. Price 15/-, plus 2/6 carriage. Components required can also be supplied free with unit. Price 15/-, plus 2/6 carriage. 12 v. 3 amp. at 32/6 cach, plus 3/6 post. RM8 15 volt output 6 v. or 12 v. 2 amp. at 11/6 each, plus 2/- post. RM8 18 volt, output 6 v. or 12 v. 2 amp. at 11/6 each, plus 2/- post. RM8 18 volt, output 6 v. or 12 v. 2 amp. at 11/6 each, plus 1/9 post.

SPECIAL OFFER OF POTENTIOMETERS.

50,000 \(\partial \) Carbon, less switch, long spindle, 1/6 each, 12/6 doz.

2,000 \(\partial \) Linear, with D.P. switch, long spindle, 12/6 doz.

100,000 \(\partial \) Carbon, with S.P. or D.P. switch, 1/6 each, 12/6 doz.

20K\(\partial \) Wire wound \(\frac{1}{1}\) a. spindle, 1/6 each, 15/- doz.

2K\(\partial \) Wire wound \(\frac{1}{1}\) a. spindle, 1/6 each, 15/- doz.

1 \(\text{im} \text{g}\(\partial \) Double bank, with \(\frac{1}{1}\) in. spindle, 2/6 each, 2/4 - doz.

2 \(\text{im} \) are \(\partial \) Double bank, with \(\frac{1}{1}\) in. spindle, 2/6 - each, 2/0 doz.

Please add postage: 6d. for up to 3, 1/- tor up to 8, 1/6 for doz.

SANGAMO CONTACTOR UNITS (BC-608-A). Has Elgin clockwork movement with jewelled escapement. 36 hours running time, or controllable at 1 min. intervals. Brandnew and boxed. Price 15/- post paid.

SANGAMO MOTOE UNITS. These are brand new pre-paid meter movement with dozens of gears, and a Sangamo-Weston 200-230 v. A.O. 30 cycles motor (silent running). Has numerous applications (clockmaking, etc.). Price 10/6 plus 1/6 postage.

E.F.25 UNITS. Covers 40-50 mc/s. Switched tuning. Complete with 3-8P61 valves. Brand new at 10/6 each plus 2/- post.

COLL FORMERS. In. Aladdin Polystrene, with iron dust core. 7/6 doz., plus 9d. post FILAMENT TRANSFORMERS. Input 210-240 v. A.C. Secondary 6.3 v. 6 a., 4 v. 4 a., 2 v. 2 a., and 30 v. 160 mA. 4t 14/6 each, plus 1/6 post.

SMOOTHING CHOKES. 10 Menries 106 mA. 400. Price 6/6 each plus 1/- post.

NEONS. MIDGET TYPE CV988. 150 v. striking. Brand new and boxed at 1/6 each, 1/5/- dozen.

15/- dozen.
GERMANIUM CRYSTAL DIODES. Wire-ended, 1/6 each, 13/6 doz. Also CG6-C ABSOLUTION AND A CONTROL OF THE STATE OF THE

PLEASE WRITE NAME AND ADDRESS IN BLOCK LETTERS

C. MARKS & Co. (Newport, Mon.) Ltd. 90 COMMERCIAL ST., NEWPORT, MON.

Telephone: Newport 64711

Also at 25 Wyndham Arcade, Cardiff All mail orders and enquiries to Newport branch please.

Anup-to-date report on important branches of Plastics Technology

94"x 6", about 440 pp over 140 illustrations,

> 50s. net (By post 51s. 8d.)

from booksellers or direct from :-

PLASTICS **PROGRESS** 1955

Papers and Discussions at the British Plastics Convention, 1955

The technology of plastics grows rapidly

and continuously. This book brings together some of the more important recent developments and contains chapters under the general headings of polymer structure and properties; expanded plastics; thermoplastics; extrusion; works study and productivity; injection moulding; patents; foundry resins and glass reinforced plastics. Many of these papers carry original investigations, the results of which are appearing in print for the first time. The chapters themselves are based on the papers given at the British Plastics Convention, June, 1955, and not only are these papers given in full, which was not possible at the Convention, but a complete record of the discussions is also included.

liffe & Sons Ltd., Dorset House, Stamford St., London, S.E.1



5 Harrow Road, Paddington, W.2

PADdington 1008/9 and 0401 OPEN MONDAY to SAT. 9-6. THURS. I o'clock SEND STAMPS FOR NEW 195, 28 - PAGE CATALOGUE

CAMBRIDGE UNIPIVOT GALVONOMETER



These are moving coil, permanent magnet 4in. diam. Uniplyot instruments with knife edge pointer and 3in. mirror scale Extremely sensitive movement 50-0-50 microamps. approx. with amazingly low internal resistance of approx. 50 ohms. the actual value being marked on each meter individually. Special safety device to protect move-ment. These are all in leather carrying cases and packed in original carton. Listed £14/10/-, BRAND NEW 79/6

	SURPLUS	VALVES	IN STOCK.	
LL	VALVES	NEW AN	D GUARANTEED	

1D8GT	10/-	6J7M	8/6	128C7	10/-	EB91	9/-
1G6	6/6	6K7G	6/6	I2J5QT	7/6	EF50 (Red	
IR5	7/6	6K7GT	6/6	128J7	8/6		10/-
184	7/6	6K7M	7/8	128K7	8/6	EF54	6/-
185	7/6	6K6GT	8/6	128R7	7/6	EL32	7/6
IT4	7/6	6G6G	6/6	14A7	86	EL33	10/-
LA7GT	12/6	6H6GT	4/-	25A6G	8/6	HL23/DD	6/6
1A5GT	10/-	6H6M	5/-	2525	8/6	GU50	12/6
1H5GT	10/-	6K8G	9/-	35Z4GT	8/6	KTW61	7/6
IN5GT	10/-	6K8GT		35Z6GT		KTW62	7/6
IQSGT	10/-	6L6G	9/-	35L6GT	8/6	KTW63	
1C5GT	10/-		10/-		8/6		7/6
	10/-	1622 (6L6)	11/	50L6GT	8/6	KT33C	10/-
IL4	7/6	6L7M	8/6	50B5	10/-	KT66	12/6
ILN5	7/6	6N7GT	7/6	50C5	10/-	KT2	5/-
ILD5	7/6	6Q7GT	8/6	42	8/6	PEN25	6/6
2X2	5/-	6R7M .	8/6	46	10/-	PEN46	7/8
3V4	7/8	6R7G	8/6	75	8/6	QP25	6/6
384	7/6	68C7M	10/-	80	8/6	OP21	8/-
304	7/6	6887M	7/6	807E	7/6	QP230	8/-
3Q5GT	10/-	68G7M	6/6	807USA	10/-	SP61	4/-
5U4G	8/6	6X5GT	8/6	803	35/-	SP41	4/-
5Y3GT	8/6	68H7	6/6	805	05/-	TP22	8/-
523		68A7		813	35/-	TH233	8/-
5Z4G	8/6		8/6		105/-		10/-
	8/6	68Q7	8/6	866A	12/6	U17	5/-
6A7G	8/6	68N7GT	9/-	872A	25/-	U19	10/-
6A6	10/-	68L7GT	9/-	9001/2/3	6/~	U22	8/6
6C6	6/6	68J7	8/6	91104	6/-	U52	8/6
6D6	6/6	6SK7	7/6	9006	5/-	VP23	6/6
6A8G	8/6	7C5	8/6	954/5	5/-	VP41	7/6
6AC7	6/6	7A7	8/6	956/7	6/-	VUIII	4/-
8AG7	10/-	707	8/6	1239A	4/8	VU133	4/-
6B8	7/6	7H7	8/6	ATP:	4/-	VU120 A	
16C4	8/6	7B7	8/6	CV66	5/-		4/-
6C5M	7/6	-787	10/-	CK510AX	5/-	VT501	7/6
6J5GT	5/-	8D2	4/-	DI	5/-	▼R105/30	8/6
6J5M	7/6	9D2	4/-	D42	5/-	VR150/30	8/6
6AM6	9/-	4D1	41-	D63	2/-		
6AG5	7/6	12A6	7/6	EA50	2/-	STV/290/40	15/-
6BA6	8/6	12C8GT	010	EB34	3/-	8130	7/6
6F6G		12H6	7/6	EBC33	8/6	V870 (7475)	7/6
	7/6		7/6		6/6	XH (2v)	4/-
6BE6	10/-	12K7GT	8/8	EF36	6/6		
6V6 G	7/6	12AH7GT	8/6	EF39	6/6	XP (1.4v)	4/-
6V6GT	76	12K8GT	8/6	ECH35	12/6	¥63	8/6
6V6M	10/-	12Q7GT	8/6	8P13C	4/-	T140	35/-
6J6	9/-	128A7GT	8/6	VP13C	4/-	R3	
6AK5	9/-	128Q7GT	8/6	EF91	9/-		8/6
6U5G	7/6	128G7	8/6	EF50 (Ex-	Units)	OZ4	7/-
6J7G	6/6	128H7GT	7/6		5/-	.OZ4A	71-
							21-

	OBSOLE	TE TYPE	ES (A	vailable	from	Stock)	
LP3 210LF	1/6	TP22 TDD2A		UIO		54V	5/-
P2	3/6	FW4/500	10/-	428PT PEN4VA(7)	6/- N	IL4	7/6
VP2 SP2	8/6 8/0	FC138/C FC13C		PENDD4020		IU14	8/6
VP2B	8/6	MS/PEN	7/6			(H4	5/-

	LATE	ST TY	PES 1	WON	IN ST	ОСК	
EBC41	10/-	DK40	10/-	PCF80	15/-	35W4	8/8
EY51	12/-	EF80	10/6	PCC84	12/6	EBF80	11/6
EF41	11/-	EABC80	10/-	PCF82	12/6	EFS5	10/6
EL41	11/-	ECC85	30/-	12AU7	9/-	EF89	
EZ40	10/-	ECL80	12/6	12AT6	8/-		10/-
EM34	10/-	PL81	12/6	12AT7	9/-	ECF82	15/-
UL41	11/-	PL82	10/-	12AU8	9/-	PABC80	15/-
UY41	11/-	PY81	10/-	12BA6	9/-	6AU6	9/6
UF41	11/-	EM80	10/-			11723	
UCH42	12/6	6X4	8/-	12BE6	10/-		8/6
TBC41	10/-	PV82	10/-	12AH8	12/6	12AX7	10/-

"R.F. 26" F.M. CONVERTOR UNIT-88/100 Mc/s.

offer this self contained

We can now offer this self contained Unit comprising 6 Valves—2-8BA6, EB91, VR137, EF94, EF94. Two 1.P stages and separate local oscillator airo Muirhead graduated vernior drive assuring casy tuning.

COMPONENTS OFFERED TO COMPONENTS OF THE WIND THE TO COMPONENTS OF THE WIND THE WIND THE WIND COMPONENTS OF THE WIND COMPONENTS

6.3 2 amps.

Special offer of all above items and RF26, including circuit, £6/5/-, postage 3/-ALL ITEMS SOLD SEPARATELY.

Charge for alignment when compl Assembled, aligned and ready for Call for demonstration.

pleted.

SPECIAL REDUCTION FOR SETS OF VALVES

QP25) (25.7 (19.8) (19.

MINIATURE I.F. STRIP TYPE "373" 9-72 MEG.

Brand new miniature I.F. Strip size 10fin. × 2fin. × 3fn. high. Valve line-up; 2-EF92; 3-EF91 and EB91.

Price (less valves) 15/-.

TRANSMITTER/RECEIVER "38" WALKIE TALKIE SETS.

Special offer of above set, complete with 5 valves, 4-ARP12 and ATP4, with circuit. Range 7.4 to 9 mc/s. These sets are not guaranteed but are serviceable.

Junction box 2/6 extra

62A INDICATOR UNIT

Containing VCR97 with Mu-Metal Screen 21 valves: 12-EF50, 4-SF61, 3-EA50, 2-EB34. Plus Potas, Switches, H.V. Cond., Resistors, Mulrhead S/M Dial, Double Dock Chassis and Crystal. BRAND NEW ORIGINAL CASES, 67/6. Carr. 7/6.

INDICATOR UNIT TYPE 182A

Unit contains VCR517 Cathode Ray 6in. tube, complete with Mu-Mckal sereen, 3 EFSO, 4 BF91, and 1 5 U4G valves, 9 wirewound volume controls and quantity of revistors and condensers. Offered BRAND NEW (less relay) at 67/6. Flus 7/6 carr. "Radio-Constructor" Necope directle included.

PYE 45 Mc/s. STRIP
TYPE 3583 UNITS

Size 15in. × 8in. × 2in. Complete with
45 Mg/s. Pye Strip, 12 vaives, 10 EP50,
EB84 and EA60, volume controls, and boats of
Resistors and Condensers. New condition.
Modification data supplied.
Price 69/6. Carriage paid.

U.S.A. INDICATOR UNIT Type

BC929A
In black crackle cabinet 14½in. x 9in. x 9in. Complete with 3BPl C/R Tube. Shield and Holder. 2-68N70T: 2 6H60T: 1 6X50T: 1 2X2: 1 666 V/controls, condensers, etc. Ideal for 'scope.
Brand new, 65/-. Carriage Paid.

CATHODE RAY TUBES

VCR139A. 2in. C/R Tube. Brand new in original eartons VCR87. Guaranteed full T/V
VCR517C. Guaranteed full T/V
 VEKSJ7C: Guaranteed full T/V picture
 £1
 50

 MU-METAL SCREENS for VCR97
 10
 0

 6in. ENLARGER for VCR97 or
 517. P.P. 1/6
 17
 6

 VCR97. Blight out-off. Carr. 2/- 15
 0
 3BP1 Brand new
 £1
 10
 0
 MUIRHEAD Slow motion drive 48.1 dlameter 32, 10/-

£8 10 0

MUIRHEAD Precision slow motion dial and drive with cursor type D132A. 12/6.

B.S.R. RECORD CHANGERS

B.S.R. RECORD CHANGENS
Very latest type "Monarch" in hammered
gold finish. 3-speed with HGP37 crystal
turnover pick-up. Plays mixed records.
Brand new and guaranteed. Listed at £16/10
£7/19/6.

RT40/APNIX

U.S.A. Altimeter containing 13 valves. 3-12817, 4-128H7, 1-12H6, VR150/30, 2-955, 2-9004, plus 4 relays, magnetic sounder condensers and precision resistors. Also 12 v. dynamotor, output 285 v. 75 mA. Brand new original cartons, 65/-.

STROBE UNITS

Brand new in sealed cartons, these contain 6 EF50's, 5 EA50's, 1 8P61, a host of condensers, resistors, transformers, chokes. relays, switches, 7 pots and 5 smoothing condensers. Size 18×8½×7¾in. Only 59/3, carriage free.



QUARTZ CRYSTALS

QUARTZ CRYSTALS
TYPE FT243. Fundamental frequencies, 2-pln, in. spacing,
200 types in the following frequencies: 5,675 Kc/s to 8,650 Kc/s.
5,706 Kc/s to 8,340 in steps of
33.333 Kc/s.
ALL BRAND NEW 10/- each. Special
price for complete sets of 80 or 120.

Above are ideal for re-grinding.



THE "TELETRON" BAND III CONVERTER!

CONVERTER!
This converter which is built around two valves type EF80 (2719) is for use with T.R.P. or Superhet Band I Television receivers. Complete set of Teletron coils only, with practical and theoretical wring diagram 15;—post free. Chassis measuring 7lm.x 3lm.x 14m., ready drilled to specification 3/19 plus 84, packing and post. Alternatively construction details only with separate individually priced parts list, 6d, post paid. The complete kit as specified, including all the above valves, etc., down to the last nut and above valves, etc., down to the last nut and bolt, can be supplied at 48/6 only, plus 2/-packing and post. Built up and tested 68/6. Power Pack Kit 22/6 extra.

CRYSTAL MICROPHONE INSERTS

716 POST 00 FREE 0

7'6 POST FREE

Ideal for tape recording and amplifiers, No matching transformer required.

-UNIVERSAL ELECTRONICS-

Whether new or used, all equipment is guaranteed to be in perfect condition

BRITISH TEST EQUIPMENT

AVO model 7, as new, £15. Avo roller panel valve tester, £12. Avo model 40, £12. Avo Electronic test meters, £25. Taylor TV Wobbulator type 260A. £27. Cossor Double Beam Oscilloscopes: type 1049, £145; type 339, reconditioned, £35. Browning Laboratories Oscilloscope 110 v. A.C., designed by M.I.T., £16, 2in. tube. Marconi Signal Generators: Types TF144G, TF390G, TF517, etc. Evershed Bridge Meggers 500 v. WEE Meggers 500 v.-250, from £14. G.E.C. BW. 232 Signal Generator, 500-1,000 Mc/s., 230 v. A.C. output, 65db-on 1 watt, 70 ohms impedance.

RECEIVERS FOR AMATEURS

Hallicrafters SX71, as new, £95, also SX28, £55, SX24, £35. S20R, £28; S20, £25; S38, A.C./D.C. 110-250 v., £24.

National NC 173, as new, £100, complete with matching speaker and manual. NC57, £40. National HRO Senior and Junior models, from £28, complete with coils and power supplies. Hammarlund Super Pro 1.2-20 Mc/s., £35. Hammarlund HQ129 in perfect condition, £80. RCA AR88D and LF models in good condition, from £55. Eddystone Receivers: type 640, £22/10/-; 740, £32; 750, £50. Marconi CR 100 receivers, reconditioned, as new, £30.

VHF-UHF RECEIVERS-KLYSTRONS-MAGNETRONS

Receivers' Type AN/APR4 complete with tuning units TN16, TN17, TN18, 30 Mc/s.-1,000 Mc/s. AN/APR5, 1,000 Mc/s-6,000 Mc/s. HallicraftersS27, range 23 Mc/s-145 Mc/s. S27CA, 145 Mc/s-230Mc/s. Receiver P.58, 280-600 Mc/s.

Klystrons: 723/AB, 707A, 707B, 2K28, 2K33 (1.5), CV129.
Magnetrons' type 725A, 2J32, 2K33, 2K25, 2J36, 2J54, etc. TR
Cells 1B24. Waveguide Components, Crystals, etc.

U.S.A MICROWAVE TEST GEAR

No technical manuals for sale. Please write for prices. 3CM. TS3. S band power frequency meter TS10. APNI Test set. TS13. AP.X band signal generator. TS14. S band signal generator. TS34. Radar Syncroscope. TS36. X band power meter. TS62. X band echo box. TS69. 300-100 Mc/s. frequency meter. TS127, 300-700 Mc/s. frequency meter. TS226, 300-1,000 Mc/s power meter. BC221. Frequency meter (Bendix). BC1277. S band signal generator. TS45/AP. 3 cm. signal generator. 1-222A. 8-15 Mc/s. 150-230 Mc/s. signal generator. TS89. Pulse voltage divider. TS47. 40-500 Mc/s. signal generator. TS174. (V.H.F. version of BC221) 20-250 Mc/s. TS175. 80-1,000 Mc/s. signal generator. £70. GENERAL RADIO 804B. 20-300 Mc/s. signal generator. £70.

All laboratory equipment may be inspected by appointment,

Ferris Radio Noise and Field Strength Meter type 32-A. Boonton Standard Signal Generators, 100 kc/s-20 Mc/s, £75.

★ U.S.A. FREQUENCY METERS TYPE BC22!

125 kc/s-20 Mc/s. Complete with calibration charts,

Available from stock. CONDITION PERFECT.

MANUALS

For RECEIVERS AR88D-LF, AR77E, R107, Marconi CR100, S20R, SX24, SX28, B2, TX/RX, HROs, etc., photostaic copies, per copy

AUDIO EQUIPMENT

Leak: TL10, £28 complete; "Point-one" TL12, £28/7/-; "Point-two" TL25 £34/7/-. Quad Mk. II, £42. Rogers £26. Goodsell, Goodmans equipment, etc.



* TS 45/AP Radar Test Unit

(Part of AN/APM-3A)

Radar Test Unit for measuring relative output power and frequency of 3 cm. Radar systems. Consists of thermister type Power Meter, a co-axial line Frequency Meter, an R.F. Oscillator attenuator, and Choke coupling.

Electrical Characteristics

Range 8,700-9,525 Mc/s. (Dial calibration 9,375 Mc/s + 75 Mc/s). C.W. signal 10 mw. (+ 10 db). R.F. power input 5 watt maximum. ±37 db reference to 1 mw. Attenuator calibrated adjustable from 0-300 db loss. Accuracy frequency within ±5 Mc/s., power within 1.5 db. Provision for external pulsing of the Test Set. Internal power supply 110 v. A.C. 60-2,400 cycles.

Cut this out for reference.

22 & 27 LISLE STREET, LEICESTER SQ., LONDON, W.C.2

Shop hours, 9.30 a.m. to 6 p.m.

OPEN ALL DAY SATURDAY.

Thursday 9.30 a.m. to 1 p.m.

Write, Call or Telephone GERrard 4447 and 8410 (Day) MEAdway 3145 (Night)

H. WHITAKER G3SJ.,

COURT ROAD, NEWTON FERRERS, SOUTH DEVON
Phone: NEWTON FERRERS 320 (A.R.B. APPROVED,

Precision Crystale of all types in a wide variety of buses covering the compilete range 40 Kc, to 18 Me. In fundamental frequencies. All are made to extremely fine tolerances and frequency adjustment can be given up to 065%. Plated circuit deep of gold siver or aluminium with wired in spot weided contacts are available, can be given for any type of cut or mode of oscillation, including a compilete range for filter circuits with zero temperature co-efficient over a sensibly wide temperature range. Our new works is equipped with up-to-the-minute production technique methods, X-ray orientation ensuring accuracy of all cuts. Artificial scrip by etching and plating by evaconation under vacuum ensure long term stability of the final cilibration. Early delivery can be given of most types. Our regrind service is still available and in some cases we are prepared *o quote for lowering the frequency of your existing crystals.

SPECIAL OFFER :

200 kc. DT cut, zero temperature coefficient over the range -30° certigrade to $+55^\circ$ centigrade. Frequency adjustment .005% or better. Mode: Face shear. Silver-plated electrode wire mounted. Basing in pin spaced. Other bases to order. 21 each.

KAYE'S for RELAYS

B.P.O. 3000 and 600 type to your specification

Coils up to 100,000 ohms. Tropical Baked or Vacuum Impregnated. Component parts and/or colls supplied separately. Prototype relays made, if required.

Please may we have your enquiries NOW

Contact Bianks supplied to order

Key switches and Telephone Equipment

KAYE ELECTRICAL MANUFACTURING CO.

Havelock Works, Havelock Place, Harrow, Middlesex. HARrow 1432

harmon when when when we have

Stern's Tape Recorder CONSTRUCTORS Build it ONNECTING UP

H.P. Terms are shown below.



Buy it assembled and ready

(Plus £1/10/- carriage and insurance. £1 is refunded when packing case is returned to us.)

H.P. terms. Deposit £11 and 12 monthly payments o. £2/18/8.

We are completely satisfied that this Tape Recorder, although supplied at a genuinely low price, provides absolute Fidelity Recordings and, in addition to being completely dependable, has a performance at least equal to recorders marketed at a far higher price. The actual assembly of the Tape Recorder is extremely simple and only involves a few connections. The Truvox Tape Deck and the Quality Amplifier are supplied tested and ready for use, and all that is required to complete the Recorder is to connect the two together (a connection chart is supplied for this purpose) and secure them by the screws provided into the Attache The items illustrated and described below form the complete equipment.




SEND S.A.E. FOR DESCRIPTIVE LEAFLET

THE NEW TRUIOX MODEL TR7U TAPE DECK THE NEW TRUVOX MODEL TRIU TAPE
DECK. 3 Shaded-Pole motors Program T DECK. 3 Shaded-Pole motors. Drop-in Tape Loading. Push Button Control. Separate Push Button Brake. Fast forward and fast reverse. Silent drive eliminating Wow and Flutter. Half Track working and 2 speeds, 3\(\frac{2}{3}\)in. and 7\(\frac{2}{3}\)in. Per sec. Positive Azimuth Adjustment. Overall size only 14\(\frac{1}{4}\times 12\(\frac{2}{3}\)in.

MODEL T.R.I./F. QUALITY AMPLIFIER

MUDIL I.K.I./r. QUALITY AMPLIFICATION This amplifier has been expressly designed to meet the requirements of enthusiasts for fidelity reproduction, and in particular to CORRECTLY operate the above TRUVOX DECK. It is supplied complete with a matched Elliptical 3 ohm P.M. Speaker, it incorporates an efficient Tone Control arrangement and has a Magic Bye Level Indicator (Operative on Record). A Co-axial Socket is also incorporated for MONITORING on Record, this can also be used to feed an external amplifier. In addition it can be used as a general purpose Amplifier for high quality reproduction of gramophone records direct from a Gram Unit.



GUARANTEED FOR 12 MONTHS (B.V.A. VALVES 90 DAYS)

--- PRICE SUMMARY

WE WILL SUPPLY ALL FIVE UNITS LISTED ABOVE, i.e., THE COMPLETE BUT UNASSEMBLED RECORDER FOR £40/-/-. H.P. Terms: Deposit £10 and 12 monthly payments of £2/15/- or in two parts as follows:—

CASH

12 monthly

PRICE DEPOSIT payments of

(a) TRUVOX Mk. TR7U TAPE DECK, MODEL TRIF AMPLIFIER WITH SPEAKER, 1,200ft. REEL OF TAPE £33 10 0 £8 10 0 £2 6 4 See note below re packing charge

CASH 12 monthly DEPOSIT payments of PRICE (a) TRUVOX Mk. TR7U TAPE DECK £23 2 0 £5 17 0 £1 12 0 (b) AMPLIFIER MODEL TRIF WITH SPEAKER £14 14 0 £4 16 6 18 4 (c) PORTABLE ATTACHE CASE £5 0 0 — — — (d) ACOS CRYSTAL MIKE "33" £2 10 0 — — — (e) REEL OF TAPE 1,200ft. £1 15 0 — — (Please include £1 when ordering (a) or (c) for packing charge, this whole amount will be refunded if case is returned to us intact.

WILL TAKE ALL TAPES UP TO 1,200ft.

WILL PLAY THE RECORDED TAPES THE

WILL PROVIDE 2 HOURS' PLAY ING AT 3\in. or 1 hour at 7\in. per second.

INCORPORATES AN ELLIPTICAL P.M. SPEAKER 7×4in., with EXTENDED FREQUENCY RANGE.



A C O S C R Y S T A L 1,200 ft. REEL OF M I C R O P H O N E S C O T C H B O Y M A G N E T I C RECORDING TAPE.

PORTABLE ATTACHE CASE


This, as may be judged from the illustration above, is a neat, compact and attractively finished case, being covered with maroon rexine and having an ivory coloured speaker escutcheon. It contains concealed pockets to accommodate the Microphone. Mains Lead and a spare 1,200ft. reel of tape

109 and 115 FLEET STREET. LONDON, E.C.4.

Phone: CENtral 5812-3-4







We cannot show the complete contents on these two pages, but we give a brief summary and some examples.


COMPLETE DETAILS OF:

AN ILLUSTRATION and DESCRIPTION IS GIVEN OF EACH ITEM. COMPLETE DETAILS OF:

- AMPLIFIERS. By Armstrong, Goodsell (Williamson), Leak, W.B., THE MULL'ARD 5-10 (Grampian), Stern's
 Kits of Parts for a High Quality 8-10 watt and a High Fidelity 12-watt Amplifiers having separate Pre-amplifier/Tone Control Unit.
- A CHOICE OF 9 RECORD PLAYERS. 3-SPEED AUTOCHANGERS—NON-AUTOCHANGERS and TRANS-CRIPTION PLAYERS. By COLLARO, GARRARD and B.S.R.
 Replacement RADIO-RADIOGRAM CHASSIS. Only dependable and good quality chassis are stocked.
 RADIO TUNING UNITS. FM and AM Models. By STERN'S, GOODSELL, ARMSTRONG, CHAPMAN, DULCI and the DENCO or JASON designs for the HOME CONSTRUCTOR.
 LOUDSPEAKERS. Full data of the very popular W.B. "STENTORIAN" Speakers. The WHARFEDALE range, various GOODMANS Speakers and a selection of well-known makes at REDUCED PRICES.
 LOUDSPEAKER SYSTEMS. Suggested arrangements for the "Hi-Fi" enthusiast.
 PREFABRICATED CABINETS. THE CONSOLE CABINET and two types of BASS REFLEX SPEAKER CABINETS.

- ABINETS ● BAND I—BAND III TV CONVERTERS. By AERIALITE, DULCI, VALRADIO.

... AND OTHER INTERESTING ITEMS!



Modernise your ld Radiogram

HERE ARE TWO EXCELLENT BARGAINS

The Model AW3-7. A 7-valve 33-waveband design having a "PushPull" stage to provide approx.

7 watts output.

H.P. Terms: 24/6/6 Deposit and 10 monthly payments of 19/4.



WE ALSO HAVE IN STOCK THE MODEL B3 CHASSIS-PRICE £10/17/6. H.P. Terms: £3/12/6. and 9 months of 18/4.

This is identical to the Model B3PP both in appearance and design but has a single valve output (6BW6) instead of Push-Pull.

PULLY DESCRIBED IN OUR LEAFLETS.



THE MODEL F3PP

A 7-valve 3-waveband Superhet chassis with a "Push-Pull "stage, this chassis with a "Push-Pull "stage, this chassis has been designed with particular regard to the quality of reproduction. It incorporates EPARATE BASS and TREBLE CONTROLS, thereby ensuring the utmost flexibility of tone on both radio and gram. Cash Price, tested and ready for use.
(Plus 7/6 carr, and ins.) \$17/17/0

H.P. Terms: Deposit £5/19/0 and 12 monthly payments of £1/1/10.

RADIO-RADIOGRAM CHASSIS

(NORMAL PRICE £13.10.0)

EXCEPTIONAL OFFER CASH ONLY. This Latest B.S.R. MONARCH 3-SPEED

AUTOCHANGER is offered for

£7'19'6 (Plus 6/- carr. & ins.)

These units will autochange on all three speeds. 7in., 10in. and 12in.
 They play MIXED 7in., 10in. and 12in. records.

12in. records.

They have separate apphire for L.P. and 78 r.p.m., which are moved into position by a single switch of the moved of the

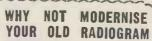


THE NEW ARMSTRONG FC48

A high-quality replacement Radio or Radio-gram Chassis having provision for an FM Feeder Unit and incorporating separate BASS and TREBLE CONTROLS. PRICE ASSEMBLED and READY FOR USE.

(Plus 7/6 carr. and insurance.)


H.P. Terms: \$8/8/8 Deposit and 12 monthly payments of \$1/10/6.



OR SET ? ? ? WE SUPPLY A NEW-RADIO CHASSIS . . . AUTOCHANGER and SPEAKER (if required)—as a complete set of equipment at attractively reduced prices.

SEND S.A.E. FOR FULL **DETAILS**





"High Fidelity, eproduction

STERN'S COMPLETE KIT FOR HIGH QUALITY" 8-10 WATT HOME CONSTRUCTORS DESIGN THE IDEAL AMPLIFIER FOR GENERAL HOME USE Price of COMPLETE KIT including Valves and Drilled £7/10/0 (plus 2/6 carr. and ins.) We will supply £9/10/0

H.P. Terms £2/10/0 Deposit and 8 mo at 19/9.

Designed for High Quality reproduction up to an output level of 10 watts, having 6V6s in Pash-Pull and Incorporating negative feedback. It is suitable for use with all types of Pick-ups and most types of microphones and the output transformer provides for use of 3 and 15-ohm speakers.

A COMPLETELY ASSEMBLED "HIGH-FIDELITY" PUSH-PULL AMPLIFIER Supplied Complete with the STERN'S DUAL CHANNEL TONE CONTROL PRE-AMPLIFIER UNIT for only

£13/13/0

(plus 7/6 carr. & ins.). H.P. TERMS: Deposit £3/8/0 and 12 monthly payments of 18/10. We are able to offer this equip-

ment at such an attractive price only because of a bulk purchase of PARMEKO TRANSFORMERS. CHOKES, etc



STERN'S "COMPACT 5"

AMPLIFIERS

EXPRESSLY DEVELOPED FOR YERY
HIGH QUALITY REPRODUCTION OF
GRAM, RECORDS AND
PARTICULARLY SUITABLE FOR HIGH
GYALITY
REPRODUCTION OF THE F.M. TI
MISSIONS. TWO MODELS ARE AV
The "Compact 5-2"
A 2-stage high sensitivity amplifier
having SEFARATE BASS and
TREBLE CONTROLS and designed to give up to approx.
5 watta with very pleasing quality.
5 watta with very pleasing quality.
PRICE 25/15/- (plus 5/- carr.
and ins.).
The Amplifiers are compact and ve

A 3-stage version of the "5-2"

PRICE £5/15/- (plus 5/- carr. and ins.).
The Amplifiers are compact and very attractively designed, having a Bronze/Gold finish with a fully engraved front panel by which the entire Amplifier is conveniently mounted into a Cabinet, thus occupying no more space than a conventional Tone Control Unit. more space than a convention Fully described in our Leaflets.

The GOODSELL F.M.I. TUNER

A 5-valve Superhet Unit incorporating the NEW MULLARD INDUCT-ANCE type TUNING HEART. A really excellent Tuner giving fall FM coverage and incorporating a 'Magic Eye' Indicator. Requires Power Supply of 250 vilts at 25 m/a. and 6.3 volts 2 .mps.

£19/13/0

The " Compact 5-3 "

model, but in this case having an additional stage and incorporating negative feedback. PRICE

SEND S.A.E. TODAY FOR OUR NEW LEAFLETS 17 PAGES OF ILLUSTRATIONS

SPECIFICATIONS OF THE VERY LATEST EQUIPMENT

STERN'S COMPLETE KIT FOR 12-WATT "HIGH FIDELITY" PUSH-PULL AMPLIFIER

Comprising a Main Amplifier Chassis and a Remote Control PreAmplifier Tone Control Unit. The remote control unit
measures only 9×4×2½ n. and contains four controls,
being: Bass-Treble-Volume and a Radio Gram., Microphone Switch control. It incorporates its own
feedback circuit on the Bass Chamsel. Loop
negative feedback is employed on the Main
Amplifier which has a vaive line-up of
6J5-6N7-5U4 with two PX25s in PushPull and 6J5 and 6SN7 used in the
remote control unit. The COMPLETE
KIT IS AVAILABLE FOR \$14/0/0
(carr. and ins. 6]- extra). arr. and ins. 6/- extra). ne COMPLETE UNIT as ready for use (carr. and ins. 7/6 extra). £17
H.P. TERMS £4/5/0 Deposit and £17/0/0



The NEW "LEAK" TL/10 AMPLIFIER and

"Point One" PRE-AMPLIFIER and
"Point One" PRE-AMPLIFIER
This Amplifier has a maximum output of 10 watts
and maintains in every respect the world-renowned
LEAK reputation for precision engineering, fine
appearance and fastidious wiring. The Pre-Amplifier
will operate from any make or type of pick-np.
(a) The COMPLETE AMPLIFIER WITH PREAMPLIFIER: 225/7(0), or 27/2/0 Deposit and 12
(b) The TLAO ALL ON AMPLIFIER ONLY: \$17/17/0;
or \$4/7/0 Deposit and 12 months at \$1.40.

(c) The "POINT ONE" PRE-AMPLIFIER ONLY:
\$10/10/0; or \$2/12/6 Deposit and 9 months at
19/6.

DULC! F.M. TUNER

State Burger

A self-contained Tuning Unit providing complete FM coverage. Performance is really outstanding and is equal to many Units offered at far higher prices.

PRICE £16/16/0

(plus 7/6 carr. and ins.).

H.P. TERMS: Deposit 25/12/8 and 12 monthly payments of £1/0/5. The DENCO F.M.

FEEDER UNIT

INCORPORATING AN R.F. STAGE FOR THE HOME CONSTRUCTOR A 5-VALVE SUPERRET DESIGN having a frequency coverage of 88 to 100 mc/s. This FM Receiver is designed to operate with any type of Amplifer and most Radio Receivers. The CONSTRUCTOR'S MANUAL containing Circuit Diagram and Component Layout, etc., is available for 1/8, and WE CAN SUPPLY ALL SPECIFIED COMPONENTS including Valves and Drilled Chassis for (plus 2/6 carriage and ins.). \$6/13/6 Or for £7/2 6 with Dill Assembly as Hustrated.

!! HOME CONSTRUCTORS!!

YOU CAN BUILD THIS GENUINELY HIGH QUALITY RADIDGRAM For only £33'10'0

FOR THIS AMOUNT WE WILL SUPPLY • the Model B3PF B. sqiogram Chassis (illustrated on page 12s).

The B.S.R. "Mon-arch" 3-speed Auto-changer (also described and illustrated on page

• A matched 10in. P.M. Speaker.

The W.B. Prefabricated Cabinet. Carriage and insurance on all above equipment is 15/extra, and H.P. Terms are Deposit £11/3/4 and 19 months in the categories. thly payments of £2/0/11.

This Illustration shows the Cabinet containing the BSPP Chassis and B.S.R. Changer and for Radiogram Constructors we supply it in its prelabricated form, but we cut the side panels for the speakers and we CUT THE FRONT PANEL to accept the SPP Chassis; we also supply a template to enable the Constructor to easily fit the B.S.R. Changer on to the Grum. Baseplate. These cabinets are compute to enable the Constructor to early fit the B.S.R. Changer on to the Gram. Baseplate. These cabinets are all finished in highly polished Walnut veneer, and are aupplied packed flat, complete with screws. Early asembled in a few minutes, the only tool required being a screwdriver. For other uses we supply it with uncut front panel and side members for £12/12/0. Our leaflet gives full data for constructors.

The NEW 'W.B' KIGH FIDELITY AMPLIFIER



\$25/0/0 (plus 7/6 carriage and insurance.)
H.P. TERMS: Deposit £8/6/8 and 12 monthly payments of £1/10/6.

A "PERSONA ELIMINATOR

Complete kits of parts to build Midget
"Alidry" Battery Eliminators giving
(A) approx. 69 volts at 10 mA. and 1.4 volts at
250 mA. Price 42/6 (plus 1/6 carr. & ins.). (B)
approx. 90 volts at 10 mA. and 1.4 volts at 250
mA. Price 47/6 (plus 1/6 carr. and ins.).

Attractively finished in "Old Gold" and nrowiding full control of BASS and TREBLE inconjunction with a main volume control. It can be used with any amplifier and with any pick-use Price, complete kit of parts \$23[16] or rassembled and ready or use, £5/5/0.

"PERSONAL SET" BATTERY

DUAL-CHANNEL PRE-AMP LIFIER & TONE CONTROL UNIT

109 and 115 FLEET LONDON. E.C.4. Phone: CENTRAL 5812-3-4

PROOPS BROS. LTD. The Walk-around Shop




B.C. 610 TUNING UNITS 11/6 post paid.



POWER PACK TYPE 173. 12 to 24 volt L.T. input. Fully smoothed, size $10\frac{1}{2} \times 6 \times 3$ in. Containing two 120 volt 60 mÅ selenium rectifiers. One V.S. 110 voltage stabiliser; 12 volt vibrator and transformer, chokes and condensers. 12/6, post paid.

TYPE 1131L TRANSMITTERS. New and complete in original transit cases. Write for illustrated details.



BENDIX COMMUNICATIONS RECEIVER Type RA-10DB

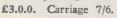
A superb 8-valve, 4-band receiver covering 150-400 kc/s., 400-1,100 kc/s., 2-5 Mc/s., and 5-10 Mc/s. Valve line-up: 6SK7 R/F., 6K8 F/C., two 6SK7 I.F. amplifiers, 6R7 second det. A.V.C. and A.F. amplifier, 6C5 B.F.O., 6K6 O.P., 6H6 sig. limiter


Power supply 26 v. D.C. 2 amps. to internal motor generator. Circuit diagram and full details for conversion to A.C. mains supplied free with each unit.

£5.10.0. Packing 10/-.

TYPE 62 INDICATORS

Ideal for conversion to ocilloscopes, T.V. units, etc. Containing V.C.R.97, 12 VR.91 (EF50), 2 VR.54 (EB.34), 3 VR.92 (EA.50), 4 CV.118. Slow-motion dial, 13 Pots and scores of useful components. Size: $8\frac{1}{2} \times 11\frac{1}{2} \times 18$ in. New in wooden packing case.





70 C.M. UNIT. Brand New, consisting of pair of tuned lines. 2 acorn valve holders, coarse and fine tuning, suitable for mixer or oscillator unit. Size $5 \times 3\frac{1}{2} \times \frac{3}{2}$ in., 6/6 post paid.

ANTENNA RELAY UNIT

U.S. manufacture, containing change-over relay, 2½in. panel mounting meter (measuring aerial current) with separate thermocouple, vacuum condenser 50 pF. 7.5 K.V. contained in metal case $3\frac{1}{2} \times 4\frac{3}{4} \times 3\frac{1}{2}$ in. with ceramic stand off terminals.



8/- post paid.



INFRA RED IMAGE CONVERTER

This includes infra red image converter cell with a silver caesium screen which lights up (like a cathode ray tube) when the electrons released by the infra red strike it.
The unit is supplied in wooden carrying case size 11 × 5 × 9in.

15/- post paid.

R.F. UNITS

R.F.24 20-30 Mc/s Switched Tuning Valved 9/6 ea. R.F.25 40-50 Mc/s Switched Tuning Valved 9/6 ea. Packing and postage 2/- each.





THROAT MICROPHONES Type TS30 U.S. MANUFACTURE. Complete with elastic strap. Lead terminating at 2 pin plug PL.291. And Socket JJ-048. New and boxed, 3/- each, post paid.

A SELECTION FROM OUR VALVE STOCKS

, , ,					
TYPE	PRICE	TYPE	PRICE	TYPE	PRICE
6G6G	5/-	6C4	5/-	12SJ7M	5/6
6L7M	6/-	6C5	5/-	ARP38	5/6
6F7G	6/-	6C8	6/-	VR 53	5/6
		OD3	6/-	VR 54	2/-
6SG7M	6/-	1A3	4/6	VR 55	6/-
6B7	5/-	1A5	4/6	VR 56	5/-
37	5/-	955	3/6	VR 65	3/6
6D6G	5/-	2B7G	4/6	VR 91	5/-
6F6M	6/-	Pen 46	7/-	VT 52	4/6
6A6G	6/6	6L6G	7/6	VT 501	4/6
6V6G	6/6	5U4G	7/6	CV 18	4/-
		6X5GT	7/-	CV6	2/-
6K6 GT	5/6	807	6/6	CV63	2/-
6SN7 GT	6/6	809	7/-	CV72	4/-
6AG5	6/6	866A	10/-	CV73	5/6
6H6 G	2/6	FW4/800	8/-	CV339	4/-
6H6 M	3/-	12SH7M	5/6	CV 349	4/-
			,		-1

All these fine offers are on display at

Neon Tubes. Miniature bayonet type 120 v., striking 1 meg. in series for mains, 1/6 p.p.

AERIAL SECTIONS. long, sleeved for making up length desired, Jin. diam. Copper plated. 2/3 per doz. sections. Post paid.

Yaxley Type Switch, base mounting 2-pole, 5-way, 4-bank, 6in. spindle. 3/- p.p.

Wind Finding Attachments. For air speed indicator. Comprising two small counters, two desyn type follower motors (ideal for Antenna Direction Indicator). Size of motors 1½in. long × 1in. dia. 6 way terminal block and ceramic yaxley-type switch.
Housed in metal outer case and fitted with plastic 360° dial. 8/6

each p.p.

Electro Magnetic Microphones with switch and plug R.A.F. Type 48. new and boxed, 2/- each p.p.

Mixer Unit Type 13. Ideal for oscilloscope, comprising 19 valves and Cathode Ray tube V.C.R. 139A. Complete Mains 50-cycle power supply giving E.H.T., H.T. and L.T. Size 10×8×18½in. Circuit diagram supplied free with each unit. Good condition. £4, plus 10/- p.p.

Hand Generator. (ex-Dinghy Transmitter) 28V, 175A and 300V 40 mA. output. Containing useful reduction gearing, housed in strong aluminium casting. Can be used for hand bench grinder, basis for megger, etc. Generator can be converted to mains motor. 15/- p.p.

Alarm Bells, U.S. manufacture. 24 v. d.c., 3\frac{3}{4}in. dia. Stout aluminium casting. Boxed, new, 6/- p.p.

PROOPS BROS. LTD. The Walk-around Shop

2-METRES!

RECEIVER TYPE R1392

FREQUENCY 95-150 Mc/s (2-3 METRES) AIR TESTED 15-VALVE SUPERHET Valve line-up: 1st and 2nd R.F. Amp. VR.136 (EF.54); 1st local oscillator VR.65 (SP.61); 2 Oscillator Multipliers VR.136 (EF.54); 3 I.F. Amp. VR.53 (EF.39); A.G.C. 6Q7; Output 6J5; Muting VR.92 (EA50); Noise Limiter VR.92 (EA.50); B.F.O. 6J7; Mixer VR.136 (EF.54)

De Mod. 6Q7.

Slow motion Tuning over 95-150 Mc/s or can be Crystal controlled. Power supply required: 240-250 volts at 80 mA 6.3 volts at 4 amps. Size 19 × 10 \times 10in. Standard Rack Mounting. PRICE £6.19.6. Complete with valves and circuit diagram. Packing and postage 17/6. 10/- returnable on packing case.



RECEIVER TYPE R1132

FREQUENCY 100-126 Mc/s. 11-VALVE SUPERHET.

Valve line-up: R.F. Amplifier VR.65 (SP.61); Frequency changer VR.65 (SP.61); Local Oscillator VR.66 (P.61); Stabilizer VS.70 (7455). 3 × I.F. Amplifiers VR.53 (EF.39); B.F.O. VR.53

(EF.39); Detector VR.54 (EB 34); A.F. Amplifier VR.57 (EK.32); Output VR.67 (6J5).

Switchable A.G.C. and A.V.C. Variable B.F.O.

Circuit diagrams with units. Easily converted to cover Wrotham Band. No alterations to wiring required. Conversion Slugs and instructions supplied free. Size 19 × 10 × 10in. Standard Rack Mounting.

PRICE £3.7.6. Packing and carriage 15/-. 10/- returnable on Packing Case.

ABSORPTION WAVEMETER

Easily converted to 2 metres or 70 cm. In Copper-plated metal case $3\frac{1}{2} \times 4\frac{1}{2} \times 5\frac{1}{2}$ in. with dial cali-brated 0-100 and 80V Neon Tube. Coverage approx. 190-210 Mc/s. New. 6/6 each post paid.



REFLECTOR in Bakelite case. fitted with small bayonet cap holder. Size 5in. in diameter by 3in. deep. 2/6 post paid.



Make a miniature POCKET RADIO



Incorporating high "Q" technique using the New Ferrite rod. Made possible by simple conversion of an ex-Govt. Hearing Aid.

Technical Details. A Germanium Diode Detector circuit followed by the existing 3-valve Amplifier, giving adequate amplification throughout the medium wave band.

This conversion can be carried out in approximately 30 minutes.

SEE and HEAR this Miniature POCKET RADIO demonstrated.

THE COMPLETE KIT OF PARTS includes a Type OL10 Hearing Aid (with Crystal microphone) in perfect working order with miniature earphone and moulded ear insert attached: ferrite rod, germanium diode, components, circuit diagram and full instructions. Price £2.6.0 (less batteries), post paid.

ALL COMPONENTS SOLD SEPAR-ATELY.

Deaf Aid Unit with earpiece .. £1 15 Deat Aid Only With Carpices Plastic Ear Mould ...
Ferrite Rod ...
Conversion Components ...
Batteries 1.5v L.T. (Type D.18)
30 v. H.T. (Type B.119) 4 3

NOTE: As the crystal microphone is not used in the Pocket Radio, it can, if desired, be used as a general microphone and it does not require a matching transformer.



NOTE: Orders and Enquiries to Dept. 'W.'

Shop hours: 9 a.m. to 6 p.m.

Thursday: 9 a.m. to 1 p.m.

OPEN ALL DAY SATURDAY

BROS. LTD.

LONDON

The Walk-around Shop

52 TOTTENHAM COURT ROAD

W.I.

Telephone: LANgham 0141

BATTERY CHARGING R.S.C.

ASSEMBLED CHARGER

6 v. or 12 v. 2 amps.

Fitted Ammeter and selector plug for 6 v. or 12 v. Louvred metal case, fini-shed attractive hammer blue. Ready for use





ASSEMBLED CHARGERS ... 19/9 6 v. 1 amp. 6 v. or 12 v. 1 amp..... 25/9 6 v. 2 amps. 29/9 6 v. or 12 v. 2 amps... 38/9 6 v. or 12 v. 4 amps. . . . 56/9 Above ready for use. Carr. 2/6. 56/9

6 v. or 12 v. 10 amps. With Ammeter and variable charge rheostat. Fitted fuses and output terminals. Well ventilated enamelled steel case. Weight approx. £6-19-6 36lb. Carr. 15/-. £6-19-6 Ready for use. No C.O.D. this

EQUIPMENT.

BATTERY CHARGER KITS
Consisting of Mains Transformer, F.W. Bridge, Metal
Rectifier, well ventilated steel
case, Fuses, Fuse-holders,
Grommets, panels and circuit.
Carr. 2/6 extra.
6 v. or 12 v. 1 amp. 22/9

25/9 49/9 BATTERY CHARGER KIT Consisting of F.W. Bridge Rectifier 6/12 v. 5 a., Mains Trans., 0-9-15 v. 6 a output, and variable charge rheostat with knob. Only 45/9. All for A.C. MAINS 200-250 v., 50 c/cs-Guaranteed 12 months.



Assembled 6 v. or 12 v. 4 amps.

Fitted Ammeter and ritted Amilieur and variable charge sellector. Also selector plug for 6 v. or 12 v. charging. Fused output. Well ventilated steel case v. charging. output. Well ven-tilated steel case with crackle finish. Ready for 69/6 use.

Carr. 3/6.

SELENIUM RECTIFIERS

L.T. Types	H.T. Type H.W.
	120 v. 40 mA. 3/9
6/12 v. \ a.h.w. 2/9	250 v. 50 mA. 5/9
F.W. Bridge Types	250 v. 80 mA. 7/9
6/12 v. 1 a 4/11	250 v. 150 mA. 9/9
6/12 v. 2 a 8/9	RM4 250 v. 250
6/12 v. 4 a 16/9	mA 11/9
6/12 v. 6 a 19/9	300 v. 275 mA. 12/11
6/12 v. 10 a 35/-	

CO-AXIAL CABLE. 75 ohms \(\frac{1}{2}\) in , 9d. yard. Twin screened feeder, 11d. yard.

SILVER MICA CONDENSERS. 5, 10, 15, 20, 25, 30, 35, 50, 100 120, 150, 180, 200, 230, 300, 330, 400, 470, 500 1,000 pfd. (.001 μ F), .002 mfd. (2,000 pfd.). All at 5d. each, 3/9 dozen one type.

DIAL BULBS, M.E.S., 8 v. 0.2 a., 6/9 doz.; 6.5 v. 0.3 a., 6/9 doz.; 4 v. 0.3 a., 5/9 doz.

ELECTROLYTICS (current production)
NOT Ex-Govt.

Tubular Typ	es	Can Types	
8μF 450 v	1/9	8 mfd. 350 v.	1/3
8 mfd. 500 v.	2/6	8 mfd. 600 v.	2/11
16μF 350 v	2/3	16 mfd. 500 v.	3/9
16μF 450 v	2/9	16 mfd. 350 v. 16 μF 450 v	1/11 2/9
16μF 500 v	3/9	32μF 350 v	2/11
32μF 350 v	3/9	32 mfd. 450 v.	4/9
32 mfd. 500 v.	5/9	64 mfd. 450 v.	3/11
8-16µF 500 v.	4/11	100 mfd. 450 v.	4/9
25μF-25 v	1/3	8-8 μF 450 v	2/11
50μF 12 v	1/3	8-16μF 450 v.	3/11
50μF 50 v	1/9	16-16μF 450 v. 16-32μF 350 v.	4/9
100 mfd. 12 v.	1/9	32-32 µF 350 v.	4/9
100 mfd. 25 v.	2/3	32-32μF 450 v.	5/9
Mar	v other	s in stock.	

VOLUME CONTROLS with long spindles, all values, less switch 2/9; with S.P. switch, 3/9.

VIBRATORS. Wearite 12 v. 4 pin. Non-synchronous, 6/9. Oak 2 v. 7 pin, synchronous, 7/9.

EX GOVT. E.H.T. CONDENSERS	3
.5 mfd., 2,500 v. Blocks	
	3/3
.1 mfd. plus 1 mfd. 8,000 v., large blocks	
(common negative isolated)	9/6

EX GOVT. MET		K PAPER
2 mfd. 500 v. 1	/9 8 mf	d. 500 v. 5/9
		fd. 500 v. 5/11 fd. 500 v. 7/9

EX GOVT. VALVES. VR137 11d., EA50, EB34, SP61 1/11. 4SHA 1/3. EL32 3/9. 4SHA 1/3.

EX GOVT. UNITS, type RF26 in original sealed cartons 29/6. Transmitter Receivers type TR9D complete with all valves 45/-, carr. 6/6.

CONTROL PANEL with 1 six-position 3-wafer Yaxley switch, 1 pointer knob, 2 S.P.S.T. switches, various plugs and sockets. Only 1/6

OIL FILLED BLOCK CONDENSERS Bryce 11-7 mfd. 500 v. New unused Govt. surplus, only 5/9 each.

PLESSEY SINGLE - SPEED CHANGERS with crystal pick-up for standard records. Very limited number, new, Cartoned. Only £5/19/6, carr. 6/6.

EX GOVT. MAINS TRANSFORMERS HEAVY DUTY BATTERY CHARGER

All 230 v. 50 c/s. input.	
8.8 v. 4 a., 9/9. 24 v. 1 a	7/9
750 v. 4 times (high ins.)	19/9
120-0-120 v. 40 mA.	5/9
250-0-250 v. 60 mA. 6.3 v. 2 a., 5 v. 2 a. Potted 4\frac{1}{2}-3\frac{1}{2}-3\text{in.}	11/9
460 v. 200 mA., 6.3 v. 5 a.	22/9
325-0-325 v. 150 mA., 6.3 v. 4-6 a., 5 v.	22//
2-3 a	26/9
Carriage on following types 5/- extra.	
0-16-18-20 v. 35 a. 79/6. 0-11-22 v. 30 a.	72/6

MANUFACTURERS SURPLUS TRANSFORMERS Fully shrouded upright. Primary 200-230-250 v. Sec. 425-0-425 v. 150 m.a. 6.3 v. 3 a. 5 v. 3 a. 35/9. Clamped type 250-0-250 v. 70 mA., 6.3 v. 2.5 a. 9/9, post 1/9.

HEAVY DUTY BATTERY CHARGER KIT

12 v. 30 amp. Suitable for Garage or firm employing a number of vehicles. Mains input 200/250 v. 50 c/cs. Outputs 12 v. 15 amp. twice. Consists of Mains Trans. 2 Metal Rectifiers, 2 Meters, 4 Fuses, 4 Terminals, 2 Rheostats and circuit. Only 9 gns., carr. 15/-

EX GOVT. SMOOTHING CHOKES	S
250 mA., 10 H., 50 ohms	
250 mA., 3 H., 50 ohms	8/9
150 mA., 10 H., 50 ohms	
150 mA., 6-10 H., 150 ohms., Tropicalised	6/9
100 mA., 10 H., 200 ohms, Tropicalised	3/11
50 mA., 50 H., 1,000 ohms	7/9
L.T. type 1 amp., 2 ohms	2/9

SPECIAL OFFERS. Small 2 gang variables .0005 mfd., 4/9. 8-8 mfd., 450 v. Electrolytics (midget) in lots of six, 1/6 ea.

BATTERY TO MAINS CONVERSION UNITS

R.S.C. BATTER'
Type BM1. An all dry battery eliminator. Size 51 x 41 x 2in. approx. Completely replaces batteries supplying 1.4 v. and 90 v. where A.C. mains 200-250 v. 50 c/cs. is available. Suitable for all battery portable receivers requiring 1.4 v. and 90 v. This includes latest low consumption types. Complete kit with diagrams 38/9, or ready for use, 45/9.

AP

3 2

2

3

2

3 3



Type BM2. Size 8 x 5½ x 2½in. Supplies 120 v., 90 v., and 60 v., 40 m.a. and 2 v. 0.4 a. to 1 amp, fully smoothed Thereby completely re-placing both H.T. bat-teries and L.T. 2 v. accu-mulators. When connected to A.C. mains supply 200-250 v. 50 c/cs. SUITABLE FOR ALL BATTERY RECEI-VERS normally using 2 v. accumulator. Complete kit of parts with diagrams and instructions 49/9, or ready for use 59/6. for use 59/6.

R.S.C. TRANSFORMERS

## FULLY GUARANTEED, INTERLEAVED AND IMPREGNATED ## MAINS TRANSFORMERS Primaries 200-230-250 v. 50 c/s. ## FULLY SHROUDED UPRIGHT MOUNTING 500-0-250 v. 60 mA. 6.3 v. 2 a., 5 v. 2 a., ## Midget type, 2}-3-3in. ## 17/6 530-0-350 v. 70 mA., 6.3 v. 2 a., 5 v. 2 a. ## 19/50-0-250 v. 100 mA., 6.3 v. 4 a., 5 v. 3 a. 25/9 250-0-250 v. 100 mA., 6.3 v. 4 a., 5 v. 3 a. 300-0-300 v. 100 mA., 6.3 v. 4 a., 5 v. 3 a. 300-0-300 v. 100 mA., 6.3 v. 4 a., 5 v. 3 a. 300-0-300 v. 100 mA., 6.3 v. 4 a., 5 v. 3 a. 300-0-300 v. 100 mA., 6.3 v. 4 a., 5 v. 3 a. 300-0-350 v. 150 mA., 6.3 v. 4 a., 5 v. 3 a. 31/- 350-0-350 v. 150 mA., 6.3 v. 4 a., 5 v. 3 a. 33/9 350-0-350 v. 150 mA., 6.3 v. 4 a., 5 v. 3 a. 33/9 350-0-350 v. 150 mA., 6.3 v. 4 a., 5 v. 3 a. 33/9 350-0-350 v. 150 mA., 6.3 v. 4 a., 5 v. 3 a. 33/9 350-0-350 v. 150 mA., 6.3 v. 4 a., 5 v. 3 a. 33/9 350-0-0-250 v. 70 mA., 6.3 v. 2 a., 6.3 v. 2 a., 5 v. 3 a. 33/9 350-0-350 v. 150 mA., 6.3 v. 4 a., 5 v. 3 a. 33/9 350-0-350 v. 150 mA., 6.3 v. 4 a., 5 v. 3 a. 33/9 350-0-350 v. 150 mA., 6.3 v. 4 a., 5 v. 3 a. 350-0-350 v. 150 mA., 6.3 v. 4 a., 5 v. 3 a. 350-0-350 v. 150 mA., 6.3 v. 4 a., 5 v. 3 a. 350-0-350 v. 150 mA., 6.3 v. 4 a., 5 v. 3 a. 350-0-350 v. 150 mA., 6.3 v. 4 a., 5 v. 3 a. 350-0-350 v. 150 mA., 6.3 v. 4 a., 5 v. 3 a. 350-0-350 v. 150 mA., 6.3 v. 4 a., 5 v. 3 a. 350-0-350 v. 150 mA., 6.3 v. 4 a., 5 v. 3 a. 350-0-350 v. 150 mA., 6.3 v. 4 a., 5 v. 3 a. 350-0-350 v. 150 mA., 6.3 v. 4 a., 5 v. 3 a. 350-0-350 v. 150 mA., 6.3 v. 4 a., 5 v. 3 a. 350-0-350 v. 150 mA., 6.3 v. 4 a., 5 v. 3 a. 350-0-350 v. 150 mA., 6.3 v. 4 a., 5 v. 3 a. 350-0-350 v. 150 mA., 6.3 v. 2 a., 5 v. 2 a. 350-0-350 v. 150 mA., 6.3 v. 3 a. 350-0-350 v. 150 mA., 6.3 v. 3 a. 350-0-350 v. 150 mA., 6.3 v. 3 a. 350-0-350 v. 150 mA., 6.3 v. 4 a., 5 v. 3 a. 350-0-350 v. 150 mA., 6.3 v. 3 a. 3				
Primaries 200-230-250 v. 50 c/s. FULLY SHROUDED UPRIGHT MOUNTING 250-0-250 v. 60 mA. 6.3 v. 2 a., 5 v. 2 a., 17/6 250-0-250 v. 70 mA., 6.3 v. 2 a., 5 v. 2 a. 19/9 250-0-250 v. 100 mA., 6.3 v. 4 v. 4 a., c. t., 0-4-5 v. 3 a. 25/9 250-0-250 v. 100 mA., 6.3 v. 4 a., 5 v. 3 a. 23/9 250-0-250 v. 100 mA., 6.3 v. 4 a., 5 v. 3 a. 23/9 250-0-250 v. 100 mA., 6.3 v. 4 a., 5 v. 3 a. 31/9 250-0-250 v. 100 mA., 6.3 v. 4 a., 5 v. 3 a. 23/9 250-0-250 v. 100 mA., 6.3 v. 4 a., 5 v. 3 a. 23/9 250-0-250 v. 100 mA., 6.3 v. 4 a., 5 v. 3 a. 23/9 250-0-350 v. 100 mA., 6.3 v. 4 a., 5 v. 3 a. 32/9 250-0-350 v. 100 mA., 6.3 v. 4 a., 5 v. 3 a. 33/9 350-0-350 v. 150 mA., 6.3 v. 4 a., 5 v. 3 a. 33/9 250-0-250 v. 150 mA., 6.3 v. 4 a., 5 v. 3 a. 33/9 250-0-250 v. 0 v. 150 mA., 6.3 v. 4 a., 5 v. 3 a. 33/9 250-0-250 v. 0 v. 150 mA., 6.3 v. 4 a., 5 v. 3 a. 33/9 250-0-250 v. 100 mA., 6.3 v. 4 a., 5 v. 3 a. 33/9 250-0-250 v. 100 mA., 6.3 v. 4 a., 5 v. 3 a. 33/9 250-0-350 v. 150 mA., 6.3 v. 2 a., 6.3 v. 2 a., 5 v. 2 a. 16/9 250-0-250 v. 100 mA., 6.3 v. 4 a., 5 v. 3 a. 33/9 250-0-350 v. 150 mA., 6.3 v. 4 a., 5 v. 3 a. 33/9 250-0-350 v. 150 mA., 6.3 v. 4 a., 5 v. 3 a. 33/9 250-0-350 v. 150 mA., 6.3 v. 4 a., 5 v. 3 a. 34/9 250-0-250 v. 70 mA., 6.3 v. 2 a., 5 v. 2 a. 16/9 250-0-250 v. 100 mA., 6.3 v. 4 a., 5 v. 3 a. 34/9 250-0-250 v. 100 mA., 6.3 v. 4 a., 5 v. 3 a. 34/9 250-0-350 v. 150 mA., 6.3 v. 4 a., 5 v. 3 a. 34/9 250-0-250 v. 100 mA., 6.3 v. 4 a., 5 v. 3 a. 34/9 250-0-250 v. 100 mA., 6.3 v. 4 a., 5 v. 3 a. 34/9 250-0-350 v. 150 mA., 6.3 v. 4 a., 5 v. 3 a. 34/9 250-0-250 v. 100 mA., 6.3 v. 4 a., 5 v. 3 a. 34/9 250-0-250 v. 100 mA., 6.3 v. 4 a., 5 v. 3 a. 34/9 250-0-350 v. 150 mA., 6.3 v. 4 a., 5 v. 3 a. 34/9 250-0-350 v. 150 mA., 6.3 v. 4 a., 5 v. 3 a. 34/9 250-0-350 v. 150 mA., 6.3 v. 4 a., 5 v. 3 a. 34/9 250-0-350 v. 150 mA., 6.3 v. 4 a., 5 v. 3 a. 34/9 250-0-350 v. 100 mA., 6.3 v. 4 a., 5 v. 3 a. 34/9 250-0-350 v. 100 mA., 6.3 v. 4 a., 5 v. 3 a. 34/9 250-0-350 v. 100 mA., 6.3 v. 4 a., 5 v. 3 a. 34/9 250-0-350 v. 100 mA., 6.3 v. 4 a., 5 v. 3 a	FULLY GUARANTEED,	INTER	LEAVED AND IMPREGNATED	
FULLY SHROUDED UPRIGHT MOUNTING 250-0-250 v. 60 mA. 6.3 v. 2 a., 5 v. 2 a., 17/6	MAINS TRANSFORMERS		FILAMENT TRANSFORMERS	
FULLY SHROUDED UPRIGHT MOUNTING 250-0-250 v. 60 mA. 6.3 v. 2 a., 5 v. 2 a., 17/6	Primaries 200-230-250 v. 50 c/s.		Primaries 200-250 v. 50 c/s.	
250-0-250 v. 60 mA, 6.3 v. 2 a., 5 v. 2 a., 17/6 350-0-350 v. 70 mA, 6.3 v. 2 a., 5 v. 2 a. 19/9 250-0-250 v. 100 mA, 6.3 v. 4 v. 4 a., c. t., 0-4-5 v. 3 a. 23/9 250-0-250 v. 100 mA, 6.3 v. 4 a., 5 v. 3 a. 23/9 250-0-250 v. 100 mA, 6.3 v. 4 a., 5 v. 3 a. 23/9 250-0-250 v. 100 mA, 6.3 v. 4 a., 5 v. 3 a. 3/9 250-0-350 v. 100 mA, 6.3 v. 4 a., 5 v. 3 a. 3/9 300-0-300 v. 100 mA, 6.3 v. 4 a., 5 v. 3 a. 23/9 300-0-300 v. 100 mA, 6.3 v. 4 a., 5 v. 3 a. 3/9 350-0-350 v. 100 mA, 6.3 v. 4 a., 5 v. 3 a. 3/9 350-0-350 v. 100 mA, 6.3 v. 4 a., 5 v. 3 a. 3/9 350-0-350 v. 100 mA, 6.3 v. 4 a., 5 v. 3 a. 3/9 350-0-350 v. 100 mA, 6.3 v. 4 a., 5 v. 3 a. 3/9 350-0-350 v. 150 mA, 6.3 v. 2 a., 6.3 v. 2 a., 5 v. 3 a. 3 a. 3 v. 4 v. 4 a., c.t., 6.3 v. 4 a., c.t., 5 v. 3 a. 3 a. 3 v. 4 a., c.t., 6.3 v. 4 a., c.t., 5 v. 3 a. 3 a. 3 v. 4 a., c.t., 6.3 v. 4 a., c.t., 5 v. 3 a. 3 a. 3 v. 4 a., c.t., 6.3 v. 2 a., 5 v. 3 a. 3		ING	63 v 15 a 5/9 0-2-4-5-63 v	
0-4-5 v. 3 a. 23/9 250-0-250 v. 100 mA., 6.3 v. 4 a., 5 v. 3 a. 34/9 250-0-250 v. 100 mA., 6.3 v. 4 a., 5 v. 3 a. 34/9 300-0-300 v. 100 mA., 6.3 v. 4 a., 5 v. 3 a. 34/9 300-0-300 v. 100 mA., 6.3 v. 4 a., 5 v. 3 a. 23/9 350-0-350 v. 100 mA., 6.3 v. 4 a., 5 v. 3 a. 23/9 350-0-350 v. 100 mA., 6.3 v. 4 a., 5 v. 3 a. 23/9 245-0-425 v. 3 a. 32/9 245-0-425 v. 3 a. 32/9 250-0-350 v. 150 mA., 6.3 v. 4 a., 5 v. 3 a. 33/9 350-0-350 v. 150 mA., 6.3 v. 4 a., 5 v. 3 a. 33/9 350-0-350 v. 150 mA., 6.3 v. 4 a., 5 v. 3 a. 33/9 350-0-350 v. 150 mA., 6.3 v. 4 a., 5 v. 3 a. 33/9 350-0-350 v. 150 mA., 6.3 v. 4 a., 5 v. 3 a. 33/9 350-0-350 v. 150 mA., 6.3 v. 2 a., 6.3 v. 4 a., 5 v. 3 a. 34/9 350-0-350 v. 150 mA., 6.3 v. 2 a., 6.3 v. 4 a., 5 v. 3 a. 34/9 350-0-350 v. 100 mA., 6.3 v. 4 a., 5 v. 3 a. 34/9 350-0-350 v. 100 mA., 6.3 v. 2 a., 5 v. 2 a. 15/9 250-0-250 v. 70 mA., 6.3 v. 2 a., 5 v. 2 a. 15/9 350-0-350 v. 100 mA., 6.3 v. 4 a., 5 v. 3 a. 22/9 350-0-350 v. 100 mA., 6.3 v. 2 a., 5 v. 2 a. 16/9 350-0-350 v. 100 mA., 6.3 v. 2 a., 5 v. 2 a. 16/9 350-0-350 v. 100 mA., 6.3 v. 2 a., 5 v. 2 a. 16/9 350-0-350 v. 100 mA., 6.3 v. 2 a., 5 v. 2 a. 16/9 350-0-350 v. 100 mA., 6.3 v. 2 a., 5 v. 2 a. 16/9 350-0-350 v. 100 mA., 6.3 v. 2 a., 5 v. 2 a. 16/9 350-0-350 v. 100 mA., 6.3 v. 2 a., 5 v. 2 a. 18/9 350-0-350 v. 100 mA., 6.3 v. 2 a., 5 v. 2 a. 18/9 350-0-350 v. 100 mA., 6.3 v. 2 a., 5 v. 2 a. 18/9 350-0-350 v. 100 mA., 6.3 v. 2 a., 5 v. 2 a. 18/9 350-0-350 v. 100 mA., 6.3 v. 2 a., 5 v. 2 a. 18/9 350-0-350 v. 100 mA., 6.3 v. 2 a., 5 v. 2 a. 16/9 350-0-350 v. 100 mA., 6.3 v. 3			6.3 v. 3 a. 8/11 4 a.	16/9
0-4-5 v. 3 a. 23/9 250-0-250 v. 100 mA., 6.3 v. 4 a., 5 v. 3 a. 34/9 250-0-250 v. 100 mA., 6.3 v. 4 a., 5 v. 3 a. 34/9 300-0-300 v. 100 mA., 6.3 v. 4 a., 5 v. 3 a. 34/9 300-0-300 v. 100 mA., 6.3 v. 4 a., 5 v. 3 a. 23/9 350-0-350 v. 100 mA., 6.3 v. 4 a., 5 v. 3 a. 23/9 350-0-350 v. 100 mA., 6.3 v. 4 a., 5 v. 3 a. 23/9 245-0-425 v. 3 a. 32/9 245-0-425 v. 3 a. 32/9 250-0-350 v. 150 mA., 6.3 v. 4 a., 5 v. 3 a. 33/9 350-0-350 v. 150 mA., 6.3 v. 4 a., 5 v. 3 a. 33/9 350-0-350 v. 150 mA., 6.3 v. 4 a., 5 v. 3 a. 33/9 350-0-350 v. 150 mA., 6.3 v. 4 a., 5 v. 3 a. 33/9 350-0-350 v. 150 mA., 6.3 v. 4 a., 5 v. 3 a. 33/9 350-0-350 v. 150 mA., 6.3 v. 2 a., 6.3 v. 4 a., 5 v. 3 a. 34/9 350-0-350 v. 150 mA., 6.3 v. 2 a., 6.3 v. 4 a., 5 v. 3 a. 34/9 350-0-350 v. 100 mA., 6.3 v. 4 a., 5 v. 3 a. 34/9 350-0-350 v. 100 mA., 6.3 v. 2 a., 5 v. 2 a. 15/9 250-0-250 v. 70 mA., 6.3 v. 2 a., 5 v. 2 a. 15/9 350-0-350 v. 100 mA., 6.3 v. 4 a., 5 v. 3 a. 22/9 350-0-350 v. 100 mA., 6.3 v. 2 a., 5 v. 2 a. 16/9 350-0-350 v. 100 mA., 6.3 v. 2 a., 5 v. 2 a. 16/9 350-0-350 v. 100 mA., 6.3 v. 2 a., 5 v. 2 a. 16/9 350-0-350 v. 100 mA., 6.3 v. 2 a., 5 v. 2 a. 16/9 350-0-350 v. 100 mA., 6.3 v. 2 a., 5 v. 2 a. 16/9 350-0-350 v. 100 mA., 6.3 v. 2 a., 5 v. 2 a. 16/9 350-0-350 v. 100 mA., 6.3 v. 2 a., 5 v. 2 a. 18/9 350-0-350 v. 100 mA., 6.3 v. 2 a., 5 v. 2 a. 18/9 350-0-350 v. 100 mA., 6.3 v. 2 a., 5 v. 2 a. 18/9 350-0-350 v. 100 mA., 6.3 v. 2 a., 5 v. 2 a. 18/9 350-0-350 v. 100 mA., 6.3 v. 2 a., 5 v. 2 a. 18/9 350-0-350 v. 100 mA., 6.3 v. 2 a., 5 v. 2 a. 16/9 350-0-350 v. 100 mA., 6.3 v. 3	Midget type 23-3-3in	17/6	12 v 1 a 7/9 63 v 6a	17/6
0-4-5 v. 3 a. 23/9 250-0-250 v. 100 mA., 6.3 v. 4 a., 5 v. 3 a. 34/9 250-0-250 v. 100 mA., 6.3 v. 4 a., 5 v. 3 a. 34/9 300-0-300 v. 100 mA., 6.3 v. 4 a., 5 v. 3 a. 34/9 300-0-300 v. 100 mA., 6.3 v. 4 a., 5 v. 3 a. 23/9 350-0-350 v. 100 mA., 6.3 v. 4 a., 5 v. 3 a. 23/9 350-0-350 v. 100 mA., 6.3 v. 4 a., 5 v. 3 a. 23/9 245-0-425 v. 3 a. 32/9 245-0-425 v. 3 a. 32/9 250-0-350 v. 150 mA., 6.3 v. 4 a., 5 v. 3 a. 33/9 350-0-350 v. 150 mA., 6.3 v. 4 a., 5 v. 3 a. 33/9 350-0-350 v. 150 mA., 6.3 v. 4 a., 5 v. 3 a. 33/9 350-0-350 v. 150 mA., 6.3 v. 4 a., 5 v. 3 a. 33/9 350-0-350 v. 150 mA., 6.3 v. 4 a., 5 v. 3 a. 33/9 350-0-350 v. 150 mA., 6.3 v. 2 a., 6.3 v. 4 a., 5 v. 3 a. 34/9 350-0-350 v. 150 mA., 6.3 v. 2 a., 6.3 v. 4 a., 5 v. 3 a. 34/9 350-0-350 v. 100 mA., 6.3 v. 4 a., 5 v. 3 a. 34/9 350-0-350 v. 100 mA., 6.3 v. 2 a., 5 v. 2 a. 15/9 250-0-250 v. 70 mA., 6.3 v. 2 a., 5 v. 2 a. 15/9 350-0-350 v. 100 mA., 6.3 v. 4 a., 5 v. 3 a. 22/9 350-0-350 v. 100 mA., 6.3 v. 2 a., 5 v. 2 a. 16/9 350-0-350 v. 100 mA., 6.3 v. 2 a., 5 v. 2 a. 16/9 350-0-350 v. 100 mA., 6.3 v. 2 a., 5 v. 2 a. 16/9 350-0-350 v. 100 mA., 6.3 v. 2 a., 5 v. 2 a. 16/9 350-0-350 v. 100 mA., 6.3 v. 2 a., 5 v. 2 a. 16/9 350-0-350 v. 100 mA., 6.3 v. 2 a., 5 v. 2 a. 16/9 350-0-350 v. 100 mA., 6.3 v. 2 a., 5 v. 2 a. 18/9 350-0-350 v. 100 mA., 6.3 v. 2 a., 5 v. 2 a. 18/9 350-0-350 v. 100 mA., 6.3 v. 2 a., 5 v. 2 a. 18/9 350-0-350 v. 100 mA., 6.3 v. 2 a., 5 v. 2 a. 18/9 350-0-350 v. 100 mA., 6.3 v. 2 a., 5 v. 2 a. 18/9 350-0-350 v. 100 mA., 6.3 v. 2 a., 5 v. 2 a. 16/9 350-0-350 v. 100 mA., 6.3 v. 3	350-0-350 v 70 mA 63 v 2 a 5 v 2 a		63 y 2 a 7/6 12 y 3 a or	
0-4-5 v. 3 a. 23/9 250-0-250 v. 100 mA., 6.3 v. 4 a., 5 v. 3 a. 34/9 250-0-250 v. 100 mA., 6.3 v. 4 a., 5 v. 3 a. 34/9 300-0-300 v. 100 mA., 6.3 v. 4 a., 5 v. 3 a. 34/9 300-0-300 v. 100 mA., 6.3 v. 4 a., 5 v. 3 a. 23/9 350-0-350 v. 100 mA., 6.3 v. 4 a., 5 v. 3 a. 23/9 350-0-350 v. 100 mA., 6.3 v. 4 a., 5 v. 3 a. 23/9 245-0-425 v. 3 a. 32/9 245-0-425 v. 3 a. 32/9 250-0-350 v. 150 mA., 6.3 v. 4 a., 5 v. 3 a. 33/9 350-0-350 v. 150 mA., 6.3 v. 4 a., 5 v. 3 a. 33/9 350-0-350 v. 150 mA., 6.3 v. 4 a., 5 v. 3 a. 33/9 350-0-350 v. 150 mA., 6.3 v. 4 a., 5 v. 3 a. 33/9 350-0-350 v. 150 mA., 6.3 v. 4 a., 5 v. 3 a. 33/9 350-0-350 v. 150 mA., 6.3 v. 2 a., 6.3 v. 4 a., 5 v. 3 a. 34/9 350-0-350 v. 150 mA., 6.3 v. 2 a., 6.3 v. 4 a., 5 v. 3 a. 34/9 350-0-350 v. 100 mA., 6.3 v. 4 a., 5 v. 3 a. 34/9 350-0-350 v. 100 mA., 6.3 v. 2 a., 5 v. 2 a. 15/9 250-0-250 v. 70 mA., 6.3 v. 2 a., 5 v. 2 a. 15/9 350-0-350 v. 100 mA., 6.3 v. 4 a., 5 v. 3 a. 22/9 350-0-350 v. 100 mA., 6.3 v. 2 a., 5 v. 2 a. 16/9 350-0-350 v. 100 mA., 6.3 v. 2 a., 5 v. 2 a. 16/9 350-0-350 v. 100 mA., 6.3 v. 2 a., 5 v. 2 a. 16/9 350-0-350 v. 100 mA., 6.3 v. 2 a., 5 v. 2 a. 16/9 350-0-350 v. 100 mA., 6.3 v. 2 a., 5 v. 2 a. 16/9 350-0-350 v. 100 mA., 6.3 v. 2 a., 5 v. 2 a. 16/9 350-0-350 v. 100 mA., 6.3 v. 2 a., 5 v. 2 a. 18/9 350-0-350 v. 100 mA., 6.3 v. 2 a., 5 v. 2 a. 18/9 350-0-350 v. 100 mA., 6.3 v. 2 a., 5 v. 2 a. 18/9 350-0-350 v. 100 mA., 6.3 v. 2 a., 5 v. 2 a. 18/9 350-0-350 v. 100 mA., 6.3 v. 2 a., 5 v. 2 a. 18/9 350-0-350 v. 100 mA., 6.3 v. 2 a., 5 v. 2 a. 16/9 350-0-350 v. 100 mA., 6.3 v. 3	250-0-250 v 100 mA 6 3 v 4 v 4 a ct	->1/	0-4-63 y 2 a 7/9 24 y 15 a	17/6
250-0-250 v. 100 mA., 6.3 v. 4 a., 5 v. 3 a. 23/9 250-0-250 v. 100 mA., 6.3 v. 4 a., 5 v. 3 a. 31/9 300-0-300 v. 100 mA., 6.3 v. 4 a., 5 v. 3 a. 23/9 300-0-300 v. 100 mA., 6.3 v. 4 v. 4 a., c.t., 0.4-5 v. 3 a. 32/9 350-0-350 v. 100 mA., 6.3 v. 4 v., 4 a., c.t., 0.4-5 v. 3 a. 32/9 350-0-350 v. 100 mA., 6.3 v. 4 a., 5 v. 3 a. 33/9 350-0-350 v. 100 mA., 6.3 v. 4 a., 5 v. 3 a. 33/9 350-0-350 v. 150 mA., 6.3 v. 2 a., 6.3 v. 2 a., 5 v. 2 a. 16/9 250-0-250 v. 250 mA., 6.3 v. 2 a., 5 v. 2 a. 16/9 250-0-250 v. 70 mA., 6.3 v. 2 a., 5 v. 2 a. 16/9 250-0-250 v. 100 mA., 6.3 v. 4 a., 5 v. 3 a. 22/9 350-0-350 v. 100 mA., 6.3 v. 4 a., 5 v. 3 a. 31/9 350-0-350 v. 150 mA., 6.3 v. 4 a., 5 v. 3 a. 31/9 350-0-350 v. 150 mA., 6.3 v. 4 a., 5 v. 3 a. 31/9 350-0-350 v. 250 mA., 6.3 v. 4 a., 5 v. 3 a. 31/9 350-0-350 v. 100 mA., 6.3 v. 4 a., 5 v. 3 a. 31/9 350-0-350 v. 100 mA., 6.3 v. 4 a., 5 v. 3 a. 31/9 350-0-350 v. 100 mA., 6.3 v. 4 a., 5 v. 3 a. 31/9 350-0-350 v. 100 mA., 6.3 v. 4 a., 5 v. 3 a. 31/9 350-0-350 v. 100 mA., 6.3 v. 4 a., 5 v. 3 a. 31/9 350-0-350 v. 100 mA., 6.3 v. 4 a., 5 v. 3 a. 31/9 350-0-350 v. 100 mA., 6.3 v. 4 a., 5 v. 3 a. 31/9 350-0-350 v. 100 mA., 6.3 v. 4 a., 5 v. 3 a. 31/9 350-0-350 v. 100 mA., 6.3 v. 4 a., 5 v. 3 a. 31/9 350-0-350 v. 100 mA., 6.3 v. 4 a., 5 v. 3 a. 31/9 350-0-350 v. 100 mA., 6.3 v. 4 a., 5 v. 3 a. 31/9 350-0-350 v. 100 mA., 6.3 v. 4 a., 5 v. 3 a. 31/9 350-0-350 v. 100 mA., 6.3 v. 4 a., 5 v. 3 a. 31/9 350-0-350 v. 100 mA., 6.3 v. 4 a., 5 v. 3 a. 31/9 350-0-350 v. 100 mA., 6.3 v. 4 a., 5 v. 3 a. 31/9 350-0-350 v. 100 mA., 6.3 v. 4 a., 5 v. 3 a. 31/9 350-0-350 v. 100 mA., 6.3 v. 4 a., 5 v. 3 a. 31/9 350-0-350 v. 100 mA., 6.3 v. 4 a., 5 v. 3 a. 31/9 350-0-350 v. 100 mA., 6.3 v. 4 v. 4 a., 5 v. 3 a. 31/9 350-0-350 v. 100 mA., 6.3 v. 4 a., 5 v. 3 a. 31/9 350-0-350 v. 100 mA., 6.3 v. 4 a., 5 v. 3 a. 31/9 350-0-350 v. 100 mA., 6.3 v. 4 a., 5 v. 3 a. 31/9 350-0-350 v. 100 mA., 6.3 v. 4 a., 5 v. 3 a. 31/9 350-0-350 v. 100 mA., 6.3 v. 4 a., 5 v. 3 a. 31/9 350-0-350 v. 100 mA., 6.3 v. 4 a., 5 v. 3 a. 31	0.4.5 v 2 a	25/0	OTTABORD TRANSCORDER	1110
250-0-250 v. 100 mA., 6.3 v. 4 a., 5 v. 3 a. 31/- 350-0-350 v. 100 mA., 6.3 v. 4 a., 5 v. 3 a. 23/9 (0.4-5 v. 3 a. 34.) (0.4-	250-0-250 v 100 mA 63 v 4 a 5 v 3 a			
for R1355 conversion 300-0-300 v. 100 mA, 6.3 v. 4 a., 5 v. 3 a. 300-0-300 v. 100 mA, 6.3 v. 4 a., 5 v. 3 a. 30-0-350 v. 100 mA, 6.3 v. 4 a., 5 v. 3 a. 32/9 350-0-350 v. 100 mA, 6.3 v. 4 a., 5 v. 3 a. 33/9 350-0-350 v. 100 mA, 6.3 v. 4 a., 5 v. 3 a. 33/9 350-0-350 v. 150 mA, 6.3 v. 2 a., 6.3 v. 2 a., 5 v. 3 a. 26/9 350-0-350 v. 150 mA, 6.3 v. 2 a., 6.3 v. 2 a., 5 v. 3 a. 33/9 425-0-425 v. 200 mA, 6.3 v. 4 a., 5 v. 3 a. 33/9 425-0-425 v. 200 mA, 6.3 v. 4 a., 5 v. 3 a. 33/9 450-0-450 v. 250 mA, 6.3 v. 4 a., 6.3 v. 6 a., 5 v. 3 a. 49/9 Williamson Amplifier, etc. 49/9 Williamson Inverse Amplifier, etc. 49/9 Williamson Inverse Amplifier, etc. 49/9 Battery Pentode, 5,000Ω to 3Ω. 4/9 Standard Pentod		23//		
300-0-300 v. 100 mA, 6.3 v. 4 a., 5 v. 3 a. 23/9 300-0-350 v. 100 mA, 6.3 v. 4 v., 4 a., c. t., 0.4-5 v. 3 a. 350-0-350 v. 100 mA, 6.3 v. 4 v., 4 a., c. t., 0.4-5 v. 3 a. 3. 3/9 350-0-350 v. 100 mA, 6.3 v. 4 a., 5 v. 3 a. 3/9 350-0-350 v. 150 mA, 6.3 v. 4 a., 5 v. 3 a. 3/9 350-0-350 v. 150 mA, 6.3 v. 2 a., 6.3 v. 3 a. 3/9 350-0-350 v. 150 mA, 6.3 v. 2 a., 6.3 v. 3 a. 3/9 350-0-350 v. 150 mA, 6.3 v. 2 a., 6.3 v. 3 a., 5 v. 3 a. 3/9 350-0-350 v. 150 mA, 6.3 v. 4 a., c.t., 6.3 v. 4 a., c.t., 5 v. 3 a., suitable Williamson Amplifier, etc. 49/9 450-0-450 v. 250 mA, 6.3 v. 6 a., 6.3 v. 6 a., 5 v. 3 a. 3/9 500-0-350 v. 100 mA, 6.3 v. 2 a., 5 v. 2 a. 16/9 250-0-250 v. 70 mA, 6.3 v. 2 a., 5 v. 2 a. 16/9 350-0-350 v. 100 mA, 6.3 v. 4 v. 4 a., c.t., 5 v. 3 a. 22/9 350-0-350 v. 100 mA, 6.3 v. 4 a. 5 v. 3 a. 22/9 350-0-350 v. 100 mA, 6.3 v. 4 a. 5 v. 3 a. 22/9 350-0-350 v. 100 mA, 6.3 v. 4 a., 5 v. 3 a. 3/9 500-0-350 v. 100 mA, 6.3 v. 4 a., 5 v. 3 a. 22/9 350-0-350 v. 100 mA, 6.3 v. 4 a., 5 v. 3 a. 22/9 350-0-350 v. 100 mA, 6.3 v. 4 a., 5 v. 3 a. 22/9 350-0-350 v. 100 mA, 6.3 v. 4 a., 5 v. 3 a. 22/9 350-0-350 v. 100 mA, 6.3 v. 4 a., 5 v. 3 a. 22/9 350-0-350 v. 100 mA, 6.3 v. 4 a., 5 v. 3 a. 22/9 350-0-350 v. 150 mA, 6.3 v. 2 a., 5 v. 2 a. 16/9 250-0-250 v. 100 mA, 6.3 v. 4 a., 5 v. 3 a. 22/9 350-0-350 v. 150 mA, 6.3 v. 4 a., 5 v. 3 a. 22/9 350-0-350 v. 150 mA, 6.3 v. 2 a., 5 v. 2 a. 16/9 250-0-250 v. 100 mA, 6.3 v. 4 a., 5 v. 3 a. 22/9 350-0-350 v. 150 mA, 6.3 v. 2 a., 5 v. 2 a. 16/9 250-0-250 v. 150 mA, 6.3 v. 4 a., 5 v. 3 a. 22/9 350-0-350 v. 150 mA, 6.3 v. 2 a., 5 v. 2 a. 16/9 250-0-250 v. 150 mA, 6.3 v. 2 a., 5 v. 2 a. 16/9 250-0-250 v. 150 mA, 6.3 v. 2 a., 5 v. 2 a. 16/9 250-0-250 v. 150 mA, 6.3 v. 4 a., 5 v. 3 a. 22/9 250-0-350 v. 150 mA, 6.3 v. 4 a., 5 v. 3 a. 22/9 250-0-350 v. 150 mA, 6.3 v. 4 a., 5 v. 3 a. 22/9 250-0-350 v. 150 mA, 6.3 v. 4 a., 5 v. 3 a. 22/9 250-0-350 v. 150 mA, 6.3 v. 4 a., 5 v. 3 a. 22/9 250-0-350 v. 150 mA, 6.3 v. 4 a., 5 v. 3 a. 22/9 250-0-350 v. 150 mA, 6.3 v. 4 a., 5 v. 3 a. 22/9 250-0-350	for R1355 conversion	31/-		
300-0-350 v. 100 mA., 6.3 v. 4 a., 5 v. 3 a. 23/9 350-0-350 v. 100 mA., 6.3 v. 4 a., 5 v. 3 a. 23/9 350-0-350 v. 150 mA., 6.3 v. 4 a., 5 v. 3 a. 33/9 350-0-350 v. 150 mA., 6.3 v. 2 a., 6.3 v. 2 2 a., 5 v. 3 a. 33/9 350-0-350 v. 150 mA., 6.3 v. 2 a., 6.3 v. 4 63. v. 4 a., c.t., 5 v. 3 a., suitable Williamson Amplifier, etc. 49/9 650-0-450 v. 250 mA., 6.3 v. 2 a., 6.3 v. 4 6 a., 5 v. 3 a. 69/6 TOP SHROUDED DROP-THROUGH TYPE 250-0-250 v. 70 mA., 6.3 v. 2 a., 5 v. 2 a. 16/9 250-0-250 v. 70 mA., 6.3 v. 2 a., 5 v. 2 a. 16/9 250-0-250 v. 100 mA., 6.3 v. 2 a., 5 v. 2 a. 18/9 350-0-350 v. 150 mA., 6.3 v. 4 a., 5 v. 3 a. 22/9 350-0-350 v. 150 mA., 6.3 v. 4 a., 5 v. 3 a. 22/9 350-0-350 v. 150 mA., 6.3 v. 2 a., 5 v. 2 a. 18/9 350-0-350 v. 150 mA., 6.3 v. 2 a., 5 v. 2 a. 16/9 250-0-250 v. 100 mA., 6.3 v. 4 a., 5 v. 3 a. 22/9 350-0-350 v. 150 mA., 6.3 v. 2 a., 5 v. 2 a. 18/9 350-0-350 v. 150 mA., 6.3 v. 2 a., 5 v. 2 a. 18/9 350-0-350 v. 150 mA., 6.3 v. 2 a., 5 v. 2 a. 18/9 350-0-350 v. 150 mA., 6.3 v. 2 a., 5 v. 2 a. 18/9 350-0-350 v. 150 mA., 6.3 v. 2 a., 5 v. 2 a. 18/9 350-0-350 v. 150 mA., 6.3 v. 2 a., 5 v. 2 a. 18/9 350-0-350 v. 150 mA., 6.3 v. 2 a., 5 v. 2 a. 18/9 350-0-350 v. 150 mA., 6.3 v. 2 a., 5 v. 2 a. 18/9 350-0-350 v. 150 mA., 6.3 v. 2 a., 5 v. 2 a. 18/9 350-0-350 v. 150 mA., 6.3 v. 2 a., 5 v. 2 a. 18/9 350-0-350 v. 150 mA., 6.3 v. 2 a., 5 v. 2 a. 18/9 350-0-350 v. 150 mA., 6.3 v. 2 v. 4 a., 5 v. 3 a. 29/9 350-0-350 v. 150 mA., 6.3 v. 2 v. 4 a., 5 v. 3 a. 29/9 350-0-350 v. 150 mA., 6.3 v. 2 v. 4 a., 5 v. 3 a. 29/9 350-0-350 v. 150 mA., 6.3 v. 2 v. 3 a. 29/9 350-0-350 v. 150 mA., 6.3 v. 2 v. 1 a., 1 a., 2 v. 2 v. 1 a., 2 v. 2 v. 1 a., 2 v. 2 v. 1 a., 3 v. 3 a. 14/9 30 v. 15 mA., 6.5 v. 2 3 a. 14/9 30 v. 15 mA., 6.6 v. 2 0.5 v. 120 mA., 14/9 30 v. 15 mA., 6.6 v. 2 0.5 v. 120 mA., 14/9 30 v. 15 mA., 6.6 v. 2 0.5 v. 120 mA., 14/9 30 v. 15 mA., 6.6 v. 2 0.5 v. 120 mA., 14/9 30 v. 15 mA., 6.0 v. 2 0.5 v. 120 mA., 14/9 30 v. 15 mA., 6.0 v. 2 0.5 v. 120 mA., 14/9 30 v. 15 mA., 6.0 v. 2 0.5 v. 120 mA., 14/9 30 v. 15 mA.	300-0-300 v 100 mA . 63 v 4a . 5 v 3a			, 4319.
0.4-5 v. 3 a. 350.0-350 v. 100 mA., 6.3 v. 4 a., 5 v. 3 a. 26/9 350.0-350 v. 100 mA., 6.3 v. 4 a., 5 v. 3 a. 33/9 350.0-350 v. 150 mA., 6.3 v. 4 a., 5 v. 3 a. 33/9 350.0-350 v. 150 mA., 6.3 v. 2 a., 6.3 v. 2 a., 5 v. 3 a. 33/9 2425-0-425 v. 200 mA., 6.3 v. 4 a., c.t., 6.3 v. 4 a., c.t., 5 v. 3 a., suitable Williamson Amplifier, etc. 33/9 350-0-350 v. 250 mA., 6.3 v. 6 a., 6.3 v. 6 a., 5 v. 3 a. 33/9 350-0-350 v. 250 mA., 6.3 v. 2 a., 6.3 v. 6 a., 5 v. 3 a. 33/9 350-0-350 v. 100 mA., 6.3 v. 2 a., 6.3 v. 6 a., 5 v. 3 a. 34/9 350-0-350 v. 100 mA., 6.3 v. 2 a., 5 v. 2 a. 16/9 250-0-250 v. 70 mA., 6.3 v. 2 a., 5 v. 2 a. 16/9 250-0-250 v. 100 mA., 6.3 v. 4 a., 5 v. 3 a. 22/9 350-0-350 v. 100 mA., 6.3 v. 4 v. 4 a., c.t., 0-4-5 v. 3 a. 22/9 350-0-350 v. 100 mA., 6.3 v. 4 a., 5 v. 3 a. 23/9 350-0-350 v. 100 mA., 6.3 v. 4 a., 5 v. 3 a. 23/9 350-0-350 v. 150 mA., 6.3 v. 2 a., 5 v. 2 a. 350-0-350 v. 150 mA., 6.3 v. 4 a., 5 v. 3 a. 23/9 350-0-350 v. 150 mA., 6.3 v. 4 a., 5 v. 3 a. 23/9 350-0-350 v. 150 mA., 6.3 v. 4 a., 5 v. 3 a. 23/9 350-0-350 v. 150 mA., 6.3 v. 4 a., 5 v. 3 a. 23/9 350-0-350 v. 150 mA., 6.3 v. 4 a., 5 v. 3 a. 23/9 350-0-350 v. 150 mA., 6.3 v. 4 a., 5 v. 3 a. 23/9 350-0-350 v. 150 mA., 6.3 v. 4 a., 5 v. 3 a. 23/9 350-0-350 v. 150 mA., 6.3 v. 4 a., 5 v. 3 a. 23/9 350-0-350 v. 150 mA., 6.3 v. 4 a., 5 v. 3 a. 23/9 350-0-350 v. 150 mA., 6.3 v. 4 a., 5 v. 3 a. 23/9 350-0-350 v. 100 mA., 6.3 v. 4 a., 5 v. 3 a. 23/9 350-0-350 v. 100 mA., 6.3 v. 4 a., 5 v. 3 a. 23/9 350-0-350 v. 100 mA., 6.3 v. 4 a., 5 v. 3 a. 23/9 350-0-350 v. 100 mA., 6.3 v. 4 a., 5 v. 3 a. 23/9 350-0-350 v. 100 mA., 6.3 v. 4 a., 5 v. 3 a. 23/9 350-0-350 v. 100 mA., 6.3 v. 4 a., 5 v. 3 a. 23/9 350-0-350 v. 100 mA., 6.3 v. 4 a., 5 v. 3 a. 23/9 350-0-350 v. 100 mA., 6.3 v. 4 a., 5 v. 3 a. 23/9 350-0-350 v. 100 mA., 6.3 v. 4 a., 5 v. 3 a. 23/9 350-0-350 v. 100 mA., 6.3 v. 4 a., 5 v. 3 a. 23/9 350-0-350 v. 100 mA., 6.3 v. 4 a., 5 v. 3 a. 23/9 350-0-350 v. 100 mA., 6.3 v. 4 a., 5 v. 3 a. 33/9 34/9 350-0-35	300-0-300 v 100 mA 63 v 4 v 4 2 Ct	23/1		
350-0-350 v. 100 mA., 6.3 v. 4 a., 5 v. 3 a. 23/9 50-0-350 v. 150 mA., 6.3 v. 4 a., 5 v. 3 a. 33/9 350-0-350 v. 150 mA., 6.3 v. 4 a., 5 v. 3 a. 33/9 350-0-350 v. 150 mA., 6.3 v. 2 a., 6.3 v. 2 a., 5 v. 3 a. 33/9 250-0-350 v. 150 mA., 6.3 v. 4 a., c.t., 6.3 v. 4 a., c.t., 5 v. 3 a., suitable Williamson Amplifier, etc. 49/9 Williamson Amplifier, etc. 49/9 450-0-450 v. 250 mA., 6.3 v. 2 a., 6.3 v. 6 a., 5 v. 3 a. 49/9 250-0-250 v. 70 mA., 6.3 v. 2 a., 5 v. 2 a. 13/9 250-0-250 v. 70 mA., 6.3 v. 2 a., 5 v. 2 a. 13/9 250-0-250 v. 70 mA., 6.3 v. 2 a., 5 v. 2 a. 18/9 350-0-350 v. 100 mA., 6.3 v. 4 a., 5 v. 3 a. 22/9 350-0-350 v. 100 mA., 6.3 v. 4 a. c.t., 5 v. 3 a. 23/9 350-0-350 v. 100 mA., 6.3 v. 4 a., 5 v. 3 a. 23/9 350-0-350 v. 100 mA., 6.3 v. 4 a., 5 v. 3 a. 23/9 350-0-350 v. 100 mA., 6.3 v. 4 a., 5 v. 3 a. 23/9 350-0-350 v. 100 mA., 6.3 v. 2 a., 5 v. 2 a., 5 v. 2 a. 18/9 350-0-350 v. 100 mA., 6.3 v. 4 a. c.t., 5 v. 3 a. 23/9 350-0-350 v. 100 mA., 6.3 v. 2 a., 5 v. 2 a., 5 v. 2 a. 18/9 350-0-350 v. 100 mA., 6.3 v. 2 a., 5 v. 2 a. 18/9 350-0-350 v. 100 mA., 6.3 v. 4 a. c.t., 5 v. 3 a. 23/9 350-0-350 v. 100 mA., 6.3 v. 2 a., 5 v. 2 a. 18/9 350-0-350 v. 150 mA., 6.3 v. 2 a., 5 v. 2 a. 18/9 350-0-350 v. 150 mA., 6.3 v. 2 a., 5 v. 2 a. 18/9 350-0-350 v. 150 mA., 6.3 v. 2 a., 5 v. 2 a. 18/9 350-0-350 v. 150 mA., 6.3 v. 2 a., 5 v. 2 a. 18/9 350-0-350 v. 150 mA., 6.3 v. 2 a., 5 v. 2 a. 18/9 350-0-350 v. 150 mA., 6.3 v. 2 a., 5 v. 2 a. 18/9 350-0-350 v. 150 mA., 6.3 v. 2 a., 5 v. 2 a. 18/9 350-0-350 v. 150 mA., 6.3 v. 2 a., 5 v. 2 a. 18/9 350-0-350 v. 150 mA., 6.3 v. 2 a., 5 v. 2 a. 18/9 350-0-350 v. 150 mA., 6.3 v. 2 a., 5 v. 2 a. 18/9 350-0-350 v. 150 mA., 6.3 v. 2 a., 5 v. 2 a. 18/9 350-0-350 v. 150 mA., 6.3 v. 2 a., 5 v. 2 a. 18/9 350-0-350 v. 150 mA., 6.3 v. 2 a., 5 v. 2 a. 18/9 350-0-350 v. 150 mA., 6.3 v. 2 a., 5 v. 2 a. 18/9 350-0-350 v. 150 mA., 6.3 v. 2 a., 5 v. 2 a. 18/9 350-0-350 v. 150 mA., 6.3 v. 2 a., 5 v. 2 a. 18/9 350-0-350 v. 150 mA., 6.3 v. 2 a., 5 v. 2 a. 18/9 350-0-350 v. 150 mA., 6.3 v. 2 a., 5 v. 2	0-4-5 v 3 a	26/0		
350-0-350 v. 100 mA, 6.3 v. 4 a., 5 v. 3 a. 26/9 350-0-350 v. 150 mA., 6.3 v. 2 a., 6.3 v. 2 a., 5 v. 3 a. 33/9 2425-0-425 v. 200 mA, 6.3 v. 4 a., ct., 6.3 v. 4 a., ct., 5 v. 3 a., suitable Williamson Amplifier, etc. 49/9 49/9 49/9 40-0-450 v. 250 mA., 6.3 v. 6 a., 6.3 v. 6 a., 5 v. 3 a. 59/0-0-250 v. 70 mA., 6.3 v. 2 a., 5 v. 2 a. 16/9 250-0-250 v. 70 mA., 6.3 v. 2 a., 5 v. 2 a. 16/9 250-0-250 v. 100 mA., 6.3 v. 4 a., 5 v., 3 a. 22/9 350-0-350 v. 100 mA., 6.3 v. 4 a. 23/9 350-0-350 v. 100 mA., 6.3 v. 4 v. 4 a., ct., 0-4-5 v. 3 a. 23/9 350-0-350 v. 100 mA., 6.3 v. 2 a., 5 v. 2 a. 23/9 350-0-350 v. 100 mA., 6.3 v. 4 v. 4 a., ct., 0-4-5 v. 3 a. 23/9 350-0-350 v. 100 mA., 6.3 v. 2 a., 5 v. 2 a. 23/9 350-0-350 v. 150 mA., 6.3 v. 2 a., 5 v. 2 a. 24/9 350-0-350 v. 150 mA., 6.3 v. 4 a. ct., 5 v. 3 a. 25/9 350-0-350 v. 150 mA., 6.3 v. 4 a. ct., 25 v. 3 a. 25/9 350-0-350 v. 150 mA., 6.3 v. 4 a. ct., 25 v. 3 a. 25/9 350-0-350 v. 150 mA., 6.3 v. 4 a., 5 v., 3 a. 25/9 350-0-350 v. 150 mA., 6.3 v. 4 a., 5 v. 3 a. 25/9 350-0-350 v. 150 mA., 6.3 v. 4 a., 5 v. 3 a. 29/9 350-0-350 v. 150 mA., 6.3 v. 4 a., 5 v. 3 a. 29/9 350-0-350 v. 150 mA., 6.3 v. 4 a., 5 v. 3 a. 29/9 350-0-350 v. 150 mA., 6.3 v. 4 a., 5 v. 3 a. 29/9 350-0-350 v. 150 mA., 6.3 v. 4 a., 5 v. 3 a. 29/9 350-0-350 v. 150 mA., 6.3 v. 4 a., 5 v. 3 a. 29/9 350-0-350 v. 150 mA., 6.3 v. 4 a., 5 v. 3 a. 29/9 350-0-350 v. 150 mA., 6.3 v. 4 a., 5 v. 3 a. 29/9 350-0-350 v. 150 mA., 6.3 v. 4 a., 5 v. 3 a. 29/9 350-0-350 v. 150 mA., 6.3 v. 4 a., 5 v. 3 a. 29/9 350-0-350 v. 150 mA., 6.3 v. 4 a., 5 v. 3 a. 31/9 350-0-350 v. 150 mA., 6.3 v. 4 a., 5 v. 3 a. 29/9 350-0-350 v. 150 mA., 6.3 v. 4 a., 5 v. 3 a. 29/9 350-0-350 v. 150 mA., 6.3 v. 4 a., 5 v. 3 a. 31/9 350-0-350 v. 150 mA., 6.3 v. 4 a., 5 v. 3 a. 31/9 350-0-350 v. 150 mA., 6.3 v. 4 a., 5 v. 3 a. 31/9 350-0-350 v. 150 mA., 6.3 v. 4 v. 4 a., 5 v. 3 a. 31/9 350-0-350 v. 150 mA., 6.3 v. 4 a., 5 v. 3 a. 31/9 350-0-350 v. 150 mA., 6.3 v. 4 a., 5 v. 3 a. 31/9 350-0-350 v. 150 mA., 6.3 v. 4 a., 5 v. 3 a. 31/9 350-0-350 v. 15	350 0 350 v 100 m 4 63 v 4 a 5 v 3 a			
0-4-5 v. 3 a. 350-0-350 v. 150 mA., 6.3 v. 4 a., 5 v. 3 a. 2 a., 5 v. 3 a. 2 a., 5 v. 3 a. 33/9 245-0-425 v. 200 mA., 6.3 v. 4 a., c.t., 6.3 v. 4 a., c.t., 6.3 v. 4 a., c.t., 5 v. 3 a., suitable Williamson Amplifier, etc. 49/9 450-0-450 v. 250 mA., 6.3 v. 2 a., 6.3 v. 6 a., 5 v. 3 a. 49/9 500-0-260 v. 70 mA., 6.3 v. 2 a., 5 v. 2 a. 13/9 250-0-250 v. 70 mA., 6.3 v. 2 a., 5 v. 2 a. 16/9 350-0-350 v. 100 mA., 6.3 v. 4 a. c.t., 5 v. 3 a. 21/9 350-0-350 v. 100 mA., 6.3 v. 4 a. c.t., 2 v. 2 a. 16/9 350-0-350 v. 100 mA., 6.3 v. 4 a. c.t., 2 v. 2 a. 16/9 350-0-350 v. 100 mA., 6.3 v. 4 a. c.t., 2 v. 2 a. 16/9 350-0-350 v. 100 mA., 6.3 v. 4 a. c.t., 2 v. 2 a. 16/9 350-0-350 v. 100 mA., 6.3 v. 4 a. c.t., 2 v. 2 a. 16/9 350-0-350 v. 100 mA., 6.3 v. 4 a. c.t., 2 v. 2 a. 16/9 350-0-350 v. 100 mA., 6.3 v. 4 a. c.t., 2 v. 2 a. 16/9 21/9 21/9 21/9 21/9 21/9 21/9 21/9 21		2317	120 v. 40 mA., 5-0-5 v. 1 a	
350-0-350 v. 150 mA., 6.3 v. 2 a, 6.3 v. 3 a. 33/9 350-0-350 v. 150 mA., 6.3 v. 2 a, 6.3 v. 33/9 350-0-350 v. 20 mA., 6.3 v. 4 a., c.t., 6.3 v. 4 a., c.t., 5 v. 3 a. 33/9 350-0-350 v. 250 mA., 6.3 v. 2 a, 6.3 v. 4 30-0-450 v. 250 mA., 6.3 v. 2 a., 5 v. 2 a 16/9 250-0-250 v. 70 mA., 6.3 v. 2 a., 5 v. 2 a 16/9 250-0-250 v. 70 mA., 6.3 v. 2 a., 5 v. 2 a 18/9 350-0-350 v. 100 mA., 6.3 v. 4 a., 5 v. 3 a 22/9 350-0-350 v. 100 mA., 6.3 v. 4 a. c.t., 5 v. 3 a 23/9 350-0-350 v. 100 mA., 6.3 v. 4 a. c.t., 5 v. 3 a 23/9 350-0-350 v. 100 mA., 6.3 v. 2 a., 63 v. 2 a., 64 v. 2 a., 65 v. 2 a., 63 v. 2 a., 64 v. 2 a., 65 v. 2	0_4_5 v 3 a	26/9	90 v. 15 mA., 6-0-6 v., 250 mA	9/11
Midget Battery Pentode 66:1 for 3S4, etc. 3/6 2 a., 5 v. 3 a. 3/9	250 0 250 v 150 m 4 6 3 v 4 a 5 v 3 a		OUTPUT TRANSFORMERS	
2 a, 5 v, 3 a 425-0-425 v. 200 mA., 6.3 v. 4 a, c.t., 6.3 v. 4 a, c.t., 5 v. 3 a, suitable Williamson Amplifier, etc. 49/9 49-0-450 v. 250 mA., 6.3 v. 6 a, 6.3 v. 6 a, 5 v. 3 a. 69/6 TOP SHROUDED DROP-THROUGH TYPE 250-0-250 v. 70 mA., 6.3 v. 2 a, 5 v. 2 a 16/9 250-0-250 v. 70 mA., 6.3 v. 2 a, 5 v. 2 a 16/9 250-0-250 v. 100 mA, 6.3 v. 4 a, 5 v. 3 a 22/9 300-0-300 v. 100 mA, 6.3 v. 4 v. 4 a, c.t., 0-4-5 v. 3 a. 23/9 350-0-350 v. 100 mA, 6.3 v. 4 a. c.t., 5 v. 3 a 23/9 350-0-350 v. 150 mA., 6.3 v. 2 a, 6.3 v. 2 a, 5 v. 3 a. 29/9 250-0-250 v. 100 mA, 6.3 v. 4 v. 4 a, c.t., 0-4-5 v. 3 a. 23/9 350-0-350 v. 150 mA., 6.3 v. 2 a, 6.3 v. 2 a, 5 v. 3 a. 29/9 250-0-250 v. 100 mA, 6.3 v. 4 v. 4 a, c.t., 0-4-5 v. 3 a. 29/9 250-0-250 v. 100 mA, 6.3 v. 4 v. 4 a, c.t., 0-4-5 v. 3 a. 29/9 250-0-350 v. 150 mA., 6.3 v. 2 a, 6.3 v. 2 a, 5 v. 3 a. 29/9 250-0-350 v. 150 mA., 6.3 v. 2 a, 6.3 v. 2 a, 5 v. 3 a. 29/9 250-0-350 v. 150 mA., 6.3 v. 4 a, 5 v. 3 a. 29/9 250-0-350 v. 150 mA., 6.3 v. 2 a, 6.3 v. 2 a, 5 v. 3 a. 29/9 250-0-250 v. 100 mA, 6.3 v. 4 a, 5 v. 3 a. 29/9 250-0-250 v. 100 mA, 6.3 v. 2 a, 6.3 v. 2 a, 5 v. 3 a. 29/9 250-0-250 v. 100 mA, 6.3 v. 4 a. 5 v. 3 a. 32/9 250-0-350 v. 150 mA., 6.3 v. 2 u., 6.3 v. 2 a, 5 v. 3 a. 29/9 250-0-250 v. 100 mA, 6.3 v. 4 a. 5 v. 3 a. 30/9 250-0-350 v. 150 mA., 6.3 v. 2 u., 6.3 v. 2 a, 5 v. 3 a. 29/9 250-0-250 v. 100 mA., 6.3 v. 4 u. 5 v. 3 a. 29/9 250-0-250 v. 100 mA., 6.3 v. 4 u. 5 v. 3 a. 29/9 250-0-350 v. 150 mA., 6.3 v. 2 u., 6.3 v. 2 a, 5 v. 3 a. 20/9 250-0-250 v. 100 mA., 6.3 v. 4 u. 5 v. 3 a. 29/9 250-0-350 v. 150 mA., 6.3 v. 2 u., 6.3 v. 2 a, 5 v. 5 v. 3 a. 20/9 250-0-250 v. 100 mA., 6.3 v. 4 u. 5 v. 3 a. 20/9 250-0-250 v. 100 mA., 6.3 v. 4 u. 5 v. 3 a. 20/9 250-0-250 v. 100 mA., 6.3 v. 4 u. 5 v. 3 a. 20/9 250-0-250 v. 100 mA., 6.3 v. 2 u. 5 v. 3 a. 20/9 250-0-250 v. 100 mA., 6.3 v. 4 u. 5 v. 3 a. 20/9 250-0-250 v. 100 mA., 6.3 v. 4 u. 5 v. 3 a. 20/9 250-0-350 v. 100 mA., 6.3 v. 4 u. 5 v. 3 a. 20/9 250-0-350 v. 150 mA., 6.3 v. 2 u. 60/0 m. 5 v. 60/0 m. 5 v. 60/0 m. 5 v. 60/0 m. 5 v		33//	Midget Battery Pentode 66:1 for 3S4, etc.	3/6
425-0-425 v. 200 mA., 6.3 v. 4 a., c.t., 6.3 v. 4 a., c.t., 6.3 v. 4 a., c.t., 5 v. 3 a., suitable Williamson Amplifier, etc. 49/9 450-0-450 v. 250 mA., 6.3 v. 6 a., 6.3 v. 2 a. 69/6 TOP SHROUDED DROP-THROUGH TYPE 250-0-250 v. 70 mA., 6.3 v. 2 a., 5 v. 2 a. 16/9 250-0-250 v. 70 mA., 6.3 v. 2 a., 5 v. 2 a. 16/9 250-0-250 v. 100 mA., 6.3 v. 4 a., 5 v. 3 a. 22/9 350-0-350 v. 100 mA., 6.3 v. 4 v. 4 a., c.t., 0.4-5 v. 3 a. 23/9 350-0-350 v. 100 mA., 6.3 v. 4 v. 4 a., c.t., 0.4-5 v. 3 a. 23/9 350-0-350 v. 100 mA., 6.3 v. 4 v. 4 a., c.t., 0.4-5 v. 3 a. 23/9 350-0-350 v. 100 mA., 6.3 v. 4 v. 4 a., c.t., 0.4-5 v. 3 a. 22/9 350-0-350 v. 100 mA., 6.3 v. 4 a., 5 v. 3 a. 29/9 250-0-250 v. 100 mA., 6.3 v. 2 a., 5 v. 2 a. 16/9 200-0-300 v. 150 mA., 6.3 v. 4 a., 5 v. 3 a. 29/9 250-0-350 v. 150 mA., 6.3 v. 2 a., 5 v. 2 a. 16/9 200-0-350 v. 150 mA., 6.3 v. 2 a., 5 v. 2 a. 16/9 200-0-350 v. 150 mA., 6.3 v. 2 a., 5 v. 2 a. 16/9 200-0-350 v. 150 mA., 6.3 v. 2 a., 5 v. 2 a. 16/9 200-0-350 v. 150 mA., 6.3 v. 4 a., 5 v. 3 a. 29/9 250-0-250 v. 150 mA., 6.3 v. 4 a., 5 v. 3 a. 29/9 250 mA., 5 4 h., 100 ohms 11/9 150 mA., 7-10 H., 250 ohms 11/9 100 mA., 10 H., 250 ohms 5/6		22/0		
6.3 v. 4 a., c.t., 5 v. 3 a., suitable Williamson Amplifier, etc		33/7		
Williamson Amplifier, etc. 49/9				
450-0-450 v. 250 mA., 6.3 v. 6 a., 6.3 v. 6 b/6 a., 5 v. 3 a. TOP SHROUDED DROP-THROUGH TYPE 250-0-250 v. 70 mA., 6.3 v. 2 a., 5 v. 2 a. 16/9 230-0-260 v. 70 mA., 6.3 v. 2 a., 5 v. 2 a. 18/9 250-0-250 v. 80 mA., 6.3 v. 2 a., 5 v. 2 a. 18/9 250-0-250 v. 100 mA., 6.3 v. 4 v. 4 v. 4 a., c.t., 0-4-5 v. 3 a. 21/9 250-0-350 v. 100 mA., 6.3 v. 4 v. 4 a. c.t., 2 v. 3 a. 2 v. 2 a. 16/9 2 v. 3 a. 21/9 250-0-350 v. 100 mA., 6.3 v. 4 v. 4 a., c.t., 0-4-5 v. 3 a. 21/9 250-0-350 v. 100 mA., 6.3 v. 4 v. 4 a., c.t., 0-4-5 v. 3 a. 21/9 250-0-350 v. 150 mA., 6.3 v. 2 a., 6.3 v. 2 v. 4 a., c.t., 0-4-5 v. 3 a. 21/9 250-0-350 v. 150 mA., 6.3 v. 4 v. 4 a., c.t., 2 v. 3 v. 2 v. 4 v. 4 a., c.t., 0-4-5 v. 3 a. 21/9 250-0-350 v. 150 mA., 6.3 v. 4 a., 5 v. 3 a. 29/9 250 mA., 5 l., l. 100 mA., 6.3 v. 4 a., 5 v. 3 a. 21/9 250-0-350 v. 150 mA., 6.3 v. 2 a., 6.3 v. 2 a., 5 v. 2 a., 5 v. 3 a. 21/9 250-0-350 v. 150 mA., 6.3 v. 2 a., 6.3		40/0		
6 6 4, 5 v. 3 a. 6 70P SHROUDED DROP-THROUGH TYPE 250-0-250 v. 70 mA., 6.3 v. 2 a., 5 v. 2 a. 16/9 250-0-250 v. 70 mA., 6.3 v. 2 a., 5 v. 2 a. 16/9 250-0-250 v. 100 mA., 6.3 v. 4 a., 5 v. 3 a. 250-0-350 v. 100 mA., 6.3 v. 4 a., 5 v. 3 a. 250-0-350 v. 100 mA., 6.3 v. 4 a. 5 v. 3 a. 21/9 250-0-350 v. 100 mA., 6.3 v. 4 a. 5 v. 3 a. 21/9 250-0-350 v. 100 mA., 6.3 v. 4 a. 21/9 250-0-350 v. 100 mA., 6.3 v. 4 a. 21/9 250-0-350 v. 150 mA., 6.3 v. 4 a. 21/9 250-0-350 v. 150 mA., 6.3 v. 4 a. 21/9 21/9 21/9 21/9 21/9 21/9 21/9 21/	450 0 450 s. 250 mg 4 6 2 s. 6 0 6 2 s.	47/7		412
TOP SHROUDED DROP-THROUGH TYPE 260-0-260 v. 70 mA., 6.3 v. 2 a., 5 v. 2 a. 16/9 250-0-260 v. 70 mA., 6.3 v. 2 a., 5 v. 2 a. 16/9 250-0-250 v. 70 mA., 6.3 v. 2 a., 5 v. 2 a. 16/9 250-0-250 v. 100 mA., 6.3 v. 2 a., 5 v. 2 a. 18/9 250-0-250 v. 100 mA., 6.3 v. 4 v. 4 a., c.t., 0-4-5 v. 3 a. 21/9 350-0-350 v. 100 mA., 6.3 v. 4 a. c.t., 5 v. 3 a. 21/9 250-0-350 v. 100 mA., 6.3 v. 4 a. c.t., 5 v. 3 a. 21/9 250-0-350 v. 100 mA., 6.3 v. 4 a. c.t., 5 v. 3 a. 21/9 250-0-350 v. 100 mA., 6.3 v. 4 a. c.t., 5 v. 3 a. 21/9 250-0-350 v. 150 mA., 6.3 v. 2 a., 6.3 v. 2 a., 5 v. 3 a. 29/9 250-0-350 v. 150 mA., 6.3 v. 2 a., 6.3 v. 2 a., 5 v. 3 a. 29/9 26-0-260 v. 70 mA., 6.3 v. 2 a., 6.3 v. 21/9 250-0-350 v. 150 mA., 6.3 v. 2 a., 6.3 v. 2 a., 5 v. 3 a. 29/9 21/9 22/9 23/9 24/9 25/9 25/9 26/9 26/9 27/9 28/9 28/9 29/9 29/9 20/9 20/9 20/9 21/9 21/9 21/9 21/9 21/9 21/9 21/9 21		60/6		5/6
250-0-250 v. 70 mA, 6.3 v. 2.5 a	MOD CHIDOTINED DROD MERROHOLI ME			
260-0-260 v. 70 mA., 6.3 v. 2 a., 5 v. 2 a. 16/9 350-0-350 v. 80 mA., 6.3 v. 2 a., 5 v. 2 a. 18/9 360-0-350 v. 100 mA., 6.3 v. 4 v. 4 a., c.t., 0-4-5 v. 3 a. 22/9 350-0-350 v. 100 mA., 6.3 v. 4 v. 4 a., c.t., 0-4-5 v. 3 a. 22/9 350-0-350 v. 150 mA., 6.3 v. 4 v. 4 a., c.t., 0-4-5 v. 3 a. 23/9 350-0-350 v. 150 mA., 6.3 v. 2 a., 6.3 v. 2 a., 6.3 v. 2 a., 5 v. 3 a. 29/9 350-0-350 v. 150 mA., 6.3 v. 2 a., 6.3 v. 2 a., 6.3 v. 2 a., 6.3 v. 2 a., 5 v. 3 a. 29/9 350-0-350 v. 150 mA., 6.3 v. 2 a., 5 v. 3 a. 29/9 350-0-350 v. 150 mA., 6.3 v. 2 a., 6.3 v.				0//
259.0-250 v. 80 mA., 6.3 v. 2 a., 5 v. 2 a 18/9 250-0-250 v. 100 mA., 6.3 v. 4 a., 5 v. 3 a. 22/9 300-0-300 v. 100 mA., 6.3 v. 4 v. 4 a., c.t., 0.4-5 v. 3 a. 23/9 350-0-350 v. 100 mA., 6.3 v. 4 a. c.t., 5 v. 3 a. 250-0-350 v. 100 mA., 6.3 v. 4 a. c.t., c.t., 0.4-5 v. 3 a. 21/9 21/9 21/9 21/9 22/9 23/9 24/9 25/9 25/9 25/9 26/9 26/9 27/9 28/9 28/9 28/9 28/9 28/9 28/9 28/9 28			150 sectionally wound	16/9
250-0-250 v. 100 mA, 6.3 v. 4 a, 5 v. 3 a. 22/9 300-0-300 v. 100 mA, 6.3 v. 4 v. 4 a, c.t., 0-45 v. 3 a. 23/9 350-0-350 v. 100 mA, 6.3 v. 4 a. c.t., 5 v. 3 a. 22/9 550-0-350 v. 100 mA, 6.3 v. 4 v. 4 a. c.t., 0-45 v. 3 a. 23/9 350-0-350 v. 150 mA, 6.3 v. 2 a, 6.3 v. 2 a, 5 v. 3 a. 29/9 2 a, 5 v. 3 a. 29/11 250-0-350 v. 150 mA, 6.3 v. 2 a, 6.3 v. 3 a. 29/9 250-0-350 v. 150 mA, 6.3 v. 4 a, 5 v. 3 a. 29/9 250-0-350 v. 150 mA, 6.3 v. 2 a, 6.3 v. 2 a, 6.3 v. 2 a, 6.3 v. 2 a, 6.3 v. 3 a. 29/9 250-0-350 v. 150 mA, 6.3 v. 2 a, 6.3 v. 2 a, 6.3 v. 3 a.				10/2
300-0-300 v. 100 mA, 6.3 v4 v. 4 a, c.t., 0-4-5 v. 3 a				16/9
c.t., 0.4-5 v. 3 a. 23/9 350-0-350 v. 100 mA., 6.3 v. 4 a. c.t., 22/9 350-0-350 v. 150 mA., 6.3 v. 2 a., 6.3 v. 2 2 a., 5 v. 3 a. 29/1 350-0-350 v. 150 mA., 6.3 v. 2 a., 6.3 v. 2 350-0-350 v. 150 mA., 6.3 v. 2 a., 6.3 v. 2 350-0-350 v. 150 mA., 6.3 v. 2 a., 5.3 v. 2 350-0-350 v. 150 mA., 6.3 v. 2 a., 6.3 v. 2 350-0-350 v. 150 mA., 6.3 v. 4 a., 5 v. 3 a. 29/9 350-0-350 v. 150 mA., 6.3 v. 4 a., 5 v. 3 a. 29/9 360-0-350 v. 150 mA., 6.3 v. 4 a., 5 v. 3 a. 29/9 360-0-350 v. 150 mA., 6.3 v. 4 a., 5 v. 3 a. 29/9 370-0-350 v. 150 mA., 6.3 v. 4 a., 5 v. 3 a. 29/9 380-0-350 v. 150 mA., 6.3 v. 4 a., 5 v. 3 a. 29/9 380-0-350 v. 150 mA., 6.3 v. 4 a., 5 v. 3 a. 29/9 380-0-350 v. 150 mA., 6.3 v. 4 a., 5 v. 3 a. 29/9 380-0-350 v. 150 mA., 6.3 v. 2 a.,		22/9	Push-Pull 15-18 Watts sectionally	2017
350 - 0.2350 v. 100 mA., 6.3 v. 4 a. c.t., 21/9 v. 3 a. 22/9 c.t., 0.4-5 v. 3 a. 23/9 s.c. 0.2350 v. 150 mA., 6.3 v. 2 a., 6.3 v. 2 a., 6.3 v. 2 a., 5 v. 3 a. 29/9 s.c. 0.250 v. 150 mA., 6.3 v. 4 a., 5 v. 3 a. 29/9 s.c. 0.250 v. 150 mA., 6.3 v. 4 a., 5 v. 3 a. 29/9 s.c. 0.250 v. 150 mA., 5.3 v. 4 a., 5 v. 3 a. 29/9 s.c. 0.250 mA., 5 H., 100 ohms 11/9 s.c. 0.250 mA., 2-0-2 v. 1.1 a., 2-0-2 v. 1.1 a., 2-0-2 v. 1.1 a., 3-0-2 v. 1		22/0	wound 616 KT66 etc to 3 or 15	
5 v. 3 a 35 v. 3 a 5 v. 3 a 22/9 ct. 0.4-5 v. 3 a 23/9 350-0.350 v. 150 mA., 6.3 v. 2 a, 6.3 v. 2 a, 5 v. 3 a 29/9 EH.T. TRANSFORMERS, 2,500 v. 5 mA., 2-0-2 v. 1.1 a, 2-0-2 v. 1.1 a, 80 mA., 10 H., 250 ohms 11/9 100 mA., 10 H., 250 ohms 5/6		23/9	ohms	71/0
350-0-350 v. 100 mA., 6.3 v. 4 v. 4 a., c.t., 0.4-5 v. 3 a. 23/9 350-0-350 v. 150 mA., 6.3 v. 2 a., 6.3 v. 2 a., 5 v. 3 a. 29/9 350-0-350 v. 150 mA., 6.3 v. 4 a., 5 v. 3 a. 29/9 350-0-350 v. 150 mA., 6.3 v. 4 a., 5 v. 3 a. 29/9 150 mA., 5 H., 100 ohms 11/9 150 mA., 7-10 H., 250 ohms 11/9 100 mA., 10 H., 250 ohms 8/9 mA., 2-0-2 v. 1.1 a., 2-0-2 v. 1.1 a., 3-0-2		22/0		21/2
C.t., 0-4-5 v. 3 a. 23/9 350-0-350 v. 150 mA., 6.3 v. 2 a., 6.3 v. 2 a., 5 v. 3 a. 29/9 350-0-350 v. 150 mA., 6.3 v. 4 a., 5 v. 3 a. 29/9 350-0-350 v. 150 mA., 6.3 v. 4 a., 5 v. 3 a. 29/9 EH.T. TRANSFORMERS, 2,500 v. 5 mA., 2-0-2 v. 1.1 a., 2-0-2 v. 1.1 a., 80 mA., 10 H., 250 ohms 5/6	3 V. 3 a	22/9		47/0
350-0-350 v. 150 mA., 6.3 v. 2 a, 6.3 v. 2 2, 50 mA., 5 14, 100 ohms 11/9 150 mA., 6.3 v. 4 a, 5 v. 3 a. 29/9 150 mA., 5 14, 100 ohms 11/9 150 mA., 7-10 H., 250 ohms 11/9 100 mA., 10 H., 200 ohms 8/9 mA., 2-0-2 v. 1.1 a, 2-0-2 v. 1.1 a, 80 mA., 10 H., 350 ohms 5/6	300-0-300 V. 100 mm, 0.3 V4 V. 4 a.,	2010		
2 a, 5 v. 3 a. 29/11 250 mA., 5 H., 100 ohms 11/9 350-0-350 v. 150 mA., 6.3 v. 4 a., 5 v. 3 a. 29/9 150 mA., 7-10 H., 250 ohms 11/9 150 mA., 10 H., 200 ohms 8/9 mA., 2-0-2 v. 1.1 a., 2-0-2 v. 1	C.L., U-4-5 V. 5 a	23/9		031-
350-0-350 v. 150 mA., 6.3 v. 4 a., 5 v. 3 a. 29/9 l50 mA., 7-10 H., 250 ohms l1/9 l00 mA., 10 H., 200 ohms 8/9 mA., 2-0-2 v. 1.1 a., 2-0-2 v. 1.1 a., 80 mA., 10 H., 350 ohms 5/6	0 - 5 - 7 -	20/17		2210
E.H.T. TRANSFORMERS, 2,500 v. 5 mA., 2-0-2 v. 1.1 a., 2-0-2 v. 1.1 a., 80 mA., 10 H., 200 ohms 5/6				
mA., 2-0-2 v. 1.1 a., 2-0-2 v. 1.1 a., 80 mA., 10 H., 350 ohms		27/9	150 mA., 7-10 H., 250 ohms	
10r VCK91, VCK511	mA., 2-0-2 v. 1.1 a., 2-0-2 v. 1.1 a.,	2010		
	for VCR97, VCR517	36/6	60 mA., 10 H., 400 ohms	4/11

R.S.C. A6 ULTRA LINEAR 30 WATT AMPLIFIER

WE ARE PROUD TO INTRODUCE
OUR NEW 1956 DESIGN. A high Fidelity
Push-Pull Unit employing six valves. Tone
Control Pre-amp stages are incorporated.
Sensitivity is extremely high. Only 30 millivolts minimum input is required for full
output. THIS ENSURES THE SUITABILITY OF ANY TYPE OR MAKE OF
MICROPHONE OR PICK-UP. Separate
Bass and Treble controls give both "lift" and
"cut" with ample tone correction for long
playing records. AN OUTPUT SOCKET
WITH PLUG IS INCLUDED FOR
SUPPLY OF 300 v. 20 m.a. and 6.3 v. 1.5 a.
FOR A RADIO FEEDER UNIT.
Price in kit form with easy-tofollow wiring diagrams. Only
Or Factory built with 12 months guarantee,
50'- extra. H.P. TERMS ON ASSEMBLED
UNITS; DEPOSIT 28/- and 12 monthly
payments of 21/-. If required an extra
input with associated vol. control can be
provided so that two separate inputs such as "mike" and gram., etc.,
etc., can be simultaneously applied for mixing purposes. Extra cost for
this 13/-.





R.S.C. TAI HIGH QUALITY TAPE DECK AMPLIFIER FOR ALL DECKS WITH HIGH IMFEDANCE RECORD/PLAYBACK AND ERASE HEADS. Such as Lane, Truvox, and Collaro 3-speed transcriptor chassis. Size 12-7-69in. For 230-250 v. 50 c/cs. A.C. mains. Output for standard 2-3 ohm speaker. Only 15 millivoits input required for full recording, Magic Eye recording lyevel indicator. Provision for feeding P.A. amplifier. Can be used as gram amplifier with input of 0.75 v. R.M.S. Negative feedback equalisation. Linear frequency response ±3 D.B. i.0-11.000 c/cs.

10-11,000 c/cs.

Ready for use.

Facilities for recordings at 15in., 7jin.. or 3jin per second. Automatic equalisation at the turn of a knob. When switching from record to hisyback position automatic demagnetisation of theads is assured. PERPORMANCE IS COMPARABLE WITH UNITS AT OVER TWICE THE COST. LEAFLET 6d.

H.M.V. LONG PLAYING RECORD TURNTABLE COM-PLETE WITH CRYSTAL PICK-UP (SAPPHIRE STYLUS). Speed 33f rp.m. BRAND NEW, CARTONED. Only 23/19/6 (approx. half price). Carr. 5/-. (for 200-250 v. A.C. Mains).

MICROPHONES. High fidelity crystal types. Acos 33-1 hand or desk type, 50/-. Piezzo with heavy floor base and telescopic stem. £8/19/6.

GOLDRING MAGNETIC PICK-UPS. Due to a fortunate purchase we can offer these popular high impedance pick-ups. purchase we can offer these popula Brand new, boxed, at only 23/9.

R.S.C. 4-5 WATT HIGH GAIN AMPLIFIER

TYPE A5

A highly sensitive 4valve quality amplifier
for the home, small
olub, etc. Only 50 millivolts input is required
for full output so that it
is suitable for use with
the latest high-fidelity
pick-up heads in addition to all other types of
plot-up and practically
pick-up heads in addition to all other types of
plot-up and practically
and Treble controls are
provided. These give
full long playing record equalisation. Hum level is negligible, being 71 D.B. down, 15 D.B. of negative feedback is
used. H.T. of 300 v. 26 mA. and L.T. of 6.3 v. 1.5 a. is
available for the supply of a Radio Feeder Unit, or Tape
Deck pre-amplifier. For A.C. naiss input of 20-230-250 v.
50 c/s. Output for 2-3 ohm speaker. Chassis is not alive.
Kit is complete in every detail and includes fully
punched chassis (with baseplate), with green
orackle finish, and point-to-point wirting diagrams
and instructions. Exceptional value at only
24/15/-, or assembled ready for use 25/- extra,
plus 3/6 carriage.

R.S.C. A73-4 WATTQUALITY AMPLIFIER

R.S.C. A73-4 WATTQUALITY AMPLIFIER
A highly sensitive 4-valve amplifier using negative feedback and having an excellent frequency response. Fre-amplifier and Tone Control stages are incorporated with separate Bass and Treble controls giving full tone compensation for Long riaging corords. Suitable for any kind of pick-up including latest high fidelity types. H.T. of 250 v. 20 mA. and L.T. 6.3 v. selentum rectifier. For inclusion in either of cabinets are also controlled to the control of the cont



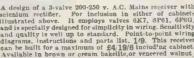
BRAND NEW B.S.R.
MONARCH 3-SPEED MIXER
AUTO-CHANGERS. With
crystal pick-up and dual
point sapphire styll for
standard or tong playing
records. Plays ten 7in., 10in.
or 12in. Intermixed. For
A.C. mains 200-220 v. 50
c/cs. Supplied in sealed
cartons with template and
Only £7/10/-. plus 5/6 carr.

COLLARO HIGH FIDELITY MAGNETIC PICK-UPS. Low impedance with matching trans., brand new, boxed at fraction of normal price. Only 35/-.

R.S.O. MASTER INTERCOMM. UNIT, with provision for up to 4 "Listen-Talk Back Units" individually switched. A high gain amplifier enables speech and other sounds emanating from the rooms containing remote control units to be heard at the master control. Supplied with walnut veneered wood or brown bakelite cabinet. Mains input is 200-250 v. 50 cfs. H.T. line 300 v. CHASSIS IS NOT "ALIVE." Ideal for use as "Baby Alarm." Sound amplification 4 watts. Price only 7 gns., carr. 5/-. "Listen-Talk Back Unit." in bakelite or walnut veneered cabinet can be supplied at 35/- each.

SKY FOUR T.R.F. RECEIVER





R.S.C. A3 10 WATT "PUSH-PULL" HIGH FIDELITY AMPLIFIER



Large safety factors in every component A.C. and H.T. fuses, punched chassis with baseplate, screened input plugs, 6 valves, and with easy-to-follow point-to-point wiring diagrams. Everything supplied to last nut. Two independent inputs are provided with two associated independent volume controls so that programmes can be mixed together if desired, such as microphone announcements superimposed on a musical programme, or two independently controlled microphones. Variable bass lift and cut with variable treble lift and cut tone controls are fitted, giving full long playing record equalisation for uncorrected pick-ups, and so that the user can after the tonal value to suit his personal taste. Output for 3 ohm and 15 ohm loudspeakers. H.T. and L.T. available for the supply of a Radio Feeder Unit. Six Negative Feedback Loops.

130 millivoits input only required for full output Frequency response 50-20,000 cycles.

Negligible hum and distortion.

For A.C. mains input 200/230/250 v. 50 c/s.

COMPLETE Kit of Parts.

GNS. (carriage 7/6).

Supplied, assembled and tested for 45/- extra. Cover as for A4 amplifier 17/6 extra if required. H.P. TERMS on assembled units. Deposit 23/6 and 9 monthly payments 21/-.

FOUR-STAGE RADIO FEEDER UNIT

Design of a HIGH FIDELITY L. and M. wave T. R. F. Unit with self-contained heater supply and thorough H.T. decoupling. Only 250-400 v. 15-20 ma. H.T. required from main amplifier. Three valves and Low Distortion Germanium Diode Detector. Flat topped response characteristic. Loaded H.F. coils. Two variable Mucontrolled H.F. stages, 3 gang condenser tuning. Cathode follower output stage. Switch position for Gram. and Gram. input and output sockets. Performance comparable with the best in Feeder Units. For A.C. mains 200-230-250 v. operation. Size 116-74jm. Illustration, full set of easy-to-follow wiring diagrams and instructions and individually priced parts list 2/6. This unit can be built for only 23/15/c. including Dial and Drive knobs and every item required.

DEFIANT RECORD PLAYING TURNTABLE COMPLETE WITH MAGNETIC FICK-UP. Pick-up is high impedance type. Unit is housed in a beautiful waint veneered cabines of attractive design. For all standard records, (78 r p.m.), Limited number. Brand new, cartoned, £51;B/6. carr. 7/6.

W.B. "STENTORIAN" HIGH FIDELITY P.M. SPEAKERS, HF1012. 10 watts, 15 ohm (or 3 ohm) speech coil Where a really good quality speaker at a low price is required, we highly recommend this unit with an amazing performance, \$4/6/9.




LEEDS, 2.

Terms C.W.O. or C.O.D. No C.O.D. under £1 Postage I/- extra under 10/-, 1/6 extra under £2, 2/6 extra under £3. Full Price List 6d. Trade List 5d. Open to Callers: 9 a.m to 5.30 p.m. Saturday until 1 p.m.

Another Amazing Offer!

An exceptionally favourable purchase of these superb communications receivers enables us to offer them at approx, two-thirds of our previous price.



COMMUNICATIONS RECEIVER B28, (MARCONI CR100).

PRICE - ONLY £21

Plus Packing & Carriage £1.

BRIEF SPECIFICATION.

- ★ Valve line-up: 2 R.F., Mixer, separate Local Osc., 3 I.F., Det/A.V.C./1st A.F., Output, B.F.Osc. and H.T. Rectifier.
- ★ Variable Selectivity (Crystal and Audio filters), of 6 Kc/s., 3 Kc/s., 1.2 Kc/s., 300 c/s and 100 c/s pass bands.
- Built-in power supply operates from 200-250 V. 50 c/s.
- Covers 60 Kc/s to 30 Mc/s. (5,000 to 10 metres) in 6 ranges, with small gap between 420 and 500 Kc/s (I.F. 465 Kc/s).
- Precision geared drive with 2 logging scales gives an equivalent scale length of 18 feet for each range.
- Sockets on front panel for headphones, terminals at rear for 3 ohms speaker or 600 ohms line.
- ★ Size 16in. x 12¼in. x 16½in. deep. Weight 83lbs. nett.
- * Thoroughly checked and in beautiful condition.
- * Gladly demonstrated.

CHARLES BRITAIN (Radio) Ltd.

11 UPPER SAINT MARTIN'S LANE LONDON, W.C.2. TEMple Bar 0545

One Minute from Leicester Sq. Station (up Cranbourn St.)
Shop Hours: 9-6 p.m. (9-1 p.m. Thursday)
Open all day Saturday

- T/V TECHNOLOGY
- RADIO ENGINEERING
- ELECTRONICS
- RADIO SERVICING

There's a big future in T/V and Radio. Act now! Increase your knowledge. Back up experience with a sound theoretical background. I.C.S. offer courses of instruction in—

T/V TECHNOLOGY ADVANCED SHORT-WAVE RADIO RADIO ENGINEERING RADIO SERVICE ENGINEERING INDUSTRIAL ELECTRONICS ELECTRONIC ENGINEERING FREQUENCY MODULATION RADAR

I.C.S. will also coach you for the following examinations:— B.I.R.E.; P.M.G. Certificate for Wireless Operators; Radio Servicing Certificate (R.T.E.B.); C. & G. Telecommunications, etc., etc.

DON'T DELAY—SEND COUPON TODAY for free descriptive booklet, stating which subject or examination interests you. Fees include all books needed. Examination students coached until successful.

Reduced terms for H.M. Forces. Dept. 223D, I.C.S., 71 Kingsway, W.C.2.

INTERNATIONAL CORRESPONDENCE SCHOOLS.
Dept. 223D, International Buildings, Kingsway, London,
W.C.2.

Please send Booklet on subject

(Block letters, please)

Address.....

ICS



BELCLERE

MINIATURE

INPUT, OUTPUT AND INTERSTAGE

TRANSFORMERS

We specialise in the manufacture of coupling transformers to customers' requirements. An illustrated brochure describing the range of transformers we manufacture will gladly be sent on request.

Illustrated above is a standard input transformer type "E" size lin. x \$\frac{2}{3}\text{in.} x \frac{2}{3}\text{in.} poverall, available with varnish dip finish, encapsulated block form, or in mu-metal screening can.

Quick delivery—low prices—maximum efficiency

JOHN BELL & CROYDEN, 117 HIGH STREET, OXFORD
Telephone: 47072. Cables: Belclere, Oxford.

TESTOSCOPE MAINS TESTER

For high and low voltage testing. Standard Model: range 100/850 volts A.C. or D.C. Dual Model: range 1/30 and 100/850 volts A.C. or D.C. Write for interesting leaflet 30 f. APPLY FOR 16 PAGE BOOKLET, POST FREE 1/-

Best Buy at Britain's

AMERICAN H.R. PHONES. Complete with cort, brand new and boxed, 12/6.

AMERICAN MIC PHONES. Super quality, with big earmuffs and extension lead with jack. Brand new and boxed, 17/6. Suitable for CR100 RX.

HOUR METERS, 110 v. 50 c/s., or with series resistor of 6 KOhms. 5W. will run from 200-250 v. 50 c/s. Brand new and boxed. ONLY 35/-

BLOCK PAPER CAPACITORS. T.C.C. 8 mFd. Upright mtg. Size 4in. x 2 lin. x 5in. high. Brand new and boxed, TWO for 15/-I.F. STRIP TYPE 373. 9.72 Mc.s. 2 EF92 and I EF91 I.F. amps., EB91 Det/A.G.C., EF91 A.G.C. Amp, and EF91 Limiter. Size 102in. x 2½in. x 3in. high. Price, less valves, 15/-. Circuit supplied.

RECEIVER R1132A covers 100-124 Mc/s with variable tuning. Ideal for conversion to F.M. Complete with II valves and circuit diagram, Brand new condition. Requires diagram. Brand new condition. Requires * Manufactured by Radio Corporation of America. external power supply. Regret owing to * Brand new and unused. Ilmited number these are only available for caliers. Price 65/-.

R.F. UNITS. ALL BRAND NEW and Tapped transformer for use on 190-250 40-50 Mc/s., 17/6. RF26, 50-65 Mc/s., 29/6 Tapped transformer for use on 190-250 40-50 Mc/s., 17/6. RF26, 50-65 Mc/s., 29/6 Grey crackled case, size 17 × 11 × 9in. and RF27, 65-85 Mc/s., 32/6.

COMMUNICATIONS RECEIVED TO THE PROPERTY OF THE shop-soiled models, as new, £9/19/6. Used models £7/19/6

All receivers supplied with FREE BOOK-LET. Re-aligned and tested before despatch and gladly demonstrated. S.A.E. for details of power packs and receivers or 1/3 for backlet.

booklet.

A.C. MAINS POWER PACKS AND OUTPUT STAGE. All our power packs are guaranteed for 6 months.

Type A. In smart black metal case, size 8½in. x 4½in. x 6½in. less speaker, price 44101/.

8\in. x 4
£4/10/-.

Type B. With built-in Sin. speaker in black metal case size 13½ in. x 5½ in. x 7½ in.

Price £5/5/-.
Type C. With an 8in. speaker in specially

Type C. With an oin. Speaker in Specially designed beautiful black crackle cabinet to match receiver, size [1]in.x [0]in.x [6in. A de Luxe job. Price £6/10/-. NOTE: 10/- REDUCTION WHEN PURCHASING ANY OF THE ABOVE POWER PACKS WITH RECEIVER.

BRAND III CRYSTAL CALIBRATORS by MARCONI INSTRUMENTS. Ex-Govt. Freq. range 170-240 Mc/s. Directly calibrated dial. 5 Mc/s. crystal oscillator. Self-contained power pack for A.C. mains operation. Grey metal instrument case, size 15½ in. x 10in. x 10in. Complete with crystal and all valves, spare set of valves, instruction manual, BRAND NEW IN ORIGINAL TRANSIT CASE, a real SNIP at only £511916. only £5/19/6.

E.H.T. TRANSFORMERS. For VCR97. etc. Mains input. Output 2,500 v., 4 v. 2 a. and 2-0-2 v. at 2 a. Fully guaranteed at 35/-, plus 2/- postage. SPECIAL SURPLUS SNIP. 230 v. 50 c/s. input. 2 kV. R.M.S. output (2.8 kV. when rectified). Size 24/n. x 2in. x 34/n, high. Upright mtg. ONLY 15/- plus 2/- postage. 2/- postage.

MOVING COIL METERS by famous makers. BRAND NEW and boxed. Size 4\(\frac{1}{2}\)in. X
4\(\frac{1}{2}\)in. Scale length 4in.
0-500 micro A. D.C. Resistance 200 ohms. A beautiful instrument, 25 illustrated, for only 79/6. 0-1 milli A. D.C. Resistance 100 ohms. As above, but has uncalibrated scale of 50 equal divisions. Price only 75/-.



R.C.A. AMPLIFIERS MODEL MI-11220



Valve line up, 2 of 6L6, 4 of 6J7, 1 of 5U4. * Tapped transformer for use on 190-250 volts A.C.

ONLY £9.19.6 SUPPLIED.

> (LESS VALVES, AS SHIPPED BY MAKERS) SET OF VALVES, NEW, BOXED, 59/6

METER BARGAINS

50) Microamp. 503-9-500 MicroA. 1 Milliamp. 1 Milliamp. 5 Milliamp. 10 Williamp.	D.C. M/C D.C. M/C D.C. M/C D.C. M/C D.C. M/C D.C. M/C D.C. M/C D.C. M/C Thermo. D.C. M/C	2in. 2in. 2in. 2in. 2in. 2in. Metal 2in. 2in. 2in.	flush circular prof. (scaled 10 V.) H. circ. (scaled 100-0-100 flush circular desk type flush square flush circular flush square flush square projection flush square circular prof. cased. Cartype flush square flush square flush square flush square flush square flush circular prof.	22/6 25/- 7/6 10/6 10/6 7/8 6/9 5/- 12/8 8/6 25/-
300 voit	D.C. M/C	zin.	пива вquare	10/6

Enclosed in grey steel case, size 11in, x 9½in, x 7½in., with chrome handles. For 230 volts 50 cycles mains operation. Output 600 volts 200 mA., fully smoothed by 1,000 volt working paper condensers and extra heavy duty choke. Also 6.3 volt 3 amps. A complete power unit, including 5U4G rectifier and indicator light for only 49/6. New and in transit case. THIS IS A REAL SNIP.

HIGH VOLTAGE POWER PACKS, ex-U.S.A. Brand new. input 115 volts A.C., output 1,000 volts at 250 mA. Brand new complete with two 1616 valves, and 1 spare 1616 couble choke and paper smoothing. 65/51-.

DU MONT OSCILLOSCOPES.
CRT, standard controls, 57 cycle CRT, standard controls, 5° cycle mains operation. A de luxe instrument suitable for laboratory use. Price £35. A few only Sylvania 'scopes, as advertised previously, still available at £30.

still available at £30.

AVO "ALL DRY" BATTERY ELIMINATOR—government surplus. For A.C. mains 200/250 volts, output 1.4 volts at 300 mA. and 65 volts at 10 mA. Employs metal rectifiers and VS70 stabiliser. Size 8½in. x 5in. x 3½in. Suitable for all personal portable type sets, full instructions supplied. New, in cartons and all tested prior to, despatch. Price 39 6.

HEAVY DUTY POTENTIOMETERS. Wire-wound on porcelain former, 2½in diam. 20 W. 1,200 ohms, 6/6 each. Colverntype wire-wound 5,000 ohms, 2½in. diam. 7/6 each.

type wir 7/6 each.

X'TALS

465 kc/s S.T.C. 200 kc/s. American G.E.C., ½in. pins, brand new and boxed at 10/- each. 1,000 kc/s. ¾in. pins, British standard 0.01% at 19/6 each.

ERIE HI-K CERAMICONS. 1,000 pfd. 4 B.A. chassis mrg. Particularly suitable for V.H.F. decoupling, etc. Price 10/6 dozen. As above, but with wire ends, 8/6 dozen.

EX-ADMIRALTY. Primary 250 v. 50 c/s. Secondary 5-0-5 v. 5-0-5 v., and 5-0-5 v., all at 5 amps., each winding. This means, in effect that you can have 5, 10, 15, 20, 25, 30 v. at 5 amps. or other possible combinations. Size 4½ in. x 4½ in. x 6in. high. Weight 12lb. BRAND NEW. A very useful representation at only 39/6. transformer at only 39/6.

EX-ADMIRALTY. Primary 230 v. 50 c/s. Secondary 620-550-375-0-375-550-620 v. (620 v. at 200 mA., 550 v. at 250 mA.). Two rectifier windings at 5 v. 3 amps. each. Total rating 278 vA. Upright mtg., weight 24lb. BRAND NEW, 3916.

HEAVY DUTY L.T. TRANSFORMERS.
Standard tapped primary. Type A, 30 v.
36 amp. or Type B, 50 v. 16 amp. Size 6in. x
54 in. x 8in. high. Weight 24lb. BRAND
NEW. not ex-Govt. Suitable for soil heating,
rectifiers, chargers, etc., special offer, 55/-

TYPE C, potted, oil filled, 230 v. 50 c/s Pri. 0-70-75-80 v. 4 amps. Size 5\frac{1}{2}\in. x 4\frac{1}{2}\in. x 6\frac{1}{2}\in. hlgh. Wt. 191b. BRAND NEW. 39/6. METER RECTIFIERS. I mA. Salford Instruments, 8/6; SELENIUM BRIDGE RECTIFIERS. 5 mA. Salford Instruments, 6/9; 2 mA., S.T.C., as used in Funnel cooled. A.C. input 45 v. R.M.S. E.M.I. Output Meter, 5/6. All are full wave bridge and D.C. output 30 v. 10 amps. Can be used brand new.

D.C. output 30 v. 10 amps. Can be used brand new.

POWER UNIT 247

POWER UNIT 247

4 amp. Bridge, 25/- each
HEAVY DUTY SLIDER RESISTORS250 watts. Rated to carry 25 amps. .4 ohms.
resistance. For charging boards, etc. Worm
drive. On metal stand 9in. x 4in. x 6in. high.
BRAND NEW. 7/6 each.
HEAVY DUTY FIXED RESISTORS,
150 watts. Rated to carry 12 amps. 1 ohm.
resistance, 8½in. x 2in. x 2½in. high. BRAND
NEW, 4/6 each.

50 mA. U.S.A. CHOKES. Calling.

HIGH VOLTAGE POWER PACKS, ex-U.S.A. Brand NEW, 4/6 each.

new. Input 115 volts A.C., output 1,000 volts at 250 mA. U.S.A. CHOKES. Collins potted type. Memory of the work of 16 valves, and 1 spare 1616 double choke and paper smoothing. £5/5/-.

TR-50-XM TRANSMITTER—RECEIVERS. 1.5 to 12 Mc/s. 8/6 each. H.R.O. chokes, 17 Henry, 80 m/amp., 8/6 each. H.R.O. chokes, 17 Henry, 80 m/amp., 20in. wide x 14in. Wt. 130 lb. V.F.O. and 5 crystal positions. 20in. wide x 14in. Wt. 130 lb. V.F.O. and 5 crystal positions. 20in. wide x 14in. Wt. 130 lb. V.F.O. and 5 crystal positions. MARCONI SIGNAL GENERATORS, Type TF390G, Primary 200/250 volts 50 cps. Sécondary Brand new with spares, instruction manual and charts, Price 25.

PLEASE ADD POSTAGE OR CARRIAGE ON ALL ITEMS.

HOURS OF BUSINESS:

9 a.m.-6 p.m. Thursday 1 p.m. Open 330 v. 200 m/amps., 4 v. 3 amps. ONLY 15/- each.



CHARLES BRITAIN (Radio) Ltd. 11 UPPER SAINT MARTIN'S LANE LONDON, W.C.2. TEMple Bar 0545

One Minute from Leicester Sq. Station (up Cranbourn St.)

RD JUNIOB CORNER HORN

THE REPRODUCER FOR YOUR HIGH FIDELITY SYSTEM


Designed primarily to house the exceptional Goodmans Axiom 102 loud-speaker, the Junior Corner Horn provides a standard of performance far superior to that suggested by its modest price. Horn loading ensures excellent bass response down to approximately 35 c.p.s., whilst virtually perfect treble diffusion gives that illusion of perspective so necessary for the realistic reproduction of orchestral music.

The general standard of construction and finish is of a very high order, finest quality selected veneers being used. The standard finish is African Walnut but any finish may be supplied to order with very little delay. Especially attractive finishes include Natural Figured Oak and Sapele Mahogany. Louvred side panels are available as an optional extra, and whilst they do not contribute to performance, they do enhance the appearance of the cabinet considerably.

Demonstrations may be had at a number of Specialist Dealers in London or at our Greenwich Showrooms.

PRICES: Cabinet, less speaker and side panels, £18/17/6 (carriage extra). (Special finishes plus 5 per cent.) Louvred side panels £3 per pair. Goodmans Axiom 102, £10/7/8 incl. Wharfedale Super 8 AL £6/5/11 incl.

Illustrated literature post free on request. Trade enquiries invited.



ROGERS DEVELOPMENTS (ELECTRONICS) LTD

RODEVCO HOUSE · !16 BLACKHEATH ROAD · GREENWICH, S.E.10 · Telephone TIDeway 1723

INTRODUCING THE

RD MINOR MK III HIGH FIDELITY AMPLIFIER

Now with provision for radio, especially FM!

With provision for radio the redesigned Mk III version of this popular design forms the basis of an extremely compact and inexpensive complete high fidelity system, ideal where cost or space is the primary consideration.

- * 40 m/A spare power.
- * Enlarged and sectionalised O.P.T.
- * 'UL' type output stage (EL84).
- * 3 record characteristics.
- * Simplified p.u. matching.
- ¥ 17.5 DB N.F.B.

PRICE COMPLETE: £14

Illustrated leaflet post free on request.

ROGERS DEVELOPMENTS (ELECTRONICS) LTD.

116, BLACKHEATH ROAD, LONDON, S.E.10

Tel.: TIDEWay 1723.

A Sound Engineering Job!

the

LEEVERS RICH

Heavy Duty Magnetic Recorder

Prices from £365 complete

Used by every major British Film Studio, BBC, NPL, Admiralty, etc., etc.

LEEVERS-RICH EQUIPMENT Ltd. 78, Hampstead Rd., London, N.W.1. EUSton 1481

EX. NAVAL R.E.A'S. R.E'S.

R.A.F. AIR AND GROUND RADAR FITTERS

Further applications are now invited for employment on DEVELOPMENT AND PROTOTYPE TESTING OF RADAR AND GUIDED WEAPON EQUIPMENT. There is plenty of scope for enthusiastic men with initiative and ability. The work is interesting and working conditions are good. The positions offered are permanent and are covered by a contributory pension scheme. Salary according to age and experience.

Applications should be made to the Personnel Manager, The General Electric Co., Ltd., Brown's Lane, Allesley, Coventry. R.G/B. ref.

"MUST HAVE" BARGAINS!

BC.610 MODULATION TRANS-FORMERS. Brand new spares for this famous American Transmitter. In Maker's Original Cases. ONLY £5 each.

CONSTANT VOLTAGE TRANSFORMERS. Manufactured by SOLA of CHICAGO, U.S.A. Primary 90-125 v. or 190-250 v. Secondary 115 v. precisely at 2 KVA. Can be adjusted for 50 or 60 cycles operation. Primary and condary are completely isolated, and for 230 v. output two can be used in series. Fully guaranteed. ONLY £21 each, or £40 per pair.

RF UNITS TYPE 26. For use with RF UNITS TYPE 20. For use with the R.1355 or any receiver with a 6.3 v. supply. This is the variable tuning unit which uses 2 valves EF54 and 1 of EC52. Covers 65-50 Mc/s (5-6 metres). Com-plete with valves, and BRAND NEW IN MAKER'S CARTONS. ONLY 29/6

"PYE" 45 MC/S I.F. STRIP. Ready made for London Vision Channel, this 5-stage strip contains 6 valves EF50 and I EA50. Supplied with circuit and details of very slight mods. required. BRAND NEW, ONLY 59/6 or less valves 39/6.

TRANSFORMERS. Manufactured to our specification and fully guaranteed. Upright mounting, fully shrouded, normal primaries.

normal primaries.
425 v.-0-425 v. 250 mA., 6.3 v. 4 a.,
6.3 v. 4 a., 5 v. 3 a., 65/350 v.-0-350 v. 160 mA., 6.3 v. 6 a.,
6.3 v. 3 a., 5 v. 3 a., 47/6.
350 v.-0-350 v. 150 mA., 6.3 v. 5 a.,
0-4-5 v. 3 a., 37/6.
250 v.-0-250 v. 100 mA., 6.3 v. 6 a.,
5 v. 3 a., 37/6.
250 v.-0-250 v. 60 mA., 6.3 v. 3 a.,
5 v. 2 a., 21/-.

TRANSFORMERS, FILAMENT. 6.3 v. 2 a., 7/6, 6.3 v. 3 a., 10/6.

TRANSFORMERS, EHT. Upright mounting.

EHT for VCR97 Tube 2,500 v. 5 mA.

2 v.-0-2 v. 1.1 a., 2 v.-0-2 v. 2 a., 42/6.

EHT 5,500 v. 5 mA., 2 v. 1 a., 79/6.

EHT 7,000 v. 5 mA., 2 v. 1 a., 89/6.

EHT 7,000 v. 5 mA., 4 v. 1 a., 89/6.

TRANSFORMER EHT. Unrepeatable "snip" 250 v. primary, secondary 2,000 v. R.M.S. (approx. 2,800 v. D.C.). Size 2\(\frac{1}{2}\) x 2\(\frac{1}{2}\) x 3\(\frac{1}{2}\) in. H + \(\frac{1}{2}\) in. for tag panel. ONLY 15\(\frac{1}{2}\).

TRANSFORMERS, EX-W.D. AND ADMIRALTY, built to more than 50 per cent safety factor with normal A.C. mains primaries. Brand new and unused, 330-0-330 v. 100 mA. 4 v. 3 a., 22/6.

L.T. HEAVY DUTY. Has 3 separate windings of 5 v.-0-5 at 5 amps., and by using combinations will give various voltages at high current. ONLY 39/6.

TRIIS TRANSMITTER SECTION. complete with valves EL32, EF50, CV501, and all components. BRAND NEW. Price ONLY 12/6.

COMMUNICATIONS RECEIVER R.1155

The famous ex-Bomber Command Receiver known the world over to be supreme in its class. Covers 5 wave ranges: 18.5-7.5 Mc/s., 7.5-3.0 Mc/s., 1,500-600 kc/s., 500-200 kc/s., 200-75 kc/s., and is easily and simply adapted for normal mains use.

75 Kets, and is easily and simply adapted for home mains described details being supplied.

BRAND NEW AND UNUSED IN MAKER'S TRANSIT CASES. ONLY £11/19/6.

BRAND NEW BUT SHOP SOILED, £9/19/6. Used, excellent condition, £5/19/6.

A.C. MAINS POWER PACK OUTPUT STAGE, in black metal case, enabling the receiver to be operated immediately, by just plugging in, without any modification. Can be supplied as follows: WITH built-in 6½ in. P.M. Speaker, £5/5/-, LESS speaker, £4/101.

DEDUCT 101- IF PURCHASING RECEIVER AND POWER

PACK TOGETHER.

Send S.A.E. for illustrated leaflet, or 1/3 for 14-page booklet which gives technical information, circuits, etc., and is supplied free with each receiver. All models aerial tested before despatch.

COMMUNICATIONS RECEIVER RA-1B

Just released by the Air Ministry, this is a superb 6 waveband American Receiver covering 150-315 kc/s., 315-690 kc/s., 690-1500 kc/s., 1.80-3.70 kc/s., 3.70-7.50 Mc/s., 7.50-15.0 Mc/s. Takes in all important bands, including Trawlers. Illuminated vernier scale is most accurately calibrated, and slow motion tuning is completely free from backlash. Incorporates AVC, CW, and Sensitivity controls. Valves are 5 of 6KTG, 1 of 6LTG, 1 of 6RTG, and 1 of 6K6G (output). Case size 10in. x 7in. x 14in., finished in black crackle. Power requirements 6.3 v. and 250 v. All receivers aerial tested before despatch. ONLY 4 111014

BAND III CRYSTAL CALIBRATORS

Manufactured by Marconi Instruments. Frequency range 170-240 Mc/s. Has directly calibrated dial and incorporates 5 Mc/s. crystal for accuracy of better than .001%. Internal power pack for normal A.C. mains operation. Completely self-contained in grey metal case size 15½in. x 10in. x 10in., and ready to operate, with spare set of valves, and instruction manual. In original maker's transit case. BRAND NEW. ONLY £5/1916.

METERS

F.S.D.	SIZ	E AND TYPE P	RICE
l m.a. D.C.		34in. Flush circular (scaled	
		600 v.)	52/6
10 m.a. D.C.		21in. Flush circular (blank	
		scale)	10/6
150 m.a. D.C.		2in. Flush square	7/6
500 m.a. thermo		2in, Proj. circular	5/-
l amp. thermo.		2\fin. Proj. circular	6/6
3 amp. thermo		2in. Flush square	5/-
4 amp. D.C.		2\fin. Flush circular	12/6
20 amp. D.C.		2in. Proj. circular	7/6
20 amp. A.C.		2½in. Flush circular	12/6
40 amp. D.C.		2in. Proj. circular	7/6
30-0-30 amp. D.C.		Car type moving iron	5/-
50-0-50 amp. D.C.		2in. Flush square	12/6
15 volts A.C.		21 in. Flush circular moving	
		iron	8/6
20 volts A.C.		34in. Flush circular moving	
		iron	25/-
300 volts A.C.		21in. Flush circular moving	
		iron	25/-
300 volts D.C.		2In. Flush square	10/6

100 MICROAMPS METERS

2½in. circular flush mounting. Widely calibrated scale of 15 divisions marked "yards" which can be rewritten to suit requirements. These movements are almost unobtainable today and being BRAND NEW IN MAKER'S CARTONS are a snip at ONLY 42/6.

RUNNING HOUR METERS, For checking running time of equipment up to 9,999 hours. Operates from normal 50 cycles mains. BRAND NEW IN MAKER'S CARTONS. ONLY 39/6.

"ALL DRY" RECEIVER MAINS UNIT. If your battery portable uses midget 1.4 v. valves of the IS4-IT4-IR5midget 1.4 v. valves of the IS4-IT4-IRS-3S4 series, then this will save you pounds in batteries. Delivers LT and HT from normal mains. Manufactured by "AVO" for the Ministry of Supply. Fused on mains side, and ready to work. Size 8½in. x 5½in. x 3½in. BRAND NEW. ONLY 39/6.

TRANSMITTER RECEIVER TYPE 19 MK. 2. The famous mobile unit as used in tanks, armoured cars, etc., etc. Wave ranges 2.0-8.0 Mc/s in two switched bands. Complete with all valves and 12 v. Power Unit on carrier. In first-class condition. ONLY £9/19/6. CALLERS ONLY

RECEIVER 25/73. Part of the TRI 196, this 6-valve unit makes an ideal basis for a mains operated All-wave Superhet, full modification data being supplied, Complete with valves, 2 each EF36 and EF39, and I each EK32 and EBC33. BRAND NEW. ONLY 27/6.

MODEL MAKERS MOTOR, Reverdiameter, with jin, long spindle. Will operate on 4, 6, 12 or 24 volts D.C. ONLY 10/6.

100-0-100 VOLTS METERS by Sangamo Weston. 2½in. circular, basic movement being 500-0-500 microamps A really first-class centre zero meter for hundreds of uses. BRAND NEW. IN MAKER'S CARTONS. ONLY 27/6.

POCKET VOLTMETERS. Not Ex-Govt. Read 0-15 v. and 0-300 v. A.C. or D.C. BRAND NEW AND UN-USED. ONLY 18/6.

WALKIE TALKIE TYPE 18. Covers 6.0-9.0 Mc/s. Complete with valves, microphone and headset, and transmitting and receiving units in metal case. In excellent condition. ONLY 79/6.

AVOMINOR CARRYING CASES. Stre 5in. x 5in. x 2in. with long carrying strap. In high-quality leather with press stud fixing flap. Made for UNIVERSAL Avominor. BRAND NEW. ONLY 7/6.

CRYSTALS. British Standard 2-pin 500 kc/s. 15/-. Miniature 200 kc/s. and 465 kc/s. 10/- each.

SPEAKERS. P.M. 6½in. less trans., 19/6; 8in., less trans., 16/6; 10in. with trans., 27/6.

CHOKES. 10H 60 mA., 4/-, 5H 200 mA., 7/6, 20H, 120 mA., 10/6.

MU-METAL SCREEN FOR VCR97 TUBE, etc., ONLY 8/6.

CABLE. CLEARANCE OFFER of 16/.012 twin polythene. Weatherproof, and suitable for outdoor use, 39/6 per 100 yard coil. S.A.E. for sample, trade

Cash with order please, and print name and address clearly PLEASE ADD POSTAGE OR CARRIAGE COSTS ON ALL ITEMS

CORPORATION U.E.I.

Radio Corner, 138, Gray's Inn Road, London, W.C.I. Phone. TERMINUS 7937

(Open until I p.m. Saturdays. We are 2 mins. from High Holborn (Chancery Lane Station) and 5 mins by bus from King's Cross.)

REESTON HILLING

SELENIUM RECTIFIERS L.T. AND H.T., K3 AND K8 SERIES, 36 EHT SERIES, RMI/2/3/4's, Also the following Selenium full bridge:

			-
6 or 12 v. l amp	7/6	24 v. l amp	13/6
12 v. 2 amp	10/-	24 v. 2 amp	20/-
12 v. 2½ amp	15/-	24 v. 2½ amp	25/-
12 v. 4 amp		24 v. 4 amp	39/
12 v. 6 amp		24 v. 6 amp	35/-
12 v. 10 amp	40/-	24 v. 10 amp	00/-

Speedy delivery of Rectifiers to your own Specifications.

COMMUNICATION RECEIVER TYPE P.C.R.2. Made by Pye Ltd., for the Armed Forces. 3 wavebands; 1-49 metres, 200-603 metres, 800-2100 metres. Slow motion tuning dial. Brand new, tested before despatch. £7/10/-, carr. 7/6.
ALSO P.C.R.3. As above, but medium and 2 shorts. Same price and carriage. POWER PACK for same. A.C. mains, built as for R1155 and R.1132A Receivers. £4/10/-, carr. 7/6 (see below).

R.1132A RECEIVERS. In good condition, £3/17/6, carr. 7/6.
R.1155 RECEIVERS. In good condition. Limited quantity only

£8/10/- carr. 7/6.
R.1155 and R.1132A POWER PACK AND OUTPUT STAGE. Complete with speaker, built in attractive, polished 8in. extension speaker cabinet. Ready to use for A.C. mains, 200-250 v., £5/10/-,

carr, 7/6.

RECEIVER TYPE 109. In good condition. Freq. range: 1.8-3.9 Mc/s and 3.9-8.5 Mc/s continuous. Operates on 6-v. battery. Limited quantity only, £4/7/6, carr. 10/-.

50-WATT AMPLIFIER, EX-GOVT. With 4-KT66's in paralleled push-pull. Standard 200-250 v. mains input, A.C. Output impedance 600 ohms line. For high imp. gram. and mike input. Bass boost control fitted. This excellent quality amplifier is housed in a strong metal case and is ready for use. Terrific performance. Bargain value £25, carr. 10/-

AMERICAN ESPEY "MODEL 100" ALL-PURPOSE TEST METER. 7 D.C. volt ranges. 3 v.-6,000 v. @ 20,000 and 1,000 ohms per volt. 7 D.C. current ranges. 12 amps-300 microamps. 7 A.C. volt ranges, 3 v.-6,000 v. @ 1,000 ohms per volt. 3 resistance ranges, 0-6,000 ohms, 0-600 meg. 50 micro-amps. 4in. scale meter. In perfect working condition, tested before despatch Complete with chart, test prods, and batteries. £12.

"AVO" MODEL 40. In perfect condition, complete with batteries and leather carrying case £11/10/-, P.P. 2/6.

METERS METERS
4in. I-0-I Milli-ammeter, flush mounting
3½in. 100 amp. D.C., flush mounting.
2½in. 300 v. A.C., flush mounting
2½in. 25 amp. D.C. volt-mater
2½in. Pocket volt-meter, 0-15 v. 0-250 v. D.C.
2in. 'S 'M' ster, as used in AR-77
3½in. 0-200 volt-meter, A.C. flush mounting, grade I 27 6 15 0

WAVEMETER CLASS D. Freq. band covered: 1,903 kc/s tr 8,000 kc/s (158-37.5m.) in two ranges, 19,000 kc/s-4,000 kc/s and 4,000 kc/s-8,000 kc/s. In perfect working condition, 6 v. D.C. supply. £8/5/-, carr. paid

LATEST MODEL B.S.R. MONARCH MIXER-CHANGER-Limited quantity. Brand new, 67/15/-, carr. 10/-. I MILE TWIN DON '8' TELEPHONE CABLE 65 per mile: I MILE | WIN DON '8' TELEPHONE CABLE 25 per mile: also 1 mile ditto, 251- plus 12/6 carriage per mile and 51- per 1 mile. WESTON BATTERY OSCILLATOR, MODEL E.692 TYPE 2 In perfect condition. Coverage 100kc/s-26 Mc/s. Audio output approx. 400 c/s. £5/19/6, P.P. 4/6. (Complete with instruction booklet, lead

BATTERY CHARGERS. Ex. Government Heavy Duty Type 10. To charge up to 15 v. @ 5 amps., input 203-250 v. with meter and variable resistor. Housed in strong metal carrying case. Portable or wall fixing, 641/716, carr 7/6.

VITAVOX PRESSURE UNITS. Heavy duty, P.M. 20 watts Brand new, £4/9/6, carr. 5/-.
AN/APA-I CATHODE RAY INDICATOR AMPLIFIER UNIT,

Complete, comprising 3BPI C.R.T., 7-65N7gt's, 1-6H6, 1-6G6.
1-2X2, 1-6X5 valves. Bargain value ¢4/9/6, carr. 10/-.
AMERICAN HIGH FREQUENCY SIGNAL GENERATORS
TYPE 112A, 110 v. A.C. Freq. range: 8-150 Mc/s and 50-230 Mc/s.
New and unused, €25, carr. 10/-.

R.C.A. AMPLIFIERS MODEL MI-11220 (less valves). Poweroutput 12 watt at 5-7.5-15-600 ohms. Valve line up, 2-6L6's, 4-6J7's, 1-5U4. Tapped transformer for use on 190-250 v. A.C. contained in grey crackle case, £8/19/6, carr, 10/-.

ROTARY CONVERTERS. 24 v. D.C. input, 230 v. A.C. 50 cycles output at 100 watts. Brand new, £4/17/6, carr. 7/6.
DYNAMOTOR. D.C. input 27 v. 1.75 amps. D.C. output 285 v. .075 amps., 17/6, carr. paid.

CARRIAGE APPLIES IN ENGLAND ONLY, 50% EXTRA ELSEWHERE

MANY OTHER LINES IN STOCK. YOUR ENQUIRIES INVITED

15 LITTLE NEWPORT ST., LONDON, W.C.2.

ADJOINING LEICESTER SQUARE TUBE STATION

GERrard 6794/1453

G2AK

This Month's Bargains

CRYSTAL HAND MICROPHONES

In silver hammer case (as illustated) with polished grille, handle and four feet of screened lead.

ONLY 21/- Inland post paid



MINIATURE ROTARY TRANSFORMERS. 12 v. input, output 36 3 1 3 10 v. 30 mA., c.c.s. or 70 mA. i.c.a.s. Only 44 overall. Only 17/6 each, on 30/- for 2. Post and packing 1/6.

THIS MONTH'S SPECIAL. Power Units in black metal case. With input and output sockets. For 230/260 v. 50 c. Input. Output 230/250 v. 63/80 mA. Fully smoothed and fused. Also gives 31 v. 3 a. D.C. and 6.3 v. 3 a. A.C., fitted with 6X5 rectifier. 50/- ea., carr. paid.

STREAMLINED BUG KEYS by famous maker. Brand new in original cartons. List over £4. Out price only 45/-.

MODULATION TRANSFORMERS. (Ex 522 TX.) Useful to ISW audio. Very limited quantity. 7/6 ea. P. & P. I/-. Carriage paid on all orders over £1 except where stated. Please include small amount for orders under £1.

Please print your name and address. All Mail Orders to:-

CHAS. H. YOUNG, G2AK

Dept. 'W' 102 HOLLOWAY HEAD, BIRMINGHAM I 'Phone: MIDLAND 3254

All callers to 110 DALE END, BIRMINGHAM 4 'Phone: CENTRAL 1635

TO OVERSEAS BUYERS, LABORATORIES AND OTHER USERS.

We invite your enquiries for all types of U.S.A. surplus electronic equipment.

ALTHAM RADIO COMPANY,

Jersey House, Jersey Street, Manchester, 4. Telephone: Central 7834/5/6

Largest stocks of Government surplus equipment in Europe.

THE "ASPDEN" TAPE DECK



MODEL No. 721 (assembled) YOURS FOR 10/- DEP. plus 5/- P. & P. and 6 monthly payments of 34/6. CASH £9/17/6.

MODEL No. 521 (assembled) 7/- DEP. plus 5/- P. & P. 6 monthly payments of 31/6.

They are also available in kit form at £8/10/- and £7/10/- respectively or on our easy terms.
Specifications. Model 521 7/in. × 11in. 5/in. Reets.
Model 721 10/in. × 11in. 7/in. Reels. High Impedance Record/Replay heads 2,800 ohms at 1K Gap. 0004/in. at 50 Kos. 60 v. High Impedance Erase Head 10,000 ohms at 50 K. Gap. 0023/in. Erase Volts at 50K.80/90. Both heads are lates! type. low capacity moulded with

Ferroxcube core. 2 speeds are obtainable: 3\frac{1}{2}\text{in. per sec. } Frequency Reponse at 3\frac{1}{2}\text{in. per sec. } 39/12,000 c.p.s. A detachable handle is supplied for hand rewinding. Model 721 panel is drilled for a rewind motor should the user with 10 fit one. Drive. Rubber belt from a constant speed motor to a perfectly balance disputed, without "wow" and "fauter." throughout the full length of tape. The motor is swifable for 10r/250 order 50 coveles mains.

LAFCO COMPOUNDS LTD. (Dept. WW4)
3, Corbetts Passage, Rotherhithe New Road, London, S.E.16



FOR VALVES—GUARANTEED NEW AND BOXED

Full list available 21d. stamp. Complete catalogue, 6d.

10C2 12/6 12A6 6/9 12A6 7/9 12AB7 9/6 12C8 8/1 12C7 9/6 12SH7 5/6 12SH7 5/6 12SH7 10/6 20L1 12/6 20L1 12/6 20L1 12/6 20H73M 10/1 ECH35 13/6 EF22 8/6 EF80 10/1 EL41 11/6 EZ40 10/1 EL148 2/1 GZ32 12/6 HL23DD 7/6 KT2 5/1 10F1 12/6 10P13 11/6 12AH7 6/9 12AX7 10/1	12H6 5/- 12K7 9/6 12SC7 7/6 12SS7 8/6 12SSR 7/6 20F2 12/6 25L6GT 8/6 25Y5G 9/- 25Z6GT 8/6 35Z4GT 9/- 25Z6GT 9/- 25Z6GT 12/6 EBF80 11/6 ECH42 10/6 EF41 11/6 EL12 12/6 EM80 11/- EL84 12/- EZ41 11/- EY91 7/- H9211C 6/9 KT33C 10/6 10F9 12/6 12AT7 9/- 12BE6 10/- 12K8 11/-	12SG7	U22 8/= UCH42 11/- UY41 10/6 VR54 2/- VR57 8/- VR66 3/9 VR92 2/- VR119 4/- VR137 5/6 VS70 3/- VU39 8/9 VU120A 3/- I50A(B) 4/6 KTZ41 6/- MS/PEN 5/- P41 9/- PEN46 8/6 PCF80 13/6 PL82 11/6 PY80 10/- QP21 7/6 QP21 7/6 U403 10/- UB41 8/- UB41 8/-	VR55 7/6 VR65 3/6 VR91 5/6 VR150/30 8/- VT52 8/- VU64 9/- W77 8/6 X66 1/9 LP220 6/9 P215 5/- PEN220A 4/- PCF82 12/6 PL83 13/- PY81 11/6 SP22 6/- U329 13/6 U404 9/- UBC41 11/- UBC41 11/- VR53 6/6 VR56 6/- VR56 6/- VR56 6/- VR65A 3/3 VR91SYL 7/6 VR116 7/6 VR136 7/- VP23 8/-	VT501 6/- VU111 3/6 VM61 8/- Y63 9/- 0Z4 6/- 1A7 111/6 1LD5 6/9 1S5 7/6 2X2 4/- 3Q5 10/- 3V4 8/6 5U4G 8/6 5U4G 8/6 6AL5 7/- 6AQ5 9/- 6BR7 9/6 6CSGT 7/6 6D3 7/6 6F13 13/6 6F13 13/6 6H6 3/6 6H6 3/6 6K7G/GT 5/9 6K8GT 9/6 6SA7GT 8/-	6SJ7GT 8/- 6SN7 8/- 1A3 8/- 1A3 8/- 1CSGT 8/9 114 7/6 3D4 7/- 3D6 5/6 4D1 3/- 5Y3GT 8/6 6A7 10/6 6AG5 6/6 6AG5 6/6 6AG5 8/9 6BA6 8/- 6BW6 8/6 6C6 6/6 6D6 7/3 6F6M 8/6 6F14 12/6 6J5G/GT 5/- 6J7G 6/6 6K7 6/9 6L1 13/6 6K7 6/9 6L1 13/6 6SK7 5/6 6SK7 5/6 6SK7 5/6 6SK7 5/6 6SK7 5/6	1A5GT 6/6 1L4 6/6 1R5 8/- 1U5 8/- 3Q4 9/6 354 8/6 42 8/- 523 8/6 6A8C/GT 10/6 6AK5 6/6 6AK5 6/6 6AK6 7/6 6B4 5/- 6C9 10/- 6F11 13/- 6F15 13/6 6G6G 4/- 6J5M 6/6 6K8G 8/9 6L6G 9/- 6Q7G/GT 9/- 6SL7 8/- 6SL7 8/- 6SL7 8/- 6U5G 8/6
---	---	-------	---	--	--	--	---

Build this Excellent Kit for yourself ALPHA 3 VALVE T.R.F. KIT £5.10.0d.

* Easy to Build.

* Valves 6J7, 6K7, 6V6GT plus

metal rectifier. * Walnut cabinet.

Full instructions, point to point wiring diagram. Circuit diagram, and full shopping list 1/-. All components may be purchased separately.



B.S.R. MONARCH AUTOMATIC RECORD CHANGER

B.S.R. MONARCH AUTOMATIC RECORD CHANGER

These units will autochange on all three speeds, 7tn, 10tn, and 12tn. They play MIXED 7tn., 10tn, and 12tn. They play MIXED 7tn., 10tn, and 12tn. records. They have separate sapplire for L.P., and 78 r.p.m. which are moved into position by a simple switch. They have separate supplied of L.P. and the supplied of the supplied

3-WAY

MAINS TRANSFORMERS MOUNTING TYPE MT1 Primary: 200-220-240 v. Secondaries: 250-0-250 v. 80 mA. 0-6.3 v. 4 amp., 0-5 v. 2 amp. Both tapped at 4 v., 17/6 each. MT2

Both tapped at 4 v., 1776 each. MT2
Primary: 200-220-240 v.
Secondaries: 350-0-350 v. 80 mA
0-6.3 v. 4 amp., 0-6 v 2 amp. 1
at 4 v., 17/6 each Both tapped

Model Makers transformers for train sets, etc MT3 30 v. 2 amp. tappings at 3, 4, 5, 6, 8, 9, 10, 12, 15, 18, 20, 24 v. from 200/250 v. mains Input Price 27/6 cach



AMERICAN INDICATOR UNIT

Brand new incorporating 3in, tube 3BP1, with mu-metal shield, 2—68N7GT, 2—6H6GT, 6XSG, 2X2, 6G6G, 8 potentioneters, 24 v. aerial switch motor, transformer, and a host of smill components. The whole unit which measures only 8jin. x8jin. x18jin. Is brand new enclosed to black crackle box, and can be supplied at 62/6 plus 5/- P. & P.

PERSPEX IMPLOSION GUARDS incorporating excutcheon and filter. type, 11/6 ea.; 16in. type, 14/6 ea.

37-1 22-0 1 37-1 22-0						
HEATER TRANSFORMERS						
230 v. Input 2 volt .5 amp	4/6					
230 v. Input 2 voit 3.0 amp	7/9					
230 v. Input 4 volt 1.5 amp	5/-					
230 v. Input 4 volt 3.0 amp	10/-					
230 v. Input 5 volt 2.0 amp	10/-					
230 v. Input 6.3 volt .5 amp	5/-					
230 v. Input 6.3 volt 1.5 amp	6/-					
230 v. Input 6.3 volt 3.0 amp	9/-					

ELAC 5in. Round Type LECTRONA 5in. Round Type ... PLESSEY 64in. Round Type ... GOODMANS 4in. x 7in. ELLIP-TICAL UNIT 17/6 17/6 17/6 GOODMANS 8in. UNIT ... GOODMANS 10in. UNIT .



This attractive wainut finished cabinet is available for 64in, or 8in, speaker nnite, Metal speaker iret, complete with back and rubber feet. 61in, 19pe; Measures 84in,×84in,×44in, at base. Frice 16/6 each. 8in, 19pe; Measures 104in,×104in,×5in.

in, type: Measures as in, type: Measures as hane. Price 20/6 each

THE JACKSON S.L.16 DRIVE.

A general purpose silder rule drive for F.M./
W.H.F. Unit, short wave converters, etc.
Printed in 3 colours on aluminium with a
0-100 scale and provision is made for individual calibration. Travel of pointer 4|in. 3cale piate 7lm. x 4|in. 8cale aperture 5|in. x 1|in. Price 11/6.

VOLUME CONTROLS Single Pole Switch. 100 k. ohms i meg., i m.g., 1 meg., 2 meg., 3/9 each. Double Pole Switch, 50 k. i meg., i meg. 1 meg., 4/9 each.

LOUDSPEAKER UNITS ALL PM 2 to 3 OHMS UNLESS OTHERWISE STATED.

transformer
R. & A. 64 in. mains energised
600 ohms
PLESSEY Bin. mains energised 18/6 17/6

LOUDSPEAKER CABINETS

1/7 ea.

SPECIAL PURPOSE
G.E.C. Cabinet Loudspeakers, Cat. No.
BC1955. 8ln. P.M. Moving Coil Loudspeaker Unit. 2/4 ohms, with volume control
Price 60/- cach.

2-RANGE POCKET VOLTMETER
Ex-Ministry, brand new, 0-15 volts, 0-250
volts moving coil 345 ohms per volt. complete with leads, 18/6 cach.
COLLARO High Fidelity Pick-up for standard Records. Listed 46/5, Our price 30/- each.

DEFIANT EXTENSION LOUDSPEAKERS volume control, 42/6 each.

EX-GOVERNMENT HAND MICROPHONES Complete with lead, switch incorporated in the metal case, 12/6 each.

SOLDERING IRONS
Solon soldering irons, pencil or oval bit,
Please state type required, 55 watta 330/
250 volts, complete with length of 3-core
cable, 18/6 each.

CONNOISSEUR PICK-UP
At a fraction of original price. Complete
with matching transformer, 29/6

CLEM TRAVELLING IRON
With asbestos stand. Attractive colours
Blue, Green, Red. 110/250 volts. 16/6 each



WHEN ORDERING PLEASE QUOTE "DEPT. W.W."



5/6 VINCES CHAMBERS VICTORIA SQUARE I FFDS I

TERMS: Cash with order or C.O.D. Postage and Packing charges extra. as follows: Orders value $10_{1^{\circ}}$ add 9d; $20_{1^{\circ}}$ add 10; 40? add 10; 40? add 10; 40? add 10. In the sorter wise stated. Minimum C.O.D. fee and postage 2/3.

MAIL ORDER ONLY

CITY SALE & EXCHANGE LTD

The High Fidelity **Specialists**

We are stocking the new Dynatron High Fidelity equipment. This consists of the Power amplifier LF 10 with 12 watts output and a frequency response of 30-3,000 C.P.S., price £25.

The T.C. 10 Tone Control Unit incorporates a two valve high gain pre-amplifier separate treble and bass position, £12/17/6.

The new Tuner type T.10 is an eight valve AM/FM Tuner

with an R.F. Stage and two I.F. stages and a total of 5 wave bands price £60/16/4.

Also separate FM I Tuner unit which is switch tuned and is £25/0,6 and a Power Pack for this Unit is £6/15/-. Also from stock is the Leak T.L. 10 amplifier, £17/17/-; the Leak Point I pre-amplifier, £10/10/-; Leak Varislope

Mark II pre-amplifier, £16/16/-. R.D. Jnr. Amplifier with control unit, £26; R.D. Senior

Control unit only, £15/10/-.

NEW LOUIDSPEAKERS

	MEM FOODSLEWKERS			
	Lowther T.P.I corner reproducer Wharfedale 3 speaker corner sand	£96	0	0
	filled assembly	£73	10	0
	Pye concerto reflex speaker		5	0
	Pye cantata corner unit		15	0
	R.D. Jnr. corner horn cabinet only	£18	17	6
	R.D. unfflex base reflex			6
	Salex 12 sand filled corner baffle	٤H	-11	0
	SPEAKER UNITS			
	Tannoy 15 dual	£35	12	0
	Wharfedale super 12 CS AL Speaker	£17	0.1	0
	Goodmans Axiom 22	€15	9	0
	Goodmans 150 Mark II	£10	15	0
ш	CRAM HAUTE			
ш	GRAM UNITS			
	Connoisseur 3 speed motor	£28	10	0
	Garrard 301B motor			0
	Garrard R.C. 80M, with two			
н	Decca heads	£18	10	0
	Lenco 4-speed motor	£17	10	0
	Collaro 2010 motor less pickup			6
	Lenco 4 speed motor with Goldring			
	500 P.U	£21	17	10
	Callege 2010 wish arrangelesion			

PART EXCHANGE

is our speciality, write, phone or call for estimated allowance.

SIMPLE EASY PAYMENTS

arranged on goods over £10.

FREE VAN DELIVERY

within 20 miles of our shop.

SECONDHAND TUNERS

Elpico 3 valve superhet as new	611	0	- (
Leak 6, etc., 24 KC variable selectivity	£15	0	- (
Lowther D.T.4 6 valve	£15	0	(
Felicity 3 valve superhet	£7	0	(
Chapman S.43 wave band	EII	G	(
Chapman S.5 with RF Stage	£15	0	0

SECONDHAND STOCK R.D. Senior Williamson amplifier £11 0 0 Charles 12 watt push pull amplifier

Charles 12 watt push pull amplifier and control unit...

Decca Decola PA 9 amplifier and control unit...

Decca, as above, less cases.

Charles concert master with PX 25 £21 0 push pull output separate control£15 0 0 SECONDHAND SPEAKERS

£16 0 0 PART EXCHANGE EASY PAYMENTS ARRANGED

Phone: FLEet St. 9391/2

93-94 FLEET STREET, LONDON, E.C.4

WICO KIT VALVE VOLT-OHM


Collaro 2010 with transcription

pickup ..

METER

3? RANGES 7 volts ranges 0.01 v. to 1000 v DC. +, D.C.-, A.C., R.M.S. 5 ohms ranges 0.5Ω to $500M\Omega$, Db ranges -20Db to + 61Db. KIT £19. C.W.O., or C.O.D. WIRED £26.

Write for further details Export Enquiries



1001 FINCHLEY ROAD, LONDON, N.W.11.

Tet.: MEADWAY 3407

ESPECIALLY DESIGNED FOR CONSTRUCTING BAND I and BAND III TELEVISION AERIALS COVERING ALSO THE CONSTRUCTION OF F.M. and other S.W. aerials.

All fittings are fully guaranteed, being die-cast from high quality aluminium alloys.

Send 9d. in stamps for our illustrated catalogue of fittings, chimney & wall lashings, alloy tubing etc. to:-

FRINGEVISION LTD. MARLBOROUGH, WILTS. Phone 605

SOLENOID C. TYPE SC.



Continuous 3 ozs. at \{ \}" Instantaneous to 39 ozs. 9/10ths FULL SIZE Larger Sizes Available

Also Transformers to 6 KVA 3 Phase.

18. FOREST ROAD, KINGSWOOD, BRISTOL. Phone: 74065 -POLYTHENE--

INSULATORS, END CAPS, PLUGS, ETC.

for **AERIALS**

Standard Articles or Special Mouldings

AMPLEX APPLIANCES (KENT) LTD.

19 DARTMOUTH ROAD, HAYES, BROALEY, KENT

(RAVensbourne 5531) All export enquiries to

ANTEX LTD., 3 TOWER HILL, LONDON, E.C.3

C.R.T. ISOLATION TRANSFORMERS

For Cathode Ray Tubes having Heater/Cathode short circuit or for C.R. Tubes with falling emission.

Type A. Low leakage windings. Ratio 1:1.25 giving Type A. Low leakage within a 25% boost on Secondary. 2 volt 4 volt

25% boost on Secondary.

2 voit

4 voit

10/6 each

3.3 voit

10/6 each

10/6 each

10/6 each

2 Panel and

3.0 each

10/6 each

10/

17/6 each.
All Isolation Transformers are individually boxed, labelled and clearly marked with relevant data.

RESISTORS. All values. 10 ohms to 10 meg., † w., 4d.; † w., 6d.; 1 w., 8d.; 2 w., 1/-.

HIGH STABILITY. | w., 1%, 2/-. All preferred values 100

MAINS TRANS. 350-0-359, 30 mA., 6.3 v. tapped 4 v. 4 a., 5 v. tapped 4 v. 2 a., ditto 250-0-250 80 mA., etc., 21/-

I.F. TRANSFORMERS. 465 kc., Wenrite 500. 10/6 pr. Plessey Midget, 2in. × in. × in., 8/9 pr.

EEATER TRANS. Tapped 2004250 v. 63 v. 1½ amp., 7/6.
COPPER PLATED AERIAL RODS. ½ x 12in. push fitting, 2/6 doz., p. & p. 9d.
ALADDIN FORMERS and cores, ½in., 8d.: ¾in.. 10d-SLOW MOTION DRIVES. Episyclic ratio 671, 2/3.
TVANA Midder Soldering Iron, 200/200 v. o. 2/30/250 v.

TYANA. Midget Soldering Iron. 200/220 v. or 230/250 v. 14/11. TYANA TRIPLE THREE. Complete with detachable bench stand. 19/6. 200/220 v. or 230/250 v. 200/20 v. or 230/250 v.

200/20 v, or 230/50 v, SOLDON MIDGET IRON, 25 w., 22/2-MIKE TRANSF, Ratio 55: 1, 3/9 ea., new and boxed. MAINS DROPPERS, 3×1½m. Three Adj. Sliders, .3 amp. 750 ohms, 4/3, .2 amp., 1,000 ohms, 4/3. LINE CORD. 3 amp., 60 dhms, per foot, 2 amp., 100 ohms per foot, 2 way 6d. per foot, 3 way 7d. per foot.

CRYSTAL MIKE INSERT. Famous make, precision eng.neered. Size only 14×3/16in. Bargain Price, 6/6. No transformer required.

LOUDSPEARENS, P.M., 3 ohm. 5in. R.A., 18/6; 7in. x 4in. Goodmans, 21/-; 6in. x 4in. Rola, 19/6; 8in. Goodmans, 22/-; 6in. x 4in. Rola, 19/6; 8in. Goodmans, 22/-; 6in. M.E. 25/-; 6in. Ditto, w/transl., 21/-; 12in. Plessey, 30/-; 8in. M.E. 25K or 2K field, tapped O.P. transl., 24/6.
CRYSTAL DIODE, G.E.O., 3/6. GEX34, 6/6.
CRYSTAL SET CONSTRUCTION, 1/-

40 CIRCUITS USING GERMANIUM DIODES, 3/-. HEADPHONES, 4,000 ohms. Brand new, 15/6 pr. COPPER ENAMEL WIRE. 41b. 16 to 20 s.v. 22 to 28 s.w.g., 2/6; 30 to 40 s.w.g., 3/6. SWITCH CLEANER Fluid, squirt spout, 3/9 tin 20 s.w.g., 2/-;

TWIN GANG TUNING CONDENSERS. .0005 mid. midget with trimmers 8/6; 375 pf. midget less trimmers 6/6; .0005 Standard size with trimmers and feet 9/-; less trimmers 8/-; ditto, soiled. 2/6.

RECORDING TAPE

1,200ft. on standard fitting Plastic reels. Brand new boxed 17/6

VALUE HOLDERS. Pax. Int. Ort. 44. EF50, EA50 6d B12A, CRT, 1/3. Eng and Amer. 4, 5, 6, 7 and 9 pin, 1/2-MOULDED Mazda and Int. Oct. 6d, B76, B8A, B8G, B9A, 6d, 87G with can, 1/6, VCESP 2/6, 19A with can, 2/6. CERAMIC. EF50, B7G, Int. Oct. 1/2- B7G with can 1/9. SFPAKER FRET. Woven Plastic TYGAN, Wahnt tone, 10in. wide, 2/2- per foot. Expanded metal, gold or silver, 94in. x 12in, 2/2- per piece.
WAVECHANGE SWITCHES.

5 p. 4-way 2 wafer, long spindle 2 p. 2-way, 3 p. 2-way, short spindle 2 p. 6-way, 4 p. 2-way, 4 p. 3-way, long spindle 3 p. 4-way, 1 p. 12-way, long spindle

Sp. Tway, 19 12-18-18.

INOBS. GOLD ENGRAYED. Walnut or Ivory, Ilic. dism. 1/6 each. "Focus" "Contrast" "Brilliance." "Brilliance." "On-Off," "Volume." "Volume." "Volume." "Volume." "Volume." "Volume." "Volume." "S. ML. Gram." "Record-Play," "Brightness," Ditto, not engraved, 1/-.



ALL WAVE RADIOGRAM CHASSIS

THREE WAYEBANDS

S. W. 16 m.—50 m.

LATEST MULLARD

M. W. 200 m.—550 m.

LATEST MULLARD

L. W. 800 m.—2,000 m.

E141, E261,

L. W. 800 m.—2,000 m.

E141, E261,

L. W. 800 m.—2,00 m.

E141, E261,

L. W. 800 m.—2,00 m.

E141, E262,

L. W. 800 m.—2,00 m.

E141, E262,

L. W. 800 m.—2,00 m.

E141, E262,

L. W. 800 m.—2,00 m.

E141, E264,

L. W. 4-way switch.

Short-Medium-Long-Gram.

A. V. J. and Negative deedback.

A. L. watts.

Chassis isolated or vertical available.

2 Pilot Lamps, Four Knobs, Walnut or lvory, aligned and calibrated.

Chassis isolated from mains.

BRAND NEW £9.15.0 Carr. 4/6. Matched 3-ohm speakers 8" 19/6, 10" 25/-

RECOMMENDED FOR ABOVE CHASSIS

Plessey Multi Speed Changer



£8.19.6 (Limited period)

Brand new Plessey 3-speed Autochanger Mixer Unit for 7, 10 and 12in. Records. Twin Hi-Fi Xial Head with Duopoint sapphire stylus. Plays 4,000 records. Sorung mounting. Baseboard required 15\pmux22in. Height 5iin. Depth 2in. Super Quality. Fost free. A.O. 200/255 v.

*MIXER TYPE MECHANISM



£4/19/6. CONVERT YOUR RADIO. Playing desk 15 × 22 × 7lm. Walout fluish, drawer from with 78 r.p.m. motor, AQ, 200/250 v., turntable and plok-up. Press lever start places High Impedance Magnetic plok-up on records, 10m. or 12lm. Auto Stop. Brand new in original makers' boxes. £4/19/6, Garr. free. (England). 10/- carr. Scotland, Wales, freland.

SENTERCEL RECTIFIERS E.H.T. TYPE FLY-BACK VOLTAGES. K3/25 2 kV., 4/3; K3/40 3.2 kV., 6/-; K3/45, 3.6 kV., 6/6; K3/50 4 kV., 7/3; K3/100 8 kV., 12/6.

MAINS TYPE. RMI, 125 v., 60 mA., 4/-; RM2, 100 mA., 4/9; RM3, 120 mA., 5/9; E84. 250 v. 275 mA., 16/-; FULL WAVE BRIDGE SELENUM RECTIFIERS. 2, 6 or 12 v. 1; amps. 8/9; 2 a. 11/3; 4 a. 17/6.

CHARGER TRANSFORMERS. Tapped input 200/250 v. for charging at 2, 6 or 12 v., 1; amp., 13/6, 4 amp., 21/-ACID HYDROMETER. New Ex-Govt. Unbreakable. Acid hydrogen at 200 conservations of the conservation of

Teletron Band III Converter

For London, Midland and Northern Transmissions.

Suitable all T.V. makes. T.R.F. or Superhet.

Ready wound coils, two EF80 valves, all components, punched chassis, circuit diagram, wiring plans. COMPLETE KIT for mains wiring plans. COMPLETE KIT for mains operation 200-250 v. A.C. £3/10/-.

AS ABOVE less POWER PACK. Requires 200 v. 20 mA. H.T. 6.3 v. 6 a. L.T. £2/5/a. Mains Transformer to above Spec., 10/6. Mln. Westinghouse Rect. ... ditto... 8/6 Punched and drilled chassis ... 3/9 Larger chassis for Mains Model Teletron Coilset with plans ... Full plans and circuit details

Volume Controls

Long spindles. Guaranteed 1 year. All values 10,000 ohms to 2 Meg. No Sw. S.P.Sw. D.P.Sw. 3/- 4/9 EXT. SPKR. TYPE 3/-

Semi-air spaced Polythene insulated in.dia. Stranded core. Losses ent 50% STANDARD in. Coaxial 8d. yd.

80 CABLE COAXIA

COAXIAL PLUGS 1/- DOUBLET SOCKET 1/SOCKETS 1/- OUTLET BOXES 4/6
T.V. AERIALS, Band I. Indoor Inv. T., 13/6
Band 3 Dipole Indoor, 6/6. Band 3 Twirs. 7/6 pr.
BALANCED TWIN FEEDER per vd. 56. 800 or 3000.
TWIN SCREENED BALANCED FREDER 1/- vd. 80 ohms.
TRIMMERS, Ceramic, 30, 50, 70 pl., 9d. 100 pl., 150 pl.,
1/3; 250 pl., 1/6: 600 pl., 750 pl., 1/9.

ALUMINIUM CHASSIS. 18 s.w.g. Plain, undrilled, with 4 sides, riveted corners and lattice fixing holes, with $2 \sin \theta$, $3 \cos \theta$, 3

CHROMIUM PEN TORCHES with battery and bulb, 2/8. BLACH ERACKLE PAINT. Air drying, 3/- tim. WEADPIF & P' coils 3/-. OSMOR "6 "0" coils, 4/-. P.V.C. UNN, WIRE. 10 colours, single or stranded 2d. yd. 5in. RADIO SCREWDRIVERS, 4/d. each. NEON MAINS TESTER SCREWDRIVER, 5/6.

VCR97 TESTED FULL PICTURE £2

MULTICORE SOLDER 60/40, 18 s.w.g., 3d., 16 s.w.g., 4d. yard, \$16, 2/6.
ALL BERNARDS BOOKS IN STOCK. List S.A.E.
VALVE MANUALS, Parts I and II, 5/- each part.

F.M. TUNER COLL KIT 27/6. H.F. coil, Aerial Coil-Oscillator Coil, two I.F. Transformers 10.7 Mc/s-Detector transformer and heater choke. With circuit-

CONDENSERS. New stock. .001 mfd. 7 kV. T.O.C., 5/8. Ditto, 12.5 kV., 9/6; 2 pl. to 500 pf. Micas, 6d.; Tubular 500 v. .001 to .01 mfd. 9d.; 05 1 1/1; 25 1/6; 5 1/9; 1/350 v., 9d.; 1/1600 v. 1/3; 1/1.500 v., 3/1 pl. to .00 mfd., 1/-6 CERAMIC CONDENSERS, 500 v. .3 pl. to .00 mfd., 1/-8 ELVER MICA CONDENSERS, 10%, 500 v. 5 pl. to 500 pl., 1/3. DITTO 1%, 500 v. 1.5 to 500 pl., 1/3. DITTO 1%, 500 v. 1.5 to 500 pl., 1/9. 515 to 5,000 pl., 2/-

NEW ELECTROLYTICS. FAMOUS MAKES

TUBULAR	TUBULAR	CAN TYPES
1/275 ▼ 2/-	100/25 v 2/-	8+16/450 v. 5/~
2/450 v 2/3	8+8/500 v. 4/6	16+16/450 v. 5/C
4/450 v 2/-	16+16/500 v. 6/-	16+24/350 v. 4/6
8/450 v 2/3		32 + 32/350 v. 4/6
8/500 v 2/9	CAN TYPES	32 + 32/450 v 6/6
16/450 v 3/6	Clips 3d.	64+120/275 v. 7/6
16/500 v 4/-	16/500 v 4/-	60+100/350 v. 11/6
32/500 v 5/6	32/350 v 4/-	100 + 200/275 v.
25/25 v 1/9	60/350 v 5/6	10/6
50/25 v 1/9	250/350v 5/6	1,000+1,000/6 v.
50/50 v 2/-	500/12 v 3/-	6/6
Screw Base Ty	pe 512, 8/500 v. 3	/-: 16/650 v. 4/

		VA	LV	ES	
A 5	MALL All B	SELECTIO	N FROM	OUR STO	CKS uaranteed
6 E	8/6 AL5 6J5 K7G B91 SK7 8/6 AC7 AT6 8C9 SN7 7S7 CH42	7/6 0Z4 IR5 1S5 1T4 IS4 3S4 3S4 6BE6 6BW6	7/6 6F6 6K6 6K8 6SA7 6SL7 6V6G 6X4 6X5 12AX7	2/6 2X2 7/6 6AM6 12BE8 EF92 EL32 HVR2A UZ2 UF41 VP23	5/6 6AG5 6B8 EF50 10/6 6J6 ECL80 EF55 EF80 EL41 PY82 12K7
E	2/6 ¥51 L81	35I	12K7GT, 6GT, 35Z4 t of five 37	GT	12Q7 35L6 35Z4

We have no connection with any other firm. Please address all Maif Orders correctly as below.

307 WHITEHORSE RD., WEST CROYDON


OPEN ALL DAY-(Wed. 1 p.m.) 10-bage list S.A.E. Tel. THO 1665. Buses 133 or 68 pass door. S.R. Stn. Selhurst. 48-hour postal Service. P. & P., 6d. £1 orders post free. C.O.D. Service 1/6

BAND 3 T.V. CONVERTOR 186/196 Me/s-

142

(" W. World," May 1954).

Kit of parts complete to build this most successful unit comprising drilled enastis 7 × 4 × 2 jin, valves, wound coils, res., cond., etc.; slightly modified version using SD3 or Z 77 instead of EF 80 valves, £2/5/- post free. Send for blue print and wring diagram, 1/6 post free. Power Pack Components, including mains transf. and metrect. 30/- extra. Provision has been allowed on chassis for Band 1-Band 3 switching. Kit of switch parts 7/6.



RADIO - GRAM CHASSIS 5 VALVE SUPERHET, LATEST

3 WAYEBANDS:—L.W. 800m-2000m, M.W. 200m-550m, S.W. 16m-50m thas is size 13½m. × 5½m. × 2½m. Attractive Glass Dial 10m. × 4½m. edge lit by pilot lamps. Morizontal or Vertical Station Names and 4 control knobs, walnut or ivory to choice. 4 position W/G switch, L.M.S. and Gram. P.U. sookets. Modern circuitry, all coils adjustable dust cored and only quality components used throughout. Delayed A.V.G. and nec. feed-back. A.C. mains 200/220 v. Double wound transf. isolates chassis from mains. Aliened and calibrated ready for use.

BRAND NEW & GUARANTEED £9.15.0 Carr. and ins. 4/6. 3-ohm speakers suitable for this chassis available 8" 19/6, 10" 25/-

This chassis is a genuine bargain and delivery is reasonably good.

BEST EVER VALUE IN RECORD PLAYERS

Latest B.S.R. Model. 3 speed Autochanger Mixer Unit. Famous Magidisc 7in., 10in and 12in. record selector. Modern cream styling. Dual Ktal cartridge stylus for high fidelity reproduction. As used by leading Radiogram Manufacturers. Complete with full instructions and template.

OUR BARGAIN PRICE £8 . 19 . 6 Carr., Ins., 4/6

ELECTROLYTICS Leading Makes New Stock

TUBULAR	CAN TYPES	80 chm CO-AXIAL
50/50 v. 4/500 v. 2/- 100/25 v. 2/- 2/68 v. 2/- 8/500 v. 2/6 8+8/500 v. 4/6 8+16/450 v. 5/- 16/450 v. 5/6 32/350 v. 4/- 32/500 v. 5/-	16+16/450 v 5/6 16+16/450 v 6/- 32/350 v 4/- 32+32/450 v 6/6 60+250 v 6/6 60+100/350 v. 11/6	SPECIAL Semi-air spaced polytheme, standard 2in. diam. Stranded oore. Feeder losses out 50% 9d. yd. yd. yd. yd.

CONDENSERS,—Mica, Sliver, Mica, All pref. values, 3 pl. to 680 pl. 6d. each, ditto ceramics 9d. each. Tubulars, 450 v., Kunts and TJ.C. .0805, .001, .005, .01, .02 and 1 350 v., 9d. .05, .1 500 v. Hunts, 1/e. .25 Eunts, 1/6 .5 Hunts, 1/e.

SPEAKER FRET.—Expanded Brouz anodised metal 8lm. × 8lm., 2/3; 12lm. × 8lm., 3/-; 12lm. × 12lm., 4/3; 12lm. × 16lm., 6/-; 24lm. × 12lm., 8/6, etc.

JASON F.M. TUNER UNIT 87-105 mc/s

Kit of parts to build this modern and highly successful unit complete with drilled classis and J.B. dial, wound coils and screening cans, 4BVA miniature valves, and all necessary quality components, etc., for only £8/10/- post free. Superior dia oalibrated mofs., edge lit by 2 pilot lamps, 12/6 extra. Power Pack components kit, including double wound mains transformer, £2/5/- extra.

including notices 22/5/- extra. Tested and approved by "Radio Constructor," etc. Illustrated handbook with ufl details 2/-, post free.



RESISTORS

Carbon type. Pret. values 10 ohms-10 megohms, 20% Tol. ½ w. 3d.; ‡ w. 5d.; 1 w. 6d.; 2 w. 9d. 10% Tol. ‡ w. 9d.; 5% Tol. ‡ w. 1/-; 1% Hi-Stab. ½ w. 2/-.

WIRE WOUND TYPES

Wire ends. Silloone coated, 25 ohms—10,000 ohms, 5 w., 1/3; 10 w., 1/6; 15 w., 2/-. 15,000 ohms—33,000 ohms, 5 w., 1/9; 10 w., 2/3.

ALUMINIUM CHASSIS

18 g. Plain undrilled. Folded 4 sides riveted corners, lattice fixing holes Depth \$\frac{2}{4}\]in. 7in. × 4in., 4/6; 9in. × 6in., 5/9; 11in. × 7in., 6/9; 13in. × 9 in. 8/6; 14in. × 11in, 10/6, etc.

S.T.C. RECTIFIERS

K3/25 2 kV., 4/3; K3/40 3.2 kV., 6/-K3/45 3.6 kV. 6/6; K3/50 4 kV., 7/3; K3/100 8 kV., 12/6; K3/50 4 kV., 7/3; K3/100 8 kV., 12/6; K3/360 14 kV., 18/-; RMI 125 v. 60 mA., 4/-; RM2 L25 v. 100 mA., 4/9; RM3 125 v. 120 mA. 5/9; RM4 250 v. 275 mA., 16/-; H759 250 v. 200 mA., 26/6.

PRE-SET W/W POTS

T.V. knurled slotted knob type. 25 ohms to 30,000 ohms 3/-; 50,000 ohms, 4/-; 50,000 ohms to 2 Megohms (carbon) 3/-.

VOLUME CONTROLS

lin. semi Midget Type, Long spindles. All values 10,000 ohms to 2 Megohms. Less sw., 3/-; S.P. sw., 4/-; D.P. sw., 4/9. All individually boxed. Guar. 12 months

TRS RADIO COMPONENT SPECIALISTS



70 BRIGSTOCK RD., THORNTON HEATH, SURREY

Phone: THO 2188, Hours 9 am—6 pm., I pm. Wed. Open all day Saturday. BY THORNTON HEATH STATION. BUSES 130A, 133, 159, 166, 190

Terms: C.W.O. or C.O.D. Kindly make cheques, P.O.s etc. payable to T.R.S. Post & Packing up to \$15., 6d., 11b., 1/s., 31b., 1/6, 51b., 2/s., 10lb., 2/6. Bargain Lists, 3d.

PILOTLESS AIRCRAFT

The Research Department of Short Brothers & Harland Limited, is engaged in the development of an interesting system of Automatic Control for Aircraft. For men with a flair for small electrical devices, gyros, accelerometers and instruments, there are vancies in the Electro-mechanical Section for Senior Engineers, Engineers and Technical Assistants.

QUALIFICATIONS

SENIOR ENGINEERS: a good degree, at least five years' engineering development experience and ability to control fully a project involving a team of development engineers.

ENGINEERS: a degree or equivalent and several years' engineering experience and capacity to develop equipment from the original idea to the prototype stage with minimum supervision.

TECHNICAL ASSISTANTS: H.N.C. or equivalent with practical experience in their particular fields.

Experience desirable, of one or more of the following: Servo-mechanisms, auto-pilots or auto-stabilisers, analogue computing devices, etc.

These are permanent positions in an expanding organisation with new well-equipped laboratories. Good salaries and prospects for men with initiative, pension scheme, assistance with removal expenses from Great Britain and with housing.

Apply with details of age, qualifications, experience and salary required to: Staff Appointments Officer, P.O. Box 241, Belfast, quoting S.A.111.

MULLARD RESEARCH LABORATORIES

require

PHYSICISTS AND ENGINEERS

of Honours Degree standard or above, and Technical Assistants of National Certificate standard or above, for research and development work on semi-conductor applications, including transistors, diodes and photocells.

The applications cover a wide range of interests in the field of linear amplification and in the non-linear switching field. The type of work varies from fundamental research associated with new devices to development work associated with production devices.

The application group is being continuously expanded and there are good opportunities for advancement to more senior positions. Initially, the work will be centred at the Research Laboratories at Salfords.

Applicants need have no experience of semiconductors, although such experience will be an advantage.

Salaries are based on qualifications, experience and age, and are in keeping with present-day levels. General prospects within the organisation are excellent.

Applications to Mr. G. A. Taylor, Personnel Officer, Mullard Research Laboratories, Cross Oak Lane, Salfords, near Redhill, Surrey, quoting reference ERL(W).

(RADIO) LIMITED Phone: GERRARD 8204/9155 Cables: SMITHEX LESQUARE 3-34 LISLE STREET, LONDON, W.C.2

TRADE ENQUIRIES INVITED

FOR ALL RADIO BARGAINS

WE PURCHASE ALL TYPES OF RECEIVERS AND TEST GEAR

PORTABLE SUB-STANDARD MILLI-



Basic move-ment 1 m/a Seven ranges, 0/1, 0/5, 0/20, 0 50, 0/100, 0/200, 0/500 0 50, 0/200, 0/3-a. Accuracy 68°F. 6in. mirror scale, calibrated 0/100 m/a. with knife with kinder Supplied brand new with

Manufactu red by Elliott Bros.

leather carry-ing case, £12/10/- each.

PARMEKO TRANSFORMERS. Input 230 volts 50 cycle. Output 620/06/20 volts, 250 m/a., tapped 550/0/550 and 375/0/375 volts. Two 5 volt 3 amp windings. Ample space for 6.3 volt windings. 100% rating. 42/6 each.

POST OFFICE UNISELECTORS. Standard

type, 25 position, 4 bank, 32/6; Ditto 8 bank, 45/-.

HALLICRAFTER POWER HALLICRAFTER POWER UNITS.
Brand new and boxed. 12 volt D.C. input.
Output 250 volts 70 m/a. (supplied by vibrator
unit) and 350 volts 165 m/a. (supplied by
rotary transformer). Complete with all
smoothing. Ideal for portable or marine
transmitter/receiver. 59/6 each.

ADMIRALTY TRANSFORMER. Primary 230 volts 50 cycle. Secondary 5/0/5 volts, 5/0/5 volts and 5/0/5 volts at 5 amps. This will give any voltage between 5 and 30 volts in 5 volt steps at 5 amps. Brand new, 39/6 each.

AR88 SPARES. Brand new, complete drive assemblies, 10/6. This precision drive can easily be adapted for other receivers. Brand new ganged tuning condensers for AR.88, 22/6.

CONTACT COOLED RECTIFIERS. Latest type, extremely small, 125 v. 80 m/a., 4/3; 250 v. 50 m/a., 7/6; 250 v. 85 m/a., 9/-; 250 v. 300 m/a., 15/6; 250 v. 75 m/a., full wave and 300 m/a., 15 6 bridged, 12/6.

MARCONI BAND III CRYSTAL CALIBRATORS. Ferquency coverage 170/240 Mc/s. Accuracy .001%. Supplied brand new in original transit case with spare set of five valves and 5 Mc/s. crystal, £5/19/6 each.

MUIRHEAD VERNIER DRIVES, new and boxed, 7/6 each.

MARCONI SIGNAL GENERATORS, Type TF390G. Frequency coverage 4/100 M/s. Supplied brand new with spare valves, instruc-tion manual and calibration chart. £25 each.

BATTERY CHARGING EQUIPMENT. Transformers. 200/250 volts input. Output 9 or 15 volts 1 amp., 9/9; 3.5, 9 or 17 volts 1.5 amp., 12/6; 3.5, 9 or 17 volts 2 amp., 14/3; 3.5, 9 or 17 volts 4 amp., 16/6.

MIDGET REVERSIBLE MOTORS. for operation on 6, 12 or 24 volts D.C. Size: 2in. x 1\frac{1}{2}in. ldeal for model makers, 10/6. REVERSIBLE INSTRUMENT LEADS. 6ft screened lead with two standard jack plugs, 3/- each.

METERS. All brand new and boxed. 0/50 m/a. 2in. square, F/M., M/coil, 7/6; 0/150 m/a., 2in. square, F/M., M/coil, 7/6; 0/150 m/a., 2in. square, F/M., M/coil, 7/6; 0/200 m/a., 2in. round, F/M., M/coil, 9/6; 0/300 volts D.C., 2in. square, F/M., M/coil, 10/6; 0/5 amps., 2in. round, F/M., M/coil, 12/6; 0/10 amp., 2in. round, F/M., M/coil, 12/6; 0/300 volt A.C., 2in. round, F/M., M/cl., 25/-.

BENDIX TA-12 TRANSMITTERS. Type TA-12B, Frequency coverage 300/600, 3,000-4,500, 4,000-6,400 and 6,300/7,000 Kc/s. Type TA-12C, Frequency coverage 300/600 Kc/s and 3/12 Mc/s. Two 807 P.A. stage, 807 buffer and 4 12SK7 oscillator stage. Supplied in brand new condition, 59/6 each.

ROTARY CONVERTORS. Input 24 volts D.C. Output 230 volt 50 cycle, 150 watt. Supplied in perfect condition £4/12/6 each.

COMMUNICATION BENDIX COMMUNICATION RE-CEIVER RA-IB. A six waveband receiver covering 150 Kc/s to 17 Mc/s., gap 1.5 to 1.8 Mc/s. Valve line-up, 5 6K7, 1 6L7, 1 6R7 and 1 6K6 output valve. Power requirements 250 H.T. and 6.3 or 12 volt L.T. All receivers aerial tested before despatch. Only £11/19/6.

AVO ELIMINATOR POWER PACKS. Input 230 volt A.C. Output 90 volts, stabilised VS70, and 1.4 volt. Supplied brand new in bakelite case, fully fused, 39/6 each.

DON MARK V FIELD TELEPHONES. A pair of these telephones will give com-munication between any two points. Supplied brand new, complete with handset, buzzer, bell, key and instructions, 39/6 each.

BAND III CONVERTOR KITS, TELETRON MK. I CONVERTOR KIT, £2/8/- complete. Power Pack components, 24/- extra. TELETRON Mk. II CASCODE KIT, £2/15/- complete. Power Pack components, 24/- extra. REPANCO CASCODE KIT, £2/17/6 complete. Power Pack components, 24/- extra.

CAMBRIDGE UNIPIVOT GALVANO-METERS. A few only of these instruments at a fraction of original cost. Specifications: F.S.D. 50-0-50 microamps, res. 50 ohms, 3in. mirror scale with knife edge pointer. Dia. 4in., depth 2in., supplied brand new and tested in leather carrying case, £3/19/6.

DEAF-AID UNITS. An exceptional offer of Deaf-Aid Units complete with three subminiature valves, crystal mike, volume and tone controls, etc., less only outside bakelite case, 19/6. Ditto less mike, 12/6. Miniature ear pieces to match 3/6 or with lead and plug 4/6. Deaf-Aid Valves CK505AX, brand new, 2/6. Deaf-Aid pots I megohm with switch, 1/-.

RII55 RECEIVERS. Special offer owing to clearance of stock. Few only models in perfect condition and aerial tested, £6/19/6. Power pack and audio output stage to match, £3/19/6.

100 MICROAMP METERS. 2½in. flush mounting meter, scaled 0-1500 yards, first-grade instruments, brand new and boxed, 39/6 each.

VALVE VOLTMETERS No. 2. Specification: A.C. 200/250 volts 50 cycle input. 5 A.C. ranges, 1.5/5/15/50 and 150 volts. D.C. readings can be made up to 300 volts. Input impedance 50 megohm. Accuracy 1% at 50 Mc/s and 5% at 200 Mc/s. All instruments are supplied as new in transit cases, £17/10/-

HEAVY DUTY VOLTAGE REGULATOR TRANSFORMERS. These transformers will regulate 50 cycle A.C. mains between 185 and 250 volts at 24 amps. Price £12/10/- each.

OSCILLOSCOPES TYPE II. This bargain Scope is ideal for the home constructor or service man. Supplied in absolutely perfect condition for operation on 200/250 volt A.C. Uses 6 valves and VCR 139a Crt. Only £10/10/each.



RECORD AMPLIpush-pull FIERS. amplifier giving 8 watts output. For operation on 200/250 volts A.C. Stan-

dard gram input, output matched to 3 or 15 ohms. Tone and volume controls. Complete valve line-up: 65N7, 6V6, 6V6, 5Z4. Supplied in an attractive cream desk type cabinet, brand new, £6/10/-.

VARIAC TRANSFORMERS. 230 volt 50 cycle input. Output 0/250 volts, 9.4 amps. cycle input. Output Brand new, £15 each.

HEAVY DUTY L.T. TRANSFORMER. Input 230 volts 50 cycle. Output 17.75 volts 35 amps. Brand new and boxed, 72/6 each.

VALVE VOLTMETERS. A bargain test instrument measuring 50/200/500 volts D.C. on three ranges. Meter is a 2½in. 0/1 m/a. movement. Operation from 230 volts 50 cycle mains. Housed in wooden instrument case, size 14in. X 8in. X 9in. Complete with all valves and supplied brand new, 79/6 each.

LARGE SCALE I M/A METERS. Largest square type meter with 4in. scale. Brand new and guaranteed, 75/-. Ditto with basic movement 500 microamp, 79/6.

CRYSTAL MICROPHONE INSERTS. Ideal for tape recorders, amplifiers, etc., 4/6 each.
METER SWITCHES. Standard "Yaxley"
type, 8 bank, single pole, 9, 11 or 12 way, 7/6 each.

INSTRUMENT POTENTIOMETERS. Brand new American type, 10,000 ohms, 5½in, dia., built in correction plate, 22/6 each. Colvern type, 3½in, dia., 50,000 or 100,000 ohms, brand new, 10/6 each.

12-VOLT ROTARY TRANSFORMERS. Input 12 volt D.C., output 190 volts 65 m/a. ideal for running electric razor or radio from car battery. Completely enclosed, 19/6 each.

WESTERN ELECTRIC HANDSETS. Standard P.O. type, 12/6 each.

ADMIRALTY TRANSFORMERS input 230 volts 50 cycle, output 2,000 volts 5mA., 14/6. (b) Input 200/250 volts 50 cycle, output 4 volt 14 amp. and 6.3 volt C.T. 1.5 amp., 10/6.

H.R.O. 6 VOLT VIBRATOR SUPPLY UNITS. Output 165 volts 80 m/a. 6.3 volts 3 amp. 6X5 rectifier, choke and condenser smoothed, 29/6 each.

AMERICAN POWER RHEOSTATS. Brand new and boxed, 8 ohm 3.3 amp., 8/6; 8 ohm 2.5 amp., 7/6; 90 ohm .74 amp., 7/6; 200 ohm: .35 amp., 5/6.

VALVE BARGAINS. 6H6 I/9; SP61 2/-; VUIII I/9; 6U7 4/6; EF36 4/6; PEN46 4/6; VRI50/30 5/6: 6/5m 5/6; 6V6 6/6; 5U4G 7/6; 5Z4 7/6; EF80 10/6; ECC84 12/6; 6SG7 4/6.

CHOKES. "Collin S" potted type, 8 henry 100 mills, 8/6; "C" core type 4 henries 22.5 mills., 4/6.

B.S.R. RECORD CHANGERS, Latest type three-speed mixed record changer, brand new and boxed, £7/15/0.

HOURS OF BUSINESS:-- 9 a.m.-- 6 p.m. Thursday I p.m. Open all day Saturday.

PLEASE PRINT NAME AND ADDRESS CLEARLY, ALSO INCLUDE POSTAGE OR CARRIAGE ON ALL ITEMS.

Bringing 'Laboratory-Practice' vacuum leak testing to the FACTORY!



Slow vacuum leaks,
or their discovery
can prove very costly
when working with critical vacuum processes
or hermetically sealed apparatus such as mercury-arc
rectifiers, electron tubes, etc.

EDWARDS highly sensitive leak detectors have reduced the hitherto laborious and time-consuming practice to a simple, economical, but highly sensitive technique.

The PALLADIUM-BARRIER LEAK DETECTOR, illustrated, is capable of measuring leaks of the order 10⁻⁵ litre micron/sec.

For testing scientific glassware, or insulated surfaces, EDWARDS HIGH FREQUENCY TESTERS are familiar to most laboratories and workshops as reliable and robust units.

BRANCHES: GLASGOW TORONTO & MILAN

AGENTS THROUGHOUT THE WORLD

For better vacuum service ...

EDWARDS HIGH VACUUM LTD

MANOR ROYAL . CRAWLEY . SUSSEX

CRAWLEY 1500 (10 LINES

EDCOHIVAC CRAWLE

When you want to send anything - anywhere

ABC GOODS TRANSPORT GUIDE

will tell you how

Transport managers, despatch managers, and consignors in all industries will find this new edition of the ABC GOODS TRANSPORT GUIDE—the largest ever—an invaluable aid to their work. With its help they can find the nearest and quickest means of despatching goods of all kinds.

Long distance road transport operators—independent and British road services—local carriers, railway district offices, wharfingers, warehouse keepers, canals and coastwise shipping, and air freight services, are all listed to help YOU send YOUR goods to any part of the country.

Order your copies of the two 1956 issues . . . NOW. And, to make sure you are constantly up to date with alterations in this ever-changing industry, why not enter a standing order for all issues as published? We'll invoice you annually in advance.

ALL THE UP-TO-DATE INFORMATION YOU NEED FOR 7s, 0d. A YEAR

POST THIS ORDER FORM TO-DAY

Published in half-yearly issues. January-June & July-December Annual Subscription 7s. 0d.

Please enter my order for the 1956 issues of the ABC GOODS TRANSPORT GUIDE (Jan.-June/July-Dec.) for which I enclose remittance for 7s. Od.

★ Thereafter please continue my subscription until further notice and invoice me annually in advance.

Please Print. * Del

* Delete if not applicable

NAME

ADDRESS

DATE

POST TO ABC GOODS TRANSPORT
GUIDE, ILIFFE & SONS LTD.,
DORSET HOUSE, STAMFORD ST.,
LONDON, S.E.1.

V .. Uz.



RADIO RECEIVER CHASSIS

Built to the highest specifications these chassis offer the finest value to the enthusiast. Supplied with set of selected knobs. Socket panels for aerial, earth, speaker, pick-up and gram motor. 200/250 v. 50 cycles only.

15in. long x8in. overall depth. x 7in. high. (approx.).



CABINETS

The magnificent Bureau type Cabinet illustrated is in specially selected walnut veneered exterior with light Sycamore interior with matching Rexine lining. Two full-sized compartments.

34in. x 17in. x 33in. £17/0/0

Other high-quality cabinets are available at prices ranging from 10 Gns.

Packing and carriage 25/-

TYPE A 5 VALVES

TYPE A: 5 valves 3 wavebands Superhet with full negative feedback and A.V.C. Full range tone control. 10 Gns.

Packing and carriage 12/6.

TYPE B 7 VALVES

TYPE B: 7 valves 3 wavebands Superhet with specially designed push-pull output stage.

£15/14/6
Packing and carriage 12/6

DISC PLAYER

Specially designed for the amateur builder, these Disc Players consist of the latest 3-speed Automatic Record Changers, complete with crystal turnover pick-up head for long-playing and standard records, mounted on Sycamore lined base. Supplied complete with fitted Mains lead and screened pick-up lead, ready for connecting up. Price £11/5/0



Packing and carriage 12 6.

SPECIALLY RECOMMENDED *

SPECIAL F.M. TUNER



A completely self-contained unit transforms an old A.M. set into a modern F.M. receiver. Circuit contains six valves; Grounded grid RF stage followed by additive mixer using a FCC85 Twin Triode valve combine these two functions in a completely sealed permeability tuned unit. Two I.F. stages give maximum gain

valve combine these two functions in a completely sealed permeability tuned unit. Two I.F. stages give maximum gain followed by EBGI double diode as ratio detector. Frequency coverage of 85 to 101 megacycles allows adequate overlap at each end of the band and covers all existing and proposed V.H.F. transmissions in the U.K.

Cat. No. FMT/A
Complete Unit in
Magic-eye tuning,
long x6in. overall depth x 7in.
high (approx.)

Cat. No. FMT/B
Chassis only excluding magic-eye
Unboxed, Il\frac{1}{2}in. long x 5\frac{2}{2} in.
overall depth x \(\frac{1}{2} \) \(\fr

Packing and carriage 12/6.

AUTOMATIC RECORD CHANGERS

A.C. Mains £13 0 0
Cat. No. RC/C—GARRARD RC/80, 3-speed, automatic
AC/DC, Universal £26 10 0

Packing and carriage 12.6.

A.M./F.M. CHASSIS

A nine-valve A.M./F.M. chassis with 4 wavebands (long, medium, short and F.M.), push-pull output stage and magic eye for precision tuning. Specially designed, with permeability-tuned F.M. circuit and a very high degree of I.F. amplification for fringe-area reception, it offers the finest quality regardless of price. Automatic volume control and a special wide-range tone control. Push-pull output stage and compensated network for electrostatic treble speaker, with an output of water and the widest possible audible frequency range. Special large 10in, high flux-density F.M. Speaker with hyperbolic cone plus matched high-tone electrostatic Speaker. Co-axial socket for dipole aerial. A.C. 50 cycles only. Provision for external speaker. Packing and Carriage 15/-.

TAPE RECORDER

In a superbly fitted Moroccan grained carrying case, this instrument is the very finest of its class, regardless of price.

Latest type TRUVOX twin-speed Tapedeck. Input for radio, gram, and microphone. Built-in selected elliptical Speaker of the very finest quality. Recording (with recording level indicator) or Play-back. 200-250 volts, 50 cycles, A.C. Mains only. Supplied complete with selected Microphone and Recording Tape. 42 Gns.

* SPECIALLY RECOMMENDED *

5-valve Superhet, 2 wavebands (medium and long), A.C./D.C. 200-250 volts. Output 4 watts. Controls—tuning, on/off volume, wave change. Developed to meet the demand for an inexpensive instrument with no sacrifice in the quality of its reproduction and output. 8 Gns. 12in. long x 8½in. overall depth x 8ins. high (approx.).

Packing and carriage for all chassis 12/6.

TAPE DECKS

TRUVOX 2-speed, twin track, Tape Deck of the tatest type, with push-button controls.

Packing and carriage 10/-.

Tape Recorder, Amplifier only-Built to the highest standards magic eye for indicating recording level. 12 Gns.

Packing and carriage 12/6.

Domestic DIRECT SALES LTD.

LOUDSPEAKERS

Packing and carriage 31-.

ALL FULLY GUARANTEED GENEROUS HIRE PURCHASE TERMS

All correspondence and remittances to:

36 SOUTHAMPTON STREET, STRAND, LONDON, W.C.2

Personal callers only at 90 JUDD STREET, LONDON, W.C.I Telephone enquiries: TERminus 9876



DEMORRED MANUAL

MANUAL

Giving equivalents of British and American Service and Cross Reference of Commercial Types with an Appendix of B.V.A. Equivalents and Comprehensive Price List. We have still some Valves left at very old Budget Rates (331%) which are actually soid at the old price. (1951 rate.)

PIFCO មិច្ចិច្ចិត្ត 000

29/6 New price 32/6. Post 1/6.



Chassis Cutters with Keys

The easies and quickest way of entiting holes in sheet metal. The enterionsists of three parts: a die, a punch and an allen screw. The operation is quite simple. Prices incl. key fin., 12/4; in., 12/4; iin., 13/4; iin., 13/4; iin., 13/4; iin., 13/5; each; ilin. and iin., 16/5; each; ilin. and iin., 18/5; each; ilin. and iin.

UNIQUE SERVICE



SERVICE SHEETS The one you require enclosed if available in a dozen assorted 10/6 SALE

shop solled

METERS

Ferranti Universal E.I.C. Universal Taylor 110B U.S.A. Triplet A VO 40

9 "TUBE CRT 516 magnetic 4v. heater 4/5 k V. Octal base £6 £5 £9 £9 £16

RADIO

TELETRON BAND III CONVERTER COIL SET for use with TRF and super-het Band I receivers. Uses 2 Z719. Circuit, wiring 2 Z719. diagram, alignments each set

- 246 HIGH ST. HARLESDEN HA

15/- Post FREE





) Self - Powered **ELECTRO**

Cuts lin. wood, also metal and plastic. Complete with 4 blades and plan converting to saw lig.

10/- Deposit, 5 m'thly of 10/6 or 56/- cash. Post 1/-.



BARGAIN



COMMERCIAL T/V

CONVERTER

NOW READY

FOR MIDLANDS

BAND III CONVERTER

The most simple of all conversions with station selection by Designed to switch control. simplify conversion of Band 1. a/c. T.V. receivers for new commercial programmes without internal alteration. Just connect converter externally, switch on and select programme. Finished in silver grey. Complete £7/10/-.

Post 2/6.

SENIOR ELECTRONIC ENGINEER

required by The Research Department

SHORT BROTHERS AND HARLAND LIMITED

for work on

AUTOMATIC CONTROLS. GUIDED MISSILES, FLIGHT SIMULATORS

and kindred projects.

QUALIFICATIONS: University Degree, Capacity to control a development team.

EXPERIENCE: Several years of one of the following:

Radio or Radar circuits equipment; Analogue Computing devices and Servo-mechanisms.

The appointment is permanent and pensionable. The organisation is expanding and has new laboratories.

Salaries and prospects are good.

Housing and removal assistance. Apply with full details including required salary to:-

Staff Appointments Officer, P.O. Box 241, Belfast, quoting S.A.104.



Radio Manufacturers in N. London require Electronic Engineers and a Qualified Physicist for original work in connection with Semi-conductor materials, circuitry, etc. (including transistors) and for development of wide range of Electronic devices.

- (a) Applicants for the Engineering posts should have (for senior appointments) technical training to degree standard with experience in research or development work of this kind.
- or (b) Sound education and technical training to standard of City and Guilds full Technological Certificate or equivalent.

In both cases consideration will be given to applicants who, whilst not possessing the above qualifications, can show to the company's satisfaction that they have equivalent knowledge and the ability successfully to pursue the projects contemplated. This concession applies mainly to those in the older age groups who have correspondingly greater practical experience.

Applicants should give full details of education, technical training, experience, age and salary required to Box 7437.



GOOD STOCKS — GOOD SERVICE — GOOD VALUE

(Radio and Electrical Bargains)



WAVEMETER Type WI310

Continuous coverage of 155-230 Mc/s. Complete with valves, chart and test prods. Input 230 v. 50 cycles. In original crates.

As NEW £3.19.6 Crg. 8/6. Loose stored 45/- Crg. 6/6.

RT 40/APNIX U.S.A. ALTIMETER

with 14 valves. 3-12SJ7, 4-12SH7, 2-12H6, 1-VR150, 2-VT121, 2-9004. Plus magnetic sounder, relays, precision resistors etc., etc., with 12 volt dynamotor 59/6, less dynamotor 39/6. In original cartons. Loose stored 29/6.



GERMANIUM DIODES.

B.T.H. 2/-. G.E.C. 1/6.

HEADPHONES

L.R. Armature headphones, very sensitive, 10/6.

MATCHING TRANSFORMER

For low resistance headphones, 1/9.

TRANSMITTER-RECEIVER RT-34/APS-13, 17 valves,



including 5-6J6 I-VR105, 9-6AG5, 2-DI. Brand new American equipment in original cartons with instruction manual complete with dynamotor, 79/6.

TIME DELAY SWITCH

24 volt relay operated, approximately 30 seconds delay, press button set; beautifully made, 5/11, post free.

U.S. DINGHY TRANSMITTERS

Self-contained hand generator supplies power to the 2-valve transmitter. Operates on 600 metres. Complete with valves 12A6, 12SC7. Neon indicator, test bulb, copper aerial with winding attachment, straps, etc., also full instructions for use. Type D as new 30/-. Type E 20/-.

CONTACTOR TIME SWITCHES

In soundproof cases. Clockwork movement. 2 impulses per second. 8/6.

U.S.A. INDICATOR UNIT Type BC929A

Complete with C/R tube 3 BPI, shield and holder. 7 valves. (2) 6H6GT. (1) 6X5GT. (1) 2X2. (1) 6G6. (2) 6SN7GT. IN ORIGINAL CARTONS.



Loose stored 47/6.



POCKET VOLTMETER M.C.

2 ranges. 0-250 v. and 0-15 v. D.C. press button. At 12/6 each.

MIDGET NEONS

75 v. striking. Complete with resistance and mounting bracket, 1/3.



PLUG AND SOCKET

American Miniature 6-way plug and socket, black crackle finish, 3/9.

HAND GENERATORS

(American) Generates 28 V. .175 AMPS. and 300 V. .040 AMPS., 12/6.

RELAYS

(American manufacture) I break I change-over I,000 ohm coil. Complete with mounting bracket, 4/6.



CRYSTAL SET KIT

Comprising variable condenser with pointer tuning knob, 3 air cored coils for home and foreign stations, by-pass condenser, germanium diode, connecting wire, crocodile clips and wiring diagram. Nice present for a boy, 10/6. Set ready wired on base plate (no case), 12/6. Complete with headphones, 22/6.



MOVING COIL MICROPHONE

By famous maker, brand new in original cartons. A high-grade microphone combining excellent close speaking performance with low background pick-up. Attractively styled and finished in black and chromium.

List £7,7/-. Our price £3/19/6.

DINGHY AERIALS

100 yards woven copper wire on free running reels. Complete with winding handle and locking mechanism, 5/-.



KELVIN RATIOMETER

Mirror backed. Type MN. HG-ABS KB 630/01 8in. scale. Approximately 6 microamperes £5/19/6.

TRANSFORMERS

E.M.l. Pick-up matching transformers (potted) for low resistance pick-ups. Large: 3in. dia. x $2\frac{1}{2}$ in. deep, 4/6. Small: 2in. dia. x $2\frac{1}{2}$ in. deep, 3/9. American B.C. 28 volt bulb and holder, 1/3.



U.S.A. DYNAMOTOR ROTARY TRANSFORMER. D.C. Input 12 volts. D.C. Output 285 volts .075 amps. Unused 30/-.

WANTED: Communication Receivers, Television Receivers, Tape Recorders, Test Equipment, Valves, etc.

Open daily 10.30 a.m. to 4.30 p.m. Thursdays 1 p.m. Carriage extra on all items unless quoted.

BARGAINS FOR CALLERS-Receivers, amplifiers, power packs, meters, etc.

The RADIO EXCHANGE Co.

9 NEWPORT PLACE

LEICESTER SQUARE

LONDON, W.C.2

Tel. GER 2613

DRAUGHTSMAN

A vacancy exists for a Senior Draughtsman with experience in electronic industry. Excellent opportunity for qualified man to widen experience and increase his potential with well known progressive organisation.

Near City centre and all amenities. On well served transport routes.

APPLY:

MARCONI INSTRUMENTS LIMITED LONGACRES, HATFIELD RD., ST. ALBANS

ELECTRONIC DEVELOPMENT ENGINEERS DESIGNERS & TECHNICAL ASSISTANTS

An opportunity is presented for qualified men to join engineering team of a well established and expanding organisation in Hertfordshire. The divisions and products listed will demonstrate the range of interest and applications from which Engineers can gain further experience and increase their potential.

TELECOMMUNICATIONS

FREQUENCY MEASUREMENT
VOLTAGE AND POWER MEASUREMENT
DISTORTION MEASUREMENT TRANSMISSION MEASUREMENT
SIGNAL GENERATORS AND ACCESSORIES
BRIDGES AND Q METERS
TELEVISION AND RADAR TEST EQUIPMENT

X-RAY AND ELECTRO-MEDICAL

DIAGNOSTIC X-RAY EQUIPMENT
THERAPEUTIC X-RAY EQUIPMENT
SURGICAL DIATHERMIES
PURE TONE AUDIOMETERS
MULTI CHANNEL ENCEPHALOGRAPHS

INDUSTRIAL EQUIPMENT

PH MEASUREMENT MOISTURE MEASUREMENT

HOUSING ASSISTANCE CAN BE CONSIDERED

The Laboratories are pleasantly situated near City centre and all amenities and within easy reach of London.

The facilities of Marconi College may be available to suitable applicants.

APPLY:-

MARCONI INSTRUMENTS LIMITED LONGACRES, HATFIELD ROAD, ST. ALBANS.

SIR W. G. ARMSTRONG WHITWORTH AIRCRAFT LIMITED ARMAMENTS DIVISION

Electrical and Electronic Engineers for Work on Guided Missiles

(1) Electronic and Electrical Engineers

Some graduates with one or two years' experience are required to form development and design teams to undertake work covering a wide field in communication systems, electronic instrumentation and the overall electrical design of guided missiles. The essential qualifications required are an Engineering degree or its equivalent and preferably some practical experience.

(2) Technical Assistants A number of vacancies exist for men with H.N.C. or equivalent and radio development or maintenance or similar experience to undertake interesting work of a practical nature. Opportunity is given to technical assistants to move on to the more advanced work in due course.

(3) Draughtsmen
A number of draughtsmen are required for the following Electronic Group Design branches:-

(i) Missiles Electrical Systems.
(ii) Test Gear.

(iii) Communications, e.g., Telemetry Systems. (iv) Precision (Instrument type) Mechanisms.

NOTE:—
The Armstrong Whitworth Electronics Group covers an extremely wide field in Communications, Electronic Instrumentation and Electronic Engineering and offers unique opportunities to the right type of man, particularly in view of continual expansion of staff and facilities. In all cases Service or Government Research experience in either Radar or Radio or

apprentice training is an advantage.

Assistance to housing suitable applicants for the more senior positions will be given if required. An attractive superannuation scheme is operated by the firm and applicants for all the above positions are eligible.

APPLY TO THE PERSONNEL MANAGER, ARMAMENTS DIVISION. SIR W. G. ARMSTRONG WHITWORTH AIRCRAFT LTD., BAGINTON, Nr. COVENTRY.

VACANCIES FOR SKILLED CRAFTSMEN IN GOVERN-MENT SERVICE AT CHELTENHAM

Experienced in one or more of the following:-

- 1. Maintenance of radio communication receivers.
- 2. Sub-assembly lay-out, wiring and testing of radio type chassis.
- Cabling, wiring and adjust-ment of telephone type equipment.
- 4. Maintenance of teleprinters or cypher machines and associated telegraph equipment.

5. Fault finding in, and maintenance of, electronic apparatus. BASIC PAY: £7/18/10 plus up to £2/10/- merit pay, assessed at interview and based on ability and experience.

Opportunities for permanent and

pensionable posts.
5-day week—good working conditions-single accommodation available.

Apply to: Personnel Officer, G.C.H.Q. (FOREIGN OFFICE), 53, Clarence Street, Cheltenham.



RADIOGRAM 602/3D

HIGH FIDELITY WITH MANY OUTSTANDING FEATURES

This instrument combines the Metz 308/3D chassis with a fully automatic three-speed record changer housed in a cabinet of superlative elegance and quality, at home equally in either contemporary or

at home equally in either contemporary or period setting.

As a piece of furniture this radiogram is quite outstanding with its soft satin polished figured walnut and quiet gilt fittings. The cabinet is designed to open from the front so that the top may be utilized, and since the total depth is less than eighteen inches, there is no difficulty in accommodating it in the limited space available in many modern rooms. There is storage space for up to a hundred ten or twelve inch records or two hundred seven-inch records in the compartments in the bottom of the cabinet either side of the speaker housing.

speaker housing.

Another important and unusual feature is that the four matched speakers are housed in a compartment entirely insulated from the main instrument which gives reproduction completely free from cabinet resonances as well as preventing the possibility of acoustical feed back.

The three-speed record changer may be manually operated at will. Plays up to ten mixed records of any size for playing old 78's, new 78's, or L.P.s.

The frequency response of the crystal pick-up is flat = 3db from 50 to 12,000 c.p.s. It is fitted with twin sapphire styli.

The principal features of the radio circuit are: 6 watt pentode output using B.V.A. valves; built-in rotating ferrite aerial and built-in wide band dipole. Extension speaker sockets; Duplex tuning giving separate control on VHF and AM wavelengths; Magic eye tuning indicator; visual indication of all control settings. Pilot light which gives indication of set being switched on while closed; automatic volume control, negative feed back and three stage interference limitation. Band width control key giving greater selectivity on AM wavelengths and unusually high quality AM reproduction where this is possible in favourable conditions. where this is possible in favourable conditions.







Met TABLE MODEL 308/3D FAULTLESS SOUND REPRODUCTION

A modern VHF/AM domestic receiver housed in a beautiful, figured, walnut finish cabinet incorporat-ing all the most modern techniques in radio design, ing all the most modern techniques in radio design, three-dimensional stereophonic sound and, UNIQUE IN THIS COUNTRY, pre-set pushbutton tone controls for serious music, jazz and speech which operate independently of, and in conjunction with, the continuously variable bass and treble controls. This enables the receiver to be adjusted separately to the prevailing listening conditions as well as to the programme material, a degree of control normally available only in the most expensive hi-fidelity amplifiers. In addition this receiver has a substantially flat frequency response from 50 to 15,000 cycles which, allied to the three dimensional-multiple speaker system, gives genuine high fidelity on V.H.F. reception, tape and record reproduction.

A.M. reception on three wavebands is also well above average since there is a band-width control key cutting out most extraneous whistles etc., and yet allows high quality A.M. reception where this is possible.

Other features are 6 watt pentode output (Standard B.V.A. valves); built-in rotating ferrite aerial and built-in wide band dipole; built-in diode connection for tape recorders,; pick-up and extension speaker sockets; Duplex tuning giving separate control on VHF and AM wavelengths; visual indication of all controls and magic eye; automatic volume control, negative feed back and three-stage interference limitation.

Literature on the full range of METZ Radio instruments sent on request.

L.P.R. LTD., 28, CURZON STREET, LONDON, W.1.

Telephone: GROsvenor 7177

THE WEST COUNTRY

offers exceptional opportunities to

ENGINEERS

for research and development in a challenging new RADAR field associated with GUIDED MISSILES.

The vacancies are in an expanding project offering good prospects for the right men. Working conditions are ideal, the laboratories being housed in a new building designed for the purpose, close to the attractive West Country City of WELLS.

SENIOR, INTERMEDIATE and JUNIOR STAFF are required, experienced in RADAR technology, missile guidance and/or system analysis.

Practical experience will count as much as academic qualifications.

Please apply with full details of past experience

PERSONNEL OFFICER,
E.M.I. ENGINEERING DEVELOPMENT
LIMITED (Wells Division),
Penleigh Works, WELLS, Somerset.

SMITHS AIRCRAFT INSTRUMENTS LIMITED, BISHOP'S CLEEVE, Nr. CHELTENHAM, GLOS.,

have vacancies in their Guided Weapons Research Laboratories for Engineers for work on the Design and Development and short-order Production Engineering of:

- (i) Electronic Control and Navigation Systems.
- (ii) Precision electromechanical components including gyroscopes, pick-offs, accelerometers and small motors.
- (iii) Hydraulic servomechanisms including the detailed design and development of hydraulic components.
- (iv) Associated Test Equipment.

Qualifications required are either degree in Electrical or Mechanical Engineering or Physics, OR H.N.C. in Electrical or Mechanical Engineering OR equivalent qualification. For the more senior vacancies, considerable experience in one or other of these fields is necessary whilst for other vacancies some such experience is desirable. Salaries will be on a generous scale appropriate to qualifications and experience.

These are progressive positions in a new and expanding organisation situated in a rural area and working conditions in these modern laboratories are ideal. A voluntary contributory Pension Scheme is in operation and canteen, transport and recreational facilities are available.

Write, in first instance, for application form to:

Personnel Manager,

Smiths Aircraft Instruments Ltd., Bishop's Cleeve, Nr. Cheltenham, Glos. Quoting Ref. GW/10.

BNGINBBRS

wishing to reside in an attractive area of

SOUTH-WEST ENGLAND

are invited to apply to

E.M.I. ENGINEERING DEVELOPMENT LIMITED (WELLS DIVISION), SOMERSET.

for vacancies in the field of ANALOGUE COMPUTATION

Candidates should be experienced in the mechanical and/or electronic approach to the problems involved or possess a degree in Mechanical Engineering, together with an interest in the development of light mechanisms.

Applications are invited for SENIOR and JUNIOR appointments which offer an exceptional opportunity for original thought and excellent prospects of advancement.

Apply with details of qualifications and experience quoting ref. WE/2, to

PERSONNEL OFFICER,
Penleigh Works, WELLS, Somerset.

The Mullard Radio Valve Co. Ltd.,

has a number of vacancies for TECHNICAL ASSISTANTS

in the following Divisions at its Mitcham Factory:'

Cathode Ray Tube Division.
Valve Making Division.
Semi-Conductor Division.
Valve Applications and Measurements Division.
Gas Discharge Valve and Photo Electric Cell Division

In each field of work vacancies exist in the Production, Development and Technical Departments.

Applications are invited from persons holding the General Certificate of Education at Ordinary level in science subjects and at Advanced level, and others who possess either the Ordinary or Higher National Certificate in Electrical Engineering.

The posts give an opportunity for further training in the electronics field and there are facilities for further study leading to higher qualifications. There are, in addition, considerable opportunities for promotion in varying and expanding fields of electronic work.

Commencing salaries will be according to age, experience and qualifications and can be considered as progressive. There is a Company Pension Scheme and Long Service Holiday Plan.

Applications in writing, which will be treated with the strictest confidence, should be addressed to The Personnel Officer, The Mullard Radio Valve Co. Ltd., New Road, Mitcham Junction, Surrey, quoting reference JFG/TECH/GEN.

MAINS TRANSFORMERS

Primary, 200-250 v. P. & P. 2/-, 300-0-300, 100 mA. 6 v. 3 amp., 5 v. 2 amp., 22/6.

Semi-shrouded drop-through 380-0-380 v., 120 mA., 6.3 v. 4 amp., 5 v. 2.5 amp., 22/6.

Drop thro' 350-0-350 v. 70 2.5 amp., 5 v. 2 amp., 14/6. 70 mA. 6 v.

Chassis mounting or drop-thro'. Pri. 110-150 v. Sec. 350-0-350, 250 mA., 6.3 v. 7 amp., 6.3 v. 0.5 amp., 5 v. C.T., 0.5 amp. 4 v. 4 amp. P. & P. 3/6. 32/6.

Chassis mounted and fully shrouded, 80 mA., 6 v. 3 amp., 5 v. 2 amp., 14/6. Drop thro' 270-0-270 60 mA., 6 v. 3 amp., 11/6. 250 v. 350 m. 2 a., 19/6. mA., 6.3 v. 4 a., twice 2 v.

Auto-trans, Out, ut 200/250 H.T. 500 v. 250 mA., 6 v. 4 a., twice, 2 v. 2 a., 19/6.

Auto-trans. Input 200/250, H.T. 350 v. 350 mA. Separate L.T. 6.3 v. 7 a., 6.3 v. 1½ amp., 5 v. 3 amp., 25/-. P. & P. 3/-.

Mains Transformer, fully impregnated. Input 210, 220, 230, 240. Sec. 350-0-350 100 mA. with separate heater transformer. Pri. 210, 220, 230, 240. Sec. 63. v. 2 amp., 6.3 v. 3 amp., 4 v. 6 amp. and 5 v. 2 amp., 30/-. P. & P. 6/-. 350-0-350 75 mA. 6.3 v. 3 a. tap 4 v. 6.3 v. 1 a., 13/6.

500-0-500 125 mA. 4 v. C.T. 4 a., 4 v. C.T. 4 a., 4 v. C.T. 4 a., 4 v. C.T. 2.5 a., 27/6.

500-0-500 250 mA. 4 v. C.T. 4 a., 4 v. C.T. 5 a., 4 v. C.T. 4 a., 39/6.

6in. M.E. Speaker. 1,000 ohm field,

R. & T.V. energised 61 in. speaker with O.P. trans, field coil. 175 ohms 9/6. P. & P. 2/6.

R. & A. 61in. M.E. speaker, with O.P. trans. field 440 ohms, 10/6. P. & P. 2/6. wording Controls. Long spindles less switch, 50K, 500K, 1 meg., 2/6 each. P. & P. 3d, each.

Volume Controls. Long spindle and switch, \(\frac{1}{2}\), \(\frac{1}{2}\), \(\frac{1}{2}\) and 2 meg., \(\frac{1}{2}\)/- each. \(\frac{1}{2}\) and 1 meg., \(\frac{1}{2}\)/- ong spindle double pole switch, miniature, \(\frac{1}{2}\)/-. \(\frac{1}{2}\). \(\frac{1}{2}\). \(\frac{1}{2}\). \(\frac{1}{2}\).

Trimmers, 5-40 pf., 5d. 10-110, 10-250, 10-450 pf., 10d.

Twin-Gang .0005 Tuning Condenser, 5/-. With trimmers, 7/6.

Twin-Gang .0005, with feet, size 32 × 3× 12 ln., 6/6.

3-gang .0005, with feet, size 42 × 3 × 11 in., 7/5.

T.V. Colls, moulded former, iron-cored wound for re-winding purposes only. Alican 118-X lin. 119-each, 2 tron-core All-can 28-X lin. 116 each. The above coil formers are suitable for tha "Wireless World" F.M. tuner.

Used Metal Rectifier, 250 v. 150 mA., 6/6. Metal Rectifier, 230 v. 45 mA., 6/-. Metal Rectifier, RM2 125 v. 100 mA.

OUTFUT TRANSFORMERS. Standard type 5,000 ohms imp., 4/9; 42-1 with oxtra feed-back windiness, 4/3. Miniature 42-1, 3/3. Multi-ratio 3,000, 7,000 and 14,000, 5/8. 10-watt pushpull, 676 matching, 7/-. 90-1 3 ohm speech coll. 6/6.

SIGNAL GENERATOR



Coverage 120 Kc/s-84 Mc/s. A.C. Mains £4-19-6

or 34/- deposit, 3 pyts. of 25/-. P. & P. 4/- Extra

SPECIAL OFFER, VERY LIMITED QUANTITY

RADIOGRAM CHASSIS

3 wave band, coverage short wave 16-50m, medium wave 187-550m, long wave 900-2,000m, 4 controls, volume control on-off, tone control, tuning and wave change with gram position. Valve line up X79, W727, two DH77's, two EL41's and E230. Output 7 watts. Size of chasts 16in, x7in, x24in. Size of scale 21in, x4in, Oversil height including back plate 7\frac{3}{2}in. BRAND NEW. Fully guaranteed, P. & P. 7/6. £9/19/6.

T.V. CONVERTER

For the new commercial stations, complete with 2 valves. Frequency can be set to any channel within the 184-199 Mc/s band. I.F. will work into any existing T.V. receiver between 42-68 Mc/s. Input arranged for 80 ohm leeder, EF80 as Re maplifier, ECCSI as local oscillator and mixer. The gain of the first stage, R.F. amplifier 10DB. Required power supply of 200 D.C. at 25 mA., 6.3 v. A.O. at 0.6 amp. Input filter ensuring freedom from unwanted signals. Simple adjustments only, no instruments required for trimming. Will work into T.R.F or superbet, Band Switch, and wire wound gain control. Fully sereened in black crackie finished case, size 51m. long, 31m. wide, max. overall height 44m. £21/18,6. P. at 7.26. As above, complete with built-in power supply A.C. mains 200/250 v. £4/2/6. Post & Packing 2/6. R.F.E.H.T. OSCILLATOR COIL. 6-9 KV with EY51 rectifier winding, and circuit diagram. 12/6. As above but complete with 6V6, EY51 and associated resistors and condensers. Circuit diagram. 37/6. 37/6.

37/6.

PLASTIC (ABINET, as illustrated, 11½in. × 6½in. × 5½in., in Walnut and Cream, also in pollabed Walnut complete with T.R.F. chassis, 2 waveband scale, station names, new wave-band, back-plate, drum, pointer, apring, drive spindle, 3 knobs and back, 22/6. F. & F. 3/6. AS ABOVE, with superhet chassis, 22/3. F. & F. 3/6. Either of the above items complete with 5in. F.M. speaker and O.F. transformer, 17/6 extra. Used metal rectifier, 230 v. 50 mA., 3/6; gang with trimmers, 6/6; M. and L.T.R.F. colls, 5/4; 3 obsolete ex-Govt. valves, 3 v. colls and directle, 4/6; heater, trans., 6/-; volume control with switch, 3/6; wave-change switch, 2/-, 32 x/2 mid., 4/-; blas condenser, 1/-; realstor kit, 2/-; condenser kit, 4/-.



Used A.C. mains 200/250 volts, 4 valve plus metal rectifier, medium wave superhet in pollshed walnut cabinet, size 14×94×74in., complete with valves 6K8, 6K7, 6Q7, and 6F6. 64 P.M. speaker. Fully guaranteed. P. & P. 7/6. 23/15/.
P.M. SPEAKERS. 64in. closed field, 12/6. Sin. closed field, 20/6. 10in. closed field, 25/-. 34in., 16/6. 12in. closed field 25/-. P. & P. on each 2/-.
EXTENSION SPEAKER in pollshed wainut, complete with 8in. P.M. P. & P. 3/-. 24/6.

B.S.R. MONARCH three speed automatic changer, current model. Brand new. Will take 7in., 10in. or 12in. records mixed. Turnover crystal head. A.C. Mains 200/250. Pre-Budget Price while stocks last. £7715/- P. & P. 3/-.

1,200ft. High Impedance Recording Tape on aluminium spool. 12/6 post paid.
Radiogram Chassis, 5 valve A.C./D.C. 3 wave-band superhet 196/255 v. 19-49, 200-550 and
1,000-2,000 metres. I.F. 470 Kc. size of chassis 13.x 64 x24in. size of scale 74 x34in. Valve
line-up 10Cl, 10F9, 10LD11, U404 and 10P14. Twin mains filter input, 2 dial lights and 8in.
P.M. £8/1776. P. & P. & 10. P.M.

SPECIAL OFFER. CCIAL OFFER. Sin, P.M. speakers, removed from chassis, tully guaranteed. All by nous manufacturers. P. & P. 1/6. 12/6.

CONSTRUCTOR'S PARCEL, medium and long wave A.C. mains 230/250 2-valve plus metal rectifier, comprising chassis $10 \nmid \times 4 \nmid \times 1 \nmid \ln n$. 2 wave-hand scale, toning condenser, wave change switch, volume control, heater trans., metal rectifier, 2 valves and vholders, smoothing and bias condensers, resistors and small condensers, and medium and iong wave coil, litz wound, 22/6, P. a. P. 2/6 extra. Circuit and point-to-point, 1/3.

CONSTRUCTOR'S PARCEL, comprising chassis 12/ x \u2228 x 2/\u2228 x 2/\u2228 \u2228 \u2228 x 2/\u2228 \u2228 x 2/\u2228 \u2228 x 2/\u2228 \u2228 \u2228 x 2/\u2228 \u2228 x 2/\u2228 \u2228 x 2/\u2228 \u2228 x 2/\u2228 \u2228 \u2228 \u2228 x 2/\u2228 \u2228 \u P. & P. 3/6.



40 - WATT FLUORESCENT KIT,

A.C. mains 230/240. Comprising choke, power-factor condenser, 2 tube holders, starter and starter

20-WATT A.C. or D.C. 200/250 v. FLUORESCENT KIT comprising trough in white stove enamel finish, two tube holders, starter and holder and parreter. Post and packing 1/6. 12/6. CR100 Coll packs in first-class condition less oscillator section, complete with 4-gang tung condenser, 19/6. P. & P. 3/6. CR103 468 for LFs. types 3, 4 and 5 and F.B.O., new condition, 7/6 each. 465 Kc. Xtal for CR103 468 for LFs. types 3, 4 and 5 and F.B.O., new condition, 7/6 each.

ing condenser for CR100, 9/6.

POLISHING ATTACHMENT for electric drills. Quarter inch spindle, chromium plated 5in brush. 3 pollshing cloths and one sheepskin mop mounted on a 3in. rubber cap. Post and pkg. 1/6, 12/8. Spare sheepskin mops, 2/6 each.
POTATO AND VECETABLE PELLER. By famous manulacturer. To suit models A200 and A700. Capacity 4/ib. complete with water pump. All aluminium construction, while stovenuameled finish. Originally intended for adaptsflon on an electric food-mixer, can be easily converted for band operation. 39/6. F. & F. 3/-.

STANDARD WAVE-CHANGE SWITCHES. 4-pole 3-way, 1/9; 5-pole, 3-way, 1/9; 3-pole, 3-way, 1/9; 9-pole 3-way, 3/6; Miniature type, long spindle, 3-pole 4-way 4-pole 3-way and 4-pole 2-way, 2/6 each. 2-pole 11-way, twin-wafer, 5/-; 1-pole 12-way single wafer, 5/-. P. & P. 3d.

R. AND T.V. COMPONENTS (ACTON) LTD. 23 HIGH STREET, ACTON, LONDON, W.3

GOODS NOT DESPATCHED WHERE CUSTOMS DECLARATION IS APPLICABLE Terms of Business: Cash with order. Despatch of goods within 3 days from receipt of order. Where post and packing charge is not stated please add 1/6 up to 10/-, 2/- up to £1, and 2/6 up to £2. All enquiries S.A.E., lists 5d. each.

Mains Droppers. 0.3 amps., 460 ohms tapped 280 and 410, 1/6; 0.2 amp. 717 ohms, trapped at 100 ohms, vitreous, 1/6; 0.3 amps. 950 ohms, tapped 700 and 825, 2/6; 0.2 amp., 1,000 ohms, vitreous, tapped, 2/6; vitreous, 0.3 amp., 700 tapped 680, 640, 600, 3/6. P. & P. on each 3d.

T.V. Width Controls, 3/8.

PERSONAL SHOPPERS ONLY. 9in. Enlarger, 17/6; 12in., 27/6. Germanium Crystal Diode, 1/6, post paid. Used 9in. Tube with ion burn, 17/6. Post paid.

paid. Used 9in. Tube with ion burn, 17/8. Post paid.
Line O.P. Transformer in aluminium can mounted in rubber, 12/8.
Line and E.H.T. Transformer, 14 Kv., using ferrocart core, complete with line and watch control, and corona shields U37 reculier winding, 35/s.
Line and E.H.T. Transformer, 9 Kv., using ferrocart core, complete with build and all characteristic core, complete with build and all characteristic core, complete with build and all characteristic core, with the control. Mounted to the core of the

P. & P. 31.

Valve Holders, moulded octai Mazda
and loctal, 7d. each. Paxolin, octal
Mazda and loctal, 4d. each. Moulded
BTG, B8A and B9A, 7d. each. BTG
moulded and B9A with screening can, 1/6 each.

32 mfd. 350 wkg	2/-
16 x 24, 350 wkg	41-
4 mfd., 200 wkg	1/3
16 × 8 m/d., 500 wkg	4/6
16 × 16 mfd , 500 wkg	5/9
16 × 16 mfd., 450 wkg	3/9
32 × 32 mfd., 350 wkg	4/-
25 mfd., 25 wkg	11d.
250 mfd., 12 v. wkg	1/-
16 mfd., 500 wkg., wire ends	3/3
8 mfd., 500 v. wkg., wire ends	2/6
8 mfd., 350 v. wkg., tag ends	1/6
50 mfd., 25 v. wkg. ,wire ends	1/9
100 mfd., 350 wkg	4/-
100 mfd., 450 v. wkg., 280 mA.,	_
A.C. ripple	3/11
150 mfd., 350 v. wkg., 230 mA.,	9122
A.C. ripple	4/6
200 mfd., 275 wkg.	7/6
16 × 16 mfd., 350 wkg	3/3
50 mfd., 180 wkg	1/9
65 mfd., 220 wkg	1/6
8 mfd., 150 wkg	1/6
60 × 100 mfd., 280 wkg	7/6
50 mfd., 12 wkg.	11d.
50 mfd., 50 wkg	1/9
Miniature wire ends moulded, 10	
500 pf., and .001, each 7d,	- 9111
Cartinal 1002, cach you	

Combined 12in, mask and escuteheon in lightly timted Perspex. New aspect edged in brown. Fits on front of cabinet, 12/6. As above for 15in. tube,

Frame Oscillator Blocking Trans., 4/6. Line Osc. Blocking Trans., 4/6.

Line Usc. Blocking Trans., 4/6. CHOKES: 2-20 Hen. 150 mA., 15/-, P. & P. S/-, 6 Hen. 275 mA., 15/-, P. & P. S/-, 100 Hen., 40 mA., 15/-, P. & P. S/-, 250 mA., 10 henry, 10/6; 5 henry 250 mA., 60 ohms. 8/6.

Wide Angle P.M. Focus Units. Vernier adj. state tube. 15/-.
P.M. Focus Unit for Mullard tubes with vernier adjustment. P. & P. 2/-. 15/-. Energised Focus Coil, low resistance mounting bracket, 17/6.

PATTERN GENERATOR



Coverage 40 Mc/s-70 Mc/s.

A.C. Mains £3-19-6 200/250v.

or 29/- deposit, 3 pyts. of £1. P. & P. 4/- Extra

DELIVERY: AGAIN OUICK FOR AVAILABLE



- T/R-50 Mk, III INSTALLATIONS
 are designed for use in a communications network and include
 the following additional features:

 PRE-SET FREQUENCY SELECTION, CRYSTAL
 CONTROLLED (in the Transmitter and Receiver) incorporating a patented FLICK-CONTROL.
- BUILT-IN AUTO-ALARM SYSTEM
- AERIAL MATCHING: 12-600 ohm impedance over the whole frequency range.

ACCESSORIES AND SPARE PARTS—All accessories and equipment spares for 3-5 years operation can be supplied with the equipment (immediate delivery).

We can supply for IMMEDIATE DELIVERY R.C.A. COMMUNICATIONS & BROADGAST TRANSMITTERS (from 250 w. to 5 kw.)

Complete in every detail for immediate operation Use: MARINE · MOBILE · FIXED STATIONS

The performance of these installations is of the highest order and meets the requirements of commercial telecommunication working in all climates and conditions.

Every design feature has been incorporated to ensure: RELIABILITY — ACCESSIBILITY — EASE OF SERVICING.

Brief Specification:-

TRANSMITTER
POWER OUTPUT—50 WATTS.
FREQUENCY RANGE: 1,500 Kc/s. to 12,500 Kc/s.
in 3 bands, V.F.O. or CRYSTAL CONTROL with
choice of five crystal positions.
EMISSIONS: (a) Radiotelephone (voice) with
facilities for full press-to-talk operation.
(b) Radiotelegraph (code) with provision for full
breaking heading. break-in keying.

RECEIVER SUPERHETERODYNE: I.R.F., Mixer, Local Oscillator, 2-I.F.'s, 2nd Detector and 1st Audio, B.F.O., Power Output Stage with built-in Speaker and additional 500-ohm line connections. Note: The R-50 Mark II can be provided with a muting control (full or partial) on special order.

POWER SUPPLIES 12 v. Dynamotor Unit or A.C. Mains Supply Unit (100/130 v. and 200/250 v. 50/60 cycles).

BRITISH SAROZAL LIMITED ELECTRONIC WORKS

I-3 MARYLEBONE PASSAGE - MARGARET STREET - LONDON - W.I Cables: S AROZAL, LONDON Telephone: LANgham 9351 (3 lines) A.I.D. and A.R.B. Approved.

THE BRITISH NATIONAL SCHOOL RADIO

ESTD. 1940 NOW IN OUR FIFTEENTH YEAR AND STILL

NO B.N.R.S. STUDENT HAS EVER FAILED

to pass his examination(s) after completing our appropriate study course.

A New Year Resolution

to make and keep.

"I will take a B.N.R.S. study course and do myself a bit of good."

A.M.Brit.I.R.E. and CITY and GUILDS Radio and Telecommunications Exams., etc., etc.

PRINCIPAL, BRITISH NATIONAL RADIO SCHOOL 2, CANYNGE ROAD, CLIFTON, BRISTOL, B Tel. BRISTOL 34755

Z. & I. AERO SERVICES LTD.

COMMUNICATION RECEIVERS

S-27 HALLICRAFTER Range 27.8-143 mc. in three bands; R.F. Stafe, three I.F. stages, AM/FM Detector, A.F. Amplifier and Output Stage; B.F.O. for C.W. Reception; Power Output 3 watts max. Power supplies 110/ 230 volts.
PRICE, aligned and air tested

CR-150 MARCONI

TEST EQUIPMENT

SLOTTED LINE TS-56/AP. Frequency range 428-700 mc.; input impedance 51 ohms; complete with accessories, in wooden

TF-517F MARCONI SIGNAL GENERATOR. Frequency range 18-58 and 150-300 mc. Output 200 mV. max, fully overhauled and . £35 0

I-222 SIGNAL GENERATOR/FREQUENCY METER. With Crystal Check Points. Frequency Range 8-15 mc, and 150-230 mc. Operated from 115 v. A.C. mains, unused, complete with accessories £13 7

105-SM LAVOIE FREQUENCY METER (TS-127/U). quency range 375-725. Portable battery operated instrum £50 0 0

EVERSHED 4-DECADE SWITCHED RESISTANCE BOXES, range 0-9999 ohms.

Free delivery in London; packing and carriage extra. Please write for further details, Catalogues, etc. to:

Z. & I. AERO SERVICES LTD. 19, Buckingham Street, London, W.C.2

Telephone: TRAfalgar 2371/2

Wireless World Classified Advertisements

Rate 7/- for 2 lines or less and 3/6 for every additional lines or part thereof, average lines 6 words. Bcx Numbers 2 words plus 1/-. (Address replies: Box 0,000 c/o "Wireless World" Dorset House, Stamford St., London, S.E.l.) Taddiscount details available on application. Press Day: March 1956 issue, Thursday, Pebruary 2nd. No responsibility accepted for errors.

WARNING

Readers are warned that Government surplus Readers are warned that Government surplus components and valves which may be offered for sale through our displayed or classified columns carry no manufacturers' guarantee: Many of these items will have been designed for special purposes making them unsuitable for civilian use, or may have deteriorated as a result of the conditions under which they have been stored. We cannot undertake to deal with any complaints reagarding any complaints and any complaints reagarding any complaints reagarding any complaints and any compla any complaints regarding any such items pur-chased.

NEW RECEIVERS AND AMPLIFIERS

C.J.R. ELECTICAL & ELECTRONIC
DEVELOPMENT, Ltd., Bickford Rd., Witton, Birmingham, 6, Tel. East 0822.
SPECIALIZE in the manufacture of High
Fidelity Sound Reproducing equipment, including:

Fidelity Sound Reproducing equipment, including:—
WILLIAMSON Amplifiers, Tone Control Stages with variable Steep Cut Filters, Crossover Units, High Fidelity Portable Tape Recording equipments ideally suitable for replaying the new EMI pre-recorded tapes, Professional Recording Amplifiers. Microphone Mixing Units, etc. Send for details and leaflets.

AM/FM receiver kits, 5 valve with AFF, 88 of M/FM receiver kits, 5 valve with AFF, 88 of M/FM receiver kits, 5 valve with AFF, 88 of M/FM receiver kits, 5 valve with AFF, 88 of M/FM receiver kits, 5 valve with AFF, 80 of M/FM receiver kits, 5

RECEIVERS AND AMPLIFIERS—
SURPLUS AND SECOND-HAND

RECEIVERS AND AMPLIFIERS—
SURPLUS AND SECOND-HAND

X 28 receiver, good condition; £55.—Tel.
Giffnock 4578.

1-valve communication

receiver, in perfect condition, may be seen
Glasgow. £45 or offer.—Box 7811. [5464]

HRO Rx and coils in stock, also AR88.

I BO342R CRIDO. etc.—Requirements please
to R. T. & I. Service 254 Grove Green
London. E.H. Ley 254 Grove Green
London. E.H. Ley 408.

London E.H. Ley 408.

Loudon E.H. Ley 408.

Box 5582.

LOUOSPEAKERS—SURPLUS AND SECOND-HAND OF SECOND-HAND OF SECOND-HAND OF SECOND-HAND OF SECOND-HAND OF SECOND-HAND OF SECOND OF SEC

AS new —WB 12in cambric concentric duplex with special large pp. matching Xfrmr. offers over £16.—8a, High St., Chasetown. Waisall.

NEW TEST EQUIPMENT
TV signal intensity meter (S.I.M.) for aerial checks and installation, etc.; send for full details.—Radio-Alds, Ltd., 29, Market St., Watford. Tel. Watford 5988.

ford. Tel. Watford 5988.

TEST EQUIPMENT—SURPLUS AND
SECOND-HAND
UNUSED sig. gen. (Cohen), 120kc/s, 75Mc/s,
[5510]
COSSOR D/beam oscilloscopes in working order; £3L each.—Cox Radio, West St...
[548] Offer; Est Cats.

Offer; Est Cats.

UNIVERSAL Aveninor, Homelab signal signal generator and Bradley 'scope, also 6-valve Roding radio chassis with 8in speaker, all nearly new, little used; offers.—Box 8082, [5523]

Have you considered the



a modern Output Transformer can mean to your High Fidelity equipment?

You cannot expect your equipment to give you the maximum reproduction performance until you use an Output Transformer especially designed for the purpose. The quality of reproduction you obtain can be no better than the quality of the Output Transformer you use. That is why Partridge have produced a range of Output Transformers to suit all published circuits and also to meet individual requirements. Prices from 82/6 to 235/-.



PARTRIDGE TRANSFORMERS LTD., TOLWORTH

Phone: ELMbridge 6737/8

TEST EQUIPMENT—SURPLUS AND SECOND-HAND

SECOND-MAND
SIGNAL generators, oscilloscopes, output
meters, valve voltmeters, frequency meters,
multi-range meters in stock; your enquiries are
invited.—Requirements to R.T. & I. Service,
254, Grove Green Rd., I ondon, E.11, Ley, 4986,
[0056]

DISTORTION meter or wave analyser wanted, any make, 230v. a.c., must be cheap; state price, make, model.—White, 90, Fairbank Rd., Bradford, 8, Yorks.

NEW DYNAMOS, MOTORS, ETC.

J.A.P. No. 2A 1.2hp petrol engine. alr-cooled.
4-stroke, starting rope, tools instruction
book: £17/10 delivered.
T. W. PBARCE, 66. Great Percy St. W.C.1
(near Angel).

DYNAMOS, MOTORS, ETC.—SURPLUS AND SECOND-HAND

VALRADIO convertor d.c./a.c., in 200/250, out 200/250, 1½amps; £7, o.n.o.—Box 7430.

AURENCE SCOTT motor-alternator, 220 AURENCE SCOTT motor-alternator, 220 d.c., 230 a.c., 200W.—Brookes. 54a, Ely, Stratford-upon-Avon. [5519

FOR sale, 40 Newton motors. No. 252864, 24 volt, as type PM1—L.M.K. Manufacturing Co., Ltd., Brentford, Middx. [5465]
D.C./A.C. rotary convertors, 230 d.c./230 a.c., compl. with all accessories, 1,500w £30, 3,000w £45.—Mugdan, 23, Brook Mews North, London, W.2. [5512]

London, W.2.

2,000c/s motyr-alternator sets, input 220v d.c. output 80v, 1ph. 2,000c/s, 6,25amps, 500VA, complete with starter, fuses, control panel and voltmeter, all mounted in ventilated steel cabinet 14lm×26in×49in high, new in original cases; £16, carr. extra.

P. B. ORAWSHAY 94, Pixmore Way. Letchworth, Herts. Tel. 1851.

POWERFUL ex-Government electric motors for 230 volt mains, approx. ½hp at 2,000 rpm, ideal for all small tools, grinders, saw benches, drillers, etc., very limited number only to clear at 29.6 each, packing and rail charge 2/6 (Gt. Britain only).

WALTON'S WIRELESS STORES, 48, Stafford St., Wolverhampton.

NEW GRAMOPHONE AND SOUND
EQUIPMENT
TRANSISTOR pre-amps for tape play-back,
junior 6gns; senior 29/15.
STEREOSONIC tape equipment, complete, from
£130. E130. REFLECTOGRAPH tape-decks, £31/10; Lode-

star.

JASON F.M., £16/12/7; kits, £6/18 complete.

R/P amplifiers for Wearite, £25,

COLLARO, Truyox and all decks and amps

COLLARO, Truyox and all decas and ampsavailable.
PHONE Gladstone 1770.
HARDING ELECTRONICS, 120A, Mora Rd., 10032
HIGH GRADE TAPE brand new. 1200ft on plastic spools, smooth oxide, tested deviation less than 1½, Db within 1000th of a second, no head wear measurable, coercivity 275 Oersteds plastic based; list 35/-, offered at 21/-each (£1 each for six); postage 1/6; guaranteed.

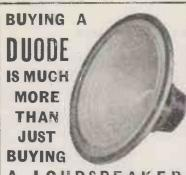
teed.
TAPE RECORDERS for industrial and professional use, disc recorders, blank discs, microphones; your tapes to disc, specialists in L.P. Microgroove, "EROIGA" Recording Services (1949), Recorder House, Peel St. Eccles, Manchester, Eccles 1624. Director, Thurlow Smith, A.R.M.C.M.

Fecles 1524. Director, [0122]
A.R.M.C.M [0182]
CINE-VOX disc recording equipments type
C71 for high-quality recordings from existing microphone equipment; price from 28gns; also available as a complete channel inclusive of mic., amplifier and playback equipment, at 70gns; type C7 for highest quality professional requirements—recorder mechanism at 48gns, or complete channel at 110gns; demonstrations arranged in London.
PLEASE write for details to K.T.S., Ltd., "Coplow," Park Rd., Braunton, N. Devon, Tel. Braunton 224. Callers by appointment only, [0210]

GRAMOPHONE AND SOUND EQUIPMENT
—SURPLUS AND SECOND-HAND
SEMI-PROFESSIONAL Philips Tape Recorder,
as new, together with additional stand
ribbon microphone; offers.—Box 8019. [5498
SIMON CDR49A disc recorder with bullt-in
amplifier and separate plug-in mixer unit;
original price £200; offers invited.—Box 7480.
[5414

TAPE ampfr.. little used, good condn.. v. cheap; M.W. tuner and 8w P.P. ampfr.. ditto, v. cheap; s.a.e., enquiries welcomed.—
Box 7085.

C.J.R.-BRADMATIC D.2 recorder, reconditioned, new price £117, bargain priceonditioned, new price £117, bargain priceonditioned, priceonditioned, new price £117, bargain priceonditioned, priceondition for the priceondition of the priceonditi



LOUDSPEAKER

A Duode is first and foremost the most NATURAL sound reproducer made. It will bring you the greatest joy in full measure from good radio or record.

Each Duode is individually hand made and very critically listened to before being passed out. It is not just one more

Every Duode has its own number and many bring friendly helpful links often lasting over the years.

No Duode is ever entirely written off, however old. All models from 1948 onwards can be fitted with the latest frame and cone at very reasonable cost.

ALL DUODES ARE THE FINEST LONG TERM INVESTMENT IN GOOD SOUND.

INSIST on hearing a DUODE.

Ask your dealer, or write directly to

DUODE SOUND REPRODUCERS 3, NEWMAN YARD, LONDON, W.1

SURPLUS

TRANSMITTERS. Over 70 different types in stock, ranging from the BC611 American Handie Talkie to the Marconi SWB-8, 3,500 watt.

RECEIVERS. Nearly 100 types available from 15 kc. to 1,000 Mc/s., including portable and directional, the smallest hand held and the largest weighing 10 cwt. and using 85 valves.

TEST EQUIPMENT. American only. Over 100 different types of instruments in stock.

VALVES. American, over 200 types. British, over 150 types.

RECORDING GEAR by Dictaphone, M.S.S., Amertype, Soundscriber, Armour, R.C.A., Utah, Memovox, Edison, etc., for disc, wire, film and tape.

POWER SUPPLY. Dynamotors, Motor Generators, Rectifiers, Vibrators, Inverters, from 2 volts 100 amps. to 18,000 volts ½ amp.

AERIAL EQUIPMENT. Whips, 12in, to 20ft. Masts 20ft. to 80ft. Brackets, bases, wire guys, beams.

MISCELLANEOUS. Amplifiers, Cabinets, Chests, Chokes, Controls, Cords, Crystals, Electric Accessories, Fuses, Hardware Insulators, Loudspeakers, Meters, Plugs, Relays, Switchgear, Transformers, etc.

Full lists available

Send your requirements. All packing and shipping facilities.

P. HARRIS

ORGANFORD

DORSET

Telephone: Lychett Minster 212.

GRAMOPHONE AND SOUND EQUIPMENT
-SURPLUS AND SECOND-HAND

OWTHER radiogram, equipment, DT4 tuner, BT2 tone control box. AlOF amplifier RC75A autochanger, Decca diamond head, spare sapphire head; also Lowther diamond PU. Lowther PM2 speaker and corner horn, radiogram and speaker in medium oak, new 1950; offers part or whole.—Ring Cro. 3013.

M.S.S. L.E.D. disc-recorder, just converted by makers for 3-speed operation, £27: Connoisseur 3-speed motor with S/L/W pick-up (two heads, transformer), £20: Pullin VU meter, unused, £5; G.E.C. metal cone, unused, £5: output transformers, Partridge UL2/1, £6: UL2/2, £6: WWFB/1, £5: PPO/15, £3: Woden OT 60, £5: E.M.I. Unipivot Transcription pick-up (No. 17) with 2 transformers, unused, £9. Other audio items, Midlands.—Box 8083.

GRAMOPHONE AND SOUND EQUIPMENT SURPLUS AND SECOND-HAND WANTED WANTED, professional disc recording gear, 130. Fairlawn Park, Sydenham, S.E.26. Syd. 5934.

NEW COMPONENTS

CONSTRUCTORS: every type of component and all guaranteed, at below list prices; all types of condensers, resistors, valvees transformers; stamp for lists; large stocks; very quick M.O.S.—D. R. Smith, 47, Stannary St. Halliax. Tel. 68865.

COMPONENTS—SURPLUS AND SECOND-HAND

COMPONENTS—SURPLUS AND SECOND-HAND

ADIO CLEARANCE. Ltd. 27. Tottenham Court Rd. London, W.I. Tel. Museum 9188. ELECTROLYTICS. capacity, voltage, size, type of mounting, price post paid; 400, 6v, 1×2in, lug. 1/6; 250+250, 6v, 1×2in, lug. 1/6; 250+250, 6v. 1×2in, lug. 1/6; 250+250, 6v. 1×2in, lug. 1/6; 250-120, 6v. 1×3in, 3/9; 250, 12v. 5½×1½, W/E. 2/-; 1000+2000, 6v, 1×3, clip, 3/9; 250, 12v. 5½×1½, clip, 1/9; 10, 25v. ½×1½, clip, 1/3; 500, 50v. 1×3, clip, 3/9; 50+50, 150v. 1½×2½, clip, 2/9; 100, 275v, 1½×3, clip, 3/6; 60+250, 275′, 350v. 1½×3½, clip, 3/3; 24, 275v. 1½×2, clip, 3/6; 8, 450v. ½×22, clip, 1/9; 16+16+8, 350/425v. 1½×2, lug. 4/3; 16+32, 350v, 1½×2, clip, 3/6; 8+8, 350v, 1½×2, clip, 2/3; 200+20, 450v. 1×3, clip, 4/-; 15+1, 450v. 200+20, 40v. 1×3, clip, 4/-; 15+1, 4/-; 10, 5/-; 1

ort vaid. ADIO CLFARANCE. Ltd., 27, Tottenham Court d.. London, W.1. Tel. Museum 9188. [0015 SOUTHERN RADIO SUPPLY, Ltd., 11. Little Newport Street, London, W.C.2. See our displayed advertisement, page 158 [0016

GOVERNMENT Surplus Illustrated Catalogue trical, mechanical and radio equipment for experiments. etc.; price 1/6, post free.—Arthur Sallis, 93. North Rd. Brighton, Sussex. [0093

WANTED, EXCHANGE, ETC.

WANTED, receivers A.P.R.4, also T.N.16. 17. 18, 19, etc., and any radio test gear. LESLIE DIXON & Co., 214, Queenstown Rd., Battersea, S.W.8. Macaulay 2159. [0176]

WANTED, urgent repair to speech coil of Voigt speaker.—Box 7714. [5455 WANTED, Vortexion 4-channel mixer.— Pratt, 29, Lyttelton Court, Lyttelton Rd., London, N.2.

VV Pratt, WANTED, Newton automatic voltage regulators, Admiralty pattern type W1698.—Box 7672.

WANTED, tuning units, TN17, TN18, TN19 for R54/APR4 £50 each offered.—Box

4963. Wanted, coil winding machine for fine wire gauges up to 46 S.W.G.; one impregnating plant also required.—Box 7753.

pregnating plant also required.—Box 7753.

WANTED, set manufacturers or ex-Government radio equipment, large or small
quantities of valves, electrolytics, speakers.
meters also components.
LOWE BROS. 98. Diana Place, Euston Rd.
N.W.1 Eus 1636/7.

N.W.1 Eus 1636/7. [14455]
WANTED HRO colls, Rxs, etc. A.R.88s, B5348s, S27s. etc.—Details to R.T. & I. Service, 254, Grove Green Rd., London, E.11. Ley, 4986.

NEW 4th EDITION

ELECTRONIC AND RADIO ENGINEERING

by F. E. Terman £3/11/6 Post Free

adio Servicing Pocket Book, by E. Molloy and J. P. Hawker. 10/6. Postage 4d.

Probes, by Bruno Zucconi and Martin Clifford. 20/-. Postage 6d.

Maintenance Manual, by Mullard. 10/6. Postage 6d.

Scattering and Diffraction of Radio Waves, by J. R. Mentzer. 30/-. Postage 6d.

Electrical Engineer's Reference Book, 8th Edition, by Molloy and Say. 70/--

Transistors Theory and Practice, by Rufus P. Turner. 16/-. Postage 6d.

Principles and Practice of Radar, by H. E. Penrose and R. S. H. Boulding 50/-, Postage I/-.

Radio Valve Data compiled by Wireless World. 3/6. Postage 3d.

THE MODERN BOOK CO. BRITAIN'S LARGEST STOCKISTS OF BRITISH & AMERICAN TECHNICAL

BOOKS. 19-23 PRAED STREET, LONDON, W.2.

'Phone: PADdington 4185. Open 6 days 9-6 p.m. OUR NEW CATALOGUE FREE ON REQUEST

AWARE

that in addition to carrying a wide range of radio components, we are ACCR EDITED AGENTS BRIDGES US. BLACK AND DECKER and This means that we sliway have a complete selection of Mone Constructor. Handy Ullily, Saw Benches, etc.

Saw Deueuce, cat.

* Wolf Cub Drill

* B. & D. Handy Utility Drill

* B. & D. Sander Polisher Drill

* B. dx D. Sander Drill

* Bridges Tool Power Drill

* Bridges Tool Power Drill

* Bridges Tool Power Drill £5 9 £5 19 £8 10 £7 19

CARRIAGE FREE.

Stamp for latest illustrated lists.

(H.P. terms available)

AND FOR THE RADIO CONSTRUCTOR—
STRUCTOR, Handbook "THE HOME CONFERRETTE HOME CONFERRETTE HOME CONFERRETTE HOME CONFERRETTE HOME CONSUBJECT HO

writing transfams and building variety superficts.

#COLL PACE.—Full constructional details for building a superfiect coil pack.

#CAR RAD O.—Full constructional details.

#CAR RAD O.—Full constructional details.

#CAR RAD O.—Full construction details.

#CAR RAD O.—Full construction of building a warm of the pack.

#CAR RAD O.—Full construction of the pack.

#CAR RAD O.—F

list.
ADIOGRAM.—Constructor's list.
AGATALOGUE,—Profusely illustrated price list

components.
SEND FOR YOUR COPY TO-DAY. SUPACOILS (Dept. W1.)

21, Markhouse Road, London, E.17



THE LITTLE FACTORY

WITH THE BIG REPUTATION





Grain Oriented Core. Primary: $6,600\Omega$ centre tapped and tapped at 43%. Secondary: 6.45Ω , 1.8Ω , 4Ω , 7Ω , 11Ω , 16Ω , 22Ω and 30Ω. Handles 20 watts at 30~ Frequency response 0.2 db from 15~ to 45 Kc.

Price 145/- for open type. Size 41in. x 41in. x 42in., fixing centres: 3#in. x 3#in. x 2BA. Weight 8lb.

(Potted Type 155/-.)

For the technically minded :-Primary inductance: 90 hys.D.C. Resistance:

Primary inductance. For instance, $40\Omega + 40\Omega$. Primary leakage reactance to secondary: $5 \text{ m/Hys., series loss } 220\Omega$. Half primary to secondary: $2 \text{ m/Hys., series loss } 75\Omega$.

Half primary to half primary: 4 m/Hys.



WANTED, EXCHANGE, ETC.

BC221 frequency meters wanted for export. 5.25 paid, cash immediate.—Please write or send to De Tollenaere, 25, Despard Rd., Archway, London, N.19. BC221

WANTED, valves TV, tubes televisions, radios, radiograms, tape recorders.—Stan Willetts, 43, Spon Lane, West Bromwich, Staffs, Tel. 2592.

WANTED, B.C.610 Hallicrafters, E.T.4336 transmitters and spare parts for same; best prices.—P.C.A. Radio, Beavor Lane, Hammersmith, W.6.

URGENTLY wanted, manuals or instruction books, data, etc., on American or British Army, Navy or Air Porce radio and electrical equipment.—Harris, 93, Wardour St. W.1. Gerrard 2504.

COMPLETE high fidelity equipment wanted, must be nearly new and in perfect condition; separate units or radiogram considered; preference for Dynatron, Quad II. Leak or Goodsell.—Box 8085.

Goodsell.—Box 3085.

WANTED, good quality communication RYS
tape recorders test equipment, domestic
radios, record players, amplifiers, valves, components, etc. estb. 18 years.—Call, send or
'phone Ger. 4633 Miller's Radio, 38a, Newport
Court, Leicester Sq., W.C.2

WANTED, signal generators types TF1446.
TF517F, TF762A, frequency meters type
BC221, TS174, TS175, Tequency meters type
BC221, TS174, TS175, Tequency meters type
BC321, TS174, TS175, TS175, TS47, BC221
Hanwell, W.7. Tel. Ealing 0779/9857, [0037
A LL U.S.A. V.H.F. test and communication
equipment; TS174, TS175, TS47, B.C.221
freq, meters; receivers 1294, 1359, Hallicrafters
S.27, S 27CA, U.S.A.; APR4 and tuning units
TN16, 17, 18 and 19, RCA AR88D-LF, Hallicrafters SX28; valves 707A-707B, 2K28, 2K39,
2K33, 2K41; highest offers given by return—
Ger. 8410 and 4447, Universal Electronics, 22,
Lisle St. Leicester Sq., London, W.C.2, [0229]

WANTED, valves: WANTED TX10-4000,RG.3-1250.—
[5444]

CABINETS

LEWIS RADIO have the best selection and finest finish.—See page 156. [0224 CABINETS built to your own design.—Baldwin, 58, Talbot Rd., Isleworth, Middx. [5497]

WALNUT radiogram and television cabinets. Soundly constructed; stamp for details.—R. Shaw, 69, Fairlop Rd., Leytonstone, E.11.

METERS WANTED

WE urgently require meters of all types, meter components, test equipment, etc., any quantity, large or small; prompt cash. ANDERS ELECTRONICS, Ltd., 91, Hampstead Rd., London, N.W.J. Euston 1639. [4663

REPAIRS AND SERVICE

REPAIRS AND SERVICE

MAINS transformers rewound, new transformers to any specification
MOTOR rewinds and complete overhauls; first-class workmanship; fully guaranteed.
F.M. ELECTRIC Co., Ltd., Potters Bldgs.,
Warser Gate, Nottingham. Est. 1917. Tel. 47898.
[0113]

L OUDSPEAKERS repaired promptly.—Model Loudspeaker Service, Bullingdon Rd., [5526

Oxford. [5526]

MAINS transformers, E.H.T.s. chokes, field colls, etc., promptly and efficiently revenued or manufactured to any specification LADBROKE REWIND SERVICE, Ltd., 520a. Harrow Rd., London, N.W.10.

TRANSFORMER rewind service, mains, E.H.T transformers and chokes, prompt delivery, range of replacement types ex-stock or manufactured to your specification. METROPOLITAN RADIO SERVICE Co., 75. Kilbura Lane London, W.10. Ladbroke 2296. [6200]

24-HOUR service, 6 months' guarantee, any 1.1.s., etc.; all types of new trans., etc. supplied to specification; business heading or service card for trade prices,—Majestic Winding Co. 180, Windham Rd., Bournemouth. [4268]

D. C. BOULTON for repairs to any loud-specification; business heading or service card for trade prices,—Majestic Winding Co. 180, Windham Rd., Bournemouth. [4268]

D. C. BOULTON for repairs to any loud-specification; consider transformers rewound and to specification; motor rewines—Lumby St., Manchester Rd.

Brad-ford, Tel. 22838.

ford. Tel. 22358. [017]

ARMATURE rewinding service to the trade, vacuums, drills, grinders, hood dryers, dental motors, vacuum cleaners, armatures replaced from stock; 24 hours' service; every job guaranteed we also specialize in complete overhauls and rebuilds of vacuum cleaners, all vacuum cleaner parts, hoses, bearings, fans, brushes for any make in stock.—Regam Electric, 95, Park Lane, Leeds, 1. [0028]

PAINTS. CELLULOSE, ETC.

PAINT spraying handbook, 5/6 post free cellulose and synthetic paints and all spraying requisites supplied; catalogues free.—Leonard Brooks, 53, Harold Wood, Romford. [0207

BUSINESS AND PROPERTY

TRAVELLING second-hand television business for sale, due domestic troubles; £485, including transportable showroom stock and equipment.—Box 8084.

armstrong

TWIN Radiogram



price £62,16.0 (inc. tax)

The Twin has been designed to suit the smaller type of room without sacrificing quality of reproduction. This has been achieved with a compact cabinet (31½ in. high, 27½ in. wide and 11½ in. deep) soundly constructed, and finished in elegant Walnut veneer. Twin 10 in. P.M. Speakers give faithful reproduction, free from distortion and resonance and the latest COLLARO RC54 Autochanger is fitted. The 8 watt amplifier (Armstrong FC48 featured below) is housed in a unique "hopper" arrangement permitting armchair control over all operations. operations



F.C.48 Chassis

This versatile 8-valve chassis is the result of over 20 years of specialization in high quality Radiogram chassis. It has been specially designed to take the fullest advantage of modern designed to take the fullest advantage of modern High Fidelity recordings, and the unsurpassable quality of the new F.M. transmissions. The Push-Pull Tetrode Output Stage will give more than 8 watts, with a Frequency Range of 20-20,000 cps. and due to the Negative Feedback employed distortion is negligible and transient response exceptional.

BASS and TREBLE controls are independent and continuously variable, and both LIFT as well as cut. A novel Thermometer type of visual indicator is provided for both Controls. An accessible socket at the rear enables an F.M. Tuner to be simply plugged in when required. We recommend, of course, the ARMSTRONG F.M.56.

We shall be glad to give you a demonstration We shall be glad to give you a demonstration of these and other models in our range at our Warlters Road showrooms (open 9-6 p.m. Weekdays and Saturday). If you are unable to visit us please write for descriptive literature mentioning WIRELESS WORLD.

HIRE PURCHASE facilities are available. GUARANTEE: All our models are sold under full and unconditional money back guarantee of satisfaction.

FREE TRIAL IN YOUR OWN HOME. Your money will be returned if for any reason you are not satisfied after 7 days' trial.

ARMSTRONG WIRELESS & CO. LTD.

Warlters Road, London, N.7.

Telephone: NORth 3213 -

JANUARY, 1956

ENSON'S ETTER ARGAINS

R.F. UNITS. TYPES 26 or 27, 27/6 (postage 2/6); RF24, RF25, soiled, 10/6; RX161, 160/220 mc/s with 2/VR136, 1/VR137, 1/CV66, 12/6; I.F. AM-PLIFIER 178 (for this), 16.5 mc/s, with valves, 22/8 (postage 2/- each). R1155 Coil-packs, new, 12/6. AERIAL RELAYS (co-axial) c/o 12/24 v., 7/6. DYNA-MOTORS, D.C., 6 v. Input, 250 v. 80 mA. 10/6. Filters for these 2/6. CLOCKWORK Contactors, 2 impulses per sec., 8/6. U.S.A. type, small, 9/6. R1355, new improved type, 37/6 (carr. 7/6). R1392A, 100/130 mes, 13 valves, used, good cond., 24/10/- (carr. 10/-). VIBRAPACKS PCR, D.C. 12 v. to 250 v., 80 m.A., smoothed, filtered, 22/6 (carr. 7/-). RT-34/APS-13, brand new, black crackle case. Valves: 5/6J6, 8/6AG5, 1/VR105, 30 mc/s-min. IFTs., 70/- (earr. 5/-). Threat mics., U.S.A. new, 3/6. CONDENSERS, electrolytic: 13 samples, range 4 mfd. to 1,000 mfd., 7/6 (post free); Bak-tubuiar, 0.1/1.2 kV.; .5/800 v.; 25/800 v., 9d. each; .03/2.5 kV; .05/3.5 kVw; .25/1.5 kVw, 1/- each; .1/2.5 kV 3/6; .1/3.5 kV 4/6. U.S.A. Bathtubs, 600 vw., 2 mfd., 1/6; single, .1 or .25, 9d.; double, .1 or .25, 1/-; 1 mfd., 1/3; SLC4, new condition, with valves, 30/- (carr. 9/6). TRANSFORMERS 500-0-500 v. 550 mA., 40/- (carr. 7/6). RESPONSER RDF1. New. 160/220 mc/s. 12 valves, 25/- (carr. 7/6), or ZC 8931, 9 valves, 30/- (carr. 6/-). BEN-DIX RA-10/DA/DB. 4 Wavebands: Long, Med., 2-5 and 5-10 mc/s. 8 valves. New. £4 (carr. 10/-). Metal Rectifiers: 600 v. 30 ma., 6/-. Westinghouse Westinghouse B33, 8/-. Relays, 9/12 v. 2 make, 1/6. R1355 IF Strips only, complete, new with valves, 25/-; less valves, 12/6 (post 2/6). R1155B, good condition, "n" drive, less DF valves, 99/6 (carr. 10/-).

List and enquiries. S.A.E. please! Terms: C.W.O. Postage extra. Immediate despatch.

Callers and Post :

W. A. BENSON (WW)

308 Rathbone Road, Liverpool, 13



"NO PASS-NO FEE"

If you're earning less than £15 a week this enlightening book is for you. Write for your copy today. It will be sent FREE and without obligation.

BRITISH INSTITUTE OF ENGINEERING TECHNOLOGY 388b COLLEGE HOUSE, 29-31, WRIGHT'S LANE, LONDON, W.8.



BUSINESS OPPORTUNITIES

BUSINESS OPPORTUNITIES

MALL progressive company interested in new electronic products is prepared to offer assistance in development of new research of their own ability to profit by such an opportunity. Any likely project will receive most careful consideration and if accepted the successful applicant would be given every encouragement to share in and profit by its development. The company does not require applicants to put up any capital apart from their own brains. Laboratory facilities and factory space available.—Please apply in strict confidence to Box 8039. [5504

WORK WANTED

CAPACITY for assembly available; A.I.D. approved; radio, electronics.—Box 8064.
[5511

MALL quantity wiring and light assembly work.—D. Davies, 233, Ribbleton Ave. [5415

CAPACITY available for small plastic moulds and stamping tools; highest limits, clean work, reasonable prices; speciality, hearing aids and electronic components.—Tool maker, 23b. St. Steuhens Ave.. London, W.12. Appointment by phone, She. 7069.

CAPACITY AVAILABLE

CAPACITY AVAILABLE

CAPACITY available for wiring and assembly
of electronic units including radio and TV
tuners, long or short runs, high-class workmanship with speedy turnover.—Box 7656.

CAPACITY available for wave winding and assembly, large or small quantitles; prompt deliveries; A.I.D. and A.R.B. approved.—Avis & Baggs, Ltd., Gosbrook Rd., Caversham, Reading. Tel. 71763.

PUBLIC APPOINTMENTS

COMMONWEALTH OF AUSTRALIA.

COMMONWEATH OF AUSTRALIA.

PUBLIC Service of Papua and New Guinea.

VACANCIES.

DEPARTMENT of Posts and Telegraphs.

SENIOR radio telegraphist, £A1,088-£A1,148

per annum (2 vacancies).

QUALIFICATIONS: First-class Certificate of Proficiency (P.M.G. Department, Australia, or British Post Office or equivalent); ability to transmit and receive morse at 25 w.p.m. and touch type at 30 w.p.m.; two years' commercial experience desirable.

RADIO telegraphist, £A945-£A1,058 per annum (4 vacancies).

RADIO telegraphist, £A945-£A1,058 per annum (4 vacancies).
QUALIFICATIONS: Second-class Certificate of Proficiency (P.M.G. Department, Australis, British Post Office or equivalent); ability to transmit and receive morse at 20 w.p.m. and touch type at 30 w.p.m.; one year's commercial experience desirable.
GENERAL information.
SALARY: Rates quoted include cost of living and territorial allowance. Married officers receive an additional £100 per annum.
ELIGIBILITY: Adult male British subjects under 45 years.

ELIGIBLITY: Adult male British subjects under 45 years.
APPOINTMENT: Permanent, subject to satisfactory probationary period.
LOCATION: Appointees are required to serve anywhere in the territory.
ACCOMMODATION: Single accommodation only available. Married accommodation unlikely to be available under 18 months.
SEPARATION allowance: An allowance is payable at the discretion of the territory administration and it is designed to compensate for the added expense of married appointees obliged to maintain family outside the territory.
LEAVE: Three months after each 21 months in territory, additional three months after each six years' service and six months furlough after 20 years' service.
TAXATION: Income derived by residents of the territory from sources within the territory is not at present taxable under Commonwealth legislation.
FURTHER information and application forms.

not at present season. The present season in the public Service of Papua and New Guinea and application forms information handbooks on the Public Service of Papua and New Guinea and application forms are available from the Public Service Board Representative, Co Australia House, The APPLICATIONS: Submit on prescribed form to Public Service Board Representative, The Strand, London, W.C.2, by 16th January, 1956.

MISCELLANEDUS

MISCELLANEDUS

TAPE to disc, LP 22/-, 78, 11/-; s.a.e. leafiet.—Marsh, Little Place, Moss Delph Lane, Aughton, Ormskirk, Lancs. [5298]

A UTOMATIC dual coll winding machines, range from 22 to 44 S.W.G.—Hawkins. 170. Witton Rd. Aston, Birmingham. 6. [5019]

METALWORK, all types cabinets, chassis, racks, etc., to your own specification; capacity available for small milling and capstan work up to 1in bar. HILPOTT'S METAL WORKS, Ltd. (G4B1).—Chapman St. Loughborough. [0208]

YOUR own tape recording transferred to disc 78's or L.P.'s.—Write, call or 'phone Queensway, W.2. Tel. Bay. 4992. Studio Recordings. [5566]

Do you record on tape? Personal greetings, etc. We can dub on to disc. Standard 78 rpm, or Long Playing 3514-rpm, also tape to tape.—Details from Guildford Smallwares (Birmingham), Ltd. 30, Graham St. Birmingham, 1. Tel. Central 2027.

"AUTOMAT"

The Reliable Battery Charger

As supplied to the Ministries, County Councils, and to makers of "The Best Car in the World."
Export Enquiries Welcomed. Special units to order up to 750 watts output. Selenium rectifiers 40 ma to 10 amp. Transformers up to 1 kVA.



CAR HOME CHARGER

2 AMP.

This new, robust, uterly reliable 6 v./12 v. 2 amp. charger with funnel cooled selenium rectifier, for A.C. 215/240 v. wt. 7lb., animeter model 57/8, pp. 2/- glowing indicator model 45/- Ditto but 3 amp., add 12/- to above Truck charger 6 v./12 v. 5 amp. 25 10/
COOLPROOP CHARGER

FOOLPROOF CHARGER KITS. Reliable and long lasting as sold 13 years thru' W.W.—New No. 2 kit 12 v. 2 amp. rectifier, 50 watt Impregnated trans., ballast bulb for 6 v./12 v. charger, 29/6, p.p. 2/-. Ifandsome steel case, 10/- extra. Ditto but ammeter model, add 11/-. No. 1 kit, 12 v. 3 a. Westallte rectifier, 65 watt trans., ballast/indicator bulb for 2 v., 6 v., 12 v. charger, 42/-, p.p. 2/-, special case louvred, punched, enam. grey, 12/6. No. 1 kit, 3 a. rect., 65 watt trans., ballast res., ammeter, for 2 v., 6 v., 12 v., 3 a., 51/-, case 12/6 extra, p.p. 2/-

p.p. 2/-. SELENIUM RECTIFIERS, new stock, best makes, 40mA. to 10 amp., 2 v. to 110 v.—Examples, 12 v. 2 a., h. wave, 7/=, f.w., 9/-, 12/14 v. 3 a. to 3.4 a., 15/-, p.p. 8d. 12 v. 2 a., b. a., 24/-, large finned 6 amp., 29/-, 24 v. 0.3 a., 9/-, 24 v. 1 a., 13/6, 24 v. 1.5 a., 15/6, 24 v. 5 a., 42/-, 6 a., 55/-, 50 v., 1 a., 25/-, 2 a., 25/-, p.p. 1/-. H.T. Recta., selenium, R.M.2, 3/4, 250 v. 60 mA., Westal, 8/-, 280-0-260 80 mA., 14/-, 250 v. 100 mA. bridge, 14/-, 140 v. 25 mA. h.w. 5/-, p.p. 7d.

CHAMPION PRODUCTS

43 UPLANDS WAY, LONDON, N.21

'Phone: LAB 4457

CABINETS

WE CAN SUPPLY ANY CABINET to YOUR OWN



SPECIFICATION The Contemporary (left) is oak ven-eered with

eered with mahogany interior; normally wax finished but available in any shade to order at £8/15/0. The Cabinet (below) can supplied in be supplied in any shade of walnut, oak or mahogany for £19/15/0.

Both Cabinets could be supplied as a complete radiogram incorporating any of the following combinations of units:--

5 valve chassis, £12/10 8 valve Armstrong, FC48, £25/2/-. 14 valve Armstrong,

FXP125/c, £51/19/6. 8 valve FM/AM, £21/15/-. 9 valve AM/FM, 26 gs 3-speed Garrard and

Collaro autochanger, also BSR Monarch,

also box Financia, 427(19/6, and Plessey Autochanger £9/15/-. 8 in. 10in. and 12in. Goodmans, Wharfedale, G.E.C. and W.B. Speakers.

Send 1/- for complete Catalogue of Cabinets, Chassis, Autochangers and Speakers (refunded on receipt of order). H.P. can be arranged.

LEWIS RADIO COMPANY

120, GREEN LANES, PALMERS GREEN. LONDON, N.I3. BOWes Park 6064

GILSON TRANSFORMERS



THE OSRAM 912 AMPLIFIER

This output transformer, Ref. WO 710, has been tested and approved by the General Electric Co. Ltd. for use in the Osram 912 Amplifier.

List Price £2 . 12 . 6

FOR THE MULLARD 5-10 AMPLIFIER

Extract from Mullard letter:
"We have much pleasure in informing you that
the two sample transformers—Ref. Nos. WO
696A and 6968—for the Mullard 5 valve 10 watt
amplifier which you exhibited to us for approval
have been tested in our laboratory and have been
found to meet all the specifications laid down."

List Price

£2.7.6

Or less panel, tags £2 . 3 . 6

The 912 and 5-10 Output Transformers are wound on the latest oriented grain silicon service laminations providing an extended low frequency response together with extremely low intermodulation distortion.

MAINS TRANSFORMERS for the 912 and 5-10 AMPLIFIERS

205-225-245 volts, 50 c/s., 300-0-300 V., 150 mA., 6.3 V. C.T. 5 A. Ref. WO 741A. 5 V. 2 A. Ref. WO 741B. 6.3 V. 1 A.

Choke Ref. WO 724. 10 Hy., 150 mA. List Price

The Mains Transformer and Choke ratings, 150 mA. H.T. which is within the rating of the U.709 Rectifier, cover the requirements of the 912 Amplifier, approx. 102 mA. H.T. and 2.5 A. L.T. plus approx. 48 mA. H.T. and 2.5 A. L.T. for a preamplifier or radio feeder unit and are built and tested to conform with B.S.S. 171/1936, thus, ensuring complete reliability in service.

R. F. GILSON LTD.

11a ST. GEORGE'S RD., WIMBLEDON, S.W.19

Phone: WIMbledon 5695.

MAKERS OF NEON SIGN TRANSFORMERS Contractors to Admiralty, etc., A.I.D. Approved Stockist: Berry's (Short Wove) Ltd., 25, High Holborn, London, W.C.1.

BUILD your own TV and learn about its operation, maintenance and servicing. Qualified engineer-tutor available whilst you are learning and building. Free brochure from E.M.I. Institutes, Dept. WW58. London, W.4. (Associated with H.M.V.)

(Associated with H.M.V.)

NOTICES

BRITISH SOUND RECORDING ASSOCIATION. Details of membership, open to the professional sound recording engineer and all others interested in recording high quality reproduction and other branches of audio engineering, together with details of the London lecture programme and the Manchester. Portsmouth and Cardiff Centres. may be obtained from the Hon. Membership Secretary. H. J. Houlgate, A.M.I.E.E., 12, Strong bow Rd., Eltham, S.E.S.

AGENTS WANTED
SERVICE agents for VHF R/T systems
required throughout Great Britain by
leading manufacturer; interested applicants
with necessary electronic equipment, service
facilities and test equipment,—Write Box
A45/1, Strand House, London, W.C.2. [5451]

The engagement of persons answering the advertisements must be made through the local office of the Ministry of Labour and National Service, etc., if the applicant is a man aced 18-64 or a woman aged 18-59 inclusive, unless he or site or the employer is excepted from the portion of the Notification of Vacancies Solar Trans.

Further expansion now offers an opportunity for a few able men to join the leading selling team handling electronic instruments in the U.K.; men qualified in electronics with previous selling experience are invited to apply to: THE Personnel Director, SOLARTRON Electronic Group, Ltd., Queen's Rd., Thames Ditton, Surrey. [5514]

ADIO Officers required for the
POSTS AND TELEGRAPHS DEPARTMENT.
Nigerian Federal Government, for one tour of
12/24 months in the first instance. Candidates
may be appointed (a) on agreement with prospect of permanent and pensionable employment
in the salary scale (including expatriation pay)
£750, rising to £1.284 a year, or (b) on contract terms with salary scale (including expatriation pay) £810, rising to £1.386 a year.
Outhi allowance up to £50. Free passages for
officer and wife. Assistance towards cost of
children's passages and assistance up to £150
a year for their maintenance in U.K. Liberal
leave on full salary. Cancindates must have
recent experience in operating wireless and
direction finding ground stations for air services, and posses a P.M.G. Certificate, or
equivalent service qualification. They must also
have a thorough grounding in 1.C.A.O. codes
and procedures.—Write to the Crown Agents,
4, Millbank, London, S.W.I. State age, name
in block letters, full qualifications and experience and quote M2C/4111/WF.

[5472]

EXPANDING Electronic Division. EXPANDING Electronic Division.

EXPANDING Electronic Division.

Of a company of established reputation requires able and experienced
SENIOR Electronic Engineers
TO undertake a responsible part in the development of a wide variety of specialised equipment.

THE appointments are permanent and pensionable, attractive salaries are offered to stonable, attractive salaries are offered to with initiative and enthesiasm. Cannoldates should preferably possess an Honours Degree or the equivalent, although a lack of academic qualifications should not serve as a deterrent to engineers of proven ability experience should include several years of circuit design, and a sound knowledge of radio communications circuits is an advantage.

APPLICATIONS will be treated as confidential and should be made to The Superintendent. Electronic Development Division, R. B. Puilin & Co., Ltd., Great West Rd., Brentford, Middlesex.

TELECOMMUNICATIONS Engineer.

BRITISH company in Bangkok require a tele-communications engineer with working know-ledge of manual and automatic telephony. H.7, and V.H.F., radio equipment. The position calls for executive and sales ability. Applicants, pre-lerably single, and between 25 and 30 years old. Passages paid, provident fund. Accommodation provided, transport assistance and have at end of contract.—write Box T.669, c/o Streets, 110. OLDHAM EDUCATION COMMITTEE.

MUNICIPAL Technical College.
APPLICATIONS are invited for two posts of assistants, Grade "B" in the electrical engineering department. Industrial experience in radio and television servicing and/or teaching experience is essential for one post, and graduate or equivalent qualifications together with appropriate industrial and/or teaching experience is essential for the other post. Salary Burnham Scale, i.e., £2525,425 to £850 per annum plus allowances. Starting salary fixed within this scale according to previous experience.—Further details and application forms obtainable from the Director of Education. Education Offices. Union Street West, Oldham. returnable within 14 days. [5448]

THE CONNOISSEURS' CHOICE



The Auditorium has an extremely level response from 20 cycles to well above 5,000 cycles and is to be preferred for true BASS reproduction in multispeaker systems.

Write for full details of our range of High Fidelity equipment, which includes GOODSELL "Golden Range" Williamson & Ultralinear Amplifiers, Tone Controls, AM/FM Tuners, Tape Equipment, the world-renowned ORTOFON dynamic Pick-Up, with diamond or sapphire styli, and the Woollett Transcription Unit.



Complete Pick-Up with 2 Heads and Transformer with Sapphire styli £18.19.6 With Diamond stylii £30.6.8.

With a frequency characteristic of 20-20,000 c/s ± 1 db and an output of up to 100 millivolts, the ORTOFON electrodynamic moving coil pick-up ensures the undistorted reproduction of every single note obtainable from gramophone records with complete realism.

We recommend the Ortofon Pick-Up for use with any of our equipment when an outstandingly high quality of reproduction is desired.

Mail orders only pending the opening of our new showrooms.

Trade and Export enquiries invited.

JOHN LIONNET & CO.

DEPT. W, 62-63 Queen Street, London, E.C.4

Wireless sets 19 Mk. III (Canadian). Wireless sets X32D. CW, FM, AM. 2-8 Mc/s.

Taraba W

Wireless sets 62. CW. R.T. Radio Sets SCR 300 FM. RT. 40-48 Mc/s.

Walkie-Talkies type 58(Canadian). Airborne Radio Compasses SCR269G.

Airborne Multi-channel VHF equipment. 100-156 Mc/s. High Speed Morse Telegraph

Transmitters.

Telegraph Tape Printers.

Terminal Units Apparatus VF Speech + Duplex.

Apparatus VF Speech + Simplex. Apparatus two-tone Telegraph. Carrier Terminals I + I.

Field Telephone Sets types Dand F. Switchboards, universal call, 6-line and 10-line.

Prices and further details on request.

Spare parts and associated equipment

Transmitting valves types 803, 805, 807, 832.

R. GILFILLAN & CO. LTD., 7, HIGH ST., WORTHING, SUSSEX.

Tel.: Worthing 8719 and 30181.

SOUTHERN RADIO'S WIRELESS BARGAINS

TRANSRECEIVERS. Type "38" (Waikie Talkie). Complete with 5 valves. In metal carrying case. Ready for use. Less external attachments, 30/- per set. ATTACHMENTS for use with "38" TRANSRECEIVER HEAD-PHONES, 15/6; THROAT MICROPHONE with Lead and Plug, 4/6; JUNCTION BOX, 2/6; AERIAL, 2/6; SPECIAL OFFER of used "38" TRANSRECEIVERS less valves but complete with ALL COMPONENTS. Excellant for SPABEE

AERIAL, 2/6; SPECIAL OFFER of used "38" TRANSRECEIVERS less valves but complete with ALL COMPONENTS. Excellent for SPARES, IJ/6 per set. P. & P. 2/-.
TRANSRECEIVERS. Type "18" Mark III.
TWO UNITS (Receiver & Sender) contained in Metal Case. Complete with Six Valves, Microammeter, etc. LESS EXTERNAL ATTACHMENTS, £4/I0/-.
BOMBSIGHT COMPUTERS. Ex.R.A.F. BRAND NEW. A wealth of Components. GYRO MOTORS, REV. COUNTERS, GEAR WHEELS, etc., etc. Ideal for Model Makers, Experimenters, etc., £3.
LUFBRA HOLE CUTTERS. Adjustable žin. to 3½in. For Metal, Wood, Plastic, etc., 6/6.

LUFBRA HOLE CUTTERS. Adjustable \(\frac{2}{2}\)in. To \(\frac{3}{2}\)in. For Metal, Wood, Plastic, etc., \(\frac{6}{2}\)6.

RESISTANCES. \(\frac{100}{2}\) ASSORTED. USEFUL VALUES. Wire Ended, \(\frac{12}{6}\)6 per 100.

CONDENSERS. \(\frac{100}{2}\)00 ASSORTED. Mica, Metal Tubular, etc., \(\frac{15}{2}\)6 per 100.

PLASTIC CASES. \(\frac{14\}{10}\)7. x \(\frac{10}{2}\)in. Transparent. Ideal for Maps. Display, etc., \(\frac{5}{6}\)6.

STAR IDENTIFIERS. \(\frac{17}{2}\)per 1 A-N. Covers both Hemispheres. In case, \(\frac{5}{2}\)6.

both Hemispheres. In case, 5/6.
CONTACTOR TIME SWITCHES. In sound-

proof case. Clockwork movement. 2 Impulses per sec. Thermostatic Control, II/6.
REMOTE CONTACTORS use with above, 7/6.
MORSE PRACTICE SET with Buzzer on Base,

69. Complete with Butzrer on Base, 69. Complete with Battery, 9/6.
MORSE TAPPERS, Std. 3/6; Midget, 2/9.
CRYSTAL MONITORS. Type 2. New in Transit Case. Less Valves, 8/-.
METERS AND AIRCRAFT INSTRUMENTS.

METERS AND AIRCRAFT INSTRUMENTS.
Only need Adjustment or with broken Cases.
TWELVE INSTRUMENTS, including 3 brand
new Aircraft Instruments, 35/- for 12.
Postage or carr. extra. Pull isto of Radio Books, 2½ d.
SOUTHERN RADIO SUPPLY LTD.
II LITTLE NEWPORT STREET
LONDON, W.C.2. Gerrard 6653

Gerrard 6653

CINEMA-TELEVISION, Ltd.,

CINEMA-TELEVISION, Ltd.,

REQUIRE technical assistants and prototype wiremen for an expanding department engaged in the production of the highest grade television transmission equipment, including colour transmission equipment, including colour transmission equipment, including colour transmission equipment, the vacancies are:—

(2) A TECHNICAL assistant to be responsible for the engineering development of complete equipments; the duties include progress and supervision of technical staff and applicants are required to possess H.N.C. or equivalent qualifications, or suitable practical experience.

(b) TECHNICAL assistants to possess good fundamental knowledge of television and radio, and to be conversant with the use of laboratory test equipment; applicants should be capable of deciding own component layout and wiring prototype equipment to a high standard.

(c) PROTOTYPE wiremen, to have good practical knowledge of television and radio technique, and capable of copy-wiring to a high standard.

THE work is of an interesting nature as it is allied to prototype production and not quantity production.

GOOD opportunities exist for suitable applicants; pension scheme; 5-day week; good canteen; 25 minutes Charing Cross.

production.

GOOD opportunities exist for suitable applicants; pension scheme; 5-day week; good canteen; 25 minutes Charing Cross.

WRITE, giving full details of experience, age and salary required, to:
CINEMA-TELEVISION, Ltd., Worsley Bridge Rd., Lower Sydenham, S.E.26.

IMPERIAL College, London, S.W.7.

TECHNICIAN required for X-ray investiga-tions; salary £415 plus London Weighting £20-£30 according to age.—Applications giving qualifications, to Head of the Geology Depart-

HER MAJESTY'S Oversea Civil Service. APPLICATIONS are invited for the following

DOST:—
TELECOMMUNICATIONS engineer, Posts and Telegraphs Department, Sierra Leone.
DUTIES cover all general branches of telecommunications engineering, maintenance and
construction of overhead and underground line
plant, all types of telephone exchanges, telegraph apparatus, and point to point radio
networks.

graph apparatus, and point to point radio networks.

APPOINTMENT is either pensionable in the salary range £964-£1.652 per annum gross or on contract for two tours of 18-24 months each, in the salary range £1.042-£1.857 per annum gross, point of entry dependent on experience or war service. A gratuity of £37/10 for each completed 3 months satisfactory service is payable on contract appointments. Free first-class passages for the officer, his wife, and up to two children. Government quarters are provided, if available, at low rentals. Leave is granted at the rate of 7 days for each month of resident service.

CANDIDATES should be A.M.I.E.E. or have passed or be exempt from Parts A and B of the Institutions examination. A sound knowledge of the theory of telecommunications engineering is necessary and extensive experience of its application.

APPILY in writing to the Director of Recruitment, Colonial Office, Great Smith St., London, S.W.I. giving briefly age, qualifications and experience. Mention the reference number BCD 108/15/03. [5468]

I JLTRASONIC research and development

ULTRASONIC research and development.

THERE are progressive posts for young physicists or engineers in an expanding department concerned with the application of ultrasonics to non-destructive testing; energy and ability more important than qualifications but degree standard desirable; some electronic aptitude a distinct advantage.

SALARIES will be paid according to qualifications, experience and ability but are based on generous scales and adequate payment during illness and pension schemes, etc., are in operation.

APPLICATIONS can be made in strict confidence and should include details of education, experience, age and salary required and be addressed to:


PERSONNEL Manager, Kelvin & Hughes, Ltd., New North Rd., Barkingside, Essex. [5404]

E.M.I. ENGINEERING DEVELOPMENT, Ltd.

A vacancy exists for an Electronic Engineer to undertake inter-company liaison duties in connection with the distribution and design of telemetry equipment; a wide experience of electronic engineering including V.H.F. techniques is essential; experience of telemetry equipment and ability as a technical writer would be an advantage; please write with full details to—Personnel Dept, (ED/266), E.M.I. Eng. Dev. Ltd., Hayes, Middlesex. E.M.I. ENGINEERING DEVELOPMENT, Ltd.

AIRCRAFT Electronic Equipment.

AN extremely interesting vacancy has arisen within the company for an engineer to take responsibility for the solution of problems associated with the installation of all types of electronic equipment in aircraft. The successful applicant must have had wide experience in this field: he must appreciate both the aeronautio and the electronic engineer's viewpoint. The post is pensionable, the salary will be commensurate with ability and experience, and the prospects are excellent.—Please reply.—In the first instance, to Personnel Dept. (ED/241), E.M.I. Engineering Development, Ltd., Blyth Rd., Hayes. Middlesex. [5450]





Lightweight High Resistance (4,000 ohms). Complete with cord. 17/6

Ideal for CRYSTAL SETS The "TYANA" Standard Soldering Iron

Adjustable Bit.Weight approx. 4 oz.

Heating Time 3 min.
40 Watt economy Consumption.

 Standard Voltage Ranges. 14/11

Replacement Elements and Bits always available.

KENROY LIMITED 152/297 UPPER ST., ISLINGTON, LONDON, N.1.

Telephone: CANonbury 4905-4663

ARC 1 VHF Transmitter/Receivers installations. R89B/ARN5 Glide Slope Receivers. ARN7 Radio Compass installations.

The above and many other American radio equipments in stock at Croydon Airport. PHONE, WRITE OR CALL:

AVIONICS LIMITED, **CROYDON AIRPORT, SURREY**

Telephone: CROydon 8396/7/8.
'Grams: Aeradio, Croydon.

NEW S.T.C. AND "WESTALITE"
SELENIUM RECTIFIERS Largest L.T. S Largest L.T. Latest Current range in Great Britain. L Products. NOT Surplus.

CURRENT PRICE LIST

INCLUDING $7\frac{1}{2}\%$ INCREASE S.T. & C. E.H.T. K3j.15, 4/9; K3/45, 8/10; K3/50, 9/4; K3/100, 15/10; all post 4d. extra. BRIDGE CONNECTED FULL WAVE. 17 v. 1/2 a., 17/6; 16 a., 28/-; 2.5 a., 31/-; 3 a., 32/6; 4 a., 37/6; 5 a., 40/6; all post free. 33 v. 0.6 a., 26/-; 1 a., 30/-; 1.5 a., 48/6; 2. a., 55/-; 3 a., 56/-; 4 a., 67/-; 5 a., 72/-; all post 1/3. 54 v. 1 a., 41/6; 1.5 a., 67/-; 2 a., 74/-; 3 a., 75/-; 5 a., 65; 72 v. 1 a., 53/-; 1.5 a., 84/-; 2 a., 87/-; 3 a., 99/-; 5 a., 132/-; 100 v. 1 a., 75/-; 1.5 a., 66; 2 a., 138/-; 3 a., 144/-; 5 a., 188/-; all post 1/6. BRIDGE CONNECTED WITH 7^2_2 in. SQUARE COOLING FINS. 17 v. 6 a., 53/-; 10 a., 60/-, post 1/10. BRIDGE CONNECTED HEAVY DUTY FUNNEL COOLED, or 7^2_2 in. SQUARE

BRIDGE CONNECTED HEAVY DUTY FUNNEL COOLED, or 7½in. SQUARE COOLING FINS. Both types, same price. 17 v. 12 a., 110/-; 20 a., 126/-; 30 a., 176/-; 50 a., 275/-; 33 v. 6 a., 99/-; 10 a., 112/-; 12 a., 180/-; 20 a., 202/6; 54 v. 6 a., 130/-; 10 a., 152/-; 72 v. 6 a., 166/-; 10 a., 192/-; 100 v. 6 a., 237/6; 10 a., 275/-; all post 2/2.

"WESTALITE" (BRIDGE), 12-15 v. D.C. 1.2 a. 17/-; 2.5 a., 29/10; 5 a., 34/-; 10 a., 58/8; 20 a., 107/-; 30 a., 155/8; 50 a., 252/-; 24 v. 1.2 a., 17/-; 2.5 a., 29/10; 5 a., 54/10; 10 a., 99/8; 20 a., 189/4; 36 v. 1.2 a., 29/10; 2.5 a., 54/10; 5 a., 75/2; 10 a., 140/6; 100 v. 2.5 a., 104/10; 5 a., 178/-; 10 a., 35/6. E.H.T. RECTS., 14D, 134, 23/8; 36 EHT 60 34/2; 18RA, 1-1-16-1, 11/10; all post extra.

Wholesale and Retail. Special Price for Export and Quantity

T. W. PEARCE

66 GREAT PERCY STREET, LONDON, W.C.1 Off Pentonville Rd. Between King's Cross and Angel

DEPENDABLE RADIO SUPPLIES

12a TOTTENHAM STREET, W.I TEL: LANGHAM 7391/7392 I minute Goodge St. Station

SERIES WOUND FRACTIONAL H.P. MOTOR 1/100 H.P.



27 v. input, output 7,000 r.p.m. at 0.63 amp. 12 v. input, output 2,800 r.p.m. at 0.25 amp. 6 v. input, output 380 r.p.m. at 0.5 amp. Price 17/6, P. & P. 2/-.

AMERICAN 807 VALVES

Brand new. Individually boxed Price 6/- each. Special price for quantities P. & P. 6d.

INERT CELLS

1.5 volts

Fill with water to render active. No charging needed and will

Price 2/6. P. & P. 9d.



ROTARY TRANSFORMERS



H.T.31 Input 11.5 v. Output 250 v. at 125 mA.

H.T.32

Input II.5 v Output 490 v. at 65 mA.

H.T. 31, 55/a, Post 2/a H.T. 32 30/a, Post 2/a.

SPECIAL OFFER

American Bulbs 6-8 v. .25 amp., M.Bc., 6/- per dozen. 12-16 v. .1 amp., M.Bc., 7/6 per dozen. Post free.



DYNA-MOTORS Size 41"x21'

D.C. Input Output 285 Volts .075 Amps. Price 37/6 ea. P.P 2/-27 Volts or 12 v. 1.75 Amps.

SPEAKER BARGAINS

5" P.M. Speakers

14/6 each. Postage & Packing 2/-.

12" PM, Speakers

32/6 each. Postage & Packing 2/6.

Quantity and Export Enquiries Invited. Callers also welcome,

Open Monday to Friday 9.30-5.30. Saturday 9.30-1.

TERMS—CASH WITH ORDER AND C.O.D.
DEPENDABLE—ALWAYS DEPENDABLE

SITUATIONS VACANT

E.M.I. ENGINEERING DEVELOPMENT, Ltd.

FELTHAM (Middlesex) Laboratories.

THE Company, whose interests range within the electronic field from research to engineering design problems, require additional personnel to work on a number of Government contracts. The following grades of staff are needed:—

contracts. The following grades of staff are contracts. The following grades of staff are needed:

SENIOR Engineers, whose responsibilities will be to initiate and control programmes of original investigation into radar systems, airborne computors and specialized aerial problems. Considerable general electronic experience and some experience in the relevant field, together with a good Honours degree, is essential. (ED/297.)

INTERMEDIATE Engineers, who will be technically capable of leading small development groups and will also be able to deal with drawing offices, workshops, and trials organizations. An Honours degree, H.O., or equivalent of the staff of the

TELECOMMUNICATIONS engineer required for CYPRUS Inland Telecommunications Authority for one tour of three years in the first instance with the prospect of a second tour. Salary scale £1,400 rising to £1,500 a year with gratufy at rate of £150 a year. Free pulsages. Outhtallowance £30. Free furnished house a Liberal leave on £150 a year. Free pulsages. Outhtallowance £30. Free furnished house hold C. & G. Full Technological Certificate or equivalent and have at least 10 years' experience as an executive engineer with the C. P.O. or equivalent employment in the contraction and maintenance of 20 type construction and maintenance of 20 type construction and associated Carrier and V.F. telegraph equipment and other duties associated with the running of a telecommunications section. Write to the Crown Agents. 4, Millbank London. S.W.I. State age. name the different duties associated with the running of a telecommunications because the contraction of the c TELECOMMUNICATIONS engineer required

A VACANCY exists for an Engineer in the BROADCASTING Department, Federation of Malaya.

DÜTTES include the supervision of the installation, operation and maintenance of broadcasting studios, recording channels and medium power short and medium wave transmitters. APPOINTMENT is on contract for 3 years in the first instance in the salary range £1,145-£2,119 per annum, point of entry depending on experience and service in the Forces, plus a non-pensionable expatriation allowance for married candidates varying between £91 and £259. A substantial variable cost of living allowance is also payable. A gratuity at the rate of £50-£70 is payable for every 3 months satisfactory service Government quarkers are provided if available at low rentals. Free passages are provided for the officer, his wife, and up to 3 children under 10 years of age. Free medical attendance is provided. Leave is granted at the rate of 45 days for each year of resident service.

CANDIDATES should be between 23 and 35 years of age, and must have rassed, or be exempt from. Sections A and B of the examination for A.M.I.E.E. They should also have had at least 2 years' experience with a broadcasting organization or with a commercial firm manufacturing allied cquipment.

APPLY In writing to the Director of Recruitment. Colonial Office. Great Smith St., London, S.W.I., giving briefly age, qualifications and experience. Mention the reference number. A VACANCY exists for an Engineer in the BROADCASTING Department, Federation of

GOVERNMENT OF THE FEDERATION OF

COMPLETE EQUIPMENT FOR EXTENDED AERIAL AND WIRED T/V SYSTEMS

SOURCE CHANNEL AND BAND CON-VERTER A.G.C. UNITS, COMBINERS, SPLITTERS, EQUALISERS, LOAD AND SPLITTER UNITS. INCLUDING ALSO—



WIDE BAND CHAIN AMPLIFIER MARK III


THE repeater for Band I—F.M.—Band 3 extended aerial systems. Gain 20 db \pm 2 db over entire spectrum 40 to 220 mc/s. 75 ohm in and out.

AND WIDE BAND LINE REPEATERS TYPE 3

EXTENSIVELY used for urban T/V Relay co-axial cable systems. Indoor or weather-proof outdoor models. Incorporating line powering devices and special input circuit to maintain preceding cable load throughout the band.

Gain 33 db ± 1 db, 40 to 70 mc/s. 75 ohm in and

Comprehensive lists of all above on request.



TURRET TYPE TUNERS

12 CHANNEL T/V

For 13, 16, 34 mc/s. vision I.F. and incorporating coil segments for any channels in Band 1 and 3.



H.F. INDICATOR METER TYPE 2

20 m/v to 2.5,v. in 3 ranges, 3 to 300 mc/s. Small insulated probe. Shunt C at R.F. only 1.5 pf. Stabilised Valve Bridge Circuit. A sensitive R.F. transfer indicator.

Telefusion (Engineering) Ltd. Teleng Works Church Road, Harold Wood, Romford, Essex Ingrebourne 290!

LYONS RADIO LTD.

TRANSMITTER/REDEIVERS TYPE 22. Frequency range in 2 switched bands, 2-4.5 and 4.5-8 Mc/s. Oontrols include R/T. and C/W. switch with provision for netting, 21n. dia. meter on panel front for indicating operating voltages. With 13 valves (5-ARF-12's, 2-ARS's, 3-VTD2's and 1 each ARP34, CV65 and ARDD5) and rotary transformer power pack for 12 v. D.C. incot. In fair condition. PRICE 24/19/6. carriage 12/6. HEATER STRIPS. Metal clad, approx. 22; x 1; x 3/16/in, black heat. Rated at 230 v. 475 watts. Conceting terminals at one end and a fixing hele at each end. PRICE 4/6 each. Postage up to 3 1/3; 4-6 1/8; 7-12,2/6.

TYPE LSH75, 3 × 3 × ‡in., for handling up to 6 watts.

TYPE LSR75. 3×3 \times $\frac{1}{2}$ in., for handling up to 6 watts. PRICE 12/6.

TYPE LSR 518. $7 \times 2 \times \frac{1}{2}$ in., for handling up to 12 watts. PRICE 17/6.

TYPE LSR 100. $6 \times 4 \times \frac{1}{2}$ in., for handling up to 21 watts. PRICE 21/-. ROTARY SWITCHES. An assembley containing five paxolin wafers each single pole 6 way. PRICE 3/-each. 3 for S/3. 6 for 15/-. 12 for 25/-. Post any qty..1/9.

3 GOLDHAWK ROAD, (Dept. M.W.), SHEPHERD'S BUSH, LONDON, W.12

Telephone: Shepherd's Bush 1729

LOUDSPEAKER CABINETS

For W.B. GOODMANS KELLY and JENSEN

STANDARD BASS REFLEX CABINETS Fully finished in Walnut, Mahogany or Oak biness for 8" Speakers £9. 10" Speakers £9.10.

Cabinets for 8" Speakers £9. 10" Speaker 12" Speakers £10. Carriage paid.

Demonstrations without Appointment

You can see your cabinet being made in our cabinet-making workshop. Cabinets made to order.

Armstrong Chassis and Amplifiers.

LOUDSPEAKERS.

Open till 5.30 Saturdays.

A. DAVIES & CO. (Cabinet Makers) 3 Parkhill Place, off Parkhill Road, London, N.W.3. GULLIVER 5775.

ANNUAL SALE

Rogers Baby d/l, 17 gns. AMPLIFIERS Sound Sales A-Z Junior, £16/18/6. Sales Miniature £4/19/6. Trix Junior, £12/19/6. Armstrong FC48, 171 gns. Sound Sales DX7, £17/10/-. Leak Varislope, pre-amps., £6/19/6.

TUNERS. Chapmans S/4, 12½ gns. Goodsell VS/AM, £5/19/6. Lowther Tuner, 15 gns. C.R. F/M. Tuner, 91 gns.

SPEAKERS. Axiom 80, £17/15/-. Tannoy D/C., £22/10/-. Wharfedale W10c/s., £7/19/6. Super 5, £4/19/6. Bronze 8, 69/6. Sound Sales Phase Inverter, £12/10/-.

GRAM UNITS & CABINETS. Garrard RC75, 9½ gns. and M-type 3-speed units, £4/19/6. Collaro RC54 aut., 12 gns. Decca C & H heads, 29/6 each. Acos 19, 19/9 each. Contemporary R/G Cabinets, £7/12/6. Hi-F. Console equipment Cabinets, £6/19/6, polish

HOLLEY'S RADIO

285, CAMBERWELL ROAD, S.E.S. Phone RODney 4988. Open all day Saturday.

SITUATIONS VACANT

A SSOCIATED ELECTRICAL INDUSTRIES.

RESEARCH Laboratory. ELECTRONICS Research RESEARCH Laboratory.

ELECTRONICS Research Assistant and Laboratory Assistant required for Nuclear Physics Section, The Research Assistant should have a degree, H.N.C. or equivalent, with knowledge of pulse techniques, feedback amplifiers, etc., and be able to take responsibility for testing, modifying and maintaining complex electronic equipment, and to undertake an increasing amount of design work. The Laboratory Assistant should have G.C.E. with mathematics and a science subject; O.N.C. and/or service experience would be an advantage.

tage.

THE appointment would be pensionable.
A FIVE-DAY week is worked.
THE Laboratory is situated in pleasant rural surroundings near Reading, with a train service to London (one hour).
PLEASE write, giving full details of qualifications and experience, and quoting reference No. N/R/G/A/1, to Personnel Officer.
RESEARCH Laboratory.
ASSOCIATED ELECTRICAL INDUSTRIES Ltd., Aldermaston Court, Aldermaston, Berkshire.

Shire. [5457]

To men who are interested in working Overseas, a Large electronics organization is prepared to offer short-term engagements from one to three years to skilled radio mechanics for workverseas; vacancies particularly suitable for ex-Service N.C.O.s; rates of pay are high and average 275 per month plus all found when abroad; suitable training given in U.K.; permanencies will almost certainly be offered to men who show exceptional aptitude and keenness with a view to further training as learn leaders; candidates must be single, medically fit and willing to work anywhere in the world.—Box 7517.

BOX 7517.

ROYAL AIRCRAFT ESTABLISHMENT reELECTRONIC Mechanics
ELECTRICAL Fitters
AIRCRAFT Electrical Fitters
AIRCRAFT Electrical Fitters
Fatte of pay on entry 158/10+10/- or 158/10+
38/- merit lead for a 44-hour 5-day week; with
prospects of re-assessment of rate within one
to three months with any increase back-dated
to date of entry.
PROSPECTS of advancement to higher rates of
pay. Merit lead can rise to 70/-.
EXCELLENT welfare, sports and canteen
facilities.

facilities.

APPLICATION to Director, Royal Aircraft
Establishment, Farnborough, Hants, giving full
details of apprenticeship, training and experi-

SCUNTHORPE Hospital Management Committee.
LINCOLNSHIRE Radiotherapy Centre (50

LINCOLNSHIRE Radiotherapy Centre (Sobeds).
PHYSICS Laboratory Technician.
IMMEDIATE vacancy; duties concerned with application of physics to medical problems, maintenance and servicing electrical equipment including high voltage X-ray sets and electronic aquipment used in radio-isotope work; general knowledge of electronic principles essential and orevious experience in hospital physics department desirable; educational qualifications Inter 3.Sc., O.N.C.(Elec. Eng.) or equivalent; practical experience will be considered in lieu of other qualifications; present salary scale £450 X£15(3) X£20(1) to £515; hours, 35 weekly, holidays, 4 weeks.—Further information and form of application from Group Secretary, War Memorial Hospital, Scunthorpe. [5493]

A SSISTANT Technical Supervisors required by the Migerian Broadcasting Service for one tour of 12-24 months in the first instance: candidates may be appointed (a) on agreement with prospect of permanent and pensionable employment in the salary scale (including inducement addition) 2750 rising to £1,284 a year, or (b) on contract terms with salary scale (including inducement addition) 51,284 a year, or (b) on contract terms with salary scale (including inducement addition) 51,284 a year, or (b) on contract terms with salary scale (including inducement addition) 50 £100,155 for 15,000,155 for 15,000,1 A SSISTANT Technical Supervisors required

ence, and quote M2C/30482/MJ. and experience ence, and quote M2C/30482/MJ. and cutters required by the DESERT Locust Control. East Africa High Commission, for one tour of 12-36 months in the first instance; salary scale (including inducement pay and a variable cost of living allowance according to posting) £772 rising to £1,476 a year with gratuity on termination of service; outfit allowance £50; free passages; liberal leave on full salary; candidates should have practical and preferably field experience of the maintenance £and operation of low- and medium-power H.F. transmitter-receivers (currently American E.610 and British Reditor, 12,124 and 12,124

This Month's Offers

MOTOR ALTERNATORS. Brand new surplus. 24 volts D.C. input, 115 volts 115 v.A. 3 ph. 400 cycles output, P.F.75 speed 12,000 r.p.m. 110 volts D.C. input 68/125 volts 1.25 kVA. 500 cycles S.P. Write for special leaflet.

WAVEMETERS. T.E.149 new surplus in maker's original carton, with crystal, instruction manual and box of spares. 200 kc/s to 30 Mc/s, accuracy guaranteed 0.005 per cent. £25. Write for leaflet.

TRANSFORMERS. Double wound or auto made to specification at short notice; several stock sizes available, from 50 watts to 10 kVA. Write for list.

A.C. LIGHTING PLANT. Lister-Mawdslay 15 kVA. Diesel Electric. 27 h.p. 3/cyl. Lister engine with 230 volt 65.3 amp. 50 cy. S.P. Generator, exciter, regulator and s/bd. on trailer with towing and parking brakes.

Leslie Dixon & Co.

Dept. A. 214 Queenstown Road, London, S.W.8

Telephone : MACaulay 2159

PROVED The finest method for cleaning records

Already over 5,000 enthusiastic users

"Dust Bua" AUTOMATIC GRAMOPHONE RECORD CLEANER PATENT APPLIED FOR

Price reduced to 17/6 (plus 7/- purchase tax)

From your local dealer or

CECIL E. WATTS

Consultant and Engineer (Sound Recording and Reproduction Oakleigh Grange, High Cross, nr. Uckfield, Sussex

Make your own Tape Recorder with the new

ASPDE

Tape Deck Kits. Two Models COMPACT DECK

7½"x11"-5" reels-kit £7.10.0 STANDARD DECK

 $10\frac{3}{4}$ "x15"—7" reels-kit £8.10.0

Easy to assemble, full instructions and drawings, first-class motor, High-fidelity heads of the Latest Design, and the new

AMPLIFIER KIT

Send stamp for full particulars to:-

W. S. ASPDEN

10, Market Street, Wesham, Kirkham, Lancs.



W. T. HENLEY'S TELEGRAPH WORKS CO. LTD 51/53, Hatton Garden, London, E.C.1

.............



It has been found possible to publish this encyclopaedic work at a reduced price of 60/- net. Written by a leading authority, It contains all the presentday knowledge of the essential methods and techniques of radio and radar. It is profusely illustrated and excellently produced. From all booksellers,

SITUATIONS VACANT

ULTRA ELECTRIC, Ltd., Western Ave., Acton, London, W.3, REQUIRE the following engineering staff for permanent, responsible posts in their expanding organisation; excellent conditions in modern laboratories, attractive salaries; pensions scheme.

laboratories, attractive salaries; pensions scheme.

1. TELEVISION Development.
(a) CENTOR Engineers with good academic qualifications and experience in R.F. circuit design or pulse and scanning techniques.
(b) JUNIOR Engineers with academic qualifications or development experience.

2. RADIO Development.

RADIO Development.

RADIO Development Engineers with good academic qualifications and experience; some experience of AM/FM receiver design an advantage.

advantage

5. ELECTRONICS.
(a) SENIOR Electronic Engineers capable of nandling teams engaged on research and development of:—
(i) U.H.F. and V.H.F. communication sys-

(ii) ELECTRONIC navigation systems.

iii) DEVELOPMENT of transistor applica-

tions.

(iv) INDUSTRIAL application of electronics.

(b) JUNIOR Engineers with suitable qualifications and/or experience of work in the above

(b) JUNIOR Engineers want automated the above the fields.

4. SERVO Mechanisms.

(a) SENIOR Engineers for the development of electric servo control equipment for application to aircraft. Knowledge of magnetic amplifier techniques desirable.

(b) JUNIOR Engineers to assist in above work.

(c) LABORATORY Assistants required with a knowledge of instrumentation and component testing.

knowledge of the testing.

5. TEST Equipment.
(a) DEVELOPMENT Engineers for design and development of production test equipment for T.V. radio or contract work. H.N.C. standard

T.V., radio or contract work. H.N.C. standard and experience.

(b) JUNIOR Engineers with qualifications and preferably with some experience.

(c) LABORATORY Assistants for measurements section; experience of calibration and certification of electronic equipment essential.

5. MECHANICAL Laboratory.

JUNIOR Development Engineers for mechanical test laboratory work; should have practical training. O.N.C. or equivalent qualification. Drawing office experience an advantage.

APPLICANTS are requested to write to the Personnel Manager (mentioning the post desired) and give full details—in confidence—including experience, qualifications, age and salary required; Saturday morning interviews arranged if desired.

[5307]

DRAUGHTSMAN with mechanical design experience is required for the ELECTRONICS DIVISION of Saunders-Roe, Ltd. Applications are invited from suitably qualified men, especially those with a basic knowledge of the principles of Electronics plus experience in the design of electromechanical transducers, servomechanisms and electronic assemblies.

transducers. Servomechanisms and electronic assemblies.

HOUSING assistance, pension and assurance schemes and other amenities can be offered.

THOSE interested should write, quoting raf, www.fea and giving defails of age, experience, the control of a group of Companies operating a radio and television business require the following:

A. YOUNG Electronic Engineer to take control of a group of branches in Derby area.

B. Young Electronic Engineer to take control of a group of branches in Derby area.

C. University Graduate for electronics factory in Ersex.

APPLY BOX 7495.

APPLY Box 7495. [5417

CENTRAL ELECTRICITY AUTHORITY. Research Laboratories. Leatherhead, require in the electronics and instruments section: SECOND Assistant Engineers to be resoonsible for carrying out experimental testing and development work in the laboratory and in the field; two vacancies exist and candidates should have a good honours degree, sound theoretical knowledge and a wide practical experience in one of the following fields: (a) protective systems, relays, control gear and similar devices as embloyed in the Central Authority's or the Electricity Board's systems. (b) analogue or digital computing equipmen and techniques, of suffering the control systems. SALARY N.J.B. Grade 2, 295—21,275 p.a. FOURTH Assistant Engineers to assist in carrying out experimental testing and development work in the laboratory and in the field: candidates should have a degree or equivalent qualifications and ability to apply undamental knowledge to a variety of roblems.

price 60/- net.

"... the most ambitious and the most useful British textbook on the subject published in the last few years."

P.O. Electrical Engineers Journal.

PITMAN

Parker Street, Kingsway, London, W.C.2

In the most ambitious and the most useful British textbook on the subject published in the last few years."

P.O. Electrical Engineers Journal.

PITMAN

Parker Street, Kingsway, London, W.C.2

GALPIN'S

408 HIGH STREET, LEWISHAM, S.E.13 Tel.: Lee Green 0309, Nr. Lewisham Hospital TERMS: CASH WITH ORDER (No. C.O.D.) All Goods sent on 7 days approval against cash

Notice: Owing to increases in Freight and Copper Wire prices we have no alternative but to increase our prices accordingly; all prices quoted are carriage paid unless otherwise stated.

MAINS TRANSFORMERS. Input 200/230 mains iransformers. Input 20/1/23 volts OUTPUT 0/9/18 Volts at 3/4 amps., 25/- each; another output 12½/0/12½ volts 2 amps., 25/- each; another suitable for soil heating, garage lighting, etc., 0/14/17½ volts, 20/25 amps., 52/6 each; another 4 volts 20 amps. twice, 35/- each EX-GOVT. ROTARY CONVERTORS 24 volts D.C. Input 50 volts 50 cycles, I phase at 450 watts. OUTPUT (complete with Step up Transformer) from 50 volts to 230 volts, £13/10/.

EX-NAVAL ROTARY CONVERTORS 110 volts D.C. Input, Output 230 volts 50 cycles 1 phase 250 watts capable of 50 per cent, overload, in good condition, guaranteed weight approx. 110 lb. £13/10/- each.

HIO Ib. £13/10/- each. MAINS TRÂNSFORMERS all 200/250 volts primaries (New) Heavy duty Output combination of 0/6/12/18/24/30/36 volts 4/5 amps., 38/6 each. Ditto 6/8 amps., 51/6 each. Ditto 15 amps. Output 75/- each. Another with combination of 0/6/12/18/24 volts 6/8 amps., 51/6 each. Ditto 10/12 amps., 58/6 each. Ditto 25/30 amps. Output 85/6 each.

WELDER MEDIUM SPOT FORMERS. Input 200/250 volts, OUTPUT combination of 0/2/4/6/8/10/12 volts at 50/70 amps. £7/7/6 each. Ditto 120/150 amps. Output, £7/10/-

each. PRE-PAYMENT I/- SLOT METERS 200/250 volts A.C. 10 amp. size only, 100 per cent. over-load set at 2d. per unit (guaranteed 12 months), £3/17/6 each. Ditto credit type 10 amps. only,

RECTIFIERS-FOR CHARGERS 6 or 12 volts Output 2 amps., 9/6 each, 4 amps., 22/6 each, 6 amps., 36/- each. MAINS TRANSFORMERS

amps., 36-each. MAINS TRANSFORMERS to suit, 251-, 301- and 46/6 each respectively. EX-CANADIAN EX-GOVT. ROTARY TRANSFORMERS for No. 19 receiver. Input 18-20 to suit, 251-, 301- and 46/6 each respectively. Ex-CANADIAN EX-GOVT. ROTARY TRANSFORMERS for No. 19 receiver. Input 18-20 to suit 10 M/amps.; also another output of 500 volts 110 M/amps.; also another output of 500 volts 50 M/amps. completely smoothed, 30/1- each. AUTO WOUND Voltage changer TRANSFORMERS. Tapped 0/110/200/230/250 volts 200 watts, 48/6 each; 3500 watts, 57/6 each; 500 watts, 48/6- each; 1,000 watts, 46/5/- each; 500 watts, 48/5/- each; 3,000 watts, 4/1/10/- EX-RA_F, ROTARY TRANSFORMERS. Input 24/28 volts D.C. OUTPUT. 1,200 volts 70 M/amps. 4 hour rating, 10/- each. Ditto 18/24 volts D.C. Input 450 volts 50 M/amps, Output constant, 25/- each. These latter ones can be used as motors off A.C. mains with a little alteration. alteration

alteration.

LARGE RECTIFIERS output 50 volts 1 amp, with an input of 70/75 volts A.C., 10/-each. Ex-R.A.F. MORSE TAPPING KEYS, 5/- each. SINGLE EARPHONE with carbon microphone 40 Ohms, 8/6 each.

ROTARY CONVERTORS. Input 24 volts D.C. Output 50 or 100 volts A.C. 500 cycles 1 phase at 300 watts, £8/10/, each.

VOLTMETERS Switchboard type, 6 inch scale, 0 to 200 volts, 25/- each. Ditto 0 to 100 volts, 25/- each. EX-R.A.F. 1154 TRANSMITTERS complete

EX-R.A.F. 1154 TRANSMITTERS, complete with valves. Complete in TRANSIT CASE. AS with valves. NEW. 45/ NEW. 45/-.
EX-GOVT. E.H.T. TRANSFORMERS. Large

type. Two transformers in one case in Oil input 230 volts OUTPUTS 4 or 5.5 K.V. at 30 M/amps., 6.3 volts 2 amps., 4 volts 3 amps., 2 volts 2 amps. about 2 amps. These transformers can be used separately out of the case, size dismantled approx 3½in. x 3in. x 3in. and 5½in. x 5in. x 4½in., £4/5/-


ELECTRIC LIGHT SLOT METERS,

ELECTRIC LIGHT SLOT METERS, 6d. slot, for 5d. per unit 5 amp. size only 52/6 each, all for 200/250 volts mains (A.C.).

ROTARY CONVERTORS (New) 230 volts D.C. Input 230 volts A.C. 50 cycles I phase. Output at 8 amps., 2,000 watts, complete with starter. 435 each, C/forward.

Any TRANSFORMERS made to order within 7 days from date of order. Please ask for quote. Numerous other items in stock. Please ask for quotestation.

quotation.
Clients in Eire & Northern Ireland, please ask
Clients in Eire & Carriage charges. The above for quotation as to carriage charges, charges apply only to England.



mains or low voltage supply. Bit sizes 3/32 to 3/8 inch. Full details in booklet S.P.5. from sole LIGHT SOLDERING DEVELOPMENTS LTD.,

106, GEORGE ST., CROYDON, SURREY.

-Tel: CROydon 8589-

ENGRAVING

Electronic Equipment, Scales, Indicators, etc. Send or phone your requirements.

A.G. ENGRAVING

88 Bedford Hill, Balham, S.W.12 Balham 7085

METER REPAIRS



All types · Any make Single and Multi-range repaired and recalibrated

Meters converted and re-scaled PHONE FOR IMMEDIATE SERVICE

THE ELECTRICAL INSTRUMENT REPAIR SERVICE

329 Kilburn Lane, London, W.9 Tel.: LADbroke 4168



STEREOPHONIC HEADS FOR REPRODUCING THE NEW "STEREOSONIC" TAPES

Type R/P/S is suitable for recording and play-back of either "Stereosonic" or single, half track and full track recordings PRICE 9gns. Also other types of heads, coils, inductances, transformers, etc. Special heads also available for striped cine films

P. A. MARRIOTT & CO., SUNLEIGH WORKS, SUNLEIGH RD., ALPERTON, MIDD X. (Wem. 7493)

SITUATIONS VACANT

JUNIOR electronic engineer/wireman required to assist in design and construction of electronic and electron-mechanical devices. PLEASE apply to Chief Engineer, Pye, Ltd. St. Andrew's Road, Cambridge.

St. Andrew's Road, Cambridge. [5458]

TOP grade service engineers required for expanding company; excellent salary and prospects.—Apply to Telefonic Radio, Ltd., 3a, Church St., Slough, Bucks.

BUSH RADIO, Ltd., have a number of vacancies in their Design Laboratories in London and Plymouth, for work in the following fields:—TV, Colour TV, U.H.F., V.H.F., F.M., Transistor Applications, and interesting Government contracts, including pulse and microwave techniques.

techniques.
APPLICATIONS for these vacancies are in-

techniques.

APPLICATIONS for these vacancies are invited from:—
(1) SENIOR Development Engineers with B.Sc., degree or equivalent qualification, and several years' experience of design and engineering development for eventual production.
(2) ENGINEERS and Physicists with good qualifications, but limited practical experience.
(2) ENGINEERS and Physicists with good qualifications, but limited practical experience.
(3) ENGINEERS and Physicists with good qualifications, but limited practical experience.
(4) LABORATORY Engineer will 5 to 5 radio or television receiver or circuits.
(4) LABORATORY Assistants to carry out experimental work under guidance from seniors.

THE positions offered are permanent, pensionable and progressive. Housing assistance may be arranged in approved cases.

ERPLY, in first instance, with full details of qualifications, experience and salary required quotting Ref. ENG/PCK.1. to the Personnel Mapager, Bush Radio, Ltd., Power Road, Lordon, W.4.

ERBORNORTH), Ltd., Bridg-

Lordon, W.4. [5426]

A. T. & E. (BRIDGNORTH), Ltd., BridgAnorth, Shropshire, have the following
vacancies in their telecommunication drawing
offices:—

(a) DEPUTY chief draughtsman with several
years' experience in the design and checking of
telecommunication equipment and electro
mechanical apparatus.

(b) DRAUGHTSMAN designer for work on layout and light engineering products associated
with radio and telecommunications.

(c) DRAUGHTSMAN-Checker with workshop
experience and knowledge of modern producttion manufacture of electronic and telecommunication equipment.

(d) DRAUGHTSMEN with workshop experience
for design and detailing of electro-mechanical
apparatus.

ALL these posts offer excellent opportunities
to keen men in an expanding organisation;

apparatus.

ALL these posts offer excellent opportunities to keen men in an expanding organisation; salary £500-£850 per annum according to experience; 5-day week, pension scheme, assistance with housing for senior staff where

required.

APPLICATIONS to the Chief Draughtsman, stating age, qualifications and experience. [5430

TV Field Service Engineers required to take over maintenance on sub-contract basis at £90 per month, only top men need apply.—Box 7538.

ADIO engineer/mechanic, first class, 12 months overseas; excellent opportunity large firm engineers; write experience, references, age, Box 6338.

CHIEF Engineer for radio and TV test equipment factory; qualified man with mature experience in similar post offered good salary and profits bonus; pension scheme.—Box 601

RADIO Luxemburg require assistants in their recording studios, a knowledge of audio equipment essential.—Apply to the Chief Recording Engineer, 38 Hertford St., W.L., [5,275] 15475

UNIVERSITY College London (Gower St., W.C.1) requires electronics technician for research work in anatomy dept.—Application forms from Secretary, quoting Anatomy/8[cara_

NSPECTOR (chief) required for approved A.I.D. organization, preferably with specialised knowledge of aircraft radio consectors and similar assemblies; N.W. district.—Box 7742.

RELAY Contact Setters required, preferably experienced with G.P.O. type relays, good wages and overtime, excellent prospects for advancement.—Please apply Keyswitch Co., 126, Kensal Rd., W.10.

A VACANCY exists for an engineer to take A charge of an expanding department engaged on the testing of a wide range of electronic equipment. Applicants should have the following qualifications:—

(a) ABLITY to organize and control staff.

(b) A SOUND technical background, with preferably a H.N.C.

(c) EXPERIENCE of V.H.F. and pulse techniques.

(d) EXPERIENCE of A.I.D. and I.E.M.E. pro-redure an advantage.

APPLY Personnel Officer, Airmec, Ltd., High Wycombe, Bucks.

RADIO Technicians, experienced in testing and faultfinding wanted for work in modern well-equipped factory on south coast; perma-nent jobs for good men; write stating rate required.—Box 6892

A vacancy exists for a service manager and a field engineer at a new branch in S.E. London, specializing in radio and television; a splendid opportunity carrying with it a salary up to four figures.—Box 7692.

A SPECIAL OFFER OF AERIAL MASTS

R.A.F. Type 50

36 ft. HIGH

9 2in. dia. Tubular Steel (Copper Plated) Sections of 4ft. length, top-section and base, Pickets, Guys and

Canvas Carrying Bags contain all items.

YOU can purchase this normally expensive MAST for a fraction of its cost, i.e.

£8.10.0 ONLY (Carr. 7/6)

The MAST is particularly suitable to take aerials for Tx., Rx., F.M. and T.V. (especially COMMERCIAL), and has many other uses.

Extra 4ft. sections can be supplied at 11/8 per section.

HATTER & DAVIS (Relays) LTD. (Dept. WW) 126 Kensai Road, London, W.10. LADbroke 0666

CHEAPER IN CABLE

All coils 20-49 yds. in length, unless requested shorter. All prices per 100 yd. tot, less supplied add 5%. Full 100 yd. coils are available add 5% to any price. 3/029 7/029 7/029 TWIN FLAT 1/044 3/029 W/E W/E

Plastic 49/- 66/2 85/- 149/- Rubber 57/9 74/3 89/9 152/9 Rubber 57/9 74/3 89/9 152/9 Single V.I.B. 24/9 31/- 52/3 EARTH WIRE 7/029 tinned copper 11/- a 100 t. lot. Send for lists of other cables, flexes, wring accessories and surplus switch and fuse gear. (We buy surplus electrical items, send details) Add part carriage to small orders, please. ERIDISCO (W) 591, Green Lanes, London, N.S.



PULLIN SERIES 100 TEST METER 10.000 n/V

21 RANGES 100 µA to 1000 V

CASE WITH TEST LEADS CLIPS AND PRODS

SENT POST FREE FOR £2.10S. deposit & eleven further monthly payments of £1. Cash Price £12.7.6,

Trith RADIOCRAFT 69-71 CHURCH GATE LEICESTER

ENGINEERS



what interests you and write for your copy of "ENGINEERING of "ENGINEERIN OPPORTUNITIES today—FREE B.I.E.T.

387 College House, 29-31. Wright's Lane. London, W.8.

BIN IN MEDIAL WEST SHIPE THE SECOND OF THE S

DIRECT FROM THE MANUFACTURER



CHASSIS ASSEMBLED and READY FOR USE MODEL F.3. 5 valves, 4 wattoutput, £14'11'11

wide range tone control
MODEL F.3.P.P. 7 valves, 6 watt
output with a "Push-Pull" stage.
Separate Bass and Treble controls
\$18'15'4

MODEL H.4. "AM/FM" chassis £27'16'0
General details of F.3 and F.3.P.P.
4 Wavebands including F.M. 7 valves with latest
miniature Cathode Ray Tuning Indicator.
For use on A.C. mains 200/250 volts.
Ferrite Rod aerial.
Latest B.V.A. Miniature valves.
Waveband coverage: 16-50, 190-550
and 900-2,000 meters.
Gram switching on wavechange switch

Gram switching on wavechange switch.
Plug-in connections for Pick-up, Speaker and Gram motor.

Negative feedback applied from output transformer secondary. Choice of horizontal or vertical dial.

Size of chassis 12in. x 8in. high x 7in.
Write also for details of:
F.M. Tuners, T.V. Converters, Tape recorders and ALL GOODS GUARANTEED

FULL TRADE FACILITIES CO. LTD.

99. Villiers Road London, N.W.2. Tel.: WILlesden 6678.

excellence in

Specialists in Sub miniature Telecommuni-cation Components.

STAND OFF INSULATOR

For 1500 volt working Overall height 1.1" Over chassis .86" Silver plated spill .35". 6BA hexagon stud chromium plated.

(Illustrations approximately actual size)

MINITRIMMER

Standard maximum capacities up to 13pF. Voltage 500 DC. Base 3" square with fixing centres for 10 BA



Details from :-

DEVELOPMENTS CO. LTD. ULVERSTON, NORTH LANCS

Tel: ULVERSTON 3306

AIR MINISTRY AND MINISTRY OF SUP-PLY require Electronic Engineers and Technicians for Research and Development Production and Inspection Branches in London

Production and Inspection Branches in London and Provinces.

AMBITIOUS men can get first-class experience which will enhance their career prospects. Salaries range up to £1,095 p.a., according to age, qualifications and experience. The normal duties attaching to most of these appointments are designed to meet the requirements of professional responsibility for corporate membership of the professional institutions and applications are specially invited for these posts from candidates who possess the educational qualifications and practical training required for corporate membership of the institutions.

tional qualifications and practical required for corporate membership of the institutions.

APPLICANTS should have a sound knowledge of theory and practice of electronic or light electro-mechanical engineering. Experience in either design, development, maintenance, inspection, production or operation of electronic, electro-mechanical, radio or radar installations and equipment or in design of igs and tools would be an advantage. All applicants should have served a recognised engineering apprenticeship or have had equivalent training in an appropriate trade. For higher grade posts applicants should either be Corporate Members of one of the Institutions of Civil, Mechanical, or Electrical Engineers or have exempting qualifications. Those lacking higher academic qualifications should have had several years post-training experience in their trade and preferably have at least H.N.C. or equivalent qualifications.

APPLICATION forms from M.L.N.S., Technical and Scientific Register (K), 26, King Street, London, S.W.I., quoting D.558/5/AHR.

TV/Radio Engineers required, experienced, able to drive; permanent pensionable positions, good salary.—Apply Mr. Piggott, Affred Imhof, Ltd., 9a, Mildmay Grove, N.1. Tel. Canonbury 1281.

Tel. Canonbury 1281.

ADIO service mechanics required by Smiths (Radiomobile), Lid., for many parts of the country—Write details of experience and qualifications to Personnel Officer, Geodwood Works, North Circular Rd., London, N.W.2. [0342]
TELEVISION: leading and progressive Murphy dealers need men with good theory background and able to drive, even if little practical experience. Good salary, conditions and prospects.—Singer's, Mai. 6408. [5023]

RECORDED SOUND, Ltd., Marble Arch, requires Electronic Engineer of City and Guids or Higher National standard; must have good education and initiative; good prospects starting salary £700 p.a.—Apply 27, Bryanston St., W.1.

St., W.1.

LECTRONIC technician, large firm of electronic engineers require good service engineer for outside service and installation of various electronic devices, excellent prospects for keen engineer; salary range £525 to £625 per annum.—Box 7941.

TRAINEE Television Service Engineer required by old-established London retail radio and electrical business; good opportunity for keen man with aptitude for this work cirving experience essential; state age and full details of career.—Box 8049.

draving experience essential; state age and full details of career.—Box 8049.

RADIO/Television service engineers; vacancies exist in modern service department of leading radio retailers; permanent positions with accident and sickness benefits and pension scheme; commencing salary £10-£15 per week according to experience and qualifications. APPLY to Leytonia Radio, Ltd., Head Office. 828, High Rd., Leyton. £10.

MURPHY RADIO, Ltd., have vacancies for engineers and assistants on design and development work, and also on associated electro-mechanical problems. Applicants will be considered in the following categories:—

1. CANDIDATES with engineering or science degrees or equivalent who have experience in industrial design.

2. GRADIDATES with lesser qualifications but who have considerable experience in industrial design.

4. CANDIDATES under 21 who are at present

who have considerable experience in munorinadesign.

4. CANDIDATES under 21 who are at present
engaged upon H.N.C. part-time courses.
THE range of work involved is part of an interesting long term programme in an expanding field and includes:

1. NAVIGATIONAL

1. NAVIGATIONAL

2. VH.F. and U.H.F. transmitters and receivers.

3. PULSE systems.

4. MACNETIC information recording systems.

5. AERIALS V.H.F. and U.H.F. for vehicles,
aircraft and fixed locations, together with associated feeders and filters.

6. V.H.F.O.H.F. mobile radio equipment.

7. V.H.F.J.H.F. multi-channel radio links.

8. Transistors and associated circuit applications.

tions.

THESE posts are permanent and pensionable, and offer good scope to men of ability. Applications, giving full details of qualifications, age experience, and indicating in which branch of work interested, should be addressed to Personnel Department (EDL), Murphy Radio, Ltd., Welwyn Garden City, Herts. [5408]

EXPERIENCED radio testers and inspectors required for production of communication and radio apparatus, also instrument makers, wirers and assemblers, for factory test apparatus.—Apply Personnel Manager, E. K. Cole, Ltd., Ekco Works, Malmesbury, Wilts. [0238]

TUBES £5

6 Months' Guarantee

IZin. T.V. TUBES. Well-known make. TETRODES, other types, TRIODES. 3 months' guarantee. £5 plus 15/6 ins. carr. (Please state make and type when ordering.)

14in. RECTANGULAR TUBES, now reduced to £7/10/- (6 months' guarantee).

RECTANGULAR TUBES, £12/10/plus 15/6 ins. carr. (6 months' guarantee). Callers see a picture working. C.W.O. on Tubes

12in. T.V. CHASSIS 97/6. Easily adapted to channel 9 (I.T.A.). Drawings 2/6. Or free with order. Complete chassis by famous manufacturer (London or Birmingham). R.F. E.H.T. unit included. Owing to this chassis being in separate units (power, sound and vision-timebase interconnected) it is easily fitted to table or console model. This chassis is leavening and the base of the console model. easily fitted to table or console model. This chassis is less valves and tube but see our catalogue for cheap valves by request. Carr. 5/-. London (10/- Provinces).



RADIO-GRAM CHASSIS 29/9, including 8in. speaker, 5 valve s/het. 3 w/band. A.C. mains. Complete, tested guaranteed. Less valves. Knobs, drawing and dial included. Post 4/6.

"DENCO" RADIO-GRAM CHASSIS, 67/6. Including 8in. speaker, 4 w/band 5 valve s/het. Famous Turret coil tuning. Complete with dial and knobs. Carr. 4/6 Set of valves 50/- extra.

V.H.F. 1124 RECEIVER. 17/6. With 6 valves, ex-W.D., new condition. 6 channel switching. Receives T.V. Sound, police, fire and amateurs. 30/5 Mc/s to 40 Mc/s. I.F. 7 Mc/s. Post 2/6.

V.H.F. 1125 RECEIVER. 7/9. Complete with 2 valves. New X.W.D. Post 2/3.

V.H.F. 24 RECEIVER. 10/6. New X.W.D. Complete with 3 valves. Post 2/3.

COIL PACKS. 3/9. 3 band, complete with pr. 465 I.F.s and 2 gang conds. (similar drawing free). Post I/9.

MAINS TRANSFORMERS. 5/9. 350-0-350 v. 2 heaters. 6 v. and 5 v. Mains trans., 3/9, with 12 v. and 4 v. heaters, 3/9. Post on each

SPEAKERS. 10/9. 8in. P.M., as new, guaranteed. With matching O.P. trans., 12/9. Post 1/9. (5/- on half doz.).

T.V. TIME BASES. 10/6. Containing scanning coil, focus unit, fine trans. etc. Post 2/6. FREE drawing.

O.P. TRANSFORMER. 1/9. Scandard type. Post 9d,

MONEY BACK 621 ROMFORD ROAD, LONDON, E.12 CWO on COD TEL: GRA 6677

EDGWARE ROAD

Component Specialists since Broadcasting started offer the following, which are surplus to normal

ock requirements:—
100,000 Ω Green Vitreous Enamel
Resistors, clip-in type, 9½ x lin.

Resistors, clip-in type, 97 x 1 III.
Also 800 \(\times \) — per doz.

1 \(\mu \) ff Mica Capacitors, moulded upright case, 2\frac{1}{2} \times 1\frac{1}{2} \times 1\frac{1}{2} \times 1\frac{1}{2} \times 1\frac{1}{2} \times 1 \times 0

3. 005 \(\mu \) fditto 2 \times 2\frac{2}{8} \times 1 \times 1 \times 0

4. \(\mu \) If Mansbridge type Capacitors, inverted mounting, 6\frac{1}{2} \times 2\frac{3}{2} \times 2\frac{1}{2} \times 1 \times 1 \times 1 \times 0

1. \(\mu \) O \(\mu \) We per doz.

£1 10 0 £8 10

thick per doz. f4 15 0 7. $500\Omega \pm 5\%$ S.T.C. 4413 A/TFG Astatically Wound Resistors per 100 £1 5 0 Quotations for smaller quantities on request.

H. L. SMITH & CO. LTD.

287/289 EDGWARE ROAD, LONDON, W.2 Telephone: Paddington 5891 Hours 9 till 6 (Thursday, 1 o'clock) Near Edgware Road Stations, Metropolitan & Bakerloo

-PRECISION SHEET METALWORK-

We specialise in manufacturing of Chassis in all metals, large or small quantities to your own specifications.

V. W. BEAMISH

Shardeloes Garage, Shardeloes Rd., New Cross, London, S.E.14.

Telephone: TIDeway 4795_

THE OSRAM NINE-ONE-TWO

AMPLIFIER INSTRUCTION BOOK

HIGHEST OUALITY COMPONENTS Available from

COVENTRY RADIO

189, DUNSTABLE ROAD, LUTON.

'Phone: 2677.

Price 3/6, plus 3d. postage also

Our 1954-55 Component Catalogue at 1/-



Approved

TRANSFORMERS

of all types up to 25 KVA for Single or Three Phase operation, Phase Conversion, etc.

MAINS

Output, and Special Purpose Transformers for Radio Equipment; Chokes, etc

COILS

for Contactors, E.M. Brakes, Air Valves, etc., and Coil WINDINGS for all purposes.

SOLENOIDS

for A.C. and D.C. Operation

W. F. PARSONAGE & Co., Ltd. INDUCTA WORKS Park Rd Bloxwich Walsall

Telephone: BLOX 66464

SITUATIONS VACANT

RADIO Valve Engineers required for senior positions on development with London company; experience of this type of work essential; starting salary ranging from £750 5248.

McMICHAEL RADIO, Ltd., Slough, Bucks.
have vacancies from time to time for electronic engineers to be engaged on Government projects; those wishing to be considered are invited to write fully to the Chief Engineer, Equipment Division.

Equipment Division. 10198

SERVICE engineer required, able if required to take charge busy service dept. handling all makes radio, TV, etc.; top salary paid; good conditions.—Apply only if efficient to Electrical Services (Edgware). Ltd., 93. Edgware Rd, W.2. Pad. 2342.

RADIO Mechanics (experienced) urgently required at Stansted Aerodrome; excellent rates of pay and conditions of service, sick pay, hostel accommodation available.—Apply to Personnel Manager, Skyways, Ltd., Stansted Aerodrome, Essex.

drome, Essex. [5420]

Englikeers required immediately for training as cinema and sound reproducer equipment service engineers in British Isles—Write, giving details of previous experience, to the British Thomson-Houston Co., Ltd., Construction Department, Rugby, Warwickshire. [5491]

Television service engineers for field and bench work in north-west London. Excelent working conditions in modern well-equipped service department handling all leading makes.—Telephone Speedwell 9811 for interview at Northern Lights, Ltd., 54, Crewys Rd., N.W.2.

ELECTRONIC engineer, degree or equivalent, practical design experience of V.H.F. transmitters and receivers essential; small but trapidly expanding organization on South Coast (near Southampton).—Write full details, age, experience and salary expected to Box 539.

ST. BARTHOLOMEW'S HOSPITAL, LONDOW.

E.C.1.—Electronic Technician reqd. for work in the hospital physics department; salary according to experience in range £450 to £515. plus London weighting.—Write, together with references, to the Clerk to the Governors, marking envelope "Electronics." [5442]

Marking envelope "Electronics," [5442]

OLD-ESTABLISHED radio and electrical business, London, requires; (a) Television Service Engineer; (b) Electrician; (c) Trainee for television or electrical work; driving experience essential; good prospects for capable men; state age and details of career.—Box 8050.

ARGE radio/television manufacturer requires chief engineer and senior development engineers for radio and television production development; applicants must be experienced in current manufacturing techniques.—Write, glving full details experience, salary requirements, Box 7910.

UNIVERSITY College, London (Gower Street, W.C.1), has vacancy for electronics technician for research and development work in speech communication, interest in acoustics and ability to work independently an advantage.—Application forms from Secretary quoting Phonetics/6.

MICROWAVE link operators required by Associated Rediffusion; qualifications, practical experience in the operation of frequency modulated equipment and knowledge of television waveforms; H.N.C. or equivalent desirable.—Apply Holborn 7888, extension [5463]

desirable.—Apply Monorn (See, extension) 15-46.

A YOUNG man, 21 to 28 years of age, is required by a large old-established company with works in the North Midlands area to assist in development work on small components for the electronic industry; some experience in the radio or electronic industry would be an advantage.

APPLICANTS should be Inter. Degree standard or possess an equivalent qualification, and should be interested in experimental work. THE position is to the permanent staff of the company and carries superanuation rights; salary will be in accordance with age and experience; write giving full personal details, to—The Secretary, Johnson, Matthey & Co., Ltd., 78, Hatton Garden, London, E.C.1. [5416]

DEVELOPMENT engineers and technical assistants required for design and development of an interesting variety of aircraft components, comprising equipment for aircraft fire protection, for the suppression of explosions in aircraft and for associated projects of a similar nature. DEVELOPMENT

anterat and nor associated projects of a similar nature.

APPLICANTS must have experience in development work in the field of light electrical/ electronic engineering; qualifications should be a degree or equivalent for the posts of development engineer, H.N.C. or equivalent for the posts of technical assistant.

THE positions offer good salaries with pension scheme, prospects and excellent working conditions in a medium-size factory situated in open country adjacent to the company's sports field; canteen facilities the company's sports field; canteen facilities in the first instance to:

CHIEF Development Engineer. Poyle Mill Works, Colhbrook, Bucks.

[5316]

ZENIOR television development engineer with

SENIOR television development engineer with administrative experience required, capable of carrying out development projects with minimum supervision up to production stage, kingston area—Write, glving full personal details, stating salary required, Chief Engineer, BOX 5542.

NEW BOOKS ON RADIO & TELEVISION

Electronic & Radio Eng. 4th Ed. Completely revised to conform to new practices, by F. E. Terman
Principles of Electrical Measurements, by Buckingham & Price
Practical T.V. Aerial Manuals for Bands I and III, by E. Laidlaw.
Simple Electronic Musical Instruments for the constructor, by Alan Douglas Television Receiver Servicing Vol. 2, by Spradbury. Receiver and Power 70/6 38/6 4/9 by Spreadbury, Receiver and Power Supply Circuits

How to Make Aerials for T,V. Bands I and III and V.H.F. Band II, 10 different 22/-

Electronic & Radio Eng. 4th Ed. Com

2/9 Cathode Ray
T.V. Pre-amplifiers for Bands I and III
Radio Designer's H'bk. Langford Smith
An F.M. Tuner. Theory and Construction by E. Adler
Test Probes by Bruno Zucconi and
Martin Clifford 26/-43/6

5/4 20/6

ALL POST FREE. Write for New List of ENGLISH & AMERICAN BOOKS AND PERIODICALS

UNIVERSAL BOOK CO. 12 LITTLE NEWPORT STREET,

LONDON, W.C.2 (adjoining Liste St.)

FM and Hi-FI COMPONENTS In stock for the

WIRELESS WORLD FM TUNER UNIT

DENCO FM TUNER
RADIO CONSTRUCTOR FM
MULLARD AMPLIFIERS circuits Is. 6d. 3s. 6d. OSRAM 912 PLUS AMPLIFIER

Separate price lists on request to

J. T. FILMER MAYPOLE ESTATE BEXLEY, BENT Tel.: Bexleyheath 7267



DECCA RECORD PLAYERS Standard or L.P. list price £12/1/6. Our price 6 gns. Packing, carriage, etc., 19/6.

> PLUS-A-GRAM CON-SOLE and table models at less than half price 3 speed, variable speed, auto-change and AC/DC models available.

DECCA 78 R.P.M. Variable speed players. Garrard motors, plug-in heads. Sapphire styli. List price £12/18/5. Our price £6/19/6. Packing, carriage, etc., 10/6. Send stamp for bargain list of record players
RONALD WILSON & CO. 12. BRIDGE STREET, WORCESTER

YOUR METER DAMAGED?



Leading Electrical Instrument Repairers to the Industry

Contractors to the Ministry of Supply and General Post Office. Repairs by skilled craftsmen of all makes and types of Voltmeters Ammeters, Microammeters, Multirange Test meters, Electrical Thermometers, Recording Instruments, etc. Quick deliveries—Cor speedy estimate send defective instruments by registered post to:—



. GLASER & CO. LTD. Electrical Instrument Repairers 96-100 ALDERSGATE STREET, E.C.I (Tel.: MONarch 6822)



Wire-wound and Composition types. Single, Ganged, Tandem Units. Characteristics: linear. log., semi-log., noninductive, etc. Full details on request.

RELIAN

RELIANCE MNFG., CO. (SOUTHWARK), LTD., SUTHERLAND ROAD, HIGHAM HILL, WALTHAMS



CHASSIS £34/0 U

A Happy New Year to all our friends, may the pleasures of the VHF/FM transmissions soon be available to all.

The Media range of real high quality reproducing equipment includes three models giving VHF/FM reception as well as the normal wavebands and superby gramophone reproduction. Brief details are: fidella Major AM/FM, 12 valves, spearate amplifler, independant bass and treble controls, etc. £44/-1-fidella & Luxa AM/FM, 11 valves, 7 want triode push-pull output, C/R tuning indicator etc., £331/2-fidella & Andard AM/FM, 9 valves, 5 want triode output with all Fidella (catures. £30/-b. Tidella FM. Tuner Unit, Triode R.F. stage. Triode mixer, two I.F. stages, Ratio detector, full vision tuning scale. economical current consumption, £14/3/-.

Full details of these and other models willingly on request.



2 AMHURST ROAD TELSCOMBE CLIFFS

Nr. Brighton. ELECTRO tic -BEVELOPMENTS Tel: Peacehaven 3156

SITUATIONS VACANT

SENIOR and junior electrical and mechanical draughtsmen required for the electronics drawing office of the British Thomson-Houston Co., Blackbird Rd., Leicester.—Please apply in writing to Manager, Drawing Offices, British Thomson-Houston Co., Ltd., Rugby, giving details of age, experience, etc. [5295

details of age, experience, etc. [5295]

WEST Midland Light Engineering Company (Electro-Mechanical and Electronics) have vacancies for ambitious men with experience. Applicants should give full details of experience and state salary; permanent progressive employment with great scope for advancement.

PLANNING Department. To take charge of department covering planning, estimating, progress and production control, Quote Ref. P.D.1.

ASSISTANTS to take charge of the four sections. Guote Ref. P.D.2.

DRAWING Office. To take charge of a section dealing chiefy with Electro-mechanical devices. H.N.C. preferred. Age 25-35. Quote Ref. D.O.1.

MODEL Shop (Electronics). Wire men, exservice personnel welcomed, Quote Ref. M.S.1.

LABORATORY. Electronic Engineers (all grades). Quote Ref. LA1.—Box 8040. [5506]

TELEVISION Service Engineer required for outside service work, must hold dean current driving licence: good salary, test equipment provided; modern flat available; agendes held findlude Murphy, Ekco, Pye, K.B., Bush, H.M.V., etc.—Apply to Service Manager, Watt's (Dundee), Ltd., 25, Wellgate, Dundee, Scotland.

TECHNICAL writer and illustrator required for the preparation of service manuals and instruction books for commercial radio and television receivers; applicants must be capable of producing line drawings for block making purposes; London area.—Please reply, giving full details of past experience, to Box 8024.

TECHNICAL Writer.—A vacancy exists for a technical writer knowledgeable in electronics, for the preparation of instruction books and descriptive technical literature; applicants should have a flare for writing and technical qualifications equivalent to Higher National Certificate; previous experience, whilst desirable, is not essential.

APPLICATIONS stating age and giving particulars of qualifications and experience to—Manager, Electronics Engineering Department, British Thomson-Houston Co., Ltd., Rugby.

[5422]

TELEVISION Engineers required in all parts of London for inside or outside work: generous car allowances to men with own vehicles; top wages, commission and superannuation—Write, phone or call: J. & F. Stone Lighting & Radio, Ltd., Edgware Rd., The Hyde, Hendon, N.W.9 (corner of Colindale Ave.). Tel. Colindale 7061. [5431

TV Service Manager with good background in electronic and mechanical engineering, own car essential, able to take charge of team of service engineers; good prospects in rapidly expanding national organisation.—Write Television Audience Measurement, Ltd., Chantrey House, Eccleston St., London, S.W.I., giving age, salary expected and qualifications. [5443]

SALES correspondent required for responsible position in expanding marine department of manufacturers of communications equipment; marine radio officers with commercial experience preferred; salary according to qualifications and experience.—Write giving full details to Personnol Officer, Redifon. Ltd., Broomhill Rd., S.W.18.

TECHNICAL Assistant fequired by manager of new works easy access London. Conversant with design and practical applications in high frequency amplifiers and ancillary equipment for new field in telecommunications. Well equipped laboratory, staff appointment, good salary and unusual prospects for interesting and progressive career.—Box 7638. [0002]

PNGINEERS (radio valves) are required for duction and pre-production; experience necessary for senior appointments; no previous experience needed for the junior posts but O.N.C. or B.Sc. (Inter) minimum qualification.—TA/3, Personnel Dept. M.O. Valve Co. Ltd., Brook Green. Hammersmith, W.6. [5105]

ELECTRONICS technician required by radio-biological research unit at Harwell; duties include work on instrumentation of the unit's fast neutron generator; salary £450—£515 (scale under review).—Por further details apply Director, Radiobiological Research Unit, Atomic Energy Research Establishment, Harwell, Berkshire.

SENIOR technician and technician for construction of prototype electro-mechanical apparatus in department of medical electronics; salary for senior technician £540×£20 (3)×£25 (1) to £625, plus London weighting, technician £450×£15 (3)×£20 (1) to £515 plus London weighting.—Apply Personnel Officer, St. Thomas' Hospital, S.E.I.

YOUR **NEW YEAR** RESOLUTION FOR 1956

FNR YALLR FRIENDS ...

Membership of The L/P Record Library is an investment for the New Year.

Why not take out a trial membership YOURSELF NOW.

Gift Tokens are available. Presented in an attractive seasonal card and interchangeablefor Library Membership new L/Ps.

We send full details of the Ser-Library vice with each Token.

REMEMBER!

- lt costs as little as 1/- (approx.) per week each L/P harrawed.
- Return of Post Changing Service —YOU say how often.
- Special arrangements for members interested in new issues.
- Our completely comprehensive catalogue is currently extended to include vir-tually every re-commended L/P issued.

For full details send S.A.E. $(1\frac{1}{2}d)$ to:--

AND . . .

- We can supply a brand new (guaranteed unplayed) factory fresh copy of any available L/P to order. With each purchase goes a POST FREE change FREE change of Library records.
- Many of the LIB-RARY COPIES are themselves marked downfor sale at most reasonable secondonable second-hand prices. (Surely the ideal way to buy a "used" record is to hear it first!)
- REW Comparison Scheme en-ables you to hear the best versions of standard works together, before purchase.

L/P THE RECORD LIBRARY

SQUIRES GATE STATION APPROACH. BLACKPOOL. LANCASHIRE

Band III Convertors



TYPE 30

For Band III reception with any type of receiver sensitive beautifully designed unit completely enclose with its own power supply. Price 28/5/- complete with its own power supply.

A remote control for mounting in or on the television receiver permitting switching from B.B.C. to I.T.A. programmes with the Type 30 convertor unit mounted in any convenient position. Price £15/- complete. TYPE 33 CONVERTOR

A sensitive low noise convertor unit as the Type 30, but including remote switch panel for One Band II and Two Band III stations. Price £10/2/6 complete. Leaflets with pleasure on request.

SPENCER-WEST.

Quay Works, Gt. Yarmouth.

Telephone: 3009. Grams: Spencer-West, Gt. Yarmouth.

WORKSHOP

POWNALL MAL 4464 Blagdon Road, New Malden.



SIFAM ELECTRICAL INSTRUMENT CO. LTD. LEIGH COURT - TORQUAY

OUARTZ CRYSTAL UNITS



The type B7 unit is mounted in the standard B7G valve envelope and is hermetically sealed and fully evacuated.

Available for the frequency ranges from 100 kc/s, to 500 kc/s, and from 3 Mc/s, to 16 Mc/s. Gold electrodes applied by cathodic sputtering give permanence of callbration. Normal adjustment accuracy 0.01% Max. adjustment accuracy 0.003%. Early delivery can be given of some frequencies, and we will be pleased to quote for your specific requirements.

THE QUARTZ CRYSTAL Co. Ltd. 63-71 Kingston Road, NEW MALDEN, SURREY

Cables, etc. QUARTZCO NEW MALDEN Telephone: MALden 0334

SITUATIONS VACANT
TECHNOGRAPH ELECTRONIC PRODUCTS,
Ltd., require junior draghtsmen with electrical or electronic experience, for preparation
of master and engineering drawings; prepared
to work in London for a few months, later in
Hampshire.—Write in first instance giving full
details of education, experience and salary
required to 32, Shaftesbury Ave., W.1. [5435

A PPLICATIONS engineers for customer liaison duty introducing a wide range of new products to the electronic industry; candidates should have considerable experience of electronic circuit design and interest in new types of delectric and magnetic materials; reply in confidence, stating age, qualifications, experience and salary required.—Box 7964, [5492

ELECTRONIC Engineers required for work on the application of radio valves for future development; work calls for vision and imagination combined with circuit experience; O.N.C. or inter minimum qualifications; weekly or monthly staff vacancies available according to experience.—Quote EE/3, Personnel Dept., M.O. Valve Co., Ltd., Brook Green, Hammersmith, W.6.

AN assistant is required for work on the design and installation of aerial systems for aircraft; previous experience is not necessary, but candidates should possess sufficient technical knowledge to conduct polar diagram and other measurements under supervision.—Please write fully to Personnel Department (AS), Murphy Radio, Ltd., Welwyn Garden City.

R ADIO technicians required by International Aeradio, Ltd., for overseas service; permanent and pensionable positions; inclusivessalary from £894 per annum to £1,373 per annum tax free, according to marital status; free accommodation; kit allowance; free air fares; generous U.K. leave.—Qualified candidates, to whom replies only will be sent, please write, quoting RT, to Personnel Officer, 40. Park St., W.1.

DESIGN Draughtsmen required. Men with a flair for original and imaginative developments in the light Electro-Mechanical field. An expanding concern now have additional vacancies for men of ability and experience. Modern working conditions with canteen, sports and social facilities. Pension scheme. Write, in first place, to The Chief Draughtsman, Sangamo Weston, Ltd., Cambridge Rd., Enfield.

FIELD Service Engineer required for liaison with the R.A.F.; the work includes technical duties in connection with the installation, introduction into service and use of navigational aids; applicants should be capable of undertaking the servicing of equipment after a suitable training period; apply in writing giving details of experience to—Personnel Department (F.S.E.), Murphy Radio, Ltd., Wel-partment (F.S.E.), Murphy Radio, Ltd., Wel-partment (F.S.E.), Murphy Radio, Ltd., Wel-partment of the products of Philips electrical equipment

wyn Garden City, Herts.

British West Africa.—The Distributors of the products of Philips electrical equipment in West Africa seek a young man for the post of assistant to the Manager in the Gold Coast; administrative ability plus a sound knowledge and experience of the marketing side of the business are the main requirements but preference will be given to those with a knowledge of Philips products; write in confidence giving full personal and professional details to—Box 7040.

METALLURGICAL factory in Buckinghamshire requires Electronics Technician for maintenance and supervision of electronic apparatus used for foundry and production control; some knowledge of spectrography would be an advantage, but is not essential; skilled ex-R.A.F. tradesmen would be considered; 5-day week, staff conditions, superannuation scheme; salary according to experience.—Write fully; giving details of training, past experience and salary expected, to Box 3020.

Salary expected, to Box 3020. [5494]
TELECOMMUNICATIONS Engineer.—British Company in Bangkok require a Telecommunications Engineer with working knowledge of manual and automatic telephony H.F. & V.H.F. radio equipment; the position calls for executive and sales ability; applicants preferably single, and between 25 and 30 years old, passages paid, provident fund, accommodation provided, transport assistance and leave at end of contract.—Write Box OC/100, c/0 95. Bishopsgate, E.C.2. [5564]

Bishopsgate, E.C.2. [5584]

DECCA RADAR, Ltd., invite applications for posts as Site Engineers on locations in U.K. and abroad. Applicants should preferably have had previous experience of the installation or maintenance of radar equipment, though consideration will be given to men with corresponding experience of other electromechanical apparatus. Applications with full details should be addressed to the Manager, Heavy Installations Division, Decca Radar, Ltd., Malden Way, Kingston By Pass, New Malden, Surrey, quoting reference HID.17. [5489]

reference HID 17.

THE GENERAL ELECTRIC Co., Ltd., Brown's Lane, Allesley, Coventry, requires mechanically and the second of the

SPECIAL OFFER G.E.C. & B.T GERMANIUM CRYSTAL DIODES

1/- each, Postage 2½d.

Diagrams and three Crystal Set Circuits
Free with each diode. Free with each diode.
A large purchase of these fully GUARANTEED diodes from the

manufacturers enables us to make this attractive offer.

COPPER INSTRUMENT WIRE
ENAMELLED, TINNED, LITZ,
COTTON AND SILK COVERED.
All gauges available.
B.A. SCREWS, NUTS, WASHERS,
soldering tags, eyelets and rivets.
EBONITE AND BAKELITE PANELS.
TUFNOL ROD, PAXOLIN TYPE COIL
FORMERS AND TUBES.
ALL DIAMETERS. TUFNOL

SEND STAMP FOR LIST, TRADE SUPPLIED

POST RADIO SUPPLIES 33 Bourne Gardens, London, E.4

THE

CHAFFEY CABINET COMPANY

63a, CHELTENHAM RD., LONDON, 8.E.15 TEL: NEW CROSS 4766



Tells you what's going on clearly

WEST NORWOOD - S.E.27 Telephone: GIPsy Hill 1131 (7 lines)

ODDIE FASTENERS



THIS FASTENER WITH ENDLESS APPLICATIONS—SIMPLE—POSITIVE SELF-LOCKING. MADE IN VARIETY OF TYPES AND SIZES. SPECIAL FASTENERS TO SUIT

CUSTOMERS' REQUIREMENTS. WIDELY USED IN THE RADIO INDUSTRY.

Illustrated brochure and other information will be gladly sent on request. DEPT. "W.W."

Oddie, Bradbury & Cull Ltd., Southampton Tel.: 55883 Cables: Fasteners, Southampton

ENGINEERS, PHYSICISTS, LABORATORY ASSISTANTS and TECHNICIANS

ARE REQUIRED BY

British Telecommunications Research Ltd.

VACANCIES EXIST IN DEPART-MENTS CONCERNED WITH:


- (a) Wide-band line communication systems.
- (b) Measuring and testing equipment for above.
- (c) Magnetic materials and semi-conductors.
- (d) Transistor applications to above fields.
- (e) Wave filters, transformers and networks.
- (f) Electronic switching and computing.

Attractive posts are offered to appropriately qualified persons, and the appointments would be permanent.

The Company operates a superannuation scheme and offers very attractive working conditions with generous holiday and leave arrangements, and good social and recreational facilities. Summary of general conditions, etc., is available on request.

All applications will be dealt with in strict confidence and should be addressed to the Director of Research, British Telecommunications Research Ltd., Taplow Court, nr. Maidenhead, Berks.

TELETRON SUPER INDUCTOR COILS





SITUATIONS VACANT

DEVELOPMENT Engineers. — Goodmans Industries, Ltd., leading loudspeaker manufacturers, have vacancies for engineers to carry out design and development work on (a) Loudspeakers, (b) Microphones. While previous experience in either field will be an advantage, it will not be considered more important than the possession of a good grounding in electrical technology and a keen interest in electro-acoustic work.—Write, in the first instance, to the General Manager, Goodmans Industries, Ltd., Axiom Works, Wembley. Middlesex.

INSTRUMENT making and allied laboratory work.—Queen Mary College (University of take charge of construction, maintenance, etc., of experimental equipment in engineering laboratory, work involves precision fitting and some elementary knowledge of electronics; salary according to ability, etc., on scale £490—£20—£590 p.a. plus London weighting £20 or £20—£590 according to age; 5-day week, minimum 3 weeks annual leave; pension scheme.—Letters only to Registrar (CMK), stating age, experience, present work.

ELECTRONIC Engineers and Technicians with practical experience in systems engineering, teshing, servicing or installation of Radar equipment are recuired by Decca Radar, Ltd., for installation duties in U.K. and abroad Applicants must be prepared to live away from home. Good salaries and subsistence allow ances are offered. A pension scheme is operated by the Company. Applications giving full details of experience should be made to the Manager, Heavy Installations Division, Decca Radar, Ltd., Malden Way, Klipston By Pass, New Malden, Surrey, quoting reference HID.16.

APPLICATIONS are invited from senior products, applicants should have a good practical engineers with a specialised knowledge of the manufacture of electrical and mechanical products; applicants should have a good practical engineering background and a sound technical experience of tool design and planning and be capable of putting new projects on sound production that is to be seeking permanent and progressive positions; London area.—Applications, which will be treated in confidence, should give full details of experience and salary required and be addressed to Box 6953.

INDEPENDENT TELEVISION NEWS invited in the series of the s

SENIOR and Intermediate electronic design engineers required by a large progressive company in North London; qualifications: O.N.C., H.N.C., or B.Sc.; experience should include some design work on electronic instruments; salaries from £800 to £1,500 per annum, dependent on age, qualifications and experience; applicants should be capable of supervising a project from the design to the first-off production stage; vacancies include specialists for design work on factory test gear, oscillographs and nucleonics; knowledge of government specifications an advantage.—Write giving full particulars to Box 8063.

particulars to Box 8063. [5509]

TECHNICAL Sales/Service Managers required for British West African branches of large British Company distributing domestic radio receivers, V.H.F. radiotelephone equipment, intercommunication telephones, domestic and commercial refrigerators air conditioners and office equipment; good technical radiobackground essential; refrigeration experience desirable; familiarization course arranged with U.K. manufacturers prior to departure for Africa; first-class passage, sea/air, free furnished quarters full pays to depart the formal season of the company of th

FERRITE ROD AERIALS

Wound on hith permeability Ferroxcube rod.

Medium wave 8/9.

Dual wave 12/9.

Type HAX. Selective crystal dlode coil for tape and Quality amplifiers.

High Q Litz wound

Dust cored. 3/- e. HAX. L. (L.W.). 3/6 e.a. Dual wave TRF. coils, matched pairs (as illustrated) 7/- pr. Transistor coils—I.F.T.'s, etc., etc., etc., EAND II Convertor Coil Set 15/6. Circuit and Wirling.

BAND II Convertor Coil Set 15/6. Circuit and Wirling.

High Q Litz wound of the range rising to 255 at the maximum of the range recording

RELAYS TYPE 3000



BUILT TO YOUR SPECIFICATION—EARLY DELIVERY—QUOTATION BY RETURN—PLEASE STATE RESISTANCE OF COIL REQUIRED AND CONTACT BUILD UP.

VOLTAGE REGULATORS. Input 230 v. A.C., 21 amp. Output 57.5 v. to 228 in 16 steps with current limiting reactor. These variable transformers are brand new and not removed from equipment. £12

Drain new said and search carriage 10/VARIAG TRANSFORMER type 80 CO off filled. Input 200/240 v. Output 220 v. 7.5 amps. £6/10/each, carriage 7/6.

JARAN I HARAS CHEEK 199 SO CO OI I MEU.

Input 200/240 v. Output 220 v. 7.5 amps. £67/10/each carriage 78.

Murhead, scaled d-180 deg.

Sto 1.R. 10/6. Post 1/VENTAXIA EXTRACTION FANS, brand new complete with cowl 12 v. D.C., 6in. diam. blades, silent running. Ideal for caravans, etc. £4/10/- each. Post 2/6.

AERIAL ROD SECTIONS, heavy copper plated, 12/1n. long, any number can be fitted together, 2/6 doz.

Post 6d.

P.M. SPEAKERS 10 inch. In portable case with flex and blug in own compartment 50/- Carriage 5/
P.M. SPEAKER. 12 inch Plessey ...onins, special price 32/6 cach. Post 1/6.

RELAYS, HIGH SPEED SIEMENS 1,700+1,700 ohms, just the job for radio controlled models, 17/6 each. Post 1/
MICROPHONES, moving coll model T.50 for BC614E

1885 the 100 161 ratio Control and 1	170	
1908 t	1/-	
1908 t	1/-	170
1908 t	1/-	170
1908 t	1/-	1/-
1908 t	1/-	1/-
1908 t	1/-	
1908 t		

CONDENSERS, METALMITE, 350 vt. wkg., 301, 002, miniature, 12/- doz. 305, 01, .02, 10/- doz. 0.5, 12/- doz. 3, 13/6 doz., 25 Metalpack, 16/- doz. 1.0 Metalpack, 24/- doz.
TEST METER FSD 1M/A. Scaled 0/100. Resistance for 5 ohms 24/n. Flush Round. Fitted in metal case 7/n. x 54/n. 1 deal for making a universal Test Meter. 35/- Post 2/GENALEX EXTRACTION FANS. 230/250 volt, 50 GENALEX EXTRACTION FANS. 230/250 volt, 50 cy. Induction motor 1,350 r.p.m., 85 watts, 9/n. blades, silent running, 26/15/- Carriage 7/6. CELL TESTING VOLTMETERS, 3-0-3 volts. In leather case with prods. 25/-. Post 2/-. RATIO ARM UNITS by H. W. Sullivan. Brand new. 600 ohms + 600 ohms. 50/-. Post 2/-. WHEATSTONE RESISTANCE BRIDGE. Mangan in.

RATIO ARM UNITS by H. W. Sullivan. Brand new. 600 ohms + 600 ohms. 5/J-. Post 2/-.
WHEATSTONE RESISTANCE BRIDGE. Mangan in. 1 to 10,000 ohms. Plug type. 55.
GALVANOMETER. Mirror type, 5 Microamps FBD.
Jolies microamps. £10.
MICROAMMETERS. 250 FSD 3}in. scaled 0/5, 0/25, 0/125 microamps. £10.
MICROAMMETERS. 250 FSD 3}in. FLUSH MODEL S37. Specially scaled for test meters. Knife edge pointers, magnetic shield. Brund new, 55/-.
RACKS P.O. STANDARD for 19in. panels. Steel channel sides, correctly drilled. Heavy angle base. Height 4/t. 10in. or 6/t.



ELECTRO MAGNETIC COUNTERS. Post Office type 11A, counting up to 9,999, 2 to 6 volts D.C. 3 ohm coil, 12/6 each. Post 17. Many other types in stock, SLOW MOTION DIALS. 61n. Scaled 0-100, reduction 200 to 1 or direct, 5/6 each. Post 1/6. VOLTMETERS. 0/300 for A.C. Mains 50 cy. Clear Din, dial., 50/-; 0/18 volts A.C./D.C. 24/in. flush,

50n. dial., 60/-: 0/15 volts A.C./D.C. 2½n. flush, 15/6.
VOLTMETERS. 0/300 D.C. 2in. flush square with vectorial resistance, 10/6; post 1/-. Easily converted to read A.C. by using a 5 Milliamp meter rectifier, at 7/6. Post 64.
VOLTMETERS. 0-20 M.C.2. Flush 10/6 ca. Post 1/-. also 0/800 2½1n. round with 1 M/A movement, 30/-. INSTRUMENT RECTIFIERS. Full Wave Bridge. 1 m/A. 8/6 each, 5 m/A. 7/6 ca., 50 m/A. 5/- ca. HEADPHONES. HIGH RESISTANCE. 4:000 obms. Type CHB. New. 12/6 pair. Post 1/6.
LISTS AVAILABLE. Meters. Potentiometers, Resistances. All types Including High Stability Carbon and Wire wound. Send large S.A.E.

L. WILKINSON

(CROYDON) LTD. DEPT WW 19. LANSDOWNE ROAD, CRO7DON

FERRANTI LTD.

WYTHENSHAWE

have a number of vacancies for

(1) ENGINEERS AND PHYSICISTS for RESEARCH and DEVELOP-MENT work in the following fields:—Radar, radio and electronic

Microwave systems Hydraulic control systems and servo-mechanisms. Relays and Electromechanical Devices.

Test equipment associated with the

above. Applicants should be graduates in Electrical or Mechanical Engineering or Physics, or hold equivalent qualifications. For these vacancies some previous experience is desirable. Salary range £800-£1,500.

(2) TECHNICAL ASSISTANTS, pos-TECHNICAL ASSISTANTS, possessing degrees or Higher National Certificates in Electrical or Mechanical Engineering or Physics for experimental work in the fields listed in (1). Salary range £600-£900 for Honours Graduates or £500-£800 for lesser qualifications according to experience.

The appointment would be to the permanent staff of the Company and offer the prospect of interesting work in MODERN, WELL-EQUIPPED LAB-ORATORIES in SOUTH MAN-CHESTER within easy reach of RESIDENTIAL DISTRICTS.

The Company operates a Staff Pension Scheme.

Application forms from Mr. T. J. Lunt, Staff Manager, Ferranti Ltd., Hollin-wood, Lancs.

Please quote reference W (1) or (2).

Purchase or hire your VORTEXION TAPE RECORDER' & ASSOC. EQUIPMENT FROM GRIFFITHS HANSEN (Recordings) LTD. 32/33 GOSFIELD ST., LONDON, W.I. MUSeum 0642/2771.

Appointments with the British Tabulating Machine Company Limited, at Letchworth, Herts.

ELECTRONICS

In keeping with its expansion programme and ever increasing use of electronics for accounting and statistical problems, this Company, already well established in this field, is looking for a few senior men able to take charge of design and development of electronic calculating and computing machinery.

Desired qualifications include a recognised degree in electrical engineering, physics or mathematics and practical experience in the use of electronics, preferably as applied to computing techniques.

Applications should be addressed, in the first instance to Personnel Superintendent quoting reference: WW/19.

SITUATIONS VACANT

SMALL but rapidly expanding company in central London requires Senior Electronic Engineer of outstanding ability to take charge of the technical side of its business. Academic qualifications desirable but not essential. Practical design experience of HF and VHF transmitters and receivers for military and civil applications essential. The successful applicant would be required to advise title Board on all development and technical problems; he would also be expected to be responsible for the technical control and supervision of the company's production. The position offers unlimited scope to a man with first-class technical knowledge and experience. Applications, which will be treated in strictest confidence, should be addressed to Box 8038.

[5503]

be treated in stricest confidence, should be addressed to Box 8038.

AR MINISTRY requires four Experimental AOfficers (min. age 26) at R.A.F., Middlesex District, for general experimental duties concerned with radio and radar installations employed in the Royal Air Force. Duties include technical investigations into existing systems, field measurements, work on modifications and development of ancillary equipment. Short periods of duty overseas may be necessary. Quals.: Minimum of Higher School Certificate (Science) or equivalent. Some experience of communications systems or radar control essential. Salary within range £775. £340.—Application forms from M.L.N.S., Technical and Scientific Register (K), 26, King St., London, B.W.I., quoting D. 552/5A/D.H. Closing date January 14, 1956.

B.B.C. ENGINEERING DIVISION has vacantical assistants in operations and maintenance departments television and sound broadcasting; duties involve shift work at studios, transmitters, or with recording units throughout the U.K. Applicants (20-25, or up to 30 years if experienced) should have completed National Service and have knowledge of maths and science to G.C.E. ordinary level. Starting salary £465 p.a. with annual increments to £700 p.a. Excellent prospects of promotion for men who continue technical studies; appointments permanent and pensionable on establishment.—Write for application form of Erichering Establishment Officer, Broadcasting House, London, W.I., quoting Frein Ex.75 W.W. [551]

able on establishment.—Write for application form to Engineering Establishment Officer. Broadcasting House, London, W.I., quoting Ref. EX.75 W.W.*

IFORD, Ltd.—The Physics Research Laboratory, Brentwood, Essex, requires a graduate, preferably under 28, to design electronic instruments and process control gear for use in the company's laboratories and factories; he will be engaged also in research projects involving the use of d.c. amplifiers, timing circuits and servo-systems; a basic knowledge of optics and photography will prove useful but is not essential; a physics, electrical power or communications degree is equally acceptable provided its accompanied by imagination, enthusiasm and a practical knowledge of electronic data and a practical for assembly and maintenance of equipment.—Apply in writing to Research Director, Ilford, Ltd., Ilford, Essex. [5528]

BRITISH EUROPEAN AIRWAYS require an London Airport. Qualifications: (1) City & Caulds Final Certificate in telecommunications (radio) or equivalent (Graduate of British Institute of Radio Engineers or similiar). (2) Age approximately 25. Experience in aeronautical radio field desirable, but not essential if balanced by measurement or development experience. Salary F742/10—2867/10—2867/10—2867 p.a. according to qualifications and experience. Fension scheme, sick pay, air travel concessions, 5 weeks annual holiday.—Written applications, giving full particulars, to Senior Fersonnel Of

quoting D499/5A. Closing date January 10.

1956. TR MINISTRY require Civilian Radio
A Technicians at No. 290 Maintenance Unit,
Royal Air Force, Handforth, near Stockport.
Cheshire. Applicants should possess sound
knowledge of radio and radar up to Third City
Year and Guilds Telecommunications Engineering and have practical experience in the
maintenance of radio transmitters, receivers,
D/F systems and radar installations.
Enjoyment subject to passing trade test, offers
good prospects of becoming bensionable. Infusive annual rate of pay £393 at age 19 to
£506 at age 25 and over, then, subject to passing test, rising to maximum of £605. Five-day
week of 44 hours.—Applications, stating age,
ouslifications and experience, to Commanding
Officer, No. 61 Maintenance Unit (R.T.5),
Royal Air Force, Handforth, Grove Lane.
Cheadle Hulme, Stockport, Cheshire. [5499]

WAFER SWITCHES TO SPECIFICATION

One or more A.B. Type "H" wafer switches to any desired contact specification.

Write for design chart and new comprehensive price list.

SWITCHES FOR 912-PLUS

SI	(14061/B1)	1	L	414	poie
	(14062/BI)	5	1.	1/0	pair
	(SS/556/1) .				11/6
	(SS/556/2) .				

Truvox Amplifier Switch Type 12119/B3: 14/6d.

SPECIALIST **SWITCHES**

23 RADNOR MEWS · LONDON W.2 AMBassador 2308

Enquiries by post or phone only

LOCKWOOD

makers of

Fine Cabinets

and woodwork of every description for the Radio and allied trades

LOCKWOOD & COMPANY Lowland Rd., Harrow, Middlesex. Byron 3704

MALVYN ENGINEERING WORKS

Manufacturers of: Chassis, Small Pressings, Machined Components, Wiring and Mechanical Assemblies, to specification.

Single and Production Quantities 100 PARK ROAD, WARE, HERTS.

- Telephone : Ware 465

DAVID JONES LTD.,

of SYDNEY.

AUSTRALIA.

This leading retail Store requires an experienced

TELEVISION INSTALLATION AND SERVICE ENGINEER

Capable of training existing radio personnel in readiness for the introduction of Television in Aus-

This is an excellent opportunity for a single man desiring to reside permanently in Sydney.

Applications are invited in writing only, with a view to arranging an interview in London and should be addressed to:

The London Manager, David Jones Ltd., 315 Regent St., London, W.1.

FERRANTI LTD.

MOSTON MANCHESTER

Have vacancies in the Physical Laboratory for ENGINEERS and PHYSICISTS for interesting and progressive work on,

(1) HIGH VOLTAGE phenomena connected with evacuated systems and gas discharge tubes. Applicants should possess a first or second class honours degree in Physics or Electrical Engineering.

(2) ELECTRO - LUMINES - CENCE and light amplifiers. Applicants should possess a first or second class honours degree in Physics.

(3) RADIO and TELEVISION circuit work. Applicants should have H.N.C. or be of ordinary B.Sc. standard. The above appointments, which are to the permanent staff, carry excellent salaries. The Company operates a pension scheme.

Application is by form obtainable from T. J. Lunt, Staff Manager, Ferranti Ltd., Hollinwood, Lancs. Please quote reference J.A.D. 1, 2 or 3.

SENIOR DRAUGHTSMEN

Due to expansion of the Electronics Division of the Plessey Company Limited there are several vacancies for experienced men in the following fields:

- 1. Design of a wide range of electronic equipment, including work to Service requirements.
- 2. Mechanical design of precision mechanisms for quantity production.

These vacancies carry attractive salaries and long term prospects in reward for hard work and offer good staff conditions including superannuation and insurance schemes. Applications, which will be treated in confidence, should be addressed to:

THE PLESSEY COMPANY LIMITED

VICARAGE LANE ILFORD, ESSEX

SITUATIONS VACANT

SITUATIONS VACANT

AUDIO engineer, experienced in photographic and magnetic recording on film islandard and sub-standard), required for maintenance and operational duties; applicants should have had considerable experience in a film studio on newsreel organisation, and would be expected to maintain and operate on a shift basis, fixed and mobile recording channels, telecine, dubbing and review projectors with associated audio circuits and the audio section of the television studio equipment. Salary commensurate with experience. Pension scheme.—Applications should be made to Secretary, Independent Television News, Ltd., Television House, Kingsway, W. C.2.

way, W.C.2.

TECHNICAL writer.—Young man required by Mulrhead & Co., Ltd., precision electrical instruments, sected on the section of the sec

Manager. [5461]
WAYNE KERR LABORATORIES have several vacancies for Development Engineers and Assistants for work on the design of electronic test equipment; the company, which has an established reputation for integrity of design and quality of workmanship is at present working on a wide range of projects including precision audio oscillators, V.H.F. bridges, pulse generators and microwave equipment up to Q Band; the design involve such techniques as encapsulation with the design involve such techniques as encapsulation and control of the design involve such techniques as encapsulation and control of the design involve such techniques as encapsulation and control of the design involves such techniques as encapsulation and the design in the design i

ADIO and TV service engineer now with leading manufacturers, seeks employment with dealer to gain experience in retail business generally.—Box 7942.

EXPERIENCED Technical Representative, who was to designers and buyers in radio, T/V and electronic industry, seeks senior appointment with progressive component manufacturer.—Box 8021.

TECHNICAL TRAINING
LEARN it as you do it—we provide practical
equipment combined with instruction in
Radio, Television, Electricity, Mechanics,
Chemistry, Photography, etc.—Write for full
details to E.M.I. Institutes, Dept. W447,
London. W.4.

CTTY and Guilds (Electrical, etc.) on "No Pass—No Fee" terms; cver 95% successes.—For full details of modern courses in all branches of Electrical Technology send for our 144-page handbook, free and post free.

B.I.E.T. (Dept. 388A), 29. Wright's Lane. London, W.8.

NOTHING succeeds like success! What we have done a thousand times we can do again for you—see the B.N.R.S. advt. page 152. [0172 WIRELESS operating; attendance and postal courses.—Stamp for reply to Manager. The Wireless School Manor Gdns., London, N.7.

Wireless School Manor Gdns. London, N.7.

FULL-TIME courses for P.M.G. Certs., Color. C.G.L.I., Telecommunications, Radar Maintenance Cert. and B.S. (Eng.); prospectus free.—Technical College, Hull.

WIRELESS.—See the world as a radio officer in the Merchant Navy; short training period; low fees; scholarships, etc., available; boarding and day students, stamp for prospectus.—Wireless College, Colwyn Bay. [0018]

TV & Radio.—A.M.Brit.I.R.E., City & Guilds, R.T.E.B. Cert., etc., on "No-Pass—No Fee" terms; over 95% successes—Details of Exams. and Home Training Courses in all branches of Radio and TVV write for 144-page Handbook—Free, B.I.E.T. (Dept 397A). 29, Wright's Lane, London, W.8. [0116]

M.I.Mech.E., A.M.Brit.I.R.E., City and

A. M.I.Mech.E., A.M.Brit.I.R.E., City and Guilds, etc., on "No Pass—No Fee" terms; over 95% successes—or details of Exams and courses in all branches of Engineering. Building, etc., write for 144-page Handbook—Free B.I.E.T. (Dept. 387B), 29. Wright's Lane, London, W.8. [0118]

Ing. Building. B

RADIO TECHNICIANS

CIVIL AVIATION

A number of appointments are available for interesting work providing and maintaining aeronautical telecommunications and electronic navigational aids at aerodromes and radio stations in various parts of the United Kingdom.

Applications are invited from men aged 19 or over who have a fundamental knowledge of radio or radar with some practical experience. Training courses are pro-vided to give familiarity with the

types of equipment used.
Salary £536 at age 25 rising (subject to a practical test) to £635 The rates are somewhat lower in the Provinces and for those below age 25. Prospects of permanent pensionable posts for those who qualify.

Opportunities for promotion to Telecommunications Technical Officer are good for those who obtain the Ordinary National Certificate in Electrical Engineering or certain City and Guilds Certificates. The maximum salaries of Telecommaximum salaries of Telecommunications Technical Officers are Grade III £725, Grade II £850, Grade I £1,045.

Apply to the Ministry of Transport and Civil Aviation (ESB1/RT), Berkeley Square House, London, W.1, or to any Employment Exchange (quoting Order No. Westminster 6627).

THE PLESSEY COMPANY

has vacancies in its Electronics division laboratories at Ilford for radio and electronic engineers in the following

PROJECT ENGINEERS SENIOR ENGINEERS JUNIOR and ASSISTANT ENGINEERS SENIOR DRAUGHTSMEN

These are not temporary vacancies, created by comparatively short term defence contracts, but permanent posts arising in the course of the continual expansion of the division's engineering activities in the electronic fields.

Senior men can be assured of remuneration commensurate with their experience and qualifications, while in the junior grades there are excellent opportunities for training and advancement. There is a considerable range of work available and the earlier applicants will have a wide choice of activities.

Write, in confidence, to

The PLESSEY COMPANY LIMITED Vicarage Lane, Ilford, Essex.

B.B.C.

ENGINEERING DIVISION has vacancies for

ENGINEERS

in their

Research, Designs, Equipment and Planning and Installation Departments

who possess professional qualifications or an Honours Degree in Electrical Engineering or Physics and have had some years' experience in the field of electronics and similar work including L.P., H.F. and V.H.F.

Good prospects of promotion and entry to established and pensionable staff after 2 years' qualifying service.

Salary on entry depending on qualifications and experience will be in the grades £725 to £960 or £855 to £1,115 or £975 to £1,280 Requests for application forms to:

Engineering Establishment Officer, Broadcasting House, W 1, quoting Reference "EX 60 W.W."

SOLARTRON

Technical-Commercial applications engineers. Men with Degree, H.N.C. or equivalent knowledge of electronics or physics, and also ability to write technical reports, offered excel-lent opportunity for studying applications of electronic and electromechanical equipment.
Please write to The Personnel Director, Solartron Electronic Group Ltd., Queen's Road, Thames Ditton, Surrey.



VACANCIES

for

RADIO OPERATORS

at Coast Stations

PENSIONABLE EMPLOYMENT

for men between 21 and 35 with

P.M.G's. First Class Certificate or Commonwealth equivalent

GOOD PROMOTION PROSPECTS

Apply to:-

The Inspector of Wireless Telegraphy, Union House, St. Martin's-Le-Grand, London, E.C.I.

TUITION

WIRELESS telegraphy.—Merchant Navy offers to youths 16 upwards after qualification, lucrative positions as radio officers.—Apply British School of Telegraphy, 179, Clapham Rd., S.W.9. (Est. 1906.) Recognised by Ministry of Education, moderate fees, modern with the control of the control of

BOOKS. INSTRUCTIONS. ETC.

W. WORLDS, elect'e eng'ings, before 1948, for sale; offers.—Box 7516. [5423]

I.P.R.E. technical publications, 5,500 Alignment, Peaks for Superheterodynes, 5/9, post free, data for constructing TV aerial strength meter, 7/6, sample copy "The Practical Radio Engineer," quarterly publication of the Institute 2/-; membership and examination data, 1/-.—Sec., I.P.R.E., 20, Fairfield Rd., London, N.8. [0089]

"CASH From Your Camera." By Arthur Nettleton, F.R.G.S. Shows how amateur photography can be made to pay for itself by the sale of pictures to newspapers, magazines, calendar publishers, etc., and deals with the many problems involved. 2nd Edition. 7/6 net from all booksellers. 7/10 by post from Iliffe & Sons Ltd. Dorset House, Stamford St., London, S.E.1.

Rougen, S.E.1.

"Roads of France: A Guide to Tourist Rouges" By A. G. Douglas Clease. A handy-size book which enables the France-bound motor cyclist or motorist to find his way to the more popular tourist areas without worry or trouble. It also gives helpful information about hotel charges and tips and other valuable hints for the first-time visitor. 5/- net, from all booksellers. By post 5/2 from Iliffe & Sons Ltd., Dorset House. Stamford St., London. S.E.1.

BOOKS WANTED

BOOKS WANTED

CONTROL OF THE PROPERTY OF THE PRO

SENIOR ENGINEERS required by PHILCO for Radio and Television Development. Men with several years experience of design for quantity production are invited to discuss the possibility of joining an engineering team working under congenial conditions in a go-ahead organisation. Permanent staff appointments at progressive salaries are offered, and there is a pension scheme. Write or 'phone Chief Engineer for an appointment.

PHILCO (OVERSEAS) LTD., Romford Road, Chigwell, Essex

'Phone HAINAULT 4151

AUTOMATIC (TIME) SWITCHES

New and reconditioned 15 day clockwork and electric switches

from 35/-

Send S.A.E. for illustrated details to :-DONOHOE (TIMERS) GEORGE STREET NORTH SHIELDS, NORTHUMBERLAND

SOUNDMASTER

TAPE RECORDER G.E.C. 912 AMPLIFIER

All components in stock-post free-send for free list All goods guaranteed and brand new --- No ex.-W.D. FRANKLIN & HALL, 371, Havant Rd., FARLINGTON, PORTSMOUTH, HANTS.

COMMERCIAL T.V.

Commercial television and F.M. broadcasting have resulted in vacancies becoming available for men interested in the develop-ment of V.H.F. tuners involving new techniques of design and manufac-

Salaries in the range £650-£1,000 are offered to engineers with the required experience, and prospects of future advancements are good.

Write in confidence, giving full particulars of experience and qualifications to Box No. 5793 c/o Wireless World.

TEST ENGINEERS required for a wide variety of modern electronic test equipment. An ability to quickly diagnose faults and to work with minimum supervision are essential qualifications. This can become a staff position for suitable appli-

Apply:—

The Wayne Kerr Engineering Co., Ltd., Tolworth Close, Surbiton, Surrey.

PHILIPS BALHAM **WORKS LIMITED**

45 Nightingale Lane Balham S.W.12

require a

DEVELOPMENT ENGINEER For H.F. Generators Induction and dielectric, preferably with experience in either field. Minimum qualification H.N.C. Excellent prospects, permanent appointment. Pension Scheme. Write giving full details to Personnel Officer at above address.

ELECTRONIC ENGINEER

Electronic engineer wanted for work on new 10,000 H.P. Supersonic Wind Tunnel. Some experience in design of circuits of the type used in A.C. strain gauge bridges and similar equipment and/or small servo mechanisms, would be useful. Degree or H.N.C. standard. Applications should be addressed to:-The Chief Aerodynamicist, Sir W. G. Armstrong Whitworth Aircraft Ltd., Baginton, Nr. Coventry.

SENIOR ELECTRONIC AND ELECTRICAL **ENGINEERS**

Two vacancies exist in an important Company, engaged in the design and development of major guided weapon projects, for Electronic and Electrical Engineers with a degree or equivalent qualifications, and a minimum of seven years experience in either research and development or design.

These are senior posts and carry considerable responsibility. The work covers a wide field in communication systems, electronic instrumentation, and the overall electrical design of guided missiles

Applications will be treated in strictest confidence, and should be addressed in the first instance to the Staff Employment Officer, Box No. 7397.

"THE COMIT"

AERIAL

THE EASIEST AND CHEAPEST WAY OF SATISFYING BAND III CUSTOMERS. DELIVERY FROM STOCK. SEND FOR LISTS.

TELECRAFT LTD. QUADRANT WORKS, WORTLEY RD., WEST CROYDON, SURREY. Thornton Heath 1191-2-3

BRASS, COPPER, DURAL, ALUMINIUM, BRONZE

ROD, BAR, SHEET, TUBE, STRIP, WIRE 3,000 STANDARD STOCK SIZES No Quantity too Small List on Application.

H. ROLLET & Co. Ltd. 6 Chesham Place, S.W.1. SLOane 3463
ALSO AT LIVERPOOL, BIRMINGHAM.
MANCHESTER, LEEDS

RADIO & TELEVISION COMPONENTS

WE OPERATE A PROMPT & EFFICIENT MAIL ORDER SERVICE
"VIEWMASTER" & "TELE-KING" specialists

Easy terms available. Stamp (only) for lists

JAMES H. MARTIN & CO., FINSTHWAITE NEWBY BRIDGE, ULVERSTON, LANCS.

WEBB'S SERVICE DEPARTMENT

Renovation and re-alignment of Communications Receivers

We can also offer skilled overhaul of High Fidelity Amplifiers and Equipment.

14 SOHO STREET, LONDON, W.1

Sales Dept. — 'Phone GERrard 7308
Sales Dept. — 'Phone GERrard 2089

WEBB'S RADIO

'Radiospares' **Quality Parts**

Service Engineer's First Choice



MORSE CODE Training



COURSES for BEGINNERS and OPERATORS, also a SPECIAL COURSE for passing the G.P.O. Morse Test for securing an AMATEUR'S TRANSMITTING LICENCE.

Send for the Candler BOOK OF FACTS. It gives details of all courses.

Fees are reasonable.

Terms: Cash or Monthly Payments CANDLER SYSTEM (55W) 52b ABINGDON ROAD, LONDON, W.8 Candler System Co., Denver, Colorado, U.S.A.

FERRANTI LIMITED, EDINBURGH, are forming a new group for research on Microwave Beam Tubes in their Valve Department, and have vacancies for:

- 1. A Graduate Physicist or Mathematician to cooperate in theoretical aspects of microwave valve operation and with experience in the design of relevant experiments. Experience in this field is essential.
- 2. A Graduate Physicist for work in electron gun systems. Previous experience is desirable but not essential. A non-graduate who is familiar with the use of electrolytic tanks will also be considered. Salaries according to qualifications and experience.

Staff Superannuation Scheme in operation. Apply to the Personnel Officer (37), Ferranti Limited, Ferry Road, Edinburgh, 5, quoting Ref. VL.59.

RADIO MECHANICS

Ferranti Limited, have vacancies for Skilled Radio Mechanics, preferably with Radar experience, for a variety of work in production and research departments. Good opportunities exist especially for those who have, or are willing to study for the City & Guilds Certificates. Please write, giving details of career to date to the Personnel Officer, Ferranti Limited, Ferry Road, Edinburgh, 5, quoting Ref. RM/59.

INDEX TO ADVERTISERS

Page Acoustical Mfg. Co., Ltd.	Galpins 161	Page Post Radio Supplies 166 Power Controls, Ltd 26 Pownall Premier Radio Co. 92, 93, 94, 95 Proops Bros., Ltd 130, 131 Pye, Ltd 24, 28, 41
A.G. Engraying Airmec, Ltd. 3' Alpha Radio Supply Co., The 15 Altham Radio Co. 13' Amplex Appliances (Kent), Ltd. 14' Anders Electronics, Ltd. 14' Anglo-American Vulcanised Fibre Co., Ltd. 8' Antex Antex Santiference, Ltd. 3' Appointments Vacant 142, 146, 148, 150, 167	Glaser, L., & Co. Goldring Manufacturing (Gt. Britain), Ltd. Goodmans Industries, Ltd. Goodsell, Ltd. Gray, Arthur, Ltd. Grayshaw Instruments, Ltd. 88 Grayshaw Instruments, Ltd.	Quartz Crystal Co., Ltd
Anglo-American Vulcanised Fibre Co., Ltd. 87 Antex Anterence, Ltd. 33 Appointments Vacant 142, 146, 148, 150, 167 Arcolectric Switches, Ltd. 168, 169, 170, 171 Arcolectric Switches, Ltd. 44 Ariel Sound, Ltd. 44 Ariel Sound, Ltd. 46 Armstrong Wireless & Television Co., Ltd. 46, 154 Ashworth, H. 36 Aspden W. 164 Automatic Coil Winder & Electrical Equipment Co., Ltd. The	1 -	Radiospares, Ltd. 171 Radio Supply Co. 132, 133 Radio Traders, Ltd. 114 R.C.A. Photophone, Ltd. 26
Automatic Telephone & Electrical Co., Ltd	Hatter & Davis, Ltd. 162 Henley's, W. T., Telegraph Works Co., Ltd. 161 Henry's 124, 125 Holleys Radio 126	Rollet, H., & Co., Ltd. 171 Rudman Darlington (Electronics), Ltd. 70 Runbaken 134
Bates Surplus Stores 116 Beamish, V. W. 166 Belling & Lee, Ltd. 101 Bell, John, & Croyden 137 Bel Sound Products, Ltd. 68 Benson, W. A. 155 Berry's (Short Wave), Ltd. 66 Bird, Sydney S., & Sons, Ltd. 6 Birmingham Sound Reproducers, Ltd. 98 B. K. Partners, Ltd. 91 Bradmatte, Ltd. 99 Bradmatte, Ltd. 99	H.P. Radio Services, Ltd. 90 Hudson Electronic Devices, Ltd. 64 Hughes, F. A. & Co., Ltd. 74 Hunton, Ltd. 70	Salford Electrical Instruments, Ltd. 29 Samsons Surplus Stores 115 Sangamo Weston, Ltd. 110 Savage Transformers, Ltd. 155 Service Radio Spares 116
Bird, Sydney S., & Sons, Ltd. 98 Birmingham Sound Reproducers, Ltd. 98 B. K. Partners, Ltd. 55 Bitckyac Engineering, Ltd. 99 Bradmatic, Ltd. 99 Britain, Chas. (Radio), Ltd. 134, 135 British Communications Corpn., Ltd. 18 British Distributing Co. 166 British Institute of Engineering Technology 156	Ilife & Sons, Ltd	Simon Sound Service, Ltd. 8 Smith, G. W. (Radio), Ltd. 143 Smith, H. L., & Co. Ltd. 164 Smith W H & Sons Ltd. 80
British Institute of Engineering Technology British Institute of Engineering Technology British Insulated Callender's Cables, Ltd. British National Radio School British Physical Laboratories 66 British Sarozal, Ltd. 155 Brookes Crystals, Ltd. 74 Brown, S. G., Ltd. 70 Bulgin, A. F., & Co., Ltd. Edit. 67 Bullers, Ltd. 44 Bull. J., & Sons 14 Burne-Jones & Co., Ltd. 75	Kaye Electrical Mfg. Co. 126	Southern Radio Supply, Ltd. 158 Spectalist Switches 168 Specto, Ltd. 83 Spencer-West 168 Standard Telephones & Cables, Ltd. 75, 99 Stanley Sound and Vision Products, Ltd. 85 Stern Radio, Ltd. 127, 128, 129 Stewart Transformers, Ltd. 127, 128, 129 Stewart Transformers, Ltd. 12, 50 Suffex, Ltd. 12, 50 Suffex, Ltd. 15 Sugden, A. R., & Co. (Engineers), Ltd. 72 Supacoils 154 Super-Vision, Ltd. 84 Sutton Coldfield Electrical Engineers 88
	Lafco Compounds. Ltd	
Candler System Co. 171 Chaffey Cabinet Co. 166 Champion Products 155 Chapman, C. T. (Reproducers), Ltd. 54 Cinema Television, Ltd. 18 City Sale & Exchange, Ltd. 14 Classic Electrical Co., Ltd. 68 Clyne Radio, Ltd. 118, 118 Concord Electronics 88 Cossor, A. C., Ltd. 67 Coventry Radio 164	Lafco Compounds. Ltd Lancaster Hi-Fidelity Acoustical Equipment Co. Lasky's Radio 120, 121 122, 125 Leak, H J. & Co., Ltd. 111 Leevers-Rich Equipment. Ltd. 136 Leyis Radio Co. 156 Light Soldering Developments, Ltd. 162 Lionnet, J. & Co. 157 Lookwood & Co. 168 Long Playing Record Library 165 Lowther Mig. Co. 56 L.P.R., Ltd. 149 L. R. Supply Co., Ltd. 115 Lyons Radio, Ltd. 160	Tannoy Products, Ltd. 166 Taylor Electrical Instruments, Ltd. 4 Taylor Tunnicliff (Refractories), Ltd. 21 Technical Supplies, Ltd. 20 Telecreit, Ltd. 20 Telecreit, Ltd. 159 Telegraph Condenser Co., Ltd. Cover iii Telegraph Condenser Co., Ltd. Cover iii Telegraph Condenser Co., Ltd. 32 Telegraph Construction & Maintenance Co., Ltd. 42 Tele-Radio (1943), Ltd. 82 Teletron Co., The 167 Trignon Electric, Ltd. 62 Telegraph Condenser Co., Ltd. 575 Trignon Electric, Ltd. 675 Trix Electrical Co., Ltd. Edit. 675 T.R.S. 142 Truvox, Ltd. 48
	Magnetic Devices Ltd	Trix Electrical Co., Ltd. Edit. 675 T.R.S. 142 Trivor Ltd 48
Daly (Condensers), Ltd. 34 Davies, A., & Co. 166 Davis, Jack (Relays), Ltd. 91 Deneco (Clacton), Ltd. 38 Dependable Radio Supplies 159 Direct T.V. Replacements 85 Dixon, L., & Co. 160 Domestic Direct Sales, Ltd. 145 Donohoe's (Timers) 170 Duke & Co. 163 Dulci Co, Ltd., The 163 Duode Natural Reproducers 154	Mal) Order Supply Co. 32 Malvyn Eng. Co. 168 Marconi Instruments Ltd. 161 Marconi's Wireless Telegraph Co. Ltd. 108 Marks, C., & Co. (Newport. Mon). Ltd. 124 Marriott, P. R. & Co. 162 Matin, J. H. 162 Matin, J. H. 171 McMurdo Instruments Co. Ltd. 46 Midland Instrument Co. 154 Modern Book Co. 154 Modern Electrics, Ltd. 87 Morganite Resistors, Ltd. 25 M.R. Supplies, Ltd. 3, 45, 55, 78, 98 Mullard, Ltd. 3, 45, 55, 78, 98 Multicore Solders, Ltd. Cover 1v Munitione Electric Co. Ltd. Murex, Ltd. 38	Uncles, Bliss & Co. Ltd. 60 Unitelex, Ltd. 44 Universal Book Co. 164 Universal Electrical Instruments Corpn. 137 Universal Electronics 126
Dulci Co., Ltd., The 163 Duode Natural Reproducers 154 Edison Swan Electric Co., Ltd. Cover ii, 105, 107	McMurdo Instruments Co. 46 Midland Instrument Co. 114 Modern Book Co. 154 Modern Electrics, Ltd. 87 Morganite Resistors, Ltd. 25 M.R. Supplies, Ltd. 66	Valradio, Ltd. 72 Verdik Sales, Ltd. 64 V.E.S. Wholesale Scrvices, Ltd. 90 Vitality Bulbs 88 Vortexion, Ltd. 109
Edwards (High Vacuum), Ltd. 144 Egen Electric, Ltd. 48 Electrical Instrument Repair Service, The 162 Electro-Acoustic Developments 165 Electro-Acoustic Industries, Ltd. 43 Electro-Winds, Ltd. 86 Electro-Winds, Ltd. 168	Multicore Solders, Ltd. Cover iv Multitone Electric Co., Ltd. 36 Murex, Ltd. 38	Warma Warm Laboratories Ttd The
Edwards (High Vacuum), Ltd. 144 Egen Electric, Ltd. 48 Electric Ltd. 48 Electric-Acoustic Developments 165 Electro-Acoustic Developments 165 Electro-Minds, Ltd. 43 Electro-Winds, Ltd. 46 Electronic Instruments (H'ton), Ltd. 116 Electronic Precision Equipment 112, 113 Electronic Tubes, Ltd. 71 Ellison Transformers, Ltd. 66 E.M.I. Electronics, Ltd. 77 E.M.I. Tustitutes 58, 102, 106 Enthoven Solders, Ltd. 10 Eta Tool Co (Leicester), Ltd. 82 Excel Sound Services, Ltd. 84	Northern Radio Services 30. 31 Oddie, Bradbury & Cull, Ltd. 166 Osmor Radio Products, Ltd. 88 Oxley Developments Co., Ltd. 163	Webb's Radio 171 Wejr Electrical Co. 72 Westinghouse Brake & Signal Co., Ltd. 50 Westwood, L. Weymouth Radio Mfg. Co., Ltd., The 76 Wharfedale Wireless Works 51, 86
Ferranti, Ltd. 57 Filmer, J. T. 164 Fisher Electronics Co., Ltd. 33 Foyle, W. & G. Ltd. 90	Painton & Co., Ltd. 59 Palmer, G. A. Stanley, Ltd. 91 Parmeko, Ltd. 63 Rarsonage, W. F., & Co., Ltd. 164	White, S. S. Co., of Gt. Britam, Ltd., The 60 Wilkinson, L. (Croydon), Ltd. 167 Wilson, Ronald 164 Wright & Weaire, Ltd. 5
Fringevision, Ltd. 140 Fritin Radiocraft, Ltd 162 Furnikit 86 Furnzehill Laboratories, Ltd. 52	P.C.A. Radio 114 Pearge, T. W. 158 Philips Electrical, Ltd. 83 Pitman, Str Isaac, & Son, Ltd. 161 Plessey, Ltd. 104	Young, C. H. 138 Z. & I. Aero Services, Ltd. 152

Printed in Great Britain for the Publishers, Livyr & Sons Ltd., Dorset House, Stainford St., London, S.E.I. by Corrwall Press Ltd., Parly Garden, London, S.E.I. Wireless World can be obtained abroad from the following: Australia and New Zealand: Gordon & Gotch, Ltd. India: A. H. Wheeler & Co. Canada: The Win. Dawson Supertition Service Ltd.: Gordon & Gotch, Ltd. United Brates: The International News Co. K. 32

"MICROMITE"

TUBULAR

ELECTROLYTICS

T.C.C. Patents 578487 & 578509

'Micromite

These condensers, originally designed to provide a small, high quality electrolytic for general repair work by Service Engineers, have proved so popular that the range has been greatly extended.

In the higher capacity or voltage types, use of high gain, etched foil electrodes keeps size and weight down, making the condensers suitable for suspension wiring. They are all conservatively rated, with long shelf life.

Green plastic sleeving which insulates the condensers and prevents short circuits, is standard, and tinned copper wire terminations are 1½" long.

Capacity tolerance: -20% to +50%.

				_			
Cap.	Wkg.	Surge	Ripple	Dimns.	in Ins.	T.C.C.	Price
in μF.	Volts	Volts	in m/A	Lgth.	Diam.	Type No.	Each
100	6	7.5	_	1 118	15	CE88A	2/9
50 100	12 12	15 15	=	1 § 1 ½	13 32 5	CE87B CE100B	2/9 3/-
25 50 100	25 25 25	30 30 30	=	\$ 15 15	13 32 15 32 5	CE87C CE88CE CE100CE	2/9 3/- 4/-
12 25 50	50 50 50	60 60 60	Ξ	§ 11 15 16 16 16 16 16 16	13 32 15 35 56	CE87D CE88DE CE100DE	2/9 3/- 4/-
8	150	200	_	1 3	13	CE85FE	3/-
1 2 4 8 16 32	350 350 350 350 350 350	400 400 400 400 400 400	15 25 40 60 90 150	58 1 16 1 16 16 16 16 16	38 152 152 152 152 156 166 166 166 166 166 166 166 166 166	CE86L CE88LE CE99LE CE91LE CE93LE	2/6 2/9 3/- 3/3 4/- 6/-
1 2 4 8 16 32	450 450 450 450 450 450	550 550 550 550 550 550	20 30 40 60 100 160	1 1 1 1 1 1 1 1 1 1	17 327 327 17 18 16 18	CE89P CE89PE CE99PE CE90PE CE92PE CE94PE	2/9 3/- 3/3 3/6 5/- 7/6
40-40	150	200	-	2 7	1 18	CE98FE	7/6
32-32	275	325	_	2 15	1 18	CE95HE	8/6
8–8 8–16 16–16	450 450 450	550 550 550	80 80 120	2 18 2 18 2 18 2 18	18	CE98PEA CE98PEB CE95PE	7/6 8/- 9/6



THE TELEGRAPH CONDENSER CO. LTD

RADNO DIVISION . NORTH ACTON . LONDON . W.3 . Tel: ACOrn 0061

ERSIN MULTICORE



The World's Finest Cored Sola

Used by the leading manufacturers of Radio, T/V and Electronic Equipment. 5 Cores of extra-active, non-corrosive flux guarantee a continuous flux stream instantly ensuring efficient economical soldering. Available in a wide range of alloys, gauges and packings for manufacturers.



7 lb REELS Prices on application.

PUBLICATIONS

Complimentary copies of Modern Solders—giving useful information on melting points, standard gauges, constitution of alloys, fluxes etc. - are available to laboratory engineers and technicians applying on their firm's letterheading.



Bib SOLDER THERMOMETER

This simple yet efficient instrument gives invaluable information on the tempera-ture of solder on iron bits or in solder baths. Measures temperatures up to 400°C. Calibrated also in Fahrenheit.



SOLDER RINGS Bulk quantities of butt joint-

ed solder rings in a wide range of diameters, gauges and alloys are available at no extra cost. Made in Ersin and Arax Multicore Solder.



2/6 PACK

20 ft. of 18 s.w.g. high tin content alloy Ersin Multicore wound on a reel. Just the right solder at the right price for home constructors and handymen. 2/6 (subject).



PRINTED CIRCUITS

Full details of the Multicore materials supplied for the efficient soldering of printed circuits and also Multicore Activated Surface Preservative are contained in Publication P.C. 101 available on request.

SOLID SOLDER WIRE

Precision made solid solder wire is supplied in a wide range of alloys and gauges for the now comparatively few processes where it is required. Prices on application.

BIB RECORDING TAPE SPLICER

An efficient, precision made splicer that makes the jointing of recording tape simple and extremely accurate. Makes possible very considerable savings in recording tape. 18/6 (subject).



AUTOMATIC SOLDERING HEAD

Three types of ma-chines are available. for automatically feeding 1/32" to 7/8' of 13 to 19s.w.g. Ersii Multicore to a pivoted soldering iron. Prices on application.



ULTRA FINE GAUGES

Ersin Multicore Solder is supplied in even gauges between 24 and 34 s.w.g. on ½ lb. reels in 60/40 and 40/60 alloy. All gauges have 5 cores of flux.

RADIO & T/V SERVICE **ENGINEERS' 1 lb. REEL**

An economical buy for service engineers and others who use fairly large quantities of solder. Contains 167 ft. of 18 s.w.g. 50/50 Ersin Multicore. Cat. ref. R5018. 15/- each (subject).



SIZE 1 CARTON

The radio enthusiasts' and service engineers' earton containing Ersin Multicore in any of 4 specifications. e.g. C16018: 60/40, 18 s.w.g., 55 ft. Price 5/-(subject).



Bib WIRE STRIPPER AND CUTTER

Strips insulation; cuts wire; splits plastic twin flex. A most useful tool for professional and amateur electricians. 3/6 (subject).

Bib GIFT PACK

Contains Bib Wire Stripper, Tape Solder Stripper, Tape Solder and insulated screw-driver. An ideal gift for anyelectrician or handymanand worth dropping hints about when your own birthday approaches! 5/- (subject).



0