
SEPTEMBER 1956 · TWO SHILLINGS

# Wireless World

**ELECTRONICS Radio** · **Television** 



# new Stabilised Power Supply Units

Three stabilised voltage outputs are provided by each of the two new Ediswan Power Supply Units Types R.1260 and R.1280. In each case two major D.C. outputs variable from 0 to 300v. are provided, plus a low current-D.C. output of reverse polarity.

These units are very suitable power sources for experimental electronic circuits and can frequently be used in place of several single power supplies.

Both units work from normal A.C. mains supply and are designed for standard 19" rack mounting or for bench use. Meters are included.

#### SPECIFICATION-

#### Input

200-250v., 40-100 C.P.S.

- 1. High stability D.C. output 0 to 300v. in one
  - Maximum current: type R.1260 75mA type R.1280 150mA
- 2. High stability D.C. output 0 to 300v. in one Maximum current (both types) 75mA
- 3. High stability D.C. output -200v. nonvariable.
- Maximum current (both types) 25mA 4 and 5. Two independent 6.3v. 4 amp A.C. unstabilised outputs, both centre tapped.

- The negative terminals of the two 300v, supplies and the positive terminal of the 200v, supply are common.
- B. Either output 1 or 2 may be taken with output 3 to give a supply of 200-500v. at 25mA.

#### Stability

With change of mains input voltage (outputs 1, 2 and 3):

A change of 10v. in the mains supply results in an output change of less than 0.1v.

With change of load: A change from zero to full load results in output voltage changes as

Outputs 1 and 2 ... Less than 0.3v. Output 3 ... Less than 0.1v.

Further information on this

Output Resistance (Outputs 1, 2 and 3). Less than 3 ohms.

# Ripple

Outputs 1 and 2 ... Less than 2mV R.M.S. ... Less than 4mV R.M.S. Output 3


#### Output Circuits

All outputs isolated from earth, and any point may be connected to earth. All terminals can be worked at up to 500 volts from earth. Outputs 1 and 2 may be switched without affecting any of the heater supplies.

Each 300v, supply has a meter which can be switched to be a voltmeter or milliammeter.

R.1260 and R.1280 are both suitable for standard 19" rack mounting, or for bench use.

R.1260-£78 nett R.1280-£86 nett Bench stand for R.1280-£2 nett



THE EDISON SWAN ELECTRIC CO. LTD., 155 CHARING CROSS ROAD, LONDON, W.C.2 Member of the A.E.I. Group of Companies.

Telephone: Gerrard 8660

Telegrams: Ediswan, Westcent, London

# Wireless World

1956

ELECTRONICS, RADIO, TELEVISION

Managing Editor:	HUGH S. POCOCK, M.I.E.E.	CEDERMOED
Editor:	H. F. SMITH	SEPTEMBER

Assistant Editor: F. L. DEVEREUX, B.sc.

In	This Is	sue	Editorial Comment	• •	• •	• •	• •	• •	• •	403
			Communication via Me	teors			• •			404
			Books Received					••		405
			World of Wireless							406
			National Radio Show							410
			Guide to the Stands							412
			Letters to the Editor							425
			Switch-Tuned F.M. Ur	nit			J.	M. Be	ukers	427
			Selective Bandpass I.F.	Ampl	lifiers		$\ldots \mathcal{J}$	. S. Be	elrose	435
			Too Old At—?				М.	G. Scr	oggie	439
			Premium Bonds Selecto	r						440
			Improved Slide-back Va	alve V	oltmet	er	O. E.	Dzierz <u>:</u>	ynski ʻ	441
			Wide-Band Linear R.F.	Amp	lifier-	2	1	3. F. D	avies	446
		,	Transistors				" Ca	thode R	≀ay"	449
			Short-wave Conditions	• •						453
			More Lines or Colour?					Ian A	tkins	454
			Wired-in Valves				1	E. G	Rowe	455
n.f	VOLUME 62		Further Education							457
PI	RICE: TWO SHII		Random Radiations					" Dial	list "	458
	FORTY-SIXTH		Unbiased				"	Free G	rid"	.460

PUBLISHED MONTHLY (4th Tuesday of preceding month) by ILIFFE & SONS LTD., Dorset House, Stamford Street, London, S.E.1, Telephone: Waterloo 3333 (60 lines). Telegrams: "Ethaworld, Sedist. London," Annual Subscription: Home and Overseas £1 12s. 6d. U.S.A. and Canada \$5.00. BRANCH OFFICES: BIRMINGHAM: King Edward House, New Street, 2. Telephone: Midland 7191, COVENTRY: 8-10, Corporation Street. Telephone: Coventry 5210. GLASGOW: 26B, Renfield Street, C.2. Telephone: Central 1265. MANCHESTER: 260, Deansgate, 3. Telephone: Blackfriars 4412. OVERSEAS OFFICES: U.S.A.: 111 Broadway New York, 6, N.Y. Telephone: Digby 9-1197. CANADA: 74 College Street, Toronto, 2 Ontario Telephone: Walnut 4-5631



# **Transistors**



# for the Experimenter

As in previous years, one of the Mullard contributions to the 1956 Radio Show is a stand supplying technical information to all those who use valves and other electronic devices—whether at work or for their hobby. These enthusiasts are often described generally as home constructors, but many professional engineers, dealers, service engineers, teachers, and students are included among their number. Our publication on transistors this year is called "Transistors for the Experimenter". Deliberately the rather vague term 'experimenter' has been introduced to cover a wide

range of interests and requirements. The title does not mean that the booklet has a restricted appeal: on the contrary, nobody need feel left out.

Transistors give us all the opportunity to start afresh and to follow the subject through from its beginnings. A very large part of the booklet has therefore been devoted to the more instructional aspects of transistor applications. More important, many circuits are given in the later pages. Most of the circuits are new, and the text has been completely revised and made several times larger than that given in "Junction Transistors for the Home Constructor". Material which has appeared in earlier advertisements in this series has been included.

Particular interest this year centres round the low power output OC72 iunction transistor. Two

circuits for a 200mW amplifier are supplied, one for operation from a 6-volt supply and the other for 4.5V. The output and sensitivity are sufficient for small portable equipment such as gramophones and personal radio receivers. A crystal pick-up will drive the amplifier fully. A number of possible r.f. front-ends for the amplifier are described, though the sensitivity requirements of these r.f. circuits are such that in general the amplifier will not be driven to its full output.

Circuits are included which show how the personal receivers can be made in a form which feeds into an insert earpiece. Other new circuits are: a two-transistor R-C coupled sinusoidal oscillator; a symmetrical multivibrator; a bridge balance indicator; and a sensitive e.h.t. voltmeter.

Each circuit is accompanied by notes which show, for example, the possible uses and operating ranges of the equipment. An explanation of the mode of operation of the circuit is given to help the reader grasp the applicational information in the rest of the booklet.

After the circuit descriptions the remainder of the booklet is fairly general. The design of transistor circuits is by no means a hit-or-miss or empirical affair. Although reasonably full design procedure is described to show not only how it's done, but that it can be done, the more immediate and practical methods are not neglected.

Following some introductory notes on the circuit configurations etc., the most important new material comes under the following headings. Small-signal a.f. stages shows how small-signal parameters are applied to the earlier stages of amplifiers. D.C. stabilising gives a full treatment of this topic, including the preferred system using a potential divider and emitter resistor, shows how production spreads are allowed for. Large-signal a.f. stages

is devoted chiefly to Class B and the design of the output stage of the 200mW amplifier, with examples. Further sections indicate the problems encountered at high frequencies and in oscillator and switching circuits etc. Transistor data contains a discussion on the choice of limiting values.

"Transistors for the Experimenter" can be obtained at our Radio Show stand or after the show from the address below. No charge is made for this publication.

#### D 2 A

DEALERS: SERVICE ENGINEERS: HOME CONSTRUCTORS: You are invited to visit the Mullard technical information service in Demonstration Room D2A.

TAPE RECORDER ENTHUSIASTS: Circuits for recording and playback amplifiers are on view. Two circuits are described, with constructional information, in a free booklet "Circuits for Tape Recorders". One circuit is for a unit to feed into a high quality amplifier such as the '5-10'. The other unit is self-contained and gives an output of about 3 watts.

AMPLIFIER CONSTRUCTORS: Built-up amplifier circuits and the f.m. tuner unit are specially displayed. Constructional details of these circuits are given in "High Quality Sound Reproduction" (on sale, price 3s. 6d.). A supplement giving additional information is being issued free. The free leaflet on the 3-valve 3-watt amplifier is being re-issued and shows an improved and slightly modified circuit.

TRANSISTOR STUDENTS: Get your free copy of "Transistors for the Experimenter". Many circuits are described including miniature receivers, preamplifiers, and 4.5-volt and 6-volt versions of the 200mW amplifier.

Something for Everybody: Demonstration Room D2A is divided into two parts. General technical enquiries will be answered in an open 'forecourt'. Literature is distributed here, and there is also a display of nonworking equipment built from Mullard circuits. Working models of the circuits are located in a demonstration room leading off the forecourt. Constructors can examine and compare the circuits and discuss problems with the engineers.



Vol. 62 No. 9

# Recording From the Telephone

EVERY telephone subscriber knows that the G.P.O. instrument in his home or office remains the property of the Postmaster-General, and must not be tampered with. But most of us probably believe that the P.M.G., if he does not officially approve, turns a blind eye on the use of telephone attachments depending entirely on acoustic or inductive couplings, and so involve no mechanical tampering or the making of metallic electrical connections.

Apparently that belief is wrong. In Wireless World for July we published a description of a simple telephone answering machine. It seemed to satisfy the "no tampering" rule, and the descriptive article carried an implication that the device would meet Post Office requirements. The G.P.O. now tells us that implication was incorrect. The device described in our article has not been submitted for approval; further, in the official view, a reliable answering/recording service can only be provided by a self-contained appliance directly wired to the telephone installation.

Any telephone answering machine of necessity makes use of a two-way coupling to the Post Office instrument and may also present other electrical and mechanical problems. Instead of commenting on the Post Office statement just quoted, we will consider a much simpler kind of telephone attachment—the tape recorder pick-up. This consists merely of an inductor for attachment (usually by a sucker) to the body of the telephone instrument in order to provide an inductive coupling with the built-in transformer, and thus to allow the recording of incoming messages. These pick-ups, in one form or another, are offered by several manufacturers of tape recorders and are in widespread use. But do they have the official blessing of the Post Office?

The relevant section of "The Telephone Regulations, 1954," reads:—

"A subscriber shall not, without the written consent of the Postmaster-General:—

(a) alter or remove an installation or any part thereof, or obliterate or deface any marks thereon; (b) make any attachment to an installation, or place

any thing in electrical connection therewith;

) place or use in any manner or position in relation to an installation any thing that may in the opinion of the Postmaster-General have a harmful

effect on the installation or on its use for the purposes for which it is provided; or

(d) place or use any thing (unless provided for the purpose by the Postmaster-General) in such a manner or position in relation to an installation that it transmits or enables to be transmitted any message or other communication to or from the installation. . . ."

According to the strict letter of the Regulations there is little doubt that even a recorder pick-up would rank as an "attachment," though it might conceivably be admitted under paragraph (c) if it were considered to have no harmful effect. Wireless World has accordingly questioned the G.P.O. Engineering Department on that point, and finds the attitude to be distinctly frigid towards inductively coupled pick-ups. Only one tape recorder attachment has so far been approved, and that uses a directly wired connection, which is considered to be necessary. As to "harmful effects," the main trouble—and that admittedly is not common—is said to be due to the transfer of h.f. bias currents from the recorder to carrier circuits, with consequent heterodyning. Official objections to inductive pick-ups are apparently more concerned with their alleged ineffectiveness and the fear that their use may bring discredit on the telephone service. Incidentally, our experience tends to show such fears are unjustified, as good recordings can be made after very little practice.

Although we do not question the superiority of the direct electrical connection for regular use, to insist on it seems greatly to restrict the applications of recorders as telephone adjuncts. Those who have only an occasional need for recording messages will probably be unwilling to go to the trouble and expense of having a break-in point installed by Post Office mechanics, though that procedure would not deter regular users. The inductive method of coupling has the great advantage of simplicity and cheapness and it seems a pity that the Post Office should turn its face too resolutely against it until the possibilities of overcoming the deficiencies have been explored. Transfer of bias current to the telephone lines could surely be prevented quite easily; we should imagine that the number of modern recorders in which a significant h.f. voltage is developed across

the input terminals must be very small.

# Communication via Meteors

LOW-POWER ALTERNATIVE TO

IONOSPHERIC SCATTER

ELEGRAPHIC radio signals can be transmitted up to 1,000 miles by a new v.h.f. technique in which the waves are reflected from the ionized trails of meteors in the upper atmosphere. Developed by the Canadian Defence Research Board under the code name "Janet," the method is notable for requiring only a small radiated power and uses transmitters of about 1-kW output. It therefore offers a very economical alternative to the high-power ionospheric scatter system, with small, low-cost stations and simpler aerial arrays. Moreover, it appears to be unaffected by electrical and cosmic disturbances, while the spasmodic nature of the reflecting medium ensures a high degree of privacy. Reliability in transmitting messages is claimed to be 95%.


The meteors, which are about the size of pinheads, plunge into our atmosphere in the region of 60 miles up at a speed of roughly 100,000 m.p.h. They are burnt up rapidly in this process and as a result leave behind trails of ionized particles up to six miles long. Radio astronomers have been using these trails as reflecting media to measure the speed of the meteors by radar methods since about 1946. It has been estimated that some 8,000 million of the meteors enter our atmosphere each day, and there are hundreds of usable trails formed every hour between any two fixed points at the right sort of altitude.

Nevertheless the meteors are essentially spasmodic in their appearance, and the equipment of "Janet" has to be specially designed to take advantage of them when they come. A complete communica-

#### **EDITORIAL ASSISTANT WANTED**

Wireless World invites applications for the post of editorial assistant. The tasks, which are varied and interesting, could be fulfilled by a man aged 25-30 with a good grounding in physics and some experience in radio and electronics. The post should appeal to one who finds satisfaction in clarifying his own thoughts through the act of writing, and who would appreciate the atmosphere of technical journalism, a field offering exceptional opportunities for keeping abreast of developments.

Applications should be addressed to the Editor, Wireless World, Dorset House, Stamford Street, London, S.E.I.



The I-kW Redifor transmitter used in "Janet" with doors open to show the controls

tions circuit has two ground stations, each with a transmitter and a receiver and carefully aligned directional aerials. The transmitters and receivers are on continuously, but no messages are passed until a meteor forms a trail across the spot in the atmosphere at which the aerials are directed. When this happens and the path becomes "conductive," the two receivers pick up a signal and automatically switch on devices which feed tapes carrying telegraphic messages to their respective transmitters at very high speed.

## Signal Strength

Actually, the signal received when there are no meteors is approximately 0.1  $\mu$ V and this is just about enough to tune the equipment in readiness. When the waves are reflected by a meteor trail this signal increases by some 60-80 dB. The frequency of operation is in the range 30-60 Mc/s, while the aerials used so far have been Yagi types with a gain of 10-12 dB.

Because each meteor trail can only be used for a short period—varying from milliseconds to a few seconds—the messages have to be stored before transmission (by magnetic tape equipment) then sent in short, fast bursts. The ingoing speed of messages to the store is 40 words per minute, while the actual transmission speed in the bursts can be as high as 2,000 w.p.m.—which, taking into account the breaks between meteors, works out to an average speed of 40 w.p.m. At the receiving end the incoming bursts of messages are again recorded on magnetic tape (since the code characters are too fast for standard teleprinter equipment) and then printed at normal speed in the intervals between transmissions.

There is a danger, of course, that some meteor trails may prove of too short a duration for effective

transmission and that the few code characters radiated in such bursts may not be properly received. Naturally, the equipment cannot "know" in advance how long the trails will be effective, so a device has been incorporated in the system which measures the duration of each burst and, if it proves to be unreasonably short, causes that part of the message to be repeated. In this way the high standard of reliability is maintained.

## Transmitting Equipment

The 1-kW transmitters for use in "Janet" have been designed and built by Redifon (see photograph), and it is a notable achievement that they were, in operation in Canada within six months of the date of the order being received in London. They are fairly conventional in design, having two crystal-controlled fixed frequencies available, normal drive circuits and Class-C push-pull output stages. The modulation is a high grade type of a.m., special precautions being taken to ensure that the short bursts of high-speed pulses are not mutilated by transient distortion. Further transmitters are being built for the Canadian and British governments and for N.A.T.O.

Low-power tests with "Janet" have been going on for some two or three years in Canada, and since August, 1955, the experimental transmissions have been on the relatively high power given by the I-kW transmitters. Undoubtedly the system will bring considerable relief to the heavily overcrowded h.f. communications band. It is too early yet to say how many channels will become available, but the number should be quite large as the system occupies only a narrow bandwidth. Possible interference with television will, of course, have to be watched.

# I.E.E. Awards To Authors

A LARGE number of the premiums awarded by the Institution of Electrical Engineers for papers read or accepted for publication during the 1955/1956 session will be received by authors of papers on radio and electronics.

The Kelvin premium (£25) is awarded jointly to A. Stott and P. E. Axon (B.B.C.) for their paper "The subjective discrimination of pitch and amplitude fluctuations in recording systems"; the Blumlein-Browne-Willans premium (£20) goes to R. S. Webley, H. G. Lubszynski and J. A. Lodge (E.M.I.) for "Some half-tone charge storage tubes"; the Fahie (£10) is shared by Captain C. F. Booth (G.P.O.) and B. N. MacLarty (Marconi's) for "The new h.f. transmitting station at Rugby"; the Heaviside (£10) to I. A. Harris (M.o.S.) for a paper on co-axial resistor mounts and the Webber (£10) to W. C. Bain (D.S.I.R.) for two papers on direction-finding systems.

Recipients of the Radio and Telecommunication Section premiums are L. R. F. Harris (G.P.O.) who receives the Duddell (£20) for his paper on electronic telephone switching; Professor A. L. Cullen and J. C. Parr the Ambrose Fleming (£10) for "A new perturbation method for measuring microwave fields in free space." £10 premiums also go to E. D. R. Shearman (D.S.I.R.) for two papers on ground back scatter and G. B. B. Chaplin (Harwell), R. E. Hayes and A. R. Owens (Manchester University) for a series of papers on transistor circuits. Three £5 section premiums were also awarded.

One of the £10 graduate and student premiums goes to G. A. Gibson (G.E.C.) for his paper on pulse circuitry.

# **BOOKS RECEIVED**

Transistors in Radio and Television by Milton S. Kiver. Takes the reader in easy stages from electron theory through an elementary explanation of transistor physics to practical applications of transistors in sound and television receivers. Includes chapters on experiments designed to give familiarity with transistor behaviour and circuit servicing procedure. Pp. 324; Figs. 261. Price 37s 6d. McGraw Hill Publishing Co., Ltd., 95, Farringdon Street, London, E.C.4.

Einführung in die Siebschaltungstheorie der elektrischen Nachrichtentechnik by Richard Feldtkeller. Revised fourth edition of an introductory treatise on filter circuits for telecommunications. Pp. 199; Figs. 191. Price DM25.40. S. Hirzel Verlag, Birkenwaldstrasse 185, Stuttgart N.

Studien über Traveling-Wave Tubes by Dr. Gerhard E. Weibel. Mathematical exposition of travelling wave tube theory and a detailed description of a tube designed for experimental study and demonstration. Pp. 93; Figs. 25. Price 9.35 Swiss francs. Verlag Leemann Zurich, Arbenzstrasse 20, Postfach Zurich 34.

Servicing Record Changers by Harry Mileaf. Analysis with simplified diagrams of the basic functions of record changer mechanisms of various makes with hints on repair and adjustment. Pp. 224; Figs. 173. Price \$2.90. Gernsback Library Inc., 154, West 14th Street, New York 11. Obtainable in this country through the Modern Book Company, 19-23, Praed Street, London, W.2. Price 23s.

Plastics Engineering by F. T. Barwell, Ph.D., D.I.C., B.Sc.(Eng.), M.I.Mech.E., A.M.I.E.E. Succinct introduction to the basic methods of fabricating plastics and to the standard tests for mechanical and electrical properties, being an extract (Chapt. XIX, Part I) from "Modern Workshop Technology." Pp. 43; Figs. 12. Price 3s 6d. Cleaver-Hume Press, Ltd., 31, Wrights Lane, London, W.8.

Observational Errors by E. W. Anderson and J. B. Parker. Explanation for the practical man of the language and methods of statistics as applied to the interpretation of navigational observations. Pp. 28; Figs. 23. Price 5s. John Murray, 50, Albemarle Street, London, W.1.

Mechanical Design for Electronic Engineers by R. H. Garner, B.Sc.(Eng.), A.M.I.E.E., A.M.I.Mech.E., A.M.Brit.I.R.E. Students guide to the methods and materials available for housing electronic equipment, with a chapter on codes of practice and standards specifications relevant to the subject. Pp.223 + vii; Figs. 130. Price 25s. George Newnes, Ltd.; Southampton Street, London, W.C.2.

# "Electronic Machine-Tool Control"

Correction.—On page 384, penultimate paragraph, of this article in the August issue, the E.M.I. control system was wrongly stated to be shown on the stand of W. H. Kearns and Co. This should actually be Wadkin, Ltd.

# WORLD OF WIRELESS

# Organizational, Personal and Industrial Notes and News

# V.H.F. Sound Broadcasting

A FURTHER six v.h.f. stations, bringing the total to sixteen, are to be built during the next two years by the B.B.C. With the introduction of these stations, the v.h.f. service will be within reach of 96% of the population.

The location of the new stations and the frequencies on which they will operate are given below. It is planned to have the first four in operation by

the end of next year.

The Anglesey station will replace the temporary transmitter at Penmon at present radiating the Home

Service on 94 Mc/s.

Only five of the original ten stations authorized are at present in full service—Wrotham, Pontop Pike, Divis, Meldrum and North Hessary Tor which came into service on August 7th on 88.1, 90.3 and 92.5 Mc/s. The B.B.C. plans to have the others, Norwich, Sutton Coldfield, Holme Moss, Blaen Plwy and Wenvoe (where a temporary transmitter is at present operating on 94.3 Mc/s), in service by the end of this year.

	Ī	Light	Third	Home
		(Mc/s)	(Mc/s)	(Mc/s)
Rowridge, Isle of Wight		88.5	90.7	92.9
Kirk o'Shotts, Lanarks		89.9	92.1	94.3
Sandale, Cumberland		1.88	90.3	92 5 (North) 94.7
Common N. Wales	ĺ			(Scottish)
Corwen, N. Wales Anglesey		89.6	91.8	94.0
Rosemarkie, Moray Firth		89.3	91.5	93.7

# Long-Distance Closed-Circuit TV

REMOTE control has frequently been employed to perform an opening ceremony, but not until this month has television been used in this country to enable the opener and the assembled guests to see the plant started and be "conducted" round the works whilst remaining some 200 miles away. The occasion was the official starting up by the Home Secretary of Britain's first "bulk" oxygen plant at Margam, near Swansea.

Television cameras, installed by Marconi's, at both the plant of the British Oxygen Co. and the works of the Steel Company of Wales, to which the oxygen is piped, were linked by radio to the G.P.O./B.B.C. cable from Wenvoe to London and fed to a number of monitors in the London office of the British

Oxygen Company.

By fitting the television camera with "dark glasses" the interior of a furnace, into which oxygen was being injected, was clearly seen—a rigorous test for the camera; the contrast ratio of light-to-dark being of the order of 500:1 compared with a normal studio ratio of 20:1.

# Sales at Home and Abroad

ALTHOUGH retail sales of sound and television receivers were higher in June than the previous month, the total sales for the first six months of the year were well below those of the same period in 1955. Television receiver sales were down •14%, sound receivers 19% and radiogramophones 40%. The comparable figures for the first half of each year are tabulated below:—

	Telev	ision	Sou	ind	Radiograms		
	1956	1955	1956	1955	1956	1955	
January	85,000	103,000	66,000	98,000	18,000	35,000	
February	81,000	98,000	66,000	99,000	15,000	33,000	
March	71.000	85,000	72,000	95,000	13,000	24,000	
April	62,000	75,000	65,000	79.000	14,000	16,000	
May	53.000	62,000	70,000	75 000	11,000	15,000	
June	61,000	58,000	80,000	74,000	11,000	13,000	
	413,000	481,000	419,000	520,000	82,000	136,000	

Whilst home sales decreased during the first six months of the year, overseas sales of sound and television receivers increased from £1.83M to £1.96M. The increased exports for the other main groups of the industry were even greater—sound reproducing equipment £3.67M (£2.57M); components £4.05M (£3.46M); valves £1.55M (£1.38M); capital goods £7.94m (£6.36m).

The overall total for the half-year was £19.17M compared with £15.6M for the same period last year.

#### PERSONALITIES

Sir Archibald Gill, K.B., B.Sc.(Eng.), M.I.E.E., engineer-in-chief of the Post Office until his retirement in 1951, has joined British Telecommunications Research Limited as director and general manager. Sir Archibald, who entered the Post Office engineering department as an assistant engineer in 1913, was for some time in charge of the radio experimental station at Dollis Hill. He will be responsible for the general administration of the research establishment at Taplow, Bucks, which was formed jointly by B.I. Callender's Cables Limited and the Automatic Telephone and Electric Company Limited ten years ago to promote telecommunications research and now has a staff of some 350.

F. E. Jones, M.B.E., B.Sc., Ph.D., A.M.I.E.E., who, as mentioned in our August issue, recently retired from Government service, has joined the board of Mullard Limited. Dr. Jones was on the staff of the Telecommunications Research Establishment from 1940 to 1952 and was appointed an M.B.E. in 1945 for his work on "Oboe," the wartime blind-bombing system. For the past four years he has been at the Royal Aircraft Establishment, Farnborough, where he was deputy director (equipment). Before entering Government service he held an appointment at King's College, London, where he graduated. He is 42.

J. D. Stephenson, M.Sc., Ph.D., M.I.E.E., a director of the Mullard Radio Valve Company and Mullard Blackburn Works Limited, has also been appointed to the board of the parent company—Mullard Limited. After four years' research work at Durham University, where he took degrees in physics, applied science and electrical engineering, Dr. Stephenson joined the Mullard organization in 1933 and for the past ten years has been in charge of valve manufacture for the group.

H. A. Lewis, M.B.E., T.D., B.Sc.(Eng.), A.C.G.I., M.I.E.E., has resigned from Marconi's Wireless Telegraph Co., where he was manager of the broadcasting division, and has joined Electric and Musical Industries as personal assistant to E. J. Emery, managing director of the domestic electronics division. He had been with Marconi's since 1948. After taking his degree at Imperial College, University of London, in 1933, Mr. Lewis, who is 43, joined the B.B.C. as a student apprentice and was subsequently appointed to the newly-formed television section of the station design and installation department. During the war he was responsible for the formation and expansion of the branch of R.E.M.E. concerned with the installation and maintenance of Army telecommunications and radar equipment.

D. G. Smee, M.B.E., Assoc.I.E.E., is the new manager of Marconi's broadcasting division in succession to H. A. Lewis. Prior to war service, first in Royal Signals and then in R.E.M.E. rising to the rank of major, he was for seven years in Marconi's research laboratories. He was appointed an M.B.E. in 1945 for his work in the Middle East and Italian theatres of war, where he was responsible for the maintenance and repair organization of Army telecommunications and radar equipment. Mr. Smee rejoined Marconi's in 1946 and has held various positions including that of assistant commercial manager since 1951.

G. E. Condliffe, O.B.E., B.Sc., M.I.E.E., has relinquished the position of managing director of E.M.I. Research Laboratories Limited, which he has held since 1951, to become research and technical consultant to J. F. Lockwood, the chairman and managing director of Electric and Musical Industries Limited. Mr. Condliffe, who graduated at Manchester University, joined the research laboratories of the Gramophone Company (now in the E.M.I. Group) in 1929 and during the war was concerned with Government radar projects. He was appointed to the technical subcommittee of the Television Advisory Committee in 1953

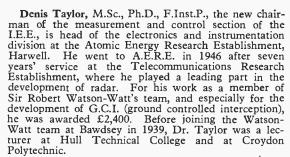
Owing to the illness of R. P. Browne, O.B.E., B.Sc., secretary of the Radio Industry Council, who has been in hospital for the past two months, his deputy, G. B. Campbell, has been appointed acting secretary. Incidentally, during the Radio Show all R.I.C. business will be conducted from Earls Court.



Dr. F. E. JONES.



Dr. J. D. STEPHENSON.



D. R. Parsons, M.I.E.E., M.Brit.I.R.E., who for the past eight years has been chief engineer of Rediffusion (North-East) Limited, has been transferred to Rediffusion (Merseyside) Limited as general manager. He was previously with Eddystone, Whiteley Electrical and the G.E.C.

R. H. Hammans (G2IG), president of the Radio Society of Great Britain, was elected to preside over the recent International Amateur Radio Union conference held at Stresa, Italy. This was the second triennial conference of I.A.R.U. Region 1 societies which was attended by representatives of seventeen countries. Mr. Hammans is chief engineer of Granada TV Network—one of the I.T.A. programme contractors. H. A. M. Clark, B.Sc.(Eng.), M.I.E., (G6OT), R.S.G.B. representative on the technical committee of the conference, was elected chairman of that committee.

#### OUR AUTHORS

John M. Beukers, contributor of the article in this issue describing a switch-tuned f.m. unit, is now in the advanced development laboratory of Standard Telephones and Cables, having served a two-year apprenticeship in the company's radio division. He studied at the Northampton Engineering College, London, where he obtained his B.Sc.(Eng.) degree and a college diploma. Mr. Beukers won this year's B.S.R.A. committee prize with a pre-tuned f.m. receiver and a gramophone pre-amplifier.

J. S. Belrose, the writer of the article on a selective band-pass i.f. amplifier, graduated from the University of British Columbia in 1950 with a B.A.Sc. degree. From 1951 to 1953 he was in the radio physics laboratory of the Defence Research Board in Ottawa, Canada, where he was concerned mainly with the design of transmitting and receiving aerials and equipment for f.s.k. teleprinter transmission. In 1953 Mr. Belrose came to this country and has since then been a research student at the Cavendish Laboratory, Cambridge, experimentally studying the reflection of long waves from the ionosphere at both steep and oblique incidence.



H. A. LEWIS.



D. G. SMEE ~

#### **OBITUARY**

L. H. Bainbridge-Bell, O.B.E., M.C., M.A., M.I.E.E., whose absorbing personal interest was the presentation of technical information, especially in relation to circuit diagrams on which he has contributed to Wireless World (sometimes under the nom-de-plume Symbol Simon) died on August 7th, aged 63. Since his retirement in 1953 from the Admiralty Signal and Radar Establishment, which he joined in 1939, he had been a committee secretary in the electrical section of British Standards Institution. From 1927 to 1936 he was at the Slough radio station developing the c.r. direction finder for atmospherics, and ionosphere-sounding apparatus. During this period he was co-author with Watson-Watt and Herd of "The Cathode-Ray Oscillograph in Radio Research." For his "contributions to the development of radar installations" as a member of Sir Robert Watson-Watt's team, he was awarded £2,400.

#### IN BRIEF

Television licences must now exceed six million for during June, the last available figure, the total increased by 58,547 to 5,922,020. The Midland Region, like the London Region, now has more television than sound licences—1,021,171 compared with 1,011,463. The overall total of broadcast receiving licences at the end of June was 14,332,856.

Awards to Inventors.—The fourth and final report of the Royal Commission on Awards to Inventors (H.M.S.O. Cmd. 9744) lists 115 claims heard by the Commission since November, 1952. Among the radio claims not previously referred to in these pages is one for the disc-seal triode for which E. H. Ullrich, Dr. C. N. Smyth, S. G. Tomlin and J. Foster received £2,500. Awards of £750 for the development of Yagi aerials, £500 for a capacitance switch and phasing switch and £1,500 for parabolic reflector type aerials were shared by R. V. Alred, J. F. Coales, M. J. Jones, W. T. Davies, E. F. Daly, A. Dooley and K. R. Soar.

I.T.A. Increased Power.—The e.r.p. at both Croydon and Lichfield has been doubled by operating two transmitters in parallel. The Croydon station's e.r.p. is now 120 kW and Lichfield 100 kW. The e.r.p. of the Midland station will eventually be increased to 200 kW—probably in the autumn. The transmitters at Croydon were installed by Marconi's and at Lichfield by Pye.

Lifeboat Radio.—The Royal National Life-boat Institution is to install v.h.f. radio-telephones in 50 life-boats to enable crews to keep in touch with pilots of helicopters and other search and rescue aircraft. At present communications have to pass through the G.P.O. coast stations or coastguards. The equipment, which will operate on the "search and rescue, scene of action" frequency (138.78 Mc/s) used by the Royal Naval Air Service and the R.A.F., is being supplied by the British Communications Corporation.

A two-day exhibition of their receivers is being held by Champion Electric Corporation in the ballroom at the Mayfair Hotel, London, W.1, on August 23rd and 24th. Complimentary tickets are obtainable from Champion at 8, Eccleston Street, London, S.W.1.

"Ferroresonant Computing Circuits."—The authors of this article in the July issue ask us to state that the following two references should be added to the bibliography: British Patent No. 749,383 (R. H. Baker: assigned to N.R.D.C.); British Patent Application 5828/56 (R. S. Arbon and G. Phylip-Jones).

"Broadcasting in the U.S.S.R."—In para. 4, p. 381, July issue, there was some confusion between cause and effect. In fact, films and O.Bs preponderate in Soviet television programmes because available studio space is at present small. Also, on p. 380, the frequency of the latest radio link should be 3,000 and not 300 Mc/s.

A memorial plaque bearing the inscription "John Logie Baird, A.R.T.C.—1888-1946. A former student of the college. This plaque was erected to commemorate his inventive genius and outstanding contributions to the development of television", was unveiled by the Postmaster General at the Royal Technical College, Glasgow, in July. It is the first of three memorials sponsored by the college; the others being a Baird lecture and a Baird prize to be awarded annually in the department of electrical engineering.

Brit. I.R.E.—The first London meeting of the session will be held at 6.30 on September 26th at the London School of Hygiene and Tropical Medicine, Keppel Street, W.C.1, when Dr. H. W. Loeb will read a paper on "Some aspects of transistor progress."

Teacher Training.—Garnett College, in the New Kent Road, London, S.E.1, still has a number of vacancies in the nine-months full-time course starting in September to train teachers of technical subjects for work in technical schools and colleges. It is stressed that it is a course of teacher training and does not deal with specific technical subjects, students being expected to possess the necessary engineering qualifications. The course leads to the teachers' certificate of the University of London Institute of Education.

Next year's British Plastics Exhibition (July 10th to 20th) is to become an international show. The exhibition and convention, organized by British Plastics in co-operation with the British Plastics Federation, will now occupy both the Grand and National halls at Olympia—an area of 250,000 square feet compared with 90,000 square feet at the last exhibition in 1955.

A programme has now been prepared for the Air Traffic Control Convention to be held at Southend-on-Sea on October 4th and 5th. Details can be obtained from the Guild of Air Traffic Control Officers, 118, Mount Street, Berkeley Square, London, W.1. The main objective of the convention is to bring together not only those who operate and use the air traffic control services but those who design and manufacture the equipment employed.

Amateur Television Convention.—This year's convention of the British Amateur Television Club will be held at the Bonnington Hotel, Southampton Row, London, W.C.1, from 10 a.m. to 7 p.m. on October 27th. It will include displays and demonstrations of members' equipment. Further particulars and admission tickets (price 5s) are obtainable from D. S. Reid, 4, Bishop Road, Chelmsford, Essex.

# **BUSINESS NOTES**

Harbour radar is to be installed by **Decca** at the Southampton Harbour Board's Calshot Signal Station. The equipment (Type 32), which employs a beam of only \(\frac{1}{2}\)rd degree and 1/20th microsecond pulse, will provide a radar picture of the Port of Southampton and its approaches.

Sound Equipment, Limited, of 5, Great Newport Street, London, W.1, which was a member of the Rank group, has become a wholly-owned subsidiary of the British Thomson-Houston Company and its name is to be changed to BTH Sound Equipment, Limited. The company will continue to supply and service cinema equipment and will also broaden the scope of its activities in this field.

As foreshadowed in our July issue, McMichael Radio has been taken over by Radio and Allied Industries, Limited, manufacturers of Sobell receivers. The McMichael office in the Strand, London, has been closed and the company's activities centred at Langley Park, Slough, Bucks. (Tel.: Slough 22201.) The service department will remain at The Plaza, Iver, Bucks. (Tel.: Iver 1171.)

Dagnall and Kendall, Limited, of Cranfield, near Bletchley, Bucks., have taken over the manufacture of the components previously made by the Igranic Electric Company, Limited. These include both 70° and 90° time-base components, deflection and focus coil assemblies for projection television and the complete range of Igranic wire-wound components. J. A. Field, who was in charge of the research and development section of Igranic's components division, has been appointed chief engineer of Dagnall and Kendall, and J. White, who was also in the division, is sales manager.

Atkins, Robertson and Whiteford, Limited, of Glasgow and London, manufacturers of components and industrial electronic equipment, have moved to a new factory on the Thornliebank Industrial Estate, Glasgow. (Tel.: Giffnock 1031/2.) Harry L. Ranson, formerly with the Furzehill Group, has been appointed general sales manager of the company.

Andec Limited is the new name adopted by Avis and Baggs, Limited, who have moved to larger premises in Bennet Road, Reading, Berks. During its seven years the firm has specialized in the application of electronics to industrial processes. It also undertakes batch or long-run production of transformers and fractional horse power electric motors.

The sales and service departments of Staar Electronics Limited, of 39, New Oxford Street, London, W.C.1 (manufacturers of the automatic record-playing equipment developed by Usines Gustave Staar, of Brussels), are now at 86, Palmerston Road, Walthamstow, London, E.17. (Tel.: Larkswood 5441/2.)

#### OVERSEAS TRADE

For the Damascus Fair (September 1st to 30th) Pye are setting up a complete television broadcasting station as they did for the Baghdad Fair in 1954. They will have a stand on which will be featured export sound and television receivers using printed circuits. The television transmitter will operate on 625 lines in the U.K. channel 8. Seven other receiver manufacturers—Bush, Cossor, Ekco, Ferguson, G.E.C., Kolster-Brandes and Regentone—are putting on a combined demonstration under the auspices of the British Radio Equipment Manufacturers' Association in the British Pavilion.

Iran.—A £300,000 contract has been awarded to Marconi's by the National Iranian Oil Company for the installation of a complete v.h.f. multi-channel radio-telephone system along the route of their new 600-mile oil pipeline from Abadan to Teheran. The order calls for the supply of 84 multi-channel equipments (Type HM181), together with a considerable quantity of telephone carrier equipment (to be supplied by the Telephone Manufacturing Company) and diesel electric power plant. The majority of the stations along the route will be unattended.

The equipment for the multi-channel v.h.f. radiotelephone system along the 200-mile route of the Sui to Multan gas pipeline in West Pakistan is being jointly manufactured by Pye, Limited, and Ericsson's Telephones, Limited.

Radio links, over which consumer demands will be transmitted to the electricity authority's headquarters for the automatic control of load shedding, are being supplied to New Zealand by Automatic Telephone & Electric Company, Limited. A supervisory and remote control system manufactured by A. T. & E. will be used to operate control equipment at one of the sub-stations. A. T. & E. are also supplying repeater equipment for the 80-mile coaxial cable (supplied by B. I. Callender's Cables), which will link Auckland and Hamilton, N.Z. It will initially provide 240 telephone circuits, but provision is made for this to be increased four-fold.

Switzerland.—A Marconi ST201 radar trainer is being modified by International Aeradio, Limited, for use by the Swiss air force.

International Aeradio, Limited, are to install and operate equipment to provide a communal radio-telephone service for six of the major oil companies prospecting in North Africa. The two main base stations will be set up at Benina and Tripoli, through which messages will be passed to and from the various mobile units operating in Libya.

Solartron, of Thames Ditton, Surrey, announce that they intend to establish an American sales and servicing company in the near future; to hold stocks at Philadelphia, Cleveland and Los Angeles; and to make nation-wide servicing arrangements through suitable agents. They have a team of engineers already in the States with headquarters at Western Instruments, Inc., Burbank, near Los Angeles, California.

Plessey Incorporated has been formed, with offices at 41, East 42nd Street, New York City, to represent and control the interests of the Plessey Company in the United States. The company's Chicago office is being closed

R.C.A. Great Britain, Ltd., announce that their high-fidelity equipment produced in this country is now being exported to twenty-eight countries, including the USA

Malaya.—Three Malayan public services—police, customs and fire brigade—are to be supplied with v.h.f. mobile radio equipment by A. T. & E. (Bridgnorth), Limited. All the 43 sets are standard sixchannel 10-watt equipment (Type RL).

Pye radio-telephone equipment has been installed by their Belgian agents, Semobel, in a fleet of taxis in Brussels, stated to be the first permanent radio taxi service in the country.

# NEW "WIRELESS WORLD" BOOKS

Correcting Television Picture Faults.—Some 150 end-of-tube photographs illustrating a wide variety of receiver defects are included in this 76-page book, by John Cura and Leonard Stanley. Other photographs illustrate the effects of many different kinds of interference. The text explains the nature of the defects and indicates what action should be taken to correct them. The explanations are written in simple form for the layman and are supplemented by more technical information printed in smaller type. The book costs 3s 6d (postage 3d).

Guide to Broadcasting Stations, 1956/57.—The present chaos in the medium-wave band is emphasized by a glance at the medium-wave section of the latest edition of this book, from which it will be seen that some 50 per cent of the broadcasting stations in Europe are operating on "pirated" frequencies. Some 700 European stations operating on long and medium waves and nearly 2,000 short-wave broadcasting stations of the world are listed, both in order of frequency and geographically. The operating details—frequency, wavelength and power—have been checked against measurements made at the B.B.C. Receiving Centre, Tatsfield, Surrey. Within its eighty pages the book, which costs 2s 6d (postage 4d), also includes operating details of Europe's v.h.f. broadcasting stations, which now total nearly 400, and 170 television transmitters.

Radio Valve Data.—The 5th edition of this well-known manual has been revised and enlarged and includes characteristics of some 2,500 valves, transistors, metal rectifiers and cathode-ray tubes. An important feature is the improved presentation of the base connections, which are now given in diagrammatic form with the electrode connections marked against the appropriate pins. Price 4s 6d (postage 7d).

These books are issued for Wireless World by our Publishers, Iliffe and Sons Ltd., Dorset House, Stamford Street, London, S.E.1.

# National Radio Show

# PREVIEW OF TECHNICAL EXHIBITS



W ITH a preview for overseas visitors and invited guests on August 21st, the 23rd National Radio Show opens to the public at Earls Court on the 22nd.

A stand-to-stand survey of the technical exhibits, prepared from information provided by the exhibitors, is given in the following pages. For those attending the Show the report and the plan opposite should provide a useful guide to the stands. Although there are bound to be some last-minute introductions by manufacturers, it is hoped that for those unable to visit the exhibition this survey will give a useful overall picture, which will be supplemented by the review of this year's trends in sound and vision receivers to be included in our next issue.

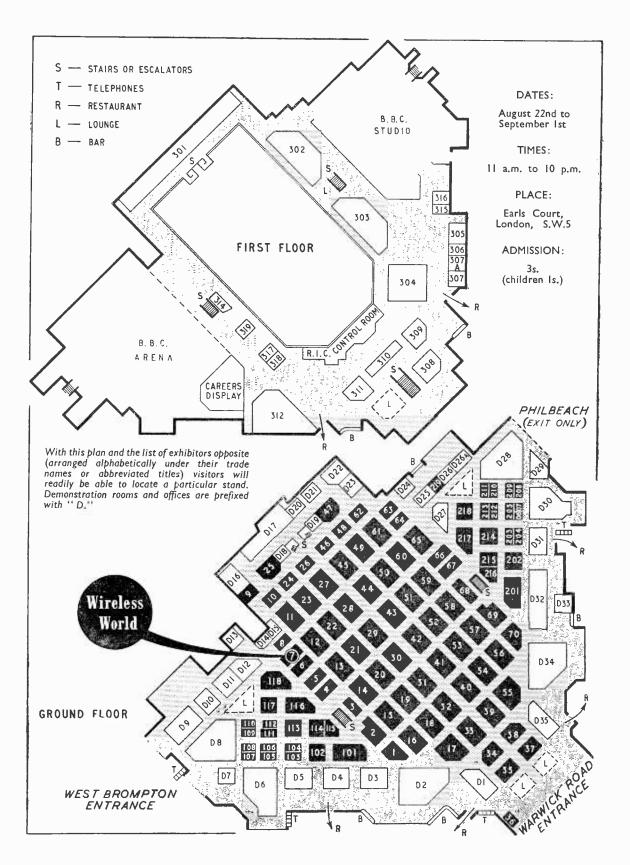
The Show is first and foremost an exhibition of domestic sound and television receivers, components and ancillary equipment. Of the 117 exhibitors,

some 85 are manufacturers and of this number about 40 are makers of domestic receivers. Television Avenue, which has been a feature of the Show for some years, is discontinued but to each stand both B.B.C. and I.T.A. television transmissions are being piped for demonstration purposes. Most of the demonstration rooms are being fed with the B.B.C. v.h.f. sound transmissions.

The sponsors of the Show, the Radio Industry Council, have again provided, with the assistance of colleges and manufacturers, a "careers" display. Among the exhibits included in the display are the electronic air speed timing equipment used for the record-breaking flight of the Fairey Delta, guided missile equipment, a computer which will do sums for visitors and a radar screen with a scanner on the roof which visitors can operate.

#### ALPHABETICAL LIST OF EXHIBITORS

				Sta	and				Stan	ıd			Stand
Acos	• • •				202	Ferguson			12 (DI		Plessey		9 (DI6)
Aerialite					51	Ferranti			I, 68 (D		DI 'A	••• •••	216
Airmec					212		•••	•	., (2	.,	D		66
Alba					61	G.E.C			53 (D3	4)	Practical Wireless		111
Ambassad				43 (D2		G.P.O			30		Dut		306
Antiferen				.5 (52	69	Garrard				50	B	···	13 (D6)
Argosy	•		• • • •	219 (D		Goodmans	• • •	•••	105 (D		Pye	•••	13 (00)
Army	• • • •			302,		Goodinalis	•••	• • •	103 (D	' )	R.A.F		312
Assimil				30		H.M.V			28 (D	37	D.C.A		312 103 (D14)
Avo	•••	• • • •			3	11. 3.	•••	•••	`		D.C.D.	•••	52 (D31)
740	•••	• • • •		•••	,	11 1 1	•••	• • • •			DCCD	•••	` aaé
B.B.C.					301		• • • •	•••		25	D = 0 4	•••	
		• • • •	• • • •		118	Hunt	• • •	• • •	4	.5		•••	201 (D24)
Barclays B		• • •	• • • •			LTA		200	9. 310. 31		n ĭ	•••	60
Belling-Le		• • •	• • • •	•••	49	I.T.A	•••		,,		D 1 C 1		48
Bernards			• • •		109	Invicta	• • •	• • • •	6	55	Rola Celestion .	•••	6 (D13)
Bowmake	r	• • •		• • • •	208	I.D. California				-	CTC		
Brimar		•••		• • • •	39	J.B. Cabinets	• • •	•••	H	-			117
British Rac			on		110	J-Beam Aerials	• • •	• • • •	• • • •	1			46
British Ra	ilways		• · · ·		114	1/ D			_			•••	104
Bulgin	• • •				26	К.В	• • •	•••		.0			33 (D22)
Bush	• • • •			17,	, 29	Keith Prowse	• • •	•••		16			` 316
						Kerry's		• • • •	21	4			211
Channel	• • •		•••		108					_	The Star		318
Collaro	•••		• • •	21 (1	D3)	Labgear	• • •	•••	20	-	Stella		56
Cossor				57 (Ď	35)	Linguaphone	• • •	•••	20				
Cossor Ins	trume	ents			20é	Lloyds Bank	•••	• • •	21	7			64 (D27)
									_		Tape Recorders .		38
Decca	•••			58 (D	301	McMichael	• • •	• • • •		9	Taylor		106
Defiant					37	Marconiphone	• • •	• • •	23 (D9		Telequipment .		63
De La Rue					8	Masteradio			1	5	Telerection .		18
Domain	• • • • • • • • • • • • • • • • • • • •				107	Midland Bank			10	1	Thompson, Diamo		
Dubilier			•••		62	Mullard	• • •	32	(D2, D32	2)			
Dynatron		•••	•••	•••	4	Multicore		10 (1	Ď15, D18	3)	Ultra		41
Dynacion	•••	•••	•••	•••	7	Murphy		`	42 (D4	ŀ)	United Appeal for		314
E.A.P.					215				•	•	• • • • • • • • • • • • • • • • • • • •		
E.A.R.	•••	• • •	•••		67	National Prov	incial	Bank	11	6	Valradio		213
E.M.I.	•••			'DIA' D		Navy		•••	30	3	17:1		II (D25)
	•••		. ,	(D10, D		Nixa				5			()
E.M.I. Inst		• • •	• • •		307						Waveforms .		205
Econasign		• • •	• • •		210	Opperman			31	9	Westinghouse .		102
Ediswan-Si		• • • •	•••	19 ([							Westminster Bank		113
Ekco	····	•		l, 30 (Ď		Pam			55 (D33		Whiteley Electrica		(D19, D21)
Electrical		o Tradi	ng		112	Pamphonic	•••		` 3		Wireless & Electric	al Trader	204
English Ele		•••	•••	40 (D		Peto Scott	•••			4	Wireless World ar	nd Wireles	
Ever Read	у	•••	•••	•••	54	Philco			7 (D26A				7
*Dam====	ion	ma a	- 60			Philips			D28, D29		NAZ III.		
*Demonstrat		mis and	onices	are preti	xeq	Pilot			2		Wood & Metal Inc	dustries	315
								•••		•	TTOOL OF TICKER HIL	20311103	313



# NATIONAL RADIO SHOW

# Guide to the Stands



#### ACOS (202)

Pickup replacement cartridges designed to give accurate groove tracing at high lateral accelerations ("Hi-g") are available to fit most record players and changers with removable heads. For use in extreme tropical conditions, a turnover head with ceramic pickup element (GP61-1) is now being produced.

The exhibit will include a range of piezo-electric microphones ranging from the inexpensive MIC35 to the MIC16 sound-cell type for studio

Cosmocord Ltd., Eleanor Cross Road, Waltham Cross, Herts.

#### AERIALITE (51)

Wide spacing of elements in Band III aerials is advocated by Aerialite as a means of obtaining a wide bandwidth and less disturbance of characteristics in proximity to buildings. Models are shown with up to 11 elements.

Additions to the range of twinband aerials include two new "Unilead" models, so called because the interconnection between the two systems is effected in the factory and only a single downlead has to be fitted on erection.

Three Band III convertors are now available: Model TC2 gives a single channel only; TCD, giving two channels at high sensitivity, has an r.f. stage, and MC continuous coverage. All three have Band I/Band III switching.

Aerialite, Ltd., Castle Works, Stalybridge, Cheshire

## AIRMEC (212)

Two interesting test equipments, one for servicing television sets and the other for sound receivers are to be shown this year. The former is the Televet Type 877 and is complete self-contained portable test room comprising pattern generator. oscilloscope, wobbulator, a.m. signal generator, a.f. oscillator and valve voltmeter.

The other is for a.m. and f.m. receiver testing and again is a self-contained and comprehensive item of equipment. It embodies a signal generator covering 100 kc/s to 15 Mc/s and 85 to 100 Mc/s, an oscilloscope, wobbulator and an a.f. oscillator. Both are mains operated.

Airmec, Ltd., High Wycombe, Bucks.

#### ALBA (61)

Separate sensitivity controls on Bands I and II enable programmes

to be switched rapidly in the new T641 and T644 table model television receivers, which have 14-in and 17-in tubes respectively. Both models are fully screened against radiation. Two 17-in and two 21-in consoles, complete the television range.

There is a choice of four table-model sound broadcast receivers, six radio-gramophones and two portable record reproducers among which the Model 202 a.c./d.c./battery portable, Model C116 midget receiver, and Models 880 and 881 record reproducers are new.

A. J. Balcombe, Ltd., 52-58, Tabernacle Street, London, E.C.2.

#### AMBASSADOR (43)

Television receivers with 17-in and 21-in tubes are to be shown. They have turret tuning and vision-channel a.g.c. The 17-in is available as a table model, but the 21-in is in console form. The console form of the 17-in is unusual in being roughly triangular in plan so that it will fit closely into the corner of a room.

A sound broadcast receiver covers the medium- and long-wave a.m. bands and the f.m. band, for which there is a built-in v.h.f. dipole aerial.

Ambassador Radio & Television Ltd., Princess Works, Brighouse, Yorks.

#### ANTIFERENCE (69)

The "Hil-O" range of dual-band television aerials is based on what is described as "electronic coupling"; the Band III signal is transferred to the feeder only by the proximity of the Band III dipole to the Band I element. The range has been extended and now includes no fewer than 17 different models,

A new one-piece coaxial plug has been introduced which simplifies the fitting of the cables. No loose outer grip is employed, the cable being firmly gripped by squeezing the sides of the body of the plug on to the woven copper sheath of the cable. The centre conductor is soldered in place. The plug is fully insulated by means of a Neoprene sheath.

Antiference Ltd., Bicester Road, Aylesbury, Bucks.

#### **ARGOSY (219)**

Radiograms equipped for v.h.f. reception and with 4-speed record players are among the completely new ranges of domestic equipment to be shown this year. Television receivers designed for long-range reception will be featured, and also automatic record players with the latest 4-speed motors. In external design of

cabinets the "contemporary" style will be predominant.

Argosy Radiovision, Ltd., Abbey Road, Barking, Essex.

#### ARMY (302, 308)

A feature of the Army's exhibit, which is manned by the Royal Corps of Signals, is a demonstration of the complete cycle of training in a trade in the Corps. Examples of ancient and modern radio equipment are compared and the Army's present-day communications system is traced through division and brigade H.Q. installations down to the latest "walkie-talkie" equipment.

The War Office, Whitehall, London, S.W.I.

#### ASSIMIL (307A)

A system of language instruction by gramophone records is offered by this firm, who have a preliminary course of eight double-sided 78-r.p.m. records, including text-book and tuition service, and an advanced course consisting of a further 12 records and tuition. The complete range of courses in Russian, French, German, Italian, Spanish and Dutch will be available for private listening on the stand.

E.M.I. Institutes, Ltd., 10, Pembridge Square, London, W.2.

#### AVO (3)

Some items of test equipment hitherto shown as prototypes are now available as production models; these include the two signal generators covering Bands I, II and III. "Mark III" covers 150 ke/s to 220 Mc/s with internal amplitude modulation. The other is the "Wide Band AM/FM Signal Generator" providing amplitude modulation from 5 to 225 Mc/s and f.m. from 60 to 120 Mc/s with deviation up to ±150 kc/s. Provision is made for checking the frequency and adjusting the scale cursor when necessary.


Another interesting Avo instrument is the "Universal Measuring Bridge Type 1" for resistance, capacitance and inductance measurements. In addition there is a full range of the well-known Avometers.


Automatic Coil Winder and Electrical Equipment Co. Ltd., Douglas Street, London, S.W I.


#### B.B.C. (301)

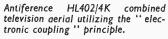
Continuing the campaign to popularize v.h.f. sound broadcasting, the B.B.C.'s stand includes a demonstration theatre where visitors can compare direct reception of a programme on v.h.f., on medium or

WIRELESS WORLD, SEPTEMBER 1956









long waves or by line from Broad-

casting House.

Among various methods of instruction devised by the Engineering Training Department which can be seen on the stand are demonstrations showing the operation of the cathode follower and the diode detector and experiments in geometric optics. An automatic monitor for checking transmitter performance shows the type of equipment being installed by the Corporation to eliminate uninteresting routine jobs.

Broadcasting British Corporation, Broadcasting House, London, W.I.

# BELLING-LEE (49)

Although aerials are to be the prominent feature of this firm's display, Belling-Lee produce also a wide range of small parts such as fuses, terminals, thermal-operated switches, valveholders and a variety

of plug and socket connectors.

The latest developments in aerials are the collapsible Band III models designed for more convenient transport but just as effective in use as the factory assembled models. Combined Band I/Band III aerials cover a very wide range, from a simple "Loftrod" (indoor type) to an "H" with two 6-element Band III Yagis arranged to form a broadside array. This type of fringe-area aerial is suitable for use where both B.B.C. and I.T.A. stations are co-sited. For use elsewhere separately orientated systems are available.


Aerial accessories shown include cable outlet sockets, aerial amplifiers, Band I/Band III filters and a comprehensive range of interference

suppressors.

Belling and Lee, Ltd., Great Cambridge Road, Enfield, Middlesex.

#### BRIMAR (39)

A reasonable size of television set cabinet, combined with a big picture,



Bush TV 62 with 14-in tube in Bakelite cabinet.



Acos ceramic pickup cartridge (GP61)

is made possible by the new C21KM 21-in c.r. tube to be shown, which has a 90° deflection angle. A range of valves suitable for the time bases of such 90° tubes will also be seen.


Among the special-quality valves will be flying-lead types assembled with close-fitting cooling cans and mounted on nylon-loaded PTFE bases.

Transistors will include the comparatively new TS series (p.n.p. junction types) which are approximately half the size of their predecessors (TP and TJ series) and are hermetically sealed in metal cans.


Standard Telephones and Cables Ltd. Footscray, Sidcup, Kent.

#### BULGIN (26)


This firm specialize in the manufacture of signal lamps, switches, knobs, connectors and a host of small, but important, parts used in the radio and electronic industries.



Brimar mounted flying-lead valves.



generator Avo signal 111 covering 150 kc/s to 220 Mc/s.



New style centre insulator fitted to Belling-Lee Band III aerials.

New items shown this year include a pillar-type signal lamp, rather like a lighthouse with a 30 side window and with or without a transparent top. There is also an inexpensive type of key switch available in several styles, such as locking both sides or locking one side and spring-loaded the other, or spring-loaded both sides. Various contact combinations are available.

A toggle-action micro-switch and an ultra-lightweight version of the Lilliputian model shown last year, but operating with under 5 oz pressure, are also new.

A. F. Bulgin and Co. Ltd., By-Pass

Road, Barking, Essex.

#### BUSH (17, 29)

Television receivers manufactured by this firm retain the form of station-selector mechanism introduced last year. Tuning is by a method which gives basically con-

WIRELESS WORLD, SEPTEMBER 1956

tinuous tuning in each band but which is operated by a control moving it in steps and so giving the effect of a switch selector. The 14-in tube model is available in two styles of table cabinet, one of moulded Bakelite and the other of wood, and there is a larger type with a 17-in tube which is basically the same electrically.

Among the sound receivers the models including a v.h.f. band now outnumber the purely a.m. sets. The VHF 90, for example, has a double-triode for the v.h.f. "front-end." It is a two-band set covering v.h.f. and medium waves and it has a built-in dipole for v.h.f. and a ferrite-rod aerial for medium waves. Provision is made for the use of an external v.h.f. aerial.

Bush Radio Ltd., Power Road, London, W.4.

#### CHANNEL (108)

New equipment shown this year includes two general-purpose power supply units. One, the Type PS12, gives a stabilized output variable from 200 to 400 V d.c. and an unstabilized d.c. output of 550 V with an output impedance of less than one ohm. There is also an improved version of the Type T3 pattern generator which covers both television bands.

Channel Electronic Industries Ltd., Dunstan Road, Burnham-on-Sea, Somerset.

#### COLLARO (21)

Four-speed turntable drives (including 163-r.p.m.) are now available in three new gramophone units—the AC4/564 single-record player, RC456 record changer and 4T-200 transcription unit. All these units are fitted with the "Studio" crystal pickup cartridge and the record changer can be switched to be operated manually for single discs.

A pre-amplifier and power pack

A pre-amplifier and power pack are now available for use with the "Tape Transcriptor" magnetic recording mechanism. This employs four heads and both top and bottom tracks can be recorded and played back without changing over spools. Tape speeds of 3½, 7½ and 15in/sec can be used according to the frequency range required for the material to be recorded.

Collaro Ltd., By-Pass Road, Barking, Essex.

#### COSSOR (57)

Outstanding in the new range of television sets on show will be a 21-in table receiver, model 947. With a chassis layout and cabinet designed to facilitate easy servicing, it has 15 valves, an aluminized tube, self-centring flywheel sync and automatic contrast control. Ease of servicing is also a feature of the 17-in model 942 console receiver, in which the screen safety glass can be easily detached for cleaning the tube face. Another 17-in console (with full-

length cabinet doors) will be on view, also a low-cost 14-in table set for areas of good signal strength, together with a long-range version, and finally a 17-in table receiver.

and finally a 17-in table receiver.

A v.h.f. waveband is included in the latest addition to the well-known range of "Melody Maker" sound broadcast receivers and also in the new model 529 radiogram, which has three speakers with a crossover network.

Printed circuit technique will be seen in the new "Melody Portable," which is a 4-valve battery superhet for long and medium waves with a ferrite rod aerial and a 5-in loudspeaker. With the batteries it weighs 6lb.

A. C. Cossor Ltd., Cossor House, Highbury Grove, London, N.5.

#### COSSOR INSTRUMENTS (206)

Construction kits for two instruments—the first of a series—will be introduced this year, one being a valve voltmeter and the other an oscilloscope. Also on show will be the model 1322 "Telecheck" and marker generator for Bands I and III—a frequency-modulated alignment oscillator with internal crystal-controlled frequency markers. In addition, there will be a Band-III convertor for extending the frequency range of an earlier "Telecheck" and an f.m. receiver alignment generator having a carrier frequency generator modulated by the sawtooth waveform of the display c.r.o. to provide the sweep. The display will be completed by a range of oscilloscopes and c.r. tubes.

Cossor Instruments Ltd., Cossor House, Highbury Grove, London, N.5.

#### **DECCA (58)**

Choice of seven television receivers is offered with tube sizes ranging from 14 to 21in. The recently introduced table model DM4 (17in) and its console version DM4/C are fitted with tambour (folding) doors to cover the tube face when not in use. Models DM4/C, DMC/D18 and DMC/D21 incorporate a sound broadcast receiver for the v.h.f. service with switched selection of alternative programmes. Model 444 provides television, v.h.f., short, medium and long wave reception and includes a three-speed record changer.

There are three radio-gramophones with four-waveband receivers (including v.h.f) and combined moving-coil and electrostatic loudspeaker systems

in each case.

The "Panatrope" console record reproducer, "Portrola" portable radio-gramophone and "Deccalian" and "Deccamatic II" portable gramophones are continued.

Decca Record Co. Ltd., 1-3, Brixton Road, London, S.W.9.

#### **DEFIANT (35, 37)**

Television receivers with 14-in, 17-in and 21-in tubes are being shown.

Turret tuners are used and flywheel sync is provided. Sound receivers include models covering the v.h.f. band as well as the long, medium and short wavebands.

There is also a portable record reproducer which includes a 4-speed

automatic record changer.

Co-operative Wholesale Society Ltd.,
I. Balloon Street, Manchester.

#### DE LA RUE (8)

The "Delaron" division of this firm is represented by a wide variety of laminated plastics including Delaron Copper Clad for printed (etched) circuits. A recent development is Delaron Neoprene Clad in which the synthetic rubber functions as a seal for the ends of electrolytic capacitors.

Thomas De La Rue and Co. Ltd., 84-86, Regent Street, London, W.I.

#### **DOMAIN (107)**

This stand is devoted to a display of tables for television sets and trolleys for apparatus, such as oscilloscopes.

Domain Products Ltd., Barnby Street, London, N.W.I.

#### DUBILIER (62)

This firm caters for the diversified requirements of the radio industry in respect to capacitors, resistors and volume controls of one kind or volume controls of one kind or another. Among their latest additions are some sub-miniature electrolytic capacitors, plastic film dielectric encapsulated tubular capacitors, pulse-forming networks and a small 7-ampere choke for suppressing electrical equipment causing interference to television. This last item is an addition to the existing range of television and other types of suppressors produced for use with domestic electrical appliances.

Capacitors, resistors and volume controls are being produced with special terminations and connections for use in printed circuits.

Dubilier Condenser Co. (1925) Ltd., Ducon Works, Victoria Road, North Acton, London, W.3.

## DYNATRON (4)

A pre-tuned switch-controlled v.h.f. tuner is to be exhibited in which a.f.c. is employed and provides four channels with an output at audio. Save for the audio side, it is virtually a complete receiver and it forms the heart of the RG10 radio-gramophone. Here it is accompanied by an a.f. amplifier and a tone-control unit and a bass-reflex loudspeaker.

Television sets have 17-in or 21-in tubes. The latter has provision for

f.m. sound reception.

Dynatron Radio Ltd., The Firs, Castle Hill, Maidenhead, Berks.

#### E.A.P. (215)

The new "Elizabethan de luxe" tape recorder incorporates the Collaro "Transcriptor" and has facilities for mixing microphone and gramophone inputs, headphone monitoring and a voltage output for feeding an external amplifier. The internal amplifier is rated at  $3\frac{1}{2}$  watts and the loudspeaker is a 9 in  $\times$  5 in elliptical type. The "Elizabethan" portable

The "Elizabethan" portable recorded has been redesigned and will be known as the "Elizabethan—56."

E.A.P. (Tape Recorders) Ltd., 9, Field Place, St. John Street, London, E.C.I.

#### E.A.R. (67)

Electric gramophones include the "1960" range with both portable and "Chairside" versions, the latter designed to serve also as a table for a television or sound broadcast receiver. A transistor portable gramophone will also be shown.

A new series of amplifiers with outputs from 4 watts includes the "Three-Nine-Five" for which the distortion at 20 watts is rated at 0.05 per cent.

Electric Audio Reproducers Ltd., The Square, Isleworth, Middlesex.

#### E.M.I. (16, 23)


Tape records of the "Stereosonic" kind will be seen amongst the comprehensive display of records from all the E.M.I. group on stand 16. Here there will also be a technical bureau with staff to answer questions about sound recording and reproduction.

Professional tape recording equipment to be shown on stand 23 will include a new and versatile recorder, the TR90, which is available in three versions—in two carrying cases, in rack-mounted chassis and in a glass-topped console. The latest 8½ in spools, giving increased recording capacity, will be seen in the new TR51 transportable machine. An accessory pack for tape jointing (including leader strips) will also be displayed.

Electric and Musical Industries Ltd., Hayes, Middlesex.

#### E.M.I. INSTITUTES (307)

A method of practical training by post in radio and electronics is provided by this institute, which is part of the well-known industrial organization. On display will be examples



Decca DM4 television receiver.

WIRELESS WORLD, SEPTEMBER 1956

of the equipment which the student builds and studies at home alongside the theoretical instruction. Facilities will be available for private interviews.


E.M.I. Institutes, Grove Park Road, London, W.4.


#### **EDISWAN-SIEMENS (19)**


Two double-cone loudspeakers, 10in and 12in, with built-in mechanical cross-over networks will be among the new exhibits on this stand. Asso-



Ediswan Clix radio components manufactured from fluorocarbons.







Goodmans "Midax" mid-frequency unit.

Garrard BAI battery record player.

Ekco model T284 with 17-in tube.

ciated amplifiers will also be shown. Other electronic apparatus include marine radio equipment. Valves for f.m. and Band-III tele-

vision will be displayed and c.r. tubes will include a new 24-in rectangular type. Industrial valves will be represented by a new vapour-cooled type ESV.1002, while at the other end of the size scale will be miniature diodes for electronic instruments.

Clix radio components will be on view and also an extensive display of high-performance fluorocarbon resins and components incorporating PTFE. The Edison Swan Electric Co. Ltd., 155, Charing Cross Road, London, W.C.2.

#### EKCO (24, 30)

Among the television receivers to be shown by this firm are new 14-in and 17-in tube models, the T283 and T284. They have turret tuning and flywheel sync, automatic band-width control and automatic interference inverter. They are both table models. The T293 is similar to the T284, but has provision for the reception of Band II f.m. sound transmissions.

Sound receivers covering v.h.f. band only are made and the new types include the A277 table model and the C273 console. A double-triode frequency-changer is used and there are two i.f. stages feeding a ratio detector. Two loudspeakers are used and provision is made for connecting a tape recorder and for using a record player.

E. K. Cole Ltd., Ekco Works, Southendon-Sea, Essex.

#### ENGLISH ELECTRIC (40)

Television receivers with 17-in and 21-in tubes are being exhibited. They are available in two forms, with and without provision for f.m. sound reception on Band II, the price difference being of the order All models cover Bands I of £5. and III.

English Electric activities in other

fields are illustrated by photographs and models.

The English Electric Co. Ltd., Marconi House, Strand, London, W.C.2.

#### EVER-READY (54)

The weights of the two new battery portables to be shown by this firm, "Sky Princess" and "Sky Baby," are only  $6\frac{1}{2}$ lb and  $6\frac{3}{4}$ lb respectively. They are 4-valve superhets using low-consumption valves, and are designed in flat carrying cases with designed in nat carrying cases with hinged lids on the "personal" prin-ciple. The "Sky King" is another new battery set of larger and more conventional design. All have high sensitivity speakers and long and medium wavebands.

Among export receivers a new and improved version of the "Saucepan Special" will be shown. A stout metal cabinet is used and the components of the 4-valve superhet circuit are tropicalized.

A subsidiary company, Berec Radio, Ltd., will also be exhibiting a complete range of portable receivers, the "Calypso," "Ballerina" and "Jester" being solely battery sets while the "Fiesta" is a mains/ battery model. Ferrite rod aerials are used in all but the "Jester."

As usual there will be a comprehensive display of dry batteries, including the compact layer types.

The Ever Ready Co. (Great Britain) Ltd., Hercules Place, London, N.7.

#### FERGUSON (12)

A range of television sets, sound receivers and radio-gramophones is to be shown on this stand. Sound receivers include types covering the v.h.f. band as well as medium and long waves, and this applies also to the radio-gramophones.

New television models have 17-in and 21-in tubes. Among the latter is a table model, the 308T

Thorn Electrical Industries Ltd., 105-109, Judd Street, London, W.C.I.

#### FERRANTI (31, 68)

This firm has now introduced v.h.f. reception into its radiograms. Three models will be shown: the 6-valve 355 with a 10-in speaker, the 8valve 455 with push-pull output into twin 8-in speakers and the 12-valve 1055 with a short-wave band, separate bass and treble controls, and a push-pull output handled by 7-in and 12-in speakers. All models have three-speed record changers.

In television the latest introduction is a 20-in table projection receiver, model 20T6, which incorporates a paraphase video circuit to permit a large contrast range. There will also be a 24-in console projection receiver and, in direct-viewing sets, 14-in, 17-in and 21-in models.

Among the valves and cathoderay tubes an outstanding exhibit will be a range of silicon power rectifiers. These are hermetically sealed junction types with very low reverse currents and an ability to work at high temperatures.

Ferranti Ltd., Hollinwood, Lancs.

#### G.E.C. (53)

To meet the requirements of extreme fringe areas, a complete range of 14-in and 17-in television receivers fitted with flywheel sync will be shown. For those who prefer larger pictures there will be a new 21-in table model and a 21-in console model. A range of Band-III convertors for use with earlier G.E.C. receivers will also be displayed.

In sound broadcast receivers there will be two new table models covering the v.h.f. transmissions, while three radiograms having the same facility will be exhibited.

The display of valves and c.r. tubes will include a new audio output beam pentode, KT88, xenon-filled rectifiers, silicon junction rectifiers, industrial c.r. tubes and valves for r.f. heating and radar. A model of a 2-W transistor a.f. amplifier will be shown, and demonstrations will be given (in room D34) of high-quality sound reproduction equipment.

The General Electric Co. Ltd., Magnet

House, Kingsway, London, W.C.2.

#### G.P.O. (304)

A speech synthesizer developed as part of a programme of research into ways of transmitting speech more economically is being demonstrated. It consists of a pulse generator of variable repetition rate to represent the voice excitation, a random noise hiss generator, and three adjustable electrical resonant circuits to impose the "formant" frequencies on the spectrum of the combined output of these two sources. For demonstration purposes a special control unit is being used so that simple words can be produced.

Other exhibits include an electronic sorter, electronic telephone switching, the prototype of the latest quartz-crystal controlled speaking clock and ERNIE, the Premium Bond "wheel of fortune," described

on page 440.

General Post Office, St. Martins-le-Grand, London, E.C.I.

#### GARRARD (50)

A new "transcription" pickup arm with many adjustments not normally provided, and a 45-r.p.m. batteryoperated turntable (BA1) for use in miniature valve or transistor portable gramophones are likely to be centres of interest on this stand. The backbone of the exhibit will, as in previous years, be the range of multi-speed gramophone turntables and record changers which includes the RC120/4 and RC121/4 which are designed to occupy the minimum of cabinet space.

Pickup heads include a ceramic type (GCE4) and a moving coil of new design. The Garrard stylus pressure gauge has been redesigned and now includes a spirit level for checking the turntable.

Garrard Engineering and Manufacturing Co. Ltd., Swindon, Wilts.

#### GOODMANS (105)

The introduction of "pressure" units into the range of loud-

speakers designed for high-quality reproduction is a new departure for Goodmans. In the "Midax" unit covering middle frequencies the horn is of rectangular section and the recommended cross-over frequencies are 750 c/s and 6 kc/s. The "Trebax" unit covers 5 kc/s to 16 kc/s and has a short built-in horn. Cross-over filters are available for coupling the two pressure units and for adding a low-frequency direct radiator cone unit for frequencies below 750 c/s.

A new cabinet ("Viscount") designed for use with the majority of Goodmans cone loudspeakers includes the recently developed acoustical resistance unit.

Goodmans Industries Ltd., Axiom Works, Wembley.


#### H.M.V. (28)

A new range of tape record reproducers to be shown by this firm include the 3031 table model with pre-amplifier and equalizer, giving an output suitable for high quality amplifiers, and the 3032, a console version with tape storage space. Model 3033 is a complete reproducer incorporating a 10-watt amplifier and a dual speaker system, while Model 3034 is for playing "Stereosonic" dual-channel tapes. Model 3035 is a stereophonic tape deck.


Six speaker units, including an electrostatic ribbon type, cover the a.f. ranges in the 3052 high quality disc reproducer to be shown. The 18-watt amplifier has a response of 20 c/s to 30 kc/s. The associated pre-amplifier, incorporating tone control, equalization, etc., is a separate unit with remote control.

New radiograms incorporating v.h.f. reception will be exhibited, one having an ultra-linear amplifier and four speaker units in an acoustically loaded enclosure.


To compensate automatically for



Berec "Ballerina" portable receiver.



Ferranti 20-in projection receiver, 20T6.



WIRELESS WORLD, SEPTEMBER 1956

differences in strength between Band-I and Band-III signals a new 21-in television receiver incorporates an improved vision a.g.c. system. The sound receiver has a dual speaker system comprising a 10½-in bass unit, which can be moved to either side of the cabinet, and a front-facing tweeter. Table (1847) and console (1848) versions will be on show.

The Gramophone Co. Ltd., Blyth Road, Hayes, Middx.

#### **HART (209)**

Several additions have been made to the range of radio cabinets in which this firm specialize. A novel design is the "Hartique Stayrite" television table which can be erected or dismantled in a few seconds. The top when assembled measures 23× 21in and it is 23in high; castors are fitted.

Alfred Hart and Co. Ltd., 243-249, Upper Street, Highbury Corner, Islington, London, N.I.

#### **HUNT (25)**

The manufacture of fixed capacitors of all kinds for the radio and electronics industries comprises the main activity of this firm. Their products include paper, ceramic and synthetic film dielectric varieties, as well as types designed for use in printed circuits.

Among the latest additions is a range of "Duolectric Supermold-seal" capacitors, so called because they are constructed of metallized paper with synthetic film interleave and encapsulated by a cast resin technique providing a tough, heatand water-resisting casing which withstands temperature changes of from -40°C to +100°C. This form of encapsulation is used for several other ranges.

A. H. Hunt (Capacitors) Ltd., Bendon Valley, Garratt Lane, London, S.W.18. Wandsworth,

#### I.T.A. (309, 310, 311)

This is the first time that the sponsors of the alternative television service have participated in the Radio Show. The I.T.A.'s stand, which is shared with the two London programme contractors—Associated Rediffusion and Associated Television, naturally stresses the growth of the alternative service in its first year. Part of the stand is devoted to a "conversion centre" where members of the Radio and Television Retailers' Association give advice to viewers on the conversion of their sets.

Independent Television Authority, 14, Princes Gate, London, S.W.7.

#### INVICTA (65)

Two radiograms incorporating v.h.f. reception will be exhibited on this stand-the Model 59 console with a 3-speed automatic record changer and the Model 60, incorporating the latest type of 4-speed record changer. V.H.F. is also obtainable on the 6sound broadcast receiver, Model 38. Notable for their light weight of under 7lb will be two portable sets, the all-battery Model 26 and mains/battery, Model 27.

Television receivers to be shown will include a 14-in and two 17-in table models, two 17-in consoles and

a 21-in console.

Invicta Radio Ltd., 100, Gt. Portland Street, London, W.I.


#### J. B. CABINETS (115)

This firm specialise in the production of radio, radiogram and television cabinets for the trade. An interesting feature of their display is a selection of cabinets made especially for the American market.

J. B. Manufacturing Co. (Cabinets) Ltd., Howard Way, Harlow, Essex.

#### J-BEAM AERIALS (I)

Pioneers of the skeleton-slot aerial, I-Beam has now introduced



H.M.V. 3052 reproducer with six loudspeakers and amplifier.

skeleton-horn aerial for Band III, which, combined with a vertical dipole for Band I, has been named the "Hornbeam." Two models are made, one with reflector and one without. The Band III gain, relative to a dipole, is 7 to 9 dB and the bandwidth 170 to 230 Mc/s.

A wide range of individual Band I and Band III aerials, the latter embodying skeleton slots in multielement systems, is also to be shown.

J-Beam Aerials Ltd., Westonia, Weston Favell, Northampton,

#### K.B. (20)

A newcomer to the range of sound receivers is the NR30, which covers medium and long waves as well as the v.h.f. band, with internal aerials. Three loudspeakers are included to improve the sound distribution.

Among the existing models which are being continued is the FB10FM, an f.m. receiver which can also be used as an f.m. adaptor with exist-

ing a.m. receivers. Television sets have pictures in the three standard sizes of 14-in, 17in and 21-in. All models have turret tuners and a form of automatic gain

Kolster-Brandes Ltd., Footscray, Kent.

#### LABGEAR (203)

Two new indoor television aerials make their appearance this year. One is a dual-band type consisting of a Band III dipole with a compressed Band I aerial wound spirally around it. The centre insulator is common to both systems and can be plugged directly into the aerial socket on the television set. Alternatively it can be mounted elsewhere and a 75-ohm feeder used. This is known as the "Spiral" aerial.

The other indoor aerial is for Band I only and is intended for erecting in the loft. Described as the "Bi-Square" it is said to give a good performance up to 40 or 50 miles. The "Spiral" is for use at about 10

miles

Aerial interference suppressors and cross-over filters are shown also.

Labgear (Cambridge) Ltd., Willow Place, Cambridge.

#### LINGUAPHONE (207)

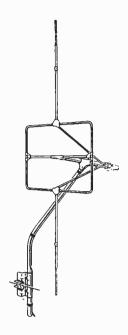
Courses of instruction in foreign languages through the medium of gramophone records and books are offered by this company. Altogether 32 courses are available, the most recent additions being in South-American Spanish and Icelandic.

Linguaphone Institute Ltd., 207-209, Regent Street, London, W.I.


#### McMICHAEL (59)

Several of the new television sets now embody a "black spotter," a circuit feature which blanks out the white spots on the screen produced by severe ignition and similar inter-

WIRELESS WORLD, SEPTEMBER 1956




J-Beam "Hornbeam I" dual-band aerial.





Hunt "Duolectric Supermoldseal" capacitors for 750V and 1,000V d.c. working.



Invicta 60 radiogram with 4-speed record changer.

ference. This is generally far worse in fringe areas. The new sets offer the choice of 14, 17 and 21-in tubes and multi-channel tuners.

A 3-waveband a.m./f.m. chassis is included in the Model C417FM combined television and broadcast receiver. It has provision for a gramophone input and extension loudspeakers.

The majority of the new sound only sets have an f.m. range and built-in aerials for all bands are common, but there is provision for external aerials. One radiogram, M101RG, actually has push-button station selection operative on f.m. and a 4-speed automatic record changer.

McMichael Radio Ltd., Slough, Bucks.

#### MARCONIPHONE (23)

Electrostatic focusing is used in the 14-in c.r. tube of the new VT150 table television receiver to be shown, and is claimed to give an exceptionally sharp picture with accurate focusing over the whole screen. High sensitivity circuits are used, with extra gain on Band III channels. Another new set, model VC152, has the large screen size of 21in and has special circuit features to counteract fading, aircraft flutter and variations in signal strength between Band I and Band III stations.

Among radiograms the new "Studio" model, ARG49A, is notable for its modern styling and low-level cabinet with a Warerite table top. It has a 6-valve a.m./f.m. circuit with a 3-speed automatic record changer, and this combination



Labgear "Spiral" dual-band indoor aerial for direct connection to the receiver.

appears in several other radiograms to be shown.

The Marconiphone Co. Ltd., Blyth Road, Hayes, Middx.

#### MASTERADIO (15)

Complete home entertainment in a single unit seems to have been the aim of the designer of the TRG366, which combines the facilities of a 17-in television set, a radiogram and a tape recorder. Several other new television sets are shown with tubes ranging in size from 14 to 21in.

There is a range of sound broadcast receivers, some of which include the f.m. band and one the trawler band.


Cabinet styles employed include portable, table, console and bureau, the last-mentioned for radiograms.

Masteradio Ltd., Fitzroy Place, London, N.W.I.

#### MULLARD (32)

Applications of electronics in communications, navigation, medicine, industry and commerce will be illustrated by photographs, typical Mullard products and various working devices and demonstrations. There will also be an historical display of radio valves.

For the amateur constructor there will be a special demonstration room, D2A, containing examples of equipment built to Mullard circuits and



Kolster-Brandes NR30 a.m./f.m.

free technical literature. Technical representatives will be available to answer queries.

Mullard Ltd., Century House, Shaftesbury Avenue, London, W.C.2.

#### MULTICORE (10)

A new solder alloy produced by this firm is said to prolong the life of the soldering bit by preventing the absorption of copper from the bit into the solder. The alloy contains a small percentage of copper. The main feature of the stand will be a demonstration of the new alloy being

WIRELESS WORLD, SEPTEMBER 1956

used in the wiring and soldering of Alba midget sound receivers.

Other exhibits will include home constructors' solder for printed circuits, a solder thermometer and a magnetic tape splicer. The well-known BIB wire stripper and cutter will also be shown, with the new feature of 4 B.A. and 6 B.A. spanner holes in the handles.

Multicore Solders Ltd., Maylands Avenue, Hemel Hempstead, Herts.

#### MURPHY (42)

Television sets with tubes up to 21in and sound broadcast receivers are to be exhibited. The basic 17in models are the V280 (table) and V280C (console) and they are electrically similar to the 14in V270, but not identical. They have turret tuners and vision-channel a.g.c. The V280A (table) and V280CA (console) and V280AD (console with doors) are fringe-area models which differ in having an extra i.f. stage and flywheel sync.

Sound broadcast receivers include the v.h.f. band in their coverage. A v.h.f. mobile radio telephone is also being shown. It is crystal-controlled on both transmit and receive and can be obtained for the bands 60-90 Mc/s, 100-133 Mc/s or 133-174 Mc/s. The receiver is of the double superheterodyne type.

Murphy Radio Ltd., Welwyn Garden City, Herts.

#### NAVY (303)

A Sea Hawk naval fighter, complete with radio-communication equipment and navigational aids, is the dominant feature of the stand. The Admiralty Signal and Radar Establishment has provided a demonstration showing the use of ferrites in the development of radar and other electronic equipment.

Among examples of marine radiocommunication equipment to be seen on this stand is the gear supplied to members of the Royal Naval Volunteer (Wireless) Reserve for use at home and also a complete Royal Marine beach signal station. There is also a section devoted to radio aids to navigation.

The Admiralty, Whitehall, London, S.W.I.

#### NIXA (5)

Gramophone discs under this name, and Mercury, Vanguard and Emarcy records which are also marketed by Pye Ltd., will be featured on this stand.

Nixa Record Co. Ltd., 66, Haymarket, London, S.W.I.

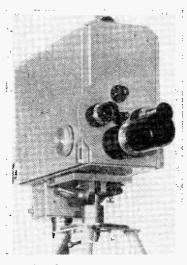
#### OPPERMAN (319)

The Stirling single-valve Band I/III convertor, from which, it is claimed, there is no radiation, is to be shown by this company, whose main business is the manufacture of aircraft parts.

S E. Opperman Limited, Sterling Corner, Boreham Wood, Herts.



Pam "Transistor" portable.



Peto Scott television camera.

#### PAM (55)

A superheterodyne portable receiver using transistors throughout will be regarded by many people as being technically the most interesting exhibit on this stand. It covers medium and long waves, has an intermediate frequency of 310 kc/s and consumes only 35 mA from a 6-volt battery. It is built by the printed circuit technique and the push-pull output transistors feed the loudspeaker moving coil directly without a transformer.

A new radio-gramophone (Model 715 RG) incorporates the Collaro four-speed record changer and provides for reception of v.h.f. as well as medium- and long-wave stations.

Pam (Radio and Television) Ltd., 295 Regent Street, London, W.I.

#### PAMPHONIC (34)

Sound reproduction and reinforcement in all its aspects is represented by the products of this firm which include popular record reproducers, high-quality amplifiers, tuners and loudspeakers, and complete sound reinforcement systems based on the delay principle for use in large auditoria.

A prominent exhibit on this stand will be a 10-kW amplifier for vibration testing made by W. Bryan Savage, Ltd., an associated company.

Pamphonic Reproducers Ltd., 17, Stratton Street, London, W.I.

#### PETO SCOTT (14)

A feature of the television sets exhibited by this firm is the provision of pre-set r.f. gain and contrast controls for the two bands selected by the band-switching. This is done to obviate the need for adjusting controls when changing from one station to another. Both 14-in and 17-in models are shown.

A television camera is also on view. Peto Scott Electrical Instruments Ltd., Addlestone Road, Weybridge, Surrey.

#### PHILCO (22, 317)

Fully transistorized sound receivers, radiograms and record players will be a feature of this stand. The more conventional equipment will include v.h.f. receivers, a three-waveband "torch" receiver, car radios with push-button short-wave converters for use in various parts of the world, and a range of television receivers with screen sizes from 14in to 21in.

An electronic device for use in training electronics technicians will also be displayed, while in the high-fidelity demonstration room D26a there will be a two-channel, four-speaker equipment for high-quality reproduction of gramophone records.

Philco (Great Britain) Ltd., Romford Road, Chigwell, Essex.

#### PHILIPS (44, 45)

Built-in dipole aerials for v.h.f. will be a feature of several of the a.m./f.m. receivers to be displayed, with ferrite rod aerials for medium and long waves. Also on show will be a 5-valve superhet clock radio and an "easy-to-fit" car receiver, for 6-V or 12-V operation, with a separate 5-in loudspeaker.

Automatic gain control on both sound and vision will be found in most of the television receivers, which range from a 14-in table model to a 23-in console projection set, while flywheel sync is used in the fringe-area models.

The 10-W "Novosonic" highquality sound reproduction equipment will be demonstrated, and there will be a comprehensive display of radiograms, record players and automatic record changers.

Philips Electrical Ltd., Century House, Shaftesbury Avenue, London, W.C.2.

#### PILOT (27)

A new model amongst the range of television sets on show will be the 17-in TV107 table receiver, which has a.g.c. on vision, flywheel sync, flyback blanking and a front-facing loudspeaker. Other receivers will range from 14in to 21in.

Sound receivers will include a new (Continued on page 421)

Wireless World, September 1956

version of the "Little Maestro" a.c./d.c. 4-valve superhet with a ferrite rod aerial. Also on view will be a.m./f.m. receivers, one of them having a short-wave band, with an alternative version offering the trawler band instead.

Pilot Radio Ltd., Park Royal Road, London, N.W.10,

#### PLESSEY (9)

The activities of this firm are devoted largely to the production of components, accessories and complete assemblies for the radio industry. This year is displayed a production model, the Type D15, of a loud-speaker working on the novel principle described in the Wireless World of January, 1952. Known as the "Ionophone" it has no recognisable moving parts as it functions by direct modulation of ionized air. Its only frequency limitations are those of the horn used with it.

This loudspeaker is particularly suitable as the "high frequency" reproducer in a multi-loudspeaker system, for which application a 2,000 c/s cross-over filter 18 advised.

#### PLUS-A-GRAM (216)

Plessey Co. Ltd., Ilford, Essex.

This firm is showing Dansette gramophones. The Minor has a three-speed motor and crystal pick-up and is of the portable type.

J. & A. Margolin Ltd., 112-116 Old Street, London, E.C.I.

#### PORTOGRAM (66)

Twin elliptical loudspeakers are used in the new "Symphony Four" console record reproducer which incorporates the Collaro RC/456 four-speed changer unit and is designed for the small living room.

Other new models are the "Auto-

Other new models are the "Auto-4-Gram" and "Babygram" port-able record reproducers.

The Model HF63 console with omnidirectional sound distribution and the TR100 high-quality reproducer, with alternative combinations

of record-player, tape recorder and f.m. tuner, are continued.

Portogram Radio Electrical Industries Ltd., Preil Works, St. Rule Street, London, S. W. 8

#### PYE (13)

Demonstrations of amplifiers, loudspeakers, a.m./f.m. tuners and record reproducers will be given in room D6, entrance tickets for which will be available on the stand.

A comprehensive range of television receivers, from 14-in to 21-in, will be shown, together with a.m./f.m. sets, portables and radiograms. Also on view will be the "Talk Box" intercommunication system which operates over the electric mains wiring.

Pye Ltd., Cambridge.

#### R.A.F. (312)

Guided missiles and their associated electronic control and telemetering equipment are to be seen on this stand. The equipment shown in the section devoted to rockets includes a v.h.f. direction finder, u.h.f. gear and teleprinter systems. The training of radio apprentices is also featured.

The Air Ministry, Whitehall Gardens, London, S.W.I.

#### R.C.A. (103)

Sound reproducing equipment, built to the highest performance standards, and termed "New Orthophonic," will be shown and demonstrated. The basic units are a 20-watt amplifier and pre-amplifier to which may be coupled an f.m. tuner incorporating automatic frequency control and the new 6AL7 tuning indicator.

For record reproduction a transcription turntable is available with a choice of electro-magnetic pickups

working on the 8-pole balanced armature principle and sealed against dust by a plastic moulding.

A three-unit cross-over loudspeaker system is housed in a cabinet of similar design to that used for the R.C.A.-Olson loudspeaker.

R.C.A. Great Britain Ltd., Lincoln Way, Windmill Road, Sunbury-on-Thames, Middlesex.

#### R.G.D. (52)

In the latest radio-gramophone introduced by this firm four loud-speaker units (two 8in × 5in elliptical, one 10in and one small cone "tweeter") are arranged to give wide sound distribution. The radio receiver includes a v.h.f. range, and the record changer has four speeds.


Another new product is the "B Fifty Five" small portable for mains or battery operation with pushbutton wavelength selection.

The R.G.D. programme includes four television receivers and five other sound receivers and radiogramophones.

Radio Gramophone Development Co. Ltd., Eastern Avenue, Romford, Essex.


#### R.S.G.B. (305)

The theme of this stand is "An introduction to amateur radio" and





R.G.D. "B Fifty-Five" portable.

R.C.A. f.m. tuner unit.



Pilot 17-in receiver TV107.





Home-constructed communications receiver exhibited by R.S.G.B.

this is emphasized by a short film "A guide to amateur radio." Among the exhibits is a complete amateur transmitting station including home-constructed transmitting, receiving and frequency measuring equipment. On the stand will also be found other examples of home-constructed equipment including a single side-band transmitter for 144 Mc/s and a communications receiver.

Radio Society of Great Britain, New Ruskin House, 28/30 Little Russell Street, London, W.C.I.

#### R.T.R.A. (201)

Telesurance—the receiver maintenance and insurance scheme operated by members of the Association—is the main feature of this stand. The scheme, for which the charges vary according to the size of the tube, provides for replacement of defective components, servicing and insurance against burglary, fire and accidental damage.

Radio and Television Retailers' Association, 15/17 Goodge Street, London, W.I.

#### **REGENTONE (60)**

A choice of no fewer than 22 models (four television, six sound receivers, seven radio-gramophones and five portable electric gramophones) is offered this year.

The principal new model is the "Continental" radio-gramophone with four-speed record changer, long, medium, short and v.h.f. sound receiver and a three-unit omnidirectional loudspeaker system.

Three other new radio-gramophones include a table model (FM109) with provision for v.h.f. reception.

Two new a.c./d.c. portables (DP2 and DW1) are shown and a "handbag" portable ("Double Two") which operates either from batteries or mains.

Regentone Radio and Television Ltd., Eastern Avenue, Romford, Essex.

## ROBERTS (48)

This firm continues to specialize in the production of high-grade portable receivers and this year has produced a new compact lightweight model (R66) for a.c. mains or battery operation covering medium and long waves. A ball-bearing turntable is fitted so that the directional properties of the self-contained aerial can be effectively exploited.

Roberts Radio Co. Ltd., Creek Road, East Molesey, Surrey.

#### **ROLA CELESTION (6)**

The exhibit is designed to emphasize the wide range of loudspeaker types, both domestic and public address, which are made by this firm. Four new models have been introduced for the domestic market. C10A is a 10-in unit designed to give a smooth response from 65c/s to 10kc/s and may be used in conjunction with the 4-in C4A high-frequency unit (5 to 15kc/s). C8A gives the unusually wide frequency average, for an 8-in unit, of 50c/s to 12kc/s. C68A is an elliptical unit to meet the demands of modern cabinet designs and has a range of 70c/s-12kc/s.

Rola Celestion Ltd., Ferry Works, Thames Ditton, Surrey.

#### S.T.C. (117)

The ability of silicon rectifiers to work successfully over a wide range of temperatures will be demonstrated by an apparatus which plunges the rectifiers cyclically into chambers at -40°C and 100°C respectively.

Improved performance for a given size is shown by a range of selenium rectifiers, Series 400, the plates of which are coated by a new vacuum evaporation process. Changes in design offer improved mounting and connecting facilities. Selenium is also used in a new range of rectifiers, designed for a.c./d.c. portables, which are notable for their compactness and novel construction,

Standard Telephones and Cables Ltd., Connaught House, Aldwych, London, W.C.2.

#### **SIMON** (46)

Tape speeds of  $3\frac{3}{4}$ in/sec and 7in/sec are provided in the Model SP/2 magnetic tape recorder. The frequency responses claimed for these speeds are 50-7,000c/s  $\pm 3$ dB and 50-12,000c/s  $\pm 3$ dB. Spools up to  $8\frac{1}{2}$ -in diameter can be used, and the amplifier, which can be used separately, has an output of 10 watts.

Accessories include a matching v.h.f. tuner unit and a new pressure microphone.

Simon Sound Services Ltd., 48, George Street, London, W.I.


#### SOBELL (33)

Both 17-in and 21-in table television receivers are shown in table and console styles. Turret tuning and fly-




Simon Model SP/2 tabe recorder.






Printed circuit sub-assembly shown by T.C.C.



Ultra V 15—60 table model with 14-in tube.



Spencer-West Band III convertor.

wheel sync are employed. There is also one 14-in model.

Sound receivers include the 636WF which covers the f.m. band as well as medium and long waves. A receiver of similar basic form is available with an automatic record player in radio-gramophone form.

Radio & Allied Industries Ltd., Langley Park, Slough.

#### SPECTONE (316)

A stereophonic magnetic tape reproducer (Model 123) is the main item on this stand. It is built to reproduce tapes recorded to C.C.I.R. standards and incorporates a "Reflectograph" mechanism and two amplifiers based on the Mullard "5-10" design. Model 127 is a smaller version designed to operate with external main amplifiers.

The Spectone "Five Fifteen" range of amplifiers, similar to those used in the magnetic tape reproducer, are available with separate or built-in

controls.

Specto Ltd., Vale Road, Windsor, Berks.

#### SPENCER-WEST (211)

In addition to a range of aerial distribution amplifiers, this firm is to show a Band III pre-amplifier using a double-triode, one stage acting as an earthed-grid amplifier and the other, neutralized, as an earthed cathode.

Several Band III convertors are to be displayed. The Type 66 has a printed circuit. The Type 50 includes a cascode pre-amplifier which is operative on Band I as well as Band III. Other exhibits include a variable aerial attenuator and a pattern eliminator.

A television receiver, Model 1956, has a 9-in tube and is intended rather as an "occasional" set for the nursery or sick-room.

Spencer-West Ltd., Quay Works, Great Yarmouth, Norfolk,


#### STELLA (56)

The television receivers on view will include a new 17-in table model ST2717U. It has a.g.c. on sound and vision, while the turret tuner covers B.B.C. Channels 1-5 and I.T.A. Channels 8-10.

Reception of v.h.f. programmes is provided for in the new ST24A table sound broadcast receiver and also in the ST238A a.m./f.m. radiogram, which has a 3-speed automatic record



Celestion ellip:ical loudspeaker (C/68/A).



Sobell T21 table model with 21-in tube. Side controls are fitted.

changer and an 8-in dual-cone loudspeaker. Both of these models have built-in aerials for a.m. and f.m. A mains/battery portable, another table receiver and a portable record-player will also be on show.

Stella Radio and Television Co. Ltd., Oxford House, 9-15, Oxford Street, London W.I.

#### T.C.C. (64)

While this firm are primarily manufacturers of fixed capacitors and small ceramic trimmers, an important subsidiary activity is the production of printed circuits for the radio and electronic industries. A new development in this field is the use of printed circuit sub-assemblies in conjunction with the main printed circuitry and several examples, principally of capacitor banks, are shown. Printed circuit plates for wafer-switches is also a new development and those made by T.C.C. have either silver- or rhodium-plated contacts.

There is a new range of "Hi-K" (high dielectric constant) miniature lead-through and stand-off ceramic capacitors for use in v.h.f. and u.h.f. tuners, also some "Low-K" trimmers of limited coverage for the same application.

Telegraph Condenser Co. Ltd. Wales Farm Road, North Acton, London, W.3.

#### TAPE RECORDERS (38)

Modifications to existing models include facilities for mixing inputs and monitoring in the "Editor" tape recorder as well as the "Hi-Fi Editor Super."

A new recorder, to be known as the "Sound" is based on the Collaro "Transcriptor" tape mechanism.

Tape Recorders (Electronics) Ltd., 784-788, High Road, Tottenham, London, N.17

#### TAYLOR (106)

Apart from the introduction of several new pieces of test equipment a number of improvements have been effected to the existing range of test sets. Multi-range meters Types 77A and 88A have resistance ranges now extending to  $50~M\Omega$  with self-contained batteries, while the Taylor Junior (Model 120A) now has a 5A current range. The electronic test meter, Model 171A, is modified for f.m. discriminator measurements,

Among the newer models is the 94A, a comprehensive television test set embodying an a.m. and f.m. signal generator covering 4 to 230 Mc/s, a pattern generator and a wobbulator. There is a new Model 33A miniature oscilloscope with a 2\frac{3}{4}in tube.

Taylor Electrical Instruments Ltd., Montrose Avenue, Slough, Bucks.

#### TELEQUIPMENT (63)

In addition to the Type WG44 television pattern generator this firm are showing factory-type test equipment and a new Type 4A oscilloscope for checking G.P.O. television lines and terminal equipment. A modified version of this is available for television research applications where a wide-band, high-gain oscilloscope is required.

Telequipment Ltd., 313, Chase Road, Southgate, London, N.14.

#### TELERECTION (18)

Delta matching of the feeder to the aerial, a principle which obviates the need to use a centre insulator and split dipole, has always been the distinguishing feature of all this firm's television and v.h.f. sound aerials. They also introduced the tilted aerial and still include the feature in some of the multi-element Band I systems.

The most recent addition is a "Double Delta" Band III series of aerials for use in fringe and difficult close-in areas.


Telerection Ltd., Antenna Works, St. Pauls, Cheltenham.

#### ULTRA (41)

The range of television receivers includes 14-in, 17-in and 21-in tube models. The tuner is of the 13-channel permeability type and includes coils for all channels. Flywheel sync is used and a phase-corrected i.f. amplifier.

The sound broadcast receivers include an a.c./d.c./battery portable and an a.m./f.m. receiver of the a.c./d.c. type. This is also available in radio-gramophone form with a three-speed record changer.

Ultra Electric Ltd., Western Avenue, London, W.3.



Westinghouse potted and normal rectifiers.



#### UNITED APPEAL FOR THE BLIND (314)

A number of radio factories employ blind people on assembly work; among them are Pye's, whose subsidiary, TV Construction, Ltd., Lowestoft, have provided the demonstration on this stand. Blind operators can be seen producing subassemblies for television receivers (Pam 500) and inspecting magslip pillars. For the latter operation Braille-adapted micrometers and gauges are used.

Examples of Braille wiring diagrams on plastic sheeting, a new Braille Avometer and other aids for the blind to work alongside their sighted colleagues are to be seen.

United Appeal for the Blind, 28 Manchester Street, London, W.I.

## VALRADIO (213)

For operating television receivers, tape recorders and radiograms from d.c. mains or battery supplies a range of d.c.-to-a.c. converters will be exhibited. Also on view will be heavy-duty vibrators for operation from 6V to 250V.

In the field of television there will be 10-, 11-, 12- and 13-channel tuners for home and overseas transmissions, and a range of viewing screens for front-projection television receivers.


Valradio Ltd., Browells Lane, Feltham, Middlesex.

## VIDOR (11)


Two new portables make their appearance this year, the "Ladv Margaret de Luxe" and the "Vanguard" an a.m./f.m. model. There is also a 45-r.p.m. battery portable record player known as the "Jamboree."

The Model CN4231 table model television set is also new; this has a turret tuner, 17 valves plus two crystal diodes and a metal rectifier and a 17-in rectangular tube with ion trap. A  $7 \times 4$ in elliptical loudspeaker is fitted,

In addition to receivers, Vidor



Whiteley Electrical loudspeaker (HF 1514).



Vidor Model CN4231 turret-tuned television receiver with 17-in tube.

make a very wide range of dry batteries, including hearing-aid types. Vidor Ltd., Erith, Kent.

#### WAVEFORMS (205)

The Radar 301 oscilloscope is intended for television work and has a signal amplifier with a 3-dB bandwidth up to 6 Mc/s and a calibrated and frequency-compensated attenuator. It has a Miller timebase with trace expansion to 20 cm. The maximum sweep is  $0.5~\mu sec/cm$ .

Television signal generators, a c.r.tube reactivator and an e.h.t. measuring device are among the other exhibits.

Waveforms Ltd., Radar Works, Truro Road, London, N.22.

#### WESTINGHOUSE (102)

High-temperature lightweight rectifiers, designed to operate at ambient temperatures up to 85°C, will be a feature of this stand. Constructed of aluminium, with cooling fins eliminated to reduce bulk, these units are very light and compact compared with ordinary h.t. rectifiers.

with ordinary h.t. rectifiers.

Contact-cooled rectifiers, where
the heat is dissipated by chassis con-

duction rather than convection, will be displayed, and also tubular double- and quadruple-voltage rectifiers in normal and sealed types. The quadruple-voltage units are suitable for e.h.t. supplies in television receivers. Germanium diodes for radio circuit applications will again be featured.

Westinghouse Brake and Signal Company Ltd., 82, York Way, King's Cross, London, N.I.

#### WHITELEY ELECTRICAL (47)

An unusually wide range of choice in loudspeaker units for high-quality reproduction is offered by this firm, including many with a unique form of cambric cone. A new model, shown for the first time, is a combination of the moving-coil and electrostatic principles.

Cabinets designed to complement the characteristics of the various loudspeaker units are available and are supplied packed flat ready for home assembly with a screwdriver.

The WB12 quality amplifier and pre-amplifier appears in improved form and is now supplemented by a v.h.f. tuner unit.

WIRELESS WORLD, SEPTEMBER 1956

A large part of the stand is devoted to examples of the versatility of Whiteley Electrical's manufacturing facilities for making components and instruments, such as the meteorological "radio sonde," for the Services, science and industry.

Whiteley Electrical Radio Co. Ltd., Victoria Street, Mansfield, Notts.

#### WOLSEY (2)

A new Band III aerial for loft mounting is introduced this year; it has a ball joint cross-arm fitting enabling the aerial to be mounted on sloping beams yet having the elements vertical or horizontal and oriented as required. Three- and five-element models and a full range of outdoor types will be shown.

A special display is made of combined aerials embodying "arrowhead" style Band III elements. These are intended for use where the B.B.C. and I.T.A. stations are co-sited or virtually so.

A Band III convertor with turret

A Band III convertor with turret tuning for the oscillator is now available. A cascode r.f. stage is used and the gain is 20 dB.

Accessories include cross-over net-

works, 75 to  $300\Omega$  balun couplers and a solderless cable plug.

Wolsey Television Ltd., 43-45, Knight's Hill, West Norwood, London, S.E.27.

#### WOOD & METAL INDUSTRIES (315)

A spring-loaded castor is to be exhibited on this stand. The weight is taken by a thrust ball bearing against a spring so that, in addition to the normal action of a castor, there is a buffering action against shocks in the vertical plane.

Wood & Metal Industries Ltd., Seymour

Road, Leyton, London, E.10.

# LETTERS TO THE EDITOR

The Editor does not necessarily endorse the opinions expressed by his correspondents

## Noise in Carbon Resistors

THE article on "Characteristics of Fixed Resistors," by G. W. A. Dummer (Wireless World, June, 1956, p. 263), has probably suffered through being over-compressed from the author's book, but the note on the frequency spectrum of current noise calls for comment. Whereas Dummer refers to the spectrum of current noise "from below about  $10 \, c/s$ ", experiments on carbon composition resistors (Rollin and Templeton, Proc. Phys. Soc. B, 1953, vol. 66, p. 259) have shown that the inverse frequency power spectrum continues to as low a frequency as can be measured, which is so far a frequency of the order of a thousandth of a cycle per second. For carbon the spectrum follows very closely the law  $E^2 \alpha \, \Delta f/f$  where  $\Delta f$  is a narrow pass-band centred on f. The noise in equipment of considerable bandwidth from  $f_1$  to  $f_2$  then has squared voltage proportional to the logarithm of the ratio  $f_1/f_2$ , not to the direct ratio as stated in the article.

The figures given in Table 3 are, of course, arbitrary acceptance limits, and related to the physical mechanism only empirically if at all. I have not a copy of RCS specifications to hand, so could the author please tell us what is the formula now used for the maximum acceptable noise from cracked-carbon resistors, in place of the rule of  $0.5\mu\text{V/V}$  which was employed a year or

I assume that the + and - signs in Fig. 6 have been copied from Fig. 5 by mistake, since  $R_{rf}$  will not become negative. But why is it stated categorically (No. 3 of the conclusions) that a resistor for use at radio frequency should be of the film type when a rule has previously been given for the behaviour of composition resistors up to 1500 Mc/s?

To continue dotting i's and crossing t's, may I say to "Cathode Ray" that there is no harm in using a composition resistor across the input of a high-gain amplifier provided there is no steady current in it. I have often used composition resistors as a source of standard noise levels for the calibration of high-gain amplifiers, and all measurements show that at zero mean current the composition resistor produces good honest Johnson

D. A. BELL.

Electrical Engineering Department, The University, Birmingham 15.

# Technical Training

YOUR correspondent, S. J. Coe (issue of May, 1956), has apparently been misled into believing that City and

Guilds certificates in Telecommunications Engineering can be gained only by those students who attend recognized technical college courses. This is not so.

The City and Guilds of London Institute, whilst strongly recommending attendance at a technical college wherever possible, has always recognized that there will be many students for whom no courses are available. This is particularly true in the case of the more advanced levels where the small numbers often preclude the establishment of appropriate college courses. The Institute has accordingly made special provision in its Regulations for the acceptance of such students as external examination candidates, and the Intermediate, Final and Full Technological Certificates in Telecommunications Engineering are available equally to internal and external entrants.

A perusal of the Institute's Regulations would have revealed to Mr. Coe that he could have made an entry to the examinations as an external candidate merely by applying to the authorities of the nearest technical college in February, seeking accommodation for the tests which take place in May.

CYRIL LLOYD.

Director, City and Guilds of London Institute.

# Television Film Quality

YOUR Editorial on broadcasting from recordings (June issue) has stimulated me to comment upon the use of film in television. There are two aspects of this, the technical and the artistic, and I must say that very many of the films recently televised can only be considered thoroughly bad on both counts.

Good films are technically possible on television and as instances I may cite the old B.B.C. newsreels and many of the Peter Scott wild-life pictures. All too often, however, the picture is so lacking in tone gradation that a man in a dark suit is little more than a silhouette, while the sound quality is of the kind generally known as 90 per cent distorted.

Artistically, many of these films fail because they have been produced to suit the conditions of mass reaction which exists in the cinema but not in the television audience. Quite a different style of production is needed for television, but even then it can only compare unfavourably with "live" television. If anyone doubts this statement he has only to watch one of those programmes which is a mixture of "live" scenes and of film. It is very instructive to notice how the film breaks up the continuity of the programme and destroys the illusion of reality. The effect on the

viewer is exactly the opposite to what the producer

obviously intends.

It may be objected that the viewer cannot distinguish film from "live" television when the film is good. He may sometimes be deceived into thinking it is a "live" show with rather a poor camera. But there is no disguising the horrible jerky motion in horizontal panning shots which is a peculiarity of film and which is as evident in the cinema as in televised films. W. TUSTING.

Measurement of Rise-time

IN the February, 1955, issue of Wireless World, E. G. Dann described a method of measuring rise-time by replacing the normal timebase of an oscilloscope by an r.f. generator. However, he does not give the order of recurrent frequency of the square waves which may be measured by this method. Owing to the great difference in the frequency of the square waves, and that of the r.f. waves required to display several cycles during rise-time, there can never be sufficient constancy

of frequency in practice to obtain a steady trace.

The problem is solved, however, if a multivibrator the problem is solved, however, if a inditivibrator is locked on to the r.f. generator and the output from the "multi" used to trigger the square wave generator at its fundamental frequency. A rock-steady display is then readily obtained. Since a "multi" will lock quite positively as far as its tenth harmonic, by employing several in series, rise-times of the order of millimicroseconds may be measured for pulses or square waves where recurrent frequency is as low as a few cycles per second.

London, N.2.

VICTOR DUMERT.

# Music Stations?

IN the Editorial of the August issue you say the B.B.C.'s v.h.f. service must be used mainly to reinforce transmissions on the normal wavebands, and cannot be conducted entirely, or even mainly, for those whose principal interest is in high-quality reproduction of music.

I suggest there are good reasons why at least one channel in each region might be devoted to items whose value is most dependent on high-quality reproduction; i.e., to music, more or less exclusively. The increase in interference on the a.m. bands has surely diminished their value for music transmissions very much more than for speech.

Hampton Hill, Middx.

J. S. PRESTON

# Grandfather Clock Effect

WHEN the I.T.A. got going one of my colleagues made the necessary alteration to his receiver and sat back to enjoy the programme. At once he noticed a cyclic disturbance, slight on the picture, and more pronounced on the sound. As this effect was always present on the I.T.A. transmission and never on the B.B.C. he concluded that the trouble came from their end, so, with his faith in private enterprise slightly shaken, he just left it at that.

One day the penny dropped, so to speak, and he noticed the disturbance was exactly in phase with the pendulum of his grandfather clock. Stopping the clock

stopped the interference, and vice versa.

This phenomenon is less obscure than the "Bournemouth Effect" described by your contributor "Diallist" and the cure is obvious, but so far my advice to re-orient the clock, and/or fit it with a non-metallic pendulum, has aroused no enthusiasm.

Although this case may not be unique, it is certainly the first time I have heard of a weight-driven clock

causing radio interference! London, S.E.9.

A. L. HUTTON.

# Morse Information

IT must surely have been a slip of "Free Grid's" usually accurate pen which led him to say (August issue) that letters in most frequent use convey most information. The opposite it true; they convey least.

The more unexpected a signal is, the more informa-tion it conveys. In the absence of any special indications the most likely letter is E, we are not surprised when we receive it and when we have received it we have not increased our total information by much. In a good code, therefore, it should not occupy much time. By the same argument we do not expect to receive Z very frequently in the English language, and hence it conveys a lot of information and justifies a long signal. Brentwood, Essex. W. D. H. BLACKMAN.

# Aerial Cross-over Network

THE formulæ quoted by L. S. King (June issue) for a prototype half-section are not correct and should be:—

$$L_1 = L_2 = \frac{R_o}{2\pi f_c}$$
 (1) (See Appendix, page 295)

Hence for  $f_0 = 95$  Mc/s (cross-over point)  $L_1 = L_2 = 0.126 \,\mu\text{H} \text{ and } C_1 = C_2 = 22 \,\text{pF}$ 

I would also like to know how Mr. King obtained different values for L, and L<sub>2</sub>, and C<sub>1</sub> and C<sub>2</sub> which according to (1) and (2) should have been the same.

London, N.W.2.

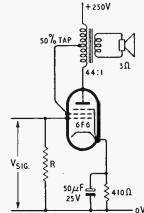
J. KASON.

# The Author Replies

J. KASON is, of course, correct in his criticism of the formulæ in the Appendix to my article. I quoted the usual formulæ for full-sections and inadvertently said that they were for half-sections. The formulæ were used correctly in determining the filter constants quoted and the error affects nothing in the body of the article. L. S. KING.

# VL Amplifiers

IT may not be generally appreciated that the benefits of the "ultralinear" circuit for pentodes and tetrodes are not confined to the pushpull case. Having the data available I worked out



the figures for a 6F6 valve and the results looked very promising for 30%, 40% and 50% taps. It was most convenient to test the 50% tap using a small multi-ratio pushpull output transformer which presented a 5,800ohm load to the valve, the optimum being estimated as 6,000 ohms. The values used are shown in the diagram. R may be of any value between  $220k\Omega$  and 560k $\Omega$ . This value, together with the coupling capacitor to the previous stage may be chosen for the -ov desired bass characteristic.

Audible results are very satisfactory. The small transformer does not cope with bass tones so a deliberate cut is introduced from a turnover of 180 c/s. The middle and top registers are level and clean, and only sustained bass notes suffer by comparison; e.g., organ diapason and the low strings. As might be expected from the estimated distortion the individual instruments of an ensemble retain their identity. 10 dB feedback over two stages has very little "cleaning-up" effect but is valuable for damping the cone excursion at bass resonance.

The power output drops from 3W at 4 to 6% distortion to 2W with less than 0.3%. The 1.7 dB loss is negligible and if the straight pentode connection is reduced to 2W the distortion is still 3 to 4%.

London, S.E.4.

W. GRANT.

# Switched-Tuned F.M. Unit

Automatic Frequency Correction by Means of a Reactance Valve

By IOHN M. BEUKERS, B.Sc., (Eng.), Grad. I.E.E.

HEN an f.m. receiver incorporating a ratio detector or a discriminator of the Foster-Seely type is tuned through an f.m. transmission there are three points at which detection occurs and two where severe distortion sets in; this phenomenon is due to the S-shaped characteristic of the detector

which is illustrated in Fig. 1a.

The correct portion of the response curve for detection to take place is that lying between the two peaks (C, D, on Fig. 1a), and for minimum distortion this should be as straight as possible. It is usual to make the "peak separation" considerably more than the maximum peak-to-peak frequency deviation to be expected of the carrier to which the receiver is to be tuned; for example, 100% modulation of a B.B.C. carrier corresponds to a frequency deviation of  $\pm$  75 kc/s or 150 kc/s peak-to-peak, the peak separation of the discriminator would be some 300 to 400 kc/s.

The sensitivity of the detector is defined by the slope of the centre portion of the curve and since the latter is substantially straight the sensitivity remains constant over some 200 to 300 kc/s; in other words the audio output level remains constant while tuning over the useful portion of the curve. Thus if a receiver using this form of detector is tuned by ear the unsatisfactory situation may arise where the carrier is centred at one end of the working portion of the characteristic. The result is that normal distortion-free reception is obtained when the modulation is at low level but modulation peaks

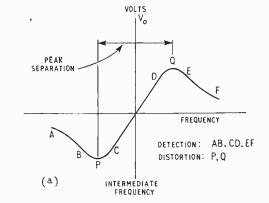
may be severely distorted.

Tuning indicators, if used, should work from voltages developed by the discriminator and not be peak-carrier indicators, since if the i.f. amplifier and discriminator are not exactly in alignment the receiver will be tuned to the centre of the i.f. passband (or if the coils are over-coupled, to one of the peaks in the pass-band) and not to the centre of the discriminator characteristic. Of the two zero frequency voltages available from the discriminator, one is constant (Vab Fig. 1b) over the pass-band and the other is zero when the receiver is in tune (V<sub>0</sub> Fig. 1b)<sup>6</sup>; this makes the design of suitable indicators a little troublesome. Two tuning indicators suitable for f.m. receivers have been described in Wireless World<sup>1, 2</sup>.

The two discriminators mentioned give maximum a.m. rejection at the centre of their characteristics. It is therefore possible to tune the receiver for minimum background noise, but this is often difficult because the noise is masked by the programme.

Switch tuning removes the difficulties of manual tuning and makes a tuning indicator superfluous; as far as non-technical users are concerned pre-set tuning of an f.m. carrier is a blessing and whilst there are only the three B.B.C. programmes on Band II the writer feels there is much to be said for the system.

Some Problems.-For a switch-tuned system to



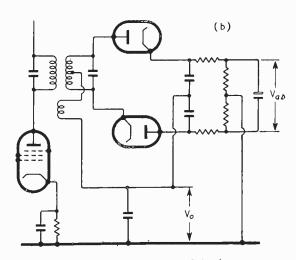


Fig. 1. (a) response characteristic of the discriminator: (b) the circuit arrangement.

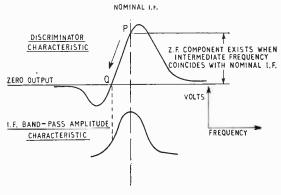
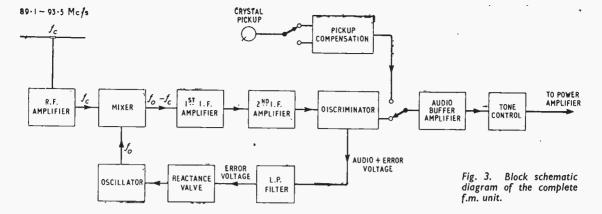


Fig. 2. A.F.C. will shift the i.f. from the nominal point P on discriminator characteristic to point Q.



eperate satisfactorily the stability of the oscillator must be such that when the receiver is switched on from cold the intermediate frequency produced by mixing the oscillator frequency with the desired carrier lies not far from the centre of the discriminator characteristic; as the receiver warms up drift of the oscillator should shift the intermediate frequency to the centre of the detector characteristic.

Receivers for use on Band II will in general have their oscillators running at about 100-110 Mc/s and at this frequency it is virtually impossible to obtain a simple lumped LC oscillator of the required stability. Negative temperature coefficient capacitors can be used giving an improvement, but drift during the first two or three minutes while the oscillator valve is warming up cannot be entirely overcome. The use of crystal oscillators, one crystal for each

programme is one solution<sup>3</sup>; another is to use automatic frequency correction. A.F.C. may be applied in a number of ways, one of which was described in this journal recently<sup>4</sup>. The present receiver uses a reactance valve and derives the necessary error voltage from the discriminator.

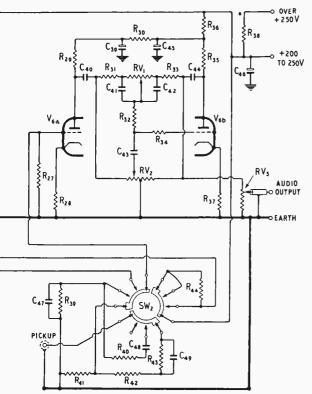
It is not possible to obtain perfect correction using this method of a.f.c. for the following reason. When the intermediate frequency is shifted by the reactance valve towards the centre of the discriminator characteristic the zero frequency error voltage is reduced and thus a point of equilibrium will be reached somewhere between the centre frequency and the uncorrected frequency. The more "sensitive" the reactance valve the more perfect the correction; in the present design the off-tune error is reduced by between seven and ten times.

R<sub>13</sub>
R<sub>14</sub>
R<sub>15</sub>
R<sub>16</sub>
R<sub>16</sub>
R<sub>16</sub>
R<sub>16</sub>
R<sub>16</sub>
R<sub>16</sub>
R<sub>16</sub>
R<sub>17</sub>
C<sub>11</sub>
R<sub>18</sub>
C<sub>21</sub>
R<sub>18</sub>
C<sub>31</sub>
R<sub>18</sub>
C<sub>31</sub>
R<sub>18</sub>
C<sub>31</sub>
R<sub>18</sub>
C<sub>31</sub>
R<sub>18</sub>
R<sub>22</sub>
C<sub>34</sub>
R<sub>23</sub>
R<sub>23</sub>
C<sub>34</sub>
R<sub>23</sub>
R<sub>23</sub>
C<sub>34</sub>
R<sub>23</sub>
R<sub>23</sub>
C<sub>34</sub>
R<sub>23</sub>
R<sub>24</sub>
C<sub>35</sub>
R<sub>25</sub>
R<sub>25</sub>
C<sub>34</sub>
R<sub>25</sub>
R<sub>26</sub>
C<sub>35</sub>
R<sub>26</sub>
R<sub>27</sub>
C<sub>36</sub>
R<sub>28</sub>
R<sub>28</sub>
R<sub>38</sub>

Fig. 4. Theoretical circuit diagram of the f.m. unit.

LIST OF PARTS										
Resistors*		Resistors (co	ontinued)	Capacitors (	continued)					
$R_{1}, R_{29}.$	10 kΩ	RV <sub>3</sub> .	500 kΩ pot, log law	$C_{24}$ , $C_{37}$ .	0.1 μF, 150V wkg.,					
$R_2, R_{12}, R_{14}.$	180 $\Omega$ , 10%		-		metallized paper					
$R_{3}, R_{4}, R_{13},$		Capacitors		$C_{28}$ .	22 pF, 10% (Erie Cera- micon, N750)					
$R_{16}, R_{20}, R_{2}$ $R_{23}, R_{34}$ .	$1 \text{ k}\Omega$ (R <sub>22</sub> , R <sub>23</sub> to be		4.7 pF, 10% (Erie	C <sub>31</sub> .	10 pF, $\pm \frac{1}{2}$ pF, (Erie					
1.23, 1.34.	10%)		Ceramicon, N750)	C <sub>31</sub> .	Ceramicon, N750)					
R <sub>5</sub> .	1.8 kΩ	$C_2$ , $C_3$ , $C_4$ , $C_6$ , $C_{14}$ .		$C_{32}$ .	39 pF, 5% (Erie Cera-					
	33 kΩ	$C_{6}, C_{14}.$	0.001 μF ceramic		micon N330)					
	2.2 kΩ	C <sub>5</sub> .	10 pF ceramic 2.2 pF, $\pm \frac{1}{2}$ pF (Erie	$C_{33}$ .	470 pF, 10%, silvered					
	680 Ω, 10% 100 Ω, 10%	C <sub>7</sub> .	Ceramicon, P100)	C	mica 330 pF, 10%, silvered					
$R_{10}^{9}, R_{26}, R_{39}$	100 22, 10 /0	C8, C15, C16.		$C_{34}$ , $C_{35}$ , $C_{36}$ .	mica					
R <sub>41</sub> , R <sub>43</sub> .	2.2 ΜΩ	C <sub>55</sub> , C <sub>56</sub> .	$0.0015 \mu F$ lead-through	C <sub>38</sub> .	12 μF, electrolytic, 50V					
$R_{11}, R_{15}, R_{40}$	1 MΩ		ceramic		wkg.					
$R_{17}, R_{18}, R_{19}, R_{21}, R_{31},$		C <sub>9</sub> .	15 pF (Erie Ceramicon,	C <sub>39</sub> .	2 μF, electrolytic					
K <sub>21</sub> , K <sub>31</sub> ,	100 to (D D to	C	N750).	C <sub>40</sub> , C <sub>44</sub> .	0.1 μF paper					
R <sub>33</sub> , R <sub>35</sub> .	$100 \text{ k}\Omega \text{ (R}_{31}, \text{ R}_{33} \text{ to be } 10\%)$	$C_{10}$ , $C_{11}$ , $C_{12}$ . $C_{13}$ .	33 pF, 10% (Erie Cera-	$C_{41}^{13}, C_{42}^{13}$	$0.005 \mu\text{F}$ , $10\%$ mat- ched, paper					
R <sub>24</sub> , R <sub>25</sub> .	$6.8 \text{ k}\Omega, 2\%$	013.	micon, N750)	$C_{43}, C_{47}.$	100 pF, 10% silvered					
$R_{27}$ , $R_{32}$ .	470 kΩ	C <sub>17</sub> .	$0.25 \mu F$ , metallized		mica					
R <sub>28</sub> .	$4.7 \text{ k}\Omega$ , $10\%$		paper	C <sub>45</sub> , C <sub>46</sub> .	8 μF, electrolytic					
	82 kΩ	C <sub>18</sub> .	47 pF, 10% (Erie Ceramicon, N750)	C <sub>48</sub> .	0.001 μF, 10%, sil-					
R <sub>36</sub> . R <sub>37</sub> .	22 kΩ 3.3 kΩ, 10%	C <sub>19</sub> , C <sub>20</sub> , C <sub>23</sub> ,	micon, 19750)	C <sub>49</sub> .	vered mica 250 pF, 10%, silvered					
R <sub>38</sub> .	wirewound (value to	$C_{25}$ , $C_{29}$		C <sub>49</sub> .	mica					
136*	suit h.t. supply)	$C_{30}$ , $C_{50}$ ,		¥7-1						
$R_{42}$ .	1.5 ΜΩ	$C_{51}, C_{52},$		Valves	(4356					
R <sub>44</sub> .	150 kΩ	$C_{53}$ , $C_{54}$ .	$0.005 \mu F$ , Ceramic	$V_1-V_4$ .	6AM6 6AL5					
$RV_1$ . $RV_2$ .	1 M $\Omega$ pot, linear law 500 k $\Omega$ pot, with cen-	$C_{21}, C_{22}, C_{26}, C_{27}$	50 pF, 5%, silvered	V <sub>5</sub> .	12AX7					
K ¥ 2.	tre tap (Dubilier).	$C_{27}$ .	mica (see text)	$\dot{V}_{7}^{6}$ .	12AT7.					
* (20%	* (20% tolerance, ‡W unless otherwise stated) † (20% tolerance, 350V wkg. unless otherwise stated)									

The application of a.f.c. immediately raises a problem, that of frequency stability of the i.f. and discriminator tuned circuits with changes of temperature. If the discriminator characteristic is not symmetrical about the nominal intermediate fre-

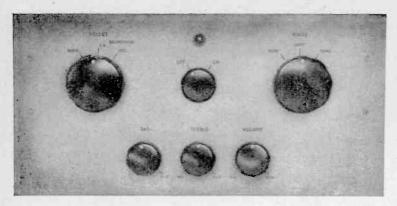


quency employed then a zero frequency voltage exists when the intermediate frequency lies in the centre of the i.f. pass-band. The voltage will be fed back to the reactance valve (or any other device producing a.f.c.) which will shift the oscillator frequency thus bringing the intermediate frequency to one side of the i.f. pass-band as illustrated in Fig. 2. This may lead to deeply modulated signals being distorted due to working on the non-linear portion of (a) the discriminator characteristic and (b) the phase/frequency characteristic of the i.f. tuned circuits. To minimise drift of these circuits with temperature the positive temperature coefficient of the coil should be compensated by negative temperature cofficient capacitors.

The Receiver.—This is based on a design by Amos and Johnstone published in Wireless World last year;<sup>1</sup> those sections that have been modified are described in detail in this article. The reader is, however, referred to the original article for more

information on the points not discussed.

The block diagram and the circuit are shown in Figs. 3 and 4 respectively. The received signal  $f_c$  is fed into a tuned circuit designed to give a fair match between the aerial and the grid impedance of the r.f. amplifier. The local oscillator, which operates at a frequency above the received signal, is mixed with the output of the r.f. amplifier to produce an intermediate frequency  $f_0$ - $f_c$ .  $V_3$  and  $V_4$  comprise the i.f. amplifier,  $V_3$  being a straightforward amplifier working at full gain and  $V_4$  a high-level limiter the output of which feeds a ratio detector. To complete the unit a tone control has been incorporated and provision made to take the output from a crystal pickup. To make this possible a double triode is included, one half of which is used as an RC coupled amplifier and the remaining half the tone control to a design by P. J. Baxandall.



Front panel layout of the unit.

The pickup is provided with a simple RC compensation for standard and long playing records, switching being effected from the front panel. The output level from the audio stages with the tone controls set to their mid positions is approximately one volt r.m.s. on both radio and gramophone.

The R.F. Stage.—The transmissions of the Home, Light and Third programmes on Band II from any one transmitter are spaced by 2.2 Mc/s and thus cover a band of 4.4 Mc/s. In the r.f. stage tuning of both grid and anode circuits is fixed and peaked to the middle of the band; this means that the bandwidth to the 3-dB points of the r.f. stage must not be less than 4.4 Mc/s in order that the sensitivity of the receiver on the three programmes remains substantially constant.

The grid circuit will unavoidably be of low im-

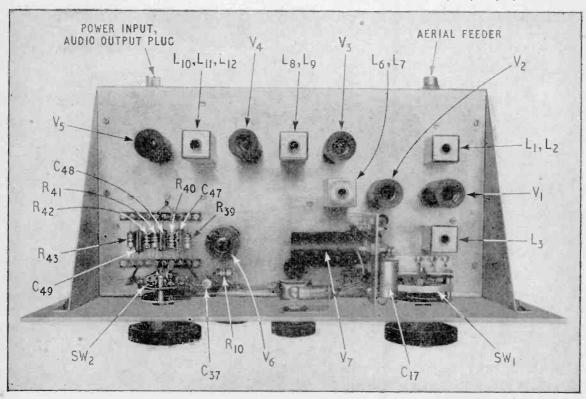
pedance and low Q due to the input resistance of the valve and the loading of the aerial. Assuming a grid circuit Q of about 5 the anode circuit Q should be approximately 18. The natural coil Q will be very much higher than this value and therefore the coil must be damped down to give the required value of Q; this is effected by  $R_5$ .

this is effected by  $R_5$ . I.F. Coils.—The spacing between the windings in the i.f. coils is very critical as has previously been pointed out<sup>1</sup> and this cannot be too greatly stressed. It must be remembered that unlike the reception of an a.m.

transmission where insufficient bandwidth, or a distorted pass-band (amplitude) results in a poor frequency response, an f.m. transmission could suffer harmonic distortion which is far less tolerable. A method of achieving maximum phase linearity from the i.f. amplifier and discriminator tuned circuits is outlined in the alignment procedure.

For optimum results from the a.f.c. the i.f. coils should be temperature compensated; to do this the 50-pF silver-mica tuning capacitors should be replaced by two capacitors one with a positive and one with a negative temperature coefficient. The method for determining the values of these capacitors is given in the Appendix. In general a single layer inductor at the frequency employed for the i.f. will have a temperature coefficient of about plus 40 parts/million/°C, to compensate for this the combination

Layout of the top of the chassi; of the pre-tuned f.m. unit. The annotation shows location of the principal parts.



430

of the two capacitors should have a negative temperature coefficient of the same value.

The Detector.—The ratio detector provides an output voltage which can be readily used for a.f.c. It has already been shown (Fig. 1a and b) that at the centre frequency (the frequency to which the i.f. coils and discriminator are tuned) the output voltage Vo from the discriminator is zero, and that if there is a frequency shift in either direction from the centre frequency a zero frequency voltage will be produced which will increase either positively or negatively with frequency depending upon the orientation of the diodes. A reactance valve when fed with this voltage can be used to change the frequency of the oscillator such that the intermediate frequency is shifted towards the centre of the discriminator It is essential to wire the diodes characteristic. correctly; if they are wired the wrong way round the zero frequency voltage fed back will tend to shift the oscillator frequency such that the intermediate frequency is moved away from the centre of the discriminator characteristic. It will be quite obvious if the diodes are the wrong way round since it will be impossible to tune the receiver to a carrier.

Low-Pass Filter.—When the receiver is tuned to a modulated carrier and the intermediate frequency is not quite coincident with the centre of the discriminator characteristic the output from the discriminator will contain two components (a) the zero frequency error voltage and (b) the audio output; normally the zero frequency component is blocked off with a capacitor and the audio is fed to further audio stages. To use the output from the discriminator for a.f.c. it is necessary to separate the zero frequency

component from the audio, this is done in a low-pass filter consisting of  $R_{10}$ , 2.2 M $\Omega$ , and  $C_{17}$ , 0.25  $\mu F$ .

Applying the audio to the reactance valve is a form of negative feedback since the reactance valve adjusts the oscillator so as to oppose any output voltage from the discriminator. It is interesting to note the possibilities of putting the de-emphasis network in the feedback path so that top cut is produced by reducing the deviation of the transmission at the higher frequencies.

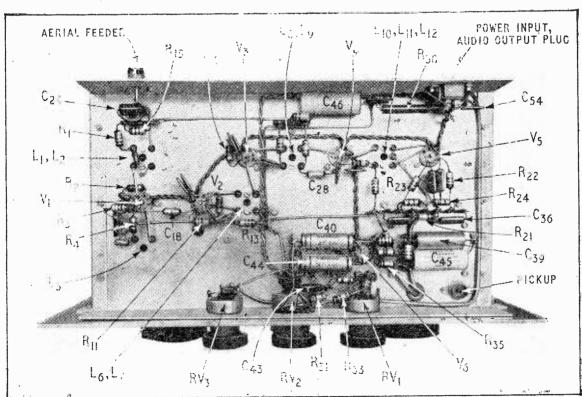
Reactance Valve And Oscillator.—The reactance valve and oscillator is perhaps the most interesting section in the unit and for this reason a a fair amount of detail is given, both electrical and mechanical. At the oscillator working frequency (around 100 Mc/s) the size, type, quality, placing of the components and position of wiring are of significance, for this reason it is unadvisable to change the layout and/or components without considering the effect of the change of distributed elements of the circuit. (By which is meant lead inductance, stray capacity

and chassis r.f. resistance).

It may not be obvious from the circuit diagram how the reactance valve changes the oscillator frequency. A clearer picture may be obtained from Fig. 5 which depicts the reactance valve with only those components responsible for the working of the device.

 $C_{ag}$  and  $R_p$  form a phase-shift network such that at 110 Mc/s the grid voltage  $(V_g)$  is out of phase with the anode voltage  $(V_a)$  and thus the valve draws a current  $I_r$  having two components, one resistive which damps the oscillator tank circuit and one reactive which has the effect of altering the total reactance present, this in turn changes the oscillator

Underside view of the chassis. Note the twisted a.c. heater leads and that the components form the bulk of the wiring.



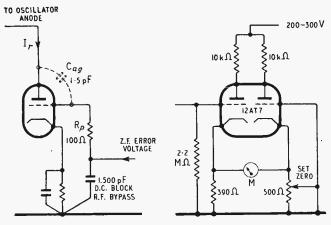



Fig. 5. Details of the reactance stage.

Fig. 6. Suggested circuit for a simple valve voltmeter.



Details of the oscillator sub-assembly and select switch.

frequency. To increase or decrease  $I_r$  it is only necessary to vary the bias (and hence gm) on the reactance valve, this is done by the zero frequency component from the discriminator.

If the grid potential of the reactance valve is raised the frequency of the oscillator is lowered and this at once fixes the orientation of the diodes in the discriminator. The discriminator must be wired so that if the intermediate frequency increases, a positive voltage is fed back to the reactance valve which will tend to lower the oscillator frequency.

The design of the oscillator is quite conventional, but there are one or two points to mention. There is no physical capacitor across the anode coil, the tuning capacitance is made up of the valve electrode capacitance, the wiring and the trimmers. In order to make the a.f.c. reasonably sensitive the total tuning capacitance should be kept small, this should be borne in mind when aligning the receiver. The

oscillator coil consists of an anode winding and a grid feedback winding; the anode winding is of No. 18 s.w.g. tinned copper wire and the grid winding is of No. 20 or 22 s.w.g. polythene covered wire if available. Polythene insulant is preferable because it is not so lossy as PVC and thus damps the tuned circuit to a lesser extent.

The three trimmers  $C_{10}$ ,  $C_{11}$  and  $C_{12}$  are mounted on a brass bracket which is fixed to the back of a three-position rotary switch. This switch should be in good condition and of robust design; it will be appreciated that the trimmers are across the tuned circuit of the oscillator and therefore the contacts of the switch have to pass appreciable r.f. current. It is desirable although not mandatory that the switch wafer be ceramic. The switch and trimmers are shown on this page.

Cathode Poisoning.—When the unit is switched to gramophone the r.f. stage and i.f. stages are left connected direct to the h.t. supply and a resistor ( $R_{44}$  150 k $\Omega$ ) is inserted into the oscillator feed. The reason for this is as follows: if certain valves are left for a period of time with their heaters on but with no h.t. the cathode becomes poisoned due to the building up of an interface on the cathode. So long as the valve is passing a small current the rate of build-up of this interface is slow.

Alignment.—Two methods of alignment are given, the first using a minimum of test gear and the second a somewhat more complicated procedure but one that will show up any discrepancies in the i.f. amplifier and discriminator and will also enable the receiver to be aligned more accurately. The latter is most important since for satisfactory operation it is necessary that the zero frequency voltage output from the discriminator be zero when the intermediate frequency lies in the centre of the i.f. passband.

For the first method a signal generator covering 10.7 Mc/s is required, also some form of valve voltmeter. There is no substitute for the generator but for those who do not possess a valve voltmeter the circuit shown in Fig. 6 will serve.

Switch on the receiver at least fifteen minutes before aligning, make sure that all the valves are drawing current and that the oscillator is oscillating. (If the oscillator is working correctly momentarily shorting its grid to ground will cause the valve to draw more current.) Join the junction of  $R_9$ ,  $R_{10}$ ,  $C_{16}$ ,  $C_{17}$  to chassis, this will make the reactance valve inoperative.

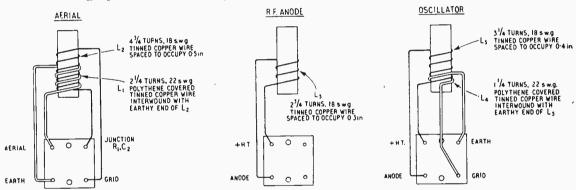
The alignment may now be carried out. Set the signal generator to 10.7 Mc/s and connect it to the grid of V<sub>4</sub>, adjust the output to about 0.1 volt. Connect the valve voltmeter to one side of the secondary of the discriminator and adjust L<sub>10</sub> for maximum deflection. Disconnect the generator and connect it to the grid of V<sub>3</sub>, adjust L<sub>8</sub> and L<sub>9</sub> for maximum deflection. As the coils come into tune it will be necessary to reduce the output from the generator, adjust this output to maintain approximately the same deflection obtained previously.

Disconnect the generator and reconnect it to the grid of  $V_2$ , adjust  $L_6$  and  $L_7$ , turning down the output from the generator to maintain approximately the original deflection on the valve voltmeter. Now transfer the meter to the junction of  $R_{21}$  and  $C_{34}$  and adjust  $L_{11}$ ; as the core is screwed into the coil down to zero and then deflect in one direction, come down to zero and then deflect in the opposite direction. The correct position for the core is when the meter passes through zero. The i.f. and discriminator should now be aligned to  $10.7 \, \text{Mc/s}$ .

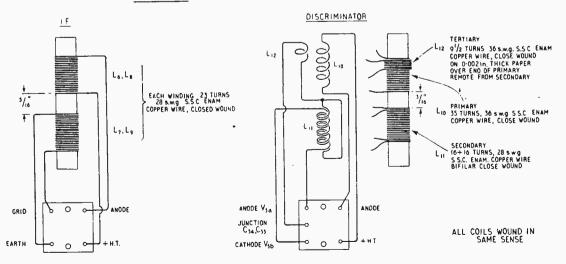
Next connect an aerial (or the signal generator if it covers Band II) to the aerial input socket and the audio output to a power amplifier. Set the trimmer corresponding to the Home service so that about 5° of the vanes are meshing, turn the station select switch to "Home" and adjust the oscillator coil L<sub>4</sub>, L<sub>5</sub> until the Home service is received. (The Home service is transmitted on the highest frequency from Wrotham, the frequencies of the three transmissions being: Home 93.5, Light 89.1 and Third 91.3 Mc/s.) Now set the station select switch to "Third" and adjust the corresponding trimmer until the Third programme is received. Connect the valve voltmeter between R<sub>17</sub> and R<sub>18</sub> and adjust the aerial coil L<sub>1</sub>, L<sub>2</sub> and the anode coil L<sub>3</sub> for maxi-

mum deflection. It may be necessary to make small adjustments to the Third programme trimmer during this operation since tuning the r.f. stage affects the oscillator frequency. Having completed this, turn the station select switch to "Light" and adjust the corresponding trimmer until the Light programme is received. Finally with the valve voltmeter connected to the junction of R<sub>21</sub>,C<sub>34</sub> adjust each of the trimmers for zero output (again the correct point is when the meter deflection passes through zero).

It now only remains to put the reactance valve into service but before doing so it is advisable to check that the error voltage developed from the discrimator goes positive with increase and negative with decrease of the intermediate frequency. To carry out this check connect the valve voltmeter to the junction of R<sub>21</sub>, C<sub>34</sub> and tune into a carrier, there should be zero reading on the meter. If now the hand is brought near to the oscillator circuit (adding capacity) the oscillator frequency will drop and this will result in a lower intermediate frequency; (the oscillator is working above the carrier) the valve voltmeter must register a negative voltage. Should a positive voltage be indicated the connections between the secondary of the discriminator



#### COIL DATA



Winding details of the r.f. and i.f. coils used in the f.m. unit.  $L_1$ ,  $L_2$  and  $L_3$  are wound on Aladdin formers Type PP5938 and enclosed in John Dale cans Type TV2. The i.f. and discriminator transformers are wound on Aladdin formers Type PP5937 and enclosed in Dale cans Type TV1. Cores: "purple" for  $L_1$ ,  $L_2$  and  $L_3$ , and "grey" for i.f. and discriminator.

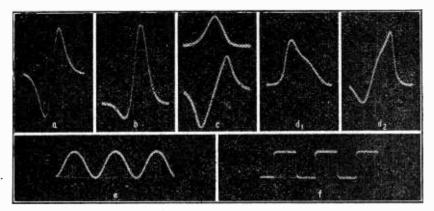


Fig. 7. Discriminator and i.f. amplifier oscillograms. (a) discriminator characteristic with 20 μV signal input to receiver: (b) with discriminator mistuned by 1/4 turn of core: (c) discriminator and i.f. characteristics using double-beam oscilloscope: d1 and  $d_2$  effect of phase irregularities in i.f. amplifier: (e) and (f) discriminator output as a result of modulating oscillator by means of reactance valve and modulating frequency of 1,000 c/s,  $\pm 100$  c/s deviation approximately, using sine and squarewave modulation.

and the two diodes should be reversed. performed this check the link connecting R<sub>9</sub>, R<sub>10</sub>, C<sub>16</sub>, C<sub>17</sub> may be removed, the reactance valve is now in operation.

The second method of alignment requires a signal generator covering 10.7 Mc/s and 87 Mc/s to 95 Mc/s, a valve voltmeter, an audio frequency generator and a single or double beam oscilloscope. Although not quite so convenient a B.B.C. carrier can be used for the signal in the 87 Mc/s to 95 Mc/s band and the 50-c/s heater supply can be used in place of the audio generator. The principle involved in this method is to use the audio source and the reactance valve to frequency modulate the input signal; the detected output from the discriminator and the modulation can then be applied to an oscilloscope in such a way as to display the combination of the i.f. phase/frequency and the discriminator amplitude/frequency charac-In addition the i.f. band-pass amplitude characteristic can also be displayed.

The variation of effective reactance with zero frequency input voltage to the reactance valve is reasonably linear over at least 500 kc/s and so an audio frequency sinusoidal voltage applied to the valve will produce a sinusoidal frequency modulation of the oscillator with peak deviation as great as ±250 kc/s with little distortion. Fig. 7e and f are actual oscillograms of the detected output from the discriminator as a result of modulating the oscillator by means of the reactance valve; the modulating frequency is 1,000 c/s and the peak-to-peak frequency deviation of the oscillator running at 100 Mc/s is about ±100 kc/s. The source of audio frequency is ideally an a.f. signal generator, but if this is not available the 6.3V heater supply, suitably attenuated, can be used. An audio voltage of between 100 and 300 mV is required.

To display these characteristics the zero frequency error voltage and the low-pass filter (R10, C17) are removed from the reactance valve and the audio source connected in their place, the source should have a d.c. path to chassis for the grid of the reactance valve. Temporarily disconnect C<sub>38</sub>. If the oscillator is tuned to f<sub>a</sub> and there is a carrier present of frequency  $f_c$  an intermediate frequency  $f_0 - f_c$ will be produced which is frequency modulated by the audio source. (It does not matter if the carrier is already modulated). Applying the a.f. output to the Y-amplifier of an oscilloscope and using the audio source as the X sweep Fig. 7a will be displayed which is the overall i.f. phase/frequency and the discriminator amplitude/frequency characteristic. It

may be necessary to place a simple r.c. phasing network in one of the two audio paths to correct for phase differences in these two paths.

Valve V<sub>4</sub> has no grid bias and so in the presence of a signal grid current will flow producing a voltage across the grid resistors R<sub>17</sub> and R<sub>18</sub>, this voltage is an indication of signal level and if applied to the Y-amplifier of the oscilloscope instead of the a.f. output the display produced will be the band-pass amplitude characteristic of the i.f. amplifier. Where a double-beam oscilloscope is available both the discriminator characteristic and the i.f. band-pass characteristic can be delineated at the same time, such a display is shown in Fig. 7c. This display will enable the discriminator to be accurately aligned and will also show up any phase irregularities within the i.f. amplifier (see Fig.  $7d_1$  and  $d_2$ ).

If the receiver is carefully aligned the performance will be such that when switched on from cold the programme selected tunes in not far from the centre of the discriminator characteristic; drift, whilst the receiver is warming up, is small and is in any case directed towards the centre of the characteristic.

Appendix

Let C<sub>p</sub> be a capacitor having a positive temperature coefficient of  $\alpha_p$ .

Let  $C_n$  be a capacitor having a negative temperature coefficient of  $\alpha_n$ 

Now  $C_p + C_n = 50 \text{ pF}$ It can be shown

 $C_{p} \alpha_{p} + C_{n} \alpha_{n} = \alpha_{t}$  $C_p + C_n$ 

where  $\alpha_t$  is the required temperature coefficient. Using a P100 capacitor ( $\alpha_p = +100$  parts/million/°C) and an N740 capacitor ( $\alpha_n = -470$  parts/million/°C)  $C_n$  becomes 10.4 pF say 10 pF

C<sub>p</sub> becomes 39.6 pF say 39 pF
So that the 50 pF tuning capacitor would become 10 pF P100 in parallel with 39 pF N470. The capacitors should be mounted inside the coil cans; the Erie noninsulated Ceramicons will be found small enough for this purpose.

References

<sup>1</sup> Amos and Johnstone: Design for an F.M. Tuner, Wireless World, April-May 1955.

<sup>2</sup> J. D. Collinson: Neon F.M. Tuning Indicator,

Wireless World, September 1955. <sup>3</sup> D. N. Corfield: Crystal-Controlled F.M. Receiver,

Wireless World, July 1956.

4 C. H. Banks: A.F.C. Unit for F.M. Receivers, Wireless World, February 1956.

<sup>5</sup> P. J. Baxandall: Negative Feedback Tone Control, Wireless World, October 1952.

<sup>6</sup> K. R. Sturley: The Ratio Detector, Wireless World,

November 1955.

## Selective Bandpass I.F. Amplifiers

Use of "Ferroxcube" Pot Cores in Conjunction with Negative Feedback

#### By I. S. BELROSE

The purpose of this article is to introduce designers to the use of "Ferroxcube" pot cores in selective bandpass filters. Designs have previously been described for very narrow bandwidths and the author now gives details of filters suitable for radio telephone working in congested wavebands.


OR a radio-telephone system a bandwidth of 3 kc/s is near to optimum. A receiver having this bandwidth would be suitable for the reception of single-sideband speech, or for reception of only one sideband of an ordinary double-sideband, amplitudemodulated carrier when adjacent channel interference is particularly severe. This article discusses the application of high-Q "Ferroxcube" pot cores in the design of a bandpass filter of bandwidth 3 kc/s. The response of the circuit approaches the ideal square-edged frequency response and will give performance superior to that of any circuit at present in use in communication receivers, other than the symmetrical bandpass crystal filter2 and the electro-mechanical filter3

The method used here, to give a level pass-band frequency response and to sharpen the attenuation outside this range is to use frequency-selective negative feedback<sup>4</sup>, <sup>5</sup>. Two parallel-tuned circuits are included in series between the cathode and earth, one tuned to the low side and one to the high side of the centre frequency of the pass band. These circuits provide negative feedback with considerable attenuation at the two resonate frequencies. Such a

circuit is shown in Fig. 1. Suppose the cathode circuits are designed to attenuate frequencies  $f_1$  and  $f_2$ , which are symmetrically centred about  $f_0$  the centre frequency of the pass band. The frequency response due to the feedback circuits is shown in Fig. 2. If overcoupled circuits are used in the anode of the amplifier, then, by proper design, the feedback response can be made to neutralize exactly the trough due the overcoupled circuits, and so a flat-topped response can be obtained with very steep "skirts."

Simplified Design Procedure-We will follow the procedure outlined by Sturley<sup>5</sup> and use his generalized selectivity curves for the cathode feedback and for the overcoupled circuit responses. For a flat overall pass band the shape of the cathode feedback curve must be the reverse of the coupled circuit curve, and the former should fit exactly over the latter in the pass band.

In our case we choose  $f_0 = 100 \text{ kc/s}$  and we want a



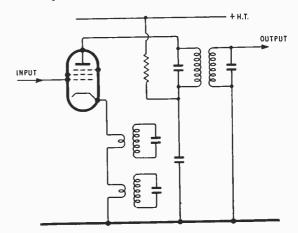
Experimental bandpass i.f. amplifier using Ferroxcube

total bandwidth of 3 kc/s. Using Sturley's notation  $\triangle f = 1.5$  kc/s (half the bandwidth). Suppose we design the maximum attenuation of the feedback circuits to be  $\pm$  3 kc/s about 100 kc/s (i.e.,  $f_1 = 97$  kc/s and  $f_2 = 103$  kc/s). Our experience indicates that the maximum operating coil Q-factor we can easily obtain at 100 kc/s is about 180. We will design for this coil Q for the cathode coils.

To use the generalized curves of Sturley we need to calculate the parameter

$$(Q F_1)^2 = \left[\frac{180 \times 2 \times 3}{100}\right]^2 = 117$$
  
since  $F_1 = \frac{2 \triangle f_1}{f_0} = \frac{2(f_0 - f_1)}{f_0}$ 

The response curve for  $(Q F_1)^2 = 117$  is therefore



Above:-Fig. 1. I.F. amplifier with cathode feed-



Right:-Fig. 2. Frequency response due to feedback

WIRELESS WORLD, SEPTEMBER 1956

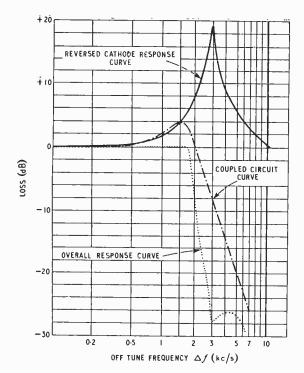


Fig. 3. Overall response for cathode feedback compensa-

redrawn on tracing paper from Sturley's Fig. 7.47, p. 540 with the correct frequency scale but with the loss reversed. This curve which is given in Fig. 3 is placed on top of the set of generalized selectivity curves for overcoupled circuits (Sturley's Fig. 7.8, p. 453) and is moved along until it fits as nearly as possible over the coupled curve out to 1.5 kc/s. The most suitable curve is for Qk = 3 and we find that  $\triangle f = 1$  intersects the coupled graph at Q F = 2. This fixes Q and k. For QF = 2 at  $\triangle \hat{f} = 1$ , Q = 100 and Qk = 3, so k = 0.03

The overall response is obtained by plotting the difference (a dB scale) between the two curves. This

is plotted also in Fig. 3.

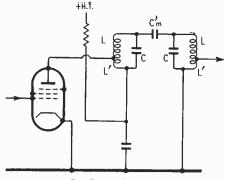
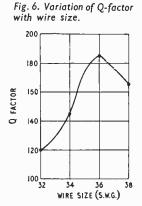


Fig. 5. Anode circuit.



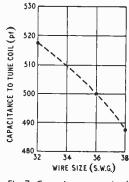


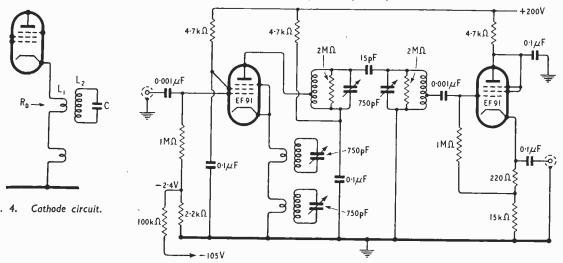
Fig. 7. Capacitance required to tune coil to 100 kc/s.

Cathode Circuit.—The constants for the cathode circuit are given by

$$R_{\text{d}} = \frac{0.414 \, (1 \, + \, Q^2 F_1^2)}{2 \, g_{\text{m}}}$$

For  $g_m = 5.5$  mA/V,  $R_D = 4440$  ohms. The cathode tuned circuits are transformer coupled. For Ferroxcube pot cores  $k \approx 1$ , and so

Fig. 8. Complete circuit diagram of i.f. stage. With Mullard Type LA3 pot core, winding data are as follows:—Cathode transformers: primary 16 turns, secondary 191 turns, 36 s.w.g. enamelled wire, Q=185. Anode transformers: 191 turns tapped at 88 turns, 36 s.w.g. enamelled wire, Q (shunted by 2 M $\Omega$ ) = 125.



 $R_{\rm p}=2\pi f_0~Q~L_1$  where  $L_1=$  primary inductance, and the Q of the circuit is assumed to be that of the tuned secondary.

Therefore 
$$L_1 = \frac{4440}{2\pi \times 100 \times 10^3 \times 180} = 39.3 \mu H$$

The secondary coil  $L_2$  is arbitrarily chosen so that it will tune to 100 kc/s with 500 pF. Hence  $L_2=5.06\ mH.$ 

Ferroxcube pot cores type LA3 are recommended.\* For these cores  $n = 85\sqrt{L}$ , where L = inductance (mH) and n = number of turns.

The cathode transformers then should have 191turn secondaries with 17 turns primary wound over the secondary turns.

Anode Circuit.—The stage gain of the amplifier shown in Fig. 5 is

$$G = \left(\frac{L'}{L}\right) \frac{g_{n}k2\pi f_{0}L}{k^{2} + \frac{1}{O^{2}}}$$

where L' = inductance of the tapped portion of the coil, L = total inductance, and the coupling between L' and L is unity.

If G = 110,  $g_m = 5.5$  mA/V, k = 0.03, Q = 100, then L' = 1.08 mH.

Choose L = 5.06 mH, and the coils should have 191 turns tapped at 88 turns. The coupling capacitor C' = L C = 15 pF

C<sub>m</sub>≈ kC = 15 pF.

Complete Circuit.—It is important to choose the correct wire size for optimum Q-factor. Several wire sizes were tried in order to obtain the desired Q-factors. Test coils of 191 turns were wound. The variation with wire size of the Q-factor, and the capacitance required to resonate the coil to 100 kc/s are shown in Figs. 6 and 7. There is clearly an optimum wire size for maximum Q. The coils used in the test amplifier built by the author were wound with 36 s.w.g. enamelled wire (do not use silk-covered wire, for the losses are considerably higher).

The circuit which was built for test is shown in Fig. 8. A cathode-follower cutput stage was used for convenience in testing. A Mullard EF91 valve was used and so biased that its g<sub>m</sub> would be about

5.5 mA/V.

Method of Adjustment.—The circuit was aligned with a signal generator and a valve volt-

\*Manufactured by Philips' Indusstries, Eindhoven, and Ferroxcube Corporation of America. Obtainable in Great Britain through Mullard Components Division, in Canada through Rogers Majestic (Toronto) and in U.S.A. through Ferroxcube Corporation of America. The above is Mullard's type number. Philips' type number is D-25/17,5-10,50-IIIB3 (i.e. type 25 pot core, total height 17.5 mm, air gap 1 mm since the length of the ring is 11.5 mm, of Ferroxcube IIIB3 material). The Philips' type pot cores type D-25/16 and D-25/12 (i.e. the total height of the assembly is 16 and 12 mm rather than 17.5 mm). The advantage of these new pot cores for our application is that larger air gaps are available, 1.8 and 1.25 mm respectively for the IIIB3 types, and so a slightly improved temperature stability. The author has not used these new types. No doubt satisfactory Q-factors can be obtained.

meter. More elaborate instrumentation would allow the optimum response to be more easily obtained (i.e., a panoramic type of display with an oscilloscope and a sweep frequency signal generator).

With the cathode earthed, the anode circuits should be peaked at 101.5 kc/s. The other peak should be found about 98.5 kc/s. Trim until a symmetrical response is obtained, centred on 100 kc/s. Remove

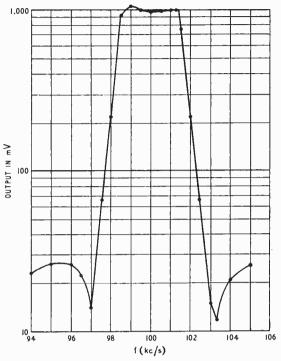


Fig. 9. Measured frequency response for cathode-feedback amplifier.

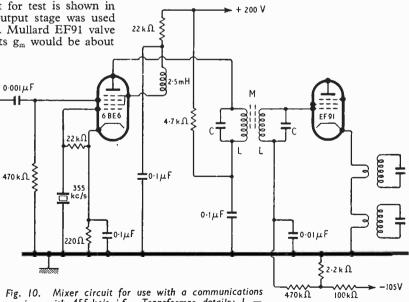


Fig. 10. Mixer circuit for use with a communications receiver with 455-kc/s i.f. Transformer details: L=2.12 mH,  $Q\approx17$ ,  $k\approx0.057$  (pie-wound on moulded coil formers fitted with threaded iron-dust cores), C=1200 pF.

the earth connection to the cathode. Adjust the cathode circuits for maximum rejection of 103 and 97 kc/s. Take a frequency response of the circuit. If the response is not symmetrical with a flat top the tuning procedure must be repeated, perhaps slightly juggling the two rejection frequencies, until

the desired response is obtained.

The response curve obtained with the circuit of Fig. 8 is shown in Fig. 9. The circuit is critical to adjust and must be carefully tuned if the curve shown in Fig. 9 is to be achieved. The response as shown was for an input of approximately 10 mV, so the voltage gain in the pass band is about 100. The anode coils were shunted, as shown, with  $2 M\Omega$  and the coil Q was 125, that is slightly higher than calculated. With the cathode earthed the gain at the centre frequency is 110 peaking to +6.3 dB at the two peak frequencies. That is because of the higher O's the circuit is more over-coupled than we calculated, but by carefully juggling the positions of the two reject frequencies a satisfactory response was obtained. The Q of the cathode transformers was not measured with the cathode current flowing through the primary turns. The Q of the secondary was 185.

Sturley<sup>5</sup> suggests that if a.g.c. is applied to the selective amplifier the circuit will function as an automatic variable bandwidth filter. With the circuit described here, however, it is absolutely necessary that the amplifier be operated at fixed bias, since any change in g<sub>m</sub> or cathode current upse's the shape of the response. It is quite easy to obtain ridiculous lop-sided, lop-eared response

curves.

Use of the Amplifier with a Conventional Receiver.—The circuitry necessary to use the amplifier in conjunction with a standard receiver of, say, 455 kc/s i.f. is straightforward. One point of warning, however, which should be obvious but can be overlooked: the mixer anode circuit should have a wide bandwidth so as not to spoil the flat top of the pass band amplifier. If commercially manufactured 100 kc/s transformers are used they will most certainly have to be modified, i.e., shunted with resistors and the coupling increased to give a bandwidth which is quite flat to 3 kc/s. A suggested circuit is given in Fig. 10. The values given for the anode transformer are suitable if home-constructed coils are used, they are designed for a bandwidth of 8 kc/s. The overall gain of the circuit as shown is about 500, so only a few millivolts of 455 kc/s signal is needed.

#### REFERENCES

 $^{1}$  Belrose, J. S., "Ferroxcube cores and a High-Selectivity I.F. Amplifier," Q.S.T. April 1955, and Q.S.T. July 1956.

<sup>2</sup> Brailsford, J. D., "Generalized Curves for the Design of the Two Crystal Band Pass Filter," Marconi

Review, 9, 40, April-June 1946.

<sup>3</sup> George, R. W., "Electromechanical Filters for 100 kc/s Carrier and Sideband Selection," *Proc. I.R.E.*, 44, 14 (Jan. 1956).

<sup>4</sup> Brailsford, J. D., "Frequency Selective Feedback Applied to Band Pass Amplifiers," *Marconi Review*, No. 68, p. 10, Jan.-Mar. 1938.

<sup>6</sup> Sturley, K. R., Radio Receiver Design, Pt. 1, p. 537, Chapman & Hall Ltd. (1953).

#### CLUB NEWS

Barnsley.—The first meeting of the Barnsley and District Amateur Radio Club, after the summer recess, will be the annual general meeting on September 14th. On the 28th W. Lee (G6LZ) will "review modern receivers." Meetings are held at 7.0 at the King George Hotel, Peel Street. Sec.: P. Carbutt (G2AFV), 33 Woodstock Road, Barnsley.

Birmingham.—At the meeting of the Slade Radio Society on August 31st, R. G. Hackel, of Joseph Lucas, Limited, will deal with the diagnosis, measurement and possible cures of interference from car electrical systems. On September 14th P. Huggins, of T.I. (Group Services), Limited, will speak on automation. Meetings are held at 7.45 at The Church House, High Street, Erdington, Birmingham 23. Sec.: C. N. Smart, 110 Woolmore Road, Erdington.

Birmingham.—The meetings of the Midlands Group of the British Amateur Television Club will restart on September 13th at 7.45 at the White Swan Inn, Edmund Street, Birmingham, and will meet on the second Thursday of each month. Sec.: F. J. Rawle (G3FHZ), 16 Kings Road, New Oscott, Sutton Coldfield, Warwicks.

Bournemouth.—The Bournemouth Amateur Radio Society is organizing a mobile/portable rally for September 16th at Stoney Cross Aerodrome,  $7\frac{1}{2}$  miles west of Southampton. Three control stations will be operating from 10.30—G2HIF on 2m, G3GYK on 80m and G3KYU on 160m. Those wishing to participate can obtain further details from the secretary. The Society meets on the first Friday of each month at 7.45 at the Cricketers' Arms Hotel, Windham Road, Bournemouth. Sec.: J. Ashford (G3KYU), 119 Petersfield Road, Boscombe East.

Newbury.—The Astronomer Royal, Dr. R. v. d. R. Woolley, will read a paper on "Astronomy and Cosmology" at the meeting of the Newbury and District Amateur Radio Society at 7.30 on September 28th at Elliot's Canteen, West Street, Newbury, Berks. Applications for tickets, which are free, should be sent to N.A.D.A.R.S., 83 Newtown Road, Newbury, Berks., enclosing a stamped addressed envelope.

South Shields.—At the town's annual flower show (August 24th to 26th) the South Shields and District Amateur Radio Club will operate a transmitter using the call GB3SFS. Reception reports will be welcome and certificates will be issued to the transmitter making the most contacts and the listener sending the most comprehensive report. The club meets regularly at Trinity House Social Centre, 134 Laygate Lane; the main meeting being on the last Wednesday of each month. Sec.: W. Dennell (G3ATA), 12 South Frederick Street, South Shields.

West Ruislip.—A radio club has been formed by the members of No. 114 Squadron, Air Training Corps, West Ruislip, Middlesex. Its transmitter, using the calls G3LAF and G4GB/A, will be on the air in the 40- and 80-metre bands on Sundays from 10.30 a.m. for two hours and on Tuesdays and Thursdays between 7.30 p.m. and 9.30 p.m. using phone and c.w. Reports will be welcome. Sec.: A. Morris, No. 114 Sqdn. A.T.C., No. 4 Maintenance Unit, West Ruislip, Middx.

Worthing.—The annual general meeting of the Worthing and District Amateur Radio Club will be held at 8.0 on September 10th at the Adult Education Centre, Union Place. Sec.: J. F. Wells, 37 Salvington Gardens, Worthing, Sussex.

### Too Old At —?

AGE, HEARING AND "HI-FI"

By M. G. SCROGGIE, B.Sc., M.I.E.E.

AVING for some time enjoyed the marvels of "ultra-linear" amplification, we may expect any time now to learn that the new electrostatic loud-speakers have brought us into the era of "ultra-sonic hi-fi." Those of us who are not so young as we were, however, may be wondering why we should spend a lot of money on equipment for reproducing frequencies we cannot hear.

The fact that high frequencies are lost at an age when hearing is still good often dawns first when some member of the family complains of the loud 9-kc/s whistle that is now the normal accompaniment to medium-wave broadcast programmes after dark, and another cannot understand what he is talking

about, being totally unable to hear it.

Fig. 1 shows the results of audiometer tests by C. C. Bunch on 353 hospital patients divided into age groups containing roughly equal numbers. The youngest group appears to have been taken as the reference level (0 dB). In the book "Hearing" by Stevens and Davis, from which this graph was taken, the authors mention that tests by H. C. Montgomery showed rather smaller losses with age—a discrepancy they attribute to hospital patients as a class being likely to suffer additional hearing loss as by-products of their ailments.

It occurred to me to compare these data with some measurements I had made on a few individuals (Fig. 2). They had been taken with a constant-output audio oscillator connected to moving-coil headphones through an attenuator having 5-dB steps. The victim was placed where the operator could not be seen, and asked to indicate by hand whether the signal was or was not heard. In this way guessing was eliminated. Care was taken, of course, to ensure that the switching was not only invisible but also silent—acoustically and electrically. The results were compensated for normal differences in acuity with frequency by means of the threshold-level Fletcher-Munson curve. Headphone characteristics were not compensated—a resonance is noticeable at 13 kc/s, for instance—but being the same for all a comparison of the curves is valid. The dB zero is quite arbitrary.

The numbers against the curves are the ages of the people tested. All had, as far as was known, normal hearing except the one aged 21, who had suffered an illness affecting the ear and—as might be expected from the graph—has some difficulty in following ordinary conversation. The measurements extended down to 40 c/s, but as there were no significant differences below 1 kc/s in any of the individuals—even the 21-year-old—those readings have been

Apart from the one clearly abnormal curve, these

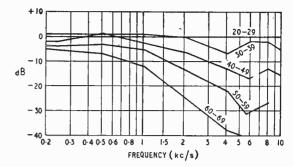


Fig. 1. Audiometer tests of various age groups.

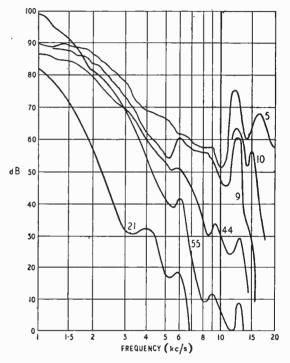


Fig. 2. Results of hearing tests made by the author on persons between 5 and 55 years of age. All except the 21-year-old were believed to have normal hearing.

results- illustrate again the steady decline of high-frequency hearing with age. They might give the impression that Fig. 1 by no means overstates the decline, but the number of people represented by Fig. 2 is too small to tell; actually only two come within the age groups included in Fig. 1. The really interesting features of Fig. 2 are what it shows regarding the younger ages and higher frequencies—absent from all published data that have been seen. It appears that substantial loss of high-frequency hearing occurs in quite early childhood. And that this loss at first takes the form of a lowering of a sharp cut-off frequency rather than the increasingly downward slope above 1 kc/s that characterizes ages above 20.

The statements made elsewhere suggesting that loss begins in the late teens may have resulted from not extending tests to sufficiently early ages and high frequencies. I was fortunate in happening upon a

5-year-old sufficiently intelligent and co-operative for the purpose; and in view of the precautions against fraud was frankly astonished to find no signs of cut-off even at 20 kc/s—well into the r.f. communication band!—and greatly regretted the absence of a quickly available extension of facilities to higher frequencies.

I still more deeply regret inability to possess once again hearing of this kind, for assessing the value of reproducers that work up to 20 kc/s or so. Unfortunately they seem to offer no advantage beyond

the listener's cut-off, unless anyone is prepared to argue that the beating of supersonic components in the non-linearity of the ear produces audible components that add something worthwhile to fidelity. Personally I suspect that if anything does drop down in this way through the ceiling of audition it is more likely to reintroduce some non-linearity distortion that we would otherwise have been spared. But one has only to express almost any opinion on high-fidelity to provoke contradiction, so I expectantly leave it at that.

#### PICKING THE WINNERS

Random Number Generator for Premium Bonds

N view at the Radio Show this year will be a version of the electronic machine known as ERNIE (Electronic Random Number Indicator Equipment) which is responsible for selecting the prize-winning numbers in the Government's new Premium Savings Bonds scheme. Its function is, of course, equivalent to the traditional method of drawing numbered counterfoils from a drum by hand. The numbers concerned will be made up of 9 digits and each of these digits will be generated separately by an independent piece of circuitry. This will safeguard the randomness of the numbers, in one respect, by ensuring that there is no correlation between individual digits of the 9-digit number.

Actually the second and third digits of the numbers will be alphabetical characters, but this merely means selecting randomly from a scale which is greater than the ten numerical characters. (That is, in the second digit position, where 23 alphabetical characters will be available; in the third position only ten characters will be used—the same as for numbers.) At the Radio Show the demonstration equipment will be generating only two of the digits.

The basic component of each digit-circuit is a cold-cathode gas discharge tube giving out a random noise waveform. This is followed by a clipping circuit which removes the low-amplitude fluctuations and leaves the remainder to be amplified and squared, giving an output of well-shaped pulses of constant amplitude. About 3,000 pulses are produced a second. The pulses are passed to a decade counter, which is started and stopped at regular intervals by a master timing pulse generator in such a way that the counting is done in periods of 160 milliseconds with gaps in between. At the end of each 160-msec period the number of pulses counted is read. This number might amount to something like, say, 487, and it is the digit in the units column, the 7, which is actually selected and indicated.

The counter is always started from the point at which it was left at the end of the previous 160-msec period. This gives a series of different starting points and ensures that the output digits will be more random (that is, equally likely to occur) than if, say, the counter were started from zero each time.

To guard against possible equipment failures each digit generator is duplicated. The two outputs from a pair of such circuits, each giving a different digit, are passed into a combining circuit which performs

the *logical* operation of multiplying one by the other (but not actual *arithmetical* multiplication). This is done to avoid the possibility of a bias of periodicity appearing in a series of generated digits as a result of a fault in one of the gas discharge tubes. Multiplying a periodic series (from the bad tube) by a random series (from the good tube) always gives a random series as the product.

The digit outputs from the 9 combining circuits are transferred to stores, from which they are assembled, scanned and passed to teleprinters, together with fixed codes needed for the actual operation of the teleprinters-figure shift, letter shift, line feed, carriage return and spaces. starting and stopping of the teleprinters (which are also duplicated) is done by the same master pulse generator which controls the counters. Circuits are incorporated for inhibiting random numbers above certain values, corresponding to ranges of Bonds not yet offered for sale, and these can be set before each draw. The equipment will also examine the first two digits of each number for the purpose of routing the numbers to appropriate teleprinter stations—each station being associated with a numerical register of a particular range of Bonds.

#### Amateur Television Book

"SELF-HELP" is the philosophy which seems to have inspired the amateur television transmitting enthusiasts throughout their difficult career. It has now been taken a stage further by Michael Barlow, a member of their organization\*, in acting as his own publisher to produce his own book on amateur television. The work may not be up to the usual standards of professional publishing, but it contains a great deal of specialized information which certainly could not be obtained from any other single source: Starting off with a chapter on fundamentals, it passes on to the construction of flying-spot scanning apparatus, for both transparent and opaque subjects, then to mixers and modulators and finally to r.f. equipment. It also includes items on the B.A.T.C.\*, their agreed transmission standards and the Post Office amateur television licence. A list of useful references is provided for those who wish to pursue the subject farther.

"An Introduction To Amateur Television Transmission," which contains 30 pages, can be obtained from Mr. Barlow at 10, Baddow Place Avenue, Gt. Baddow, Essex, price 3s 6d.

\* The British Amateur Television Club.

## Improved Slide-back Valve

## Voltmeter

BY O. E. DZIERZYNSKI

Applications in Test and Control Apparatus

T least two indicating elements must be employed when taking measurements with, say, a bridge or a slide-back voltmeter; namely, an adjustable calibrated variable resistor, condenser or inductance, and a balance indicator. Let us see what sort of indicators are available: (1) moving-coil, (2) "magic eye," (3) neon indicator, (4) lamp or similar device actuated by a relay. Each of these indicators has some advantages and disadvantages, but as the instrument to be described had to be used for industrial control as well as measurement, a relay as indicator was chosen. Regarding the circuit itself, a slide-back voltmeter combined with a d.c. amplifier and output relay or neon indicator was developed. Before considering this circuit in detail, we will refresh our memory of the working of the slide-back valve voltmeter (s.b.v.) and explain why it is considered necessary to employ a d.c. amplifier.

Principle of the Conventional S.B.V.—In the circuit of Fig. 1 the d.c. bias is adjusted by the potential divider to obtain the same anode current with and without a.c. input; then providing that the voltage to be measured is high enough and the valve has a sharp enough cut-off, the measured positive peak voltage has a value v- $v_0$  when v and  $v_0$ are the corresponding readings of the d.c. voltmeter,

The conventional s.b.v. measures the peak value of the signal, whereas we are generally interested in the mean or r.m.s. value. Other disadvantages are that two meters are required, and the accuracy is

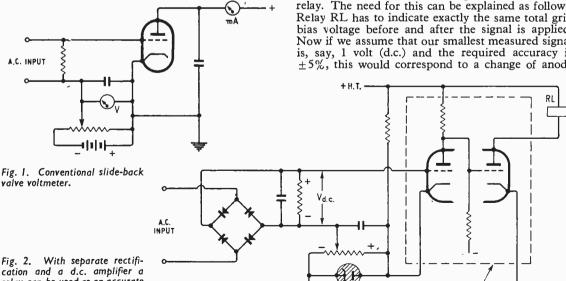
Conventional slide-back valve voltmeters are not much used nowadays for routine laboratory measurements in spite of their low input loss and independence of supply voltage variations. The reason is that two meters are required and concentration and skill are needed for accurate "zero" adjustment. The author shows how these disadvantages may be overcome and suggests uses for the improved design in test and control equipment.

to some extent dependent on the valve cut-off characteristic and on the signal level.

Basic Circuit for Improved S.B.V .- In redesigning the voltmeter the first decision was to rectify the signal first and to derive a direct voltage representing its mean value. The next step was to replace the d.c. voltmeter, V, by a calibrated potentiometer supplied from a d.c. stabilized source V1. In this way the actual bias voltage can be read directly from the potentiometer setting. Finally, the milliammeter in the anode circuit was replaced by a relay which is actuated from a certain threshold current upwards. The initial bias and the relay itself can be adjusted to cause movement of the armature from a given current upwards and with a determinable degree of accuracy.

Fig. 2 is a skeleton circuit of these new arrangements and it will be seen that a d.c. amplifier has been inserted between the input circuit and the relay. The need for this can be explained as follows. Relay RL has to indicate exactly the same total grid bias voltage before and after the signal is applied Now if we assume that our smallest measured signal is, say, 1 volt (d.c.) and the required accuracy is  $\pm 5\%$ , this would correspond to a change of anode

D.C. AMPLIFIER



cation and a d.c. amplifier a relay can be used as an accurate indicator.

Wireless World, September 1956

current of say  $2\text{mA}\pm100\mu\text{A}$ —if only one triode is employed, without d.c. amplification. Consequently, if the relay has an initial current of, say, 4mA, the sensitivity of the armature going "on" and "off" has to be within limits  $\pm100\mu\text{A}$  which represents only  $2\frac{1}{2}\%$  of 4mA. Unfortunately, in an ordinary relay this tolerance is much larger, and limits can be expected as high as  $\pm10\text{--}30\%$ .

Another factor to be taken into account is that relays usually have different "pull" and "release" currents and without certain circuitry modifications the figures quoted above might well be increased up

to 60%.

The conclusion here is, that by amplification of the d.c. input signal all problems can be solved. Assuming that one stage of d.c. amplification would give us a gain of 20, we now have instead of  $\pm 100\mu$ A a change of  $\pm 2$ mA which represents  $\pm 50\%$  of the initial relay current of 4mA. This means that 1 volt d.c. input can be measured within limits of accuracy of  $\pm 5\%$ . Obviously, with larger signals the situation would improve—as 50mV (representing 5% of 1 volt) remains constant (as far as accuracy is concerned) for every signal. For instance, when applying -10 V d.c. to the grid and "sliding back" the potentiometer until the armature moves again, the accuracy of measurement would be 10 V  $\pm 50$ mV = 10V  $\pm 0.5\%$ .

Circuit Stability and Accuracy.—Fig. 3 gives the final circuit. Before going into details it is impor-

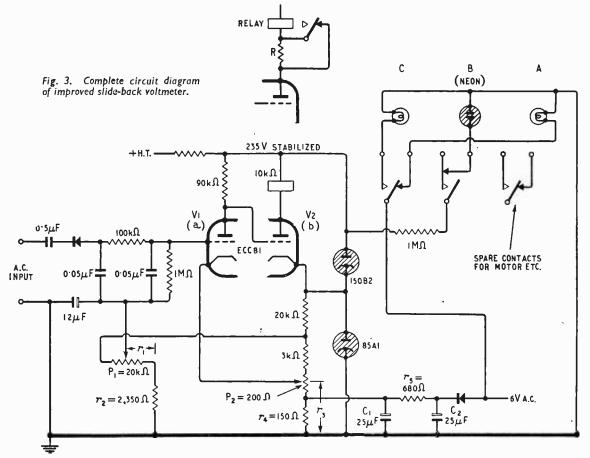
tant, to analyse additional factors having influence on the stability and accuracy of measurements.

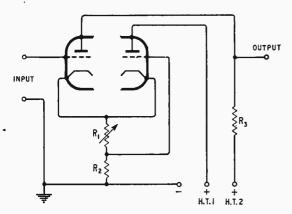
For reliable operation the current (given previously as 4mA) must remain constant within certain limits. Any drift from 4mA would involve additional error. Setting the limit for this error at, say,  $\pm 1\%$  (total allowed  $\pm 6\%$  of 1 V input), the permissible anode current drift would be 2/5 = 0.4mA.

Reducing drift of standing current is not a simple problem, as drift could result from several factors, as (a) variation of working voltage of stabilizer, (b) changing emission of both triodes, due to ageing, (c) fluctuation of emission (first triode particularly) due to heater voltage variations, (d) changing emission of each triode occurring very slowly during first 1-2

hours after switching on.

Let us analyse these factors. (a) Reference tubes types 85A1 and 150B2 were used, connected in series. 85A1 provides 85 volts, forming the negative part of the bias, V2; and also the positive and negative portions of the bias for V1 (developed across  $r_1$ ,  $r_2$  and  $r_3$  respectively). Maximum percentage fluctuation of working voltage in this valve is 0.2%, i.e., 170 mV, and it can be calculated from the BCC81 characteristics that this would affect anode current up to approximately 0.35 MA. On the other hand, every change of the stabilized 85V would affect simultaneously the grid bias of V1 which is of total value about -1.2V (negative value in cathode -2.2V (Continued on page 443)





Circuit for compensating long-term drift of

opposed by positive portion on  $r_1$ ,  $r_2$  which is 1V).

Corresponding fluctuation would be  $\frac{1.2}{85} \times 170 = 2.4$ 

mV, and this after amplification, say 20 times, would produce 48 mV to the grid V2 in opposite sense to the 170 mV. As a result, the grid of V2 will receive 170-48=122 mV and the current change would be 122

only 
$$0.35 \times \frac{122}{170} = 0.25 \text{ mA}.$$

We must remember here that all this is assuming no-signal conditions. With the presence of a signal, say -10V, after balancing relay to a current of 4 mA, the positive portion of V1 bias would be 10-1.2= 8.8V. This 8.8V could vary from stabilizer fluctua-

 $-=17.6\,\mathrm{mV}$ , and to the grid V2 tion by  $170 \times -$ 85

could be delivered as a total of  $-(17.6 \times 20) + 170 =$ -80 mV. In effect the current change would be only

80 ==0.16 mA. From this it is apparent that

working voltage fluctuations affect accuracy most when the smallest signal is being measured; with increasing signal level error is reduced until the balance condition between positive and negative biasing voltages in the grid circuits of V1 and V2 respectively is obtained.

Anode current fluctuations are here 0.25-0 mA and

well within the required limits 0.4 mA.

(b) Changing emission of triodes has an obvious effect on the anode current drift, but this occurs gradually and accuracy of measurement is not affected if, every time the instrument is used, the initial current conditions are checked and adjusted (potr.


P<sub>2</sub>). (c) Fluctuation of emission due to heater voltage variation has the largest effect on anode current drift. It was found that current changes proportionally to mains voltage at a rate of 1.5 mA per volt a.c. minimize this effect two alternative methods could be used: to stabilize heater voltage or to design compensating methods by applying additional bias varying proportionately to mains variations and with amplitude and phase properly chosen. To stabilize heater voltage, constant-voltage transformers could be employed or heaters connected in series with conventional barretters. Special transformers are rather expensive and barretters are not recommended on account of the excessive heat developed in a normalsized cabinet.

The compensating method was found very effective, simple and not expensive. A fraction of the negative portion of the bias of V1  $(r_4=150\Omega)$  is derived from the heater supply through a small rectifier. The output is so adjusted, that any change of heater voltage produces an additional bias voltage in the grid circuit of V1, entirely compensating any change of anode current in V2 due to varying emission. Rather large smoothing condensers C<sub>1</sub>, C<sub>2</sub> are chosen to make the time constant of the rectified output large, as variations of current due to mains fluctuation do not occur rapidly but with a certain delay. With proper adjustment of the ratio  $r_4/r_5$ , compensation can be made very accurate and mains voltage variations between 200-250V did not cause drift of more than  $\pm 2\%$  (of 4 mA).

(d) Slow drift of emission is of the order of 50μA in valve ECC81, consequently the anode voltage drift in the first section of the valve will be around 400 mV, which is equivalent to a drift of 15 mV in the input circuit, representing only 1.5% of minimum measured voltage (1V). Obviously the effect of (d) can be disregarded in our circuit. However, if any reader would like to reduce this drift to improve accuracy, the circuit of Fig. 4 could be employed. In this case the first section of the ECC81 (V1) has to be replaced by a double triode with identical characteristics and a value of  $R_2$  equal to  $1/g_2$  where  $g_2$  is the mutual conductance of the right-hand half.

Output Relay Circuit.—The output relay, giving indication of identical voltage (and current) conditions in the circuit, has to fulfil certain requirements regarding winding and type of contacts to be employed. Before measurement, the current should be checked, by adjusting P2, to set for the moment when the armature of the relay is on the point of Depending now on which direction the potentiometer is moved, some backlash effect will be experienced. This can be reduced by inserting a resistor R (Fig. 3) in series with the winding, R being short-circuited when the relay is "off" and opened while it is "on." In this way the actuating currents for pull and release are compensated. Another way to improve this action is to adjust the gap between armature and core.

The next problem concerns the indicator itself. Three indicating lights are employed. Lamp A signals when the relay is "off," B when the relay armature is in motion, and C when it is in the "on" position. Most important for our purposes is the neon indicator B, which produces only a flash of light. Indicators A and C (pilot bulbs) are helpful in determining the setting of the slide-back potentiometer P<sub>1</sub>. For example, let us assume that a certain measurement has to be taken. After switching on the instrument and allowing a few seconds for "warming up," one of the indicators A or C will be on; by adjusting P<sub>2</sub> a change-over from A to C (or *vice versa*) will be found, and P<sub>2</sub> must be left in a position close to this change-over, i.e., to the flash in B. After applying the unknown voltage to the input terminal, indicator C will be "on" and we have to turn  $P_1$  now in a clockwise direction until the change-over from C to A occurs (indicated by flash in B). A reading of the input voltage can then be taken from the calibrated scale of P1.



Improved slide-back voltmeter with scale calibrated in dB for use as an a.f. level indicator

Indicating System without Relay.—If the instrument is to be used only for measuring purposes and no further actuating action is necessary (such as switching heavy-duty mechanical contacts, etc.), it could be advantageous to dispense with the relay. This could be achieved by employing an additional double triode in a supplementary output circuit (Fig. 5 (a)). Here three neon indicators are used. Neon B is inserted between the two anodes of output triodes V3 and V4 and lights up only for given biasing conditions. This is a result of the fact that irrespectively of the signal d.c. voltage applied to the grids the biasing voltages of each section are opposed to each other for approximately 2 V (batteries  $b_1, b_2$ ).

While increasing signal voltage V<sub>s</sub> (positive), valve

V3, having the grid more positive, will start to conduct before V4 and a difference of potential will appear between the anodes of V3 and V4 lighting up the neon. Still further increasing the positive signal, this difference will reach a maximum and then decrease, as now valve V4 will start to conduct as well. Fig. 5 (b) shows how the d.c. voltage V depends on the positive signal on grid V for different biasing conditions. A bias difference of 2V gives optimum conditions when the neon is lit up quite firmly and discrimination of output signal amplitude is within ±2V. Neons A and C indicate voltages respectively higher and lower than the voltage setting of the slide-back potentiometer.

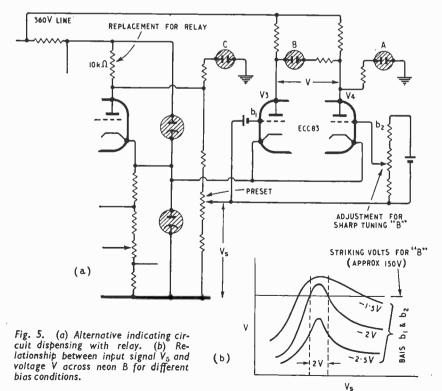
#### **Applications**

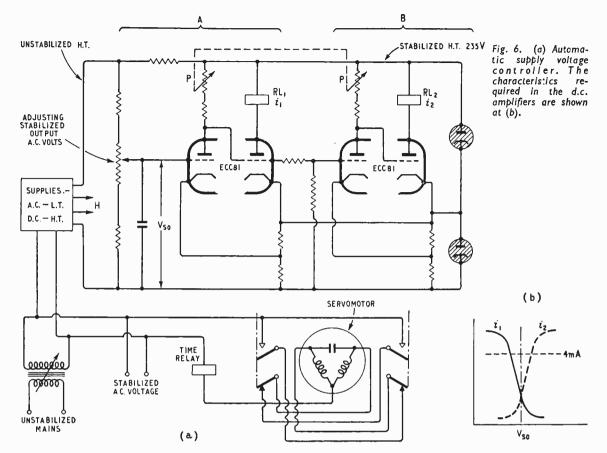
Level Indicator.—The most important use of the complete instrument is in replacing the conventional d.c. microammeter bridge rectifier employed in a sensitive valve voltmeter. The photograph shows a level indicator in which the potentiometer scale is calibrated in decibels as in this case the differences in certain a.f. levels had to be measured and registered.

For this purpose two addition "limit" pointers are employed. Several frequencies are played back from a tape recorder and their relative response should be within, say, 6 dB (±3 dB). When the reference frequency (1,000 c/s) is first reproduced, the s.b.v. control with all three pointers closed together is set to, say, 0 dB level and the latter is adjusted by the volume control in the tape recorder ("balance" neon on). Other frequencies might give different levels which have to be followed by turning the s.b.v. knob to keep the "balance" neon alight. While doing so, the right-hand loose pointer would

be setting limits for higher levels and the left would be doing so for lower. Finally, when all frequencies are played back these two limiting pointers, by indicating maximum and minimum of level, tell us if the response is within required limits (6 dB). Using an ordinary meter indicator, these readings must be memorized, but here maximum and minimum of levels are recorded. Accuracy of setting can be improved considerably bv replacing manual control by automatic setting. this case the potentiometer can be driven by a small reversible motor actuated from the relay described before, and the neon indicators in such a system would have only auxiliary importance.

Supply Voltage Controllers.—The basic circuit of an electronic supply voltage regulator is given in Fig. 6 (a) in which a very similar circuit to the s.b.v. is employed. Unit A has





a d.c. amplifier characteristic as shown in the full-line curve at (b) and unit B must have a similar characteristic but with reversed phase. Biasing conditions and anode voltages of the left-hand sections of the double triodes are so adjusted that for only one input voltage  $V_{so}$  are the anode currents in both relays low enough not to actuate the armatures. Every change of  $V_{so}$  outside limits  $\pm 1$  per cent will actuate

 $RL_1$  or  $RL_2$  and would switch on the reversible servomotor which rotates the control of the supplying "Variac" transformer. If the mains voltage rises ( $V_{80}$  would rise,  $RL_2$  actuate; curve  $i_2$ ) the servomotor will turn the "Variac" in the direction to reduce output voltage—and vice versa.

output voltage—and vice versa.

By setting the control P, different a.c. mains outputs can be obtained, ranging between 190 and 260 V.

### Selective Calling for Ground-to-Air Communication

A SELECTIVE calling device for use with long-range pilot-operated h.f. radio-telephone equipment now in use for air-to-ground communication has been developed by Motorola. Known as Secal, its purpose is to relieve the pilot of the need for maintaining a continuous radio watch.

Calling the aircraft is effected by a ground-station unit which applies coded audio tones of short duration to the transmitter. In the aircraft these tones are fed into the airborne Secal unit which responds only to the particular combination for which it is set up and then sets in operation a flashing light and chiming sound to attract the pilot's attention.

Some changes in existing ground-station procedure may be necessary as with Secal in use only Secal-equipped ground stations can call an aircraft direct and those not fitted may have either to make contact through a station so fitted or by previously arranged schedules.

As for technical details of the system, 12 different tones between 312.6 c/s and 922.2 c/s, with tolerances held at  $\pm 0.15\%$  are used. Each call consists of two tones transmitted simultaneously for one second with an interval of

0.2 sec followed by a further two tones for one second. Each Secal-fitted aircraft is allotted a permanent four-letter (equivalent to four tone) call.

The ground-station Secal equipment consists of a small control unit having four twelve-position switches each marked "A" to "M" (I being omitted) and on these the code letters of the aircraft to be called is set up by the ground controller.

A push button then initiates the call and a lamp is illuminated which is repeated on other control units at the ground station to warn other operators that the Secal equipment is in use on any particular channel. It is usual to provide as many Secal control units as there are radio channels likely to be used simultaneously at any one ground station.

It is stated in the May, 1956, issue of the I.A.L. News, the magazine of International Airadio from which this description is taken, that a Secal-equipped aircraft can often be contacted by a ground station much quicker than would otherwise be possible, for when signals are weak the call might be difficult to hear on a busy channel whereas the calling device will respond immediately.

## Wide-Band Linear R.F. Amplifier

Results of Tests to Check Performance of Amplifier and Filter

By B. F. DAVIES,\* A.M.I.E.E.

(Concluded from page 378 of the previous issue)

SUMMARY OF AMPLIFIER CHARACTERISTICS

Nominal Gain: 15 dB

Frequency Coverage: 150 kc/s to to 25 Mc/s. Band-stop Filters: 400-535 kc/s: 1.6-3.8 Mc/s.

Inlet:  $75\Omega$  coaxial.

Outlets:  $4 \times 75\Omega$  coaxial.

Cross-modulation Limit: 0.35 V 1st I.M. Criterion: 50 mV

2nd I.M. Criterion:

Input

Linearity of a high order is necessary in an amplifier covering all broadcast bands, if inter- and cross-modulation products This article gives the results of are to be kept down. measurements on an amplifier (described in the previous issue) which was designed as part of a ship's communal aerial system. The filter used to suppress currents induced by the ship's transmitter must also meet a stringent specification

EASURED between 75-Ω impedances, the actual gain of the amplifier from input to any output was 14.6 dB, while the frequency response, which includes that of the filter, was as given in Fig. 9. Without the anode corrector coils in circuit, the 25-Mc/s response would have been some 6 dB down.

To make measurements utilizing two signals, the test circuit of Fig. 10 was set up. It was found necessary to have the isolating resistances in each signal-generator output in order to minimize re-action between the generators. Tests were com-menced by first checking that, with the amplifier omitted and the generators delivering levels greater than that required for actual measurements, no unwanted inter- or cross-modulation effects could be detected on the receiver. The amplifier was then inserted, together with an attenuator to bring the voltage at the receiver back to the same level, and the measurement carried out.

The basis of the cross-modulation (X.M.) test was to find the level of a 30% modulated signal at the input that would produce modulation, 20 dB down (3% modulation level), on a small unmodulated carrier. A reference signal of 5 µV at 1.4 Mc/s, 30% modulated, was applied to the input (the necessary allowance being made in all cases for the input test circuit loss), the receiver was tuned in and a reference output noted. The modulation was then switched off and the carrier increased to 50 µV (+20 dB). The level of the other generator, 30% modulated, was then increased until the same reference output was read on the receiver output meter. The large interfering signal was, of course, kept off 1.4 Mc/s. From the results quoted, an input signal of 0.35 V could be handled. This means that if a filter is used which has an attenuation of 40 dB, the aerial input volts within the M.F. and I.F. bands could be as high as 35 volts.

At high frequencies the maximum input leve

falls about 3 dB but at 20 to 25 Mc/s high voltages on the aerial are likely to be a rare occurrence and, from available statistics, do not exceed 5 V when the ship's transmitter is working in the 22-Mc/s band. Should an H.F. band filter be used in the installation, the attenuation requirements would therefore not be so stringent as for the filters for the M.F. and I.F. bands. It should be remembered, however, that in the short-wave broadcast bands H.F. transmissions are made by other ships which will induce voltages into the aerial which will pass unattenuated to the amplifier input. The H.F. band filtering unit could not be relied upon to rectify this, as in practice it would only be switched into the aerial circuit by the radio operator during his own H.F. transmissions. The main reason for keeping the H.F. band filter out of circuit as often as possible is to avoid attenuation of some broadcasting bands, which conflict with the communication bands and also to avoid introducing a general insertion loss into the aerial circuit, which would be the case if several conventional-type filters were permanently Nevertheless, induced voltages greater than 0.35 V, caused by such transmissions from neighbouring ships, are extremely unlikely and immunity from cross modulation on all carriers can largely be guaranteed.

#### Test Requirements

When we come to testing for both forms of intermodulation, we must first consider how the test results will be interpreted. The 1st I.M. has been shown to be proportional to the product of the two carrier strengths, pq. As the same result could be obtained with carriers of equal strength (p=q) or with one very strong carrier  $(p \gg q)$ , it is evident that the total input voltage applied to the amplifier (p+q) will not be indicative of the signal-handling capabilities where intermodulation is concerned. Fig. 11 shows how for a constant pq (neither carrier being considered modulated) the total voltage, as

<sup>\*</sup> Formerly with the Marconi International Marine Communication Company Limited.

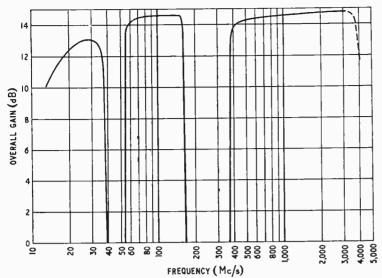


Fig. 9. Measured response of amplifier and filter.

would be measured on a peak reading r.f. voltmeter, varies with p. To establish a criterion, we can use  $\sqrt{pq}$ , which for two equal carriers will be equal to the level of each individual carrier. If, now, the tests are carried out by injecting the two signals simultaneously at the same level, we need only quote the signal level of either carrier entering the amplifier to ascertain the I.M. handling capabilities. With two equal carriers (p=q) for a given I.M. criterion voltage, the input level will be twice the

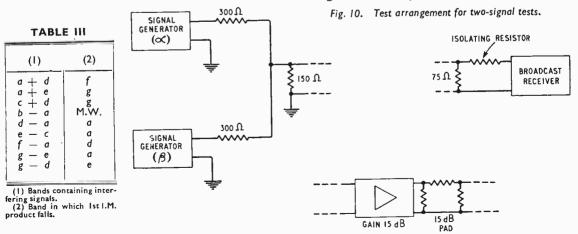
TABLE II

	S.W. E	roadcas	ting Bands	
49 m 41 m 31 m 25 m 19 m 16 m	5.95 7.15 9.50 11.70 15.10 17.70 21.45		6.20 Mc/s 7.30 ,, 9.775 ,, 11.975 ,, 15.45 ,, 17.90 ,, 21.75 ,,	a b c d e f

criterion voltage. With only one carrier of high level (p), the total voltage level that can be accepted by the amplifier can, to a good approximation, exceed the criterion figure by the amount that the next highest carrier (q) is below the criterion figure.

The tests were based on ascertaining the I.M. criterion level at which the intermodulation product at (\alpha +  $\beta$ ) or  $(\alpha - \beta)$  was equal to a carrier level of  $5\mu V$ , a level which for entertainment purposes on a broadcast receiver would be considered an insignificant signal. It should be remembered that the noise field in the close vicinity of a ship, due to electrical machinery, is if possible kept down to  $5\mu V/metre$  which demands signal strengths of 50 µV/ metre to obtain signal to noise ratios of 20 dB. On test a 5µV signal from one signal generator at 1.4 Mc/s, 30% modulated, was injected into the amplifier and the receiver set to

a given reference output. The two generators, one of which was modulated 30%, were then set to 0.65 Mc/s and 0.75 Mc/s so that  $(\alpha + \beta)$  would correspond to 1.4 Mc/s and the levels increased simultaneously until the same reference output was obtained again. The push-pull balance control in this instance is used to obtain optimum results as it is capable of minimizing the 2nd harmonic distortion. Figures obtained for the I.M. criterion ranged from 50mV to 100mV according to the valves used. At 20 Mc/s and above, the results deteriorate due to the reduction in the linearization factor. For  $(\alpha - \beta) = 1.4$  Mc/s where  $\beta = 22$  Mc/s and  $\alpha = 23.4$  Mc/s, the criterion figure was 25 mV. The question arises as to what happens when, say, a is at 22 Mc/s and β at 13 Mc/s, and the I.M. product is at 9 Mc/s. A series of tests have shown that, providing one of the carriers in question is at a sufficiently high frequency for the linearization factor to suffer, the I.M. criterion figure will be affected. Tables II and III show that 1st I.M. products, derived from frequencies in the common s.w. broadcast bands, can in some cases fall within the same s.w. bands. The greatest liability to I.M. from such causes



WIRELESS WORLD, SEPTEMBEE 1956

arises when there is a strong signal in the 13-metre band. Such interference from s.w. broadcasting bands is by no means the only interference due to 1st I.M. that could exist, there being many high-powered transmissions on communication frequencies, but such a consideration does serve to illustrate the possibilities of interference.

#### Second-order Intermodulation

When we come to the question of the 2nd order I.M., we must remember that the intermodulation term is proportional to  $p^2q$  or  $pq^2$ . Fig 12 shows how the total input level (p+q) will vary as p is varied for a constant value of the product term. It will be seen that for the I.M. terms  $(2\alpha + \beta)$  and  $(2\alpha - \beta)$ , where  $k = p^2q$ , the signal handling capacity (p + q) rises more steeply below a certain minimum value: for  $(2\beta + \alpha)$  and  $(2\beta - \alpha)$  when  $k = pq^2$ , the rise below the minimum value is less. The converse case will apply for variations of q. Now in the 1st I.M. tests the criterion level corresponded to the minimum value of (p + q), but in this case we can see from the graph that if we have p = q, it does not give a minimum for either sum of the 2nd I.M. terms. Actually, taking  $p^2q$  or  $pq^2 =$ 1, the two minima shown, for p = 0.63 or 1.26, give (p+q) = 1.89, while if p = 1, (p+q) = 2; a

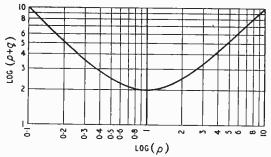


Fig. 11. Variation, for a given 1st 1.M. product, of total peak input voltage (p+q) with p for the condition pq=1.

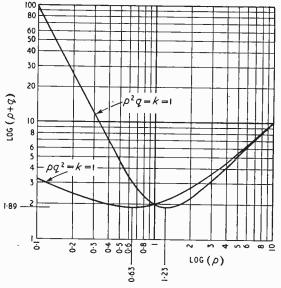


Fig. 12. Total input level for a given 2nd I.M. product.

difference of only 6%. We can, therefore, adopt the same method of expressing a 2nd I.M. criterion value for the input handling capacity as we used before with very little error, namely applying p and q of the same amplitude during test.

The other point that has to be considered is that if the 30% modulation is applied to the p carrier, for I.M. terms proportional to  $p^2q$ , we will have twice the modulation detected by the receiver on the I.M. carrier compared with having 30% modulation on the q carrier. By taking the worst possibility, we must ensure that the carrier representing  $p^2$  or  $q^2$  on test, is the one that is modulated.

The 2nd I.M. criterion level was found to be 50 mV, falling off only slightly above 20 Mc/s. Throughout the test, the reference frequency of 1.4 Mc/s was used for convenience, but there is no reason why other frequencies cannot be used, when similar results would again be obtained.

A point worthy of note is that 2nd I.M. products derived from  $(2\alpha - \beta)$  can be important if  $\alpha$  and  $\beta$  are close together, as would be the case of two signals in the same s.w. broadcast band. The  $(2\alpha - \beta)$  product would then probably fall within the same band. This also applies to the M.W. band and in Table IV a few cases in the European area are shown where two signals could interfere with a third. On the practical side, the case of two 50 mV signals is hardly worth considering, since it is likely to arise only in some districts lying inland between transmitters.

Another interesting point concerning inter-modulation arises when one high-level input signal is present which is just at the cross-modulation level. From the final amplifier characteristics it is evident that the cross-modulation limit is 17 dB and 23 dB above the 1st and 2nd I.M. criterion limits respectively. Now, for the 1st I.M. case, if  $\sqrt{pq} = 50$  mV and p is + 17 dB on 50 mV, then q is -17 dB on 50 mV, or 7.1 mV, and with no other signals above this figure no 1st I.M. would be present. In practice, a few signals, especially when near port, may exceed this figure. For the 2nd I.M. case, we will have two figures, using the criterion level of 25 mV for the

TABLE IV 2nd I.M. PRODUCTS IN THE M.W. BROADCAST BAND

Interferin	Station Experiencing Interference		
(kc/s)	(kc/s)	(kc/s)	
1376 Lille	1439 Luxem- bourg	1313 Stavanger	
II5I B . B . C . Stagshaw	1088 B . B . C . Droitwich	1214 B.B.C. Brookman's Park	
1007 Hilversum	926 Brussels	1088 B . B . C . Droitwich	
908 B.B.C. Brook- man's Park	1070 Paris	746 Hilversum	
908 B.B.C. Brook- man's Park	692 B.B.C. Moorside Edge	1124 Brussels	
863 Paris	620 Brussels	1124 Brussels	
746 Hilversum	620 Brussels	872 A . F . N . W. Germany	

level of the smaller signal. When the input signal of 0.35 V corresponds to  $p^2$ , the small signal q must be - 34dB on 25 mV, or 0.5 mV, but when the small signal corresponds to  $q^2$  it need only be -8.5 dB on 25 mV or 9.4mV, to prevent 2nd I.M. occurring under these conditions.

#### Conclusion

The main requirement of an aerial amplifier and its associated distribution network is that it should operate with the minimum of attention and to all

intents and purposes should be as reliable as the proverbial "piece of wire." Freedom from crossmodulation not only minimizes interference but ensures that secrecy is maintained in the transmission of messages from the ship. No aerial distribution system can be considered satisfactory if passengers' radio telephone calls are to be heard on every station on the cabin receivers!

The wide-band amplifier that has been developed has necessarily been a compromise, but experience has already indicated that it is meeting all require-

## **TRANSISTORS**

O obtain, as it were, a transfer ticket from valves to transistors one must get to know something about their differences. The currents in valves are made of electrons emitted from a heated cathode and are controlled in a clear space made of vacuum. In transistors, the counterpart of the vacuum is a crystal of germanium or silicon, which is certainly not a clear space but a sort of latticework of atoms joined together by co-valent bonds.\* However, there is any amount of room throughout this latticework for currents to flow, just as there is in solid metal. But ideally there are no currents, because all the electrons are busy holding the crystal structure together. Free electrons can be introduced into the crystal by mixing with it a very small proportion of an element such as antimony that has one electron per atom too many to employ in the structure. These loose electrons make the crystal conduct; but because the "impurity" atoms are comparatively few the free electrons are far less numerous than in a metal and so the material (called *n*-type because the free electrons are negative charges) is only a semi-conductor. However, the resistance of the pieces that are commonly used is quite small because they are short and fat.

If on the other hand the crystal contains an impurity element such as indium, with one electron per atom too few, the shortage of an electron constitutes a "hole," which appears to move from place to place by successively borrowing electrons from other atoms. Because a hole is equivalent to a positive charge, material with holes is called p-type.

Crystal rectifiers and transistors—or at least those classified as junction types—are made up of

pieces of crystal divided into n and p regions. We saw last month how it is that a simple p-njunction works as a rectifier. If you were new to it you may have found the explanation rather complicated even though in fact it was simplified by leaving out some of the details. If so, you may be glad of a still simpler way of looking at it. Fig. 1(a) shows how current can consist either of negative charges flowing from - to + or positive charges from + to -. Or, of course, both at once. When a thermionic diode is connected as at (b), current can flow because AN INTRODUCTION FOR BEGINNERS

#### BY "CATHODE RAY"

the heated cathode is an emitter of electrons, which are negative charges. But when connected as at (c) there is no current, because the anode does not emit electrons; neither does the cathode emit positive charges. But in a p-n junction connected p to + (d) current flows because the n region is an emitter of electrons and the p region an emitter of holes, which are positive charges. When reversed (e) both regions emit the wrong charges, so there is no

One of the complications, which we did go into in some detail, is intrinsic conduction. The crystalline elements germanium and silicon in which p and n regions can be formed by impurities are also liable to have their own atoms broken up by heat or light into hole and electron pairs. Since their own atoms predominate in both p and n regions, these hole and electron pairs are formed regardless of p and ndistinctions, and so there is two-way current through the material regardless of polarity. This effect, as regards a p-n rectifier, can be represented as a conductor shunted across it, which is generally a nuisance. Light can easily be excluded by an opaque covering, but unfortunately the amount of heat at ordinary temperatures is sufficient to give germanium an appreciable amount of intrinsic conductivity, and at the sort of temperature one can easily get in electronic equipment it is enough to reduce the efficiency very seriously. This is the reduce the efficiency very seriously. chief snag about germanium devices, and the reason why research departments are pressing on with silicon, which can go to a considerably higher

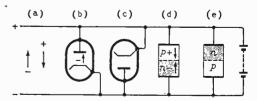


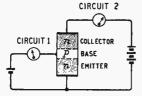
Fig. 1. Current can flow as electrons to positive and/or "holes" to negative (a). In a thermionic valve the cathode emits electrons, so current can flow if it is negative (b) but not if it is positive (c). A p-n junction emits both electrons and holes simultaneously and current can flow if it is connected as at (d) but not if as at (e).

<sup>\*</sup> For the information of newcomers to whom these bonds are less familiar than the premium kind, see the last two instalments, on "Semi-Conductors."



Fig. 2. Because one junction is bound to be in reverse, a double junction cannot pass much current either way. .

Fig. 3. But if electrons are brought into the p region thus. they are readily attracted further by a positive botential.



temperature before its intrinsic conductivity becomes comparable with its impurity conductivity. (Silicon, however, has its own particular snags.)

Those were the main findings of the last two months, leading to crystal rectification. Germanium and silicon rectifiers are still making tremendous progress for both signals and power. And not only up our particular street; the future policy of British Railways has been based largely on the extremely high efficiency of crystal rectifiers.

But transistors are our concern, so let us go right on to triple combinations of p and n materials, or double junctions if you prefer. There are two varieties, corresponding to the two varieties of sandwich chocolate provided by a well-known makermilk-plain-milk or plain-milk-plain. They arethe semi-conductor junctions, I mean; not the chocolate—designated n-p-n and p-n-p. The chocolate analogy is quite a good one, for it too is a single slab containing three regions of essentially the same material but differing in the proportions of ingredients. The differences in the germanium are however too small to detect by chemical analysis, let alone visual inspection. So one must take the maker's word for it, or investigate electrically. Most if not all of the junction transistors obtainable in this country are p-n-p type, but except for a reversal of sign the n-p-n type is the same in principle and rather easier to compare with a triode valve.

If an e.m.f. is applied from end to end, as in Fig. 2, the circuit consists of two rectifiers in series opposition, and it is obvious that except for the (normally small) "leakage" current due to intrinsic conduction no current can flow whatever the polarity of the e.m.f. A quick glance back at Fig. 1 tells us that when connected as shown nearly the whole of the total potential difference between the ends occurs across the boundary between the upper n region and the p, for those two regions make a rectifier in reverse and therefore a very high resistance, whereas the p and lower n are a forward rectifier, with a very low resistance.

So far the utility of the arrangement is not conspicuous. The next step (Fig. 3) is to give the p layer a small positive bias. This biases the lower rectifier in the forward direction and allows current to flow in circuit 1. That is precisely what one would expect, but what would hardly have been expected is that (A) the amount of current is much less than if only that circuit had been present, and (B) a relatively large current flows in circuit 2.

The resemblance between this n-p-n junction transistor and a triode valve now begins to appear. The chief difference is that the transistor is basically a current amplifier rather than a voltage amplifier. The upper n region is analogous to a triode's anode; the lower n region to the cathode; and the p region to the grid-controlled space in between. But they are not called by these names. Instead of the anode there is the collector; and instead of the cathode, the emitter. Both these names would be quite appropriate in a triode. But the middle electrode in the transistor is called the base, which seems curiously inappropriate. The reason for it, which will appear later, is historical rather than functional.

Before going on to consider the behaviour of this type of transistor in more detail, you are entitled to expect some explanation for the surprising outcome of the Fig. 3 experiment. How is it that current can flow freely the "wrong" way through the upper rectifier? The answer to this question comes if we recall why it is that current doesn't normally flow this way through a p-n junction. It is because the only free current carriers present in substantial quantities in a p region are holes, which are repelled rather than attracted by a positive potential on the n region—the collector in this case. But the emitter, which is purposely made a high-impurity n region, has vast numbers of free electrons, and when the base is made positive they swarm across the frontier into it. In other words, the emitter emits electrons into an electron vacuum. There, they naturally respond to the attraction of the positive collector, much as electrons emitted into the vacuum of a valve by the cathode go to the anode.

#### Transistor Characteristics

If the grid of a valve were made positive like the base in this transistor, some of the electrons would be attracted to it, causing grid current. And so it is in the transistor. But the proportion that does so is relatively small because the base is made very thin -only one or two thousandths of an inch, or even less. In a transistor there is a third alternative for the electrons: they can combine with the holes in the base and so disappear. But because of the thinness of the base, and also because the number of holes in it is further restricted by making it of lowimpurity material, the proportion lost in this way is very small.

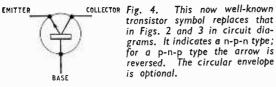
The voltage amplification in a valve is related to the amplification factor  $\mu$ , which is the change of anode voltage caused in a constant-current anode circuit by one volt change of grid potential. In a transistor the ratio of change of collector current (at constant voltage) to the change of base current causing it is denoted by  $\alpha_{cb}$  or  $\alpha'$ , and may be anything from 10 to 100 or more according to type.

For an explanation of the p-n-p transistor, the same treatise will do again if "negative" and "positive" are interchanged, and also "holes" and "elec-

There is no corresponding inverted kind of valve, with a hole-emitter as the anode, so in push-pull circuits it is necessary to use phase-reversing transformers or other devices at input and output. This is not necessary with transistors if matchedcharacteristic n-p-n and p-n-p types are available. The fact that transistors of either polarity can be produced is a unique feature which could come in very useful.

Although the picture of an n-p-n junction transistor

(Continued on page 451)



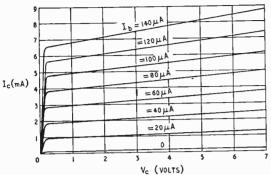


Fig. 5. Collector characteristic curves for n-p-n junction transistor in earthed-emitter arrangement, with base current as parameter.

in Figs. 2 and 3 could be used for circuit diagrams generally, in fact it is not. A great many different symbols have been suggested—as regular Wireless World readers must have noticed—but the only one that is generally used is shown in Fig. 4. The direction of the arrow head marking the emitter indicates the direction of current flow (which according to convention is opposite to the direction of electron flow) so Fig. 4 represents a n-p-n transistor. With the arrow reversed it would signify p-n-p.

Of the various valve characteristic curves that can be drawn, the most generally useful are those relating anode current to anode voltage for various values of grid voltage. The corresponding transistor curves are those relating collector current to collector voltage for various values of base current. Fig. 5 shows a typical set of these for a n-p-n transistor, which is easier to compare with a valve than a p-n-p transistor because the polarities are the same; but to tell the truth the curves actually belong to a Mullard

OC71 which is a p-n-p type, and have been adapted simply by reversing the signs.

The most immediately obvious feature about the curves is that they are "pentode type." The rapid rise from zero, followed by an almost horizontal main run indicating high output resistance, is typical. But when one examines them more closely, the differences are no less striking than the superficial resemblance. Perhaps the biggest surprise is the voltage scale. Whereas a pentode may still be straightening out at 100 anode volts, the transistor is right on the job at 0.2 V! So efficient working is possible with only a single dry cell (1.4 V) as "h.t." A therm-

starts to do any work, whereas a transistor can give back in useful work a substantial proportion of a power supply totalling a fraction of a milliwatt.

Next, the linearity of the curves compares favourably with that of pentodes, and the evenness of their spacing right down to cut-off compares more than favourably with the tendency of pentode curves to close up steadily as the grid bias is increased. The transistor linearity is admittedly somewhat marred by the tendency for the slopes of the lines to vary, so that a load line drawn athwart them cuts them at unequal intervals, but it still looks better than a pentode. While the voltage scale is so much smaller, the output current scale is not unlike that for low-power pentodes, so the near-flatness of the lines doesn't mean such a high output resistance as for pentodes. The resistar ce represented by the steep rise is phenomenally small—of the order of 20  $\Omega$ .

Lastly, instead of the control being exercised by grid voltages from zero downwards it is by base currents from zero upwards. The idea of current input takes a little getting used to, but the fact that the zero-bias line more or less coincides with cut-off is rather convenient. The input impedance—as one would expect, seeing that it is a forward rectifier—is very non-linear, and, since input current control is as linear as Fig. 5 shows, it follows that input voltage control would be non-linear.

#### High-Frequency Effect

As we all know, the performance of a valve falls off at very high frequencies, for several reasons. One is that the interelectrode capacitances form a lowimpedance shunt across the couplings. Another is that the time taken by the electrons to cross the space inside the valve is not negligible in comparison with a signal cycle, and the phase shift so introduced causes loss. Both these effects have their counter-Although the boundary area parts in transistors. between base and collector in the low-power junction transistors now available is smaller than the electrode areas in valves, the thickness is less still, so the capacitance is usually somewhat greater. although the distance across the base is very small, the speed of the electrons is far slower than in a valve, and holes are slower still. Junction transistors, in

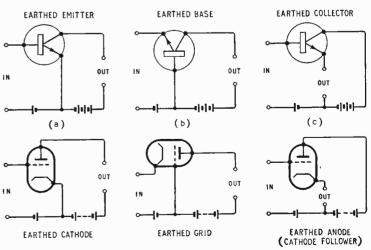


Fig. 6. The three basic transistor arrangements, with their valve analogues.

ionic valve begins by needing at the

very least 35 mW to heat the cathode

(even in the latest and most econo-

mical sub-miniature types) before it

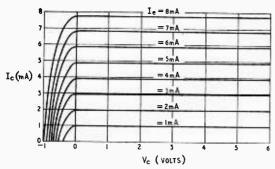


Fig. 7. Collector characteristic curves for same transistor as Fig. 5 in earthed-base arrangement, with emitter current as parameter.



Fig. 8. Construction of point-contact transistor, which is obviously the basis for the standard circuit-diagram symbol for a transistor, Fig. 4.

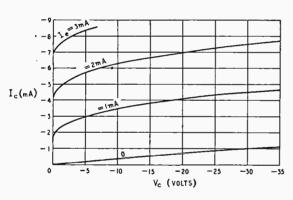
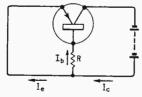


Fig. 9. Collector characteristic curves of point-contact transistor, corresponding to those of Fig. 7 for junction type.

Fig. 10. The use of a base resistor in a point transistor circuit is liable to cause trouble unless precautions are taken to limit collector current.



fact, are for the most part pretty poor at even moderately high frequencies, and at present are used almost entirely for audio.

Although the usual method of using valves is from grid to anode, with cathode common to both and more or less earthed, there are two other schemes: earthed grid, and earthed anode (usually known as cathode follower). Similarly, there are two transistor schemes besides the earthed-emitter one already suggested by Figs. 3 and 5; they are of course the earthed base and earthed collector (Fig. 6). The valve analogy runs through them all. For instance, the earthed-collector transistor has (like the cathode follower) the highest input resistance and lowest output resistance of the three, and its voltage gain is just short of 1. And the earthed-base (like the earthed-grid valve) has a very low input resistance, and—

though for rather different reasons—is suitable for amplifying at higher frequencies than the earthed emitter or cathode. Its performance is also rather less dependent on the somewhat wide variations of characteristics for which unfortunately transistors are noted.

For comparison with Fig. 5, Fig. 7 shows the output characteristics of the same transistor with emitter input (i.e., earthed base). Note the really high output resistance; the collector current is almost entirely unaffected by collector voltage from zero upwards, and a small negative voltage is needed to stop it. Then there is the comparatively high emitter current needed to control the output current; this means a low input resistance. The change of I caused by each milliamp change in I, is in fact rather less than 1 mA, and the ratio of the two (which is the current amplification of this transistor arrangement) has been given the symbol α. It is easy to find the relationship between  $\alpha'$  and  $\alpha$  from the fact that  $I_e = I_c + I_b$ . Let a small change in any of the currents be denoted by small i. Then

$$\begin{array}{l}
\alpha = \frac{i_c}{i_e} \\
= \frac{i_c}{i_c + i_b} \\
= \frac{i_c/i_b}{i_c/i_b + i_b/i_b} \\
= \frac{\alpha'}{\alpha' + 1}
\end{array}$$

This fractional current amplification looks as if it would strongly discourage use of earthed-base transistors, unless one remembers that the input resistance of this arrangement (being a forward-biased rectifier) is only a few ohms whereas Fig. 7 shows that the output resistance is vast—actually it is of the order of a megohm. So the voltage amplification—and hence the power gain—can be quite large, though not so large as with the earthed-emitter arrangement. But at high frequencies it may well overtake it.

You may be thinking there is something fishy about beginning with a quantity  $\alpha'$  and then discovering  $\alpha$ . And you would be right. Because people first started using valves in earthed-cathode circuits, they didn't have to start using transistors in earthed-emitter circuits. As it happened, for a reason that will become clearer in a moment or two, they started with earthed-base, invented  $\alpha$ , then discovered that transistors could be used with earthed emitters, and hence the need for another amplification symbol, which became  $\alpha'$ .

Another fishy feature (in my order of presentation) is the circuit symbol, Fig. 4, which by no stretch of imagination resembles a junction transistor. That, of course, is because the original transistor was not a junction transistor but a thing that really did (and still does) resemble Fig. 4—the point-contact transistor. It is simply a small block of germanium, usually n type, with two fine wire points pressing on it a few thousandths of an inch apart. I have introduced transistors out of historical order for the reason that, whereas a plausible explanation of how the junction type works is available, even the latest expositions of the point-contact type seem to me to be elaborate ways of saying that how it works is unknown.

However a few things can be said. A pointcontact transistor has to be "formed" by passing pulses of current through the contacts. It seems that this converts the n-type material around the points into p-type (Fig. 8), which is in accordance with the fact that the thing has the polarity of a p-n-p transistor. One can understand the need for the points to be very close together-about the same distance as the thickness of the base in a junction type, and for the same reason. And one would expect the "interelectrode capacitance" to be much less than in the junction type with its relatively large area of contact. This is indeed so, and at least partly accounts for the higher frequencies at which point transistors can work. The fact that electric field intensity close to a sharp point is much larger than around flat or gently curved electrodes (which is why sharp points are avoided in high-tension apparatus, except for discharge purposes) accounts for the lower back voltage at which a point-contact rectifier breaks The small contact area would also suggest a relatively low-power-handling capacity.

But none of these things might instantly lead one to predict that point transistors are far more noisy than junction transistors (which in their turn are somewhat more noisy than valves). Or—even more important—that their  $\alpha$  should, unlike that of the junction types, be greater than 1. Yet such is the fact. And not merely just greater than 1; a typical figure is 2.5. Fig. 9 shows some earthed-base characteristic curves, which should be compared with Fig. 7. First, one notices their curvature and their less perfectly even spacing. And then the higher scale of collector voltage. And perhaps last of all the fact that each milliamp change in emitter current increases the collector current by two or three

milliamps.

Much has been written by the scientists to explain this. But so far the only conclusion the observer

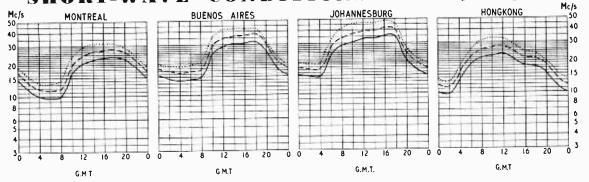
this. But so far the only conclusion the observer on the side lines is able to draw with any large amount of confidence is that the p-n-p description just given is an over-simplification. Some authorities, for instance, show several layers around the point.

And much is said about "trapping" and other effects I have spared you. Pending the results of further research we may just have to accept the >1 value of  $\alpha$  as a fact.

It is an exceptionally important fact to remember, because it means that unless one uses a point transistor very carefully it may go into saturation or oscillation and destroy itself by excessive current quic' er than one can think. It would be very unwise, for example, to make the connections to collector and emitter prior to that for the base (as in Fig. 2). Any current flowing through the e-b contact would (as Fig. 9 shows) cause a greater current to flow through the b-c contact, but that increased current would flow also through the e-b contact, which would increase the current still more . . . and so on until something went bust. Even a circuit based on the innocent-looking Fig. 10 is not safe. Here, following valve practice, R is being used as a substitute for the emitter bias battery in Fig. 6(b). Fig. 9 shows that the directions of the currents will be as indicated by the arrows in Fig. 10, and I, through R will bias the emitter positive, which is correct for a transistor with p-n-p polarity. But, whereas a cathode resistor in a valve causes negative feedback which tends to stabilize things, a base resistor in a point transistor causes positive feedback and possibly instability, as can be seen by considering Fig. 10 with the aid of Fig. 9 to show what happens when current is increased, say from zero on switching on. Remember that quite a small increase in emitter voltage causes a substantial increase in emitter current, for it is a forward-biased rectifier.

At the present time point-contact transistors are needed in spite of their disadvantages, because their high  $\alpha$  is convenient for trigger circuits in computers, etc., and because available junction types are more or less ineffective at the higher radio frequencies. The high-frequency shortcomings having been already largely overcome in the laboratory, it is presumably only a matter of time for junction transistors to displace the point type almost if not entirely.

#### SHORT-WAVE CONDITIONS Predictions for September



THE full-line curves given here indicate the highest frequencies likely to be usable at any time of the day or night for reliable communications over four long-distance paths from this country during September.

Broken-line curves give the highest frequencies that will sustain a partial service throughout the same period.

...... FREQUENCY BELOW WHICH COMMUNICATION SHOULD BE POSSIBLE FOR 25% OF THE TOTAL TIME

- - PREDICTED AVERAGE MAXIMUM USABLE FREQUENCY

FREQUENCY BELOW WHICH COMMUNICATION SHOULD
BE POSSIBLE ON ALL UNDISTURBED DAYS

## More Lines or Colour?

Though it is generally believed that the next major step in television will be to add colour, the alternative of higher definition has had some support. In this article a studio producer gives his views

#### By IAN ATKINS\*

GOLOUR will not wait. When it is ready we shall get it, but that will not be until it is possible to make a good, stable receiver at a moderate cost. In my view, given the receiver, colour will be with us whether we like it or not. The alternatives we may expect surely are colour on 405 lines or colour with a higher standard of definition. "More lines or colour?" is an academic question. I shall give it a most unacademic answer.

From the purely selfish and personal point of view of the studio producer the key to the answer lies in another question. What do we want to present on the television screen? Television can now do some things well and others less well. Do we want to do even better the things we now do well? Or do we want as it were to balance things up and improve in the respects in which we are now lacking?

This "intimate, domestic medium," excels at present in the realistic. Actualities, outside broadcasts, travel programmes and other similar features are well served by the present standards of definition. The great popularity of the dramatized documentary programme is further proof of the success of realism on the television screen.

Writing in Wireless World for May, 1956, Dr.

D. A. Bell said:

"The great advantage of the higher definition is that large-scale effects can be presented with adequate detail—e.g., a display of massed folk dancing—and solo artists are normally presented as three-quarter-length or full-length portraits, not head and shoulders only. It liberates television from the state of being a specialized art having limited effects at its disposal in order to represent some form of entertainment and makes it as free as the black and white film to reproduce visual entertainments where so desired, or use more natural "shots" if the moving picture is regarded as an artistic work." (Dr. Bell's italics.)

Dr. Bell is saying that higher definition will, above all, improve television's ability to report; he adds, by way of afterthought, that "if the moving picture is regarded as an artistic work" there will be some advantage in this direction also. This "liberation" is pretty cold comfort to the studio producer who sees television's task as in part to report, to reproduce and, equally important, in part to move towards establishing itself as an art form—in fact, to represent. The cinema is most memorable when, for all the freedom of its higher definition, it most un-

compromisingly demonstrates that it is a specialized art. The picture is not, I am sure, as depressing as Dr. Bell paints it. Higher definition would provide advantages to the creative worker in television—not because he could eliminate the close-up, eschew all the potentialities of the camera to select and emphasize, show all his characters in threequarter or full-length figure and turn the viewer's screen into a miniature proscenium arch, but because the effects at the disposal of his specialized art would be less limited. He could work in general with his cameras a little farther away from the scene. In particular, he would not be in the present predicament of fearing that, if a character's hands are on the screen, his head may be too small for subtle facial expression to be seen clearly in the average home. He could also view the steady increase in the size of viewers' screens with equanimity.

But, and a very big "but," given reasonable definition picture "quality" is what really matters. I must not try to become technical, but is not this "quality" a matter of tonal gradation, a function of noise, contrast range, gamma and so on? These are factors not inherent in the standards of definition of a system. A picture with the whites crushed and spurious modelling apparent on the faces must be just as horrible on 819 lines as on 405.

Higher definition will enable me to show a room on the screen more clearly, but will it help me to create more successfully that room's "atmosphere"? I think not. To capture that atmosphere must we view in a new "dimension"? Is colour that dimension?

#### Monochrome Limitations

Television programmes cover a vastly wider range of type and style than the commercial cinema in its monochrome period. If the successes of the film documentary and avant-garde groups are added this disparity is perhaps not so great, but what is significant is that the areas in which television is, and black-and-white films were, less successful show a marked degree of identity. No really satisfactory way of presenting the dance on the black-and-white screen has been evolved; realism succeeds, the unrealistic, the stylized is a much more chancy business; the black and white screen can be made to glitter, but it does not often glow.

It is in this realm of the un-realistic that I believe colour will open up vast new possibilities. Fussy detail and overcrowded background will give place to simplicity, but a warm and satisfying simplicity; neither cold grey emptiness nor hard black void.

Of course, we shall make mistakes with colour. We shall at first think of it for its own sake and not as a means to an end. People will say, as they say about any new technical advance in any medium that colour has "put television back twenty years." But we shall hope to make these mistakes during an experimental period. Where we shall be lucky is in the fact that, for obvious reasons, the introduction of full-scale colour programmes will be a gradual process. We shall be able to present in colour those programmes which manifestly gain from it and to

<sup>\*</sup> British Broadcasting Corporation.

take time to learn why in others the gain appears to be a minus quantity.

This literally rosy prospect will, however, be conditioned by one factor; whether colour is introduced on present standards or at higher definition. Whether "compatibility" in the strictly technical sense is a requirement of the system or not, a monochrome picture will undoubtedly be derived from the colour programme and that monochrome picture will have to be good. A considerable proportion of the experimental period will have to be spent in establishing the studio conditions necessary to give both good colour and good black-and-white.

The purely personal, selfish and parochial view of one studio producer, then, is "colour first and higher

definition afterwards."

Does a less selfish and more forward-looking consideration alter this view? Is colour on 405 lines really good enough? Does it yield pictures as good as the present black-and-white picture? Are we right in hoping that the introduction of colour will not reduce the apparent definition? (May not, in fact, the addition of colour enable the viewer to pick

out details by differences in hue, whereas on a monochrome picture he can distinguish only between different shades of grey?) Is the compatible picture on a monochrome receiver up to the requisite standard? Is the "reverse compatible" black and white picture on a colour receiver up to the requisite standard? There is at present, I believe, sufficient diversity of view among the experts on the answers to these questions to frighten into silence the most foolhardy of the in-expert who cannot know whether a present defect is due to the system or standards in use on the one hand or to a particular piece of apparatus, a link in the electronic chain to-day, but due to be superseded to-morrow. We must trust the experts to make the right decisions. They have not let us down in the past.

More lines instead of colour, then? Surely to discuss the introduction of a higher standard of definition in the present Bands I and III is wishful thinking. Higher definition must mean, in this country, going to Bands IV and V. To do this without also introducing colour might be easier, but would it not also be lamentably un-courageous?

## Wired-in Valves

REASONS FOR USING THEM

By E. G. ROWE,\* M.Sc., D.I.C., B.Sc. (Hons.), A.C.G.I., M.I.E.E.

N the past the valve as a component has taken the blame for 50% of all equipment failures—if it is fair to blame something for failing to stand up to conditions for which it was not designed. The Special Quality valve, however, has been designed to work under arduous conditions, and with such valves the basic reliability of this component has improved vastly. With this position established, and an assurance that if valves are used correctly and conservatively there will be a very low failure rate up to the normal length of life, then there is a good case for wiring-in valves in the same manner as other circuit components.

The major difficulty here is that of custom, and it is hard to change the mentality of the servicing technician whose first approach to the diagnosis of an unusable equipment is to pull out the valves. This tendency is overcome by making this instinctive action not possible and results in many advantages. Some 30-50% of the valves so removed are perfectly satisfactory when tested, whilst many modern equipments are so compact that the removal of valves often results in mechanical damage to them. Then again, the use of soldered-in valves highlights the importance of giving the earliest consideration to methods of fault diagnosis and makes it necessary for the equipment designer to supply detailed procedures that will enable the real faulty component to be removed—this will improve the "unreliability record" of the valve to a surprising extent!

At the same time, it will give emphasis to the value of marginal checking techniques. Valves must die eventually of general deterioration of characteristics, but by routine diagnosis of the equipment performance it is possible to forecast potential failures and

thereby increase equipment reliability by a whole order or more.

Next, by making valves with flexible leads instead of pins the valve manufacturer is able to produce a stronger glass article, and because there is no




Fig. 1. Examples of flying-lead valves suitable for direct wiring-in and clamping by the user.

<sup>\*</sup> Standard Telephones and Cables.




Fig. 2. Flying-lead valves already mounted in cooling cans and connected to soldering tags corresponding to conventional valveholders.

mechanical incompatibility between the valve pin spacings and the valveholder contacts there is no risk of strains being set up that will result in broken and leaky valves in service.

Finally, by dispensing with the conventional valveholder it is easier to provide satisfactory intimate metallic contact to the glass envelope and thus achieve greater cooling. The question of bulb temperature is now being studied extensively, and it is established that the life of a valve is very dependent on this temperature. Reducing it by 50-60°C can increase the life in many cases by four or five times. By using black metallic clamps specially designed to touch the bulb at as many places as possible the hot spots are evened out over the bulb surface, and then by secure fastening of the clamps to the chassis the heat is conducted away efficiently.

Many users purchase flying-lead valves in the form shown in Fig. 1 and design their own clamps to fasten the valves horizontally on the chassis. ordinary U-shaped saddle, with the metal band situated at the hot spot of the glass envelope, is one of the simplest methods. Other users prefer to maintain their present circuit techniques and mount the valve in the usual vertical position. To suit such requirements a range of Special Quality valves is available in which the user is supplied with a "valve component" as shown in Fig. 2. This is a flexiblelead valve with its own cooling shield and with soldering tags in the conventional pin positions. The can has two lugs with normal hole fixings and thus the "valve component" replaces the usual arrangement of valveholder, valve and shielding can or springs.

The time has now arrived when the adoption of such wired-in valves, used conservatively and correctly with approved maintenance and marginal checking procedures, will produce equipment reliabilities very much in excess of those at present being achieved.

#### COMMERCIAL LITERATURE

High Quality Amplifier, 5-watt (No. 1 "Symphony," Mark III) with flexible tone control for treble, middle and bass. Negative feedback and scratch-cut are incorporated and also tape "record" and "play-back" sockets. Other amplifiers, tuners (a.m., f.m. and a.m./f.m.), radiogram chassis and loudspeaker cabinets and baffles. Illustrated catalogue (C.24) with price list from Northern Radio Services, 11 and 16, King's College Road, Swiss Cottage, London, N.W.3.

Atomic Power Stations; a booklet with sketch illustrations briefly outlining future plans and explaining the activities of the Atomic Energy Group formed by G.E.C. and Simon-Carves. From The General Electric Company, Fraser and Chalmers Engineering Works, Erith, Kent.

Electronic Measuring Instruments by well-known makers. A current price list of the equipments supplied and maintained by F. C. Robinson and Partners, 122, Seymour Grove, Old Trafford, Manchester, 16.

Precious Metals for electronic and electrical engineering and other purposes. A well-produced booklet, "An Industry Within Industry," consisting of large photographs and extended captions describing the activities of Johnson Matthey and Co. From their head offices, Hatton Garden, London, E.C.1.

American-Type Valves (Western Electric type numbers) manufactured by AB Svenska Elektronror, a subsidiary of Ericsson, of Stockholm, Sweden. Catalogue with full data and characteristics from the representatives for U.S.A., Canada and export, State Labs Inc., 649, Broadway, New York 12, N.Y., U.S.A.

Cable Eccentricity Gauge, electronic, working on comparison of capacitances between conductor or sheath of the cable and two external self-aligning electrodes. Sensitivity to 0.5 per cent of wall thickness. Description in a leaflet from the Addison Electric Company, 10-12, Bosworth Road, London, W.10.

Mobile Radio Systems; v.h.f. transmitters and receivers for fixed stations, transmitter-receivers for motor cycles and larger vehicles, h.f. and v.h.f. pack sets. Descriptive leaflets with detailed technical specifications in a folder from the British Communications Corporation, Second Way, Exhibition Grounds, Wembley, Middlesex.

Nickel-Cadmium Hermetically Sealed Cells, rechargeable like conventional accumulators. An article describing the use of the Perma-Seal types of the German Edison Accumulator Company for the l.t. supplies of battery and mains/battery portables; arrangements for trickle charging, economy operation and vibrator h.t. supplies are outlined. Obtainable from A. M. Allen, of G. A. Stanley Palmer, Maxwell House, Arundel Street, London, W.C.2, agents for the cells.

Components and Accessories; an illustrated catalogue for August, 1956, from Radiospares, 4-8, Maple Street, London, W.1.

Stabilized A.C. Power Supply, giving 200 watts at 2.4 kc/s (also models for 400 c/s, 1 kc/s and 1.6 kc/s). Voltage, 115V r.m.s.; regulation, less than 1 per cent change in output voltage from zero to full load; distortion less than 2 per cent. Descriptive leaflet from Shandon Automation and Electronics, 6, Cromwell Place, London, S.W.7.

Television Replacement Parts. Servicing hints on various commercial receivers and details of a transformer rewinding service are included in the latest illustrated catalogue from Direct TV Replacements, 134-136, Lewisham Way, New Cross, London, S.E.14. The price is 1s including postage.

Glass-Sealed Resistors (by Victoreen Instrument Co., U.S.A.), notable for high accuracy and long-term stability under extremes of temperature and humidity. Values 1000-1016, tolerances 1-20 per cent, power ratings 0.5-10W, max. temperatures 100-200°C, temperature coefficients nainly negative. Leaflet from the U.K. agents, Anglo-Netherland Technical Exchange, 3, Tower Hill, London, E.C.3. Also a leaflet on Victoreen voltage regulator tubes.

Broadcast Transmitter, 5-kW, for 535-1,620 kc/s (as ordered), in three cubicles. Frequency stability ±5 c/s, audio response 50 c/s-10 kc/s ±2 dB at 95 per cent modulation. Power consumption, 13 kW for average programme, claimed to be unusually low. Specification on a leaflet from Gates Radio Company, 13, East 40th Street, New York 16, N.Y., U.S.A.

Rotary Rheostats; three new models for replacing slider resistors in industrial controls. Values, 3-15,000Ω; current ratings between 173 mA and 12.9 A. Leaflet from The British Electric Resistance Co., Queensway, Enfield, Middlesex.

#### **Further Education**

WITH the opening of the scholastic year we have received details of a considerable number of special courses from which a selection is given below.

Microwave Techniques.—A series of thirty lectures on techniques and measurements at microwave frequencies will be given by Dr. D. R. Workman at Battersea Polytechnic, London, S.W.11, on Wednesday afternoons (3.0 to 5.0) commencing on October 10th. The first twenty lectures (Part I) will cover the general practical techniques used at these frequencies and Part II will deal with some of the applications of microwave techniques. The course of microwave techniques. is suitable for physicists and electrical engineers with a general knowledge of electrical and electronic principles. The fee for the course (or Part I only) is £2. Dr. Workman is also giving a The parallel course on the theory of microwave circuits for graduates in physics, mathematics or electrical engineering, on Wednesdays at 6.30. (Fee £2.)

Colour Television.-The Television Society has arranged for a course of five lectures on colour television to be given during September by P. S. Carnt, of the G.E.C. Research Laboratories, in the Assembly Hall, Institute of Educa-tion, Malet Street, London, W.C.2. The lectures, which cover the fundamentals of transmission and reception of the N.T.S.C. system, will be given on four consecutive Mondays, beginning September 3rd, and on Friday, September 28th. Tickets for the course (fee £1) are obtainable from the Television Society, 164 Shaftesbury Avenue, London, W.C.2.

Advanced Courses.—Part-time courses in higher technology, provided at col-leges in London and the Home Counties, are listed in a bulletin issued by the Regional Advisory Council for Higher Technological Education. In Higher Technological Education. In general, the bulletin includes advanced courses in the various branches of engineering, science and chemistry which do not regularly appear in college calendars or prospectuses as part of a grouped course. Over thirty colleges are listed and abridged details of about 250 courses are given in the bulletin, which costs 1s 6d and is obtainable from the Regional Advisory Council, Tavistock House South, Tavistock Square, London, W.C.1.

Radar Maintenance.-The next two-Radar Maintenance.—The next two-year evening course at the Norwood Technical College, Knight's Hill, West Norwood, London, S.E.27, in prepara-tion for the Ministry of Transport radar maintenance certificate begins on September 24th. It will be held on Mondays and Tuesdays from 6.15 to 9.15. The college also runs a full-time course beginning on September 12th in pre-paration for the examination to be held early in December. The 1956/1957 prospectus from the college includes details of thirty-one part-time day and evening courses under the general heading "telecommunications."

Technical Writing.—A course of six lectures on the technique of technical writing is to be given by Geoffrey Parr (hon. sec. of the Television Society) at the Borough Polytechnic, Borough Road, London, S.E.1, on Fridays at 2.30 p.m. commencing on October 12th. (Fee 10s.)

Special evening courses arranged at the South East London Technical College include one of twenty lectures on "Operational Calculus with Applications to Electric Circuit Theory" (Tuesdays, to Electric Circuit Theory (Tuesdays, beginning October 23rd) and another on "Vector Analysis and Fundamental Electromagnetic Theory" (Fridays, beginning October 26th). Fee for each is

Sandwich Course.—Details of an engineering sandwich course (alternate weeks in college and industry) in communications, electrical or mechanical engineering, have been received from the South East London Technical College, Lewisham Way, S.E.4. The object of the four-year course is to provide a theoretical and technological training comparable with that of an engineering degree but so arranged that the student's theory will advance concurrently with his industrial training and provide a qualification acceptable for membership of the Institutions of Electrical and Mechanical Engineers.


Northern Polytechnic.—The telecommunications section of the prospectus from the Northern Polytechnic, Holloway, London, N.7, includes details of full- and part-time day and evening courses. At the end of the four-year full-time telecommunications course, students enter for the Grad. Brit.I.R.E. exam. and for the C. and G. full technological certificate in telecommunications engineering. The syllabus for the five-year telecommunications evening course also covers the requirements for these exams. The Polytechnic also provides evening courses in radio and television servicing, radar, electronics, electro-acoustics and computers.

Part-time day and evening classes to be held at the Bognor Regis Technical Institute include the City and Guilds radio service work course, and a telecommunications engineering course.

At the Brentford Evening Institute, Clifden Road, Brentford, Middlesex, classes will be held in radio and tele-Middlesex, vision servicing and for the radio amateurs' examination. There will also be a mathematics course. Fees range from 10s to 15s for the 37-week session.

Amateur Courses.—The East London group of the R.S.G.B. has again group of the R.S.G.B. nas again arranged, in conjunction with the Essex County Council, for amateur radio courses to be held at the Ilford Literary Institute (High School for Girls), Cranbrook Road, Ilford. An eight-month course for those intending to take the radio amateurs' examination will be held on Wednesdays at 7.30 and a six-month morse course on Mondays at 7.30. The classes start in the week beginning Sepclasses start in the week beginning September 24th. Further information is obtainable from C. H. L. Edwards, 28 Morgan Crescent, Theydon Bois, Epping, Essex, Similar arrangements have been made by the Grafton Radio Society (Sec., A. W. H. Wennell, 145 Uxendon Hill, Wembley Park, Middlesex) with the London County Council for courses at Grafton School, Eburne Road. Holloway. London, N.7. Theory Road, Holloway, London, N.7. Theory is taken at 7.0 and morse at 9.0 on Mondays, commencing September 24th.

Classes for the radio amateurs' examination will again be held at the Wembley Evening Institute, Copland School, High Road, Wembley, Middlesex, on Mondays and Thursdays, beginning September 17th.





**OUTPUT POWER.** 8 watts normal to 12 watts

OUTPUT IMPEDANCES. 3, 8 and 15 ohms FREQUENCY RESPONSE. 30 c/s to 15,000 c/s within  $\pm$  1.5 db at 6 watts output, controls level. HARMONIC DISTORTION. Below 0.5% at 6 watts output at 1,000 c/s.
These are overall figures including output and

pre-amp. stages.

LOUDNESS COMPENSATION. Extra bass and treble boost automatically inserted at low

volume: olume:
At 20 db below full output:
B db lift at 50 c/s.
B db lift at 10 Kc/s.
At 40 db below full output:
20 db lift at 50 c/s.
15 db lift at 10 Kc/s.

RUMBLE FILTER. A high-pass filter incorporated with fixed slope of 18 db per octave below 30 c/s.

HUM and NOISE LEVEL. Better than-60 db. NEGATIVE FEEDBACK is applied through a triple-loop circuit.

pick-ups is covered by a unique rotating-plug equaliser in the pre-amp. stage. Sensitivity covers all types of magnetic, crystal, moving coil, variable reluctance, etc. PICK-UP EQUALISATION. A wide range of

POWER. 110/115 and 200/240 volts, 40/60 cycles. HT/LT SUPPLY is available for feeding Radio Tuner Unit, etc.

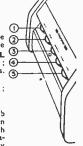
(I) INPUT SELECTOR 3-position switch LP sensitivity 2 mV 78 , 6 mV

78 , 6 mV Radio/Tape , 100 mV (2) LOUDNESS Automatic tonal balance 3

adjustment at low volume TREBLE CONTROL 3 Continuously variable; 4 24 db range at 10 Kc/s. 3

(4) BASS CONTROL Continuously variable; 24 db range at 40 c/s.

(5) FILTER Steep slope with 18 db per octave cut, between 5 Kc/s and 15 Kc/s, with cut-off frequency indication. (Continuously variable).



PRICE: 32 GNS.

THE TRIX ELECTRICAL CO. LTD. MAPLE PLACE, TOTTENHAM COURT ROAD, LONDON, W.I. Tel.: MUS 5817. Grams.: Trixadio, Wesdo, London

## RANDOM RADIATIONS

#### By "DIALLIST"

#### A New Resistance Alloy

DID you, I wonder, see the account of a new resistance wire, known commercially as Evanohm, which was published as an official N.P.L. communication in the July issue of Part B of Proc. I.E.E.? Evanohm is an alloy of 73 per cent nickel, 21 per cent chromium, 2 per cent copper, 2 per cent aluminium and 2 per cent other metals. Older alloys, such as manganin and constantan, have many good points; but it is exceedingly difficult to produce either commercially with the stability needed for standard resistors used at ordinary room temperatures. Evanohm, besides having three times the resistivity of manganin, can be given the required low temperature co-efficient by simple heat treatment. The values of resistors made with it have been found to remain stable within a few parts in 100,000 per year. Almost its only disadvantage seems to be that hard soldering is necessary. This new alloy should be most useful in precision electrical apparatus, particularly in circuits whose time constants must be stable.

#### Terminology

UNLIKE A. Hardwicke (p. 282, June issue), I find the use of such expressions as "fire," "fire at" and "trigger-off" expressive and useful

electrical terms. After all, guns aren't necessarily military weapons; they have their peace-time uses both for sporting purposes and for the mere filling of the pot. What the trigger does is to start a sudden violent action, and triggering-off seems to me just the right expression for what happens when, say, a pulse is applied to a flip-flop circuit. What, again, is an electron gun expected to do but fire electrons at a target? doesn't the intransitive fire describe most graphically the coming into action of a thyratron? No, I'm all for sticking to those terms; but I'm not at all sure that we ought not to come into line with most other peoples of the world by making the word billion signify 109 instead of 1012. As it is, when one comes across billion, trillion, and so on, in French, American and other foreign publications one has often to pause for a moment to find out how many noughts the writer intends to follow his first figure.

#### "You're on the Air . . ."

HAVE you seen the leaflet "You're on the Air, Mrs. Smith," published by the G.P.O. and obtainable at any post office for the asking? It's well and simply written and should bring home to many people the fact that a considerable variety of domestic and workshop appliances can, if

they're not fitted with suppressors, ruin both sound and television reception in neighbouring homes. I feel that the G.P.O. would do well to make it more widely known that this leaflet is available free of charge. In the week before this was written I asked a dozen householder friends if they'd seen the leaflet and not one had so much as heard of it. The next test was still more illuminating. During a visit to a neighbouring town I went into the head post office and asked for a copy. The man behind the counter looked puzzled, but, having received my assurance that it must be in stock, he consulted a colleague, who was equally baffled. He then retired into the bowels of the building to make further inquiries, and after a short wait I got my copy.

#### A British Speciality

OURS was the first country to make use of underwater television. The original underwater camera was built, if you remember, by Marconi's in 1951 in response to a rush order from the Admiralty, who wanted the instrument as an aid to locating the wreck of the submarine Affray. Its success was beyond the wildest expectation. Several wrecks had been located on the sea bottom in the area where the disaster took place; but the TV camera identified one of them as that of the submarine without a shadow of doubt. As it was moved about the wreck the nameplate (I hope that's the correct nautical term!) was seen on the receiving screen. Since then wide use has been made of Marconi and Pye submarine cameras not only by salvage vessels but also by marine biologists and oceanographers. Two years ago Pye designed a special model for the search for the Comet 'plane, lost off the island of Elba. Many of these have since come into use in Canada, Australia, New Zealand, the U.S. and other countries. I also hear that a further large batch of "Elbas" is likely to be used in next year's investigation by American scientists of the polar ice-caps.

#### People Are Funny


WHAT queer ideas people do get about television! A friend told me the other day that he simply must

"WIRELESS WORLD" PUBLIC	CATI	ONS
TECHNICAL BOOKS	Net Price	By Post
WIRELESS SERVICING MANUAL. W. T. Cocking, M.I.E.E. 9th Edition	17/6	18/6
TELEVISION ENGINEERING: Principles and Practice. S. W. Amos, B.Sc. (Hons.). A.M.I.E.E. and D. C. Birkinshaw, M.B.E., M.A., M.I.E.E. in collaboration with J. L. Bliss, A.M.I.E.E.		
Volume I: Fundamentals, Camera Tubes, Television		
Optics, Electron Optics	30/-	31/2
Volume II: Video-Frequency Amplification	35/-	36/2
Volumes III and IV in preparation. SECOND THOUGHTS ON RADIO THEORY. "Cathode Ray"		
	25/-	26/2
of Wireless World THE OSCILLOSCOPE AT WORK. A. Haas and R. W. Hallows,	20,-	20/2
M.A. (Cantab.), M.I.E.E	15/-	15/10
RADIO LABORATORY HANDBOOK. M. G. Scroggie, B.Sc.,	,	,
M.I.E.E. 6th Edition	25/-	26/5
STUDIO ENGINEERING FOR SOUND BROADCASTING.		
B.B.C. Engineering Training Manual by members of the	25/-	25.44
B.B.C. Engineering Division. General Editor J. W. Godfrey RADIO INTERFERENCE SUPPRESSION: As Applied to	25/-	25/11
Radio and Television Reception. G. L. Stephens, A.M.I.E.E.		
	10/6	11/1
2nd Edition ADVANCED THEORY OF WAVEGUIDES. L. Lewin	30/-	30/10
ABACS OR NOMOGRAMS. A. Giet	35/-	35/10
A complete list of books is available on application	n	
•	-	
Obtainable from all leading booksellers or from		

get a receiver with a larger screen. He has a 10-inch screen, from which his eyes never move when cricket is being televised. When I asked why he needed something a size or two larger he said: "Because I want to be able to see the ball. With my set I can't always do so, but I find that I can if Jones invites me to watch a match on his 17-inch receiver." My endeavours to convince him that whatever was on Jones's screen must also be on his were not at first entirely successful. "You may be right," he said, "but all I can say is that if the ball's on my screen, it's so small that I can't see it." Then the solution occurred to me. I asked how far from his set he usually sat. "Oh," he said, "you won't catch me out there. I do always what the experts recommend and sit as far as possible from the screen." How he'd got hold of that idea I don't know; but I found that he normally sat a good ten feet from the screen-and had been doing so for years! I demonstrated by means of the back of the proverbial old envelope that his picture viewed at five feet would appear to be of exactly the same size as Jones's at about 81/2 feet. Having now moved his chair to the right distance, he is able to enjoy his cricket without having to go round to his friend's house.

#### Triangular Cabinets

FREE GRID'S suggestion that some enterprising manufacturer should turn out television sets with triangular cabinets because they fit so comfortably into the corners of rooms comes a little late in the day. The suggestion was made some years ago in "Random Radiations" for console sound receivers and radiograms and was adopted by the Ambassador people, who found it very popular. Whether any television sets are made with such cabinets nowadays I can't say offhand, though my impression is that there are one or two. Cabinets of this shape, whether used to house sound or television receivers, could benefit not only the listener or viewer but also the serviceman. If the cabinet is rectangular, only the back can be detached and many parts of the "works" are inaccessible unless the chassis is taken out. With a triangular cabinet, on the other hand, both of the sides behind the front panel could be made removable; or the back might consist of a single V-shaped piece. In this way the serviceman could get at much more of the inside of the set without having to take out the chassis.



WIRELESS WORLD, SEPTEMBER 1956

## UNBIASED

#### By FREE GRID

#### Electronics on the Roads

I HAVE been studying an article in the American periodical Tele-Tech and Electronic Industries which deals with the question of reducing car accidents by electronic means. One suggestion which has real merit is the development of electronic "trainers." Presumably these would be on the lines of the system used in flying training and this has proved itself over and over again.

Other suggestions in the article are of less importance but nevertheless capable of considerable development. Many of them appeared in these columns a generation ago but I have never found time to put them into practical form. Thus Tele-Tech suggests the use of a capacitative pick-up on a car so that if it approached too close to an obstacle ahead, be it another car, a jaywalker or a brick wall, the brakes would be automatically applied. I put forward a somewhat similar suggestion using photocells 23 years ago. snag was that by the time the car got within range it would have been too late for the brakes to be applied. In my opinion this snag of too limited a range would apply with equal force to any capacitative arrangement.

The boldest and most unusual suggestion put forward by the writer is that "leader" cables should be buried in the ground on certain highways. These cables would carry control frequencies which could take complete charge of the car. The driver could then drop off to sleep like the coachman of the old horse-drawn trams who used to leave everything to the guiding effect of the rails and the intelligence of his horses.

#### Datatron

MOST of you will have read about the latest type of electronic machine, hailing from America, which composes the music for over a thousand songs an hour. It has been called the Datatron and when I first heard this name I thought it a very poor effort as it did not distinguish this mechanical Mozart from any other type of electronic computing machine for all of them have to be fed with data before they will do their stuff.

data before they will do their stuff.

But as I realized later, I had wrongly jumped to the conclusion that the coiner of the word datatron had taken an old and familiar friend, the latin word "data" and had married it to the Greek suffix "tron." In this I was no better than the Ministry of Information official who noticed an article on the homodyne in this journal during the war (April, 1942) and passed a marked copy to the Ministry of Labour and National Service in case it might help them to

solve the very pressing manpower problem.

I apologize to the man responsible for this ingenious name for it is not a miserable Latin-Greek hybrid. Not only is it all-Greek and, therefore, etymologically unobjectionable but it is a very descriptive word. The "data" part of it is obviously derived from the Greek verb  $\delta \alpha \tau \epsilon o \mu \alpha t$  (dateomai) which means, among other things, "to tear to shreds."

Anybody who studied the doggerel and pedestrian piece of music published in the newspapers recently as one of the Datatron's efforts will at once realize that it is indeed music reduced to rags and tatters. These banal bars are well-deserving of the title of mangled music. In the past the B.B.C. has been accused of devoting too much of its programme time to canned concerts but at least the music was worth canning. None of our budding Beethovens need fear the competition of this robot Rachmaninoff. No doubt an ACE will soon be constructed to turn out synthetic Shakespeare by the yard.

#### Sinister Servicing

I FEEL very uneasy to learn that methods smacking of Himmler and the Gestapo have been introduced into the service department of a radio dealer. I am told the dealer has installed concealed microphones and other apparatus on his premises so that, when a customer brings in a set for repair, everything he says is recorded on tape so that it can be used in evidence against him if at some future date a dispute arises as to what the customer ordered to be done to the set. Even the poor wretch's telephone conversations are recorded.

Now at first sight this seems a harmless enough practice and one which serves as a safeguard to the



"Everything you say . . . '

customer as much as to the dealer; I have little doubt that in this particular case all is fair and above board. One can foresee, however, very unpleasant developments if the police start using concealed apparatus to take down the exact words used by some offending motorist whom they stop. Speaking as a motorist myself, I frequently say things in the heat of the moment which, acting on advice, I omit from my evidence when I go into the witness box, and there must be many motorists like me.

The unsavoury nature of this Star Chamber method of secret recording initiated by this radio dealer is bad enough but there is a far greater danger in that it is possible for the tapes to be faked by some unscrupulous future user of the system. Is it not possible to produce synthetic records of the human voice on magnetic tape as Rudolf Pfenniger did when he painted sound tracks on films? But there is nothing to stop an unscrupulous gestapo-minded radio dealer, or other person concerned, from painting what he likes on a film track and then running it through a reproducer and rerecording it on magnetic tape.

All he needs is a preliminary secret recording of the customer's voice to tell him whether his accent is Oxon or 'oxton.

#### A.C.-Phobia in Scotland

MAY I thank the many readers who wrote to tell me why, in their opinion, the filaments of valves and lamps used for a long time on d.c. soon fail when put on to a.c. mains. Naturally the tendency of a.c.-carrying filaments to waggle in synchrony with the alternating magnetic field surrounding them is a contributory cause which everybody recognizes. In fact, an Aberdonian reader is convinced that the earth's magnetic field is a primary cause of early filament failure, and he tells me that he hopes to save many bawbees when he has found the correct angle to tilt his lamps so that reaction between the fields of earth and filaments is at a minimum.

He also points out that in Scottish latitudes the lines of force of the earth's magnetic field are packed closer together than south of the border. In other words, the magnetic field is denser and so filaments fail earlier. The result is that a.c. is none too popular among the thrifty Scots, and I hope the Electricity Board will take cognizance of it.

But magnetic reaction alone is no explanation why d.c.-nurtured filaments soon fail on an a.c. diet. The other ingredient which spells early failure is summed up in the word crystallization. The crystalline structure due to a d.c. diet differs from that due to a.c., and the effect of the change of diet is as disastrous as if a baby were suddenly switched from mother's milk to tripe and onions.

WIRELESS WORLD, SEPTEMBER 1956



Regd. Trade Mark

# SIGNAL GENERATOR Type T.F.M.

The design of this new Wide Band Signal Generator, operating throughout on fundamentals, is the outcome of considerable research and development work to meet the stringent requirements imposed by new frequency modulation and commercial television stations.





AM COVERAGE

5-220 Mc/s in 8 ranges, CW or 400 c/s sine/square wave modulation. Accuracy ±1%. Provision for spot frequency calibration.

FM

COVERAGE

65-120 Mc/s. Accuracy  $\pm 1\%$ . Maximum deviation  $\pm 150$  K c/s.

This compact and versatile instrument not only meets all U.K. requirements, but will also prove useful in many other parts of the world.

OUTPUT:

Minimum (about 2µV) to 100 mV continuously variable with decade multiplier. Force output 250 mV.

OUTPUT IMPEDANCE:

 $80\Omega$ ,  $200\Omega$ , balanced  $80\Omega$  and  $300\Omega$ .

The frequency bands have been chosen in such a manner as to ensure maximum convenience when servicing and aligning T.V. and F.M. receivers.

Provision has been made for spot R.F. frequency calibration.

Facilities are provided to ensure adequate discrimination throughout the very wide frequency band covered by the instrument.

Sine and square wave audio frequency modulation provided.

The instrument is fitted with an R.F. carrier level meter.

A double-ratio slow-motion mechanism, together with interpolation dial, enables the instrument to be set with a high degree of accuracy. On the F.M. range an internal phasing control enables the modulating signal to be applied to the X-plates of an oscillograph to produce a picture of a discriminator response curve.

OPERATING VOLTAGES: 100-120, 200-260 V, 50-60 c/s A.C. mains.

DIMENSIONS:

15½ x 10½ x 101ns, approx, with lid closed.

WEIGHT: 16 lbs. approx.


LIST PRICE : £89

Sole Proprietors and Manufacturers

The AUTOMATIC COIL WINDER & ELECTRICAL EQUIPMENT CO., LTD

Fully descriptive brochure available on request

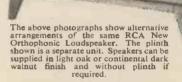
AVOCET HOUSE • 92-96 VAUXHALL BRIDGE ROAD • LONDON • S.W.1
Telephone: VICtoria 3404 (9 lines)



... is not enough!

You need to be able to live with your high fidelity equipment as well as listen to it.

This RCA New Orthophonic High Fidelity speaker system uses advanced acoustical design to give a liveable size with clean aesthetic lines which will harmonise with any furnishing scheme. The system uses a ported bass reflex type enclosure including the exclusive RCA acoustic curtain damping feature. The special arrangement of the triple speaker assembly ensures even sound distribution to all parts of your room with perfectly balanced bass and treble response. This instrument with its great sensitivity captures those elusive elements of sound which make for completely natural reproduction. The RCA Loudspeaker is the latest addition to a complete range of perfectly matched High Fidelity units designed for studio quality, radio and gramophone reproduction in the home. Send for further details.









TRANSCRIPTION DECK



PRE-AMPLIFIER

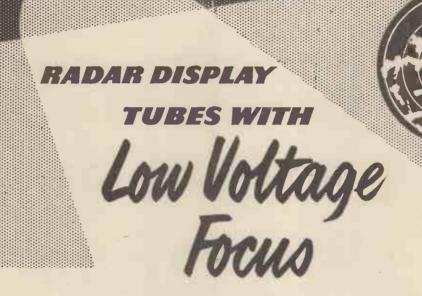


MAIN AMPLIFIER



New Orthophonic High Fidelity

Hear RCA at the Radio Show Stand 103, Demonstration Room D.14



**Easier setting-up** Adjustment of electrostatic focus for absolute minimum of aberration can be made quickly and without special skill.

**Simpler E.H.T.** The focus voltage swing required is only  $\pm 200$ V about cathode—e.h.t. units need no longer be loaded with the current wasting potential dividers associated with earlier electrostatic focus tubes.

**Lower cost** No focus magnet or coil is required. Ordinary carbon track potentiometer across normal low-voltage supply is all that is needed to achieve fine focus.

**Space saved** Focus at ordinary h.t. potential means that e.h.t. generators can be smaller, and bulky high voltage potential dividers eliminated.

AL22-10

AL31-10

IZ IN. RADAR TUBE


	ABRIDGED	DATA	OR BOT	HTUBES	
F	Florencestic	Typical Operating Conditions			
Focus: Deflection:	Electrostatic Magnetic	Va2+a4	V <sub>al</sub>	-V <sub>g</sub> for cut-off	V <sub>a3</sub> focus
	6.3V, 300mA	(kV)	(V)	(V)	(V)
Phosphor:	long persistence	12	300	30 to 70	±200

Write to the address below for full details of these and other cathode ray tubes in the Mullard range.



Mullard

#### INCREMENTAL INDUCTANCE BRIDGE



Designed to measure the value of Iron cored chokes and similar inductors in the range 0.01H to 1000H of Q value not less than 2.

Provision Is made for passing any current up to I Amp d.c. through the winding and selectable a.c. excitation voltages of 1, 2, 5, 10 and 20V r.m.s. are provided.

Full technical information is available on request.



A COMPANY WITHIN THE RANK ORGANISATION LIMITED

WORSLEY BRIDGE ROAD · LONDON · S.E.26
HITHER GREEN 4600

SALES AND SERVICING AGENTS:
Hawnt & Co. Ltd., 59 Moor St. Birmingham, 4
Atkins, Robertson & Whiteford Ltd., 100 Torrisdale Street, Glasgow, S.2
F. C. Robinson & Partners Ltd., 122 Seymour Grove, Old Trafford, Manchester, 16

## HOW MUCH (or how little)

## should I pay for my Tape Recorder?

THAT's almost as awkward a question as "Which make of car should I buy?" Of course, it all turns on the purpose to which your Tape Recorder will be put.

If you intend to be a serious user — if you want to make recordings every bit as good as those issued by the big gramophone companies — if you are blessed (or cursed!) with a keenly critical musical ear — if you want something that will last for years without costing a penny for maintenance — then you'll be wise to look upon the 76 gns. you'll pay for a Ferrograph 2A as a long-term investment.

We know that there are many Tape Recorders on the market costing less — some, indeed, much less. But Ferrograph standards of performance and dependability have only been achieved by making cost considerations a secondary matter. The really important

still set the standard by which Tape Recorders are judged?"

We believe that it does. We believe, too, that a lot
of people are proud of their Ferrographs.

question we continually ask ourselves is "Does the Ferrograph

\* \* \* \* \* \* \* \* \* \* \* \* \*

3 Independent Motors • Synchronous Capstan Drive • Recording level Meter

Use's  $8\frac{\pi}{4}$  dia. Reels • Unique Single-knob Control 2 speeds with lever change • Base and Treble cuts All components tropicalised • 2 side-by-side Tracks Plays British and U.S. Pre-recorded Tapes •  $2\frac{1}{2}$  watts undistorted Output • Automatic motor cut-off.

\* \* \* \* \* \* \* \* \* \* \*

MODEL 2A/N
3½ and 7½ i.p.s.
76 gns.

MODEL 2A/NH
7½ and 15 i.p.s.

86 gns.

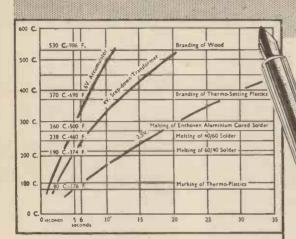
## The Supers



## heats up from cold in 6 seconds!

Manufactured for Enthoven Solders Ltd., by Scope Laboratories, Melbourne, Australia.

Designed on an entirely new principle, this light-weight, versatile iron is eminently suitable for soldering operations in the radio, television, electronic and telecommunication industries. For test bench and maintenance work it is by far the most efficient and economical soldering iron ever designed. Ideally suitable for use with Enthoven Aluminium Cored Solder (melting point 260°C. 500°F.).



TIME / TEMPERATURE CURVE CHART from the SUPERSPEED SOLDERING IRON TIP/TEMPERATURE TIME CHECK

The effect of different voltages on initial heating-up time is shown. Whilst 4V is the standard voltage normally employed, 6V will cause no harm, and accumulators are a useful source of current supply.

- \* Activated by light thumb pressure on the switch ring. When pressure is released, current is automatically switched off-thus greatly reducing electricity consumption, wear on copper bit and carbon element.
- \* Length, 10"; weight, 3½ ozs.; can be used on 2.5 to 6.3 volt supply (4 volt transformer normally supplied) or from a car battery.
- More powerful than conventional 150-watt irons; equally suitable for light wiring work or heavy soldering on chassis.
- Simple to operate; ideal for precision work.
- Requires minimum maintenance at negligible cost; shows lowest operating costs over a period:

For full particulars, including guarantee terms and free trial facilities, please write to the sole concessionaires in this country :-ENTHOVEN SOLDERS LTD. (Industrial Equipment Division)
89 Upper Thames Street, London, E.C.4. MANsion House 4533

Switch to the




Superspeech Soldering Iron

as being used by the

Royal Society Antartic Expedition for the International Geophysical Year.



## Distortion Detected – Transmission Perfected



Sends an automatic test message, or characters, or reversals at any speed between 20-80 bauds with or without distortion. The CRO has a circular time base for distortion measurements on synchronous signals only, or relay adjustment. Weight 37 lb.

The introduction of electronic techniques to the measurement and correction of telegraph distortion brings laboratory precision to the maintenance of modern line and radio telegraph circuits and all equipment, including teleprinters. The equipment described and illustrated on this page is representative of the contribution made by ATE to this field.



For distortion measurements on working circuits without interrupting service. Each element of a start-stop signal appears separately on the spiral time base display. Adjustable speeds from 20-80 bauds. Weight 33 lb. Higher speed versions can be supplied to order.



#### REGENERATIVE REPEATER TRR.1

is a start-stop, five unit code equipment, designed to correct distortion on long line or radio telegraph circuits. It covers the speed range 45, 50 or 75 bauds, and accepts signals with up to 49% distortion.

AUTOMATIC TELEPHONE & ELECTRIC CO. LTD.

RADIO AND TRANSMISSION DIVISION,

STROWGER HOUSE, ARUNDEL STREET, LONDON, W.C.2. TELEPHONE: TEMPLE BAR 9262. CABLEGRAMS: STROWGEREX LONDON.



Special applications:

Monitoring, Field Tests, Laboratory purposes –

## The EDDYSTONE 7770 J. H. F

Communications Receivers



TONE

Superbly engineered and of advanced design, the two models offered possess excellent electrical characteristics and are robustly constructed for service in any climate. The "770 R" has continuous AM/FM coverage from 19 Mc/s to 165 Mc/s; the "770 U" from 150 Mc/s to 500 Mc/s. Both incorporate six-position turret tuning assemblies of unique design and giving high reliability. Fully illustrated literature with performance curves on request.

Manufactured STRATTON & CO. LTD. BIRMINGHAM 31

CABLES: STRATNOID, BIRMINGHAM'

THE WORLD TURNS



## THE NEW COLLARO TAPE TRANSCRIPTOR

This new High-Fidelity Tape Deck has been designed on Transcription quality principles for live recording, recording from F.M. Broadcasts, etc., and reproducing pre-recorded tapes. A twin-track model fitted with four heads, it runs at speeds of  $3\frac{3}{4}$ ,  $7\frac{1}{2}$  and 15 inches per second. It has low wattage input motors, and the tape tensioning is automatic.

The operation and the braking are mechanical and performed without the aid of rubber belts or solenoids. The 3-speed mechan-

ism effects the final drive through the periphery of a heavyweight flywheel and is instantaneously reversible. The drive pulleys retract automatically when the machine is switched off.

## THE 456 HIGH-FIDELITY RECORD CHANGER — 4 SPEED

The latest and most reliable of a famous range of Automatic Record Changers, the 456 is a 4-speed instrument for 16 2/3, 33 1/3, 45 and 78 r.p.m. operation. It will play 7in., 10in. and 12in. records intermixed in any order—provided that all are of the same speed range—and is suitable for A.C. voltages of 100/125 and 200/250.



## 4-SPEED GRAMOPHONE TRANSCRIPTION UNIT

(MODEL 4T200) for truly faithful reproduction. Entirely new type 4-speed mechanism ensures absolutely uniform speed, with reproduction free from frequency modulation. A very heavy turntable is fitted with a ground and lapped splndle running on to a ball which takes the total thrust of the turntable, and results in correct speed with no detectable "wow" or "rumble."

SEE THEM ON STAND 21

AND IN

DEMONSTRATION ROOM D.3

AT THE

RADIO SHOW

COLLARO LTD., RIPPLE WORKS, BY-PASS ROAD, BARKING, ESSEX

Telephone: Rippleway 5533-Telex 8748

Telegrams: Korllaro-Telex-Barking

Makers of Record Changers, Gramophone Units, Pickups, Electric Motors, etc.



#### THE G.E.C. "nine-one-two PLUS"

This publication contains step-by-step wiring instructions for this high quality Amplifier together with many additional features of exceptional interest to the Home Constructor.

from your dealer or by post—5d. extra—

from the G.E.C. Valve and Electronics Dept.

Both these publications are obtainable from the G.E.C. Stand at the Radio Show.

#### THE "FM PLUS" TUNER

The "FM PLUS" Tuner is ideal for use with the 'nine-one-two PLUS' Amplifier and the publication gives constructional details and suggested circuits for interstation noise suppression and a "magic eye" tuning indicator.

from your dealer or by post-5d. extrafrom the G.E.C. Valve and Electronics

## 320 WODELS FOR 1955-56 In ONE Handy Volume

### NEWNES **Radio and Television Servicing**

Data in Constant Demand—A CERTAIN PROFIT MAKER in these days of CREDIT SQUEEZE!

HERE is the latest volume in Newnes RADIO AND TELEVISION SER-VICING Library. It adds a total of 320 popular new models to your servicing range for immediate consultation and use. Service-men who

Send to-day while copies are available. There will be no reprint of the work.

are profiting from these yearly volumes of new models know their value in £ s. d. and snap them up as soon as they are published! If you have not yet started building a Newnes library of Radio and Television data, this is your opportunity, and Free Examination will show you what you have been missing! One single servicing job can double and treble the low cost of the book, so claim a copy for Free Examination. Cut out this page (you will not spoil your "Wireless World"), fold as shown on back and post to-day-no stamp or envelope required.

JUDGE FOR YOURSELF - NO COST OR OBLIGATION

**FULL LIST OF MAKES AND** 

CLAIM YOUR COPY NOW!

### for method of folding this POST-PAID Leaflet

This is a Newnes publication and worthy of your immediate attention. Claim your copy for Free Examination to-day-there is no cost or obligation. Simply cut out this page—you will not spoil your "Wireless

Please send me the			
TELEVISION SER			
will either return the			
payment of 10s. eigh			
after, until the sum o	of 50s. has been pai	d. Cash price	within eight
days is 45s.			

CONTENTS ON BACK

Name Place X where it applies HouseOWNER Occupation Householder

Your Signature.....

(Or your Parent's Signature if under 21) R1H

Living with Parents Lodging Address

NEWNES

### **Radio and Television Servicing**

→ ONE SINGLE SERVICING IOB CAN REPAY THE LOW COST ★

### S: 596 PA

RADIO SERVICING DATA 198 PAGES 0 F

ALSO CONTAINS RECENT DEVELOPMENTS Including: Servicing of V.H.F/F.M. receivers. Conversion for I.T.A. programmes. Band III aerials. Colour Television. 3-D loudspeaker systems. Latest circuit progress.

#### TELEVISION

MODELS BY . . .

Alba, Ambassador, Baird, Banner, Bush, Cossor, Decca, Defiant, Ekco, E.M.I., English Electric, Ferguson, Ferranti, G.E.C., H.M.V., Invicta, McMichael, K-B. McCarthy, Marconiphone, Masteradio, Murphy, Peto Scott, Philco, Philips, Pilot, Portadyne, Pye, Rainbow, Regentone, R.G.D., Sobell, Stella, Ultra, Valradio, Vidor.

#### RADIO

MODELS BY ...

Ace, Banner, Bush, Champion, Cossor, Decca, Defiant, Eddystone, Ekco, Ever Ready, Ferguson, Ferranti, G.E.C., Grundig, Invicta, K-B, McCarthy, McMichael, Marconiphone, Masteradio, Murphy, Philco, Philips, Pilot, Pye, Regentone, R.G.D., Roberts' Radio, Sobell, Strad, Ultra, Vidor.

### Seize this opportunity while stocks last!

Newnes Radio and Television Servicing in ONE Handy Volume will be sent to you post paid for you to study at leisure. ACT NOW-supplies are limited!



THERE IS NO COST OR OBLIGATION—BUT PLEASE HURRY!

Postage will be paid by George Newnes L.td.

No Postage Stamp necessary if posted in Gt. Britain or Northern Ireland

BUSINESS REPLY FOLDER Licence No. W.C. 1129

GEORGE NEWNES, LIMITED. 66/69, GREAT QUEEN STREET, LONDON, W.C. 2

#### CUT OUT THIS PAGE! INTACT, FOLD AND POST

NO STAMP REQUIRED



TO-DAY

ADDRESS SHOWS

TUCK (C) INTO (B)

FOLD HERE (C) across leaflet



CUT ALONG THIS LINE



PAGE UNDER AT ALONG LENGTHWISE FLAP FOLD



The new TREBAX and MIDAX pressure driven reproducers are focal points of interest at the Radio Show. Designed to give smooth frequency response with extremely low distortion over the middle and top registers of the audio spectrum, these new pressure driven units are additional to the famous AXIOM and AUDIOM ranges of loudspeakers.

TREBAX and MIDAX can be used with either AUDIOM 60 (12 in. 15 watts), AUDIOM 70 (12 in. 20 watts) or AUDIOM 80 (15 in. 25 watts) bass loudspeakers. For full realization of the bass performance of AUDIOM loudspeakers, the complete three-way system should be housed in an AXIOM Enclosure incorporating the Acoustical Resistance Unit.

#### Trebax

A new high efficiency pressure driven reproducer. Frequency coverage 2,500 c.p.s. to 16 kc/s.


#### Midax

A horn loaded pressure driven unit. Frequency coverage 400 c.p.s. to 8 kc/s.

See these
new products
at the Show

Stand No. 105

Demonstration Room D7



### Goodmans

GOODMANS INDUSTRIES, LTD., AXIOM WORKS, WEMBLEY, MIDDX.

Telephone: WEMbley 1200 Cables: Goodaxiom, Wembley, England

Scottish Distributors: LAND, SPEIGHT & COMPANY, LIMITED
2 Fitzroy Place, Sauchiehall Street, Glasgow

Have you heard these new products at the Radio Show? Post this coupon now for leaflets giving full information of the system, or call at STAND No. 105 for free Demonstration tickets.

GOODMANS INDUSTRIES, LTD., AXIOM WORKS, WEMBLEY, MDX.
Full details of MIDAX and TREBAX please.

Name ....

Address ...

·WW956 ---



New 3-speaker system by Wharfedale

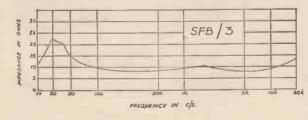
AT £37-10-0 COMPLETE

With the following attributes:

- **\*** Attractive appearance
- \* Free-standing and easily
- \* Resonance-free: Sandfilled Baffle
- **★** Omni-directional
- ★ Frequency range: 30 c/s to 20,000 c/s.
- **★** Moderate price

#### IMPEDANCE CURVE

Note the unusually level impedance which typifles the wide frequency response.



HERE, at last, is a wide range, high quality speaker which can easily be accommodated in the average room, can be placed in the best position for listening, and be moved against a wall when not in use, with choice of Walnut, Oak, Mahogany and Maple Veneers.

#### SPECIFICATION

Size 34" x 31" x 12" Weight 60 lbs. Bass Resonance 30/35 c/s.

Impedance 8/15 ohms. Max. input 10 watts.

#### UNITS:

W12/CS, 10in. Bronze/CSB, Super 3. The 12in. and 10in. units are in parallel.

This arrangement gives very smooth results over the full range

with a 3 dB gain at low frequencies.

The Super 3 is again in parallel via 4 Mfd. capacitor and is mounted on a small baffle facing upwards.

The efficiency of the system is high and will give full domestic volume from any good 5-watt amplifier. The baffle is sandfilled; there is no cabinet resonance because there is no cabinet.

The 12in. and 10in. units are specially built and MATCHED FOR OPTIMUM RESULTS from this system. Baffles cannot be supplied separately.

Tropical model made with bonded plywood can be supplied at £2.0.0 extra.

Made and Fully Guaranteed by


WIRELESS WORKS LTD.

IDLE - BRADFORD - YORKS

Telephone: Idle 1235-6



#### INSTRUMENTS




Price £150 net ex works (valve extra).

### X-BAND OSCILLATOR TYPE S.381

Avariable frequency oscillator for the range 3.0 to 3.55 cms. using a CV.2346 Klystron in a co-axial cavity. The output remains constant within  $\pm$  2 db over the whole frequency range and the power will be between 15 and 35 mW according to the valve employed. Frequency stability 2 in  $10^4$  and calibration 3 in  $10^4$ .

#### R.F. BRIDGE — TYPE B.601 15 Kc/s TO 5 Mc/s

A highly accurate transformer ratio arm bridge for the measurement of capacitance, resistance and inductance within the range 0.01 pF to 0.02  $\mu F$ ,  $10\,\Omega$  to  $10\,M\,\Omega$  and  $0.5\,\mu H$  to  $50\,mH$ . It can be used to measure complex impedances, balanced or unbalanced, or between any pair of terminals in delta formation.





### D.C. DECADE POTENTIOMETER — TYPE K.112

Five decades of Minalpha wire resistors arranged in potentiometer form to give ratios between 0 and 1 in steps of .00001. For ratios between 0.1 and 1, the accuracy is better than .01%. Total resistance 100,000 ohms—applied input voltage 300V maximum. The assembly is specially aged for long-term stability.

Price £225 net ex works.

# Model 1058 Single Beam Oscillograph

Designed for laboratory use, this new oscillograph provides a Y amplifier with a very useful frequency characteristic extending

from d.c. to 6 Mc/s. The display is presented on a new post deflection accelerator tube at an amplitude of not less than 6 cm over the stated frequency band. The maximum sensitivity of the channel is 0.25 V/cm and calibration is effected by means of the accurate test voltage provided. The time base of the instrument can be switched to fire repetitively from a trigger pulse of either sign derived from the Y amplifier signal or externally. A special refinement, of interest to the Television Engineer, is the provision for triggering from the Frame or Line sync. pulse in a I volt D.A.P. (positive) composite video signal. Five calibrated time base ranges are provided giving spot velocities from 30 cm/sec to 1.5 cm/microsec. An X amplifier with a maximum sensitivity of 0.5 V/cm and bandwidth 20 c/s—250 kc/s (—50%) is included and allows time base expansion, continuously variable, of up to five times. Time measurement is by calibrated shift control. The instrument operates from 100—130 or 200—250 volt mains supplies.

Write for illustrated leaflet to:-

### COSSOR INSTRUMENTS LIMITED

Dept. 1) COSSOR HOUSE · HIGHBURY GROVE · LONDON · N.5

TELEPHONE: CANonbury 1234 (33 lines)
TELEGRAMS: COSSOR, NORPHONE, LONDON

CABLES: COSSOR, LONDON

PERFECTED BY

### COSSOR


### PRINTED CIRCUITS

Now available to manufacturers of Radio, Electronic Instruments and other electrical equipment.

Since 1947 Cossor engineers have been studying the problems associated with Printed Circuits and Wiring. The present standard of perfection achieved and the experience gained over these years are now offered to the Electrical and Radio Manufacturing Industry which is ready to take advantage of this revolutionary technique.

Economy in materials, production time, weight and space, together with consistency of production, are the major attractions.

Above all, a reliability factor hitherto unobtainable is now within the reach of all manufacturers engaged on circuit and wiring problems.




C192

### COSSOR

A. C. Cossor Limited Cossor House, Highbury Grove, London, N.5 Cossor engineers will be pleased to advise on designs for printed components and circuit assemblies, and complete layout designs.

Cossor printed circuit and wiring panels are subject to the most rigorous humidity and electrical tests prior to final approval by our Design and Development Section.

Please send your enquiry to the Technical Sales Department, A. C. Cossor Limited, Cossor House, Highbury Grove, London, N.5.



PAINTON

Northampton England



### By Appointment to the Professional Engineer

MULTICON' PLUGS AND SOCKETS The full range consists of 2, 4, 6, 8, 10, 12, 18, 24 and 33-pole sizes, and there is a complete variety of Plugs and Sockets with alternative mounting arrangements, cable-fixings, retaining devices and cover earthing facilities.

#### ELECTRICAL SPECIFICATION AND PERFORMANCE

Ir Working Voltage:

Voltage Proof:

Breakdown or Flashover Voltage:

CURRENT RATING

CONTACT RESISTANCE

VOLTAGE RATING (a) 1,000 Volts D.C. or A.C. (peak). This applies to use in temperate climates under normal conditions.

(b) 500 Volts D.C. or A.C. (peak). This applies to tropical use.

All plugs and sockets will withstand a voltage proof test of 2.5 KV between contacts, and 3.0 KV between contacts and the mounting flange or cover.

I The breakdown voltage is approximately 3.3 KV.

The properties of the mouldings are such that even after flashover there is no evidence of tracking, and the plugs and sockets will still withstand the Voltage Proof specified above.

5 Amps. D.C. or A.C. (R.M.S.) per contact,

1. Average Contact Resistance: Below 0.002 Ohm.

2. Maximum Contact Resistance: 0.0025 Ohm.

**DESIGN FEATURES** 

The terminal numbering is moulded into both the plug and socket bodies, and appears not only in proximity to the appropriate soldering-tag, but also on the mating face.

This not only facilitates wiring, but enables complete cable forms to be tested prior to inclusion in equipments without removing the plug socket or covers.

Four small distance pips are moulded on to the plug body and they keep the mating faces slightly apart even when the plugs and sockets are fully engaged.

This eliminates the possibility of free moisture remaining between the plug and socket face, and is instrumental in the superior 'tropical performance of 'Multicon' plugs and sockets.

The single-piece body mouldings are nylon-filled to provide a high insulation and tracking resistance.

All socket clips and plug blades are located in recessed cavities in the mouldings.

This also provides a high trocking resistance between contacts, and, in the socket version, the enclosed contacts enable the maximum voltage to be safely utilised (provided the direction of voltage supply feed is from socket to plug).

Each socket clip has split limbs, so that there are four individual areas in contact with each plug blade.

This ensures obsolute reliability of contact, with a minimum life of 10,000 operations at low and constant contact resistance. (6) Panel or chassis mounting flanges are available with side or end fixing holes. Cut-out information given relates to Panel/thicknesses up to ½.

This enobles rows of plugs or sockets to be mounted either end-to-end or side-by-side with a maximum saving in ponel or chastic three.

or chassis space.

In the 24 and 33-pole sizes the plugs are normally supplied with a large pin locator, which is also an electrical contact.

This is provided to facilitate the engage-ment of these larger sizes, especially in unitor applications.

(8)

Covers are provided with either a top cable-entry hole and clamp or a side cable-entry hole and clamp, to suit the needs of particular equipments and designs.

Two alternative facilities can be pro-vided for earthing the plug or socket

A. In one version an earthing tag attached to the moulding connects the inside of the cover to the highest numbered contact so that an earth lead in the cableform, connected to the highest numbered contact, automatically earths the cover.

tact, automatically earths the cover.

In the alternative form, an earth tag is rivetted directly to the outside of the cover and is suitable for the direct connection of an earth lead.

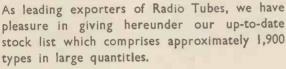
By either method the cover is earthed to ensure the safety of the users of equipments in which " Multicon" plugs and sackets are incorporated.

All sizes of plug or socket covers can be fitted with retaining blades to secure the unit to the panel or chassis.

Even under the most severe vibration conditions, therefore, or in the case of accidental interference with the cable-form there is a characteristic and the cable-form there is a characteristic and the cable-form there is form, there is absolute reliability of (5) (9B)







Tel.: Ambassador



12J7GT 12K7GT 12K8 12K8G

12K8GT 12Q7GT 128A7

128A7GT 128C7 128C7 128F7 128H7 128H7 128H7 128L7GT 128K7GT 128K7GT 128N7GT 128Q7 128Q7GT 128Q7GT 128Q7GT 128Q7GT 128X7

12Y4 13D1

13D2 13D3 13PGA 13SPA 13SPA 13SPA 14A7 14B6 14E7 14H7 14K7 14K7 14B7 14B7 15A2 15A2 15A6 15D1

15D2 15R 15R 15R 15Y3 16A5

17Z3 19AQ5 19BQ6 19B2 19T3 19X3 19X3 20CV 20D2 20D3 21A6

23D 24G 25A6G

25A6G 25L6 25L6G 25L6GT 25SN7GT 25Y5 25Z4G 25Z4G



OA3	
OA50 OA56	
OA150	
OA159 OA160 OA161 OB2	
OA161	
OBS	
OB3	
00801	
0B3 0C8 0C601 0C602	
OD3	
OE3	
003 0Z4	
OZ4A	
OZ4A OZ4G	
1A3	
A5G	
1A7G	
1A5GT 1A7G 1A7GT	
TYRR	
1AC6	
1AD4 1AE4	
LAH5	
1AH5 1AJ4	
1B3GT 1B24	
1B24 1B96	
1B26 1B27	
102 103 1050 1050T 10P1	
1056	
1C5GT	
1CP1	
1D5	
1DSGT	
1D13	
1E4	
1570	
1F1	
1D5 1D6 1D8GT 1D13 1E4 1E7G 1E7GT 1F1	
1F3 1F5G	
1FD1	
1FD9	
1G4GT	
1G5G 1G5GT	
1GSGT	
1G6GT 1H5G	
THEOT	
1H6G	
1356 1K5G	
13270	
11/6	
ILA4	
1LA6 1LC6	
1LD5	
-2223	

OA2

1LN5	2T/450E
1M3	2₹/400A
1N5G	202
1N5GT 1N2 <b>1B</b>	2X2A 3A4
1N23	3A5
1N34(A)	3A8
1N35	3A/107A
1N38(A) 1N39	3A/110A 3A/141A
1N43	2 A /1 AO A
1N45 1N46	3A/144A 3AP1
1N48	
1N51	3B4 3B7
1N52	3B24
1N54 1N55(A)	3B26
1N60	3B28 3B/151A
1N64	3BP1
1N65 1N69	304
1172	3C28
1N72 1P1	3C24 3C45
1P5GT	3C/150E
1P10 1P11	3C/851A
1Q5GT	3CP1
184	3D6 3D22
1R5 1S4	3D/100A
185	3DP1
1T2	3E29 3EP1
1T4 1T5GT	3FP7
104	3H/150J
105	3LF4 3Q4
1X2A 2A3	3Q5G
2A4G	3Q5GT
2A5	354 37/490A
2A6 2A7	3V/490A 3V4
2B7	4/100BU
2021	4B31 4027
2C22 2C26(A)	4C27 4C29 4C34
2C84	4C34
2C40 2D4A	4D1 4EP1
2D21	4E27
2E22 2E30	4J53
2E30	4THA 4TPB
2G21 2J21A	4XP
2J26	5AP1
2J31	5A/102A 5A/102D
2J32 2J34	5A8
2J36	5AZ4
2139	4B4G
2J48 2J54	5B/100A 5B/250
2K25	5B/254M
2N63	5B/502A
2N64 2T/270K	5B/700A 5BP1
NAIDEUD	STAPE A

antities	٠.
5 <b>BP4</b>	
5BP7 5C/100A 5C/450A	
5CP1 5CP7 5D21 5D/100	
5D/100 5FP7 5GP1	
5JP4 5LP1 5L35	
504G 504G	
5T4 5U4G 5V4G 5W4G 5W4G 5W4GT	
5¥4G 5¥3G 5¥3GT 5¥4 5¥4G	
5¥4 5¥4G 5Z2	
5Z3 5Z4 5Z4G 5Z4GT	
6A6	
6A7 6A8 6A8G	
6ASGT 6AB4 6AB5	
6AB4 6AB5 6AB7 6AB8 6AC7	
6AD6G 6AD7G 6AD8 6AE8 6AF6G	
6AE8 6AF6G 6AF7G	
6AG6G	
6AG7 6AH6 6AJ5	
6AJ7 6AJ8 6AK5 6AK6 6AK7	
6AK6 6AK7 6AK8	
6AK8 6AL5 6AM5 6AM6	
6AN7 6AQ4 6AQ5	

6AS7G 6AT6 6AT6 6AU8 6AV8 6AV8 6EX4GT 6B5 6B7 6B7 6B8 6B8 6B8 6B8 6B8 6B8 6B8 6B8 6B8 6B8	6F7E 6F8G 6F8GT 6F11 6F13 6F13 6F33 6G6G 6H6 6H6 6H6G 6H6G 6H6G 6H6G 6H6G
6BE6 6BE7 6BB66 6BH6 6BH5 6BJ6 6BK7 6BL7 6BM5 6BM5	6J5GT 6J6 6J7 6J7GT 6J7GT 6J8G 6K6G 6K6GT 6K7 6K7G 6K7GT 6K8
6BQ6GT 6BQ7A 6BR7 6BS7 6BW6 6BW7 6BX4 6BX6 6BY7 6C4 6C5 6C5 6C5	6KSG 6KSGT 6L5 6L6 6L6G 6L6GA
6C6 6C8G 6C10 6C21 6CB6 6CD6G	6L7 6L7 6L7 6L34 6LD3 6M1 6M6G 6M7 6N5 6N7 6N7G 6N7GT
6CH6 6CJ8 6CK8 6CK8 6CS6 6CS6 6D1 6D2 6D6 6D7 6E5 6E6	6P76 6P8 6P9 6P25 6P26 6Q56 6Q7 6Q76 6Q70T 6E77 6E7G
6E8G 6F5 6F5G 6F6G 6F6G 6F6G 6F6GT	6R7GT 6S7 6SA7 3SA7GT 6SB7 6SC7 6SC7GT 6SD7GT

68F5 6SF7 6SG7
68G7 6SH7
68H7GT 68J7
8SJ7GT 6SK7
68K7GT 68L7
6SL7GT 6SN7GT
68Q7GT 68R7
6587 65T7
6 <b>T</b> 7G 6 <b>T</b> 8
6U4GT 6U5G
6U5/6G5 6U7G
6U8 6V4
6V6 6V6G 6V6GT
6V6GTY 6W2
6W4GT 6W7G
6X2 6X4
6X5G 6X5GT
6X8 6Y6G
677G
625 62Y5G
7A2 7A3
7A4 7A5
7A7 7A8
7AN7 7B5
7B6 7B7
7B8 7BP7 7C4
7C5 7C6
707 7D3
7D6 7D6
7D7 7D8
7D9 7D10

7E5 7E6 7E7 7F7 7G7
7H7 7K7 7N7
7Q7 7R7 787
7 <b>V7</b> 7W7 7Y4
7Z4 8A1 8A8
8D2 8D3 8D5 8D6
9A1
9BW6 9D2 9D6 9HP7 9MP7 9U8
10
10T3 10D1 10D3
11D3
11E3 12A/112A 12A6
11E2 11E3 11E4 12A6 12A6 12A7 12A7 12A7 12AT7 12AH8 12A15 12A15 12A25 12A76 12A76 12A76 12A76 12A76
12A8GT 12AH7GT 12AH8 12AJ8
12AL5 12AQ5 12AT6 12AT7
12AT7 12AU6 12AU7 12AV6
12B7
12BA7 12BE6 12BH7
12BK6
12BY7 12C8 12C8GT 12DP7 12E1 12H6 12J5GT
12E1 12H6 12J5GT

2526GT 26J
26J 27
27S 28D7
28D7 30
30C1
30L1 31
32
32E 33
33A/100A
34 34E
35A5 35C5
35C5 35L6GT
25甲
35W4 35Z3
35Z4GT
35Z5GT
36 26A
37 38
38E
39/44
40SUA
41
41E 41MHL 41MP 41MPT 41MTL 41MXP 41STH
41MP
41MTL
41MXP
42E 42MPT
428PT
43 43IU
45 45 Spec.
46
47 50B5
5005
50CD6G 50L6GT
50CD6G 50L6GT 50Y6GT
53 52 A
53KU 54KU
54(H/K)
57
578

62DDT	260A
62TH	262A/B
62VP	264
63ME	270A
63SPT	274A
	0000
84ME	279 A
64SPT	281A
65ME	282A
GOMES	
66KU	288
67PT	300B
OIFL	
71A	304B
72	
	304H
73	304TH
	00.455
75	304TL
76	307A
	DUIJA
77	310
78	
	310A
79	310B
80	OLOD
00	311
80/S	311A
81	3118U
82	313C
83	314A
83V	323A
84/824	327A
	321A
85	328A
85A1	332A
85AB	332PEN
	0001 1114
89J	337 A 354♥
89(₹)	25410
	00.4.4
90AG	357A
90CV	0004 -
8004	368A(WE
95	371B
	01123
100TH	380A
117L7GT	388A
2242701	OOOA
117N7GT	393A
117Z3	394A
220000000	007274
117Z6GT	417A(WL
119A	450TL
	100111
121VP	451PT
150B2	610XP
100 00	
185BT	703A
205E	705A
	MODAL IT
205F	707A/B
210DDT	708A
210HF	709 A
	718A
210HL	
210LF	714AY
2108PG	715
2108PG	179
2108PT	715A
ONOTITUE	715B
210VPT	
211	715C
01077	PAGA
212E	717A 721A
215P	721 A
TOLE	
215SG	723A/B
2170	COAA (T)
	724A/B
220B	725A
220P	
	728A
220RC	781A
220TH	800
23 <b>0XP</b>	801
231D	801A
240B	802
242B	803
2490	
	805
950TH	
250TH	805 806
250TH	

HALTRON

### HALL ELECTRIC

HOUSE, 49-55 LISSON HALTRON **GROVE** LONDON

- 1041 (5 'lines)

Cables: Hallectric, London



507 807JAN	1852 1861	ACR13 ACT6	CV90 CV92	DH81 DH142	ECC32	G650 GD3	L810 LD210	PCL82 PCL83	RK75 RKR73	UF43 UF80	VT91A VT93
808 809	1867 1881	ACT9 ACT17	CV100 CV101	DH147 DH149	ECC35 ECC40	GDT4B GEX00	LD410 LL2	PD220A PENA4	RL18 RL37	UF85 UF89	VT94 VT96
810 811	1960 2050	AH221 AL2	CV103	DH150 DH719	ECC81 ECC82	GEX34 GEX35	LL4 LN152	PENB4 PEN25	RM1 RM1A	UL41 UL84	VT98 VT98A
813	2051	AL4	CV111 CV115	DK32	ECC83	GEX45/1	LP2	PEN360	RM2	UM35	VT99
814 815	2103 2151	AP4 APR4B	CV117 CV118	DK83 DK40	ECC84 ECC85	GEX54/3 GEX54/4	LP4 LP6	PEN46 PEN220A	RM3 RM4	<b>U</b> Q80 <b>UU5</b>	VT100B VT107
816 826	3220 <b>K</b> 3951	APP4C APP4G	CV119 CV135	DK91 DK92	ECC91 ECF1	GEX54/5 GEX55	LP25 LS5	PEN383 PL21	RX233A RX235	UU6 UU9	VT108 VT114
828	4003A	AB7	CV172	DK96	ECF83	GEX55/1	LS6A	PL81	S22AF	UY21	VT501
829 829A	4019A 40 <b>19B</b>	AR10 AR11	CV174 CV179	DL33 DL35	ECH3 ECH21	GEX66 GL1	LS650 LSD3	PL82 PL83	\$25A/B \$265	UY41 UY85	VT508 VT510
829B	4020A 4021A	AR13	CV188 CV191	DL41 DL63	ECH22 ECH35	GT1B GT1C	LSD7 LZ319	PM2 PM2DX	S27A S28A	UY1N V30	VU29 VU33
832 832A	4022AB 4033A	AR300(A) AR4101	CV193 CV210	DL86 DL70	ECH12 ECH80	GU20 GU21	M125H M9163	PM4DX PM12NM	S130	V226	VU39(A)
833A	4033L	ARD2	CV222	DL71	ECH81	GU50	MH1	PM22A	S130P SD6	V248A V872	VU71 VU72
834 835	4045A 4046A	ARD4 ARP3	CV239 CV240	DL92 DL93	ECL80 ECR30	GZ30 GZ31	MH41 MH4105	PM202 POVT25	SD61 SG250	V914 V1120	VU113 VU120
836 837	4049D 4052A	ARP4 ARP9	CV309 CV364	DL94 DL95	EF8 EF9	GZ32 GZ34	MHL1 MHLD6	PP2 PP3	S1M2 SP2	V1906 V1907	VU120A VU133(A)
83 <b>8</b> 841	4060A 4061A	ARP10 ARP18	CV415 CV967	DL96 DL101	EF22 EF36	GZ41 H2	M&T4 ML4	PP5 PP35	SP4	V1924	VU134
843 845	4062A 4064B	ABP34 ARP38	CV980 CV988	DL851 DL810	EF37 EF37A	H30 H63	ML6 M?T42	PP225 P535/IE	SP13/C SP22	V2023 V6566	VU504 VU508
850	4069A	ARS6	CV1254	DM70	EF39	H210	M R10	PT5	SP41 SP42	VCR 35 VCR 37	VX3027 VX6010
852 860	4074A 4078A	ASG5025 A84100	CV1479 CV1480	DM71 DQ2	EF40 EF41	H8C90 H8C91	MS4B MSP4	PT15 PX4	SP61 SP210	VUR139A VCR140	VX7006 VX7056
861 862	4079A 4094A	AT4 AT15	CV1481 CV1487	DQ4 DRM1B	EF42 EF50	HD14 HD24	MSP41 MS/Pen	PX25 PY80	ST11	VCR140A	VYS
863 864	4205E 4212D	AT40 ATP4	CV1488 CV1489	DRM2B DW2	EF54 EF73	HF93 HF94	MS/Pen/B MT9F	PY81 PY82	STV70/20 STV280/40	VCR263 VCR511B	VY21 W21
865	4212E	ATP7	CV1490	DWS	EF80	HF200	MT9L	PY83	8TV280/80 8U750	VCR-516 VCR-516A	W31 W61
866A 866JR	4222B 4228A	ATP10 ATP75	CV1510 CV1583	DY80	EF82 EF85	HF300 HK54	MT5544 M 012/14	PZ1/76 PZ30	SU2150A	VCB517A	W63
869B 872A	4242A 4260A	AT825 AT870	CV1596 CV1856	E235 E4448	EF86 EF89	HK90	MVS/Pen N14	QA2400 QA2401	T110 TB1/60	VCR517B VCR517C	W77 W81
874	4284A	ATS250	CV1873	E1148 E1155	EF91 EF98	HL4 HL23	N15 N16	QA2403	TDD2A TH4B	VCR517E VCR518	W142 W143
875 <u>A</u> 876	4270A 4274A	AU5 AU7	CA 9008	E1190	EF93	HL41	N17	QA2404 QA2405	TP22	VCR518A VCR526	W149 W150
878 <u>A</u> 879	4278A 4279A	AZ1 AZ11	CY2 CY31	E1191 E1192	EF94 EF95	HT 90	N18 N19	QA2407 QA2408	TT4 TT10	VCR528	W727
884 885	4282B 4300A	AZ21 AZ31	CY 32 D1	E 1223 E 1228	EF804 EH90	HP2 HP21	N78	QK26 QP21	TT11 TT15	VCR529 VCR530	W2232 WD30
902	4304CA	AZ41	D4	E1231 E1248	EHT1	HP210 HP4101	N151 N152	QQV07/40	TT16 TTR31	VCU C	WD142 WD150
905A 923	4304CB 4307A	B21 B30	D15 D41	E1254	EK32 EK90	HP4101C	N153	QS40 Q370/20	TV03-10	ACA N	WD709
931A 954	4310A 4313C	B36 B65	D42 D63	E1265 E1266	EL2 EL3	HP4106 HR2/V	N154 N709	QS75/20 QS75-40	TV05-12 TV1-50	VGT121	WE3A WL417A
955 956	4323A 4328A	B152 B228	D77 D158	E1271 E1273	EL22 EL32	H 3210	NC9	QS75 60 QS83 3	TZ20 TZ40	VOT128	X14 X17
957	4328A	B309 B319	D400	E1320 E1323	RL33 EL35	HVR2A H 790	NC10 NC11	QS95 10 QS108/40	U10 U12	VMP4G	X18 X21
958 A 959	4337 <u>A</u> 4357 <u>A</u>	B329	DA30 DA41	E1336 E1342	EL37	HY615	NC13 NC18	Q9150/15	U14	VP4A	X28 X24
991 1003	4378 4062	B719 BL63	DA60 DA90	E1359	EL41 EL42	LM3 LM5	NC19	QS150/40 QS150/45	U15 U17	VP0 VP12D	X31
1201 1203A	4690 5651	BM313 BT451	DA 100 DA C32	E1388 E1379	ELS1 ELS3	KD21	NE16 NGT1	QV04/7 QV05-25	U18 U19	▼P21 ▼P23	X41 X58
1221	5657 5672	CBL6	DAF91 DAF96	E1380 E1415	EL84 EL90	KD94 KD95	N3 <b>T5</b> N82	QY2/100 R1	U20	VP41	X61
1223 1225	5676	C5B	DC51	E1417 E1436	EL91 EL803	KR1	N85	R2 R3	U22 JU23	VPT4 VR2	X61M X63
1229 1230	5678 5687	C9A C144	DC96 DCC90	E1474	EM4	KR3 KR6/3	NT2 NT37	B3/16	U31 U33	VR21 VR32	X64 X65
1287 1278	5725 5750	CK502 CK546	DD4 DD6	E1489 E1494	EM34 EM35	KRN2 KT2	NT40 NT57T	R10 R12	U37 U41	VR58 VR54	X66 X71M
1874 1282	5763 5823	CK549 CK721	DD41 DDA1	E1496 E1516	EM80 EN91	KT8(C) KT24	NT88	R16 R17	U43	VR57	X77
1291	6080	CK723 CK1005	DDL4 DDR3	EA50 EA78	EQ80 ESU300	KT30 KT31	NT98B NT100	R18 R19	U52 U78	VR59 VR65	X78 X79
1294 1299A	7198	CK1008	DDR7	EA BC86	EY51	KT32	NU2	RC3	US1 US2	VR65A VR66	X81 X143
1381HQ 1603	7475 8011	CL4 CL33	DDR25 DEQ1	EAP42	EY86 EY91	KT33(0) KT41	NU4 NU5	REL21 REL36	U143 U147	VR75/30 VR78	X150 XD2/OV
1611 1612	8012(A) 8013(A)	CMG25 CS4B	DET3 DET5	EB34 EB41	EZ4 EZ35	KT42 KT44	OM1 OM4	RG1 RG1-125	U151	VR90'80	XG1
1614 1616	8016 8019	CV3 CV5	DET9 DET10	EBC3	EZ40 EZ41	KT61 KT62	OM5 OM5A/B	RG1-240 RG3-250	U152 U154	VR91A VR102	YF ¥63
1619	8020	CV8	DET12	EBC33	EZ80	KT63	OM8	RG6	A218	VR105/80 VR135	Z14 Z19
1620 1622	8022 8025	CV12 CV15	DET16 DET18	EBC41 EBC80	EZ90 FCS	KT66 KT81	OM10	RK20(A) RK25	U709	VR150/30	Z21 Z21
1624 1625	8025A 8028	CV43 CV51	DET19 DET20	EBC90 EBC91	FC4 PG17	KTW61 KTW62	Osglims P2	RK28 RK28A	UABC80 UAF42	VS24 VS37	Z28
1626 1629	9001 9002	CV52 CV58	DET25 DF33	EBF2 EBF80	FG27A FG67	KTW63 KTW74M	P4 P27/500	RK30 RK32	UBC41 UBF80	V8110A VT4C	Z63 Z63
1633	9003	CV57	DF91	EBF81 EBF89	PG105 FW4/500	KTZ41	P41 P215	RK33 RK34	UBL21 UC92	VTL3B VT23	268 277
1635 1642	9004 9005	CV68	DF98	EBL1	FX215	KTZ63 KTZ78	P625	RK39	UCC85 UCH21	VT45 VT46	Z90 Z142
1649	9006 AC/PEN	CV64 CV67	DF651 DF904	EBL21 EC52	G7 G8	L2 L4 L21	PA1 PABC80	RK48A	UCH42	VT46A	Z150
1650 1651	AC/P AC4/PEN	CV78	DH30 DH63	EC54 EC80	G8A G8B	LEIDD	PCC84 PCC85	RK57 RK58	UCH81	VT58A VT80A	Z729 ZA1
1815	ACP4 ACR1	CV79 CV85	DH73 DH76	EC90 EC91	G75/ID G120/IB	L30 L63	PCF82	RK59 RK60	UF21 UF41	VT61A VT68	ZD17 ZD19
1851	ACR10	CA88	DH77	BC98	G180/2M	L77	PCL81	RK73	UF42	VT82	ZD159

Contractors to British Commonwealth and foreign Governments, for Army, Navy and Air Forces, Post Offices, Civil Air Lines, etc.

Tubes can be supplied Commercial, C.V., or JAN specifications.

Our organisation is A.R.B. approved.



### HALL ELECTRIC LTD

HALTRON HOUSE, 49-55 LISSON GROVE,


LONDON N.W.1.

Tel.: Ambassador 1041 (5 lines)

Cables: Hallectric, London











For several years we have been studying user requirement of Solenoids and are now tooling on a CAREFULLY DESIGNED RANGE.

First types are available and we can supply a wide range of samples.
Your immediate enquiries will assist us to meet your precise needs.
If your requirements are unusual, we

If your requirements are unusual, we are interested in discussing tool costs.

Magnetic Devices

A.I.D. and A.R.B. approved.

Magnetic Devices Ltd., Exning Road, Newmarket, Suffolk. Telephone: Newmarket 3181-2-3. Telegrams: Magnetic Newmarket.



#### The Marconi TF 80IB/I Signal Generator

Marconi's new "/1" version of the TF 801B is now in production. It is a premium-grade instrument meeting all signal generator requirements for the design, manufacture and maintenance of a.m. equipment in the range 12 to 470 Mc/s.

Painstaking attention to detail in the design of the master oscillator and power amplifier circuits has yielded an instrument with an r.f. output of unusually high quality: f.m. on a.m. is less than 2 kc/s at all carrier frequencies up to 425 Mc/s; harmonic content is less than 2%; the calibration of the frequency dial is accurate to within 0.5%; drift is less than 0.02% over a 10-minute interval.

#### ABRIDGED SPECIFICATION

Frequency Range: 12 to 470 Mc/s in five bands.

Output: 0.1  $\mu$ V to 1 volt modulated; 0.1  $\mu$ V to 2 volts unmodulated.

Source Impedance: 50 ohms.

Internal Modulation: 1000 c/s sine a.m. monitored and variable to depths up to 90%.

External Modulation: Sine up to 20 kc/s or pulse at p.r.f's. up to 50 kc/s.



AM & FM SIGNAL GENERATORS · AUDIO & VIDEO
OSCILLATORS · VALVE VOLTMETERS · POWER METERS
Q METERS · BRIDGES · WAVE ANALYSERS · FREQUENCY
STANDARDS · WAVEMETERS · TELEVISION AND RADAR
TEST EQUIPMENT · AND SPECIAL TYPES FOR THE ARMED
FORCES

MARCONI INSTRUMENTS LTD . ST. ALBANS . HERTFORDSHIRE . TELEPHONE: ST. ALBANS 56168

London and the South: Marconi House, Strand, London, W.C.2. Tel: COVent Garden 1234

Midlands: Marconi House, 24 The Parade, Leamington Spa. Tel: 1408 North! 30 Albion Street, Kingston-upon-Hull Tel: Hull Central 16347



RATING . . . . . . . . . UP TO 2 kW

FREQUENCY RANGE . . . . 2 Kc/s to 2 Mc/s

H.F. power transformers of outstanding efficiency are the latest additions to the Mullard range of high quality components designed around Ferroxcube magnetic cores.

Utilising the unique characteristics of Ferroxcube to the full, Mullard H.F. transformers are smaller, lighter, and less costly than transformers using alternative core materials. These advantages are particularly marked in transformers required to handle powers of up to 2kW. between the frequency range 2kc/s to 2Mc/s. Mullard transformers are already finding wide use in applications as diverse as ultrasonic H.F. power generators and aircraft power packs operating from an aircraft's normal A.C. supply. In the latter application, the low leakage field of Ferroxcube can eliminate the need for external screening, thereby reducing the size and weight of the transformer even further. As with all Mullard high quality components.

As with all Mullard high quality components, these H.F. power transformers are designed and built to engineers' individual specifications. Write now for details of the complete range of components available under this service.

Mullard



'Ticonal' permanent magnets Magnadur ceramic magnets Ferroxcube magnetic cores

### O·O3 c/s-30 c/s V.L.F. SIGNAL GENERATOR





### **Type 852**

FREQUENCY RANGE 0.03 c/s-0.3 c/s. 0.3 c/s-3 c/s. 3 c/s-30 c/s.

HARMONIC DISTORTION Less than 2%.

OUTPUT LEVEL 500 microvolts-50 volts.

NORMAL OUTPUT IMPEDANCE 10k ohms.

LOW OUTPUT IMPEDANCE 150 ohm from a cathode follower.

THE NEW Airmec Signal Generator Type 852 produces a sinusoidal signal continuously variable from 500 microvolts to 50 volts peak with small distortion over the frequency range 0.03 c/s to 30 c/s.

A variable speed motor used in conjunction with a three-speed gear box drives a specially designed modulating capacitor which modulates a high frequency signal. The modulated signal is rectified and amplified in a direct coupled amplifier employing negative feedback. The output frequency is adjusted by varying the speed of the D.C. motor and is indicated on the dial of a 6in. meter.

Since the frequency of the output signal does not depend upon the use of very high value resistors or capacitors, a good long term stability is obtained.

QUICK DELIVERY
PRICE £100

Full details of this or any other Airmec instrument will be forwarded gladly on request.

AIRMEC LIMITED

BUCKINGHAMSHIRE

**ENGLAND** 

HIGH WYCOMBE

Telephone: High Wycombe 2060



For greater convenience and vastly improved performance, get 'SCOTCH BOY' Extra Play magnetic recording tape, No. 150. The new polyester base film is one-third thinner—and still it is stronger!—than other bases. That is why a reel carries half as much tape again, and gives you 50% EXTRA PLAYING TIME... 1800 feet of tape instead of the usual 1200 on a 7" reel!

The specially developed oxide coating of 'SCOTCH BOY' 150 tape is also thinner than usual. This new, potent coating gives exceptionally crisp and clear reproduction. Response to the higher frequencies is

particularly improved.

'SCOTCH BOY' Extra Play 150 tape is limp, flexible, strong, and easy to handle. It hugs the contours of recording heads, winds trimly, and tracks smoothly. It has an indefinite life in storage and is the ideal tape if you are an archivist.

'SCOTCH BOY' III, acetate-base tape, world-famous for faithfulness and clarity, is still available, of course, in lengths up to 1200 feet.



GO FOR THE TAPE THAT GIVES YOU BETTER PERFORMANCE AND 50% EXTRA PLAYING TIME

### SCOTCH BOYextra play

#### **MAGNETIC RECORDING TAPE 150**

with polyester base



MINNESOTA MINING & MANUFACTURING COMPANY LIMITED

LONDON . BIRMINGHAM . MANCHESTER . GLASGOW

### PRINTED CIRCUIT CONNECTORS



**EXNING ROAD · NEWMARKET · SUFFOLK** TELEPHONE: NEWMARKET 3181-2-3 TELEGRAMS: POWERCON NEWMARKET



Ferranti Valves for FM/AM Radio Receivers

The types illustrated are as follows: ECC85, ECH81, EF85, EABC80, EL84, EZ80, EM80.



FERRANTI LTD · GEM MILL · CHADDERTON · OLDHAM · LANCS
London Office : KERN HOUSE, 36 KINGSWAY, W.C.2



Series of High Fidelity Units

9 x 5 Elliptical Speaker Type 59T.

This unit is designed to give good quality at domestic volumes, it can be operated successfully in conjunction with a normally good receiver.

Where a Power Output Stage providing more than 4 watts is used, 2 or more speakers are recommended.

Flux Density, 8000 gauss (27,500 Maxwells) Frequency Response 40-12,000 Cps.



ELECTRO ACOUSTIC INDUSTRIES LTD

STAMFORD WORKS. BROAD LANE. TOTTENHAM, N. 15 TEL: TOTtenham 0505-9



New channelling and specification standards for mobile radio are being introduced in the United Kingdom and many parts of the world. The "Ranger", Pye's latest V.H.F. mobile, has been designed to anticipate these and will, in fact, meet specifications for the next ten years. The Pye "Ranger" therefore combines superlative performance with the maximum technical life. No matter what your channelling requirements the Pye "Ranger" will meet them.



Pye Corporation of America, 270, Park Avenue, Building A, New York 17, N.Y., U.S.A.

Pye Limited, Mexico City.

Pye Limited, Tucuman 829, Buenos Aires, Argentina.

#### PYE LIMITED

Phone: Teversham 3131

#### 3 amplitude modulated versions are available

W = 100 Kc/s. channelling for aeronautical and multicarrier schemes.

N = 60 Kc/s., 50 Kc/s. or 40 Kc/s. channelling.

VN=30 Kc/s., 25 Kc/s. or 20 Kc/s. channelling.

The Ranger has been designed to meet the following leading specifications.

U.S. Federal Communications Commission Canadian R.E.T.M.A.

Canadian Dept. of Transport

British G.P.O. existing and proposed specifications

Pye Radio & Television (Pty.) Ltd. Johannesburg, South Africa.

Pye (Canada) Ltd., 82, Northline Road, Toronto, Canada.

> Pye Pty. Ltd., Melbourne, Australia.

CAMBRIDGE

Messrs. Telecommunications, Jamestown Road, Finglas, Co. Dublin.

Pye Ltd. Auckland, C.I., New Zealand,

Pye (France) S.A. 29 Rue Cambon, Paris Ier

#### · · ENGLAND

Cables: Pyetelecom, Cambridge



Delaron

(by De La Rue)

### does a double act for you

You already know DELARON as a laminated insulant of precisely known dielectric values and mechanical properties which fully meet all British Standard and Ministry specifications at every grade. It is used as a controller of electricity, from loudspeaker spiders to insulating washers.

But do you know about the second half of the double act by DELARON laminates?

In its copper-clad form it is the basis of most of the printed circuits in radio, television, radar and electronic computors—the new, simpler and cheaper method of circuit manufacture.


You should use DELARON laminates. For information, advice and service get in touch with Dept. D8B Thomas De La Rue & Co Ltd 84-86 Regent Street, London, W1.



# "ALL-PURPOSE" Oscilloscope...Type 545

The Tektronix Type 545 is a "fast-rise" oscilloscope with high-performance characteristics. It can write the answers to the most difficult problems in high-speed pulse analysis on its screen. You have only to read them off . . . with full assurance of their accuracy.

But the Type 545 is not a specialized instrument, useful only in fast-rise applications. It is easily adapted to a multitude of other applications by inexpensive plug-in preamplifiers. Along with its unique sweep-delay facility, this plug-in feature helps make the Type 545 the most versatile oscilloscope you ever hoped for. Is the Type 545 the answer to your instrumentation problem?



#### MAJOR SPECIFICATIONS

#### Sweep Range

 $0.02 \, \mu \text{sec/cm}$  to  $12 \, \text{sec/cm}$ .

24 calibrated steps from 0.1  $\mu$ sec/cm to 5 sec/cm.

24 additional calibrated steps with accurate 5x magnifier.

Calibration accuracy within 3%.

#### Sweep Delay

Conventional, or triggered jitter-free delay 1  $\mu$ sec to 0.1 sec in 12 calibrated ranges.

Range accuracy within 1%, incremental accuracy within 0.2% of full scale.

Versatile Triggering
10-KV Accelerating Potential
Square-Wave Amplitude Calibrator
Balanced 0.2 µsec Delay Network
DC-Coupled Unblanking
Electronic Voltage Regulation

\*Type 545 — \$1450 (558£) plus price of desired plug-in units.



#### **Vertical Response**

With Type 53/54K Unit plugged-in — dc to 30 mc, risetime 12 millimicroseconds, sensitivity 0.05 v/cm to 20 v/cm in 9 calibrated steps, input capacitance direct — 20  $\mu\mu$ f, with 10x probe — 8  $\mu\mu$ f, with 50x probe — 2.5  $\mu\mu$ f.

\*Type 53/54K Fast-Rise Unit.....\$125 (48£)

#### OTHER PLUG-IN PREAMPLIFIERS

\*Type 53/54C Dual Trace DC Unit . . . . \$275 (106£)

\*Type 53/54D

Differential High-Gain DC Unit....\$145 (56£)

\*Type 53/54E

Differential Low-Level AC Unit....\$165 (63£)

Prices f.o.b. Portland (Beaverton), Oregon.

\*Plus duty if applicable.

Represented in Great Britain by
LIVINGSTON LABORATORIES, LTD.

Retcar Street, London N. 19 Archway 6251




### Tektronix, Inc.

P. O. BOX 831D . PORTLAND 7, OREGON, U.S.A.

CYpress 2-2611 • TWX-PD 265 • CABLE: TEKTRONIX

### KLYSTRONS

The range of Klystrons produced by the English Electric Valve Company comprises twelve standard types, two of which operate into the Standard X-band British Waveguide, whilst the remainder operate into the Standard American Waveguide 16. The frequency coverage can be varied, within certain limits, to meet the requirements of equipment designers. All valves are supplied with integral resonant cavity. Full particulars will be sent on request.



ENGLISH ELECTRIC VALVE CO. LTD.



Waterhouse Lane, Chelmsford Telephone: Chelmsford 3491

AP 300-37

### T.P.100...

#### the heart of

### High Fidelity

To Thermionic's growing range of top quality audio equipment comes the impeccable TP.100 Amplifier and Control Unit, made for the connoisseur of sound reproduction who seeks a degree of perfection demanding the complete re-creation of the original performance—nothing less, and The state of the s nothing-more.



#### MAIN AMPLIFIER

OUTPUT 10 Watts—OUTPUT
IMPEDANCE 3.75 and 15 ohms
RESPONSE 20-30,000 c/s within 0.25 db
DISTORTION 0.055 w total harmonic
DAMPING RATIO 20—BACKGROUND
better shan —85 db—SPARE
POWER 6.3 v./2.5 amps.; 300 v./40-50 mA. (Illustrated in Carrying Tray £1,0.0d.)


100000

#### CONTROL UNIT

4 INPUTS—8 SELECTORS including RIAA, FFRR, COL. LP, BRITISH and AMERICAN CRYSTAL, AMERICAN 78 —BASS AND TREBLE continuously variable ± 15 db—FiltER 5-7 Kc/s

(Illustrated in Wooden "Bookend" Stand £1,15,0d.)

AMPLIFIER AND £37.10s. COMPLETE







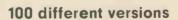
Bridge 30 v 275 ma

Bridge 30 v 800 ma



### CONTACT-COOLED SELENIUM RECTIFIERS





of flat-type rectifiers for voltages from 15 v to 600 v and current ratings ranging between 35 ma and 1,200 ma are included in our manufacturing programme.

An impressive figure testifies to their quality: 10,000,000 have been sold since 1950

SIEMENS & HALSKE AKTIENGESELLSCHAFT
BERLIN + MÜNCHEN

R. H. COLE (OVERSEAS) LTD.

2, Caxton Street · Westminster · London S.W.1

These Mullard Loading Coils represent the latest technique in splice loading of voice frequency cables, whereby the exact number of coils may be installed to meet current requirements. The coils are cast in 'Araldite' epoxy resin which gives complete protection against climatic conditions and permits the use of shapes which will occupy the minimum of space in the joint. As no filling with compound is necessary, the use of coils cast in 'Araldite' allows free passage of

plain speaking 'Araldite', as a potting or casting resin possesses qualities which make it ideal for use

excellent insulator, tough, flexible, highly resistant to 'tracking' and has a low power factor. It does not cause corrosion, provides complete protection against tropical

conditions and complies with service requirements relating to sealing of components.

'Araldite' epoxy resins have a remarkable range of characteristics and uses.

Please write now for full descriptive literature on Araldite Epoxy Resins.

gas in gas-pressurised cables.

They are used \* for bonding metals, porcelain, glass, etc.

metals and solid insulating materials are unparalleled. It is an

\* for casting high grade solid insulation.

with electrical components. Its powers of adhesion to

- \* for impregnating, potting or sealing electrical windings and components.
- \* for producing glass fibre laminates.
- \* for producing patterns, models, jigs and tools.
- \* as fillers for sheet metal work.
- \* as protective coatings for metal, wood and ceramic surfaces.

### 'Araldite'



Araldite' is a registered trade name.



aylor NEW

T.V. Waveform & Alignment Generator



### for all T.V. systems

(1) T.V. Pattern Generator.

(3) F.M. Signal Generator.

(2) A.M. Signal Generator with (4) T.V. Sweep Oscillator. variable audio output.

#### BASIC INSTRUMENTS INCORPORATED IN ONE

(1) 4 to 7 Mc/s.

(4) 30 to 45 Mc/s. (5) 45 to 80 "

(6) 85 to 145 Mc/s. (7) 150 to 230 ,,

8 to 14 " (3) 15 to 22 "

ALL ON FUNDAMENTALS

7 expanded bands cover frequencies:

#### T.V. PATTERN GENERATOR

T.V. PAITERN GENERATOR Modulation. All patterns FULLY INTERLACED with accompanying line and frame blanking synchronizing (and equalizing on 625, 525 lines) signals. Three gradation patterns providing relatively high, medium and low frequency transients. Cross grid pattern for linearity checking. Cross bar pattern on which 1.5, 2, 2.5, 3, 3.5, 4, 4.5 Mc/s definition bars can be displayed. Horizontal bars. Vertical bars with switched Mc. bars. White raster. Black raster.

Output-R.F. Three position attenuator, 0, -20 and -40 db relative

Output-Video. From cathode follower 2Kohms direct, positive or negative 3V peak to peak.

Output—Synchronizing. Additional sync, output from 2Kohms through  $8\mu F$  10V peak to peak positive going waveform comprising line and frame synchronizing pulses, interlacing signals (and equalizing pulses on 625 and 525 lines)

Audio. From cathode follower 2Kohms direct. Variable A.F. voltage at 900 c/s approx. 3V peak-to-peak maximum.

Optional mains lock facility.

#### ELECTRICAL TAYLOR

Mentrose Avenue, Slough, Bucks.

#### Main features of A.M. Signal Generator F.M. Signal Generator & T.V. Sweep Oscillator:

Frequency: 4-230 Mc/s in 7 expanded bands. Calibration accuracy: ±1%. Output: A.M. 100 mV, F.M. and sweep 3 mV. Attenuation: 0, -20, -40 db. Output impedance: 75 ohms unbalanced. Sweep frequency: 50/60 cycles. A.M. & F.M. audio modulation: 900 c/s approximately sinusoidal. A.M. modulation depth, F.M. deviation and sweep band-width all controllable.

Power supply: 105/125 V. or 200/250 V. A.C., at 40/100 c/s. Consumption

Weight: 20lb. Dimensions: 17in. × 9in. × 8in. (43 × 23 × 20 cm.).

LIST PRICE £75.0.0.

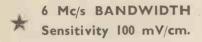
CREDIT TERMS AVAILABLE WRITE FOR LITERATURE

#### INSTRUMENTS

Telephone: Slough 21381. Cables: Taylins, Slough.

### NEW

# PORTABLE TELEVISION OSCILLOSCOPE



Entirely new time base circuit.

Extends to ~5 us/cm

Fully enclosed. Stowage for leads in removable door.

Built-in Stand.

★ Weighs only 19 lbs.

Here at last is the 'scope specially designed for the TV engineer. Small and light enough to carry around, its performance is far ahead of any other oscilloscope in its price class. It Incorporates an entirely new Miller-Multivibrator time base circuit with trace expansion continually variable to more than 20 cm. A I microsecond pulse can easily be opened out to 2 cm. The special sync. selector circuit facilitates solid synchronisation from small signals and provision is made to synchronise from the frame pulses in a complete TV Waveform. The signal amplifier has a Constant Bandwidth up to 6 Mc/s (3db) and a useful response to 10 Mc/s. Calibration allows accurate measurement of the applied signal. The Sensitivity is 100

For further details write to:



mV per centimetre and a frequency compensated attenuator is incorporated. The horizontal amplifier terminals are brought out for use with a wobbulator.

#### CHECK THESE FEATURES

against instruments costing more than twice the price.

Radar

PORTABLE OSCILLOSCOPE TYPE 301

£52 10s.

NETT TRADE

RADAR WORKS; TRURO ROAD · LONDON N.22

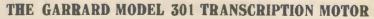
Telephone: BOWes Park 6641-2-3

# Garrard

AUDIO PERFECTION

TRANSCRIPTION MOTOR





The Garrard Model 301 Transcription Motor is recognised as supreme in its class. With its introduction a hitherto unattainable standard in the manufacture of High Fidelity Gramophone Components has been reached. Features that the enthusiast will appreciate are the suppression of switch clicks, the extra heavy balanced turntable and the very fine degrees of speed control available ... multi-speeds can be adjusted by approximately 2½%.

control available... multi-speeds can be adjusted by approximately 2½%.

Wow and Flutter have been reduced to the minimum, being less than 0.2% and less than 0.05% respectively. The unit is equipped for dual voltage ranges of 100 to 130 and 200 to 250 volts, 50 or 60 cycles according to the motor pulley fitted.

to the motor pulley fitted.

The Model 301 is finished in high quality grey tone enamel, is fully tropicalised and is supplied complete with a plastic stroboscope, a tube of special grease, all fixing screws, washers, template and instruction manual.

... see your Dealer now.

THE GARRARD ENGINEERING AND MANUFACTURING CO., LTD.

Swindon, Wilts, England



# The FIRST and ONLY Aerials with

The HIL-O incorporates a completely new principle whereby the Band I Dipol Driven Element is "Electronically coupled" to a Band III Resonator (Prov. Adrial Office Rock Pat. No. 21958/55). This eliminates the use of coupling bars, thus avoiding any impedance mis-match and at the same time has the advantage of utilising the Band I Elements on both Bands I and III. For example the HIL-O Model

HL402/4K (Band I Dipole and Director electronically coupled to 4 Band III elements) has an equivalent Band III performance to a 6-element Aerial. This same principle is a feature of the complete HIL-O range.

Junction Unit on

1 Down Lead only

OFFERING ALL THESE -ADVANTAGES -

- AERIAL ONLY FOR BOTH BANDS.
- 1 JUNCTION UNIT ONLY.
- 1 DOWN LEAD ONLY.
- NO FILTER UNIT REQUIRED.
- ACCURATE MATCHING.
- ALL CHANNEL COMBINATIONS.
- HIGHLY COMPETITIVE PRICE.

STOCK UP NOW!

MODEL HL402/4K

Band I "H" (Dipole and Director) Electronically coupled to 4 Band III elements for CHIMNEY MOUNTING.

17 HIL-O Models are available in all popular types of mounting, suitable for most areas, in any Band I/Band III channel combinations

> All Antiference Aerials incorporate features which are fully protected by Patents or are the subject of Patents applied for.

> > LIST 102/6

The Antiference range of aerials includes models for Bands I, II and III reception with provision for indoor and outdoor mounting.

CALL AT STAND 69

and see them all-you'll combine efficiency with economy!

ANTIFERENCE LIMITED · AYLESBURY · BUCKS DHB/2642

Telephone: Aylesbury 1467-8-9



# INTERNATIONAL ENDORSEMENT

for the largest range ever offered!

## HIGH FIDELITY EQUIPMENT by

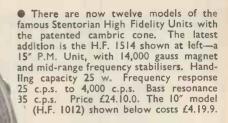
On our Stand at the Radio Show we are displaying testimony we have received from Canada, the U.S.A., South Africa, Australia


displaying testimony we have received from Canada, the U.S.A., South Africa, Australia and New Zealand, speaking with one voice in praise of our High Fidelity Equipment. This testimony—reinforcing that already received from leading experts in this country—proves that we have achieved our aim of High Fidelity at realistic cost. New items—shown for the first time at Earls Court—make this the largest range of such equipment ever offered, manufactured in a self-contained factory entirely devoted to High Fidelity research and production.

SEE THEM AT THE SHOW





47 & DI9 AND D21





⑤ Above is the new T.816—an 8" midrange and high frequency unit with a handling capacity of 15 w. when used with a 1,500 c.p.s. cross-over. Price £6.10.0. Tweeter Units are available at £4.4.0 and £12.12.0, the latter (T. 12) being illustrated at right.





The W.B. 12 High Fidelity Amplifier. Compact in design, employing only first-class components to ensure maximum reliability. Price £25. At left, the Bass Reflex Corner Console at £11.11.0—one of six ready-to-assemble cabinets now available.

See and hear these and all other W.B. lines at our London Office (109 Kingsway, W.C.2) any Saturday between 9 a.m. and 12 noon.

WHITELEY ELECTRICAL RADIO CO. LTD., MANSFIELD, NOTTS.

### built to the highest standard!



\* CABINET CAT, NO. CAB/01

A very high quality Cabinet in a modern design. Exterior veneered in a highly figured Walnut. Solid block-board lift-up top with all interiors veneered in Sycamore. Full silk front. 27in. x 16in. x 32in high.

CASH ONLY

Packing and carriage 15/-.



#### \* RADIO & RADIOGRAM CHASSIS

CHASSIS

Superhet. Chassis of Latest Design and Technique. General Specifications applicable to all models

A.C. 200/250 volts 50 cycles only. Suitably lit multi-coloured glass dial of the horizontal type. Slow motion tuning drive. Full provision of Automatic Volume Control, Negative feed-back from output transformer secondary. Sockets provided for Aerial, Earth, Gram, Pick-up and Extension Speaker. Connections provided to Gram. Motor controlled by Chassis On/Off switch. All inductances have an exceptionally high Q value. The Audio Section is designed for first rate reproduction on Radio and Gramophone. The tone controls have been given an extra wide range to embrace all types of recordings.

CAT. NO. CR/A: 5-valve Superhet, 3 wave-bands. 12 Gns. Packing and carriage 12/6.

CAT. NO. CR/AFM47: 7-valve Superhet with F.M./VHF Band (4 wavebands) 23½ Gns. Or on Credit Terms. Packing and carriage 15/-.

CAT. NO. CR/AFM49/PP: 9-valve Superhet with F.M./VHF Band (4 wavebands). Push-pull output including 2 loudspeakers. CASH 26 Gns. Or on Credit Terms. Packing & carriage 15/-



CABINET CAT. NO. CAB/02 A well-designed Bureau-type Cabinet in a medium size. Veneered in a highly figured Walnut. Outside dimensions, length 29½in., depth 16in., height 32in. Sloping control panel on right-hand side approx. 13in. x 10½In. Removable baseboard on right hand side approx. 13½in. x 13in. Large record compartment inside the cabinet, located at the top on left-hand side.

CASH ONLY

Parking and corriege 20L.

Packing and carriage 20/-

#### F.M./VHF TUNERS

Self powered. Six valves with grounded grid RF stage followed by additive mixture using a FCC85 twin triode in sealed permeability tuned unit. Two I.F. stages ensure maximum gain with 6AL5 double diode as ratio detector.
Frequency coverage of 85-101 megacycles allows adequate overlap. Very finest quality throughout



CAT. NO. FMT/A

Complete Unit in Cabinet with Magic-eye tuning. Boxed, 13in. long x 64in. overall depth x 74in. high (approx.).
Or on Credit Terms.
Packing and carriage 12/6.



CAT. NO. FMT/B

Chassis only excluding magic-eye. Unboxed, 113in. long x 53in. overall depth x 4in. high.

CASH £13.15.0

Packing and carriage 12/6.

\* Loudspeakers, Gram Amplifiers, Tape Recorder equipment, etc., available at keenest prices.

Send for large illustrated catalogue



\* CABINET CAT. NO. CAB/03

A magnificent Bureau-type Cabinet of the very highest quality in specially selected Walnut veneered exterior. Light Sycamore interior with Rexine lining to match. Outside dimensions, length 34in., depth 17½in., height 33in. Sloping control panel on righthand side approx. 16in. x 10½in. Removable baseboard on right side approx. 15½in. x 15in. Two full-sized felt lined compartments in the lower half.

CASH 161 Gns. CASH 161 Gns.

Or on Credit Terms.

Packing and carriage 25/-



Specially designed for the amateur builder, these Disc Players consist of the latest four-speed Automatic Record Changers, complete with crystal turnover pick-up head for long-playing and standard records, mounted on sycamore-lined base. Supplied complete with fitted mains lead and screened pick-up lead, ready for connecting up. ready for connecting up.

CASH 10 Gns.

Packing and carriage 7/6.

#### AUTOMATIC RECORD CHANGERS

All automatic Record Changers are of the

All automatic Record Changers are of the latest type and unused.

CAT. NO. RC/A: This is the latest multispeed changer incorporating 16 r.p.m. for 'talking-books,' and arrangement for manual control. Fitted with high fidelity Crystal Turnover Pick-up Head. A.C. mains 200/250 volts, 50 cycles only.

CAT. NO. RC/B: Latest Garrard RC88 model, fitted with GC-2 Crystal Turnover Pick-up Head. A.C. 200/250 volts, 50 cycles.

Packing and carriage 12/6.

ALL FULLY GUARANTEED

Generous extended credit terms on orders exceeding £15.
Dealers supplied at full discounts.

All enquiries (excluding Northern Area) to:-

### DOMESTIC

DIRECT SALES LTD.

90 JUDD ST., LONDON, W.C.1. **TER 9876**  Northern enquiries only (not Scotland and N. Ireland) to:-

### NA VALUE AND

MARLBOROUGH ROAD, ALTRINCHAM, CHESHIRE

Telephone enquiries: ALTRINCHAM 4045



by J. Christopher Heal F.S.I.A.

This cabinet is designed to house the QUAD II Amplifier, Control Unit, FM Tuner and suitable record player - each unit being skilfully placed to give full

> and effective control even from the comfortable depths of your armchair.

- Control Unit & FM Tuner tilted to give greater visibility and easier control.
- The Amplifier is fixed in a well-ventilated lower compartment.
- The lid covering the control panels opens to provide space for sorting records.

The price of the cabinet only, in Mahogany and Rosewood, is £30 -obtainable direct from

HEAL'S, 196 Tottenham Court Road, London, W.1

or through your local Hi-Fi suppliers





HUNTINGDON, HUNTS . Telephone: HUNTINGDON 361

Designed to protect electronic instruments and other sensitive equipment from VIBRATION and SHOCK

Type GB 896

(A.R.B. Ref. No. E3518) For loads from 2 to 35 lbs.

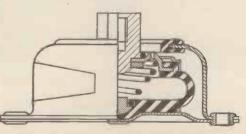
"BARRYMOUNT" Air-damped Isolators have been specially developed to provide assured protection for sensitive equipment against vibration and shock. An outstanding feature is their remarkably uniform performance over the full rated load-range.

Over 1,000,000 go into use every year for the protection of every type of air-borne equipment, from the lightest and most delicate instruments and electronic devices to apparatus up to 140 lbs. weight.

- Superior vibration isolation.
- Improved shock absorption.
- Low permanent set and drift.
- Operation over wide temperature range.
- Minimum side sway.
- Wide load range with uniform performance.



Outstanding in design



Simple in construction

MADE IN ENGLAND UNDER LICENCE

AIR-DAMPED

FROM BARRY CONTROLS INC. OF U.S.A.

Write for technical bulletins:

CB5

ISOLATORS

CEMENTATION (MUFFELITE) LTD., 20 ALBERT EMBANKMENT, LONDON, S.E.11 (RELiance 6556)

### PRESENTING

#### LONDON'S NEWEST HI-FI We are proud to present the products of

these Internationally famous Makers chosen by our Experts at the recent

#### AUDIO FAIR

and now available to every Audiophile on the M.O.S. Personal Credit Plan.

GARRARD RONETTE WOOLLETT WHARFEDALE LEAK ROGERS COLLARO GOODMANS BURGOYNE G.E.C. CONNOISSEUR W.B. LOWTHER E.A.R. ACOUSTICAL OUAD

**Departments** covering HI-FI TAPE RECORDERS TELEVISION RADIOGRAMS REFRIGERATORS TEST METERS ELECTRICAL APPLIANCES ELECTRIC TOOLS

SERVICE DEPT.

staffed by a team of qualified Technicians offering a 24-HOUR Service.

We detail right selected Equipment available to you by Credit Sale (9 equal monthly payments) or Hire Purchase terms. The latter can be extended up to 18 months for amounts over £50, the Equipment being despatched to you shortly after receipt of the initial deposit.

Export Prices are shown separately for easy Import facilities.

SPECIAL OFFER -

the famous

BURGOYNE 8 VALVE RADIOGRAM CHASSIS R.G.I. YOURS

for the first of 9 equal monthly payments of

only 51/4 Carriage & Packing 7/6. Cash Price 22gns.

NO CHARGES

F	I SHOWROOM	CA	SH		CREDIT SALE 9 mthly.	P	UR	sit	ASE 12 mthly	Pi	POF RIC net	Ę	
	BRITISH MADE EQUIPMENT				pmts.		50% pmts.						
	Amplifiers (complete)	£	s	d	01	£	5	d	01	£	s	ď	
	Acoustical Quad Mk. II Acoustical Quad F.M. Armstrong 105 AM/FM		0	0	103/1				38/11	42	0	0	
	Acoustical Quad F.M.	30	9	0	74/5		0		28/3	21	0	0 -	
	Armstrong 105 AM/FM	37 25	0	0	90/6	18	10	0	34/4	26		2	
	Armstrong 105 AM/FM Armstrong F.C. 48 Leak TL10 and Point One Rogers RD Junior W.B. 12 Hi-Fi	28	2 7	0	61/4 70/4	14	11	6	23/5 26/3	17 28	8	9	
	Rogers RD Junior	26	0	ŏ	63/7	13	3	0	24/2	26	0	0	
	W.B. 12 Hi-Fi E.A.R. Mullard 510	25	0	0	61/1		10	0	23/4	25	0	0.	
	E.A.R. Mullard 510	18	18	0	46/5	9	9	0	18/3	18	18	0	
	Loudspeakers												
	Wharfedale W15CS	17	10	0	42/9	8	15	0	17/1	17	10	0	
	Wharfedale W15CS	17	10	0	42/9		15	0	17/1	17		0	
	" W12CS	10	5	0	26/1	5	2	6	11/-	10	5 15	0	
	Super 8CSAL	7	6	11	21/3 19/8	3	13	6	9/2 8/7	5	5	ŏ	
	G.E.C. Metal Cone	9	5	0	23/11	4	12	6	10/2		13	7	
	Goodmans 150 Mk. II	10 1 24	15	9	27/4	5 12	8	6	11/6	10 17	15 10	0	
	Audiom 60	9	2	9	59/3 23/8	4	11	6	22/8 10/1	9	2	9	
	,, Axiom 22	15	9	0	35/6	7	14	6	15/4	15	9	0	
	", Super 12CSAL ", W12CS ", Golden 10 ", Super 8CSAI. G.E.C. Metal Cone Goodmans 150 Mk. II ", Axiom 80 ", Audiom 60 ", Axiom 22 ", Axiom 102	10	7	9	26/5	5	4	0	11/2	7	10	0	
	Tuner and Radio Chassis												
	Chanman S5 or S5 Export	22	8	0	54/9	11	4	0	21/2	16	0	0	
	,, S6BS (Bandspread)	46	4	0	112/8	23	2	0	42/10	33	0	0	
	Chapman S5 or S5 Export  "S6BS (Bandspread)  "S5 or S5E (F.M.)  "F.M.81 Mk. II  "F.M.82 (powered)  "R G.18 value Plaran Chassis	34	2	6	83/5	17	1	3	31/7	24	7	6	
	F.M.81 Mk. II	22 25	1 4	0	54/- 61/11	11 12	19	6	20/10 23/6	15 18	0	0	
	R.G.1 8 valve R'gram Chassis	23	2	0	51/4	11	11	0	19/3		10	0	
	Gramophone Motor Units		_						1010			_	
	Garrard RC98 Changer	19 12 1	7	7	47/4 31/4	9	13	9	18/8	14	6	6	
	Collaro RC54 Changer	13 1	7	0	34/1		18	6	13/-	10	0	0	
	,, 2010 and Pickup (T)	19 1	0	0	47/8	9	15	0	18/11	14	1	6	
	,, 2010 less Pickup (T)	14 1	8	0	36/5	7	9	8	14/11 26/6	10 20	15	0	
	Garrard RCJ80 Changer Garrard RCJ20M  Collaro RC54 Changer , 2010 and Pickup (T) , 2010 less Pickup (T) Connoisseur Variable (T) Garrard 301 (T)	28 1 26	8	2	66/7	13	4	1	24/6	19	0	0	
							_			-			
	Pickups with L.P. and Std. Heads			_	404			10	0.10	,			
	Decca X.M.S. (complete)	6 1	1	7	18/5 56/4	11.	7	10	8/2 21/8	15	17	6	
			i	3	32/4		10	8	13/5	7	11	0	
	Leak Diamond and Transformer	21 1		9	53/9	11	0	0	20/10		0	0	
	Tons Broadens and Dasks												
	Tape Recorders and Decks	50	8	0	1 99 /9	25	4	0	46/8	50	8	0	
	Editor 2-speed Standard L.P. Tape	65	2	0	123/3 159/1	32	11	Ö	60/4	65	2	0	
	Editor Super Hi-Fi Playtime (complete)	31	4	6	76/4	15	12	6	29/-	31	4	6	
	I lay time Fius	36 1		0	89/10	18 42	8	0	34/- 77/10	36		0	
	Vortexion 2A	84 99	0	0	205/4	42	10	0	91/9	84 99	0	0	
	Ferrograph 2A/N or 2A/NL Ferrograph 2A/NH Collaro Tape Transcriptor Wearite 2A Tape Deck Truvox Mk. III U Deck Lane Mk. VI Deck	79 1	16	ŏ	195/1	39	18	0	74/-	79		0	
	Ferrograph 2A/NH	90	6	0	218/6 48/11 85/7	45 10	3	0	83/8	90	6	0	
	Wearite 24 Tape Deck	20 35	0	0	85/7	17	10	0	19/2 32/5	20 35	0	0	
	Truvox Mk. IIIU Deck	24	3	0	59/1 45/3	12	1 5	6	22/8	24	3	0	
	Lane Mk. VI Deck	18	10	0	45/3	9	5	0	17/11	18	10	0	
	Microphones												
	Acos Mic-16 (30/10.000)	12 1	12	0	31/4	6	6	0	13/-	12	12	0	
	Acos Mic-16 (30/10,000)  Lustraphone VR53 Ribbon  LFV Tubular Dynamic	9 :	19	6	25/6		19	9	10/10 9/11		19	ß	
	" LFV Tubular Dynamic	8 .	18	6	23/2	4	9	3	9/11	8	18	6	
	Microphones (Ronette)												
	Microphones (Ronette) MADE IN HOLLAND												
	RFC Studio	8 1	15	0	22/9 26/8	4	7	6	9/9 11/3	8	15	0	
	RFC Studio	10 1	19	6	26/8	5	5	0	10/10	10	10 19	6	
	R572L ditto low impedance	11 1	19	6	29/11	6	0	0	12/6	11	19	6	
	R474 Studio Multicell Miniweight	15	15	0	38/5	7	17	6	15/7	15	15	0	
	Miniweight	3	ız	0	11/4		_			3	12	0	
	RECORDERS MADE IN GERMANY												
	Grundig TK5	54	12	0	133/5	27	6	0	50/8		12	0	
	" Stenorette	38	17	0	95/-	19	8	6	36/-	38	17	9	

#### MAIL ORDER SUPPLY CO. E. & G.

The Radio Centre

33 Tottenham Court Road: London: W.I: Tel: MUS 6667



### TECHNICIANS AND ENTHUSIASTS WHO KNOW SPECIFY

H4T AM/FM







AMPLIFIERS Pre-Amps Power-Amps

COMPLETE RECORDERS

ALL PRODUCTS ARE FULLY GUARANTEED AND BUILT TO HIGHEST TECHNICAL SPECIFICATIONS



FM (V.H.F.) TUNER Complete chassis self-powered £17.10.3 Including P.T.

F3 RADIO/RADIOGRAM CHASSIS 5 valves, Superhet £14.11.11 Including P.T.



with B.S.R. latest model Monach 4-speed automatic record changer with crystal Spring-suspended on a metal

£10-10-0 Including P.T.

SAFETY BABY ALARM

Perfectly safe. No hum Ready to use.
Nursery and sub unit. £9.9.0

Complete Including P.T



CRYSTAL RECEIVER TUNER

Ideal for tape recording. Med, and long wave-

£2.8.8 Including P.T.

Leaflets sent on request.

Retailer enquiries are invited.

Full trade facilities available.

#### DULCI COMPANY LIMITED

97-99 Villiers Road, London N.W.2. Telephone: WILlesden 6678 Manufacturers to the trade of High Grade Radio and Electronic Equipment




Murex 'Sincomax' Magnets with an alloyed bond between magnet and soft iron, continue to give accurate and reliable service in this and many other applications.

MUREX LTD. (Powder Metallurgy Division) RAINHAM · ESSEX · Rainham, Essex 3322 Telex 8632 · Telegrams: Murex, Rainham - Dagenham Telex

Photograph by courtesy of British Physical Laboratories Ltd.

London Sales Office: CENTRAL HOUSE, UPPER WOBURN PLACE, W.C.I. EUSton 8265



## **Band-Leading Types**

Just as the chosen few are recognised for their talent and versatility, so on all three bands we are nationally renowned for aerial installations: guaranteed and insured. The wise dealer places the responsibility with us, saves himself trouble and gains a good profit.



And remember that we operate a countrywide television repair service, including visits to customers' homes if required, all at generous trade terms.

There are Belcher branches throughout England. Phone us or send a postcard. Our Branch Manager will gladly discuss our service in detail.

HEAD OFFICE: 59 Windsor Road, Slough, Bucks. PHONE: Slough 24501
BRANCHES: Bath Bedford Bolton Derby Exeter Hanley Hornchurch Leicester Lewes Lincoln
Maidstone Reading Slough Southampton Stockton-on-Tees Worcester York

T.V. Aerial Installations Dealers Service Facilities Domestic Electrical Repairs

## For extra business, extra profits . . .

display these brands on your counters, in your windows. Be sure customers see that you are their nearest stockist





Black & Decker

Biggest daily sale on earth DAILY MIRROR moves goods nationally, regionally, LOCALLY

# These famous advertisers are using the DAILY MIRROR

12,789,000 readers of the Daily Mirror will see their advertisements.

That's one in three of all shoppers in your area.





## HARTLEY-TURNER "315" LOUDSPEAKER

Power Handling Capacity

15 Watts Peak A.C.

Flux Density

14,000 Gauss

Voice Coil Impedance 4 or 15 ohms. (Please state on order)

Fundamental

Resonance

30 c/s

Frequency Coverage 25 c/s-15 Kc/s.

Chassis

Die Cast non-magnetic alloy

Overall diameter

12½in.

Overall Depth

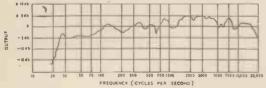
6lin.

Nett weight

7 lbs. 9 ozs.

Packed weight

9 lbs. 9 ozs.



## **Retail Price 10 Guineas**

(Carriage paid in Great Britain)


Hartley Equipment will be on show at the Siemens Ediswan Stand No. 19 at the Radio Show, Earls Court.

## H. A. HARTLEY CO. LTD.

66, WOODHILL, WOOLWICH, LONDON, S.E.18.


Phone: Woolwich 2020. Ext. CB32

## ARE YOU SEARCHING?



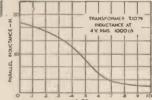
QUALITY HIGH

Make contact with Ardente Acoustic Laboratories Limited, for details of high-quality Miniature Earphones, Transformers, Switches, Volume Controls, Plugs and Sockets; also of the widely-known ARDENTE Hearing Aids.



·315" x ·425" x ·530"

SUB-MINIATURE TRANSFORMER



Of robust construction; its unique design of laminations enables Transformer characteristics to be closely controlled, despite its small size. Weight: ·12 ozs. Lead-out wires are colour coded for phase sense of windings applications.

Specially designed apparatus, capable of detecting one short-circuited turn of 50 SWG in 5,000 turns, is used in manufacture to safeguard against premature failure caused by electrolytic action on the fine wire at short-circuited points.

comprehensive range is available. A typical example is a Transformer with primary inductance of 100 Henries with no D.C. in the winding. The graph shows variation of primary inductance with D.C. in a similar unit.

Special designs of Transformers are produced to meet individual requirements.

#### THE MINIATURE EARPHONE

will be featured in a following advertisement; details will gladly be sent on request.



Details on request to

ARDENTE ACOUSTIC LABORATORIES LTD. 8-12 Minerva Road, North Acton, London, N.W.10 Telephone: ELGar 3923 (5 lines)



Our range of miniatures
will soon include
Hermetically-sealed connectors,
Pressure-tight connectors,
Quick-release connectors,
Co-axial connectors,
High-voltage connectors,
Combination Plugs and Sockets
incorporating standard pins,
co-axial or high-voltage connections.

Full technical data and illustrated leaflets forwarded on request: ELECTRO METHODS LTD. 12-36 Caxton Way, Stevenage, Herts. Telephone: Stevenage 780 miniature
ELECTRICAL
CONNECTORS
AND TERMINALS

A new comprehensive range of miniature plugs, sockets, printed-circuit connectors and terminals, specially designed and moulded in melamine, with gold-plated contacts, for use in Electronics, Aeronautics, Instrumentation and Industry.

NOW AVAILABLE FOR PROMPT DELIVERY



# Looking for a Radiogram

-that's better-than-ordinary

In these days of automation, we, at Armstrong, adhere even more closely to our principle of individual craftsmanship—for has it not made our name synonymous with all that is excellent in high-quality reproduction. Our first thought is always to evolve the best design and select the finest components, to give the Armstrong standard of performance. With some trepidation we then add up the cost . . . but, to our relief, find that we can still offer a quality article at little—if any—above the ordinary commercial price.



#### The Super

RIANON ELECTRIC Ltd. LONDON NW10

Bass and Treble Speakers with Crossover Network Ba-watt Push-pull amplifier High Fidelity auto-changer with Studio Turnover Crystal Pick-up The latest in gramophone technique

£90.8.0 (AM/FM Model: £102.8.6)



Telephone Willesden 2116



Cobbold Rd., Willesden

#### The Twin

♠ Armchair control by unique "hopper" arrangement ♠ Twin 10in. Speakers ♠ 8-watt Armstrong Chassis ♠ Compact cabinet for smaller rooms £62.16.0 (AM/FM Model: £74.16.6)

#### The Standard

£76.4.0 (AM/FM Model: £88.4.6)



\* Hire Purchase facilities available.

 				*******		e banana		
Post this Purchase a Television	and H	ome Tr	ial fa	cilities er	· Acme	erone V	Alienlace	a m d
Name				******	*********			
Address						*******		
********								

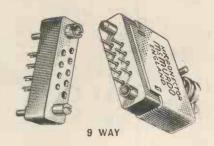
WW



8 WAY

## \* STANDARD CONNECTORS

in 8, 12, 18 and 25 way Low priced Unitor Natural colour Nylon-PF moulding Silver plated contacts Breakdown voltage 3.5 KV



### \* MICRONECTOR

in 9, 18, 26 and 34 way Precision miniature connector Brown Nylon-PF moulding Gold plated contacts Breakdown voltage 2.4 KV

# McMURDO connectors

Covers can be supplied for either plugs or sockets or both in all these types.

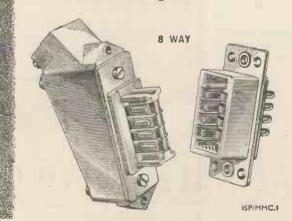
## \* STRIP CONNECTORS

in 2, 4, 6, 8 and 10 way Inexpensive flat connector for Printed Circuits Woodflour-filled PF moulding Cadmium plated contacts Breakdown voltage 3.5 KV



## \* RED-RANGE CONNECTORS

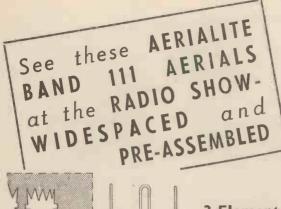
in 8, 16, 24 and 32 way
Medium priced
Low insertion force — self-aligning
Red Nylon-PF moulding
Gold plated contacts
Breakdown voltage 3.0 KV

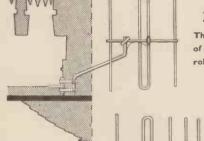


Full details on request

THE MCMURDO INSTRUMENT CO. LTD. ASHTEAD, SURREY.

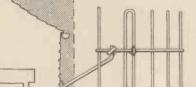
Telephone ASHTEAD 3401





## 3 Element

These new aerials are of light yet extremely robust construction.



5 Element

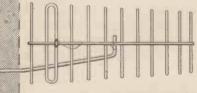
Different fittings available

8 Element

For long distance reception.

PIII

II Element High forward gain of 15db.



## **Double 5 Element**

For fringe areas:- 2-five element arrays, cross boom, connector box & matching lines.

> STAND 51

## AERIALITE LTD

HARGREAVES WORKS, CONGLETON, CHESHIRE.

Head Office & Cable division:- Castle Works, Stalybridge, Cheshire

## YOU'RE ON THE RIGHT TRACK with

## EGEN

## components

In design, dependability, accuracy and freedom from wear these Egen components are quite outstanding. They are backed by unrivalled experience of the requirements of television and electronic equipment manufacturers.



#### **DUAL POTENTIOMETERS**

with concentric operating spindles. Incorporating many outstanding design features, including multiple contact rotors and thorough screening between sections. Control

spindles can be supplied to suit customers' requirements. Type 136 less switch. Type 137 with SPST switch. Type 138 with DPST switch.

#### PRE-SET POTENTIOMETERS

Completely enclosed in high-grade phenolic mouldings. Solder tags heavily silver-plated for quick soldering. Fully insulated spindles with integral control knobs. Tapped for 2-hole 6 B.A. fixing on \( \frac{3}{4}\)" centres. Type 126, wire-wound. Type 127, carbon.





<sup>2</sup>/<sub>8</sub>" diameter: utmost reliability within a very small compass. Positively located soldering tags, silverplated for easy soldering. All steel parts rustproof. Standard values available, from 5000 ohms to 2 megohms. Type 115 less switch,

Type 105 with specially designed 2-pole Q.M.B. switch.

#### CONCENTRIC SWITCH POTENTIOMETERS



Thorough screening between switch and potentiometer. Concentric operating spindles give independent operation of switch or potentiometer with 'one-control' simplicity. Quick make-and-break action mains switch. Knob location to suit specified requirements. Type 154 with SPST switch, Type 155 with DPST switch.

The wide range of EGEN controls includes also: Standard Carbon Potentiometers Type 102, Pre-set Resistors, Inductance Coil Assemblies, Sub-Miniature Potentiometers, (for use in miniature electronic apparaţus) and TV Aerial Plug and Socket.

#### EGEN ELECTRIC LIMITED

CHARFLEET INDUSTRIAL ESTATE

CANVEY ISLAND . ESSEX . Phone: Canvey Island 691/2

# useful information on ceramic insulation..



all branches of the electrical industry we are issuing this loose leaf catalogue, containing information (which will be kept up-to-date by the issue of additional pages) on our ceramics.

We invite you to send for a copy of this

catalogue, the reference number of which is R.T.5

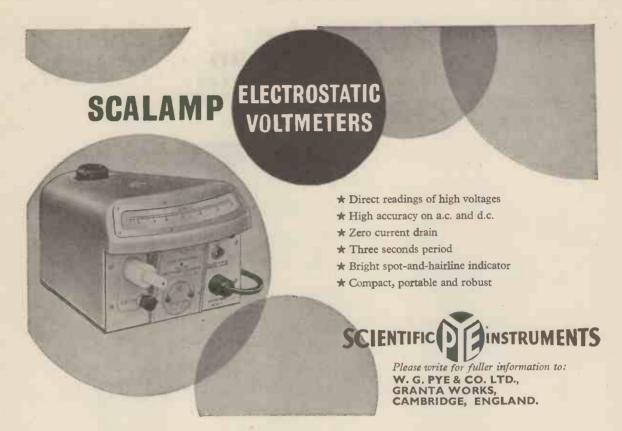


TAYLOR TUNNICLIFF & CO. LTD., EASTWOOD, STOKE-ON-TRENT

Tel. Stoke-on-Trent 25272-5

TAYLOR TUNNICLIFF (REFRACTORIES) LTD., ALBION WORKS, LONGTON, STAFFS.

LONDON OFFICE: 125 HIGH HOLBORN, W.C.1 Tel. Holborn 1951-2



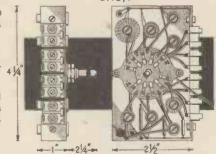


CP.3/370pF and CP.3/500pF. These 3 waveband Coil Packs are available for use with either 370pF or 500pF tuning condensers. The coverages are: Long Wave 800-2,000 metres, Med. Wave 200-550 metres, Short Wave 16-50 metres. Designed for use with Jackson Bros. Full Vision Drive or SL.8 Spin Wheel Drive. Retail Price of each unit: 32/- plus 12/9 P.T.—Total 44/9.

CP.3/G. As above but with-Gram. position, suitable for use with 500pF tuning condenser: 39/- plus 15/7 P.T.—Total 54/7.

CP.3/F. This Coil Pack is for use with a 500pF tuning condenser and covers the standard Long, Med. and Short wavebands with the addition of the band 50/160 metres. This covers the Trawler Band, Aeronautical and the 80 and 160 metre Amateur bands: 49/plus 19/7 P.T.—Total 68/7.

CP.3F/G. As CP.3/F but with gram. position: 57/- plus 22/9 P.T.-Total 79/9.



CP3/F

CP.4/L and CP.4/M. These compact 4-station Coil Packs are available for either 1 Long Wave and 3 Medium Wave stations (CP.4/L) or 4 Medium Wave stations (CP.4/M). They are fully wired and require only four connections for use with any standard frequency changer valve. 25/- plus 10/- P.T.—Total 35/-.


CP.4/G and CP.4M/G. As CP.4/L and CP.4/M but with provision for Gram. position. 31/- plus 12/5 P.T.—Total 43/5.

See Technical Bulletin DTB.9 for details of all Coil Packs, 1/6.

Available from all reputable stockists or direct from Works. Send 1/- in stamps for General Catalogue covering full range of components.

## DENCO (CLACTON) LTD, 357/9 OLD ROAD, CLACTON-ON-SEA, ESSEX.


STOP PRESS: MAXI-Q F.M. TUNER UNIT assembled and valved at £9/19/6 inc. Power Pack at £3. OSRAM F.M. TUNER completely assembled and valved at £30/16/0 inc. MULLARD 8 VALVE 3 WATT HI-FI AMPLIFIER 16 swg Aluminium punched chassis, 10/6. Complete metalwork for the T.C.C. Printed Circuit version of the OSRAM 912 AMPLIFIER, 15/-. "MULLARD 5-10" PRE-AMPLIFIER CHASSIS AND FRONT PANEL, Type "A" 8/6—Type "B" 12/6. Separate printed gold finished panels available, Type "A" 1/6—Type "B" 2/6.





# Two Programmes on one cable

With the minimum of complexity



Our manufacturing specification for television relay cables ensures very low cross-talk couplings within the cable. This provides for satisfactory common carrier operation with consequent simplification of system design. Further details of the BICC standard range of TR8 cables are contained in Publication TD T 20 available on request.

BICC

## TELEVISION RELAY CABLES

Polythene insulated and sheathed, screened quad cables.

### don't be put off BECAUSE THE PRICE IS SO LOW!

If you are thinking of buying a high fidelity amplifier you cannot afford to be without

armst



PRICE £29.10.0

COMPLETE WITH CONTROL UNIT

**OUTPUT: 10-12 watts Ultralinear** 

FREQUENCY RESPONSE: 10-100,000 cps within IdB from 15-30,000

DISTORTION: Less than 0.1% total harmonic at 8 watts HUM LEVEL: Better than 80dB down

ost this coupon for descriptive literature and details of Hire Purchase, lome Trial facilities and Guarantee. BLOCK CAPITALS PLEASE

This Amplifier is used in the Armstrong SONIXGRAM equipment. It has connections and power supplies for Radio Tuner and Tape Deck. We would recommend, of course, the FM 56 VHF Tuner and PABO-1 Tape Pre-Amplifier and Erase Unit, which have been specially designed for use with the A10. We shall be pleased to give you a full demonstration of this and other models at our Warlters Road Showroom (open 9-6 weekdays and Saturdays).

★ See details of other models in our range on pages 52, 74 & 169

ARMSTRONG WIRELESS & TELEVISION CO. LTD. Wariters Rd. London, N.7. NOR 3213

## IE CENTRE FOR QUALITY EQUIP

## LARGE, UP-TO-DATE STOCKS 🖈 PROMPT PERSONAL SERVICE

#### \* STOCKS

Tele-Radio (1943) Ltd. offer a permanent and completely up-to-date display of to-day's best and most varied audio-electronic equipment in all its branches. Information and advice gladly given without bias or obligation. H.P. facilities available.

#### \* DEMONSTRATIONS

Available at any time in well-stocked showroom. Efficient switching arrangements make side-by-side comparisons particularly easy.

#### \* OVERSEAS ORDERS

We are specially organised to despatch equipment of all kinds to all kinds to customers overseas.

#### \* HOURS OF BUSINESS

9 a.m. to 6 p.m. daily (1 p.m. Thursdays).

#### \* Packing and Postage extra.

#### **AMPLIFIERS**

#### Kits and Complete

Armstrong A.10 Ultra-			
linear Amplifier with Pre-			_
Amp Tele-Radio" Williamson"	£29	10	0
Kit (list price value £29)	£25	0	0
Tele-Radio" Williamson"		•	
assembled and tested	£29	15	0
Tele-Radio P.A.I. Economy			
Pre-Amp. in kit form			6
Ready built and tested	£8	18	6
Rogers Junior with pre- amp. control unit	£26	0	0
Osram "912" with pre-	LAU		•
amp. stage, complete kit	€23	18	3
Osram "912" Tele-Radio			
kit	€19	9	0
Quad Mk. II and Pre-Amp.		0	0
Leak Point One Pre-Amp	£28	7 10	0
Leak Mk. II Varislope	£16	16	0
Unitelex U.L.3, Ultralinear	~ 10	10	
with built-in matching and			
controls			6
R.C.A. with Pre-Amp		0	0
Rogers F.M. unit	£24	17	0

LOUDSPEAKERS	
G.E.C. Metal Cone Speaker £9 5	0
G.E.C. 'Presence'	
Unit£3 19 G.E.C. Octagonal	6
Cabinet for same £13 13	0
WHARFEDALE	_
Super 8 CS/AL £6 19	
Golden 10 £8 3	3
Golden C.S.B £8 17 10" Bronze C.S.B. £5 11	6
W.12CS £10 5	0
Super 12CS/AL £17 10	
W.15CS £17 10	0
GOODMAN Axiette £6 18	6
Axiom 150 Mk,  1 £10 15	9
Audiom 60 £9 2 Audiom 70 £14 10	9
WB HF/1012 £4 19	9
T.S. LORENZ	
LPH.65 Tweeter £1 19	6
LP.312-2 12in. Unit and bui	
in Tweeters £14 19	6
(less unit) £22 7	6

## PICK-UPS, MOTORS

ACOS with 2			
H.G.P. heads			
(78 and LP)	£5	16	5
COLLARO Tran-			
scription PX	€5	7	5
COLLARO Studio			
DECCA XMS with		_	Ť
78 and LP heads	86	15	7
CONNOISSEUR	200		٠. '
with one head			
(diamond)	€12	9	10
CONNOISSEUR	~	-	
head with dia-			
mond (78 or LP)	€9	8	5
LEAK Pick-up with	~ /	_	_
L.P. Head and			
diamond stylus	€12	- 1	5
LEAK Head with			
diamond (78 or			
LP)	£8	3	4
LEAK input trans-		-	
former	£1	15	0
COLLARO 2010			
Transcription			
motor	£14	18	0
With PX P.U.	£19	10	0
GARRARD 301			
Terrorisation	121	0	

#### Tape Recorders—Test Equipment—Components—Accessories—Books NEW-AUDIO ELECTRONIC CATALOGUE

Packed with valuable information for all those who deal with audio-electronic equipment as a hobby or professionally. Includes components, chassis, tools, transformers of every type, oscilloscopes, meters; tape, record and radio reproducing equipment etc., etc. Available shortly. (Post free 1/3.)

#### LONDON'S AUDIO-ELECTRONIC CENTRE

EDGWARE ROAD. LONDON,

Telephone: PADdington 4455/6

(Our only address)

Transcription... £26 8 0

## —Great Britain's Valve Mail-Order House—ANNOUNCING REDUCED PRICES



ZALY	110	01101	. 14 6		DU	CLD		RICL	, 5				-		
BRIMAR FERRANI *D15	and FI 10/6	6L6G 6L7 6N7GT	24/4 22/3 24/4	OM10 PT10 PT41	22/3 22/3 22/3	DH107 DH142 DH147	14/8 14/8	U147 U149 U150	14/8 14/8 11/10	Pen 453DD Pen DD4020 QP25		CY31 DAC32(M/C	14 8 L) 16/-	FC2A FC4	24/4 25/1
DAF96 DF96	18/1 16/-	6Q7GT 6R7G	16/9	8D6 8D61	12/7 12/7	DH149 DH150	16/9 16/9 14/8	U152 U153	17/5	QP230 SP41	23/- 23/- 24/4	DAF91 DAF96 DCC90	18/1 18/1 34/9	FC13 FC13C FW4/500	25/1 25/1 20/11
DK91 DK92	18/1 18/1 18/1	68A7 68K7	22/3 18/1	SU25 SU2150	27/10 27/10	DH719 DK92	14/8 18/1 18/1	U309 U319	20/11 13/3 11/10	SP42 SP61	24/4	DF33(M/CL) DF91	16/-	FW4/800 GZ30	20/11 14/3
DK96 DL94	16/-	68L7GT 68N7GT	24/4	8U61 2P	18/10 20/11	DL63 DL82	18/9 24/4	U329 U709	24/4	SP181 SP210	14/8 20/2	DF92 DF96	16/-	GZ32 GZ33	20/11 20/11
DL96 EABC80 EBC41	16/- 18/1 14/8	6SQ7GT 6U4GT	16/9 17/5 18/1	4/100BU 4THA	20/11 25/1 27/10	DL145 DN41	24/4	W17 W21 (7)	16/- 20/2	T41 TH41	18/1 22/3	DF97 DK32	15/10 20/11	GZ34 HBC90	20/11 14/8
EBF80 ECC84	18/1 20/11	6U5/6G5 6U5G 6U7G	18/1 18/1	4TSA 6AB8 6AJ8	19/6	DN143 EABC80 ECC82	22/3 18/1	W42M W61M/CL W76	21/7 18/1	TH233 TH2321 TP23	22/3 25/1	DK40 DK91 DK92	22/3 18/1	HBC91 HF93 HK90	14/8 16/-
ECC85 ECF82	20/11	6V6G 6V6GT	18/1 18/1	6AK8 6AQ8	18/1 18/1 20/11	ECC85 ECH81	19/6 20/11 18/1	W77 W81M	18/1 18/1 25/9	TP25 TP2620	24/4 20/11 27/10	DK96 DL33	18/1 18/1 16/-	HL13 HL13C	18/1 13/11 13/11
ECH42 EF41	23/- 18/1 16/-	6X4 6X5GT	11/10	6B7 6BQ5	17/5	EF80 EF85	19/6 19/6	W101M W107	18/1 16/-	U22 U24	27/10 27/10	DL35 *DL71	16/- 15/-	HL92 HVR2	18/10 27/10
EF42 EF80	24/4 19/6	7A2 (5/7) 7A3	22/3 22/3	6BX6 6BY7	19/6 19/6 17/6	EL84 EM80	16/- 18/1	W142 W143	16/- 18/1 18/1	U201 U251	14/8 24/4	*DL72 DL92	15/-	HY90 IW4/350	11/10 14/8
EF89 EL41 EL42	16/- 16/-	7B6 7B7	16/9 18/1	*6F33 6J6	34/9	EZ80 H63	11/10 18/1	W145 W147	18/1	U281 U282	14/8 17/5	DL94 DL96	16/-	IW4/500 KBC32	14/8 18/-
EM71 EZ40	18/1 24/4 11/10	7C5 7C6 7D3	18/1 16/9 22/3	68G7 68H7 68L7GT	14/8 18/1 24/4	H30M HD14 HD24M	27/10 16/- 16/-	W148 W149 W150	18/1 18/1 16/-	U301 U403 U404	20/11	DM70 DO26 *DO30	10/6 34/9 25/-	KF35 KK32 KL35	20/11 16/-
EZ80 *OA2	11/10 17/6	7D5 7D6	22/3	68N7GT 6887	24/4	HL2 HN309	12/7 25/9	W727/6BA6 WD142	16/- 19/6	U801 U4020	11/10 24/4 14/8	DW4/350 DW4/500	14/8 14/8	*LSD3	90/- 45/-
OZ4 PCC84	17/5 20/11	7D8 7D9	22/3 22/3 18/1	6V4 7AN7	11/10 20/11	KT2 KT24	20/2 18/1	WD709 X18	18/1 18/1	UU5 UU6	14/8 14/8	EA50 EABC80	10/6	PenA4 PenB4	22/3 24/4
PCC85 PCF80 PCF82	24/4 25/9	7H7 7K7	18/1 16/9	128G7 128K7	18/1 18/1	KT33C KT36	22/3 24/4	X22M/C X41C	24/4 25/1	UU7 UU8	14/8 20/11	EAC91 EAF42	34/9 17/5	Pen4DD Pen4VA (5)	24/4 22/3
PL81 PY83	23/- 17/5 17/5	7R7 787 7Y4	20/11 22/3	138PA 16A5 17Z3	21/7 16/-	KT41 KT45 KT55	22/3 24/4 34/9	X61M X63 X65	22/3 22/3 22/3	*V503 VP23	11/10 20/- 16/-	EB41 EB91	12/7 12/7 12/7	PCC84 PCF82 PCL82	20/11 23/- 23/-
R2 R3	14/8 14/8	7Z4 8D2	14/8 14/8 21/7	19Y3 21A6	17/5 11/10 21/7	KT61 KT63	18/1 18/1	X76M X78	22/3 22/3	VP41 VP133	21/7 21/7	EBC33 EBC41	16/9 14/8	PL33 PL86	18/1 24/4
B10 R11	34/9 27/10	8D3 9BW6	24/4 16/-	27SU 35A5	20/11	KT66 KT71	24/4 18/1	X79 X81M	22/3 31/4	VP210 VP1322	20/2 21/7	EBC90 EBF80	14/8 18/1	PL38M/CL PL81	27/10 21/7
R12A R12 R16	18/10 18/10	9D2 9D6	21/7	35Z3 40SUA	14/8 14/8	KT74 KT76	14/8 18/1	X101M X109	34/9 18/1	1C1 1C2	18/1 18/1	EBL1 EBL21	24/4	PL82 PL83	21/7
*B17	27/10 17/6 20/11	10D1 11D3 11D5	12/7 23/- 23/-	41MTS M/C	27/10 13/3	KT81 KT101 KTW63	24/4 34/9 18/1	X142 X143 X145	18/1 22/3 22/3	1F2 1F3 1FD9	16/- 16/- 18/1	EBL31 EC31 EC52	22/3 13/11 20/11	PL820 PM2A PM2B	24/4 8/5 17/5
UBC41 UF41	16/-	12A6 12AH8	18/1 18/1	41STH 42MPT	25/1 24/4	KTZ41 KTZ63	24/4 18/1	X147 X148	22/3 22/3	1P1 1P10	16/-	EC91 EC92	16/9 13/11	PM2HLM PM22A(5)	12/7 20/2
UL41 UY41	16/- 11/10	12AT6 12AT7	14/8 19/6 24/4	42SPT 43IU	20/11 14/8	L63~ L77	13/11 13/11	X150 X719	18/1 18/1	1P11 6C9	16/- 18/1 18/1	ECC32 ECC33	24/4	PM24A PM24M	27/2
*VR75/30 *VR105/3 *VR150/3		12AU6 12AU7 12AX7	19/6	45IU 52KU 53KU	20/11 14/8 20/11	LN152 LN309 LP2	19/6 25/9	X727/6BE6 Y61	18/1 18/1	6C10 6C31	22/3	ECC34 ECC35	24/4 24/4	PM202 PY31	16/- 14/8
1AC6 1D5	18/1 14/8	12BA6 12BE6	19/6 18/1 18/1	61BT 61SPT	24/4 24/4	LZ319 MH4M	12/7 23/- 13/11	Y62 Z14 Z22M	18/1 16/- 20/2	6D1 6D2 6D3	10/6 12/7 20/11	ECC40 ECC81 ECC82	24/4 19/6 19/6	PY32 PY80 PY81	20/11 13/3 17/5
1D6 1L4	14/8 16/-	12BH7 12C8GT	22/3 20/11	62BT 62DDT	34/9 14/8	MH41 MHD4M	13/11 23/-	Z63 Z66	18/1 31/4	6F1 6F11	24/4	ECC83 ECC85	19/6 20/11	PY82 PZ30	20/11
1LA6 1LD5 1LN5	18/1 18/1 16/-	12J5GT 12J7GT 12K7GT	18/1	62TH 62VP 63ME	18/1 16/-	MHL4 MKT4 (5/7)	13/11 22/3	Z77 Z142	24/4 24/4 24/4	6F12 6F13	24/4 24/4	ECC91 ECF80	34/9 23/-	8P2 8P4 (5/7)	20/2
1R5 184	18/1	12K/GT 12K8 12K8GT	18/1 24/4 22/3	638PT 65ME	18/1 24/4 18/1	ML4 MS4BM/CL MSP41 (5)	13/11 21/7 20/11	Z145 Z150 Z152	19/6	6F14 6F15 6K25	24/4 16/- 14/8	ECH3 ECH21 ECH35	25/1 22/3 22/3	SP13 SP13C TDD2A	21/7 21/7 16/-
185 1 <b>T</b> 4	18/1 16/-	12Q7GT 12SL7GT	16/9 24/4	66KU 67PT	18/1 11/10 16/-	MU14 MX40M/CL	14/8 25/1	Z309 Z319	19/6 27/10 48/8	6L1 6/30L2	24/4 19/6	ECH42 ECH81	18/1 18/1	TDD4 TH21C	23/-
1U5 2A3 3D6	18/1 20/11 16/-	128Q7GT 128R7 12U5G	16/9 16/9	141TH 142BT 171DDP	18/1 18/1 18/1	N14 N16	16/-	Z359 Z719	27/10 19/6	6L18 6L19	16/9 24/4	ECL80 EF9	19/6 21/7	UABC80 UAF42	18/1 17/5 12/7
3Q5GT 384	16/-	13D1 14B6	18/1 17/6 16/9	185BT 185BTA	34/9 34/9	N17 N18 N19	16/- 16/- 16/-	Z729 Z759 ZD17	24/4 27/10 18/1	6L34 6LD3 6LD20	16/9 14/8 16/9	EF22 EF36 EF37A	18/1 18/1 24/4	UB41 UBC41 UBF80	12/7 14/8 18/1
3V4 4 <b>D1</b>	16/- 13/11 20/11	1487 15A2	22/3 25/1	202DDT 202STH	23/- 23/- 21/7	N37 *N43	18/1 25/-	ZD152 6BJ6	18/1 18/1	6M1 6M3	18/1 18/1	EF39 EF40	24/4	UBL21 UC92	22/3 13/11
5 <b>U4</b> G 5 <b>V</b> 4G 5 <b>Y</b> 3G <b>T</b>	20/11 14/8 14/8	15D1 15D2 18	25/1 25/1	202VP 202VPB 210DDT	21/7	N77 N78	18/1 18/1	12AT6 35W4	16/9 14/8	6P1 6P25	18/1 18/1	EF41 EF42	19/6	UCC84 UCC85	20/11
5Z3 5Z4G	20/11 14/8	19AQ5 19BG6G	22/3 16/- 24/4	210LF 210PG	16/- 12/7 24/4	N108 N142 N145	16/- 16/- 18/1	*101 *161 *202	8/6 8/6 8/6	6P26 6P28 10C1	18/1 24/4 18/1	EF50 EF54 EF55	24/4 24/4 24/4	UCF80 UCH21 UCH42	23/-
6A7 . 6A8G	25/1 22/3	20D2 25A6G	25/1	2108PT(7) 210VPA(7)	20/2	N148 N150	18/1	*303 *304	8/6 8/6	10C2 10F1	22/3	EF80 EF85	19/6 19/6	UCH81 UF41	18/1 18/1 16/-
6A8GT 6AC7 6AG5	22/3 24/4	25L6GT 25U4GT	18/1 20/11 14/8	210VPT(7) 215P	20/2 8/5 17/5	N151 N153	16/- 21/7	*305	8/6	10F3 10F9	24/4 16/- 14/8	EF86 EF89	24/4 16/-	UF42 UF85	19/6 19/6
6AG6G 6AK6	24/4 18/1 18/1	25 Z4G 35 A5 35 L6GT	1.25/ 1	2200T 220PA 220TH	8/5 24/4	N309 N329 N339	21/7 16/- 21/7	MAZDA		10LD3 10LD11 10P14	16/9	EF91 EF92 EF93	24/4 18/1 16/-	UF89 UL41 UL44	16/- 16/- 27/10
6AL5 6AM5	12/7 18/1 24/4	35W4 35Z3	18/1 11/10 14/8	225 <b>DU</b> 302THA	27/10 25/1	N349 N709	31/4 16/-	AC/HL DD	13/11 23/- 24/4	20D1 20F2	18/1 12/7 24/4	EF94 EF95	24/4 34/9	UL46 UL84	24/4 16/-
6AM6 6AQ5 6AT6	16/- 16/9	35 Z4GT 42 43	14/8 22/3 22/3	3118U 332Pen 405BU	11/10 18/1 27/10 16/-	N727/6AQ5 PCC84 PCF80	16/- 20/11 23/-	AC/Pen (5/7) AC/SG	24/4 22/3 24/4	20L1 20P1 20P3	24/4	EK2 EK32 EK90	25/1 25/1 18/1	UM4 URIC	18/1 14/8 14/8
6AU6 6B4G	24/4 20/11	50A5 50C5	18/1 18/10	45IPT 506BU	16/-	PCL83 PL83	25/9	AC/TH1	25/1 25/1	20P4 20P5	18/1 24/4 18/1	EL2 EL32	22/3	UYIN UY41 UY85	11/10 11/10
6B8 6B8GT	20/11 20/11	50CD6G 50L6GT	31/4			PX4 PX25	20/11 48/8 11/10	ACCUPT (5/7		30C1 30F5	24/4	EL34 EL37	24/4 24/4 27/10	VP2B VP4B	20/2
6BA6 6BE6 6BG6G	16/- 18/1 24/4	75 77 <b>78</b>	23/- 21/7 21/7			PY82 U10 U14		AC/VP2 AC2/Pen AC2/Pen DI AC4/Pen	22/3 24/4 24/4	30L1 30P4	20/11 24/4	EL38 EL41 EL42	27/10 16/- 16/-	1LD5 5Z4GT	21/7 18/1 14/8
6BH6 6BJ6	16/- 16/-	80 808	14/8 14/8	MARCONI- OSRAM		U16 U17	14/8 27/10 20/11	AC5/Pen DD	22/3			EL50 EL81	27/10 21/7 27/10	6AB7 6Q7G 12H6	14/8 16/9 10/6
6BW6 6BW7	16/-	*83 1629	15/- 18/1	B36 B65	24/4 24/4 24/4	U18/20 °U19	20/11 30/- 14/8	D1 DD41	10/6 12/7 17/6 12/7	PHILIPS *C1	12/6	EL83 EL84		128C7 128N7GT	20/11
6C4 6C6 6CD6G	20/11 21/7 31/4			B152 B309 B319	1976	U31 U33 U35	27/10	DLS10 HL23 HL23DD	17/6 12/7 16/-	°C1C CY1C PZ30	12/6 12/6 14/8 20/11	EL85 EL90 EL91	18/1 16/- 18/1 24/4	25Z6GT 35Z5GT	14/8
6CH6 6D6	31/4 27/10 21/7			B329 B339	20/11 19/6 19/6	U37 U43	27/10 27/10 18/10	HL41 HL41DD	13/11	*328 *329	20/-	EL820 EL821	24/4 27/10	*85A1 *85A2 *150B3	30/- 22/6 17/-
6E5GT 6F6G	18/1 18/1 25/1	doctor.		B719 D41	20/11	U45 U50	18/10 14/8	HL42DD HL133DD	16/9 16/9	*340 Nett *367 Net£	33/6	EM4 EM34	18/1 18/1 18/1	*90C1 164V	11/6
6F7 6G6G 6H6GT	25/1 18/1 12/7	COSSOR and EMITRON DDL4	12/7	D42 D43 D63	13/11 18/1 12/7	U52 U54 U70	20/11 20/11 14/8 14/8	ME41 ME91 P61	18/1 18/1 13/11	*452	10/6	EM80 *EN32 EY51	18/10		
6J5GT 6J7G	18/1	DDT N144	23/- 18/1	D77 D152	12/7 12/7 37/6	U76 U78	11/10	PCF82 PP3/250	23/- 20/11	MULLARD'	14/8	E¥86 E¥91	20/11 14/8 14/8	Plus Posta	
6J7GT 6K6GT 6K7	18/1	MP/Pen (7) MVS/Pen (5/	22/3	*DA30 DAF91 DH63M	18/1	U81 U84 U101	20/11	Pen 25 Pen 44 Pen 45	20/11	AZ31 AZ41 CBL1	14/8 14/8 14/8	EZ35 EZ40	14/8 11/10 11/10	Subject to and	stock
6K7G 6K7GT	18/1 18/1 18/1 22/3	MVS/Pen B OM1	21/7 21/7 14/8	DH63M DH76 DH77	16/9 16/9 14/8	U107 U142	23/- 11/10 11/10	Pen 45DD Pen 46	22/3 22/3 24/4	CBL31 CCH35	22/3	EZ41 EZ80 EZ81	11/10 11/10 11/10	price char	nges.
6K8G 6K8GT	22/3 22/3	OM4 OM6	16/9 18/1	DH81 DH101	24/4 29/11	U143 U145	14/8 14/8	Pen 383 Pen 384	22/3 18/1	CL4 CY1	22/3 22/3 14/8	EZ90 FC2	11/10		
						-									



## REMOTE CONTROL

We cannot do the Indian Rope Trick but with

# ELEXIBLE

We can operate any element requiring rotation or push-pull movement, or both, no matter if the controlled element is close to or at a distance from the control point.

We can operate from an accessible point, switches, valves and other electrical and mechanical devices located in inaccessible places.

We can, in fact, solve your problems.




ST. PANCRAS WAY, LONDON, N.W.I Telephone: EUSton 5393

BRITANNIA WORKS,

## MULTITONE

SPECIALIZE in equipment for the DEAF and for PHYSIOTHERAPY



## The ADAPHONE

enables the deaf to hear TV and Radio programmes in comfort and safety and with a clarity unobtainable when using a hearing aid for this purpose. It is also ideal for those with normal hearing who wish to hear the programmes without disturbing others.

The Adaphone has an attractive grey plastic case (3in. x 2in. x 1\frac{1}{2}in.). Weighted straps hold it in position on any chair arm. The input is matched for 2 to 10 ohms connection and the transformer tested to withstand 2,000 volts D.C. The listener can adjust the volume to his individual need without affecting the loudspeaker

Tone control is obtained by alternative output sockets; 'Normal' and 'High.'
The M3 model has Automatic Volume Com-

A low-impedance insert-type magnetic miniature receiver of D.C. resistance 30-40 ohms is supplied, but a bone-conduction receiver is available instead, at extra cost, for those who prefer it.

MODEL M4. Complete with miniature ear piece standard earmould, and leads .....

MODEL M3. Incorporating Automatic Volume Compression, complete as above......

MODEL M5. Incorporating Loudspeaker Switch for "silent' listening listening

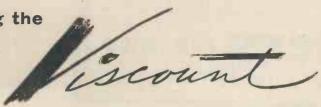
Obtainable through all leading Radio Dealers or direct from Multitane Electric Company Limited.

Enquiries should be addressed to

MULTITONE ELECTRIC CO. LTD. 12/20 Underwood Street, London, N.I.

PIONEERS IN SOUND AMPLIFICATION

Introducing the



Goodmans' new "VISCOUNT" Loudspeaker enclosure looks well in any setting. Handsomely styled in light mahogany with a contrasting front panel of woven plastic material, this attractive cabinet is built to the AXIOM ENCLOSURE Specification and incorporates Goodmans' famous ACOUSTICAL RESISTANCE UNIT. The "VISCOUNT" can be supplied with or without loudspeaker fitted. Height: 28 in., width: 24 in., depth: 21 in.

Recommended units for use in this enclosure are the AXIOM 150 Mk. II or the AXIOM 22 Mk. II where a full range system is required. The AUDIOM 60 or the AUDIOM 70 may also be used in this cabinet as bass units in multi-channel High Fidelity systems.



AXIOM 150 Mk. II

12 in. 15 watts.

Freq. coverage:
30 c.p.s. to 15 kc/s.

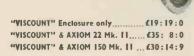
Impedance: 150hms.


AXIOM 22 Mk. II

12 in. 20 watts.

Freq. coverage:
30 c.p.s. to 15 kc/s.

Impedance: 15 ohms.





#### ... another new product from Goodmans!

Provision is made for mounting TREBAX high frequency pressure unit in the front baffle. The aperture for this purpose is blanked off by a detachable panel, and a similar arrangement is made in the rear wall to facilitate the fitting of a variable attenuator for TREBAX. TREBAX may be fitted to the "VISCOUNT" only with AXIOM 150 Mk. II and AXIOM 22 Mk. II loud-speakers: in each case crossover type XO 5,000 should be used.

## See the "Viscount" at the Radio Show NOW! Stand no. 105...... Demonstration Room D.7

Goodmans

Post the coupon for leaflets giving full details of this latest addition to the Goodmans range of High Fidelity components.


GOODMANS INDUSTRIES, LTD., AXIOM WORKS, WEMBLEY, MIDDX.

Phone: WEMbley 1200 Cables: Goodaxiom Wembley England

GOODM	ANS IND	JSTRIES,	LTD. AXI	OM WOR	KS, WEMBL	EY, MDD
Full d	etails	of the	"VIS	COUN	T" plea	ise.
Name						*************
Addre	ss					***************************************
40.010.000						****************

# Buller'S CERAMICS

High quality material and dimensional precision are attributes of Bullers diepressed products. Prompt delivery at competitive prices.






We specialise in the manufacture of -PORCELAIN

for general insulation

REFRACTORIES

for high-temperature insulation

FREQUELEX
for high-frequency insulation
PERMALEX & TEMPLEX
for capacitors



## BULLERS LIMITED

MILTON · STOKE-ON-TRENT · STAFFS

Phone: Stoke-on-Trent 2/381 (5 lines) · Telegrams & Cables: Bullers, Stoke-on-Trent

Ironworks: TIPTON, STAFFS

London Office: 6 LAURENCE POUNTNEY HILL, E.C.4


Phone: Tipton 1691

Phone: MANsion House 9971

## TWO TRACES FOR ONE

with the new FURZEHILL S.500 BEAM SWITCH

- \* High Input Impedance
- \* 5 Mc/s Band width
- \* Continuously variable switching rate
- \* Independent gain on each channel
- \* Variable beam spacing
- \* Positive or negative sync. from either channel



Phantastron Divider (100/121 kc/s)

The extra trace you have always wanted

Can be used with any oscilloscope

Price £55

Furzehill Laboratories Ltd.

FURZEHILL LABORATORIES LTD., DEPT. WW9, 57 CLARENDON ROAD, WATFORD, HERTS.
TELEPHONE: GADEBROOK 4686

toudspeakers
for ALL
purposes

ROLA
CELESTION

NATIONAL RADIO SHOW STAND Nº

The design, development and manufacture of loudspeakers for all purposes has been our business for over 30 years. We shall be pleased to discuss your loudspeaker problems with you at any time, but particularly at the above Exhibition where a full range of designs will be on show.



1,200 ft. on plastic spool 600 ft. on plastic spool 300 ft. on plastic spool 150 ft. miniature tape for postal recordings.

Special tapes for GRUNDIG TK. 9. TK. 819 and STENORETTE.

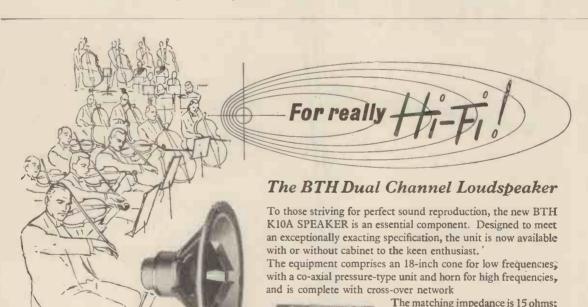
the New Thin Long Playing Tape giving 50% more tape on the same spool.

Please write for further details.

## F. A. HUGHES & CO. LTD.

DEVONSHIRE HOUSE PICCADILLY LONDON WI

Telephone: Mayfair 8867



TISH THOMSON-HOUSTON

THE BRITISH THOMSON-HOUSTON COMPANY LIMITED RUGBY : ENGLAND

Member of the AEI group of companies

A.5006

the cross-overfrequency is 1700 c.p.s.; and the total weight of unit and filter

List Price (less cabinet) : £45

is 38 lbs.

## for the SERVICE ENGINEER

A high standard of accuracy simple to use—and moderately priced. That briefly summarises the reason for the established popularity of these three instruments amongst discriminating service engineers.

Each is backed by the world-wide "Advance" reputation for products of unquestioned reliability.



#### TYPE QI

for TELEVISION (including Band 3) SERVICING

Within this one instrument facilities are provided to deal with Bands 1, 2 and 3 of the five internationally allocated channels for television and V.H.F. broadcasting. The directly calibrated dial with a scale length of 37½in. gives easy reading over the whole range.

Full details in Leaflet W |23

WIDE RANGE 7.2 to 250 Mc/s on Fundamentals SINE & SQUARE WAVE MODU-LATION ACCURACY + 1% LEAKAGE LESS THAN 3 MICRO-VOLTS RELIABLE ATTENUATION

LIST PRICE IN U.K. £45

TO COVER 100 kc/s to 100 Mc/s

#### TYPE E2



modulation on the AF output 0-50 volts at 400 cycles is provided.

LIST PRICE IN U.K. £32.10s.

Full details in Leaflet W/14

#### TYPE PI

An excellent Signal Generator at a most moderate price. The frequency calibration accuracy is ±1% at all frequencies and



the RF output level is available from  $1\mu V$  to  $100\mu V$ . The RF output may be amplitude modulated 30% at 400

LIST PRICE IN U.K.

£22.5s.

Full details in Leaflet W/22

# Nance SIGNAL GENERATORS

ADVANCE COMPONENTS LTD., ROEBUCK ROAD . HAINAULT . ESSEX.

Telephone: HAlnault 4444



This screen has been developed in conjunction with the tube manufacturers and leading users. To facilitate the bolting together of several screens to form a stacked array, the screen has two flat parallel sides.

The screen is designed for use with the following C.R.Ts. and can be supplied with or without a base clamping bracket.

MULLARD TYPE DG16-22 (CV2352) MULLARD DEVELOPMENT TYPE VCRX 390
20th CENTURY TYPE VCRX 390
20th CENTURY TYPE VCRX 431

Drillings and brackets can be supplied to customers' requirements.


Other standard screens are available for tubes:—

MULLARD DG7-5 (CV2175); DG7-6; DG7-36; DG13-2 (CV2191)

Further details and drawings supplied upon request.

THE TELEGRAPH CONSTRUCTION AND MAINTENANCE COMPANY LTD

METALS DIVISION · TELCON WORKS · MANOR ROYAL · CRAWLEY · SUSSEX
BRANCHES OF TELCON METALS GROUP AT LONDON, BIRMINGHAM, MANCHESTER & HAMILTON



## In the vanguard of progress . . .

Since January 1956 Salford Electrical Instruments Limited have been in regular production of Vacuum-Deposited Selenium rectifiers employing aluminium base plates. This is one of the most outstanding technical advances in Selenium manufacture in this country in recent years. In conjunction with other improvements it results in reduced forward resistance and therefore increased current rating for the same size of elements, while at the same time maintaining the full inverse voltage rating. Further important advantages are an extended temperature range of operation, improved life and reduced weight.

A SIGNIFICANT CONTRIBUTION TO THE ADVANCE OF ELECTRICAL AND ELECTRONIC TECHNIQUES



SALFORD ELECTRICAL INSTRUMENTS LTD.
PEEL WORKS, SILK STREET, SALFORD 3, LANCS
LONDON OFFICE: MAGNET HOUSE, KINGSWAY, W.C.2. TEMple Bar 4669
A SUBSIDIARY OF THE GENERAL ELECTRIC CO., LTD. OF ENGLAND

## OHMS? RATING? **TOLERANCE?**

.... it's easy with **Continuous Storage Units** 



Thousands of LAB Continuous Storage Units are daily solving the problem of control and storage of the great range of resistors. Compact, and capable of storing up to 720 separate resistors, LABpak make selection positive, simple and speedy. Now that Ceramicaps, Histabs and Wirewound resistors have been added to the carded range, the usefulness of LABpak storage units is enhanced.

FREE with any purchase of the LABpak range, these units are the complete answer to the storage problems of small production units, laboratories, etc.

## MAKE UP YOUR ORDER TODAY - DELIVERY EX-STOCK

All LABpak resistors are carded in ohmic value, rating and tolerance, colour indexed and tabbed for easy selection.

The LAB Continuous Storage Units are available from your normal source of supply, but more detailed information and literature can be obtained from:

## THE RADIO RESISTOR CO. LTD.

50 ABBEY GARDENS . LONDON . N.W.8 Telephone: Maida Vale 5522


#### AUTOMATIC COIL WINDING MACHINE

Type A1/1. (25-50 S.W.G.) Type A1/X. (19-46 S.W.G.)

This machine is the most modern on the market and it possesses many exclusive refinements including:

- Dustproof construction throughout.
- Provision for winding up to four coils simultaneously.
- Micrometer traverse setting.
- Wire Gauge Indicator engraved with various wire gauges to which the machine can quickly be set.
- All steel parts are either cadmium or chromium plated.
- Instantaneous re-set counter reading up to 100,000 Turns.
- Entirely new Wire Tensioning Stand to hold two reels of wire.

We will be pleased to send you an illustrated leaflet giving a fulltechnical specification on request.



## ECTRIC

73 UXBRIDGE ROAD, EALING, LONDON, W.5 Ealing 8322



## METERS

TO B.S. 89-1954 AVAILABLE FOR PROMPT DELIVERY

EXAMPLES OF TYPES AVAILABLE IN 21 in. FLUSH PATTERN MOVING COIL INSTRUMENTS

AMPERES D.C. 0-1, 2, 3, 5, 10, 15, 20, 25, 30, 50.
MILLIAMPS. 0-1, 1-0-1, 0-5 10, 15, 20, 25, 30, 50, 100, 250, 500.
MICROAMPS. 0-25, 0-50, 100, 200, 250, 400, 500, 750, 50-0-50, 100-0-100, 250-0-250, 500-0-500.
AMPS. R.F. 0-1, 3, 5, 10, 15, 25, 50.
YOLTS D.C. 0-1, 5, 10, 15, 25, 50, 100, 250, 500, 750, 1,000, 1,500, 2,500.
VOLTS A.C. 0-5, 10, 15, 25, 50, 100, 250, 500, 750, 1,000.

We can supply meters with NON-STANDARD CURRENT and VOLTAGE RANGES to any specification. DELIVERY 7-14 days. MOV-ING IRON. THERMO AND ELECTROSTATIC INSTRUMENTS. 2in. SQUARE FLUSH, 3½in. ROUND FLUSH and INDUSTRIAL SWITCHBOARD INSTRUMENTS ALSO AVAILABLE FOR PROMPT DELIVERY.

ELECTRONIC TEST EQUIPMENT AND INSTRUMEN-TATION DEVELOPED AND MANUFACTURED FOR

SPECIALISED APPLICATIONS.

#### ANDERS ELECTRONICS 91, HAMPSTEAD ROAD, LONDON, N.W.I.

Telephone: EUSton 1639

Suppliers to Govt. Depts., B.B.C., Tech. Colleges. Leading Manufacturers & Research Laboratories



## AIRCRAFT-MARINE PRODUCTS (GT. BRITAIN) LTD.

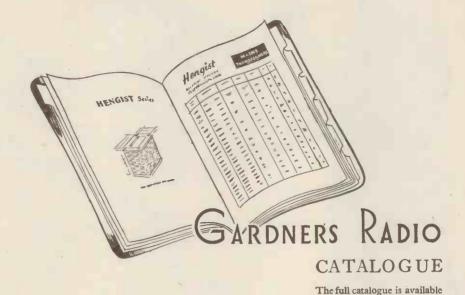
London Sales Office: 60 KINGLY STREET, LONDON, W.I. Tel: REGent 2517/8 Works: SCOTTISH INDUSTRIAL ESTATES, PORT GLASGOW, SCOTLAND

Ahead of the present -



- abreast of the future

## An essential reference book for ALL users of TRANSFORMERS & CHOKES



GARDNERS RADIO LTD., Somerford, Christchurch, Hants.

Tel. Christchurch 1024



I.C.S. training supplies the spark you need to further your career. The Courses I.C.S. offer are practical and up to date, they recognise the present emphasis on Frequency Modulation, and they can help you attain one of the many well-paid posts that exist today in the radio world. Prepare yourself now, at home and in your own time, with the expert help of I.C.S. tutors.

The cost of an I.C.S. Course is moderate and includes all books.

Among the I.C.S. Courses available are:

- FREQUENCY MODULATION ENGINEERING
- T/V ENGINEERING
- RADIO SERVICING
- RADIO ENGINEERING
- RADAR ENGINEERING

Basic Electronics Industrial Electronics Electronic Engineering.

Complete the coupon below and post it to us today for further details of the Course which interests you. Write to: Dept. 223E, 1.C.S., 71 Kingsway, W.C.2

į	Dept. 223E, International Buildings, Kingsway, London, W.C.2.
	Please send FREE book on
	Name (Block letters please) Address
1	Addies
١	INTERNATIONAL CORRESPONDENCE SCHOOL

## ACCEPTED AS THE STANDARD

free to industrial concerns. An abridged edition is forwarded to private users.

by leading manufacturers,

the trade and the aircraft industry

1935-1956 our 21st Birthday Year

DC-DC CONVERTERS for changing low voltage DC to a higher voltage DC-providing anode supply to amplifiers, radio transmitters, etc. Prices from £7/6/-.

DC-AC CONVERTERS for use with

Electric Gramophones: Radios, Radiograms, Autochange
Radiograms, Television, Tape Recorders.
for Country House Lighting Plants (price according to instrument)

Prices: From £6/10/- for small motors—or from £11/16/6 for radiograms (including 3-speed types).

Inputs: 6, 12, 24, 32, 50, 110 or 200/250 v. D.C. Outputs: 110 v. or 230 v., 50 or 60 c/s 30 W to 300 W.

Units complete and ready to use.

WRITE FOR DESCRIPTIVE FOLDER WW/C

RADIO SHOW-We shall be delighted to welcome you to our stand No. 213



Specialists in Converters since 1937,

BROWELLS LANE, FELTHAM, MIDDX. Tel.: Feitham 4242





The Royal National Lifeboat Institution is to install V.H.F. Radio Telephones in Life-boats around the coast of Great Britain for communication with Helicopters and Aircraft of the Air/Sea Rescue Service.

After extensive trials carried out over several months and evaluation of all types available, equipment made by British Communications Corporation has been selected. A wise choice where fine performance and utmost reliability are vital factors.

V.H.F. Mobile Radio Systems for Industry, Transport, Fire Service, Ambulances, Police Force.



## Connoisseur' 3 SPEED MOTOR

The turntable with a 4% variation on all three speeds.

The Connoisseur motor is made for the perfectionist. It is one of the finest turntables in the world.

The speed change is arranged mechanically and gives a 4 per cent variation on all speeds. synchronous motor, which is virtually vibrationless with low noise level and hum induction, maintains a constant speed at all settings. There is no braking action to obtain speed change.

The 12in. turntable is lathe turned in non-ferrous metal. The main spindle, which is precision ground and lapped to mirror finish, runs in phosphor bronze bearings.

A sound, precision engineering job, the Connolsseur motor provides the foundation for perfect reproduction.

Price £20, plus P. Tax £8/11/-



Matching Connoisseur Pick-up Mark II with a frequency range from 20-20,000 cycles:

Pick-up complete with I head fitted with Diamond armature £8/19/- plus P. Tax £3/16/6.

## R. SUGDEN & CO. (ENGINEERS) LTD.

WELL GREEN LANE, BRIGHOUSE, YORKSHIRE.

OVERSEAS AGENTS:

SOUTH AFRICA: W. L. Proctor (Pty.) Ltd., 63, Strand Street, Cape Town. CANADA: The Astral Electric Co. Ltd., 44, Danforth Road, Toronto 13, Ontario. NEW ZEALAND: Turnbull & Jones Ltd., Head Office, 12/14, Courtenay Place, Wellington. HONG KONG: The Radio People Ltd., 31, Nathan Road, Hong Kong.

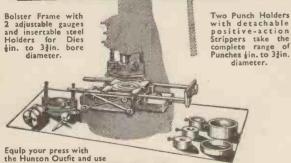
Phone: Halifax 69169. Grams: Connoiseur, Brighouse.

MAIN DISTRIBUTORS:

AUSTRALIA: British Merchandising Pty. Ltd., 183, Pitt Street, Sydney, and J. H. Magrath (Pty.) Ltd., 208, Little Lonsdale Streets Melbourne. EAST AFRICA: International Aeradio (East Africa) Ltd. P.O. Box 3133, Nairobi. MALAYA: Eastland Trading Co., 1, Prince Street, Singapore.

## **REDUCE YOUR PRESS TOOL COSTS**

THE HUNTON UNIVERSAL BOLSTER OUTFIT FOR SHEET METAL PIERCING AND BLANKING ON FLY PRESSES



the Hunton Quent and use inexpensive standardised Punches and Dies ¦in. to 3‡in. diameter, obtainable from stock—in ½in. sizes when required.

Standardised Tools also available at short notice for Square, Oblong and other shapes, Louvre Forming (up to 8in. long), Corner Notching, Corner Radiusing, Angle Iron Notching and Piercing, etc.

Get the Outfit now -Buy Punches, Dies and Tools as you need them

Descriptive brochure and price list W.B. on request.

## HUNTON LIMITED

Phoenix Works, 114-116 Euston Road, London, N.W.1 Telephone: EUSton 1477-8-9. Telegrams: Untonexh, London



LOUDSPEAKERS. Wharfedale Bronze 10/CSB A new 10in. unit of remarkable specification and performance at £5/11/3. Wharfedale Super 3. One of the best HF units available. £6/19/11.

- Reasonable price
   Modest dimensions 20 in. w. x 29½ in. h. x 11 in. d,
- Real high quality reproduction
   All the advantages of dual speaker systems

· Ideal for stereophonic sound

It is impossible to give full details of this magnificent enclosure here . . . send for literature, or, better still, call and hear it demonstrated at our shourcoms on a wide range of amplifiers, including the new Goodsell PRESIDENT and MA5/UL/C. Trade enquiries invited.

PARTNERS

229 REGENT ST., LONDON, W.1 (Entrance Hanover St.) 'Phone: REG 7363



SOLDERING INSTRUMENTS
& EQUIPMENT

SPECIALISED SOLDERING EQUIPMENT


TYPES

#" BIT LIST No. 70 (Instrument Work)

(Factory bench line assembly)

#" BIT LIST No. 107 (Large Tagging)

Manufactured to meet any voltage and supply from 6/7v. to 230/50v.



ILLUSTRATED

For factory bench line assembly

3. DETACHABLE BIT MODEL

LIST No. 64

PROTECTIVE SHIELD LIST No. 68

BRITISH, FOREIGN PATENTS AND REGISTERED DESIGNS, ETC.

REPRESENTED IN ALL LEADING COUNTRIES

Telephones.
MACaulay 3101
4272

Write for catalogues and further information

HEAD OFFICES & SALES ADCOLA PRODUCTS LIMITED
GAUDEN ROAD, CLAPHAM HIGH ST., LONDON, S.W.4.

# A NEW Specialists in high quality reproduction for over 20 years

## AM/FM RADIOGRAM CHASSIS

## **PB409**

LOUDSPEAKER

ARMSTRONG quality at an economical price

\*9 valves-6 watts peak output Within 2dB, 20-20,000 cps at 4 watts (double normal room volume)

★Full VHF band (88-108 Mc/s) plus Long, Medium and Short

★Push-Pull Output with Negative Feedback

★Quick-action "Piano-Key" selectors

\*Independent Bass and Treble controls

\*" Magic Eye" tuning

\*Latest MULLARD preferred-type valves

Post this coupon for descriptive literature and details of Hire Purchase, Home Trial facilities and Guarantee.
BLOCK CAPITALS PLEASE.
NAME
ADDRESS
W409



28 GUINEAS

DIMENSIONS: 13" x 9\1" x 8" high

We have been making replacement radiogram chassis for nearly 25 years and have concentrated exclusively on the requirements of those who want the best. This is your guarantee of first class performance and reliability. We shall be pleased to give you a full demonstration of this and other models at our Warlters Road Showroom (open 9-6 weekdays and Saturdays)

★ See details of other models in our range on pages 52, 58 & 169.

ARMSTRONG WIRELESS & TELEVISION CO. LTD. WARLTERS ROAD, LONDON, N.7. NOR 3213

## A GREAT QUARTET

Every lover of music and perfect record reproduction will want to possess these informative and entertaining books by G. A. Briggs.


SOUND REPRODUCTION. Third edition, second impression, 368 pages, 315 illustrations. Chapters on Resonances, Cabinets, Room acoustics, Response curves with Oscillograms, Crossover networks, Recording systems, Records, Pickups, etc. Total sales exceed 35,000. 17/6 (18/6 post free).

about sound reproduction in the home. Non-technical language, enlivened by many humorous touches and accounts of incidents connected with concert hall demonstrations. 190 pages, 65 illustrations. 12/6 (13/3 post free).

Doubspeakers. New 4th edition. 92 pages, 45 illustrations. Standard reference work on loudspeakers. Detailed information, diagrams, description of Electrostatic speaker and concert hall demonstrations. Total sales 45,000 7/6 (7/9 post free).

PIANOS, PIANISTS AND SONICS. A book for sound enthusiasts and music lovers written in G. A. Briggs entertaining style. Chapters on Piano history and construction, Harmonic analysis, Touch, Tone Tuning, etc. 192 pages, 102 illustrations. 10/6 (11/- post free).





## A NEW VALVE VOLTMETER

RANGE: 0-10mv, 0-100mv, 0-1v, 0-10v, 0-10v, RMS FSD

FREQUENCY RESPONSE: 20 c/s to I mc/s

ACCURACY :  $\pm$  2% INPUT IMPEDANCE : I M $\Omega$  and 5 puf.

Price: £55 0 0 Send for List No. A7

SUTTON COLDFIELD ELECTRICAL ENGINEERS,
Reddicap Trading Estate, Sutton Coldfield. SUT. 3038 & 5666

"The ultimate fidelity of a sound reproducing system can be no higher than that of any one of its individual units."

## Announcing a new 25 watt high fidelity loudspeaker system . . .

... the feeling that the artists are with you in the room. In your mind's eye, you begin to see them as living persons interpreting a musical score, and their instruments as vibrant strings, shimmering brass and soft, mellowed woods. Such is the near magical, all-embracing presence of this outstanding new speaker system.

The Pye HF 25/SC has been specially designed to give living expression to the supreme reproductive power of the Pye HF25 Amplifier. It can be used with other amplifiers of comparable output.

Features: A high grade, dual-concentric loudspeaker housed in an elegant corner cabinet, heavily braced and lagged to give smooth bass response at all volume levels with complete absence of vibration or rattle. Frequency coverage: 30 to over 20,000 c.p.s. 25 watts undistorted output.





Pye Limited, Auckland, New Zealand; Pye Canada Limited, Toronto, Canada; Pye (Ireland) Limited, Dublin, Eire; Pye Pty. Limited, Melbourne, Australia;

## HIGH FIDELTY SYSTEMS

The New Sound in Home Entertainment

Pye Corporation of America, 270 Park Avenue, New York;

Pye Limited, Tucuman 829, Buenos Aires;

Pye Limited, Mexico City;

Pye Radio & Television (Pty.), Limited, Johannesburg, South Africa;

Pye Limited, Stuttgart, West Germany.

PYE LIMITED . CAMBRIDGE . ENGLAND



Price Complete £250 works.

(UNITS AVAILABLE SEPARATELY IF REQUIRED)

## ARIEL SOUND LTD

# PROFESSIONAL TAPE RECORDER

Type 8/WB/1

Full details available on request.

Demonstrations by appointment only, please.

57, LANCASTER MEWS, LONDON, W.2.

Tel. PADdington 5092.



FREQUENCY METERS 2½-8" up to 10,000 cycles

DIFFERENTIAL A.C. CURRENT METERS

COMPARING THE MAGNITUDE OF TWO CURRENTS.

PHASE SEQUENCE INDICATORS AND SYNCHROSCOPES UP TO 5 Kc

A Full Range of Switchboard and Portable Instruments

THE ELECTRICAL INSTRUMENT CO. (HILLINGTON), LTD.

Boswell Square Industrial Estate, Hillington, Glasgow, S.W.2. Halfway 1166 and 2194



1


## SAVAGE AMPLIFIERS

LRF VLF \* AUDIO \*

provide power of variable frequency

For the past 20 years, W. Bryan Savage Ltd. has specialised in a wide range of high power amplifiers for use in various branches of industry. This experience has been more recently successful in the wide and varied field of fatigue testing.

Power	Туре	Frq. Range
100 WAT	TS "VLF"	3 c/s to 6 c/s
1 KW	"VLF"	6 c/s to 3,000 c/s
1 KW	MARK II STAR	50 c/s to 10 kc/s
1 KW	"LRF"	5kc/s to 100 kc/s
10 KW	TYPE 10	40 c/s to 10 kc/s



★ Write for full technical details of the Savage Moving Coil Vibrator Model V 1000, which has a peak thrust of  $\pm$  600 lbs. over a frequency range of 5-5,000 c/s at an input of 1,000 watts.

#### TYPE 10 IO KW AMPLIFIER

This is the latest addition to the Savage range of amplifiers—it is suitable for driving the Goodmans Vibrator VG108 or VG109.

10 KVA when Power Factor of load exceeds 0.8.

Output Voltages From 41½ V to 330 V.

Frequency Range 40 c/s—10,000 c/s @ 10 kW. 30 c/s 6.5 kW. 20 c/s 2.5 kW.

Harmonic Distortion Less than 3% @ 10 kW @ 1 Kc/s.

160 mV @ 600 ohm for 10 kW output.

**Output Voltage Regulation** 

Noise 70 dB below 10 kW.

**Mains Supply** 350-450 volts 50 c/s 3 phase.

Further information on request.

LTD SAVAGE BRYAN



Stratton Street, London W.1.

Phone GROsvenor 1926



## YOU CAN COUNT ON HIVE COLD CATHODE TUBES

Continuing development in the field of cold cathode tubes has brought a new

### **COLD CATHODE TRIODE XC18**

This electrically reliable and mechanically robust tube is contained in a 10mm round bulb, 34 mms in length Vsa ₹ 210V: Vma ≈ 73V: Vst ≈ 68V.

DATA SHEET ON REQUEST



ACTUAL SIZE

## Perfection in miniature

Telephone: Ruislip 3366 Hivag Limited

Telephone: Ruislip 3366 Cables: HIVAC, RUISLIP

STONEFIELD WAY, VICTORIA ROAD, SOUTH RUISLIP, MIDDLESEX

СВ



Brochure "W" sent

S.G. Brown

HEADPHONES FOR MARINE EQUIPMENT

Every seagoing vessel in this electronic age relies on Marine Communication Equipment.

Our contribution is a specialised range of reliable Headphones which provide ships' operators with the clearest possible reception of all signals—Morse or speech.

S.C.Brown, Etd.

SHAKESPEARE STREET, WATFORD, HERTS.

Telephone: Watford 7241.



Quartz Crystals of any shape and size cut and ground precisely to specification and coated, if required, with Gold, Silver or Aluminium, etc.

BROOKES CRYSTALS LTD

Suppliers to Ministry of Supply, Home Office, B.B.C., etc.
181/3 TRAFALGAR ROAD, GREENWICH, LONDON, S.E.10
Phone: Greenwich 1828
Grams: Xtals, Green, London.
Cables: Xtals, London



## oscilloscope mark

... two input signals displayed for direct comparison and their characteristics accurately measured by the turn of a knob... such are the facilities and convenience afforded by the Mullard Dual Trace Oscilloscope, type L.101.

Well-engineered and reliable, the L.101 Oscilloscope is *the* oscilloscope where the demand is for a high grade general purpose instrument. It employs two identical amplifiers with bandwidths of 4 Mc/s irrespective of sensitivity. Each amplifier is aligned for good transient response, has a rise time of 0.1 µsec, and a maximum sensitivity of 20 mV pk-pk/cm.

The time base may be free running, synchronised or triggered. Its velocity is continuously variable between 0.1 µsec/cm and 10 msec/cm. Both time and voltage may be measured by the nul method and a well-regulated power supply preserves calibration accuracy.



2

## mark



features

- Post Deflection Acceleration gives a brighter display at low repetition rates.
- R.C. Probe ensures that only negligible damping is imposed on high impedance circuits. (This probe is also available to users of the Mark 1 model.)
- Improved Triggering Circuit starts the time base with the minimum delay from either positive or negative signals of only 1½V amplitude.

Full details of the L.101 Mark 2 are readily available from Mullard at the address below or from any of their distributors.

Belfast: James Lowden & Co. Ltd., Tel. 57518. Birmingham: Gothic Electrical Supplies Ltd., Tel. CEN 5531. Bristol: T. Neesham & Co. Ltd., Tel. 22732. Glasgow: Land Speight & Co. Ltd., Tel. CEN 1082. Manchester: F. C. Robinson & Ptners. Ltd., Tel. Chorlton 5366. Newcastle: Electricals Ltd., Tel. 28617. London: Mullard Equipment Division, Tel. CHA 8421.


## Mullard



SPECIALISED ELECTRONIC EQUIPMENT

MULLARD LIMITED, EQUIPMENT DIVISION, CENTURY HOUSE, SHAFTESBURY AVENUE, LONDON, W.C.2





# ELECTRONICS ... at your service! UNDER OUR NEW NAME

WE HAVE CHANGED OUR NAME FROM AVIS & BAGGS TO ANDEC LTD.

Since this Company was founded seven years ago, it has given exceptional service to industry by supplying custom-built Transformers, Electronic Equipment and small instrument type Electric Motors of a very high standard. Success and well earned confidence have enabled the Company to expand and, hand in hand with its change of name, has come the move to larger, well-equipped factory premises, while the old workshops are retained as an experimental station.

The application of electronics to industrial processes remains the speciality of ANDEC Ltd. This service comprises expert and practical advice with industrial research problems, development of prototypes, and the manufacture of custom-built equipment. Batch or long-run capacity is also available.

YOUR ENQUIRIES ARE INVITED



A.I.D. & A.R.B. APPROVED. CONTRACTORS TO H.M. GOVERNMENT.
FORMERLY AVIS & BAGGS LTD.

CONTACT US NOW AT

BENNET ROAD, READING. Telephone 82401.
ALSO AT

GOSBROOK ROAD, CAVERSHAM, READING. Telephone Reading 71763.

Purchase, Hire or Hire-Purchase your

## **VORTEXION HI-FI**

TAPE RECORDERS, MIXER UNITS
AMPLIFIERS, ETC.

Demonstrations in quiet surroundings arranged by appointment.

MON. - FRI. — 10 a.m. - 4.30 p.m.

Weddings and public functions recorded. Studio recording facilities and tape to disc service available.

Obtainable from London's Leading Agents:

GRIFFITHS HANSEN (RECORDINGS) LTD. 32/3, GOSFIELD ST., LANGHAM ST., W.1

Phones : MU8cum 0642 2771.

Grams:
GRIFHANO: WESDO: LONDON

1 Megohm/Volt!

THE UNIQUE INSTRUMENT-


BPL TRANS RANGER

- Independence from mains voltage
- Very High Input resistance
- Equipped with DC

  Transistor amplifier
- No current drain
  —instant readings-

Circuit covered by British Patent No. 710514

This multi-range transistor voltmeter is the first instrument of its kind to measure true open circuit voltages in high resistance circuits—having a resistance of one megohm per volt. Independence from valve maintenance results in the instrument being immediately ready for operation, no warming up period being necessary. Complete specification will be supplied on request.



LABORATORIES

(BPL) - RANGER

Radlett, HERTS. Tel.: RADLETT 5674/5/6
London Stockist: M.R. Supplies Ltd., 68 New Oxford Street, W.C.1.


dmBP47

MINIATURE

## CERAMIC CAPACITORS

FIXED & VARIABLE

FINISH: STOVE ENAMELLED OR BAKELITE COATED



## STEATITE INSULATIONS, LTD.,

25 SOMERSET ROAD, EDGBASTON, BIRMINGHAM, 15.

## PRECISION High Fidelity

4 SPEED TRANSCRIPTION UNITS

WITH VARIABLE SPEED ADJUSTMENT.

MAIN FEATURES

Speed continuously variable from 29 r.p.m. to 86 r.p.m. Pre-set adjustable "click-in" position for 78, 45, 33\frac{1}{2} and 16 r.p.m. Playing old celebrity discs requiring speeds above 78 r.p.m. Tuning record pitch to a musical instrument. Correcting for mains frequency variations.

Accurately balanced heavy precision made turntable eliminates Wow and Flutter.

Unique VERTICAL EDGE-DRIVE PULLEY principle eliminates Rumble.

Less than 1% change in speed for up to 13% change in Line Voltage.

Large resilient 4-pole constant velocity motor.

Model G.L.50/4 and G.L.56 fitted with weight adjustable precision Pick-up-Arm with plug-in shell, incorporating the Superb Goldring Variable Reluctance Cartridge No. 500.



TYPE GL50/4 Low loading velocity operated Automatic Stop

Price £15.15.0 P.T. £6.2.10

TYPE GL55. Without Pick-up. FITTED WITH BAND LOCATION DEVICE Price £12.12.0

P.T. £4.18.4

TYPE GL56. Complete with Pick-up. FITTED WITH BAND LOCATION DEVICE Price £16.16.0 P.T. £6.11.0

DIAMOND STYLUS EXTRA

£3.15.0 P.T. £1.9.3

Write for technical reports to-

THE GOLDRING MANUFACTURING CO. (GT. BRITAIN) LTD.

486/488. HIGH ROAD, LEYTONSTONE, LONDON, E.II. LEYtonstone 9343-4-5

## JASON MW/FM TUNER with A.F.C. Price £28.13.6 (inclusive)

GL50/4

GL55



A highly sensitive, self-powered tuner for medium waves and V.H.F.-F.M. The following features contribute to the excellent performance—low noise cas-code R.F. stage—automatic frequency control to reduce tuning errors and give perfect tuning stability-diode circuit to reduce inter-station noise - cathode follower output with voltage level control -input 75 ohms, co-axial feeder or 300  $\Omega$ balanced. Output voltage 500 m.v.

\* Now being demonstrated in the West End \*

328 CRICKLEWOOD LANE, LONDON, N.W.2

**SPE 7050** 

## WALMORE ELECTRONICS LIMITED

PHOENIX HOUSE, 19/23 OXFORD STREET, LONDON, W.I.

Telephone: GERrard 0522 Cables: Valvexpor For immediate response Telex London 8752.

EXPORTERS OF RADIO, TELEVISION AND INDUSTRIAL TUBES, HAVE PLEASURE IN INTRODUCING THEIR BRAND



AND INVITE ENQUIRIES FROM BUYING AND CONFIRMING HOUSES EXCLUSIVELY FOR EXPORT


SUPPLIERS OF RADIO COMPONENTS ELECTROLYTICS, AND CATHODE RAY TUBES.



- Two types: Flexible twistable.
  Flexible non-twistable.
- The high quality of "Waveflex" waveguides is maintained because all production operations from selection of correct materials to final testing are completed within the one organisation.
- The 'Neoprene' rubber sheath which is moulded and bonded to the guide, has been specially produced to give flexibility at extremely low temperatures.
- Twistable waveguides are designed to take a plus or minus 30 degree twist per foot.
- A standard range of "Waveflex" waveguides is made in lengths from 3" to 36" fitted with standard flanges. We shall be interested to investigate special guides to meet particular requirements.

# Twisting without Busting

No:.... not a lesson in cheating at pontoon but a few words to tell you about "Waveflex" flexible and twistable waveguides.



- "Waveflex" flexible waveguides to match rigid guides in WG. 10, 15 and 16 are in production, the final range will include WG. 11, 18 and 22.
- "Waveflex" flexible waveguides are approved by the Radar Research Establishment of the Ministry of Supply, and by the Admiralty Signals and Radar Establishment. We are fully approved for A.I.D. and A.R.B.

### HERE ARE THE TEST DETAILS

A typical specification of WG. 16. V.S.W.R. '97 minimum per end termination.

Attenuation '15 DB/ft. maximum.

Band width 8.2 to 10.7 k.m. c/s.

Monitoring tests are carried out on a unique rig which flexes and/or twists the "Waveflex" guides many hundreds of thousands of times to ensure reliability in use.

# WAVEFLEX

WAVEGUIDES

Full technical details from:

GABRIEL MANUFACTURING CO LTD

Newton Road, Torquay, Devon

One of the Tecalemit Group of Companies


"WAVEFLEX" WILL BE EXHIBITED ON THE TECALEMIT STAND NO. 129
AT THE S.B.A.C. EXHIBITION



### L. E. SIMMONDS LTD.

5 BYRON ROAD, HARROW, MIDDLESEX Telephone: Harrow 2524 - 0315





MODEL 'N'

DIAMETER OF COIL 10" - LENGTH OF COIL 12" WIRE GAUGES 10 TO 30 S.W.G. PRICE £150

AUTOMATIC AND HAND COIL WINDING MACHINES

ETA TOOL CO. (LEICESTER) LTD

DEPARTMENT NO. 1
29A WELFORD ROAD, LEICESTER. Phone: 5386

# "YOU CAN RELY ON US"

Stockists of all Radio and Electronic components for manufacturers, laboratories, Educational authorities, and the amateur.

MULLARD 510 AMPLIFIER AND G.E.C. 912 AMPLIFIER—ALL PARTS STOCKED AND AVAILABLE ON H.P.

INCLUDING ELCOM, BULGIN, TCC, HUNTS, DENCO, ETC.

DETAILED LISTS ON ABOVE AVAILABLE

ALL AVO, TAYLOR, INSTRUMENTS FROM STOCK

NEW CATALOGUE AVAILABLE 2½d. STAMP.

# RADIO SERVICING COMPANY

82, SOUTH EALING ROAD, LONDON, W.5.

Next to South Ealing Tube (TURN LEFT) 9 to 6 p.m., Wed. I o'clock.

Telephone: EAL. 5737

S.L.86

### NEW ARCOLECTRIC SIGNAL LAMPS

### For Low Voltage or Mains

Illustrated are a few signal lamps taken from our wide range. The insulation of every Arcolectric signal lamp will resist a flash test of 1,500 volts A.C. The S.L.90 illustrated here is a typical Arcolectric low voltage signal lampholder. It is designed to accept popular M.E.S. bulbs. The bulb is accessible from front or rear of panel. The domed plastic lens surrounded by a polished chrome bezel gives a most attractive panel appearance. This holder can be fixed in a single 3in. hole. The mains voltage signal lamp S.L.88/N is supplied complete with an M.E.S. neon tube and a suitable series resistance.

Write for Catalogue No. 129



SWITCHES LTD

CENTRAL AVENUE, WEST MOLESEY, SURREY.

TELEPHONE: MOLESEY 4336 (3 LINES)

# -towards perfection-

## LOWTHER LINEAR AMPLIFIERS

Exclusive Lowther Design and Build



LL.10 £25

The new range "Lowther Linear" amplifiers surpass all previous multi-loop feedback or basic ultra linear technique by the utilisation of the suppressor grid of the Mullard power pentode EL34 into the distributed load circuit which enhances the performance in all detail.

Generous in design, the amplifier's performance will remain at its high laboratory test specification throughout many years of use.

### THE LOWTHER MANUFACTURING COMPANY,

LOWTHER HOUSE, ST. MARK'S ROAD, BROMLEY, KENT, ENGLAND.

Tel.: RAVensbourne 5225

# THE BRITISH NATIONAL RADIO SCHOOL ESTD. 1940

# BIASED BACK? LOW GAIN? ROUND THE BEND?

We can improve the slope of your REWARD/EFFORT curve, especially at the top end.

A.M.Brit.I.R.E. and CITY and GUILDS Radio and Telecommunications Exams, etc., etc.

Please mention this advert, and send for free booklet to:-

PRINCIPAL,
BRITISH NATIONAL RADIO SCHOOL
2, CANYNGE ROAD, CLIFTON, BRISTOL, 8
Tel. BRISTOL 34753



DUBILIER


box clever

with four new

autopacks for

RESISTORS

DUBILIER AUTOPACKS—designed primarily for loading hoppers for automatic feed systems—also solve the spiky problem of resistor storage. The resistors\* are housed in packs of 50, 100, 500 and 2,500 for type BTS, and in packs of 100 and 500 for type BTB—all lined up with connecting wires dead straight, ready for immediate use—and taking up very little space in the process. The large and the small user would be well advised to take stock of these handy, space and time-saving packs.




# 50 100 500 2500

### No storage problems here!

This modest sized stack contains no fewer than one million separate resistors. A pack of 50 would occupy no more room than 10 cigarettes on the workbench. Whether you use resistors in tens, hundreds or thousands—see Dubilier about these new space-saving Autopacks today.

\*The resistors are available in two ratings: BTS ½ watt, BTB 1 watt at 70°C. Resistance range is 100 ohms to 10 megohms (BTS) and 390 ohms to 22 megohms (BTB). Each type is completely protected by a phenolic resin housing which is sealed at the ends.





Table

Radiogramophone


This is Britain's finest Export
Radlogramophone—far away ahead
in appearance, technical design and
performance. Long range
with R.F. stage. Electrical
Bandspreading. Twelve and a
half inches of scale length to each
separate bass and treble controls.
A.C. operation only.
Model—TRG. 7856.

Features that SELL...
Garrard multispeed record changer.
High Fidelity sound system.

The choice of quality minded people

Most realistic sound on record

AMBASSADOR RADIO & TELEVISION LIMITED. PRINCESS WORKS, BRIGHOUSE, YORKSHIRE, ENGLAND.



STL

Transformers incorporating

"C" cores or

conventional

construction

### STL TRANSFORMERS

based on sound design and are manufactured to the highest standards called for in the electronic and communication fields. Consult us for your next transformer requirements.

N.B.: MANUFACTURERS AND TRADE ONLY

### STEWART TRANSFORMERS Ltd.

75, KILBURN LANE, LONDON, W.10 - LADbroke 2296/7

RCA TRANSMITTERS. Type ET-4331. I kW. (telephone); 1.4 kW. (telegraph). Frequency range 3 Mc/s to 20 Mc/s.

RCA TRANSMITTERS. Type ET-4336. Complete with original speech amplifier, crystal-multiplier and VFO units. Unused and reconditioned. Can be supplied with very large quantity of spares.

COLLIN'S T.C.S. 6, 9, 12, 13. Complete equipment:— Transmitter, Receiver, Rotary Converter (12 v.), Remote Control, Aerial Coupling Unit, Microphone, Key and Connecting Cables.

MULTI-CHANNEL TRANSMITTER T-4/FRC, with modulators MD-1/FRC, 2 Mc/s to 18 Mc/s. Each channel 400 w. output-W.S. No. 19 & 22. Both complete with installation kit. Tropicalised. New.

40 Line F & F TELEPHONE SWITCHBOARDS (complete).

V.H.F. TRANSMITTER Type 1131B or J. Frequency coverage 100/156 Mc/s. 50 watt output. Tropicalised. New.

A.R.88Ds, AR887 L.F.s, R.109.

METAL RECTIFIERS Type IB, D.C. output 10 amps at 22 v. input 200/250 v., 50 c/s.

PETROL GENERATOR Type P.E. 95 G (10 k.w.).

All above items in excellent working condition.
Working demonstration upon request.

SPARES A large selection available for SCR399 (BC610). ET4336, SCR610, EE8 Telephones, and Teleprinters type 7B.

TX VALVES 805, 807, 813, 861, 66A, 100TH, 250TH, and many others.

Large stock of Tx condensers crystals, and other components.

# P.C.A. RADIO

Offices and Works

BEAVOR LANE, HAMMERSMITH, LONDON, W.6

Telephone: RIV 8006/7

# SenTerCel

Selenium, Germanium AND

Silicon Rectifiers

Devices



of the wide range of Scienium, Germanium and Silicon rectifiers and devices can be seen on STAND NO. 117

National Radio Show



Standard Telephones and Cables Limited

Registered Office: Connaught House, Aldwych, London, W.C.2

RECTIFIER DIVISION: EDINBURGH WAY . HARLOW . ESSEX

- For operation in ambients of up to 85°C
- Elimination of cooling fins for compactness
- Light alloy construction for lightweight
- High stability


are some of the salient features of this new range of rectifiers, primarily developed for Service requirements, but now available in production quantities for all applications. Units can be supplied with various finishes to comply with RCS.1000 categories. H.1 and H.2.

Details of this new range of



can be obtained from

See them on STAND No. 102, Radio Show, August 21st to September 1st. Dept. WW.9. WESTINGHOUSE BRAKE & SIGNAL CO., LTD., 82, York Way, King's Cross, London, N.I. TERminus 6432.



## NORTHER

N/WEST Ardwick 5762 CENTRES

N/EAST Hartiepool 2764

### LANCASTER HI-FIDELITY COMPANY

### MANCHESTER & WEST HARTLEPOOL

Stock all leading makes of quality equipment

**AMPLIFIERS** R.C.A. Acoustical Goodsell Leak Armstrong Pamphonic Rogers Pye

Sound Sales

**SPEAKERS** Wharfedale Goodmans Pamphonic

Barker Kelly Stentorian Sound Sales Adams G.E.C.

Tannoy

**MOTORS** Garrard Connoisseur Collaro

Lenco

PICK-UPS Connoisseur Ortofon Leak Tannoy Lowther Goldring

etc. etc.

TUNFR UNITS (FM and AM) Pye Acoustical Goodsell Chapman

Armstrong Dynatron **RADIOGRAM CHASSIS** Armstrong 105 T.S.L. Empress

### FERROGRAPH TAPE RECORDERS

Hire Purchase and Credit facilities Both Branches have Direct Comparison demonstration showrooms

144 OXFORD ROAD MANCHESTER 13 AND YORK ROAD HARTLEPOOL CO. DURHAM BABY ALARM. Amplifier and loudspeaker in lovely walnut case, with microphone and ten yards cable, including postage, £7/2/6.



MORSE KEY (U.S. manufacture), 7/- each,

### TRANSMITTER/RECEIVER No. 22

2 mc.-8 mc. complete with all valves, power pack for 12 v. D.C., both installed in a carrier, headgear and microphone assembly. All in excellent condition, very economical current consumption. Ideal for mobile use.

Price £11/15/- each. Carriage 20/- extra.

Johnson's variable condenser type 500 E20 single 500PF 2,000 volt. 9/- each.

SPARE PARTS FOR AR 88-D. & L.F.

Each Mains transformers ..... £4 Output transformers ...... 30/-Filter chokes ..... 25/-I.F. transformers ..... 15/-V.F.O. transformers 15/-I.F. Crystal transformers ..... 15/-Main Var. Condenser ... 35/-Block condenser 13 x 4 mF. ..... 25/6 Band switches ..... 37/6 Antenna trimmers ..... 3/6 Phasing trimmers ..... 3/6 All the above spare parts are fully guaranteed to be in excellent

**GOVERNMENT SURPLUS VALVES** 

working order.

A large selection available, please state your requirements.

MAIL ORDER DEPT.

156 ST. JOHN'S HILL LONDON S.W.11.

# WEYRAD

### "H" TYPE COILS

HIGH EFFICIENCY COILS PROVIDING CONTIN-UOUS COVERAGE FROM 12-2,000 METRES IN SIX BANDS.

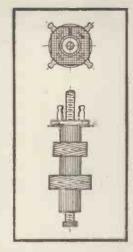
SEPARATE AERIAL, H.F. TRANSFORMER AND OSCILLATOR COILS FOR EACH BAND.

MEDIUM AND LONG WAVE COILS ARE WOUND WITH LITZ WIRE TO ENSURE THE BEST POSSIBLE PERFORMANCE.

IRON-DUST CORES WITH THREADED BRASS STEMS PERMIT FINE ADJUSTMENT WITHOUT RISK OF DAMAGE TO CORES.

THESE COILS ARE RECOMMENDED FOR MANY POPULAR CIRCUITS AND ARE WIDELY USED FOR SERVICING AND CONVERSION PURPOSES.

H COILS, I.F. TRANSFORMERS AND COIL PACKS ARE DESCRIBED IN OUR ILLUSTRATED FOLDER . . . PRICE 3d.



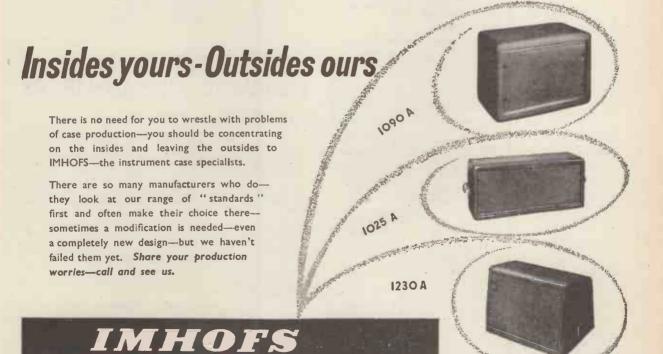
### RANGES

BAND I 800-2000 MTRS.
BAND 2 250-800 ,,
BAND 3 190-550 ,,
BAND 4 90-250 ,,
BAND 5 33-100 ,,
BAND 6 16-50 ,,
BAND 7 12-37 ,,
COILS ARE CODED ACCORDING
TO TYPE AND RANGE—
HA! = BAND I AERIAL.

HO3 = BAND 3 OSCILLATOR

ALSO AVAILABLE "WEYRAD AM/FM RECEIVER" CONSTRUCTIONAL BOOK 2/6d.

WEYMOUTH RADIO MANUFACTURING CO., LTD. CRESCENT STREET, WEYMOUTH, DORSET



ALFRED IMHOF LIMITED

Dept. M9, 112-116 New Oxford Street, W.C.I. MUSeum 7878 (20 lines)

### Another DALY Electronic Achievement



### CAPACITORS IN REDUCED SIZES WITH FULL VALUES AND WORKING VOLTAGES

SEPTEMBER, 1956

SEND NOW for new leaflets with up-to-date information on this new range of capacitors.

DALY has succeeded in maintaining full capacity values and working voltages in more compact designs specially suited to ultra-modern equipment.

PHOTO-FLASH EQUIPMENT . DEAF AIDS . PRIVATE TELEPHONE INSTALLATIONS . AMPLIFIERS . D.C. POWER UNITS . SPOT WELDING EQUIPMENT . TEST-GEAR . MAGNETISATION EQUIPMENT

Behind DALY capacitors lies 20 years of making only electrolytics, highly specialized experience which engineers throughout the world are finding invaluable, and which is readily available to you.

# DALY

### FIFCTROLYTIC CAPACITORS

CONDENSER SPECIALISTS FOR OVER 20 YEARS

DALY (CONDENSERS) LTD., WEST LODGE WORKS, THE GREEN, EALING, LONDON, W.S. Phone : EALING, 3127-8-9 Cables : DALYCON, LONDON

### -M. R. SUPPLIES Ltd.-

Exclusive offers of first-grade ELECTRICAL MATERIAL for immediate delivery, careluly packed. Full and fair descriptions. Prices nett.

A.C. SOLENOIDS (Westool). Operating on 230/250 v. A.C., exerting an 8 lbs. pull of 1 inch when energised. Size 3 x 2 ½ x 2 ½ lm. 18/6 (despatch 1/8).

DRATION R.Q. GEARED MOTORS, 230/250 v. 50 c. 1 ph. Capacitor Induction, Final speed 3.5 r.p.m., double-ended shaft, reversible, constant speed, very limited quantity, brand new, at only £5/17/8 (des. 2/6). Will PRODUCTION and RESEARCH managers please note that we hold large stocks of other F.H.P. Geared Motors from 1 r.p.m. to 350 r.p.m., prices from £6/7/6 to £14/10/-, details of which are given in our List GM/355—copy on request. We are regularly supplying most of the large inductrial firms, the Universities and Government Depte., with these first-class units. Our service in this direction is unrivalled.

to 3:00 r.p.m., prices from £6/7/6 to £14/10/-, details of which are given in our List GM/255—copy on request. We are regularly supplying most of the large industrial firms, the Universities and Government Depts., with these first-clase units. Our service in this direction is unrivalled.

ELENIUM BRIDGE RECTIFIERS, new G.E.C., 12/15 volts 4 amps., 15/6, 24/30 volts 4 amps., 27/6 (des.1/1-). Do not buy doubtful re-builds.

MINIATURE L.V. MOTORS, 12/24 v. D.C. (or 24 v. A.C.). Body size 34in. long by lin. dla., shaft lin. prol. 4 in. dag brought out for reversing. Here is the ideal unit for models, car fans, etc., brand new in cartons, 10/6 (despatch 8d.).

MINIATURE L.V. MOTORS, 12/24 v. D.C. (or 24 v. A.C.). Body size 34in. long by lin. dla., shaft lin. prol. 4 in. dag brought out for reversing. Here is the ideal unit for models, car fans, etc., brand new in cartons, 10/6 (despatch 8d.).

MINIATURE L.V. MOTORS, 15/6 (not 34) lb y lf by lin 1 pole change-over. Ideal for models of the control of th

M. R. SUPPLIES, LTD., 68, New Oxford St., London, W.C.1 Telephone: MUSeum 2958



Announcing New

### BRADMATIC TAPE AMPLIFIERS

PROFESSIONAL RESULTS AT 7% INCHES PER SECOND

The new type 10 record/play amplifiers have an overall recorded frequency response of 30 to 15,000 cycles within 4 db. at  $7\frac{1}{2}$  inches per second with a signal-to-noise ratio of 50 dbs. unweighted.

Two models are available: The type 10/7A which is designed for normal half-track monaural record and playback whilst the type 10/7AS is monaural half-track record and stereophonic playback for reproducing stereosonic

All units are set up to C.C.I.R. characteristics and will reproduce prerecorded tapes with optimum results.

Both models are constructed on two chassis, the record/play amplifiers on one with the power pack and bias/erase oscillator on the other. No output stages are included, the equipment being designed to feed any normal main or preamplifiers at present available.

The type 10/7A and 10/7AS will also shortly be available builtinto a Console cabinet complete with a model 5D tape deck

Further details on application.

BRADMATIC LIMITED for high fidelity, tape desks, magnetic sound

### BRADMATIC LIMITED Station Road, Aston, Birmingham 6

Telephone: East 2881-2. Telegroms: Bradmatic, Birmingham.

### PREMIER RADIO COMPANY



COMPACT GRAM AMPLIFIER

Suitable for any type of Pick-up. Volume and tone control fitted with knobs Overall size 7\(\frac{1}{2}\)in. long X 3\(\frac{1}{2}\)in, wide X 2\(\frac{1}{2}\)in, high. Complete and ready for use. £2 . 19 . 6

Plus packing and postage 2/6

ILLUSTRATED LIST AVAILABLE GIVING FULL DETAILS OF BUREAU TYPE CABINETS

### BARGAIN OFFER

DARK SCREEN FILTER IN TRIPLEX GLASS 18in. × 14in. SUITABLE FOR ALL TUBES UP TO 17in., 10/-. PLUS PACKING AND POSTAGE 3/-. LATEST TYPE RUBBER ESCUTCHEON SUITABLE FOR 17in, RECTANGULAR TUBES AT A SPECIAL PRICE OF 10/-. PLUS PACKING AND POST 1/6.

We carry a comprehensive stock of components by all leading manufacturers.



### COMMUNICATION RECEIVER P.C.R.2.

Send for leaflet

6-Valve 3 wavebands 13-50, 190-570 and 900-6-Yalve 3 wavebands 13-50, 190-570 and 900-2,000 metres, in black case with crackle front, illuminated calibrated dial, flywheel tuning, size 17½ x 10 x 8in. Cash £7/10/-, plus packing and carriage 10/6. Supplied complete with built-in A.C. Power Supply. Brand new and ready for use. Cash £9/19/6, or H.P. terms. Plus packing and carriage 10/6. Circuit diagram avail-able, 9d. post free.

### A RANGE OF BAND 3 AND F.M. AERIALS IS NOW AVAILABLE

Air spaced co-axial wire, 1/9 per yard.

Teletron Ferrite Rod Aerials. Wave 8/9. Medium Long Wave 12/9.

### PREMIER VARIABLE IMPEDANCE "MATCHMAKER" M.O.IS OUTPUT TRANSFORMERS

Designed to meet the demand for an efficient variable ratio Output Transformer, 11 ratios from 13:1 to 80:1, all centre tapped and can be used to match any output valves either single or push-pull Class "A." "AB1." "AB2" or "B" to any low impedance speech coll or combination thereof. Primary Inductance 50 henries 15 watts audio 100 mA., Price 45/-.

### PREMIER MAINS TRANSFORMERS

All primaries are tapped for 200-230-250 v. mains	40-10
cycles. All primaries are screened.	
SP175B, 175-0-175, 50 mA., 4 v. @ 1 a., 4 v. @	
2-3 a	15/-
SP350A, 350-0-350, 100 mA., 5 v. @ 2-3 a., 6.3 v.	
@ 2-3 a	21/-
8P351A, 350-0-350, 150 mA., 4 v. @ 2-3 a., 4 v. @	
3.6 a., 4 v. @ 1-2 a., 4 v. @ 1-2 a.	30/-
SP352, 350-0-350, 150 mA., 5 v. @ 2-3 a., 6.3 v. @	001
2-3 a., 6.3 v. @ 2.3 a.	30/-
SP425A, 425-0-425, 200 mA., 6.3 v. @ 2-3 a., 6.3 v.	F0/0
@ 3-5 a., 5 v. @ 2-5 a	52/6
250-0-250, 80 mA., 6.3 v. @ 4 a., 5 v. @ 2 a	19/6
350-0-350, 80 mA., 6.3 v. @ 4 a., 5 v. @ 2 a	19/6
200-230-250 output 3 v30 v. @ 2 a	17/6

PUSH-PULL OUTPUT TRANSFORMERS, 2×6V6 into 2/3 ohms, 5/6, post free.

### BATTERY CHARGERS \_

200-250 v. A.C. Will charge 2 v., 6 v. and 12 v. Car Battery at 1 amp. Housed in strong metal casing. Finished in Green hammered enamel. Size 6in. long, 3 in. wide, 3 in. high. Guaranteed 12 mtha. The above unit is manufactured by PREMIER and does not contain Ex-Govt. com-ponents. ponents. Plus 2/6 P. and P. 35/6

### MAKE YOUR OWN ROD AERIAL

Ferrite rod 6in. × 36in., complete with descriptive constructional details. These aerial rods are suitable for medium and long wave reception. Price 5/3, post free.

### THE JASON "ARGOMAUT" MW/FM DESIGN

All Premier Components are designer approved



The very latest FM Receiver design PLUS a medium waveband, as described in "The Radio Constructor." ALL components to build the complete Receiver, including output stage, may be purchased for £15/5/-, or all components less output stage but including Power Supply, for £13/19/6, plus packing and postage 3/6 on each. The chassis, front plate, dial, flywheel drive assembly special tuning condenser and wavechange switch (which includes main switch) supplied completely assembled. This is also available separately at £4/4/- plus packing and postage 2/6.

### SEND 21d. STAMP FOR OUR 1956 CATALOGUE

### PORTABLE TAPE RECORDER CABINETS

All Rexine covered Tape Deck Lane Mk. VI Lane Mk. VI Truvox Mk. III Amplifier Type
Premier Mk. VI
Premier de Luxe
Truvox C T.D.3
Plus Postage and Packing 5/-.

	RECTIFIE		
	E.H.T. Pencil T		
Type K3/25	650 v.	1 mA	4/7
" K3/40	3.2 kV.	I m.A	6/-
K3/45	3.6 kV.	1 mA	8/2
" K3/50	4 kV.	1 mA	8/8
, K8/100	8 kV.	3 mA	14/8
" N3/160	12 kV.	1 mA	21/6
, K3/180	14.4 kV.	1 mA	24/6
,,			W-30/
	H.T. Typ		
Type RM1		60 mA	4/-
" RM2	. 125 v.	120 mA	4/6
,, RM3	125 v.	125 mA,	5/6
,, RM4	250 v.	250 mA	18/-
	L.T. Type I	Pull Ware	
19 w 1 amp			01
19 w 9 5 amp			10/4
19 tt 4 army			10/6
ав т. ч ашр			19/0

### T.S.L. ELECTROSTATIC SPEAKERS

Туре	LSH75	**************************	Price 12/6
			Price 21/-
Type	LSH518		Price 17/6

### SPECIAL OFFER

Limited Quantity

The well-known Band 3 Univerter in chassis form suitable for any home-built or commercial Television, will fit into existing Cabinet complete with own A.C. Power Supply, tested and ready for use, two models, London or Midland. Cash price 26/6/\*, pulse packing and postage 3/6.

### LATEST B.S.R. MONARCH 4-SPEED AUTOCHANGER



Designed to play 12in., 10in. and 7in. Records intermixed in any order at 16, 33\\\^4\), 45 or 78 r.p.m. Capacity 10 Records. New reversible Dual Stylus Crystal Pick-up, for use on 100/250 v. 50 cycle A.C. mains. £91/5/r, plus packing and postage 5/r. Deposit 25/r and 8 monthly payments of

B.S.B. TUS 3 speed Record Player £4/12/6 plus 2/6, post and packing.

LATEST TYPE 3-SPEED SINGLE PLAYER

manufacturer with crystal turnover head, for use on 100-250 v. 50 cycle A.C. mains. £6/19/6. Plus pkg. & carr. 5/-.

### LOUDSPEAKERS

. 21/10
. 37/6
. 21/-
. 12/6
. 10/6
. 23/6
ms . £9/2/9
210/15/9

### MINIATURE TUNING CONDENSERS


2-gang .0005 mfd. with trimmers, 6/9.

				CREDIT TERMS							H.P. TERMS					
ITEM	UASI	CASH PRICE				IT	MO		DE	POS	IT	MONTHLY PAYMENTS				
		3 s.	d,	£	s.	d.		£ s.	d,	£	8.	d.	£	S.	d.	
remier Bureau Cabinet	16		0	2	2	2	(8) 2	_	9	8	-	.0	(12)	15	8	
remier Bureau de Luxe Cabinet	17	0	0	2	2	6	(8) 2		3	8		0	(10)	19	(	
ogers Amplifier and Pre-amp	26	0	0	3	4	0	(8) 3	-	0	13	_	3	(12) 1	4	(	
ullard EAR/5/10	18	18	0	2	7	3	(8) 2	_	6	9	9	3	(8)-1	6		
ullard EAR/6/10P	24	3	0	3	0	6	(8) 2	19	5	12		0	(12) 1	2		
eak TL10	28	7	0	3	11	0	(8) 3	9	9	14	3	0	(12) 1	6	- 4	
Barrard Transcription Type 301 less P/U	26	8	3	3	6	0	(8) 3	5	0	13	4	0	(12) 1	4	-	
Barrard Transcription Type TA/AO Unit Barrard Transcription Type TA/AC/DC	11	6	7	1	8	7	(8) 1	. 8	6	5	12	7	(6) 1	2	4	
Unit	19	10	5-	2	9	2	(8) 2	8	0	9	15	0	(10) 1	1	1	
Barrard Changer Type RC80M AC/DC	26	3	5	3	5	5	(8) 2	10	1	13	-1	9	(12) 1	4	1	
Barrard Changer Type BC98H AC Lenco Transcription Unit Model F50-8 com-	19	17	7	2	9	1	(8) 2	9	0	9	19	4	(9) 1	4		
plete, with P/U	21	16	2	2	14	6	(8) 2	13	8	10	18	8	(12) 1	0	-	
loodmans Axiom 102 Speaker	10	7	9	1	5	0	(8) 1	6	6	5	3	9	(6) 1	0		
oodmans Axiom 150 MK. 1	10		9	1	7	1	(8) 1	. 7	4	5	7	9	(6) 1	1		
Goodmans Axiom 22 MK. 2	15	9	n	1	19	0	(8) 1	1	8	7	14	4	(8) 1	1	1	

207 EDGWARE RD., LONDON, W.2. Tel: AMBassador 4033 and PADdington 3271

# You'll do better

Build these New PREMIER TELEVISORS!



CONSOLE CABINETS with full length doors for 14in., 16in. and 17in. tubes PRICE £14/14/-. H.P. Terms: Deposit

**★ 13 CHANNEL DESIGN** No. 1 MAY BE BUILT FOR £32-7-11

5 CHANNEL DESIGN MAY BE BUILT FOR £27-9-4

BUILD IN 5 EASY STAGES. FULL CONSTRUCTIONAL DETAILS AVAILABLE. INSTRUCTION BOOK 3/6 POST FREE INCLUDES BOTH DESIGNS.

CONSOLE CABINETS, Half door, previously advertised, still available at £12/12/-. H. monthly payments of 18/3. H.P. Terms: Deposit £6/6/- and 8

On above cabinets add 21/- for pkg. & carr.

£7/7/6 and 9 monthly payments of 18/6.

The NEW "PREMIER" TAPE RECORDER \* Case finished in Brown and Antique Fawn. Size 15in. x 121in. x 71in., with the very latest type continental gilt fittings. For A.C. mains 200-250 volts, 50 cycles. ★ Two speeds 7½ and 3%in. per sec., playing time of 1 hour


- and 2 hours. Standard 7in, reels 1,200ft.

- ★ Drop-in tape loading.
  ★ Positive brakes, no tape "spilling" after braking.
  ★ Fast rewind forward or reverse without removing tape.
- One knob deck operation.
- Amplifier may be used for gramophone or microphone purposes giving high-quality reproduction.
- \* Superb reproduction of pre-recorded tapes.
- ★ Microphone compartment. ★ Complete with reel of Scotch Boy Tape (1,200ft.), spare
- Acos type 33-1 microphone.
- Latest type Lane Mark 6 Tape Deck.
- ★ Dual input channels providing mixing facilities.
- \* Detachable lid and control cover.
- \* Control panel finished in matching colours with the tape
- Elliptical speaker of the latest type 7in. × 4in.
- \* Magic eye recording level indicator.



PREMIER RADIO COMPANY,

# with PREMIER



### WATT AMPLIFIER

MAY BE Plus 2/6 £4.10.0 Pkg. & Postage BUILT FOR

A steel case is now available, complete with engraved panel, for 15/6 extra. The amplifier may be supplied complete for £5/5/- plus pkg, and post 3/6, or fitted in case at £6/-plus pkg, and post 3/6. Engraved panel 3/6. Post Free.



### BAND SUPERHET RECEIVER

MAY BE

£7.19.6 Pkg. & Postage

2-BAND TRF RECEIVER MAY BE BUILT FOR £5.15.0 plus pkg. & post 3/-

These two receivers use the latest type circuitry and are fitted into attractive cabinets 12in. × 6½in. × 5½in, in either walnut or ivory bakelite or wood. Individual instruction books 1/each, post free.



# T.S.L. LORENZ SOUND SYSTEM Type LP 312-2

Consists of a 12in. Unit and two LHP65 Treble Units, Co-axially placed to give the widest listening angle. Bass and treble Units have magnetic systems of the highest efficiency, magnet having a flux density of 17,000 gauss. This Speaker system gives a level response from 20 to 20,000 evoles.

response from 20 to 20,000 cycles.
Leaflet available giving full details. Price £14/19/6.
H.P. Terms available. Postage and packing 7/6 extra.

Cross-over Unit designed for the LP 312-2 £2/2/0 plus p. & p. 1/6. Slingle Troble Units available separately at 38/6 each plus packing and postage 1/- extra. Improve your existing Speaker system with this Unit giving an output of 2 k/o to 20 k/o ± 1 db.

A range of High Fidelity Amplifiers, Speakers and Record Players, the following makes in stock:—
Leak, E.A.B., Rogers, Goodmans, Wharfedala, W.BStentorian, Lorenz, B.B.B., Collaro, Garrard, Lenco

Connoisseur.
We shall be only too pleased to demonstrate any of the above equipment.



All the components for model 510, PLUS preamplifier on one chassis (total six valves) chassis gold hammer finished. May be purchased for £12/12/- plus pkg. & post 7/6, or preamplifier and tone control in a separate unit £14/14/- plus pkg. and post 7/6.

THE EQUIPMENT OR COM-PONENTS YOU REQUIRE ARE OUR **ADVERTISE-**MENT. DON'T HESITATE TO WRITE TO US—WE PROBABLY STOCK. HAVE THEM IN



### THE NEW TSL FM TUNER MARK 2

6 Valves including Magic Eye and Power Supply using the latest type Gorler permeability Unit complete with first audio stage and preset output-volume control. Maximum radiation less than 10 microvolts per metre. Sensitivity better than 5 microvolts. Cash price £1/10- (inclusive) or on H.P. terms, deposit £8/15- and 9 monthly payments of £1/1/8. Credit terms, deposit £2/3/9 and 8 monthly payments of £2/3/4. Postage and packing 5/- extra.

### ALUMINIUM CHASSIS 18 s.w.g. Substantially made from Bright Aluminium with four sides:

7×5½×2in. . . 4/6 7×3½×2in. . . 3/6 9½×4½×2in. . . 4/9 10×8×2½in. . . 8/-12×9×2½in. . . 10/-14×9×2½in. . . 11/- $10 \times 9 \times 3$ in. 12 × 10 × 3in. . . 12/-14 × 10 × 3in. . . 13/6 16 × 10 × 3in. . . 14/8 16 × 8 × 2½in. . . 11/5

### ALUMINIUM PANELS 18 s.w.g.

	1		$7 \times 4$ in.		
91 × 6in.	1	1/9	$9\frac{1}{2} \times 4$ in.		
10 × 9in.			$10 \times 7$ in.		
12 × 9in.	3		$12 \times 7$ in.		
14 × 9in.			14 × 7in.		
16 x 9in.			16 × 7in.		
			$20 \times 7$ in.	2	
22 x 9in.		6/3	22 x 7in.		5/-



### DRY BATTERY PORTABLE ALL RADIO RECEIVER

MAY BE BUILT FOR

£7.8.0 Pkg. & Postage

4 Miniature valves in a superhet circuit covering medium and long waves, Rexine covered cabinets 11½in. × 10in. × 5½in., in two contrasting colours, wine with grey panel. Instruction book 1/6 post free, which includes full constructional details and list of priced

### WILLIAMSON AMPLIFIER

MAY BE BUILT FOR £15.15.0 Pkg. & Postage Supplied completely wired and tested for £20, or available on H.P. or Credit terms, postage and packing 10/-.

### PRE-AMPLIFIER & TONE CONTROL UNIT

Available completely constructed, £5/5/-, plus 2/6 packing and postage.



Includes 2 valves plus metal rectifier utiliaing the latest circuit technique, Midland, North and London Models A.C. Mains only 200/240 V., complete with power supply. Provision is made by means of a four position switch to cover all Band III channels. Size—Height 2½in., Width 5½in., Length 8½in.

COMPLETE £8.8.0 Plus 2/6 pkg. & carr. Credit Terms: Deposit £1/1/4 and 8 monthly payments of £1/2/1.

### AM/FM RADIOGRAM CHASSIS The latest "Dulci" Model H.4

7 Valves (including Magic Bye). Ferrite Rod Aerials on medium and long "Gorler" permeability Unit on FM. A.C. mains 200-250 volts. Cash price £27/16/- or on H.P. and Credit Terms. Plus packing and carriage 7/6 extra.

METER RECTIFIERS. Miniature type with leads 1-5 mA. 6/9, post paid.

### SEND FOR DETAILS OF OUR H.P. AND CREDIT TERMS

TERMS OF BUSINESS:

Cash with order or C.O.D. over £1. Please add 1/- for Post Orders under 10/-, 1/6 under 40/-, unless otherwise stated.

207, EDGWARE RD., LONDON, W.2.

Tel: Ambassador 4033 & Paddington 3271

# .. now Monarch completes the



In many thousand homes throughout the American Continent, the Monarch U.A.8 four-speed automatic record changer is already a firm family favourite. Nightly it demonstrates its versatility and flawless fidelity-faultlessly. And it will go on doing so for many, many years to come!

The Monarch's superb performance and reliability have earned it top honours with leading American set makers. And in this traditionally hard market, honours are truly earned.

Many manufacturers now install after-sales problems.



BIRMIMGHAM SOUND REPRODUCERS LTD., MONARCH WORKS, OLD HILL, STAFFS.

# Wireless World

ELECTRONICS, RADIO, TELEVISION

Managing	Editor:	HUGH	S.	POCOCK,	M.I.E.E.
----------	---------	------	----	---------	----------

Editor: H. F. SMITH SEPTEMBER 1956

Assistant Editor: F. L. DEVEREUX, B.Sc.

In This Issue	Editorial Comment		403
	Communication via Meteors		404
	Books Received		405
	World of Wireless		406
	National Radio Show		410
	Guide to the Stands		412
	Letters to the Editor		425
	Switch-Tuned F.M. Unit	J. M. Beukers	427
	Selective Bandpass I.F. Amplifiers	J. S. Belrose	435
	Too Old At—?	M. G. Scroggie	439
	Premium Bonds Selector		440
	Improved Slide-back Valve Voltmeter	O. E. Dzierzynski	441
	Wide-Band Linear R.F. Amplifier-2	B. F. Davies	446
	Transistors	" Cathode Ray"	449
	Short-wave Conditions		453
	More Lines or Colour?	Ian Atkins	454
	Wired-in Valves	E. G. Rowe	455
VOLUME 62 NO. 9 PRICE: TWO SHILLINGS	Further Education		457
FORTY-SIXTH YEAR	Random Radiations	" Diallist "	458
OF PUBLICATION	Unbiased	" Free Grid"	460

PUBLISHED MONTHLY (4th Tuesday of preceding month) by ILIFFE & SONS LTD., Dorset House, Stamford Street, London, S.E.1.

Telephone: Waterloo 3333 (60 lines). Telegrams: "Ethaworld, Sedist, London." Annual Subscription: Home and Overseas 21 12s. 6d.

U.S.A. and Canada \$5.00. BRANCH OFFICES: BIRMINGHAM: King Edward House, New Street, 2. Telephone: Midland 7191.

COVENTRY: 8-10. Corporation Street. Telephone: Coventry 5210. GLASGOW: 26B, Renfield Street, C.2. Telephone: Central 1265.

MANCHESTER: 200, Deansgate, 3. Telephone: Blackfriars 4412. OVERSEAS OFFICES: U.S.A.: 111. Broadway New York, 6, N.Y. Telephone: Digby 9-1197. CANADA: 74. College Street, Toronto, 2. Ontario. Telephone: Walnut 4-5631

### Transistors



### for the Experimenter

As in previous years, one of the Mullard contributions to the 1956 Radio Show is a stand supplying technical information to all those who use valves and other electronic devices—whether at work or for their hobby. These enthusiasts are often described generally as home constructors, but many professional engineers, dealers, service engineers, teachers, and students are included among their number. Our publication on transistors this year is called "Transistors for the Experimenter". Deliberately the rather vague term 'experimenter' has been introduced to cover a wide

range of interests and requirements. The title does not mean that the booklet has a restricted appeal: on the contrary, nobody need feel left

Transistors give us all the opportunity to start afresh and to follow the subject through from its beginnings. A very large part of the booklet has therefore been devoted to the more instructional aspects of transistor applications. More important, many circuits are given in the later pages. Most of the circuits are new, and the text has been completely revised and made several times larger than that given in "Junction Transistors for the Home Constructor" Material which has appeared in earlier advertisements in this series has been included.

Particular interest this year centres round the low power output OC72 junction transistor. Two

circuits for a 200mW amplifier are supplied, one for operation from a 6-volt supply and the other for 4.5V. The output and sensitivity are sufficient for small portable equipment such as gramophones and personal radio receivers. A crystai pick-up will drive the amplifier fully. A number of possible r.f. front-ends for the amplifier are described, though the sensitivity requirements of these r.f. circuits are such that in general the amplifier will not be driven to its full output.

Circuits are included which show how the personal receivers can be made in a form which feeds into an insert earpiece. Other new circuits are: a two-transistor R-C coupled sinusoidal oscillator; a symmetrical multivibrator; a bridge balance indicator; and a sensitive e.h.t. voltmeter.

Each circuit is accompanied by notes which show, for example, the possible uses and operating ranges of the equipment. An explanation of the mode of operation of the circuit is given to help the reader grasp the applicational information in the rest of the booklet.

After the circuit descriptions the remainder of the booklet is fairly general. The design of transistor circuits is by no means a hit-or-miss or empirical affair. Although reasonably full design procedure is described to show not only how it's done, but that it can be done, the more immediate and practical methods are not neglected.

Following some introductory notes on the circuit configurations etc., the most important material comes new under the following headings. Small-signal a.f. stages shows how small-signal parameters are applied to the earlier stages of amplifiers. D.C. stabilising gives a full treatment of this topic, including the preferred system using a potential divider and emitter resistor, and shows how production spreads are allowed for.

Large-signal a.f. stages is devoted chiefly to Class B and the design of the output stage of the 200mW amplifier, with examples. Further sections indicate the problems encountered at high frequencies and in oscillator and switching circuits etc. Transistor data contains a discussion on the choice of limiting values.

"Transistors for the Experimenter" can be obtained at our Radio Show stand or after the show from the address below. No charge is made for this publication.

### D2A

DEALERS: SERVICE ENGINEERS: HOME CONSTRUCTORS: You are invited to visit the Mullard technical information service in Demonstration Room D2A.

TAPE RECORDER ENTHUSIASTS: Circuits for recording and playback amplifiers are on view. Two circuits are described, with constructional information, in a free booklet "Circuits for Tape Recorders". One circuit is for a unit to feed into a high quality amplifier such as the '5-10'. The other unit is self-contained and gives an output of about 3 watts.

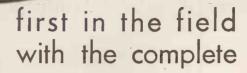
AMPLIFIER CONSTRUCTORS: Built-up amplifier circuits and the f.m. tuner unit are specially displayed. Constructional details of these circuits are given in "High Quality Sound Reproduction" (on sale, price 3s. 6d.). A supplement giving additional information is being issued free. The free leaflet on the 3-valve 3-watt amplifier is being re-issued and shows an improved and slightly modified circuit.

TRANSISTOR STUDENTS: Get your free copy of "Transistors for the Experimenter". Many circuits are described including miniature receivers, preamplifiers, and 4.5-volt and 6-volt versions of the 200mW amplifier.

Something for Everybody: Demonstration Room D2A is divided into two parts. General technical enquiries will be answered in an open 'forecourt'. Literature is distributed here, and there is also a display of nonworking equipment built from Mullard circuits. Working models of the circuits are located in a demonstration room leading off the forecourt. Constructors can examine and compare the circuits and discuss problems with the engineers.



# BRIMAR takes a flying lead!



# FLYING LEAD VALVE ASSEMBLIES

# for CHASSIS MOUNTING

BRIMAR are now able to offer a range of flying lead miniature B7G & B9A valves assembled on moulded bases suitable for chassis mounting and using the same fixing holes as the corresponding valveholders for plug-in valves. Two types of assembly are available: unscreened, with the valve mounted on a base only, or screened with a close fitting blackened metal can which provides electrical screening and conductive cooling of the envelope. Both these assemblies can be supplied with the bases moulded in nylon-loaded P.F., or in P.T.F.E. The nylon-loaded P.F. base has good electrical properties and is suitable for general use up to about 200 Mc/s, and the P.T.F.E. base, which is heat and moisture resistant with excellent electrical properties, may be used for all frequencies, under arduous conditions such as in situations of high humidity.

- Simplified and improved method for mounting wire-ended valves.
- Saves time in soldering.
- Eliminates contact resistance.
- No intermittent pin contact resistance troubles.

# TO SPECIFY THE ASSEMBLIES

Replace the "F/" prefix on the flying lead valve code with one of the following prefixes:—

FF—unscreened on P.T.F.E. base

XF-unscreened on nylon-loaded P.F.

SF-screened on P.T.F.E. base

SX-screened on nylon-loaded P.F.

Thus an F/6064 in a screened, P.T.F.E. assembly would be specified as SF6064.



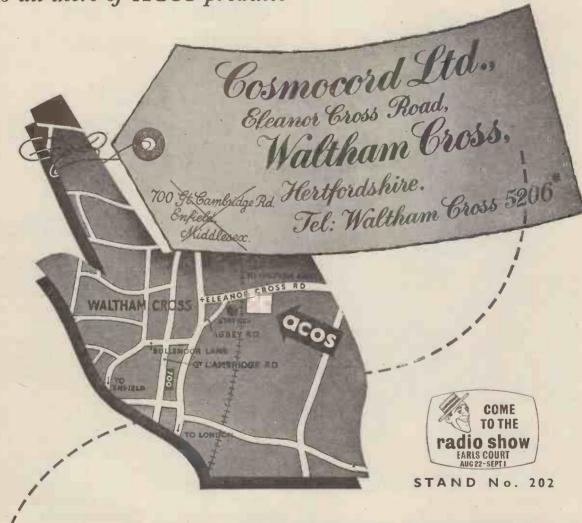
## Standard Telephones and Cables Limited

Regd. Office: Connaught House, 63, Aldwych, London, W.C.2

FOOTSCRAY . SIDCUP . KENT . FOOtscray 3333

# Cosmocord's New Premises

mean even better all round service to all users of ACOS products



An expanding business needs expanding premises, and as the limit has been reached at our Enfield Works we have moved to modern and much larger premises at Waltham Cross—right next to the railway station. Here we have more elbowroom for continued progress in the development and manufacture of ACOS Pick-ups, Microphones and Plastic Mouldings—and for providing even better service to customers throughout the industry.

\* Incidentally, customers in the London telephone area who wish to telephone us can do so on the automatic system by dialling WA4 5206.

### "BELLING-LEE" NOTES

### New Collapsable Aerials

We always look upon the Radio Show as our New Year's Day, so with this issue another year commences. May it be a prosperous one for all our readers.

It is not often that we advertise aerials in the Wireless World though we talk about them quite a lot. The new range illustrated alongside is quite cunning and should appeal to the practical man. The time taken by the writer to position the crossarm and element correctly ready for fixing to the mast was under 45 seconds, without instruction or previous knowledge. Needless to say electrically they are up to the usual high "Belling-Lee " standard.

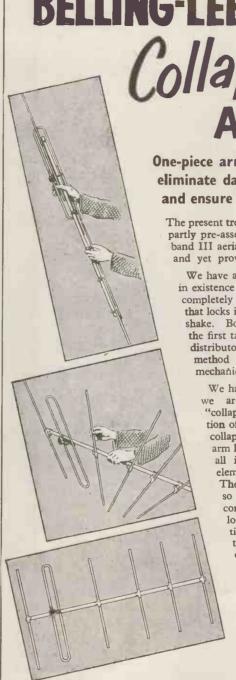
### **Emley Moor**

We had a most successful lecture tour in July in Leeds, Sheffield and Hull. In each place we were able to show a good test card. We were a little surprised how it came through in Hull 70 miles away. Apparently the signal is disappointing in parts of Harrogate but we have hopes that some improvements may result from an alteration to the aerial which will have materialised by the time you are reading this.

We must remind readers, particularly those who may be connected with the Press, that the test transmitter is no longer our property. G9AED is "off the air." It now functions as an I.T.A. transmitter and is manned by the Authority, so enquiries as to schedules, power, etc., should be made to them at Princes Gate. We are still interested in, and anxious to get reception reports so please let us have them and we will send the OSL card illustrated here.



Advertisement of BELLING & LEE LTD. Great Cambridge Rd., Enfield, Middx. Written 18th July, 1956



BELLING-LEE" Collapsable **AERIALS** 

One-piece arrays cut erection timeeliminate danger of lost partsand ensure correct assembly!

The present trend being to produce aerial arrays partly pre-assembled, we announce a range of band III aerials designed to cut erection time and yet provide maximum stability in use.

We have avoided the two extremes already in existence both here and in America—the completely pre-assembled array; and the one that locks in position with little more than a shake. Both these have disadvantages: the first take up far too much room in the distributors' stores, while the second method is too expensive if sufficient mechanical strength is to be ensured.

We have taken the middle course, and we are describing our aerials as "collapsable". (The dictionary definition of this word is "capable of being collapsed as for packing".) The cross-arm leaves the factory in a carton with all its elements loosely fixed, each element with a dowel and a wingnut. The elements are swung into position so that the dowel engages with its corresponding hole, ensuring perfect location, the wingnut is then tightened and the array is ready to be fixed to the mast, the whole operation taking a fraction of a minute.


> See them on STAND 49 RADIO SHOW

ALL "BELLING-LEE" AERIALS ARE GUARANTEED & INSURED FOR THREE YEARS




GREAT CAMBRIDGE ROAD, ENFIELD, MIDDX., ENGLAND

Telephone: Enfield 3322 · Telegrams: Radiobel, Enfield



### AN ENTIRELY NEW RANGE



The full range of E type cores is embraced by the new Parmeko three-phase series, from miniature types to those capable of handling up 2.5 KVA at 50 c.p.s. (or greater ratings at higher frequencies). The smaller models are enclosed and hermetically sealed, the larger transformers-impregnated to R.C.S.C. standards-are built into open constructions. For complete details and dimensions write for Parmeko leaflet 456/W/1

### PARMEKO TRANSFORMERS

for the Electronic and Electrical Industries
PERCY ROAD, LEICESTER, ENGLAND

WEW THE PRACTICAL WAY



An entirely new series of courses designed to teach Radio, Television and Electronics more quickly and thoroughly than any other method. Specially prepared sets of radio parts are supplied and with these we teach you, in your own home, the working of fundamental electronic circuits and bring you easily to the point when you can construct and service radio receivers, etc.

Whether you are a student for an examination; starting a new hobby; intent upon a career in industry; or running your own business - these Practical

Courses are Ideal and may be yours at very moderate cost.

With these outfits, which you receive upon enrolment and which remain your property, you are instructed how to build basic Electronic Circuits (Amplifiers, Oscillators, Power Units, etc.) leading to designing, testing and servicing of complete Radio and Television Receivers.

NEW TELEVISION COURSE including a complete set of equipment dealing with the design, construction and servicing of a high quality television receiver.

Courses (with equipment) also available in many other engineering subjects.

COURSES FROM 15/- PER MONTH

An educational organisation serving the E.M.I. Group of Companies which include "HIS MASTER'S VOICE," MARCONIPHONE, COLUMBIA, ETC.



To E.M.I. INSTITUTES,

Dept. 127X, Grove Park Road, London, W.4.

Please send me your FREE book on Practical Courses.

Subject(s) of interest...

NAME ...

ADDRESS.

SEPTEMBER/56

IC.68A

The latest advance by Standard in the field of communication engineering is the balanced pair cable for video transmission, utilizing expanded polythene as an insulant. This dielectric by its greater mechanical rigidity allows a

Standard MIDEO

more uniform location of the conductors than previous designs and gives an improved impedance uniformity, while retaining the characteristics of low attenuation and cross talk. These screened circuits are ideal for short television cable links. CABLES

One of the 'Standard' Video Cables is shown being installed at Television House, Headquarters of I.T.A. to connect the studios with the main television

switching centre.






Standard Telephones and Cables Limited

Registered Office: Connaught House, Aldwych, W.C.2

TELEPHONE LINE DIVISION: NORTH WOOLWICH . LONDON . E.16

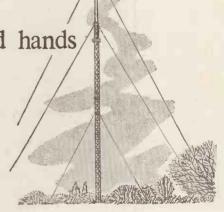
# From microphone to aerial





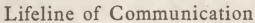
through Marconi's experienced hands

In the surge of new television requirements, Marconi's have not forgotten that the majority of countries still look to them first and foremost for the supply, installation, maintenance and, in some cases, operation of sound broadcasting systems. Moreover, television programmes are not silent; sound broadcasting equipment and techniques must advance in step with vision. The unique experience and advanced technical knowledge of Marconi's are at the disposal of broadcasting authorities all over the world.



75% of the world's broadcasting authorities rely on Marconi Equipment.

Marconi Television equipment is installed at all B.B.C. and I.T.A. Television Stations.






Complete Sound and Television Broadcasting Systems

MARCONI'S WIRELESS TELEGRAPH COMPANY LIMITED, CHELMSFORD, ESSEX







ET another good reason for the confidence of Dealers in Ediswan Mazda valves and further evidence of the forwardlooking approach of The Edison Swan Electric Co. Ltd. Ediswan's valve service depot at Brimsdown is organised on modern "flow production" lines to give speedy service on all valves returned under guarantee.

Cathode Ray Tube Service Depots in strategic centres throughout the country minimise delays and expense on Television servicing.

# **EDISWAN**

VALVES & ALUMINIZED TELEVISION TUBES

RV. 16

# Up in the air

At the very heart of things, electronically speaking, you will find Mullard valves, tubes and other advanced electronic devices. In the sphere of modern aeronautics. Mullard have supplied these products to fit the specific needs of Design Engineers who are concerned in the origination and development of new equipments. And quite frequently, Mullard develop something new both in type and potential purpose, the benefits of which are passed on to Industry at large. Either way the result is PROGRESS.

# Down to earth

The life's blood of progress is research. Practical evidence of this belief is to be found in the time and resources Mullard devote to this purpose.

At the S.B.A.C. this year, you will find the Mullard Valve Information Centre at Stand No. 240. This is designed to serve as an informal introduction to the authoritative technical advisory service which is always available for consultation on any application

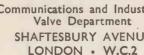
# Mullard



**VALVES & TUBES FOR AVIATION ELECTRONICS** 

MULLARD LIMITED Communications and Industrial Valve Department SHAFTESBURY AVENUE







# POST THE COUPON TODAY FOR OUR BROCHURE ON THE LATEST METHODS OF HOME TRAINING FOR OVER 150 CAREERS AND HOBBIES

### THE ADVANTAGES OF E.M.I. TRAINING

- ★ The teaching methods are planned to meet modern industrial requirements.
- ★ We offer training in all subjects which provide lucrative jobs or interesting hobbies.
- ★ The student is taken carefully and thoroughly through his chosen subject.
- A tutor is personally allotted by name to ensure private and individual tuition.
- ★ Free advice covering all aspects of training is given to students before and after enrolment with us.

# NEW

## LEARN THE PRACTICAL WAY — COURSES WITH EQUIPMENT

With many courses we supply actual equipment thus combining theory and practice in the correct educational sequence. The equipment, specially prepared and designed, remains your property. Courses include: Radio, Television, Electronics, Draughtsmanship, Carpentry, Photography and Commercial Art,

Amateur S.W. Radio, Electricity, Languages, Mechanics, etc.

Equipment supplied upon enrolment and remains your property.

### PRIVATE AND INDIVIDUAL TUITION IN YOUR OWN HOME

Accountancy
Advertising
Aeronautical
Engineering
Automobile
Englheering
Banking
Book-keeping

Building

Business
Management
Carpentry
Chemistry
Civil Service
Civil Engineering
Commercial Subjects
Commercial Art &

Customs & Excise Officer Draughtsmanship

Economics
Electrical
Engineering
Electronics
Fashion Drawing
Heating &
Ventilating
Engineering

Industrial
Administration
Journalism
Languages
Marine

Engineering Mathematics M.C.A. Licences
Mechanical
Engineering
Motor Engineering
Photography

P.M.G. Licences
Police
Production
Engineering
Public Speaking

Public Speaking
Radar
Radio & Television
Servicing
Radio Englneering
Refrigeration
Retail Shop
Management

Salesmanship Sanitation Secretaryship Shorthand &

Typing Sound Recording Structural Engineering Tele-

communications Television Time & Motion

Study Tracing Welding Writing

Workshop Practice Works Management and many others.

Also courses for University Degrees, General Certificate of Education, B.Sc.Eng., A.M.I.Mech.E., L.I.O.B., A.C.C.A., A.C.I.S., A.M.Brit.I.R.E., A.M.I.I.A., City & Guilds Examinations, R.S.A Certificates, etc.

## Courses from 15/- per month

# E.M.I.

## INSTITUTES

THE ONLY POSTAL COLLEGE WHICH IS PART OF A WORLD-WIDE INDUSTRIAL ORGANISATION

POST TH	IS COL	IPON	TODAY

Please send without obligation your FREE book.

E.M.I. INSTITUTES Dept. 127k,

Grove Park Road, London, W.4.

NAME.

**ADDRESS** 


SUBJECT(S) OF INTEREST

(We shall not worry you with personal visits)

SEPTEMBER

IC38a

# VORTEXION TAPE RECORDER



The amplifier, speaker and case, with detachable lid, measures  $8\frac{1}{4}$ in. x  $22\frac{1}{2}$ in. x  $15\frac{3}{4}$ in. and weighs 30lb.

 ★ The total hum and noise at  $7\frac{1}{2}$  inches per second 50–12,000 c.p.s. unweighted is better than 50 dbs.

★ The meter fitted for reading signal level will also read bias voltage to enable a level response to be obtained under all circumstances. A control is provided for bias adjustment to compensate low mains or ageing valves.

★ A lower bias lifts the treble response and increases distortion. A high bias attenuates the treble and reduces distortion. The normal setting is inscribed for each instrument.

★ The distortion of the recording amplifier under recording conditions is too low to be accurately measured and is negligible.

★ A heavy mu-metal shielded microphone transformer is built in for 15-30 ohms balanced and screened line, and requires only 7 micro-volts approximately to fully load. This is equivalent to 20ft. from a ribbon microphone and the cable may be extended 440 yds. without appreciable loss.

★ The .5 megohm input is fully loaded by 18 millivolts and is suitable for crystal P.U.s, microphone or radio inputs.

A power plug is provided for a radio feeder unit, etc-Variable bass and treble controls are fitted for control of the play back signal.

★ The power output is 3.5 watts heavily damped by negative feedback and an oval internal speaker is built in for monitoring purposes.

The play back amplifier may be used as a microphone or gramophone amplifier separately or whilst recording is being made.

★ The unit may be left running on record or play back, even with 1,750ft. reels, with the lid closed.

POWER SUPPLY UNIT to work from 12 volt Battery with an output of 230 volts, 120 watts, 50 cycles, within 1%. Suppressed for use with Tape Recorder. PRICE £18.

### FOUR CHANNEL ELECTRONIC MIXER

is almost essential for the professional or semiprofessional where a number of different items have to be mixed on one tape recording.


It is recommended by a number of tape recorder manufacturers for this purpose.

Any normal input impedance can be supplied to order, balanced or unbalanced, the standard being 15-30 ohms balanced.

The normal output is 0.5 volt on 20,000 ohms or less, but 600 ohms is available as an alternative.

The steel stove enamelled case is polished and fitted with an engraved white panel suitable for making temporary pencil notes.

An internal screened power pack and selenium rectifier feed the five low noise non-microphonic valves.



PRICE £36 15 0

Used in many hundreds of large public address installations, recording studios and Broadcasting Stations throughout the world.

VORTEXION EQUIPMENT can be seen and heard at Griffiths Hansen (Recordings) Ltd., 32-33 Gosfield Street, Langham Street, London, W.I. Open 10.30 a.m. to 9 p.m. (including Saturdays) from Aug. 21st—Sept. 1st.

Manufactured by

VORTEXION LIMITED, 257-263, The Broadway, Wimbledon, London, S.W.19

Telephones: LIBerty 2814 and 6242-3 Telegrams: "Vortexion, Wimble, London."

## When you buy a tape recorder

your choice will be governed by two factors—

### PRICE AND SPECIFICATION

The best tape recorder won't be cheap but it will be good value for money.

The Grundig 'Specialist' TK.820/3-D is the best value for your money. Its presentation, its versatility, its performance, its push-button track changeover, makes it the only possible choice for so many people. Provided the machine has the facilities, appearance and ease of control you demand, it remains to check whether or not its specification will stand up to your requirements.

> Here is the complete technical specification of the TK.820/3-D. Read it critically—and write to us if there is anything else you would like to know.

### GRUNDIG

Makers of the finest tape recorders in the world.

GRUNDIG (Great Britain) LTD., Dept. WW,

Advertising Dept. & Showroom: 39-41, NEW OXFORD STREET, LONDON, W.C.1 Sales Dept. & Works: KIDBROOKE PARK ROAD, LONDON, S.E.3.

(Electronics Division, Gas Purification & Chemical Co. Ltd.)

GRUNDIG "SPECIALIST"

Mains voltage: suitable for

Mains voltage: suitable for A.C. only, 105 - 115, 190 - 210, 210 - 230, 230 - 250 volts, 50 cycles. Power Consumption: approximately 90 watts maximum. Mains Fuses: 2 amps (for 105 - 115 volts), 1 amp (for 190 - 250 volts). H.T. fuses: 500 m/A Surge Resisting, 120 m/A Surge Resisting, Valve line-up: EF 86, ECC 81, EL 84, EL 42, EM 71 + 2 metal rectifiers. Mains tapping panel and fuses instantaneously available. Two tape speeds -3½ ins/sec and 7½ ins/sec: speed change instantaneously by electapping panel and fuses instantaneously available. Two tape speeds  $-3\frac{3}{4}$  ins/sec and  $7\frac{1}{4}$  ins/sec: speed change instantaneous by electrical means —heavy duty dual speed split phase induction motor: recording time (with 1,200 feet recording tape)  $2\times30$  minutes at  $7\frac{1}{4}$  ins/sec  $-2\times60$  minutes at  $3\frac{1}{4}$  ins/sec: half track recording, track change without spool reversal: track changeover by press button approximately 2 seconds. Trackbutton remains down to indicate which track was played last: frequency range 50-9,000 cycles at  $3\frac{3}{4}$  ins/sec, 40-14,000 at  $7\frac{1}{4}$  ins/sec: noise is down at least 40 dBs and wow and flutter less than 0.3% at  $7\frac{1}{4}$  ins/sec, less than 0.5% at  $3\frac{3}{4}$  ins/sec. ins/sec.

Automatic stop foil at end of spools: fast forward and fast rewind time approximately two minutes per full spool. Illuminated precision place indicator: recording level meter by 'magic eye', tone control for treble or bass emphasis.

Loudspeakers: elliptical high-flux permanent magnet moving coil + two 2½ inch tweeters. Special four-position speaker control. Connections for low impedance extension speaker and high imbedance external amplifier remote controls, earphones. Microphone, diode and radio input sockets.

Overall dimensions: 17 inches × 17; inches × 9; inches. Weight approximately 48 lb.

Retail Price 98 gns.

GD273

# WESTON panel instruments

Both round and rectangular models of moving iron, moving coil, A.C. rectifier and H.F. thermocouple types are offered. In the range of rectangular instruments, which have been intro-duced to give the advantage of long, easily-read scales and to harmonize with rectangular panels, certain models are available with illuminated dials. Full particulars of types and ranges available are to be found in leaflets Lists Nos. W.1 and W.2, copies of which are available on request.

> Larger instruments, both round and rectangular and for switch boardor panel mounting, are also available. These have scale lengths of 6in. and 61in. respectively.

### SANGAMO WESTON LIMITED

Rectangular panel instruments are available with scale lengths of 2.5in., 3.2in., and 4.2in. These offer the advantage of an increase in scale length of approximately 50% over their equivalent round models, for which they can be used as direct replacements using the same panel fixing



Round models are housed in cases of 2in., 2½in., and 3½in. diameter and have scale lengths of 1.7in., 2.1in. and 2.8in. respectively.

Enfield, Middx · Tel: ENField 3434 (6 lines) & 1242 (6 lines) Grams: Sanwest, Enfield

Scottish Factory: Port Glasgow, Renfrewshire. Port Glasgow 41151
Branches: London, CHAncery 4971 . Glasgow, Central 6208 . Manchester, Central 7904 . Leeds, Leeds 30867 . Liverpool, Central 0230 . Wolverhampton, Wolverhampton 21912
Bristol, Bristel 21781 . Southampton, Soten 23328 . Brighton, Brighton 28497

Newcastle-on-Tyne, Newcastle 26867 Nottingham, Nottingham 42403

### OLYMPIC HONOUR FOR BRITAIN

We are proud to announce that our TL/12 amplifiers have been chosen for use at the 1956 Olympic Games to be held in Australia.

It was in 1945 that H. J. Leak revolutionised the performance standards for audio amplifiers by designing the original "Point One" series, and we became the first firm in the world to market amplifiers having a total distortion content of 0.1 per cent. This claim was received with incredulity, but it was subsequently confirmed by the National Physical Laboratory and since then hundreds of TL/12 amplifiers have been used by the B.B.C., and Commonwealth and foreign broadcasting authorities, and thousands have been used by recording studios, leading musicians and music-lovers throughout the world. We were the only British exhibitor at the world's first Audio Fair which was held in New York in 1949 and the volume of our exports to the United States of America has grown steadily since then.

Further development work resulted in our producing, at a much lower price but with the same high performance standards. the TL/10 amplifier. The TL/10 amplifier and "Point One" pre-amplifier received such an excellent reception when they were first exhibited at the Audio Fair in New York in October, 1953, that we received an initial order for 1,000 sets. Since then several thousand sets have been sold throughout the world. The output of the TL/10 is ample for highfidelity home music systems, and the quality of reproduction obtained is equal in every respect to that of the TL/12. We always use the TL/10 amplifier and "Point One" pre-amplifier for our public demonstrations of high-fidelity reproduction of gramophone records and radio. The TL/10 amplifier, when used with the best available complementary equipment, gives to the music-lover a quality of reproduction unsurpassed by any equipment at any price. Even when the complementary equipment falls below that of the best obtainable,

the use of these amplifiers will enable one to obtain very marked improvements in reproduction.



HIGH FIDELITY EQUIPMENT



POWER **AMPLIFIER** 

Circuitry

A triple loop feedback circuit based on the famous TL/12. The output transformer is the same size as in the TL/12.

Maximum power output: 10 watts.

Frequency Response: ± 1 db 20 c/s to 20,000 c/s. Harmonic Distortion: 0.1%, 1,000 c/s, 7.5 watts output Feedback Magnitude: 26 db, main loop.

Damping Factor: 25.

Hum: -80 db referred to 10 watts.

Loudspeaker Impedances: 16 ohms, 8 ohms, and 4 ohms.

### OTHER LEAK PRODUCTS.

Varislope II pre-amplifier ... £16 16 0 TL/12 power amplifier ..... £28 7 0 TL/25A power amplifier ..... £34 7 0

Leak dynamic pickup:-

Arm..... £2 15 0 p.t. £1 3 1 0 p.t. £2 8 4 LP head with diamond stylus £5 15 £5 15 0 p.t. £2 8 4 78 head with diamond stylus Mu-metal cased transformer £1 15 0 Trough-Line FM tuner unit

with built-in power supply £25 0 0 p.t. £10 10 0

Those seeking to obtain the highest quality of gramophone and radio reproduction are invited to ask their dealer for a demonstration of Leak products which, with their tradition o excellence, represent the best that can be obtained.

LEAK TL/10 AMPLIFIER, £17. 17. 0 & 'POINT ONE' PRE-AMPLIFIER, £10. 10. 0.

Prices made possible only by world-wide sales

### "POINT ONE" PRE-AMPLIFIER

The handsome gold escutcheon plate contributes to the elegant appearance, and blends with all woods.

### + Pickup

The pre-amplifier will operate from any pickup generally available in the world. A continuously variable input attenuator at the rear of the pre-amplifier permits the instantaneous use of crystal, moving-iron and moving-coil pickups.

### **★** Radio

The radio input sockets at the rear permit the connection of the LEAK V.S. tuner unit. An input attenuator is fitted. H.T. and filament supplies are available from the pre-amplifier.

★ Distortion
Of the order of 0.1%.

★ Hum Negligible, due to the use of recently developed valves and special techniques.

Radio, tape. records: any and all records can be accurately equalised.

Treble Continuously variable, + 9 db to - 15 db at 10.000 c/s.

\* Bass Continuously variable + 12 db to - 13 db at 40 c/s.

★ Volume Control and Switch
The switch controls the power supply
to the TL/10 power amplifiers.

\* Tape Recording Jacks
An exclusive feature. Readily accessible jacks are provided on the front panel for instantaneous use with Tape Recorders which have built-in (low level) amplifiers.

### ELECTROSTATIC LOUDSPEAKERS

Reprints of "The Gramophone" article (May, 1955) by H. J. Leak, summarising his work and findings on Electrostatic and Dynamic Loudspeakers, are available on request, free of charge.

\* Write for leaflet W \*

H. J. LEAK & CO. LTD., BRUNEL ROAD, WESTWAY FACTORY ESTATE, ACTON, W.3

Phone: SHEpherd's Bush 1173/4/5 Telegrams: Sinusoidal, Ealux, London

Cables: Sinusoidal, London



THE TWIN 20

THE TWIN 20
This is a complete fluorescent lighting fitting. It has built-in balast and starter—stove enamelled white and ready to work. It is an ideal unit for the kitchen, over the work-bench and in similar locations. It uses two 20-wast lamps. Price, complete less tubes, 29/6, or with two tubes 39/6. Post and insurance 2/6. Extra 20-watt tubes, 7/6 each.



5-Valve 3-wave band superhet covering long, medium and short wave.

Osram miniature valves are employed and low loss iron cored coils account for an excellent signal-to-noise ratio. Full A.V.C. is applied to both frequency changer and I.F. stages.

The output stage utilizes variable negative feedback. A gram position is provided and reproduction of records is particularly good.

Changis size is 12 2 7 7 71 mescale size in

good.

Chassis size is 12×7×7in.—scale size is 10 × 4in. This receiver has been tested in particularly difficult areas and its stability and noise rejection have produced exceptional results. Price £11/10/--------------carriage, etc., 7/6.
THE "TREMENDO"

THE "TREMENOO"
This one is really superb. It has a 7-valve circuit with 6 watte output, fitted with independent base and treble coupled to a high-fidelity amplifier. The chassis size is the same as the Organtone, namely 12 x 7 x 7 with the 10\frac{1}{2} x \frac{1}{2} \text{ multi-coloured scale, and it is built to the same exacting specification as the Organtone. Price \$15\frac{1}{2}\text{ for the same is the Organtone.}\$

RAND III CONVEDTED

#### BAND III CONVERTER ADDITA-Many hundreds in use

Any television receiver, whether superhet or straight A.C. or A.C./D.C., home constructed or factory built, which at present will receive B.B.C. will also receive I.T.A., if this con-verter is added. No modifications at all are LT.A., if this converter is added. No modifications at all are necessary to the receiver. Simply plug in aerial leads and connect to AC mains. The converter is in a neat metal ease with provision for fixing to the side or the back of the set. Price 28/10/-, or H.P. terms available on request if required. required.

BUILD YOUR OWN CONVERTER You can save at least £2 on the above if you build the converter yourself. Price of all components including stove enantelled case is £3/10/- or £4/10/- ff mains components also required. Data is included free with the parts or available separately price 2/6.

### THIS MONTH'S SNIP The "ESTRONIC" Band III Converter




To-day's best value in Band III converters suitable for your T.V. or money refunded. Complete ready to operate, 49/6 non-mains or 69/6 mains, post and insurance 3/6.

### ANNOUNCING THREE NEW SPECIALS


### 1. THE "SKYSEARCHER"

An all mains set for 19/6.

This is a 2-valve plus-metal rectifier set useful as an educational set for beginners, also makes a fine second set for the bedroom, workshop, etc. All parts, less cabinet, chassis and speaker, 19/6. Data free with parts or available separately 1/6.



### 2. THE "REALITE"




This is a complete metal fitting, stove enamelled white, with starter and ballast all ready to install. Price 25/-, plus 4/6 carriage and packing. 40-watt tube 10/-, no extra for packing, if ordered with fitting.



### 3. BABY ALARM

Unlike most baby alarms, this not only enables you to hear baby but also talk to him. Price complete with one microphone and 50ft, twin flex £6/19/6, carriage 3/6. Additional microphone 19/6.




This set, a product of one of our famous manufacturers, has H.F. stage, covers 5 wavebands including short waves to 11 metres. Offered less valves, power-pack, scale and drive, otherwise complete and unused. Price £3/15/-, plus 7/6 carriage.

### NEW CIRCUIT

OCCASIONAL 56—we have evolved a new T.B.F. circuit and have had really good results, equal in fact to many superhets. You really should try this circuit. All parts including valves (6EY, 637, 6F6, and 6X6) and Bakelite case with back cost only \$5/1,0/r, plus 2/8 post and insurance. Data included with the parts is also available separately. putc 2/separately, price 2/-





#### 4-SPEED & 3-SPEED GRAMOPHONE AUTO-CHANGER

Latest types by all famous makers are invariably in stock at competitive prices. B.S.R., Monarch, Garrard, etc. Latest models from £7/15/-, plus 5/- carriage and insurance.

### HIGH VOLTAGE TESTER

An instrument that will measure voltages up to 10,000 but which draws no current from the source, will probably be a valuable addition to your workshop equipment. It can be made entirely from odds and ends. Booklet giving full instructions, plans, etc. 2/6 post fre



### SERVICE DATA



100 service sheets, covering British receivers which have been sold in big quantities, and which every service engineer is ultimately bound to meet. The following makes are included: Aero-dyne, Alba, Bush, Cossor, Ekco, Ever-Ready, Ferguson, Ferranti, G.E.C., H.M.V., Kolster-Brandes, Lissen, Mc-Michael, Marconi, Mullard, Murphy, Philco, Philips, Pye, Ultra. Undoubtedly a mine of information invaluable to all who can their living from radio servicing. Price £1 for the complete folder. Our Folder No. 2 consists of 100 data sheets covering most of the popular American T.R.F. and superhet receivers "all dry" etc., which have been imported into this country. Names include Sparton, Emmerson, Admiral, Crossley, R.C.A., Victor, etc. Each sheet gives circuit diagrams and component values, alignmen procedure, etc., etc. Price for the folder of 100 sheets is £1. Post free.



24in. × 1in. × 14in. high. Useful for the control of appliances such as convectors, gluepots, valeanisers, hot plates, etc. Adjustable to operate over temperature range 50-550 deg. F., fitted with heavy silver contacts. 14 amp., 3/6: 5 amp., 8/6; 2 amp. QMB, 5/6; 5 amp. QMB, 15/s.



### CHASSIS ASSEMBLY

Three-colour 3-waveband scale covering standard, Long, Medium and Short wavebands, scale pan, chassis, punched for standard 5-valve superhet, pulley driving head, springs, etc., to suit. Scale size 14×34in. Chassis size 15×5×2in. deep. Price 15/- plus 1/6 post. Note—We can supply cabinet for this, 39/6, and 5/- p. and p.

### INDUSTRIAL OVERHEAD HEATER



This overhead heater warms only the area within its radiant rays, and so effects a considerable saving of fuel. Its benefits are felt immediately, there is no warming-up period. It is essentially a personal type of heater, having controls within easy reach of the operative. The controls give four variations of heat and "Off." At maximum heat the unit consumes I kW. The Infray Major is of particular use:—(a) In large rooms, warchouses, lofts, machine shops, etc., where the cost of heating the whole room to a comfortable level would be too great.

(b) In rooms which in the main have to be kept cool, e.g., food storage chambers, heer cellars, etc.

(c) In any situation where local heating is required quickly.

Price is \$Z/110/-, carriage paid.

#### MULTI-METER KIT

Parts suitable for making a multimeter to measure volts, milliamps and ohms. Kit containing all the essential items including moving

items including moving
coil meter, resistors, range
selector, calibrated scale, etc., etc., is only
15/2, plus 1/- post and packing.



NEW MULLARD AMPLIFIER "510" NEW MULLARD AMPLIFIER "510"
A High Quality Amplifier designed by Mullard engineers. Robust high fidelity with a power output exceeding 10 watts and a harmonic distortion less than .4% at 10 watts. Its frequency response is extremely wide and level being almost flat from 10 to 20,000 C.P.S.—three controls are provided and the whole unit is very suitable for use with the Collaro Studio and most other good pick-ups. The price of the unit completely made up and ready to work is 21/10/-, plus 10/- carriage and insurance. Alternatively, if you wish to make up the unit yourself we shall be glad to supply the components separately. Send for the Mullard amplifier shopping list.

MULTI-SPEED MOTOR

MOTOR
Works off A.C./
D.C. mains, fitted
with gear box
gives any speed
from 1 r.p.m.,
22/6, post and
packing 1/6.





#### SENSITIVE ALTIMETER

(Very good but not perfect). These perfect). These contain anerold barometer movement. Price only 5/-, post

### MINIATURE MOTOR

Size only 2in. long by lin diameter
American
made —
laminated
poles and
armature
— intended for 28 - volt D.C. but O.K. on



D.C. but O.K. on lower D.C. voltages and A.C. mains, through step-down transformer— price 10/6, post, etc., 2/-.



### OFFICE INTERCOM

This is a 2-station master unit, comprising an A.O. mains push pull amplifier with bullt-in P.M. speaker—in polished cabinet with volume control and on/off switch—all ready to work—price £671.9/6, with one sub-station—extra sub-stations 19/6 cach—carriage and packing 3/6.

### THE "CRISPIAN"

### **BATTERY PORTABLE**

A 4-valve truly portable battery set with very many good features as follows:—Ferrite rod aerials.

- Low consumption valves (OK96 range).
- Superhet circuit with A.V.C.
- Ready built and aligned chassis if required.
- Beautiful two-tone cabinet.
- Guaranteed sults on long and medium waves anywhere.



All parts, including speaker and cabinet, are available separately or if all ordered together the price is £7/15/- complete. Post and insurance 3/6. Ready built chassis 30/- extra. Instruction booklet free with parts or available separately 1/6.

### VALVE LIST

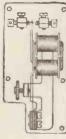
AZ31	8/6	U74	8/6	6J7	6/6
CV1199	5/6	VP23	7/-	6K6	6/6
DAF91	9/-	VR55	7/6	6K7	6/9
DDT4	8/6	VR65	2/6	6K8	9/6
DDT13	8/6	VT52	8/-	6L6G	9/-
DF91	8/-	VU33	4/-	0.970	7/-
DH73M	10/-	WEGNO	4/-	400	9/8
		XHL5			
	9/6		4/6		8/-
EB34	6/6	XPI.5	4/6	6SK7	6/-
EBC33	12/6	X73M	9/6	68L7	7/6
ECH35	13/6	¥63	9/-	6 <b>Z4</b>	5/-
EF36	6/-	ILD5	5/6	6X5	7/8
EF39	9/6	185	9/-	62BT	10/-
EL32	10/6	IT4	8/-	7A7	9/6
EL33	12/6	IV	10/6	7C5	8/6
EL50	12/6	2A6	2/-	7C6	8/6
H63	7/6	2X2	8/-	7B7	8/6
HL23DD	8/-	37	7/6	787	8/6
HL4	8/6	3A4	7/-	7V7	9/6
	10/6		5/-	m er a	8/6
			3/-	ma o o	
	76	A market			6/6
KT66	9/-		8/6	72	10/6
KT72	12/6	50L6G	9/-	78	7/6
KT81	8/6	5U4G	8/6	807	6/6
KTW62	8/6	5Y3	7/6	84	8/6
KTW63	8/6	6AC7	7/6	866a	9/6
KTW73	8/6	6BQ6	12/6	9D2	4/-
KTW74	8/6	6B7	7/6	.954	4/6
KTZ41	6/-	6B8	6/6	9004	7/6
LD210	3/6	6CB6	12/6	128K7G	8/-
MS/PEN	8/6	6C4	7/6	128H7	6/-
ML4	8/6	6C6	6/6	128R7	8/-
OC3	7/6	6D6	7/3	12Y4	9/-
RK34	4/-	6F5	7/3		8/6
COLD	4/6	6F6	7/6		
OV White Co.					3/-
	5/-		9/-	215SG	6/6
TDD4	8/6	6G6G	5/-	230XP	6/6
TDD13	8/6	6H6	3/6	35L6	9/6
U71	8/6	6J5	6/6	35Z4	8/6

### RESISTORS



High stability types from 1-watt to 2-watt. Wire wound vitreous covered wire ended up to 20-watt. powered types up to 150-watt mostly clip-in. Insulated and non-insulated carbon types preferred valves. High and low powered variable types. Big stocks available-send details of your requirements.

### BARGAINS TO CLEAR



This is a miniature type relay with changeover platinum contacts. Bobbins are 250 ohms each. Brand newlimited quantity -7/6 each, post



### EXPERI-MENTERS VALVE SNIP

CV1147, High Current Thyratron, filament 5 v. at 5 amp., peak plate voltage 1,000 v. peak plate current 12 amp. A limited quantity of these are available at 27/6 each.

### THERMAI DELAY SWITCH







Triode Type CV 1098
this is a high power aircooled triode. Specification of which is as
follows: Filament vortes.
\$2 v., illament current.
\$5 amps., snode dissipation 750 watts. Anode
voits 25 kv.
This valve is very suitable for R.P. heating at
high frequencies and two
of these in push-pull
under Class O conditions
would have an output
of approximately 2 kilowatts. Brand new, still
in original sheekproof
packing, price £5 each.
Carriage and insurance
10/-.

SCOPE "



"Cats eye" used for seeing in the dark-Will work burglar alarms, counting cir-cuits, smoke detectors and the hundred and one other devices as will the simpler type of photo cell. Price 5/- each. Post and ins. 1/-. Data will be supplied with cells if requested.

#### ELECTRONIC PRECISION EQUIPMENT LTD.

249 Kilburn High Road, Kilburn.
Phone: MAI 4921
Half-day Thursday

42-46, Windmill Hill, Ruislip, Middlesex.
Phone: RUISLIP 5780
Half-day Wednesday

152-153 Fleet St., E.C.4. Phone: FLEET 2833 Half-day Saturday

29 Stroud Green Road, Finsbury Park, N.4.
Phone: ARCHWAY 1049
Half-day Thursday

Post orders should be addressed to E.P.E. LTD., M.O. Dept. 2, 123, TERMINUS ROAD, EASTBOURNE.
All enquiries to Eastbourne address and please enclose S.A.E., terms are cash with order.

#### P.O. TYPE RELAYS 3000



BUILT TO YOUR SPECIFICATION QUICK DELIVERY KEEN PRICES CONTACTS UP TO 8 CHANGE OVER

									-											
1	M	163	PH <sup>®</sup>	162	12	6		G	TI	Α	R	Α	N	T	E	E	D			

		_	
F.S.D.	Sim		Price
100 Microamp.	24in.	MC/FR Turner W505	70/-
OFO (microamp.		MC/FR	5:1-
250 , (multirange scale)			27/6
500	2in.	MC/FS	
500 (scaled 0/15 KV)	2in.	MC/FR plug type	18/6
1 Milliamp	2in.	MC/FR	17/6
	2in.	MC/FS Elliott 5Q/87	27/6
1 "	2in.	MC/FS	10/6
0 11			
30 ,,	2lin.	MC/FR	12/6
100 ,,	2 in.	MC/FR	12/6
200 ,,	2lin.	MC/FR	12/6
K00	2 in.	MC/FR	12/6
	2lin.	MI/FR	25/-
20 Amp.			60/-
50 .,	5in.	MI/PR	
50-0-50 Amp	2in.	MC/FS	12/6
15 Volt	2in.	MI/PR	15/8
90	2in.	MC/PS	10/6
40	2in.	MC/FS	10/6
		MC/FS	10/6
300 ,,	2in.		
300 "	2lin.	MI/FR	25/-
300 ,,	5in.	MI/PR	60/-
2,000 ,,	24in.	ES/FR	40/-
JACK PLUGS 9 contact 2/8 each		antitles available	,

300 " 25 III. MI/PR 60/-2000 " 24 III. MI/PR 60/-2000 " 24 III. ES/FR 40/-JACK/PLUGS, 2 contact 2/6 each, 27/- doz. Quantities available.

INSPECTION LAMP. Fits on forehead leaving hands free, battery case clips on belt 7/6. Post 1/6 takes B.R. Battery No. 1215 2/6 post 9d. Trade supplied Case lots of 50 £1210.0; Cge. pd. in England.

PHOTOMULTIPLIER No. 931A. Ideal for film scanning, spectography, Alpha counting, colorimetric measurement, etc., supplied complete in lightproof chamber with lamp, wired with the resistor network, 70/-8, SIGNAL AND NOISE GENERATOR. Television frequencies 20/88 Mc/s. in 4 bands. Crystal controlled. Operating on 115 v. or 80 v. suitable for conversion to 230 v. Few left at the very special price of £3/17/6. TEST SET 205. Wavemeter range, 3.05 to 3.35 centimetres, built-in oscillator with 0 valves Klystron type CV.120, etc., £17/10/-.

AMPLIFIERS. A high fidelity unit with separate Bass and Treble controls, constant impedance attenuator for sotting volume level. 15 watt output, for 200/250 v. A.C. mains operation. Ideal for P.A. work, dances, etc. LESS VALVES, £12/10/-. Complete with valves, £15/12/6. Cge. 12/6. RECEIVER R1155. Brand new. Aerial tested. In maker's original transit case. £1/19/8. Cart. 10/6. Publication giving circuit diagrams, etc., 1/3. 45 Me/s PYE 1.F. STRIP. These vision units are brand new and complete with 6 EF60 valves and BA50. Our price only 65/-. Post 3/-. TELEPHONE SETS. For perfect communication between 2 or more positions. Wall Type, one, pair of units, £5. Batteries 5/6. Twin wire 5d, yard, Desk Type now available latest modern style. Two complete units ready for use, £3/17/6. Wire 5d, per yard. Post 3/-. Two complete units ready for use, £3/17/6. Wire 5d, per yard. Post 3/-. Two complete units ready for use, £3/17/6. Wire 5d, per yard. Post 3/-. Two complete units ready for use, £3/17/6. Wire 5d, per yard. Post 3/-. Post 0/-. 190 to 11 Way, 2 Pole 6 Way, 4 Pole 3 Way, 6 Pole 2 Way, 8 Pole 6 Way, 3/-. 190 to 11 Way, 2 Pole 6 Way, 4 Pole 3 Way, 6 Pole 2 W

D.C., 90/-, post 2/9.

GENALEX EXTRACTION FANS. 230/250 volt, 50 cv. Induction motor 1,350 r.pm, 85 watts, 9in. blades, silent running, 26/15/-. Cgc. 7/6.

RATIO ARM UNITS. H. W. Sullivan. 600 ohms to 600 ohms, 50/-.

Post 2f-.
WHEATSTONE RESISTANCE BRIDGE. 1 to 10,000 ohms. Plug type. \$5.



### ELECTRO MAGNETIC COUNTERS

Post Office type 11A, counting up to 9,999, 2 to 6 volts D.C. 3 ohm coil, 12/6 each. Post 1/-. Many other types in stock.

ROTARY CONVERTERS. Input 24 volt D.C. Output 100 watts at 230 volt A.C., 150 watts at 200 volt A.C., 92/6. Also available in a metal case with switch, 105/-. Cgc. 7/6. ROTARY CONVERTERS. Input 24 volt D.C. Output 150 watts at 230 v. A.C., 200 watts at 220 volts A.C., complete in wood case with 0/300 voltmeter, 4 position switch and voltage regulating resistance. 150/-. Also available with 12 volt input, 170/-. Cgc. 10/-.

### L. WILKINSON (CROYDON) LTD.

19 LANSDOWNE ROAD, CROYDÓN CRO. 0839. Telegrams: "WILCO," CROYDON Phone: CRO, 0839.

L·R·S 1925 Estd.

EASY

TERMS

# LEAK EQUIPMENT for the Connoisseur

If you want the finest Quality Reproduction together with Workmanship of the Highest Order your choice must be LEAK.

AS USED BY BROADCASTING CORPORATIONS THROUGHOUT THE WORLD.

LEAK "TL/10;" AND "POINT ONE" PRE-AMPLIFIER. Cash Price £28/7/-, or sent for £4/10/-Deposit and 18 monthly payments of 30/-, carr. and crate

### LEAK DYNAMIC PICK-UP

Complete with two detachable diamond heads and transformer. Cash Price £21/19/9 or sent for £4 Deposit and 10 monthly payments of 40/-. Post and packing paid.

Delivery of all the above is from stock. We can also supply the LEAK F.M. TUNER. Wharfedale, Goodmans and Tannoy loudspeakers, etc., Connoisseur Variable 3-speed Motors and all other Quality Equipment on EASY TERMS. Please send us your requirements. Quotation by return of post.

The L 'R SUPPLY COMPANY, LTD.
BALCOMBE (Tel. 254) SUSSEX.

### **BUILD ONE OF THESE RADIOS NOW**



Total building cost 25/7/6 including choice £5.7.6
ered cabinet or Ivory or brown bakelite.


This is the lowest possible price consistent with high quality. No radio knowledge whatever needed . . can No radio be built by anyone in 2-3 hours, using our very simple, easy-to-follow diagrams. This terrific new circuit covers all Medium and Long Waves with optional negative feedback. has razor-edge selectivity, and exceptionally good tone. Price also includes ready drilled and punched chassis, set of simple easy-to-follow plansin fact, everything! All parts sparkling brand-new-no junk! Every single part tested before despatching. Uses standard octal-base valves: 6K7G high-frequency pentode feeding into 6J5G anode-bend detector triode coupled to 6V6G powerful output beam-power tetrode. .ed by robust rectifier. For A.C. Mains, 200-250 Volta (low running costs—approximately 18 Watts). Size 12in. x 6in. x 5in. Cost of all parts and set of plans £5/7/6 (plus 3/6 for packing and post). C.O.D. 1/6 extra. Priced Parts list 2/-



range of components and valves.
ORDERS DESPATCHED BY RETURN.

Limited SEND TODAY! ALL PARTS AVAILABLE SEPARATELY.

CONCORD ELECTRONICS (Dept. W.W.10.) 39, Queens Road, BRIGHTON, I



A/HL+4 £5.0.0 Aluminium alloy close-butt elements

S/HL+4 £6.0.0 Stainless Steel elements

Please send for details of other models.

# IN-LINE AERIALS WITH **COMBINED COUPLIN**

The first combined Aerial patented and offered, needing NO MATCHING LINES, ONLY ONE JUNCTION BOX from which both frequencies are fed to a common downlead, and NO FILTER. Maximum energy transfer is gained by supplementing direct coupling with additional electronic coupling obtained by the "arrow" formation of the Band III elements corresponding exactly with the lobes of the larger elements polar diagram when receiving Band III. The folded dipole has been retained, being found essential for accurate matching at the higher frequency.

Furthermore, this design allows the full use of reflectors and consequent advantage of high directivity.

# WOLSE

Pacemakers to the Aerial Industry

WOLSEY TELEVISION LIMITED

43/45 Knight's Hill, West Norwood, London, S.E.27

Telephone: GIPsy Hill 2207

(Blectronics Division, Gas Purification & Chemical Co. Ltd.)

W.23

# Keflectograph

Recording and Playback units in "Brick" form

Frequency Response 50-10,000 cycles ±2dB 40-12,000 cycles ±4dB Signal to noiseratio 50dB

Playback amplifier 100 mV (Peak) output level

Input impedance

ro,000 ohms (Unbalanced) Output impedance 10 mV (For max. Record amplifier input level Modulation)

500,000 ohms (Unbalanced) Record Level By Valve Voltmeter Playback Output 3 watts into 15 ohms. Power Requirements 6.3 volts at 2.3A. for Heaters. H.T. 300V. at 75 m/A.

Other input and output impedances can be arranged to special order.

This form of construction, although not new, has not been applied in the field of magnetic recording in so complete a form, as the new units now available.

The "Brick" measures  $13\frac{1}{2}$ " x  $6\frac{1}{2}$ " x 3" and is a complete unit housing separate record and playback amplifiers, valve voltmeter record level circuit, bias oscillator and all necessary switching; during playback the record amplifier is switched as a power amplifier and will deliver an output of 3 watts into 15 ohms for connection to a suitable speaker.

The units are available in "split" form, e.g. two playback pre-amplifiers may be used for the playback of stereosonic tape records from a stacked head.

For full information on the Reflectograph Range write to the Manufacturers

RUDMAN DARLINGTON (ELECTRONICS) Wednesfield, Staffs. Tel: Wolverhampton 31704

### What the reviewers say about the RD JUNIOR

This month we have devoted our advertisement to extracts from two reviews which have appeared recently dealing with the RD JUNIOR Amplifier and Control Unit. Written by acknowledged authorities in the high fidelity field they speak for themselves . . .

"This amplifier has deservedly established a high reputation for itself. Wherever I have wandered during the past year, I have found universal praise for it from dealers and others who have had an opportunity of putting it through its paces."

"The amplifier is inherently stable under quite adverse conditions of load, and this means not only that high output power can be maintained with low distortion over the whole frequency range, but that the condition of stability will persist even as the valves and other components begin to age. No wonder the makers can afford to give "an unconditional two year guarantee against faulty materials and workamanship.'

"The control unit has also been designed to give the utmost that can be expected from an economical unit. It only uses one double triode valve and yet gives not only half a dozen different input arrangements and independent treble and bass controls (the former continuous, the latter in steps) but also a variable steep-cut treble filter without the use of chokes.'

"In performance the amplifler has given no surprises: just the clear, crisp, effortless power that one expected from its specification. Which means that it takes a place as one of the best three or four 10-watt amplifiers that are available on the British market at present."

(The above extracts are taken from TECHNICAL REPORT) P. Wilson, M.A., in the July 1956 issue of THE GRAMO-PHONE).

"It can be truthfully stated that the RD JUNIOR is an established product and is widely used as the basis of many

average domestic high fidelity systems. For this reason it was chosen by us as one of the equipments installed for record playback purposes in the Gramophone Record Review demonstra-tion room at the London Audio Fair."

tion room at the London Audio Fair."

"A convenient method is adopted for altering the output matching by means of an appropriate "impedance plug" which is plugged in and the correct feedback resistor (for the three impedances) is automatically placed in circuit."

"The units are constructed on steel chassis heavily primed and stove enamelled in an attractive dark maroon. The components are of first grade with the valve and associated components in the control unit mounted on a floating sub-chassis to avoid microphony. The workmanship is superb, and the neat wiring layout can be seen in our under-chassis view."

"Listening quality is of a high order and I found the controls, particularly the low pass filter used in conjunction with the treble

particularly the low pass filter used in conjunction with the treble tone control, flexible enough to cope with modern Lp's, old or worn 78's, and poor radio transmissions. Apart from the electrical and mechanical features of this design, the purchaser will be given confidence by the fact that the manufacturer is willing to supply

complete circuit diagrams and components lists and guarantee the apparatus (excluding valves) for a period of two years."

"This RD JUNIOR Amplifier/Control Unit exemplifies a much sought after, but not so often achieved, combination of high quality with moderate price."

(The above extracts are taken from HOME TEST No. 27 by Donald W. Aldous in the July 1956 issue of the Gramophone Received Register) Record Review).

A 12-page Illustrated Booklet devoted solely to the RD JUNIOR Amplifier and Control Unit, together with reprints of the full reviews appearing in the Gramophone and the Gramophone Record Review, post free on request.

Send also for details of companion equipment in the RD JUNIOR Home High Fidelity System—the RD JUNIOR FM Unit and RD JUNIOR Corner Horn enclosure.

Arrange a demonstration with your local Hi-Fi dealer.

### DEVELOPMENTS (ELECTRONICS) LTD. ROGERS

"RODEVCO HOUSE" . Telegrams: Rodevco Green London.

116 BLACKHEATH ROAD • GREENWICH •

LONDON

. S.F.10 Telephone: TIDeway 1723.

alves and C.R.T.s in great variety

AVO METERS IN STOCK			
Avo Model 7	£19	10	0
Avo Model 8	£23	10	0
COSSOR Oscilloscope Model 1035	120	0	0
COSSOR Oscilloscope Model 1052	104	0	0
ADVANCE AND TAYLOR Meters alway	s inS'	TO	CK
LEAK TL/10 Amplifier and "Point One"			
Pre-Amplifier. Complete	£28	7	0
LEAK F.M. Unit with built-in Power			
Supply	£33	15	0
JASON F.M. Unit with Power Pack	£19	7	0

CHAPMAN F.M.81 Unit £21 0 0

		_
1	VALVE MANUALS	6
	Osram 5	0
	Osram Part 2 10	0
-1	Brimar No. 6 5	0
ш	Brimar No. 6	
м	Mullard Replace-	6
и	ment Guide 2	0
	Art and Science in	
	Sound Reproduc-	
п	Sound Keplodes	
	tion by F. H. Brit-	6
	fain. 17. [. []	
	Postage 6d. extra.	

LOUDSPEAKERS, RADIO, TELEVISION, RECORDERS AND RECORD PLAYERS OF LEADING MAKES

Goods offered subject to being unsold and to price alteration,

WE WELCOME YOUR ENQUIRIES on Radio and Electrical

PROPS: ARTHUR GRAY, LTD.

GRAY HOUSE, 150-152 CHARING CROSS ROAD, LONDON, W.C.2.
TEMple Bar 5833/4 and 4765
Cables: TELEGRAY, LONDON

### HANNEY OF BATH OFFERS

VIEWMASTER 3 STATION T.V. TUNER (P. Television)
Dence collect with screens, can and screws 30/-; Dence switch, Fine Tuner, Coil
mounting plates and tag panel 27/-; Kit of resistors 7/6; TCC condensers kit with
two printed circuits, valve holders etc. 43/-; Gain controls 3/3 cach, Co-ax P/Skt.
2/6; Valve cans 1/3 cach. Complete kit of parts for the TUNER, with the two
Gentuine MULLARD Valves, nuts, bolts, wire co-ax, etc. 28/19/8. Dence Collect for
conversion of the V-Master S/V chassis to the I.F. amplifier 20/-. OR Complete kit
of 8/V conversion components 39/6. All Standard V-Master items in stock. Full
list available.

MULLARD 3 VALVE 3 WATT AMPLIFIER
Punched chassis 10/6; Glison Trans. Mains 35/-; Output 25/6. Elstone Trans.
Mains 35/-; Output 21/-; Condenser kit 20/-; Resistor kit with 3 pots. 22/6. Complete kit with Genmine Mullard VALVES 23/19/6. Full list available.

MULLARD 510 AMPLIFIER.

Erie Resistors 27/-; TCC Condensers 45/-; Elstone Mains Trans. 36/- (100 ma.);
42/6 (120 ma.); output Trans. 45/- (6K or 8K); Glison mains trans. 60/- (140 ma.);
01thut Trans. 47/6 (6K or 8K); Ultra linear type 52/6; Partridge Mains Trans.
65/6, 01thut Trans. P.3667 55/6; Partridge Ultra Linear type P.4014 96/6. Denco,
punched chassis 19/6 with base plate; Printed front panel 6/6; Type 'A. and 'B'
Chassis (panel not printed) 8/6 and 12/6 respectively. Condensers 'A. '15/6' B'
24/6; Resistors 'A. '17/6, 'B' 35/6 (with pots). Full list available, giving details
of complete kits.

OSRAM 912 PLUS AMPLIFIER OSKAM 912 PLUS AMPLIFIER Erie resistor kit, 17/4; Erie 1 meg. pots, 4/6 each; TCC condenser kit, 55/-; PAR-Erie resistor kit, 17/4; Erie 1 meg. pots, 4/6 each; TCC condenser kit, 55/-; PAR-TRIDGE components with loose lead terminations (includes packing charge), Mains trans., 45/6; choke, 34/6; output trans., 55/6; W.B. components. Choke 18/8; output trans., 32/-; Denco drilled chassis, 14/6; Denco 912 Plus printed panel, 7/8; pre-amp. or passive chassis, 6/s. Full list available.

COMPONENTS are still available for the following F.M. TUNERS:—Wireless World, Mullard, Oaram 912; Denco Maxi-Q. List available.

WIDE ANGLE COMPONENTS. ALLEN. Teleking Chassis, 50/-; Collsets (TK and Super-Visor), 44/6; LO.308, 40/-; FO.305, 21/-; D.G. 300c., 39/6; FC302, 31/-; Cl.16 and 18, 7/6 each; EC.312, 21/-; AT.310, 30/-; OP.117, 9/+; BT.314, 15/-; DENOO Chassis Magnaview, 37/6; Chassis, Super-Visor, 51/6; Collsets Magnaview 41/2; WA/DCA1, 43/-; WA/FCA1, 31/-; WA/LC1 and WCl, 7/6 each; WA/FMA1, 21/-; WA/LOT1, 42/-; WA/FBT, 16/-.

Send stamp for lists. Please add 2/. postage to all orders under £3 (excess refunded)

### L. F. HANNEY

77 LOWER BRISTOL ROAD, BATH



Three hours recording and playback · Three speeds · Two motors · Electronic eye · Four erase and record heads · Completely automatic with push button controls.

. . . at a sensational

price to be announced at

the Radio Show, Earls Court, Aug. 21-Sept. 1

See it ... Hear is

on STAND 38

TAPE RECORDERS (Electronics) LTD

784-788 High Road, Tottenham, London, N.17
Telephone: TOTtenham 0811-3

# PRECISION

WIRE WOUND HIGH STABILITY

# RESISTORS

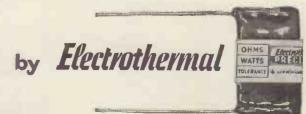


The first

QUALITY APPROVED
(Cert. No. 1033)

precision

wire wound resistors



ELECTROTHÉRMAL ENGINEERING LIMITED 270, Neville Road, London, E.7. (Grangewood 0055/6)

### Quality Electronic Equipment. All guaranteed to be in perfect condition

MULTIMETERS £7 0 0 AVO Minor £10 10 0 AVO 40 £15 0 0 AVO 7 £4 17 6 FERRANTI £5 5 0 STARK £8 0 0 TAYLOR 70 £9 0 0	AVO VVide Kange £20 0 0	OSCILLOSCOPES  BROWNING LAB
FREQUENCY METERS  BC221 In Perfect condition	COSSOR Ganging Oscl. £25 0 0  MARCONI TFI44G £90 0 0  MARCONI 390G £35 0 0  MARCONI 517 £35 0 0  TAYLOR 65B £7 10 0	MEGGERS  BRIDGE AND WEE TYPES  Record 500V £10 10 0  250V £8 0 0  Evershed Wee 500 V. £12 10 0

### COMMUNICATION RECEIVERS

EDDYSTONE			HALLICRAFTERS	NATIONAL
640	£22 10	0	SX42£120 0 0	NC183D£230 0 0
740	£32 0	0	S38£24 0 0	NC57£40 0 0
750	£50 0	0	S20£25 0 0	HRO£28 0 0
			\$20R£28 0 0	
RCA			SX24£35 0 0	HAMMARLUND
AR77	£40 0	0	SX28£55 0 0	HQ129£80 0 0
AR88	£55 0	0	SX71£95 0 0	HQ120£40 0 0

MANUALS for Communication Receivers £1.7.6 each. AR88D-LF, AR77E, RI07, S20R, SX24, SX28, B2, TX/RX, HRO's, etc.

### VHF-UHF RECEIVERS KLYSTRONS MAGNETRONS Receivers Type AN/APR4 30 Mc/s-1,000 Mc/s. Type AN/APR5 1,000 Mc/s-6,000 Mc/s.

U.S.A. 10 cm., 3 cm., 1.5 cm. MICROWAVE EQUIPMENT TS3, TS10, TS13, TS14, TS34, TS36, TS62, ST69, TS127, TS226, TS45/AP, TS89, TS47, TS174 and



### **COSSOR Double Beam Oscilloscope**

Type 339 Electrical Specification

Time Base Frequency. 6 to 250,000 cps.

Amplifier. 43mV RMS/mm. 10 to 100,000 cps 3dB.

1.3mV RMS/mm. 10 to 100,000 cps 3dB (2 stage).

10mV RMS/mm. to 10 2,000,000 cps 3dB (2 stage).

Deflector Coils. 2mm/mA RMS.

Power Supply. 110-250V A.C. 120 watts.

Sensitivity. Y1, Y2 3.1V D.C. 1.1V RMS (volt/mm).

X 2.25V D.C. 0.8V RMS (volt/mm).

Screen Diameter. 114mm.

In good working condition. PRICE: £30. Also supplied Rebuilt to Laboratory standard and guaranteed for 3 months. Prices on request.

WE ALIGN, RECONDITION and CALIBRATE RECEIVERS also TEST EQUIPMENT in our own LABORATORIES

Write, call or Telephone GERrard 8410 (Day) MEAdway 3145 (Night)

### ELECTRONICS UNIVERSAL

Shop hours, 9.30 a.m. to 6 p.m. Thursday 9.30 a.m. to 1 p.m. OPEN ALL DAY SATURDAY

22/27 LISLE STREET, LEICESTER SQUARE, LONDON, W.C.2





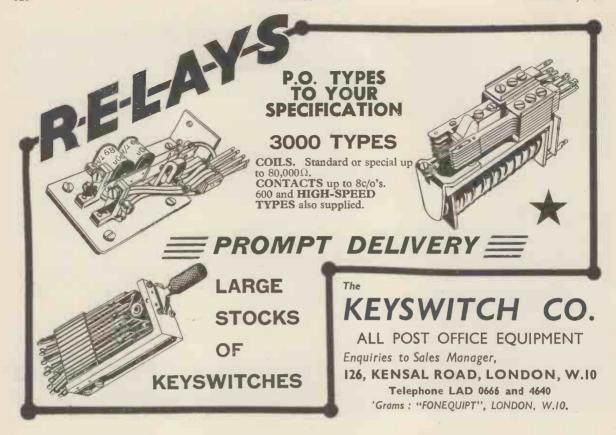


# at the RADIO SHOW Stand 316

BETWEEN THE STUDIOS OF THE B.B.C. AND I.T.V.

DEMONSTRATIONS
OF STEREOPHONIC
AND SINGLE CHANNEL
TAPE REPRODUCTION

SPECTO LTD. Vale Rd Windsor



# **ALL** your TV components

- ...from one source
- ... same day despatch if ordered before 3 p.m.
  - SET MANUFACTURERS'

### T.V. COMPONENTS STOCKED

Ballast Resistors

Booster/Isolators

Brimistors

Deflector Coils

E.H.T. Condensers

E.H.T. Transformers

Electrolytic Condensers

Frame Osc. Trans.

Frame Output Trans.

Line Osc. Trans.

Line Output Trans.

Mains Transformers Metal Rectifiers

Metrosils

Preset Controls Slider Controls

Volume Controls

Width Controls

Wire-wound Controls

Send 1/- for New 1956 edition of Replacement Handbook.

The most COMPLETE TV COMPONENT REPLACEMENT SERVICE in Great Britain



Terms of Business: C.W.O., C.O.D., or Pro-Forma. Please add postage and packing (1/6 up to 10/-, 2/- to £1, 2/6 up to £2, £5 and over p.p. free)

REPLACEMENTS

134/136 LEWISHAM WAY . NEW CROSS . S.E.14 TIDeway 3696-2330. Telegraphic: FLIBAK, London, S.E.14.

# MAGNETIC RELAYS

**TYPES 3000 and 600** 

Supplied to specification for the following uses:

METER PROTECTION TIME DELAY

OVERLOAD TRIPS **ALARM SYSTEMS** 

FLASHING & PULSING • PROCESS CONTROL

TIMING DEVICES • AERIAL CHANGE-OVER

MAINS FAILURE PROTECTION

COMPLEX OR SEQUENCE SWITCHING

**SELECTION & COUNTING SYSTEMS** 

HIGH VOLTAGE SWITCHING

(CONTACT INSULATION UP TO 2KV)

Consult us with your problems

POLARISED, HIGH SPEED, A.C. & TELEGRAPH RELAYS IN STOCK

**ELECTRO MAGNETIC COUNTERS UNI-SELECTORS** KEY SWITCHES, P. O. and LOW LOSS

(RELAYS)

TUDOR PLACE, LONDON, W.I **MUSEUM 7960** 

LANGHAM 4821 ( 00000000000000000


# TELCON CELLULAR POLYTHENE INSULATED DOWNLEADS

This new range of 75 ohm coaxials has been especially designed for the reception of Band II (FM sound 87.5 - 100 Mc/s.) and Band III (Television 174-216 Mc/s.).

Attenuation db/100 ft.	ET5	М	ET6M	ET71	М	ET8N	1	ETION
10 Mc/s. 50 ,, 100 ,, 200 ,,	3.0	3	3.4 4.8	1.0 2.3 3.2 4.9	•••	2.6 3.6	•••	1.5

Dimensions (inches)

1/0.022 7/0.0076 1/0.029 7/0.010 1/0.044 Centre Conductor 0.093 ... 0.093 ... 0.128 ... 0.128 ... 0.200 0.117 ... 0.117 ... 0.152 ... 0.152 ... 0.230 0.157 ... 0.157 ... 0.202 ... 0.202 ... 0.290 Over Cellular TELCOTHENE Over Wire Braid Over TELECOVIN sheath



please ask for a copy of Publication TV5 THE TELEGRAPH CONSTRUCTION & MAINTENANCE CO. LTD., TELCON WORKS, GREENWICH, S.E.10. TEL. : GREENWICH 3291 BRANCHES : BIRMINGHAM CARDIFF LONDON, MANCHESTER, NEWCASTLE AND NOTTINGHAM.

# WIDE BAND

**TRANSFORMERS** 

3 Mc/s to 300 Mc/s TYPE AT 23.

100 Kc/s to 100 Mc/s TYPE AT.25.

- Less than 2dB Insertion Loss.
- \* Balance ratio better than 20dB rising to over 60dB at low frequency end of
- ★ Input impedance 75 ohms unbalanced.
- \* Output impedance 75 ohms balanced.
- \* Hermetically sealed and fully tropical.

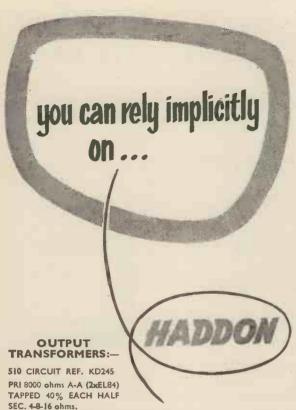


Send for descriptive leaflet "W" giving details of the above and many other types.

CRAWLEY ROAD,

HORSHAM,

SUSSEX.



AUDIO **TRANSFORMERS** 

520 CIRCUIT REF. KD205 PRI 6600 ohms A-A (2xEL34) TAPPED 40% EACH HALF SEC. 4-8-16 ohms INDUCTANCE 320 HYS. LEAKAGE 6 mh MAX. 20 WATTS 30 c/s TO 30 Kc/s 0.5% DISTORTION MAXIMUM

INDUCTANCE 290 HYS.

LEAKAGE 6mh MAX. 10 WATTS 30 c/s TO 30 Kc/s

0.5% DISTORTION

MAXIMUM



ESPECIALLY DEVELOPED FOR

MULLARD

510-520 HIGH QUALITY **AMPLIFIER CIRCUITS** 



Transformers Limited

MASONS AVENUE, WEALDSTONE, MIDDLESEX

Tel: HARROW 9022/3/4/5

DE LUXE

POTTED

Grams: HADTRANS, HARROW



FOR BAND ONLY

THE LATEST LABGEAR ACHIEVEMENT IN LOFT AERIALS Outstanding in design, outstanding in performance . . . yet out of sight too—the new Labgear "Bi-Square" aerial! Yes, here at last is a long-range aerial that need not be a target for wind and weather ... nor for town-planning criticism either! Note these features of the new "Bi-Square" aerial:

- \* Stands in any loftmuch smaller than the ordinary Band 1 aerial.
- ★ First-class reception up to 40-50 miles better than any other Gain indoor aerial. approximately 12dB.
- ★ Delivered pre-assembled and folded-up neatly to under 6ft. long-takes only a few minutes to assemble ready for use.
- \* No special mounting is needed.

OUTDOOR VERSION TOO-FOR ULTRA FRINGE RECEPTION! Made with heavier gauge material and extra supports. Overall size only 5½ft. square. Performance equivalent to a multi-element array. Gain approximately 12dB.

-and the NEW Spiral

THE FIRST PLUG-IN DUAL BAND T/V AERIAL! FOR BANDS I/III

Neat, compact, unobtrusive—approximately 30 inches in length. Simply plug it into the set; no extra fittings, no untidy flex, cables or "extras." Gives recept extra fittings, no untidy flex, cables or "extras." Gives reception on both Band I and Band III. Four versions: London, Midlands, North Western and North Eastern. Average maximum range: 10 miles approximately. And the Spiral sells for only 39/6 complete.



SEE THESE TWO NEW AERIALS ON THE

LABGEAR STAND No. 203 NATIONAL RADIO SHOW

or Write for Details!

Authorised distributors for Yorkshire: Northern Aerials Ltd., 147, Park Lane, Leeds, 1.

# Labgear (Cambridge) Limited

WILLOW PLACE

CAMBRIDGE

**ENGLAND** 

Telephone: Cambridge 2494.

Telegrams: Labgear Cambridge.

### MAINS TRANSFORMERS

Primary, 200-250 v. P. & P. 2/-. 300-0-300 100, mA. 6 v. 3 amp., 5 v. 2 amp., 22/6.

Semi-ahrouded drop-through 380-0-380 v., 120 mA., 6.3 v. 4 amp., 5 v. 2.5 amp., 22/6.

Drop thro' 350-0-350 v. 70 mA. 6 v. 2.5 amp. 5 v. 2 amp., 14/6.

Chassis mounting or drop-thro'. Pri. 110-150 v. Sec. 350-0-350, 250 mA., 6.3 v. 7 amp., 6.3 v. 0.5 amp., 5 v. C.T., 0.5 amp. 4 v. 3 amp. P. & P. 3/6. 32/6.

Chassis mounted and fully shrouded, 80 mA. 6 v. 3 amp., 5 v. 2 amp., 14/8. Drop. thro' 270-0-270 60 mA., 6 v. 3 amp., 11/6.

250 v. 350 mA., 6.3 v. 4 a., twice 2 v. 2 a., 19/6.

Auto-trans. Output 200-250 H.T. 500 v. 250 mA., 6 v. 4 a., twice, 2 v. 2 a., 19/6.

Auto-trans. Input 200-250. H.T. 350 v. 350 mA. Separate L.T. 6.3 v. 7 a., 6.3 v. 1½ amp., 5 v. 3 amp., 25/-.

Mains transformer, fully impregnated. Input 210, 220, 230, 240. Sec. 356-0-556 100 mA. with separate heater-transformer. Pri. 210, 220, 230, 240. sec. 6.3 v. 2 amp., 6.3 v. 3 amp., 4.7 amp., 4.7 amp., 4.7 amp., 4.7 amp., 5.7 p. 4 P. 4 amp., and 5 v. 2 amp., 30/-. P. & P.

350-0-350 75 mA. 6.3 v. 3 a. tap 4 v. 6.3 v. 1 a., 13/6.

500-0-500 125 mA. 4 v. C.T. 4 a., 4 v. C.T. 4 a., 4 v. C.T. 2.5 a., 27/6.

500-0-500 250 mA. 4 v. C.T. 4 a., 4 v. C.T. 5 a., 4 v. C.T. 4 a., 39/6.

10/s.

R. & T.V. Energised 6 in. Speaker, with O.P. trans. field coil. 175 ohm 9/6. P. & P. 2/6.

R. & A. 6 in. M.E. Speaker, with O.P. trans. field 440 ohms, 10/6 P. & P. 2/6.

Volume Controls. Long spindles, less switch, 50K, 500K, 1 meg., 2/6 each. P. & P. 3d.

Volume Controls. Long spindle and switch, \$, \$, 1 and 2 meg., 4/- each. 10% and 50%, 3/6 each. \$ and 1 meg., long spindle, double pole switch, miniature, 5/-, P. & P. 3d. each.

Trimmers. 5-40 pf., 5d. 10-110, 10-250, 10-450 pf., 10d.

Twin Gang .0005 Tuning Condenser 5/-. With trimmers, 7/6. Twin Gang .0005, with feet, size 32 × 3 × 11in., 6/6.

3-gang ,0005; with feet, size 43 × 3 × 15in., 7/6.

T.V. Colis, moulded former, iron-cered wound for re-winding purposes only. Ali-can 1½ × 1½m. 1/- each, 2 km-care Ali-can 2½ × ½m. 1/6 each. The above coli formers are suitable for the "Wireless World" F.M. tenne.

Used Metal Rectifier, 250 v. 150 mA., 6/6. Metal Rectifier, 250 v. 45 mA., 6/~

Metal Rectifier, RM2, 125 v. 100 mA.,

### OUTPUT TRANSFORMERS

Standard type, 5,000 chms imp., 4/9, 42-1 with extra feed-back windings, 4/3. Ministure 4-2, 13/3. Multiratio 3,500, 7,000 and 14,000, 5/6. 10-wati push-pull, 6V6 matching, 7/-, 90-1 ohm speech cell, 6/6.

# SIGNAL GENERATOR



Coverage 120 Ke/s.-84 Mc/s.

A.2 Mains 200/250 v. £4 - 19 - 6

Or 34/- deposit, 3 payments of 25/-. P. & P. 4/6 extra.

### COMMERCIAL TELEVISION CONVERTER

SUITABLE ANY T.V. using lower side band NO ALTERATIONS TO SET

Complete with built-in power supply, 230-250 v. A.C. mains. Crackle think case 5 in. long, 3 in. wide, 4 in. high. Incorporating gain control and band switch.

£3 - 19 - 6 Plus Post & Packing 2/6.

Less power supply £2/19/6. P. & P. 2/6.



Illustrated with cover removed

### BAND III CONVERTER KIT

comprising 5 channel tuner, mains transformer, metal rectifier, electrolytic, 2 valves 12AT7 and BF80 and all necessary components for A.C. mains operation. Complete with conversion data, £2/5/-. P. & P. 2/6.

# 4 VALVE ALL-DRY SUPERHET PORTABLE KIT

Medium and long waves. In grey leatherette. Size 9in. x 7in. x 6in. Valve line up IT4, IR5, ISS, 3V4. Complete kit of parts (less batteries)

£6 = 6 = 0 Plus 2/6 Post and Packing.



### GARRARD RC/110

6 in. M.E. Speaker. 1,000 ohm field, 3-SPEED AUTOMATIC CHANGER 15/-.

Will take 10 Records, 7", 10" or 12" Mixed, turnover crystal head, brand new, current model. A.C. mains 200/250 v. (list price £14/10/-).

£7 - 19 - 6 P. & P. 3/6.





£6 - 19 - 6

3-speed TRANSCRIPTION MOTOR

BY FAMOUS MANUFACTURER

Complete kit of parts comprising accurately balanced precision made heavy turntable with rubber mat, large constant speed condenser starting motor, base plate. Can be assembled in half an hour. A.C. Mains 200/250 v. Fully guaranteed. Parts sold separately.

### T.R.F. KIT IN PLASTIC CABINET

3 valve plus metal rectifier, A.C. mains 200-250 v. Medium and long waves. In Pastel blue or brown. Valve line-up: 2 VR658 and VT52. Size 154in, long by 9in. high by 7in. deep. £3/19/8. P. & P. 4/6. A point-to-point wiring diagram. 1/8. Free with complete kit.



# SIGNAL & PATTERN GENERATOR


Coverage 7.6 Mc/s.-210 Mc/s. in five bands, all on fundamentals, slow-motion tuning, audio output, 8 vertical and horizontal bars, logging scale. In grey hammer finished case with carrying handle. Accuracy ± 1%.

A C mains 200-250 v

5d. each.

£6 - 19 - 6 P. & P. 5/6.

Or £3 deposit P. & P. 5/6 and 3 payments of 30/-.



# RADIO AND T.V. COMPONENTS (ACTON) LTD. 23 HIGH STREET, ACTON, LONDON, W.3

GOODS NOT DESPATCHED WHERE CUSTOMS DECLARATION IS APPLICABLE Terms of Business: Cash with order. Where post and packing charge is not stated please add 1/6 up to 10/-, 2/- up to £1, and 2/6 up to £2. All enquiries S.A.E., lists

Germanium Crystal Diode, 1/6, post

Line 0.P. Transformer in aluminium can mounted in rubber, 12/6.

Line and E.H.T. Transformer, 14 Kv., using ferrocart core, complete with line and width control, and corona shields U37 rectifier winding, 35/-.

Line and E.H.T. Transformers, 9 Kv... using ferrocart core, complete with built-in line and width control. Mounted on small all-chassis. Overall size 4? × 1?in. EV51 rec. winding, 27/8.

Scan coils, low line low impedance frame, complete with frame transformer to match above 27/6. P. & P. 2/\*.

Line and E.H.T. Transformers, 9 Kv. ferrocart core, EY51, heater, winding, complete with scan coils and frame eduput transformer, and line and width control, 35/-. P. & P. 3/-.

As above, but complete with line and frame blocking transformers, 5 Henry 25 mA. choke, 100 mfd. and 150 mfd. 250 wkg. 380 mA. A.C. ripple, £2/9/6. P. & P. 3/\*.

Yalve Holders, moulded octal Mazda and loctal, 7d, each. Faxolin, octal Mazda and loctal, 4d, each. Moulded B7G, B8A and B9A, 7d, each. B7G moulded and B9A with screening can, 1/6 each.

Cah, 1/6 each.

P.M. Speaker. 6jin. closed field, 18/6.
Sin. closed field, 20/6. 10in. closed
field, 25/-, 3jin., 16/6. 12in. closed
field, 25/-, P. & P. on each, 2/-.

Extension Speaker, in polished walnut, complete with 8in. P.M. P. & P. 3/-. 24/6.

### B.S.R. MONARCH

three speed automatic changer, current model. Brand new. Will take 7in., 10in. or 12in., records mired. Tun. ovel crystal head. A.C. mains 200-250. Pre-Budget Price while stocks ast. £77[15]\*. P. & P. 3/-.

Standard Wave Change Switches, 4-pole, 3-way, 1/9; 5-pole, 3-way, 1/9; 3-pole, 3-way, 1/9; 3-pole 3-way, 2/9; 3-pole, 3-way, 1/9; 3-pole, 3-way, 1/9; 3-pole, 3-way, 1/9; 3-pole, 4-way, 4-pole 3-way and 4-pole 2-way, 2/9 sach. 2-pole 11-way, twin wafer, 5/-; 1-pole 12-way single wafer, 5/-, P. & F. 3d.

Ion Traps for Muliard or English Electric tubes, 5/-, post paid.

Standard 465 Kc. iron-cored L.F.s. 4 × 1½ × 1½in., per pr., 7/6.

1,200tt. High Impedance Recording Tape on aluminium spool, 12/6, post paid.

Miniature wire ends moulded. 100 pf. 500 pf. and .001, each 7d.

Combined 12in, mask and escutcheon in lightly tinted Perspex. New aspect edged in brown. Fits on front of cabinet, 12/8. As above for 15in, tube, 17/6.

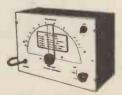
Frame Oselliator Blocking Trans., 4/6. Line Osc. Blocking Trans., 4/6.

OHOKES
2-20 Hen, 150 mA. 15!~. P. & P. 3!~.
100 Hen, 45 mA. 15!~. P. & P. 3!~.
100 Hen, 40 mA., 15!~. P. & P. 3!~.
260 mA., 10 benry, 10!6; 5 benry
250 mA. 60 ohma., 8/6.

Wide Angle P.M. Focus Units. Vernier adj. state tube, 15/-.

P.M. Focus Unit for Mullard tubes with vermier adjustment. P. & P. 2/-, 15/-.

### PATTERN GENERATOR



Coverage 40 Mc/s.-70 Mc/s.

A.C. Mains 200/250 v. £3 - 19 - 6

Or 29/- deposit, 3 payments of 21. P. a P. 4/6 extra.

# UNDOUBTEDLY THE BEST VA OFFERED



Stern J fidelity"

Tape Recorder-

- Extension speaker sockets are pro-
- Has dual input channels for mix-
- Monitoring provided for

- Will play the new pre-recorded tapes
- Provides 2 hours playing time at 3\( \frac{3}{2} \) in. or 1 hour at 7in. per second
- Will take all standard reels up to 1,200ft.

**GUARANTEED FOR 12 MTHS.** (B.V.A. VALVES 90 DAYS)

SEND S.A.E. FOR ILLUSTRATED AND DESCRIPTIVE LEAFLETS

### CONSTRUCTORS YOU CAN BUILD THE COMPLETE RECORDER FOR

TERMS: £10 Deposit and 9 months of £3/13/4, or £20 Deposit and 12 months of £1/17/1.

The Truvox TAPE DECK and the Quality Amplifier are supplied tested and ready for use, and the actual assembly of the Tape Recorder is extremely simple, involving only a few connections. Step-by-step connection chart is supplied for this purpose.

f you have you'r own Cabinet WE WILL SUPPLY: The TRUYOX TAPE DECK, the TAPE AMPLIFIER, MATCHED SPEAKER, and 1,200ft. of E.M.I. TAPE for £33/10/plus £1/10/- carr. and ins., £1 of which is refunded on return of case.

TERMS: £8/8/- Deposit and 9 months of £3/1/4, or £16/15/- Deposit and 12 months of £1/11/1.


# Modernise your old Radiogram

WE OFFER the


latest 3 and 4 SPEED AUTOCHANGERS with modern RADIOGRAM CHASSIS and matched P.M. SPEAKERS at REDUCED PRICES. (H.P. Terms available.) A good varied selection is available . . . SEND S.A.E. for ILLUSTRATED and DESCRIPTIVE LEAFLET.

### GENUINE PRICE

A BULK PURCHASE ENABLES US TO OFFER these RECEIVER CHASSIS at SUCH LOW PRICES. Each is BRAND NEW and FULLY GUARANTEED.



A 7-valve 3-waveband superhet chassis having a Push-Pull stage for approximately PRICE £12-19-6 watts output. H.P. TERMS: Deposit Plus 7/6 carr. & ins. £6/9/9 and 8 monthly payments of 18/9 THESE THREE CHASSIS HAVE "GRAM" POSITION and are IDEAL REP CHASSIS FOR THAT "OLD RADIOGRAM"—Send S.A.E. for complete details



Waveband Superhet Waveband Supernet employing Negative Feedback over entire Audio Stages and having a single valve type 6BW6 output for approximately 4 watts. H.P. TERMS:
Deposit £5/15/6 and 7 monthly Plus 7/6 carr. & Ins.

POSITION and are IDEAL REPLACEMENT

# PRICE COMPLE READY

TERMS: £11 Deposit and 9 months of £3/18/3, or £21/10/- Deposit and 12 months of £1/19/10, Cerr. and is £1/10/- extra, but we return £1 on return of packing case.

The following items form complete Recorder,

THE TRUVOX MODEL TR7U TAPEDECK 3 Shaded-Pole motors. Drop-in Tape Loading. Push Button Control. Separate Push Button Brake. Fast forward and fast reverse. Silent drive eliminating Wow and Flutter. Half Track working and 2 speeds,

### 3½in. and 7½in. per sec. Positive Azimuth Adjustment. Overall size only 14½ x 12¾in. Available for £23/2/-. THE MODEL T.R.I./F. AMPLIFIER

Has been expressly designed to meet the requirements of enthusiasts for fidelity reproduction, and in particular to CORRECTLY operate the above TRUVOX DECK. It is supplied complete with a matched Elliptical 3 ohm P.M. Speaker, it incorporates an efficient Tone Control arrangement and has a Magic Eye Indicator (Operative on Record). A Co-axial Socket is also incorporated for MONITORING on Record, and this can also be used to feed an external amplifier. The Amplifier can also be used for high quality reproduction of gramophone records direct from a gram unit. Available for £14/14/-.

ACOS CRYSTAL MICROPHONE MODEL MIC.33.1 Price £2/10/-,

1,200 ft. REEL OF SCOTCH BOY OF E.M.I. MAGNETIC RECORDING TAPE. Price £1/15/-.

### PORTABLE ATTACHE CASE

Is a neat, compact and attractively finished case, being covered with maroon rexine and having an ivory coloured speaker escutcheon. It contains concealed pockets to accommodate the Microphone, Mains Lead and a spare 1,200ft. reel of tape. Price £5.

high-quality THE ARMSTRONG FC48 replacement Radio or Radio-gram Chassis gram Chassis having provision for an FM Feeder Unit and incorporating separate BASS and TREBLE CONTROLS. PRICE TROLS. PRIC and READY FOR USE £25/2/0

(Plus 7/6 carr. and insurance.)

TERMS: £6/6/- Deposit and 9 months of £2/6/- or £12/11/- Deposit and 12 months of £1/3/3.

Open Monday to Friday 9 a.m.—6 p.m. Saturday 9 a.m.—1 p.m.

LIMITED

# **AMPLIFIERS** PRE-AMPLIFIERS

# HIGH FIDELITY FOR THE HOME CONSTRUCTOR

# **TUNING UNITS** • RADIORECEIVERS

KITS OF COMPLETE The MULLARD '5-10' MAIN AMP-LIFIER

This is the very latest design and needs no recommendation from us. Our Kit is complete to Mullard's specification, including the latest GLISON ULTRA LINEAR OUTPUT TRANSFORMER and the entre MULLARD Valve line up. ALL SPECIFIED COMPONENTS are supplied. PRICE OF COMPLETE KIT OF PARTS (Plus 5/- carr. and ins.).

WE ALSO USE (Plus 5/- carr. and ins.)

M. DAS

新 計 記 公 計 d br Hi

FIER TONE CONTROL UNIT

PARTS

"A design for the music lover"



Briefly it has inputs for all types of MICROPHONES, HIGH and LOW GAIN PICK UPS and a RADIO TUNING UNIT. It incorporates (a) GRAM EQUALISING CONTROL. (b) STEEPCUT FILTER; (c) Continuously variable BASS and TEBELE CONTROLS and a variable OUTPUT CONTROL which enables its use with any type of Amphilies.

"Hi - Fi" ENTHUSIAST-I STERN'S "fidelity" PRE-AMPLI-! STERN'S HIGH QUALITY 8-10



WATT POWER **AMPLIFIER** Comprises the MAIN

> our very popular 8-10 watt de sign, which we have modified with the express purpose of its use with the "fidelity"

Tidelity PRE-AMPLIFIEE filustrated along side. TWO 6V6's are used in push-pull and the cresultant reproduction is genuinely in the HIGH fidelity CSE, £81-1.

COMPLETE RIT OF PARTS
(Plus 5/- carr. and ins.)

\$11/11/0 | OFFER IT ASSEMBLED, READY FOR USE, 28/-/(Plus 5/- carr. and ins.)

THE full SPECIFICATION and BUILDING INSTRUCTIONS for these three Units are available for 1/6 each.

THEY include COMPONENT PRICE LISTS and simple "wire-to-wire"

CDECLAR 1 CONTROL OF PARTS
(Plus 5/- carr. and ins.)

SPECIAL PRICE REDUCTIONS FOR PURCHASERS OF A COMPLETE "Hi-Fi" AMPLIFIER WE WILL SUPPLY (a) COMPLETE KIT OF PARTS to build THE MULLARD "5-10" MAIN AMPLIFIER and the STERN'S "fidelity" PRE-AMPLIFIER-TONE CONTROL UNIT for £16/16/- (plus 7/6 carr. and ins.), or we will supply THE TWO UNITS MADE UP and READY FOR USE for £19/19/- (plus 7/6 carr. and ins.) Terms: Deposit £9/19/6 and 12 monthly payments of 18/7, or £5 Deposit and 9 monthly payments of £1/16/7.

(b) COMPLETE KIT OF FARTS to build the Hieff QUALITY & UNATT POWER AMPLIFIER and the "fidelity" PRE-AMPLIFIER-TONE CONTROL UNIT for £13 (plus 7/6 carr. and ins.) or we will supply THE TWO UNITS MADE UP and READY FOR USE for £15/15/- (plus 7/6 carr. and ins.).

Terms: Deposit £9/17/6. 10 monthly payments of 17/9, or £4 Deposit and 9 monthly payments of £1/8/9.

QUALITY OF THIS NATURE HAS NEVER BEFORE BEEN OFFERED AT SUCH LOW COST.

### AN F.M. TUNING UNIT for the HOME CONSTRUCTOR

STERN'S "fidelity." A well designed unit that can be com-pletely built for £10/0/0

A design comprising a 5-valve line up, using the latest type valves and incorporates the MULLARD PERMEABLETY TUNING HEART and a "Magic Eye" Tining Did to the new standard of similar Units now being offered at about \$20. Attractively finished in "Hammered gold." The complete SPECIFICATION and BUILDING IN-STRUCTIONS are available for 1/6, "wire-to-wire" Diagrams are included. All Components are available for sale separately. WE SUPPLY TRIS TUNER ASSEMBLED and READY FOR USE. Terms Deposit 27/5/and 9 monthly payments of 18/4, or \$14/10/0 A design for a COMBINED AM-FM TUNER precisely similar in appearance to the above will be available at end of June. The HOME CONSTRUCTOR will be able to build this for £33/10/. It provides complete coverage

build this for £13/10/-. It provides complete coverage of the F.M. Waveband, and the MEDIUM WAVE-BAND, thereby giving a good selection of foreign stations.

### STERN'S "COMPACT 5" AMPLIFIERS EXPRESSLY DEVELOPED FOR VERY HIGH QUALITY



The "Compact 5-2"
A 2-stage high sensitivity amplifier having SEPAR-ATE BASS and TEBLE CONTROLS and designed to give up to approx. 5 watts with very pleasing quality. PRICE 25/15/(p)lus. 5/- carr. and ins.).

The " Compact 5-3. A 3-stage version of the "5-2" model but in this case having an additional stage and incorporating negative feedback. PRICE £6/16/-.
(plus 5/- carr, and ins.)

The Amplifiers are compact and very attractively designed, having a Bronze/Rold finish with a fully engraved front punel by which the entire Amplifier is conveniently mounted into a Cabinet, occupying no more space than a conventional Tone Control Unit. Fully described in our Leafiets.

POWER SUPPLY A separate small Unit is available and this in addition to supplying power to the Amplifier has additional power available for RADIO TUNING UNIT, etc. PRIOE 22/10/-

### STERN'S BATTERY PORTABLE ifor the HOME CONSTRUCTOR

This is a completely NEW DESIGN and we cannot at the time of going to press produce an illustration. It incorporates the NEW "ECONOMY" MINIATURE VALVES, and these have about half the battery consumption of the standard valve line-up normally incorporated in this type of Portable Set—batteries will therefore last about TWICE AS LONG. The Set comprises a 4-valve Superbet design covering both LONG and MEDIUM WAVEBANDS and incorporates a Goodmans 5in. PM Speaker. Tone therefore is very good whits volume and station selection is excellent. Accommodated in a robust but very attractive rexine covered ATTACHE GASE.

THE COMPLETE RECEIVER (including ATTACHE CASE can be built for
The ASSEMBLY MANUAL which
contains "wire-to-wire" diagrams is available for 1/6.
ALL COMPONENTS are available for sale separately.

### "HIGH QUALITY" 8-10 WATT

**AMPLIFIER** Has power sup-ply available for Radio Tun-ing Unit.

Price of COM-PLETE KIT OF PARTS (plus 5/-carr. £7/10/0 |

A COMPLETE KIT OF PARTS to BUILD STERN'S

WE ALSO OFFER IT ASSEMBLED and READY FOR USE for £9/10/0

and READY FOR USE for (plus 5/- carr, and ins). This amplifier has proved one of the most popular models yet offered to the HOME CONSTRUCTOR. It provides really excellent reproduction up to 8 watts, employing 6/6's in push pull and incorporating negative feedback. Provides for the use of both 3 and 15 ohm speakers. The Complete SPECIFICATION and BUILDING INSTRUCTIONS are available for 1/6.

Wire-to-Wire "Diagrams are included and all Components are available separately.

# DON,

Phone: CENtral 5812-3-4.

### STERN'S POWER SUPPLY UNITS



These units are These units are units are units all output connections terminated to connecting blooks, thereby enabling case of connecting to a Radio Tuner Unit or Amplifier etc. Overall size is 94th. x 34th. x Amplifier
Overall size
9 in. x 3 in. x
4 in. Two Units
reportes type 6X5
mA, and 6.3

94in. x 34in. x
4kin. Two Units
Valve and provides 250-300 voits at up to 70 mA. and 6.3
voits at 34 amms
PRICE OF COMPLETE KIT OF PARTS
ASSEMBLED AND READY FOR USE
(Carriage and insurance 2/6 extra).
TYPE "B" UNIT. Incorporates type EZ81 valve and provides 250-300 voits at up to 100 mA. and 6.3 voits at 34 amms.
PRICE OF COMPLETE KIT OF PARTS
ASSEMBLED AND READY FOR USE
(Carriage and insurance is 2/6 extra).
The WIRING DIAGRAM IS AVAILABLE SEPARATELY
FOR 9d.

### RECORD PLAYERS

### THE VERY LATEST MODELS ARE OFFERED AT GREATLY REDUCED PRICES

\* TRANSCRIPTION UNITS \* 3 and 4 SPEED AUTOCHANGER \* AUTOCHANGERS with MANUAL CONTROL POSITION.
Send S.A.E. for LLLUSTRATED and DESCRIPTIVE LEAFLET. This Leaflet also contains data of a PORTABLE TYPE GRAM AMPLIFIES which has separate PASS and TREBLE CONTROLS
(PRICE 24.12.6. INCLUDING 65 P.M. SPEAKER) an attractive PORTABLE CARRYING CASE

### **EXCEPTIONAL OFFER FOR CASH** The B.S.R. MONARCH 3-SPEED ONLY

AUTOCHANGER is offered for £7/7/0 5/- carr. and ins.) These units will autochange on all three speeds, 7in., 10in. and 12 in.

• They play
MIXED 7in,
10in. and 12in. records.

They have separate sapphires for L.P. and 78 r.p.m., which are moved into position by a single switch.

o Minimum baseboard size required 14 × 124m., with height above 54m., and height below baseboard 24m. Abulk purchase enables us to offer these BRAND NEW UNITS at this exceptional price.



# EXPAND

speaker combined with two LPH65 electro-magnetic high frequency TREBLE units permanently mounted coaxially across the front of the main bass speaker at such an angle to give full spherical binaural response. All are laboratory balanced and matched for perfect tone with a frequency range of 20 cycles to 22,500 cycles sesentially level output. To ensure level frequency response the voice coils of the two treble speakers are fed through a specially designed crossover network which balances the frequency response of the three speakers as a combined unit.



# **IMPROVE**

The TSL LORENZ LPH 65 is the basic treble speaker used in the TSL LORENZ Sound System. Round in shape to ensure smooth, melodious sound the plastic cone is fully tropicalised. Special features are the super high flux density magnet of 17,500 gauss and non-perforated back plate.

# SOUND SYSTEM

SPECIFICATION LP312-2

LPH65

IMPEDANCE 15 ohms; FREQUENCY RANGE 20-22.500 c/s; POWER RATING 25 w.; PEAK POWER RATING 40 w.; DIAMETER Bass 12½ inches, Treble 2½ inches; DEPTH Bass 7½ inches Treble 2½ inches; BAFFLE OPENING 10½ inches; SPEECH COIL DIAMETER Bass 1.5 inches, Treble ½ inch; FUNDAMENTAL RESONANCE Bass 20 c/s., Treble 1,600 c/s.; FLUX DENSITY Bass 17,500 gauss, Treble 17,500 gauss; INTERMODULATION PRODUCTS under 0.5%; CROSSOVER FREQUENCY 2,000 c/s; FINISH: Grey and blue vitreous anti-corrosion stove enamel.

RETAIL PRICE £14.19.6 (not subject to Purchase Tax).

Ask your local retailer for full details, including Bass Reflex Exclusively distributed to the Radio Trade & Industry throughout Great Britain and the Commonwealth by:

TECHNICAL SUPPLIERS LTD., HUDSON HOUSE, 63 GOLDHAWK RD., LONDON, W.12. SHEpherds Bush 2581/4794

# AND

LABOR TORY BALANCED. The TSL LORENZ LP312-2 is a main bass, 12in. diaxial speaker combined with two LPH65 electro-mag-12in, diaxial

# SUPER HIGH FIDELITY THIS YEAR

Let your ears be your judge . . . crisp clear, natural reproduction without coloration with TSL LORENZ speaker units. Ten years ahead in engineering and design, this speaker unit will enable you to design and build up a sound system in your own home which will truly add the miracle of LIFE to the magic of music . . .

No Extra Cost. You get these extra features at no extra cost with every TSL LORENZ Sound system . . . Greater output and more sensitivity . heavy duty oversize speech coil . . . Super high flux magnet... Permanently flexible self-damped cone... Multi-parameter cone fully tropicalised... Sealed in air gaps... Permanently flexible built-in centralizing device for perfect gap alignment.

Improve your own H.F. Sound System. For those devotees of high fidelity who possess bass speakers fitting one or more LPH65 treble units will greatly extend your range of super fidelity reproduction. They are, without a doubt, the most sensitive and efficient treble reproducers research has revealed to date. The non-perforated back plate ensures that the LPH65 can be used with any other speaker irrespective of make or type without interaction taking place.

### SPECIFICATION LPH65

HIGH FREQUENCY CONE-HORN TYPE TREBLE UNIT. IMPEDANCE 5,5 ohms; FREQUENCY RANGE WITH SUITABLE HIGH PASS FILTER CONDENSER 2,000

22,500 c/s; POWER RATING AS A SINGLE UNIT 3 w.; PEAK POWER RATING AS A SINGLE UNIT 5 w.; DIAMETER 21 inches; DEPTH 2 inches; BAFFLE OPENING 24 inches.

PRICE 39/6. (including Purchase Tax).

# MIDLAND INSTRUMENT CO.-

ELBOW TELESCOPES by Cooke, Sims & Troughton, 8×30, in gunmetal housing, size 9th. long, 44th. high, base fifth. dla., unused and perfect, value £20, our price f0/-post 2/6; otherwise we can supply the complete optical system for above—consists of the variable eyepiece, right-angle erector prism and objective, all mounted, 20/-, post 1/-

HUGHES 12-VOLT D.C. SHUNT MOTORS, taking 1.25 amps., up to 2-amps. on load, speed 5.000 r.p.m., external reversing terminations, size 31th. long, 14th. dia., 4th., dia., 8th., weight 20 cz., oll impregnated bearings, balanced armature, a very superior powerful motor, original cost over \$7, our price new tunused 10/-, post 1/3, 2 for 20/-, post paid. Ditto, thted reduction gears, giving a final drive of either 320 or 160 r.p.m. (state which required), 12/6, post 1/6, 2 for 25/-, post paid.



HAND GENERATORS, fitted gearbox and detachable handle, generates 28 v. L.T. and 300 v. H.T., with data to convert in a few minutes to an efficient 200/250 v. A.C./D.C. motor with final drives of approx. 60, 12 and 2 r.p.m. unused and pertect, 17/6, post 2/6.



NAVIGATORS CHART BOARDS, selected 7-piece poll-shed wood 17in. x 17in. by fin. thick, fitted brase parallel motion drawing arm, thinged to board edge, elide with lock serve, free arm end fitted protractor scale marked in degrees, also ruled Perspex transparent straight edge 10in. x3in. by fin. thick, each with locking device, board back has felt fined feet with pencil holder, these are brand new and boxed, value 70f., our price 25f., post 2/6, 2 for 50f., post paid.

BENDIX SELSYNS (Magglips). 3in. synohro transmitters, 50-v. 50-cycle single phase A.C., we have supplied over a thousand of these to large firms and Govt. Depts. for automation, etc., research, these are brand new, claborately protected and packed, each with angular accuracy, etc., test report, our price per pair (2 units), with wiring diagram, 60/-, post paid.

VIBRATOR PACKS, input 6 v. provides all L.T. and H.T. outputs for the 18 and 38 sets, in metal cases size 9in. ×6jin. ×3jin. complete with Mallory Type 650 non-sync. vibrator, also leads, new unused, 17/f6, post-2/f6, vibrators only, 5j.-, post 7d. TRANSISTORS, germanium junction P.N.P., by the leading manufacturers in this country, complete with data, 10/-, post 3d.

SLYDLOK FUSES, 5-amp. back terminations, brand new, 1/8, post 4d., 15/- doz post 1/1, ditto 15-amp. end terminations, brand new, 1/6, post 4d., 15/- doz., post 1/8 BURGESS MIGRO SWITCHES, 2 types, red spot, normally closed, or green spot normally open, new unused, 1/9, post 4d., 18/- doz., post 1/3, reduction for quantity ROTARY TRANSFORMERS, input 12-v., output 500-v. at 50-m.A., new and boxed, 15/-, post 2/9.

AGEROMATS by Ross or Taylor Hobson, new and perfect, 8 types all 40-mm. dia. r.1.7, 2\in. focal length, 1.2, 3\in. focal length, 1.2.3, 3\in. focal length, 10/- each, post 4d., the 3 for 30/-, post paid.

Many other bargains; send stamped addressed envelope for lists. MIDLAND INSTRUMENT CO., MOORPOOL CIRCLE, BIRMINGHAM, 17 \_ Tel.: HAR 1308 \_

# A reference book on every aspect of photography 18th Edition

**NOW READY** 

# DICTIONARY OF PHOTOGRAPH

Edited by A. L. M. Sowerby, B.A., M.Sc., F.R.P.S.

A comprehensive reference book, alphabetically arranged, covering every aspect of photography. It contains the essence of a dozen ordinary textbooks, and provides the answer to every photographic problem. This edition has been meticulously revised throughout, with particular attention to the sections on flash and colour photography.

726pp. Illustrated 21s. net. By Post 22s. 3d. Published for "Amateur Photographer"

From booksellers and photographic dealers ILIFFE & SONS LTD., DORSET HOUSE, STAMFORD ST., LONDON, S.E.1

### RADIO TELEVISION HI-FI ELECTRONICS RECORDERS

### HI-FI ELECTROSTATIC SPEAKERS ('TWEETERS')



For high fidelity sound reproduction. Easily fitted to any radio, TV set or amplifier. Full data and diagram supplied.

LSH100 (as illus.). 7-18 kc/s., 20 dbs., inherent cap. 1,100 p.f. For outputs up to 20 watts. Size  $5 \times 4 \times \frac{3}{2}$  in., 21/-.

LSH518. As above, for outputs of 10-12 watts (wide angle sound distribution). Size  $7 \times 2 \times \frac{1}{2}$  in. 17/6.

Inherent cap. 800 p.f. LSH75. For outputs up to 6 Size  $3 \times 3 \times \frac{1}{2}$  in. 12/6.

LPH65. Moving coil Tweeter. Imp. 5.5. ohms, freq. range 2,000-2,200, 50 c/s. For outputs up to 6 watts. 2½in. diameter, 39/6.
All post free.

### **DECCA PICK-UPS**

3-speed with T.O. crystal head HI/G, and rest. Brown 42/6 plastic. Post 2/6.

### DECCA XMS P.U. HEADS

L.P. and standard, complete with styli. Per pair, 79/6 Post 3/6. Singly, 42/-. Post extra.

### T.O. CRYSTAL CARTRIDGES

B.S.R. complete with two styli.

Post free 18/6

### LARGE STOCK OF TRANSISTORS

Lowest prices. Fully guaranteed. By Mullard, S.T.C., etc. SUB-MINIATURE TRANS-ISTOR TRANSFORM-ERS, 4 to 1 ratio. Each 4/6

SEND FOR OUR NEW LIST enclosing 3d. in stamps.

HIRE PURCHASE TERMS

available on certain items. Write stating requirements.



### LASKY'S FIRST AGAIN

We proudly announce a

**NEW BATTERY** PORTABLE FOR HOME CONSTRUCTION ON PRINTED CIRCUIT



The use of all the latest innovations gives maximum simplicity of construction combined with fine quality performance. In particular, the PRINTED CIRCUIT completely eliminates the possibility of wiring errors.



STAR **FEATURES** make this the finest Portable Radio ever offered to the home constructor. Peak value for money has been achieved without any sacri-fice of quality and design, and the handsome case makes it a set you will be proud to own.

COME AND EXAMINE A DEMONSTRATION MODEL AT EITHER OF OUR ADDRESSES



- PRINTED CIRCUIT. 7in.  $\times 2$ in.
- ★ 4-valve Superhet, med. and long
- Low consumption Valves. Double Battery Life.
- \* Ferrite Rod Internal Aerial.
- 3 or 5in. P.M. Moving Coil Speaker (your choice).
- \* Brand New T.C.C. Capacitors.
- \* Automatic Volume Control.
- \* New Style Contemporary Case.
- \* Lightweight and Handsome Appearance.
- \* Every Component available separately.

CAN BE BUILT FOR

£7.7.0 approx.

SEND FOR CIRCUIT DIA-GRAM with assembly data, all instructions illustrations and full shopping list. Price 1/6 post free.

# LASKY'S RECORD VALUE 3-SPD. MIXER AUTO-CHANGERS

ALL BRAND NEW AND UNUSED, IN MAKERS' CARTONS

NEW SEASON'S SPECIAL OFFER! THE FAMOUS NOW FURTHER REDUCED. GARRARD RC.110

As illustrated, complete with t.o. crystal pick-up. Cabinet space required 14 x 12½ x 4in. above and 2½in. below motor board. Cream and brown cnamel finish. Complete with instruction book List £14/13/-.

LASKY'S PRICE

£7.19.6

Carr. 3/6. Cabinet available, see special offer on right.

GARRARD RC.80. Full length arm with two Decca XMS heads. List £20/15/-. LASKY'S PRICE £13.19.6 Carr. 5/-.

As above, with GC2 t.o. crystal head, £15/15/-.

### METER BARGAINS

2½in. moving coil. Brand new micro-ammeters F.S.D. 0-750 micro/amps. 15 ohms 15/resist.

0-1.5 amps., 12/6. 0-200 v. A.C., rect. incorporated, 12/6.
Dozens of other types.

BSR Monarch. t.o. crystal P.U. Carr. 3/6 With H.G.P.37

COLLARO RC.54. With studio O t.o. crystal P.U. £9.19.6

### MOVING COIL P.M. SPEAKERS

3in. and 3½in. 19/6
5in. | 6½in. Bin. | 10in. | 12in
16/6 | 17/6 | 25/- | 26/6 | 29/6
6½in. with trans. 21/7 × 4in. Elliptical 19/6 10 x 6in. Elliptical ..... 32/6

# HANDSOME CASE FOR YOUR

**AUTO-CHANGER** 

LASKY'S PRICE 49/6 Carr. 2/6 extra.

Very special offer of Record Player Carrying Cases with space for almost any type of auto-changer and room for amplifier. Latest design, handsome maroon/cream finish. Length 16½ in., width 14½ in., depth 8in. Size of record player baseboard, 14×12½ in. Fitted strong plastic carrying handle. Limited number only, cannot be repeated.



### BARGAIN VALUE IN SINGLE RECORD **PLAYERS**

B.S.R. type TU.83-speed motor and pick-up with HGP.59 t.o. crystal, complete with two styli. LASKY'S PRICE 92/6 Post 3/6.

3-speed motor and turntable without pick-up, 57/6. Post 2/6.

### LARGE STOCK OF HI-FI EQUIPMENT

Amplifiers, Speakers, etc. Wharfedale, W.B., Goodmans, G.E.C., Leak, Rogers, RCA., Quad, etc.

SELECTION LARGE OF CABINETS for radiograms, carrying cases for record players, tape recorders, TV, etc. enquiries invited.

MORE MONEY-SAVING LASKY BARGAINS ON NEXT

# LASKY'S SAVE POUNDS! RADIO

99/6

Post 2/6 Knobs.

79/6

**FAMOUS MAKE** TURRET "TELETUNER"

nets, Bands 1
and 3. Valves
used: PCCS4, B.F. double triode, cascode
R.F. amplifier, PCFS0, triode pentode (c.
and mixer. I.F. output 33-38 Mc/s.
Easily modified to aother I.F. outputs.
Full instructions and circuit diagram
supplied.

SPECIAL OFFER!

BAND III CONVERTERS

2 valves and metal rectifiers, metal case. Contains power pack for 200-250 v. A.C. List £8/10/-. LASKY'S PRICE 79/6

12 - CHANNEL TV TUNERS

Famous make, Covers Bands I and III. Complete with valves EF60 and ECC81. Ceramic valve holders, finest quality components. Switch and fine tuning. I.F. output 20-25 Me/s. Freq. coverage 50-87 Me/s. and 178-215 Me/s. Ted. details and circuit diagram supplied.

Also another Tuner using PCC84 and PCF80, I.F. output 33-38 Mc/s. Complete with valves and diagram, 99/6. Post 3/6.

Reduced to Post 3/6. KNOBS 2/9 extra.

### ORDER BY POST IF YOU CANNOT CALL

# IN STOCK

Here are a few examples of brand new surplus and imported valves :-

EB91	7/6	EF41	10/6	EY51	12/6
EB41	7/6	EF80	10/6	EC84	11/6
EABC80	10/-	EF85	10/6	EY86	14/6
EAF42	10/-	EF86	12/6	EZ40	8/6
EBC41	10/-	EF89	10/-	EZ80	8/6
ECC85	10/-	6K8	10/6	PCF82	12/6
ECC84	15/-	6V6	8/6	PCC84	12/6
ECC83	9/-	6K7	5/6	PL81	13/6
ECC82	9/-	6Q.7	10/6	PL82	10/6
ECC81	9/-	6 <b>B</b> 7	6/6	PL83	11/6
12AT7	8/6	5 <b>Z</b> 4	9/6	PY80	10/6
12AU7	8/6	DAF96	10/-	6AT6	7/6
12AX7	9/6	DL96	10/-	6AT7	7/6
ECF82	15/-	DK96	10/-	185	7/6
ECH42	11/6	DF96	10/-	384	7/6
ECH81	11/6	Set of 4	32/6	1T4	7/6
ECL80	11/6	DM70	9/-	1R5	7/6
Also full	etack	e of RV	A 37n1	Ivon and	CR

Tubes at the new lower list prices.
WRITE FOR COMPLETE LIST.



### DULCI F.M. TUNER

Incorporates its own power supply and provides complete F.M. coverage. Operates with most radio receivers and any make of Amplifier. Valve line-up EABC80 EC685, two EF89, 6X4 (Rect.), EM80 Indicator. Incorporates GORLER Inductance Tuning Heart, and magic eye tuning indicator. Dial 10½ × 6in. Overall size 9×6×5½in. high. Complete Complete 16 Gns. Carr. & Pkg. 7/6

### THE NEW JASON "ARGONAUT" AM/FM TUNER

A super-sensitive F.M. and modified A super-sensitive Tuner for F.M. and medium waves. The complete parcel with power £13/19/6 Post 3/6.

Data Book 2/-, post free.

All components available separately. Send for itemised price ately. list.

Chassis Assembly, complete, 57/9. Post 2/6.

I.F. and Coil Set, complete 78/-. Post 1/6.

### JASON F.M. TUNER

Special parcel containing data book, chassis, front panel, dial, drive, tuning condenser, full set of coils, I.F.s, ratio detector, 68/9 Post 2/6.

Book only, with price list, 2/-. This Tuner uses 4-6AM6 and 2 crystals and can be built for £6/15/-, plus 3/6 post.

# ★ LASKY'S RADIO CONSTRUCTOR PARCELS ★



With your choice of Cabinets as ilinstrated.



PARCEL No. 2

Contains everything to build a T.R.F.
Svaive set for 200/250 A.C. mains, medium
and long wave. Usee 6K70, 647, 649, 649, and
metal rectifiers. Neat plastic cabinet,
wannt or ivory finish, or wood cabinet.
Size 12 × 61 × 51 in. deep.
CAN BE BULLT FOR
CAY BE BULLT FOR
Carriage and packing 2/6.

Carr. and packing 2/6. £7/19/6 INSTRUCTION BOOK for either above sets 1/- post free. CABINETS ONLY, plastic or wood, 17/6. Carriage 2/6. Ail components available separately.

### BUILD THIS FIRST CLASS TAPE RECORDER AT POUNDS SAVING

Contains everything to build a 4-valve 3-wave superhet for 200/250 A.C. mains. Uses 6K8, 6K7, 6Q7, 6V9 valves. Attractive wood cabinet, walnut veneer, or plastic cabinet as illustrated. Size 12 × 5‡ x5‡in. deep. CAN BE BUILT FOR



# LASKY'S PORTABLE TAPE RECORDER KIT

- Fully fitted portable case illustrated ..... 59/6
- Truvox Deck, latest type, 22 gns.
- Tape Recorder Amplifier,
- 7 x 4 Elliptical Speaker, 19/6
- E.M.I. Tape, 1,200 feet, 35/-
- 7in. Plastic Spool .... 4/6

LASKY'S PRICE FOR THE COMPLETE KIT Carr. & Pkg. 25'-.



### COMPLETE: 5-VALVE RADIO CHASSIS

Brand new and unused. A.C., D.C. 200/250 volts. I.F. 465 kc/s. A.V.C., 4 watts output, 3-station pre-set, frame aerial, fully aligned, chassis 10 x 5 lin.. Completely wired and ready for use, with the addition of a speaker and output transformer. Two controls, voltage and station switch valves used: 10Cl, 10F9 or UF41, 10LD11, 10F14, U404 or

REDUCED TO 52/6 less valves. Post

### **FAMOUS AMPLIFIERS** BUILT ON T.C.C. PRINTED CIRCUITS

All specified components used, with your choice of transformers and chokes. Fully assembled and ready for use.

The MULLARD 510. according to transformers used, from 15 gns. The Book, 3/6.
OSRAM 912. From 19 GNS. The Book, 4/-, post free. All components available separately, also printed Circuits.



### 6-VALVE RADIOGRAM CHASSIS COMPLETE WITH VALVES

Famous Manufacturer's Surplus. 6 vaive 3-wave Superhet. 13-50 m. short. 290-550 m. melum, 1,000-2,000 m. long. Brand new Mullard vaives: ECH42, EF41, L63, EB41, 6V6 g-t., EZ40 and finest quality components. Gram. switch, 465 kc/s I.F., tone control, three-colour dial. Overall 213 y 51n., height 124 in. Aperture required for dial and controls 11 x 3/in. Complete with vaives, output trans., knobs. etc.

LASKY'S PRICE £10/19/6 Carriage and packing 7/6 extra.

### 5-VALVE RADIOGRAM CHASSIS

A.C. mains, 3-wave superhet. Large full vision dial,  $11\frac{1}{2} \times 4\frac{1}{2}$  in. Overall dimensions  $14 \times 6 \times 7$  in. Overall dimensions  $14 \times 6 \times 7$ in. Valve line-up: 12AH8, 6BA6. 6AT6, 6BW6, 6X4.

LASKY'S PRICE, complete £9/19/6 with valves, Carr. 7/6

Table Cabinet for above, complete with 61 in. P.M. speaker, 49/9

# TELETRON BAND III **CONVERTERS**

TELETRON CONVERTER COLL SET MK.1. For use with TRF and 8'het Band I TV sets. Uses two Z719. Circuit diagram alignments, full details supplied. 15/-Post 1/6.

MK. I. Complete Kit to build this converter, drilled chassis, condensers, resistances, coils, 2-EF80 valves, etc., with circuit diagram and instructions. Post 1/6.
Drilled chassis only, 3/9.
48/6

Mk. II. Uses latest type valves. Cascode R.F. amp. and triode pentode F.C. POCS4 and PCF80, etc. The 17/6

COMPLETE KIT. Including drilled diagram, Post 1/6. Circuit diagram only, 3d, 59/6

### **VALRADIO TV TUNERS**

Full range, all I.F. freq., series or Full range, parallel heaters, Post 3/6. £6

MAKE YOUR OWN FERRITE ROD AERIAL. Ferrite rod, 5in. long, in. diam., with full directions. Each, 2/6. Post 1/-.

> MORE MONEY-SAVING LASKY BARGAINS ON NEXT PAGE

### EVERYTHING FOR HOME CONSTRUCTOR & SERVICEMAN

### LARGE RANGE OF TAPE DECKS

Collaro "Tape Transcripter," £20 THIVOY 22 Gre Lane, £18/10/-.
Brenell, 18 Gns. And all other makes



### LATEST BRENELL TAPE EQUIPMENT

Deck. 3-speed, 3 motors, record and play back. 18 Gns.

Amplifier Mk. II. 5 watts, for use with 3 ohms speaker. Magic eye. 18½ Gns.

Carrying Case, £4/18/-.

Complete equipment with mike and tape, in carrying case, ready for use. 51 Gns.

Full details on request.

### RECORDING TAPE

SPECIAL OFFER. Magnetic Recording Tape, kraft base. On Cyklon metal spools: 1,200ft., 11/6; 600ft., 7/6.
On plastic spools: 1,200ft., 12/6; 600ft., 6/6.
PURETONE TAPE on plastic spool: 1,200ft., 14/11.
All above, ½ extra by post.
All makes of Tape including the new thin long-playing in stock. Also all types of Spools.

SPECIAL OFFER OF TAPE DECK MOTORS

Anti-clockwise, shaded pole. Collaro | Garrard | B.T.H. 25/-26/6 29/6 Post extra



Special Bargain

3-WATT AC/DC

### MIDGET AMPLIFIER

Push pull, very high gain. 4
valves: two UL41 (p.p.), UCH42,
UAF42. Input voltage 100,
110 A.C./D.C. Easily converted to 230 v. Ideal for record
players, tape recorders, baby
alarms, etc. Supplied fully
assembled with valves, circuit
diagram and details.

REDUCED TO
Carr. 5/-.

REMPLOY INSTRUMENT **SOLDERING IRONS. 200-250** 

Neon indicator 19/3

### **GERMANIUM CRYSTAL DIODES**

GEX.00			 .1/
GEX.34			 3/
GEX.54	and C	)A71	 5/
WG4A			
WG4B			 .41
WG5A a	nd B.		 .5/
W/C6A			E1

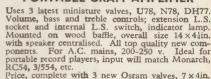
### **PROJECTION** TV UNITS

(Mullard.) Consisting of optical unit and E.H.T. unit, complete with valves and C.R. tube. Limited quantity. Full details on request. LASKY'S PRICE £21.





### PORTABLE GRAM AMPLIFIER



portable record players, and the RC54, 3/554, etc.
Price, complete with 3 new Osram valves, 7×4in.
Goodmans elliptical speaker, metal speaker grille, mains lead, and knobs.

\$5.9.6 Carr.5/-

MAINS TRANSFORMERS

All 200-250 v. 50 c.p.s. primary,

All 200-250 v. 50 c.p.s. primary, finest quality, fully guaranteed. MBA/3. 350-0-350 v. 80 mA. 6.3 v. 4 a., 5 v. 2 a. Both filaments tapped at 4 volts. 19/6. MBA/7. 250-0-250 v. 80 mA. 6.3 v. 3 a., 5 v. 2 a. Both filaments tapped at 4 volts. 19/6. AT/3. Auto trans. 0-10-120, 200-230-240 v. 100 watts. 19/6. MT/340. Tapped input 200, 250 v. 300-0-300, 100 m/A, 5 v. 3 amp., 6.3 v. 1.5 amp. 16/6. MT/341. Tapped input 250-0-250, 120 m/A, 6.3 v. 5 amps., fully shrouded. 27/6.

MICROPHONE SNIP Table Crystal type, with screened

Large selection of all types:

MAKERS' SURPLUS TV

COMPONENT BARGAINS

WIDE ANGLE 38 mm.

Line E.H.T. trans., ferrox-cube core, 9-16 kV.
Scanning Coils, low imp. line and

Scanning Coils, low imp. line and frame
Ferrox-cube cored Scanning Coils and Line Output Trans., 10-15 kV, EV51 windling. Line Trans. incorporates width and linearity control. Complete with circuit diagram, the pair
Transe Output Transformer
Same Odolut Transformer
Frame or line blocking osc. transformer or line blocking osc. transformer

Frame or line blocking osc. transformer
Pocus Magnets Ferrox-dure
P.M. Focus Magnets, Iron Cored
Duomag Focalisers
300 m/s. Smoothing chokes
Electromagnetic focus coil, with
combined scan coils

Seanning coils. Low lmp. line and frame
Ditto by Igranic
Ditto by Igranic
Prame or line blocking oscillator transformer
Frame output transformer.
Focus Misgnets:
Without Vernier
With Vernier
Focus Coils, Electro-magnetic
200 m/a, Smoothing Chokes

STANDARD 35 mm. 

21/- Post 2/6.

25/-

50/-

17/6

25/-

19/6

# **BIGGEST BARGAIN EVER OFFERED** IN TV CATHODE RAY TUBES!



BRAND NEW, PERFECT 16" METAL CONE C.R.T.

> A big new purchase of these tubes enables us to still further reduce our price from £9.19.6 to 68 9 6

LISTED AT £23.9.10

LASKY'S PRICE

£8.9.6

Here is your opportunity to convert to big picture television at a price you can afford. Note especially that these are not "seconds" but perfect tubes without fault, and supplied in original cartons. Brief specification: 6.3 v. heater, ion trap, 14 Kv. E.H.T., wide angle 70 deg. standard 38 mm. neck, duodecal base, magnetic focus and deflection. Max. length Gives large 11 × 14 in. black and white picture. GUARANTEED BY US FOR 3 MONTHS. Full data, connections and suggested time bases supplied with every

Masks, Anti-Corona Rings, Bases and Ion Traps available.

Note to Previous Customers: As a gesture of goodwill to customers who paid our former price of £9.19.6, we will make a rebate of £1.10.0 in the form of a merchandise credit note. Proof of purchase must be furnished and claims must be made by September 14th, 1956.

### RII55 RECEIVERS

NOW AVAILABLE ON EASY TERMS In original wood transit cases.
Brand New .....£11 19 6
Secondhand, Grade I £9 19 6
Ditto, Grade 2 ... £7 19 6
Carr. 12/6 £9 19 6 £7 19 6

Power Pack and Output Stage £5 5 with 61 in. Speaker ...

### FILAMENT TRANSFORMERS

All 200-250 v. 50 c.p.s. primary, finest quality, fully guaranteed. 5/11 7/6 6.3 v. 1.5 amp. ..... 0-30 volts .....

BAND III AERIALS. All types, outdoor

or indoor, also Diplexes, Crossover Boxes, Co-axial Plugs, Sockets and Cable.

OPEN ALL DAY SATURDAY **42 TOTTENHAM COURT** 

ROAD, W.1.
Between T.C.R. and Goodge St. Stns. MUSeum 2605

370 HARROW ROAD, PADDINGTON, W.9. (Opposite Paddington Hospital) LAD 4075 and CUN 1979

EARLY CLOSING: THURSDAY.

(MARROW RD.) LTD. ALL MAIL ORDERS TO HARROW ROAD PLEASE

TWO ADDRESSES FOR PERSONAL CALLERS

LASKY'S RADIO

### CHARGING EQUIPMENT BATTERY R. S. C.

**ASSEMBLED** CHARGER v. or 12 v. 2 amps. Fitted Ammeter and selector plug for 6 v. or 12 v. Louvred metal case, finished attractive hammer blue. Ready for use and output leads, Double Fused. only 46/9



ASSEMBLED CHARGERS 6 v. or 12 v. 1 amp. 25/9 6 v. or 12 v. 2 amps. 28/9 6 v. or 12 v. 2 amps. 38/9 6 v. or 12 v. 4 amps. 56/9 Above ready for use. Carr. 2/9 HEAVY DUTY KIT 12 v. 30 amp. Suitable for garage or firm with a number of vehicles. of vehicles. Mains input 200/250 v. 50 c/s. Outputs 12 v.

15 amp. twice. Consists of Mains Trans. 2 Metal Rectifiers. 2 Meters. 4 Fuses. 4 Terminals. 2 Rheostats and circuit. Only 9 gns., carr. 15/-. BATTERY CHARGER KITS

All for A.C. MAINS 200-250v., 50 c/cs. Guaranteed 12 months



Assembled 6 v. or 12 v. 4 amps.

Fitted Ammeter and Fitted Ammeter and variable charge selector. Also selector plug for 6 v. or 12 v. charging. Double fused. Well ventilated steel case with blue hammer finish.

Ready for 19/6 use with mains and output leads. Carr.

### SELENIUM RECTIFIERS

L.T. Types	6/12 v. 6 a 19/9
2/6 v. ½ a.h.w. 1/9	6/12 v. 10 a 25/9
6/12 v. 1 a.h.w. 2/9	
F.W. Bridge Types	120 v. 40 mA. 3/9 250 v. 50 mA. 5/9 250 v. 80 mA. 7/9
6/12 v. 1 a 5/9	250 v. 50 mA. 5/9
6/12 v. 2 a 8/9	250 ▼. 80 mA. 7/9
6/12 v. 3 a 12/9	250 v. 150 mA. 9/9
6/12 v. 4 a 16/9	300 v. 275 mA. 12/11

CO-AXIAL CABLE. 75 ohms, \(\frac{1}{2}\)in., 8d. yard. Twin screened feeder, 11d. yard.

5 CORE FLEX. Henleys circular rubber 14/36. Each lead colour coded. 1/6 yd.

T.V. CABINETS. For 15, 16 or 17in. tube. Table model with doors, 79/6, carr. 7/6. Table type for 12in. tube, 27/6, carr. 5/6. All leading manufacturers surplus.

SILVER MICA CONDENSERS. 5 10, 15, 20, 25, 30, 35, 50, 100, 120, 150, 180, 200, 230, 300, 330, 400, 470, 500, 1,000 pfd. (.001µF), .002 mfd. (2,000 pfd.). All at 6d. each, 3/9 dozen one type.

DIAL BULBS, M.E.S., 8 v. 0.2 a., 6/9 doz. 6.5 v. 0.3 a., 6/9 doz.

ELECTROLYTICS (current production).
NOT Ex Govt.

Tubular Typ	es	Can Types	
8μ <b>P 450</b> v	1/9	8 mfd. 600 v.	2/11
8 mfd. 500 v.	2/6	16 mfd. 350 v.	1/11
16µF 350 v	2/3	16μF 450 v	2/9
16μF 450 v	2/9	16 mfd. 500 v.	3/9
16µF 500 v	3/9	32μF 350 v	2/11
32µF 350 v	3/9	32 mfd. 450 v.	4/9
32 mfd. 500 v.	5/9	100 mfd. 450 v.	4/9
8-16μF 500 v.	4/11	8-8µF 450 v	2/9
		8-16μF 450 v.	2/11
25μF 25 v	1/3	16-16μF 450 v. 16-32μF 350 v.	3/11
50μF 12 v	1/3	32-32µF 350 V.	4/9
50 mfd. 25 v.	1/9	32-32µF 450 v.	5/9
50μF 50 v	1/9	64-120 mfd. 350v	
100 mfd. 12 v.	1/9	100-200 mfd. 275	
100 mfd. 25 v.	2/3		6/11
Mar	y other	in stock.	

VOLUME CONTROLS with long spindles, all values, less switch, 2/9; with S.P. switch, 3/9.

VIBRATORS. Oak 2 v. 7 pin. synchronous.

EX GOVT. E.H.T. CONDENSERS .5 mfd., 2,500 v. Blocks .1 mfd. plus 1 mfd. 8,000 v. large blocks (common negative isolated)

EX GOVT. METAL BLOCK PAPER
CONDENSERS
2 mfd. 500 v. . 1/9 10 mfd. 600 v. 6/4
4 mfd. 500 v. . 2/8 8-8 mfd. 500 v. 5/1
8 mfd. 500 v. . 5/9 15 mfd. 500 v. 7/4
4 mfd. 400 v. plus 2 mfd. 250 v. . 1/1 6/9 5/11 7/9 1/11

EX GOVT. VALVES. VR137, EA50, EB34, 11d.; SP61 2/3; 4SHA 1/3; EL32 3/9; 6X5 4/9.

EX GOVT. UNITS, type RDF1 in original sealed cartons with 14 valves including 5Z4G, etc., trans.. L.F. choke, Rectifier, etc., etc. We regarding cannot enter into correspondence these units which represent a really exceptional bargain at 29/9. Carr. 7/6.

Bryce 11-7 mfd. 500 v. New unused Govt. surplus, only 5/9 each.

# 22/9

MANUFACTURERS SURPLUS TRANSFORMERS Fully shrouded upright. Primary 200-230-250 v. Sec. 425-0-425 v. 150 mA. 6.3 v. 3 a. 5 v. 3 a., 33/9. Clamped type 325-0-325 v. 100 mA. 6.3 v. 3.5 a., 5 v. 2 a. Wearite 19/9. Post 2/9.

EX GOVT. SMOOTHING CHOKES 250 mA., 5 H., 50 ohms ........... 12/9 250 mA., 3 H., 50 ohms .... 8/9 

150 mA., 6-10 H., 150 ohms, Tropicalised 6/9 100 mA., 10 H., 100 ohms, Parmeko . . . 6/9 100 mA., 5 H., 100 ohms, Tropicalised 3/11 50 mA., 50 H., 1,000 ohms ..... 6/9 L.T. type 1 amp., 2 ohms .....

SPECIAL OFFERS. Small 2 gang variables .0005 mfd., 4/9. 8-8 mfd., 450 v. Electrolytics (midget) in lots of six, 1/6 ea.

### BATTERY TO MAINS CONVERSION UNITS

R.S.C. BATTER'S
Type BM1 An all dry battery eliminator. Size 5½ × 4½ × 2in. approx. Completely replaces batteries supplying replaces batteries supplying 1.4 v. and 90 v. where A.C. mains 200-250 v. 50 c/s. is available. Suitable for all battery portable receivers requiring 1.4 v. and 90 v. This includes latest low consumption types. Complete kit with diagrams 39/9, or ready for use, 46/9.



PLESSEY DUAL CONCENTRIC 12in, P.M. SPEAKERS. (15 ohms), consisting of a high quality 12in. speaker, of orthodox design supporting a small elliptical speaker ready wired with choke and condensers to act as tweeter. This high fidelity unit is highly recommended for use with our A8 or any similar amplifier. Rating is 10 watts. Price only £5/17/6. Type BM2. Size 8x5|x 2|in. Supplies 120 v., 90 v. and 60 v., 40 mA. and 2 v. 0.4a. to lamp, fully smoothed. THEREBY COMPLETELY RE-PLACING BOTH H.T. BAT-TERIES AND L.T. 2v. ACCUMU-LATORS. When connected to A.C. mains supply 200-250 v.
50 c/s. SUITABLE FOR
ALL BATTERY RECEIVVERS normally using 2 v.
accumulator. Complete kit
with diagrams and instructions 49/9 or ready for use 59/6.

MAINS ENERGISED SPEAKERS R.A. 2-3 ohms. 8in Field 600 ohms., 10/9. 10in. Field 1,500 ohms., 23/9.

# R.S.C. TRANSFORMERS

MAINS TRANSFORMERS Primaries 200-230-250 v. 50 c/s. Primaries 200-230-250 v. 50 c/s.

FULLY SHROUDED UPRIGHT MOUNTING
250-0-250 v. 60 mA. 6.3 v. 2 a., 5 v. 2 a.,
Midget type, 24-3-3in.
17/6
350-0-350 v. 70 mA., 6.3 v. 2 a., 5 v. 2 a. 19/9
250-0-250 v. 100 mA., 6.3 v. 4 v. 4 a., c.t.,
0-4-5 v. 3 a.
25/9
250-0-250 v. 100 mA., 6.3 v. 4 a., 5 v. 3 a.
25/9
250-0-250 v. 100 mA., 6.3 v. 4 a., 5 v. 3 a.
300-0-300 v. 100 mA., 6.3 v. 4 v. 4 a., c.t.,
0-4-5 v. 3 a.
26/9
300-0-300 v. 100 mA., 6.3 v. 4 v. 4 a., c.t.,
0-4-5 v. 3 a.
26/9
350-0-350 v. 100 mA., 6.3 v. 4 a., c.t., 6.3 v.
1 a., suitable for Mullard 510 Amplifier
33/9
350-0-350 v. 150 mA., 6.3 v. 4 v., 4 a., c.t.,
0-4-5 v. 3 a.
26/9
350-0-350 v. 150 mA., 6.3 v. 4 a., c.t.,
0-4-5 v. 3 a.
33/9
350-0-350 v. 150 mA., 6.3 v. 4 a., c.t.,
0-4-5 v. 3 a.
33/9
350-0-350 v. 150 mA., 6.3 v. 4 a., c.t.,
0-4-5 v. 3 a.
33/9
350-0-350 v. 150 mA., 6.3 v. 4 a., c.t.,
0-4-5 v. 3 a.
33/9
425-0-425 v. 200 mA., 6.3 v. 4 a., c.t.,
6.3 v. 4 a., c.t., 5 v. 3 a. suitable
Williamson Amplifier, etc.
49/9
450-0-450 v. 250 mA., 6.3 v. 6 a., 6.3 v.
6 a., 5 v. 3 a.
69/6
TOP SHROUDED DROP-THROUGH TYPE FULLY SHROUDED UPRIGHT MOUNTING TOP SHROUDED DROP-THROUGH TYPE TOP SHROUDLED DROP-THROUGH TY 250-0-250 v. 70 mA. 6.3 v. 2 a., 5 v. 2 a. 260-0-260 v. 70 mA., 6.3 v. 2 a., 5 v. 2 a. 350-0-350 v. 80 mA., 6.3 v. 2 a., 5 v. 2 a. 250-0-250 v. 100 mA., 6.3 v. 4 a., 5 v. 3 a. 300-0-300 v. 100 mA., 6.3 v. 4 v. 4 a., 5 v. 3 a. 350-0-350 v. 100 mA., 6.3 v. 4 a. c.t., 13/9 16/9 these times bargain at 29/9. Carr. 7/6.

CONTROL PANEL with 1 six-position 3-wafer Yaxley switch, 1 pointer knob. 2 S.P.S.T. switches, various plugs and sockets. Only 1/6. 350-0-350 v. 100 mA., 6.3 v. 4 v. 4 a. 50-0-350 v. 100 mA., 6.3 v. 4 v. 4 a. 50-0-350 v. 150 mA., 6.3 v. 4 v. 4 a. 50-0-350 v. 150 mA., 6.3 v. 4 a., 5 v. 3 a. 350-0-350 v. 150 mA. 23/9 22/9 23/9

E.H.T. TRANSFORMERS, 2,500 v. 5 mA., 2-0 2 v. 1.1 a., 2-0-2 v. 1.1 a., for VCR97, VCR517.

4 a. .... 16/9 6.3 v. 6 a. ... 17/6 12 v. 3 a. or 24 v. 1.5 a. ... 17/6 6.3 v. 3 a. . . . 8/11 12 v. 1 a. . . . 7/9

CHARGER TRANSFORMERS
All with 200-230-250 v. 50 c/s. Primaries: 0-9-15 v. 1½ a., 11/9; 0-9-15 v. 3 a., 16/9; 0-3.5-9-17 v. 3 a., 17/9; 0-3.5-9-17 v. 4 a., 18/9; 0-9-15 v. 5 a., 19/9; 0-9-15 v. 6 a., 23/9; 0-9-15 v. 7.5 a., 28/9.

ELIMINATOR TRANSPORMERS Primaries 200-250 v. 50 c/s. 120 v. 40 mA., 5-0-5 v. 1 a. 90 v. 15 mA., 6-0-6 v., 250 mA. **OUTPUT TRANSFORMERS** Midget Battery Pentode 66:1 for 3S4, etc. Small Pentode,  $5,000\Omega$  to  $3\Omega$  Standard Pentode,  $5,000\Omega$  to  $3\Omega$  Standard Pentode,  $5,000\Omega$  to  $3\Omega$  ..... 3/6 3/9 4/9 15/9

Push-Pull 10-12 Watts to match ove to 3-5-8 or 15Ω 16/9
Push-Pull 15-18 Watts, sectionally wound, 61.6, KT66, etc., to 3 or 15 ohms. 21/9
Push-Pull 10-15 Watts, Ultra Linear, designed for Mullard Amplifier 510 . 39/6
Push-Pull 20 Watt high-quality sectionally wound, 61.6, KT66, etc. to 3 or 15Ω 47/9
Williamson type exact to spec. 85/-SMOOTHING CHOKES

SMOOTHING CHOKES 250 mA., 7 H. 100 ohms. 150 mA., 7-10 H., 250 ohms. 100 mA., 10 H., 200 ohms. 80 mA., 10 H., 350 ohms. 60 mA., 10 H., 400 ohms. 11/9

### R.S.C. **ULTRA LINEAR** A6 30 WATT AMPLIFIER

NEW 1956 DESIGN. HIGH FIDELITY PUSH-PULL UNIT EMPLOYING SIX VALVES. Tone Control Pre-amp stages are accorporated. Sensitivity is extremely high PUSH-PULL UNIT EMPLOYING SLA VALVES. Tone Control Pre-amp stages are ncorporated. Sensitivity is extremely high Only 30 millivolts minimum input is required for full output. THIS ENSURES THE SUITABILITY OF ANY TYPE OR MAKE OF MICROPHONE OR PICK-UP, Separate Bass and Treble controls give both "lift" and "cut" with ample tone correction for long playing records. AN OUTPUT SOCKET WITH PLUG IS INCLUDED FOR SUPPLY OF 300 v. 20 mA. and 6.3 v. 1.5 a. FOR A RADIO FEEDER UNIT. Price in kit form with easy-to-follow wiring diagrams. Only Carr. 10/-.

Or Factory built with 12 months' guarantee. 50/- extra. TERMS ON ASSEMBLED UNITS: DEPOSIT 3 gns. and 9 monthly payments of 23/6. If required an extra input with associated vol. control can be provided so that two separate inputs such as "mike" and gram., etc., etc., can be simultaneously applied for mixing purposes. Extra cost of this 13/-. Cover as illustrated 17/6 extra.





R.S.C. TA1 HIGH QUALITY TAPE DECK AMPLIFIER R.S.C. TA1 HIGH QUALITY TAPE DECK AMPLIFIER
FOR ALL DECKS WITH HIGH IMPEDANCE RECORD/FLAYBACK AND
ERASE HEADS, Such as Lane, Truvoz, etc. Chasels elze 12-7-31n. Overall
size 12-7-64m. For 230-250 v. 50 e/cs. A.C. mains. Output for standard
2-3 ohm speaker. Only 15 millivoits input required for full recording. Only
2 millivoits minimum input required from recording head. Magic Eye recording level indicator. Provision for feeding P.A. amplifier. Can be used
as gram, amplifier with input of 0.75 v. R.M.S. Negative feedback equalisation. Linear frequency response ± 3 D.B. 50-11,000 c/cs.

Facilities for recordings at 15in., 74in. or 34in.
per second. Automatic equalisation at the turn
of a knob. When switching from record to
heads is assured. PERFORMANCE IS COMPARABLE WITH UNITS
AT OVER TWICE THE COST. LEAFLET 6d.

GARRARD 3-SPEED AUTOMATIC RECORD CHANGERS. Latest Model. Type BCI10. Fitted high fidelity turnover crystal pick-up head. For 200-250 v. A.C. mains. Limited number. Brand new cartoned. Only £8/17/6. plus 5/6 carriage.

H.M.V. LONG PLAYING RECORD TURNTABLE COM-PLETE WITH CRYSTAL PIOK-UP (SAPPHIRE STILUS). Speed 331 r.p.m. BRAND NEW. CARTONED. Only 23(19/6 (approx. baif price). Carr. 5/- (for 200-250 v A.C. Mains).

MICROPHONES. High fidelity crystal types. Acos 33-1 hand or desk type, 50/-. Piezzo with heavy floor base and telescopic stem. £6/19/6.

R.S.C. 4-5 WATT HIGH GAIN AMPLIFIER TYPE A5

A highly sensitive 4-valve quality amplifier for the home, small club, etc. Only 50 milli-volte input is required for full output so that it is suitable for use with the latest high-fidelity below. The back in addi-

the latest high-fidelity pick-up heads in addition to all either types of pick-ups and practically all mikes. Separate Base and Trehle controls are full log pick-ups and practically all mikes. Separate Base and Trehle controls are full log pick-ups have regid equalisation. Hum level is negligible, being 71 DB. down, 16 DB. of negative feedback is gible, being 71 DB. down, 16 DB. of negative feedback is available for the supply of a Radio Feeder Unit or Tape beck pre-amplifier. For AC, mains input of 200-290-250 v., 50 c/s. Output for 2-3 obm speaker. Chassis is not alive. Kis is complete in every detail and includes fully punched chassis (with baseplate) with the blue hammer finish, and point-point wiring diagrams and instructions. Exceptional value at only \$\frac{24}{24/15/-}\to a seembled ready for use 25/- extra, plus 3/6 carriage.

### R.S.C.A73-4 WATT QUALITY AMPLIFIER

A highly sensitive 4-valve amplifier unit of necessitive and the using negative feedback and having an excellent frequency response. Pre-amplifier and Tone Control stages are incorporated with separate Bases and Trebie controls giving full tone compensation for Long Playing records. Stituble for any kind of pick-up including latest high fidelity types. B.T. of 250 v. 20 mA. and L.T. 6.3 v. selenium rectifier. For inclusion in either of cabinets and instructions and parts list of the point-to-point wiring diagrams and instructions. Only control of 2-3 of the point-to-point wiring diagrams and instructions. Only carr. 3/6 or factory built 22/6 extra



BRAND NEW B.S.R.,
MONARCH 3-SPEED MIXER
AUTO-CHANGERS. With
crystal pick-up and dual
point sapphire stylli for
standard or iong playing
records. Plays ten 7in., 10in.
or 12in. intermixed. For
A.C. mains 200-350 v. 50
c/cs. Supplied in sealed
cartons with template and
5-plus 3/6 carr. or 12in, inter
A.C. mains 2
c/cs. Suppli
cartons with
operating instructions. £7/15/- plus 3/6 carr.

WALNUT VENEERED CABINETS. Designed for above record changers with provision for housing amplifier and speaker. Attractive design, Limited number. Brand new cartoned £3/19/6, carr. 7/6.

QUALITY AMPLIFIERS. 3-4 watt, specially designed for use with BSR changer and above cabinet. Latest miniature type valves used. Separate Bass and Treble Controls and Vol. Control with mains switch. For A.C. 300-250 v. mains. Ready for use, only £3/18/6. carr. 3/6.

P.M. SPEAKERS. Suitable for use with above equipment. Elliptical 7 × 4ins. with 2-3 ohms speech coil, 19/9 ea.

COLLARO HIGH FIDELITY MAGNETIC PICK-UPS, High impedance, brand new, boxed at fraction of normal price. Only 31/-.





# nnly Co. (LEEDS) LTD

LEEDS, THE

Terms C.W.O. or C.O.D. No C.O.D. under £1. Postage 1/9 extra on all orders under £2, 2/9 extra under £5 unless carriage charge stated. Full Price List 6d. Trade List 5d. Open to Callers: 9 a.m. to 5,30 p.m. Saturday until 1 p.m.

### R.S.C. ULTRA LINEAR 12-WATT AMPLIFIER



NEW 1956 MODEL A8 HIGH-FIDELITY PUSHPULL AMPLIFIER WITH "BUILT-IN" TONE
CONTROL, PRE-AMP. STAGES.
High sensitivity, includes 5 valves (807 outputs), High
Quality sectionally wound output transformer, specially designed for Ultra Linear operation, and reliable small condensers of current manufacture. INDIVIDUALCONTROLS
FOR BASS AND TREBLE "Lift" and "Cut." Frequency
response 3 db. 30-30,000 cise. Six negative feedback loops.
Hum level 71 db. down. ONLY 70 millivoits INPUT
required for FULL OUTPUT. Suitable for use with all
makes and types of pick-ups and practically all microphones.
Comparable with the very best designs, For STANDARD
or LONG PLATING RECORDS. For MUSICAL INSTRUMENTS such as STRING BASS, GUITARS, etc. OUTPUT
SOCKET with plug provides 300 v. 20 mA. and 6.3 v. 1.5 a.
For supply of a RADIO FEEDER UNIT. TERMS ON
ASSEMBLED UNITS with extra input as mentioned below,
D3FOSIT 22/19/6 and nine monthly payments of £1.
Size approx. 12-9-7in. For A.C. mains 200-230-250 v.
50 c/cs. Output for 3 and 16 boths speakers. Kit is complete
to last nut. Chassis is fully punched. Full Instructions and
point-to-point wiring diagrams supplied.
Unapproachable value at £7/15/- or factory built

Unapproachable value at \$7/15/= or factory built 45/- extra. Carriage 10/-. If required louvred metal cover with 2 carrying handles can be supplied for 17/6. Where an extra input cocket with associated volume control is required for mixing purposes this can be provided for 13/- extra.

ROTARY CONVERTERS. 200 watts. Input 12 v. D.C. Output 230 v. 50 c/ca. A.C. Only 7 gns. Carr. 7/6.

FOUR-STAGE RADIO FEEDER UNIT
Design of a HIGH FIDELITY L. and M. wave
T.R. P. Dult with self-contained heater supply and
through H.R. decoupling. Only 250-400 v.
Three valves and good the supply and
Didord the supply and
H.F. stages, 3 gang condenser tuning, 8 witch
position for Gram and Gram input and output sockets.
Performance comparable with the best in Feeder Units.
Por A.C. mains 200-230-250 v. operation. Size 11-6-79in.
Illustrations full set or easy-to-follow wiring diagrams and
instructions and individually priced parts list 2/8. This
unit can be built for only 23/15/-, including Dial and Drive
knobe and every item required. knobe and every item required

SUPERHET FEEDER UNIT. Design of a High Quality Radio Feeder Unit suitable for use with any amplifier pro-viding smoothed H.T. 259/300 v. 15 mA. and 6-3 v. 1 amp. L.T. Parts list, instructions, lilustration, and point to point wining diagrams 26. Total building cost 24/15/-.


DEFIANT RECORD PLAYING TURNTABLE COMPLETE
WITH MASNETIC PICK-UP. Pick-up is high impedance
type. Unli is housed in a beautiful waint venered cabinet
of attractive design. For all standard records (78 r.p.m.)
Limited number Brand new partners 58/17/8 art 7/6,

W.B. "STENTORIAN "HIGH FIDELITY P.M. SPEAKERS HF1012, 10 watts, 15 ohm (or 3 ohm) speech coll. When a really good quality speaker at a low price is required, we highly recommend this unit with an anazing performance £4/10/9. Please attact whether 3 ohm, or 15 ohm. required.

# There is always a fine selection of equipment at

A.P.Q.9 RADAR JAMMING UNIT

Containing 913A Photo Multiplier Cell, complete with resistance network and lightproof box. Wide band amplifier (2) 6AC7 and 6AG7, driving a pair of parallel 807s which Grid modulate a pair of 8012s in push-pull Lecher line, these cooled by blower motor. Cathode loaded by Co-axial stubs which simultaneously guillotine tune anode and grid lines with a counter mechanism. Output is matched to aerial by a matching stub. by a matching stub.
Suitable for use in centimetric bands.



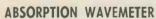
Brand new. Price £5, plus 10/- packing and carriage.



RECEIVER UNIT Ex 1143A Suitable for conversion to 2 metres or F.M.

Wrotham transmissions.

Valve line-up: (4) EF50. (1) EL32, (2)EF39 (1) EBC33. (1) EA50. Supplied with (1) EA50. Supplied with circuit diagrams. Fully valved 35/- each, plus



Easily converted to 2 metres or 70 cm. In Copper-Plated metal case 3½ × 4½in. × 5½in. with dial calibrated 0-100 and 80 V Neon Tube. Coverage approx. 190-210 Mc/s. New, 6/6 each, poer soid post paid.





### THROAT MICROPHONES

Type T30. U.S. Manufacture.

Complete with elastic strap. Lead terminating at 2-pin plug PL.291, and socket JJ-048. New and boxed, 3/- each, post paid.

### VIBRATOR PACKS (Mallory)

12V Input 150V 40 mA Size 5½in. × 5½in. × 3in. 12V Input 275V 80 mA Size 5½in. × 5½in. × 3in. 6V Input 275V 80 mA Size 4½in. × 6in. × 4½in.

Price 17/6 each. Price 25/- each. Price 35/- each.

### LINE TESTING METER UNIT

With one 0-30 mA and one 0-100V 2½in. Panel Mtg. Meters, P.O. Switch, 3 Panel Mounting. Fuse Holders in strong polished wooden case with lined lid and handle. Size 8in. wide × 5½in. × 5½in. Price 15/each. Plus 2/6 p.p.

### COMMAND RECEIVERS

BC453B 190-500 Kc/s. Price £2/17/6 each. BC454B 3-6 Mc/s. Price £1/5/- each. BC455B 6-9.1 Mc/s. Price £1/5/- each. Fully Valved—Less Dynamotors (Not New). Plus 3/- p.p.

### COMMAND TRANSMITTERS

BC—458—A 5.3-7 Mc/s., BC—459—A 7-9.1 Mc/s. Price £2 each. Fully Valved—Less Dynamotors (Not New). Plus 3/- p.p.

A.R.88. Ceramic Wafered Range Switch Assembly. 8 wafers mounted on chassis measuring 9in. x 9in. x 3in. Spindle length 15in. Price 17/6. Plus 2/- p.p.

### 3 c/m WAVEGUIDE

(American) New Flexible and Rigid in lengths from 18in. to 5ft. Also hard bend, easy bend and fittings. Send for prices and details.

### PAPER BLOCK CONDENSERS

8 μF 600 V wkg., 5/6 p.p. 4 μF 400 V wkg., 4/- p.p.

### P.O. TYPE MAGNETIC COUNTERS

500 ohm reading 0 to 9999. Size 5in. long x 1½in. x 1½in. Price 5/6 p.p.

### **AMPLIFIER CHASSIS**

5in. × 3in. × 1½in. with three ceramic international octal valveholder plus a quantity of components, 2/6 p.p.

**BENDIX I.F.** Transformers. 1.63 Mc/s complete in cans, set of two new and boxed. Size  $2 \times 1\frac{1}{2} \times 3\frac{3}{2}$ in., 5/- p.p. 1/6.

**BENDIX** Potted Audio Output Transformer complete with integral smoothing choke. Ratings 4½ watt 9,000 ohm Primary. 600 and 4,000 ohm Secondary. Size:  $4 \times 1\frac{3}{4} \times 2$ in. New and boxed, 4/6, p.p. 1/6.

### INSULATION TAPE

Perfect condition. in. wide, 25 yd. reels, foiled, in tins, 1/3 each,

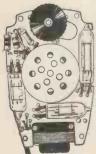
### ELECTRO MAGNETIC MICROPHONES

With switch and plug R.A.F. Type 48, new and boxed, 2/- each, p.p.

### R.C.A. CROSSOVER NETWORKS

15 ohms 800 cycles, complete with chokes and condensers mounted on chassis measuring 7in. x 12in. Price 18/6 plus 3/6 p.p.

### Make a miniature POCKET RADIO



"Q" Incorporating high technique using the New Ferrite rod. Made possible by simple conversion of an ex-Govt. Hearing Aid.

Technical Details. A Germanium Diode Detector circuit followed by the existing 3 valve Amplifier, giving adequate amplification throughout the medium wave band.

This conversion can be carried out in approximately 30 minutes.

SEE and HEAR this Miniature POCKET RADIO demonstrated.

THE COMPLETE KIT OF PARTS includes a Type OL10 Hearing Aid (with Crystal microphone) in perfect working order with miniature ear phone and moulded ear insert attached; ferrite rod, germanium diode, components, circuit diagram and full instructions.

PRICE £2 6s. Od. Post paid

ALL COMPONENTS SOLD
SEPARATELY
Deaf Aid Unit with carpiece. £1 15
Plastic Ear mould 2
Ferrite Rod 5 Ferrite Rod
Conversion Components
Batteries 1.5v L T (Type D 18)
30 v H T (Type B 119) 0 4 3

NOTE: As the crystal microphone is not used in the Pocket Radio, it can, if desired, be used as a general microphone and it does not require a matching transformer.



All these fine offers are on display at



# PROOPS BROS. LTD. -

# The Walk-around Shop

# BEACON

### TRANSMITTER RECEIVER AN/PPN-2

comprising Transmitter Receiver RT-37/ PPN2 complete with Valves, Antenna System (9'6" High, collapsible) Head Set HS/30 miniature light weight type, complete with cord. Canvas carrying case with shoulder harness. Instruction manual and circuit.

- Frequency 214-234 Mc/s in 5 channels.
- Valve line-up: Receiver: - IR5, 3A5, 3 of IS5. Transmitter 4 of 3A5.
- Power Output 8 watts.
- Power Supply operated from a 2 v. battery. H.T. obtained through 2 synchronous vibrator packs built in TX/RX.

Size: 141in. high, 13in. wide, 91in. deep.

NEW and in Original Packing complete with valves.

PRICE £5 10s. Od. Plus 10/- crg.



### AN/APN.I TRANSDUCER

This Unit consists of Magnet, and Coil which is attached to an aluminium diaphragm suspended freely and perforated to prevent air damping. Mounted on a Ceramic cover which sits over the diaphragm is a form of 2-Gang capacitor which has a swing from 10-50 pF.

The above unit is used as part of Wobbulator described on page 252 of the June "Wireless World." PRICE 7/6 p.p.

### AN/APN.I A.F. AMPLIFIER

An Audio Frequency Amplifier in a sub-chassis 5 × 3 × 3½in, R×C coupled, using TWO 12SH7 and ONE 12SJ7 valves; and can be used for Telephone Intercomm., Pre-Amplifiers, etc.

Price, post paid 15/-

MINIATURE I.F. STRIPS



Size 10\frac{3}{8} \times 12\frac{1}{8} \times 3\times 10. Frequency 9.72 Mc/s. 2 EF.92s and 1 EF.91 I.F. amps. EB.91. DET/AGC. EF.91 AGC. Amp. and EF.91. Limiter. Circuit sup-

Price 8/- less valves Post paid.

### MAINS POWER UNIT **TYPE 234**

(For use with Receiver R 1392)

Double Smoothed 200-250 v. 50c Input. 240 V. 100 mA. 6.3 at 6 amps. with Volt Meter reading input and output voltages. Size: 19in. × 10in. × 6 jin. Standard Rack Mounting. Price £4/10/0 each, plus 7/6 carriage.



### **TYPE 62A INDICATORS**

Ideal for conversion to oscilloscopes, T.V. units, etc. Containing V.C.R.97, 12 VR.91 (EF.50), 2 VR.54 (EB.34), 3 VR.92 (EA.50), 4 CV.118 (SP.61). Slow-motion dial, 13 Pots and scores of useful components. Size 8½ × 11½ × 18in. In wooden packing case, £3, carriage 7/6.



### RECEIVER TYPE R 1132

Frequency 100-126 Mc/s. 11-valve Superhet.



Valve line-up: R.F. Amplifier VR.65 (SP.61); Frequency changer VR.65 (SP.61); Local Oscillator VR.66 (P.61); Stab-ilizer VS.70 (7455).

3 × I.F. Amplifiers VR.53 (EF.39); B.F.O. VR.53 (EF.39); Detector VR.54 (EB.34); A.F. Amplifier VR.57 (EK.32); Output VR.67 (6J5).

Switchable A.G.C. and A.V.C. Variable B.F.O.

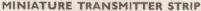
Circuit diagrams with units.

Easily converted to cover ground the cover with the

PRICE £3/7/6. Packing and carriage 15/-. 10/- returnable on Packing

### I.F. AMPLIFIER UNIT (as illustrated)

460 Kc/s with IT4 Brand New and Boxed. Fully Screened in plug-in Box. Size 2½in. × 1in. × 4½in. Price, with circuit, 10/- ea., plus 1/- p.p.



TYPE 81. Complete with valves CV.415 (TT15), CV.309 (QV04-7), 2-6AM6, 2-EL.91 and Crystal. Circuit supplied Free with unit. Price £4/10/-,





# **POWER UNIT Type 173**

12 or 24 volt D.C. Input 120V, 60 mA. Output. Containing Vibrator Transformer, 12 Volt Vibrator, two 120 Volt Selenium Rectifiers, Chokes and Condensers. Size 10 in. x 6in. × 3in. Price 12/6, post paid.

### R.F. UNITS

R.P.25 40-50 Mc/s. Switched Tuning. Valved. 9/6 each.

R.F.26 50-65 Mc/s. Variable Tuning. Valved (new and boxed) 25/- each.

Packing and postage 2/- each.



NOTE: Carriage prices quoted apply only to England and Wales.

NOTE: Orders and Enquiries to Dept. "W" Shop hours 9 a.m. to 6 p.m.—Thurs.: 9 a.m. to 1 p.m. PROOPS
BROS. LTD. OPEN ALL DAY SATURDAY. Telephone: LANgham U141
52 TOTTENHAM COURT ROAD, LONDON, W.1


# YNE RADIO

# 18. TOTTENHAM COURT ROAD, LONDON, W.1.

MUSeum 5929/0095. (50 yards only from Tottenham Court Road Tube!)

All post orders please to: -24-26, HAMPSTEAD RD., LONDON, N.W.1 EUSton 5533/4/5

TELETRON BAND III CONVERTOR! Still illustrated and fully described in previous issues of the "W.W." For use with most T.R.P. or Superhet Band I T.V. Receivers. Construction details only, with separate individually priced parts list 6d. post free. Kit complete as specified 425/6, plus 2f.-P. & P.
Mk. II Fringe area version kit complete 59/6, plus 2f.-P. and P. Power pack kit for either of above 25f.—
We carry comprehensive stocks of all Band III Convertors by leading manufacturers. Also aerials, cross-over boxes, sir-spaced low-loss co-axial cable at 10d. per yard. Let us have your enquiries. Any branded convertor supplied on H.P. terms 1 TELETRON BAND III CONVERTOR ! Still




### THE JASON F.M. TUNER

Based on the booklet by Data Publications Ltd., 2/- post free, including our individually priced Parts List. Highly sensitive, free from drift. Incorporates 4 valves 6AM6 and 2 specially graded G.E.C. Crystals. The kit supplied includes drilled chassis with tuning condenser, scale callbrated in mc/s., and attractive bronze stove-enamelled front plate aiready mounted (illustrated). Front plate size Sin. v6in., chassis 7in. x 4jin. x 1jin. Complete standard kit £6/15/- plus 2/6 P. & P. Fringe area kit £7/15/-, plus P. & P.



THE T.S.L. F.M. TUNER!

ether in kit form, or fully assembled, wired and tested. Our price for the ready-built unit which incorporates its own power supply, is £13/15/- only tax paid, plus 5/- P. & P. or H.P. terms. Magic eye tuning-indicator, just plug in, 19/- extra. Or the kit complete as specified £10/19/6 plus 3/6
P. & P. The booklet "F.M. TUNER CONSTRUCTION" (32 pages) with full technical data and point-to-point wiring diagrams, together with our separately priced parts list, is available at 2/6 post free. THE T.S.L. F.M. TUNER!



THE T.S.L. AM/FM CHASSIS I Exceptional value. Covers L.M. and S.W. plus F.M.! 8-valve push-pull output. Ferrite rod aerial. Yalve line-up: ECS5, ECH81, EF89, EABC80, ECC82, two 6BW6s plus 573. Large full-vision dial, size 143 × 6in. Chassis size, overall: 15 × 74 × 8in. high. Tax paid 26 guiness, plus 5f-packing and carriage. A supplementary extra is magic eye E&8:4, complete with escutcheon and fixing cable at 26/-. H.P. terms available. Demonstrations at 18 Tottenham Court Road I

THE DULCI F.M. TUNER. Incorporates own power supply, sultable for use with any amplifier. Valve line-up: ECCS5, two EFS9, EABCS0, 6 × 4, and EMS0 indicator! Overall size: 9 × 6 × 5 ½ h. high. Pre-Budget price £16/16/- plus 5/-. P.F. Illustrated leaflet available, also H.P. terms.

available, also H.P. terms.

SPECIAL OFFER ! ! Champion Model 835 FM/VHF Adaptor! Designed for the instant conversion of A.C. radiograms, table A.M. receivers and Hi-Fi audio amplifiers, to enable owners through their existing equipment to obtain the best results from the new F.M. transmission. Two connections only. One to the A.C. mains supply, the other to the pick-up sockets. Valve line-up: EFS5, two EFS0s, EBS1, and EZS0. In attractive red and cream bakelité cabitet. Diustrated leaflet available on request. Price whilst stocks last only £13/19/6 tax paid, plus 3/6 P. & P. H.P. terms available.

DENGO F.M. TUNER. This highly successful kit is still available at inclusive price of \$87/16 plus 2/6 P. & P. This kit includes all components and the five valves required for the extra I.F. Stage for fringe area reception. If required, "Denco "dial and drive assembly is available for the above at 9/- extra. Full constructional details 1/6 post

F.M. POWER PACK KIT. We can now supply complete kit for power pack suitable for the above F.M. tuners or any other similar type. Price for the complete kit is 37/6 only, or 52/6 for ready assembled unit. This pack is extremely small, incorporating valve rectifier type 6X4 and built on chassis size only 6×4×1½in. Optional extra for power pack. Buildin Octal Plug 2/3.

THE R.E.P. 1-VALVE RECEIVER. All dry battery operation, for use with headphones. The complete kit is available at 42/-, less batteries, plus 2/- P. & P., or full instructions at 9d, post free.

### COMPETITIVE!! BAND III. CONVERTORS!




THE FAMOUS UNIVERTER—COMPARE THE PRICE

Handsome wainut cabinet. Suitable all areas. Contains own power supply. Simply connect to aerial. Four-valve circuit. Complete with all instructions £6/19/6 plus 3/6 P. & P.

Type "M.L." for running from existing power supplies or separate power pack. Available with Series Heaters. Valve line-up: PCC84 and PCF-

80. Size:
4 × 2§ ×
4\lin. Fitted with
external
fine tuning
control for
Band 3 and
Band 1/3 change
over switch, Sep-Bize: over switch, Sep contrast

arate contrast control for Band 3. Power requirements: H.T. 150/250 v. at 30 mA., L.T. 15/16 v. 3 amp. (Series Heaters). Unit simply fitted inside cabinet. Complete with handsome escutcheon. Available for A.C. operation with parallel heaters, BCC84 and ECF80 as above. Price 24/12/6. P. & P. 2/6. Full instructions supplied with each unit. Please specify whether for London, or Birmingham, or Manchester.



### AM/FM RADIOGRAM CHASSIS! BARGAIN!

A special purchase of strictly limited quantity enables us to offer the following! For Medium, Long and F.M. Wavebands, plus gram position . . . Chassis size overall 13½in. long, 9in. high, 7½in. deep. Dial which is attractive red, green and gold lettering, on black background, measures 12h-x5in. horizontal. For A.C. mains, 200/250 v. Valve line-up EL84, EABC80, EF85, ECH81, ECC35, EZ80, plus EM80 Magto Eyell Limited quantity at bargain price of £18/19/6 only, plus 5/-. P. & P. H.P. terms.

### **DULCI AM/FM CHASSIS H4**

Illustrated leaflet available. L.M. and Short Waves plus F.M. This is a quality chassis 6 latest B.V.A. Mullard Valves, including magic eye. High Q. inductances throughout, also Ferrite rods. Price is £27/16/- cash—or H.P. terms.

### **DULCI AM FM TUNER**

Just released. Details available. Price £23/12/7 including tax, or H.P. terms.

### AM/FM KIT! FIRST AGAIN!



### SPECIAL PURCHASE : MANUFACTURER'S SURPLUS

SPECIAL PURCHASE: MANUFACTU
Owing to favourable purchase, we can offer strictly
limited quantity of these handsome chassis. AC/DC
200/250 v. for Medium and Long Waves, plus gram
position. Incorporates own frame aerial. Valve
line-up: U107, N108, DH107, VI07 and X109. Overlat
chassis size 12 x5½ x 7½in. high. Attractive bronze
dial with gold and cream lettering. Dial size 11; 44½in. Scale length 7½in. Logging scale provided.
Price £7(12)/6 Outy, tax paid, plus 3/6 P. & P. M.F.
terms. £4 deposit plus four monthly payments of 22/-



### THE R.C. GRAM REPLACEMENT CHASSIS

Still available. Our very popular Gram Chassis replacement kit. For long, medium and short waves, and provision for gram. Valves 6K8. 6K7, 6Q7, 6V6 and 6X5.



For A.C. Mains 200/250 v. Chassis size: 13in.×5in.×2jin. Dial size 10in.×4jin. 13½in.×5½in.×2½in. Dial size 10in.×4½in. Assembly is simplified by use of ready assembled coil pack. Illustrated booklet with full assembly instructions, with itemised price list, is 1/6 post free-or the kit complete to last nut and bolt at £8/8/- plus 2/6 P. & P.

### THE R.C.3/4 WATT AMPLIFIER KIT,

AMPLIFIER RIT.

Just released I Compare the advantages I Treble bass, AND middle controls I For crystal or magnetic pickup I A.O. Mains 290/250 v. Valve time-up. 6V60T. 8867. metal 6X5GT. Negative feedback. Built on stove enamelled steel chassis, measuring only Sin. × 4in. × 11in. Four engraved cream kuobs are included in the price of the complete kit with all necessary practical and theoretical diagrams, at 24/5/- only, plus 2/6 packing and post, or Instruction Book,

Boo. illusfully illus-trated, for 1/-. Post free! This ree! This amplifier can be supplied assembled, tested, and ready for use at £5/5/plus P. and P. Hearing



ACOS TYPE 7 Crystal Microphone Inserts. Brand new, 7/8 each, post free.

Our advantageous H.P. terms are available on any single item over £5. Let us have your enauiries.

Please add postage under £1, or Cash with order. C.O.D. charge extra-open 9 a.m to 6 p.m. Monday to Friday. Sorry but we close I p.m. on Saturday

THE "ECONOMY FOUR" T.R.F. KIT. A three-valve plus metal rectifier receiver. A.C. mains 200/250 v. Medium and Long waves. We can supply all required components right down to the last nut and boit. Valve line-up (6K7, 6J7 and 6v8. Chasis ready drilled—Cabinet size Izin. long by 6in. high by 5in. deep—Choice of Ivory or brown Bakelite, or wooden walnut finish cabinet. Complete instruction booklet with practical and theoretical diagrams. Each component brand new and tested prior to packing. Our price 25/10/c complete—Bemember this set le being demonstrated at our responsements. We proudly claim that our fully illustrated instruction booklet is the most comprehensive available for this type of receiver—Booklet available at 1/6 post free, allowed if kit is purchased later. Flus 2/6 packing and carriage for complete kit.

This is



THE "SUPERIOR" FOUR KIT. Our new four-valve receiver. A.C. mains, 290/250 v. M. and Long wares. As with our very successful "Economy Four" all required components as supplied. Valve line-up: 2 6807, 6 X50T and 6 V60T. Chassis ready drilled. Cabinet size, 10\$\frac{1}{2}\text{in}\$. \times \text{in}\$ wide. Maximum depth at base fin tapering to 3\$\frac{1}{2}\text{in}\$ at top. Slophing front. Very attractively finished in light wainut and peach. Each component brand new and tested prior to packing. Complete instruction booklet with practial and theoretical diagrams is provided. Booklet available at 1/6 post free. Our price for complete kit, £6/9/61 Please add 2/5 packing and carriage. If preferred, we can supply Cabinet Assembly only, comprising Cabinet and bracket wave-change switch, dist, pointer, drum pulleys, drive spindle, divive spring and knobs, at 55/-, plus 2/6 packing and carriage. Ns.—Our kits are even supplied with sufficient solder for the job. THE "SUPERIOR" FOUR KIT.

N.B. All our T.B.F. Kit circuits now include specially wound Deneo "Maxi-Q" coils on polystyrene formers, improved performancel! Price remains the same.

### SURPLUS BARGAINS

		METER	RS
F.S.D. 50 microamps 50 microamp 50 microamp 50 microamp 100 microamp 200 microamp 500 microamp	Size D.C. 2in. D.C. 5in. D.C. 4in. D.C. 3½in. D.C. 2½in. D.C. 2½in. D.C. 3½in. D.C. 3½in.	Type M.C. M.C. M.C. M.C. M.C. M.C. M.C. M.C	Fitting Price R.P. 50/- Reotangular 120/- Rectangular 110/- P. R. 95/- F. B. 45/- F. B. 65/- F. B. 65/- F. B. 18/6
1 mA. 1 mA.	D.C. 2in. D.C. 2in. D.C. 2in. D.C. 2in.	M.C. M.C. M.C.	F. B. 17/6 F. Sq. (1954 manufacture by Elliotti 25/- Desk Type 30/-
50 mA. 500 mA. .5 amp. 1 amp. 120-0-120 amp	D.C. 9in. D.C. 21in. B.F. 2in. B.F. 21in. D.C. 2in.	M.C. M.C. Thermo M.C. M.C. M.I.	F. Sq. 8/6 F. B. 10/6 F. Sq. 6/6 F. R. 10/- F. Sq. (shunt required) 15/-
150 amp. 1 amp. 3 amp. 20 amp. 25 amp. 30 amp.	A.C. 4jn. B.F. 2jin. B.F. 2in. D.C. 2jin. D.C. 2jin. D.C. 2jin.	Thermo Thermo M.1. M.I.	R.P. 45/- R.P. 7/6 F. Sq. 6/- R.P. (with shunt) 10/6 F.R. 6/6 F.R. 12/6
15 volt 15-0-15 volt 300 volt 300 volt	A.C. 2 in. D.C. 2 in. A.O. 2 in. A.C. 3 in.	M.L. M.C. M.C. M.I.	F.B. 10/- F.B. 17/6 F.B. 35/- F.B. 30/-

SPECIAL. U.S. 0-1 mA. 2 in. taken from equipment but perfect, 22/6 each. R.P. = Rouad Projection. M.O. = Moving Coll. Thermo-coupled. F. Sq. = Flush Square. P.E. = Flush Round. M.I. = Moving Iron.

METER RECTIFIERS, 1 mA. by G.E.C., at 6/6, also 5 mA. by G.E.C., at 6/6.

8-VOLT VIBRATOR PACK. Ex-W.D. 6-voit input, output 140 v. 30 ma. and rectified, incorporating Wearite 6 voit 4 pin vibrator type NSB6. 6½in. × 5in. × 2½in. Price 15/- plus 1/-. P. & P. New condition. Fully smoothed Unit size only METER SPECIAL. We have a limited quantity of aircraft electrical thermometers, Brand new, by Weston, 2ln. moving coll meter, flush square fitting. These meters have a luminous scale graduated 40-140 degrees centigrade, but the full scale deflection is approximately 150 micronups! Price 12/6 each only, plus 1/- P. & P.

COMMUNICATION RECEIVER PCR.2 3-wave band, 13-80, 190-570, 900-2,000 metra. Valve line-up 6V6, EBC33, X61 and 3-EF.39. Illuminated calibrated dial, 

LTD. Price £7/10/- only, plus p. and p. 10/-. With each set we supply full conversion details for A.C. mains. All required components for conversion available at 32/6 post paid. Limited quantity. We can now supply already converted ready for A.C. Mains at £9/19/6, plus carriage. H.P. available.



No. 38 TRANSMITTER/RECEIVER WALKIE-TALKIE. Range approx. 5 miles. Coverage 7.4-9 Mc/s. The set only complete with valves at 25/-, in very good candition.

HEAVY DUTY CONSTANT VOLTAGE
TRANSFORMER. Input: Variable from
110 to 250 volte. OUTFUT: 110 and 230 v.
at 1.2 kVA. Contained in grey metal
case with earrying handle. Overall
size: 10in. w. x 8tn. D. x 12in. H.
Weight 1 qtr. 19tb. Brand new!
£8/107- plus 7/6 carr. 4 p.

VIBRATOR PACK. Brand new, by Mallory 12 volt input, 150 v. 40 mA. output. Com-plets with synchronous vibrator, 17/6

COLL PACKS. Manufacturers' Surplus, Miniature size, only 2\flin.x2\flin.x1\flin. deep. Iron-oored. For L.M. and S.W. with gram, position. Switch has 2-inch spiedle. Absolutely brand new, complete with circuit. Price only 27/6, plus 1/6 P. & P. A snip!

We also have available "38" sets absolutely complete with function box, surial, headphones, midrophones, spars set of valves, with full operating instructions, absolutely brand new in original sealed packing cases, at 99/6 arch complete station, plus 57-carriage. Export enquires invited

THE R.C. RAMBLER ALL-DRY PORTABLE

KIT

Full assembly details with practical and theoretical diagrams can be supplied at 1/6 post free. This is a truly professional 4-valve superhet—all diagrams can be supplied at 1/6 post free. This is a truly professional 4-valve superhet—all dry—for medium and long waves. A cream plastic top panel, with dial engraved in red and green adds to the very imposing appearance of this model which is housed in an attractive cream and grey leatherette covered attacher-case type cabinet: measuring only 9in. x 7in. x 5in. Weight less batteries 4ib., with batteries 6ib. This set really has everything. Built-in frame aerial, high quality, extremely sensitive, and very adequate volume from the 5in. speaker. Valve line-up 3V4, 185, 185, 174. Also the required componets, exactly as specified, including cabinet, can be supplied from stock at the special inclusive price of £7!7!- plus 2/6 p. and p. (less batteries). Uses Ever-Ready 90 v. H.T. type B126 at 10/-. Also LT 1.5 v. A.D. 35 at 1/6.



RAMBLER MAINS UNIT! At last we are able to offer our special mains units kit for using our popular all-dry "Rambler" on A.O. Mains. Complete kit, which when assembled fits snugly into battery compartment, can be supplied at 47/f9, blus 1/6 packing and postage. Price includes all required components, and full assembly instructions. N.B.—This unit is completely self-contained in a metal box measuring 7in. × 21in. × 11in. and is ideally suitable for ANY all-dry battery portable requiring 90 v. H.T. and 1.5 L.T.

suitable for ANY all-dry battery portable requir

B.S.B. MONABCH. The very latest cream
3-speed misre Auto-changer. Complete with
turn-over crystal pick-up. Complete with
original manulacturer's cartons, fully
guaranteed. Price only 27/19/6, carriage
paid. Buy now! Quantity at this price
strictly limited.

JUST ARRIVED! Replacement pick-up
cartridge for B.S.B. Monarch, etc., type
BGP 37. Complete with apphire styll.
fatted in few seconds. Limited quantity
at 18/6 only! Tax paid, post free!
R0.54. Special Purchase! Latest type
S-speed, incorporating "T" type turnover
head. Cream finish. Original manufacturers
cartons. 29/19/6 only, plus 3/6 p. and p.
H.P. terms available.
GARRARD BC.110111 3-speed mixer

GARRARD BC.110111 3-speed mixer auto-changer unit with G.C.2 t/o crystal head. Cream and brown finish. Brand new in sealed manufacturer's cartons with fitting and operating instructions. 28/19/6 plus 5/. p. & P.

in sealed manufacturer's cartons witting and operating instructions. 28/13/6 plus 5/- p. & P. RECORD FLAYER CABINETS—to suit all types of single record and auto-changer units. Priced from 45/-. Send stamp for fully litustrated list.

R.F. UNITS. All new condition and complete. Case size 9/in. x 7/in. x 5/in. Type 28. 40-30 Mc/s. 10/f8. Switched Tuning. 21/6. ALL these units Post Free. EX-WD. CATHODE RAY TUBES. Guaranteed full picture. VCB97 at 40/-. VCB517C at 35/-. Also VCB139A—tideal for oscilloscope. Itselfields in the condition of the cut o above tubes.
MU-METAL SCREEN for VCR97. Price

MAINS TRANSFORMER BARGAINS, Lim-MAINS TRANSFORMER BARGAINS. Limited quantities. Manufacturers' Surplus. 350-0-300, 80 mA., 6.3 v. 3 a., 5 v. 2 a. East shrouded, drop-through, 14/6 only, plus 1/6 P. & P. 230 v. Input, 300-0-300 80 mA., 6.3 v., 3 a., 4 v. 2 a. Tropicalised drop-through stype. 9/6 only, plus 1/6 P. & P. Input 110/230 v. Auto load 230 v. 750 mA., 350-0-360 130 mA. Tapped flament winding 6 v. 3 a., 15 v. 3 a., 21.5 v. 6 a., also 5 v. 2 a. Tropicalised drop-through type. 21/p. plus 2/6 P. & P. 270-0-270, 100 mA. 6.3 v. 3 a., 5 v. 2 a., 200/250 v. Input universal mounting 16/6, plus 1/6 P. & P. MAINS TRANSFORMER SPECIAL Primary:

MAINS TRANSFORMER SPECIAL ! Primary:

P. & P.

MAINSTRANSFORMER SPECIAL I Primary:
10-9-200-226-2260 v. Secondary windings:
375-200-020-375 v. as 280 mA. Double
wound 230 v. at 6 amp. 6.3 v. at 3 amp.
6.3 v. at 3 amp. 8 v. at 0.25 amp. Unshrouded, fully impregnated drop thro' type.
500-plus 16 p.p.
RECEIVER TYPE 25/73. (The receiver
section of TB1196). Supplied complete
with full data for conversion to 3-wavesuperhet receiver. Unit is complete with
6 waives 9-EF39, 9-EF36, FK32 and EBC33,
also standard 1.F.T.'s 448 Ke/s. Price 27/6
plus 2/6 P. & P.
TR1198 TRANSMITTER PORTION. We
can also supply the transmitter portion of
the above receiver incorporating valves,
EL32, EF50. CV501. Type 600 relay
transformer, coils. switches, etc. Limited
quantity at 12/6 only, plus 2/6 P. & P.
HEADPENONES. Low resistance. Rrand
new Ex-W.D. type GLR. 7/6 per pair, plus
1/6 p. & p. High resistance. 4000 ohms,
brand new lightweight 15/- per pair, plus

VALVES

We have perhaps the most up-to-date valve stocks in the trade. A stamp will bring complete list but the following is a selection, only of brand new imported valve types, fully guaranteed. Purchase tax paid.

EABC80	10/-	DAF96	10/6	PL83	11/6
EAF42	10/-	DF96	10/6	PYBO	10/6
EB4I	7/6	DK92	10/6	PY81	10/-
EB91	7/6	DK96	10/6	PY82	9/6
EBC41	10/-	DL96	10/8	PY83	11/6
EBP80	11/6	or 39/6		UBC41	
ECC81	9/-	of four	her pes	UCH4	
BCC82	9/-	DM70	9/-	UF41	10/6
ECC83	9/-	EL41			
ECC84			10/6	UL41	10/6
	15/-	EL84	11/6	UY41	9/-
ECC85	10/-	EM80	9/-	6QA5	8/6
ECF82	15/-	EY51	12/-	6AT6	8/-
ECH42	11/6	EY86	14/6	6 <b>AU6</b>	9/6
ECH81	11/6	EZ40	8/6	6BA6	8/6
ECL80	11/6	RZ30	8/6	6RE6	9/-
EF41	10/6	PCP80	12/6	6BW6	8/6
BF80	10/6	PCP82	12/6	6X4	7/6
EF85	10/6	PCC84	12/6	35 W4	7/6
EP86	12/6	PL81	13/6	50B5	10/-
E P89	10/-	PL89	10/6	59C5	10/-

In addition we naturally have all asual surplus types available such as 6V6GT, etc. All in our valve price list!

BRAND NEW C.R. TUBES.—By leading manufacturer, 12in. equivalent to MW 31/74 £11/19/6. MW36/24. Tinted. Latest type 18in. rectangular 6.3 v. heater. 12-14 Kv. in original sealed cartons. Limited quantity only at £12 19 6. Dittol7in.type17ASF4. Price £18/19/6. All H.P. available. Plus 15/- packing, carriage and insurance.

TRANSISTORS! MULLARD TYPE 0.071.
Available ex stock at new list price of 24/- each, post free.



Another Cabinet Bargain! Special purchase of wainut trolley-type cabinets originally intended for use in projection T.V. Easily recognised as being of leading High Quality manufacturer's stock, heavy dark solid wainut. Can be easily adapted to house tape recorder, amplifier, radigram, etc., etc., Measurements external 24th. x. 16th. x. 29in. The whole is mounted on castors. Unrepeateble bargain at £5/19/6, plus 10/- packing and carriage. We have a large selection of all type cabinets. A stamp will bring list.

YNE RADIO LTD

STOP PRESS !! JUST ARRIVED !! Special "Quality" 7-valve Radiogram Chancis (Fost) Pull Output)
3-mayahanda: Valve line-up X79, W77, 2/DH77, 2/M76, UTc. \$11/19/6 enly. Flus 8/- p. a p. Further
4stalls on application.

18, Tottenham Court Road, London, W.I.

# Manufacturer-to-Consumer policy saves you at least one-third cost.

Our Chief Engineer, who is operating a Technical Guidance Service, is available daily, including Saturdays, from 10 a.m. to 6 p.m., or will deal with enquiries by return of post. Our new illustrated Catalogue and Supplement will be a great boon to those desiring high quality equipment for modest expenditure. Send two 24d. stamps for your copy now. It may well save you pounds. All our equipment is on demonstration at our showroom in conjunction with a variety of pick-ups, speakers, etc. If you can possibly call we shall be pleased to see and help you.

The New No. 1 "SYMPHONY" AMPLIFIER MARK III is a 3-channel 5-watt Gram/Radio Amplifier with astonishingly flexible tone control. You can lift the treble, the bass, or—and here is the unique feature— the middle frequencies to suit your own ear characteristics and the record or radio programme being heard. It is thus possible to arrange the frequency-response of the amplifier to a curve equal and opospite to the resultant curve of the other items in the chain so that what finally registers in the brain is as per original. This ffexibility of control is even more important than the nominal linear control is even more important than the nominal linear response of the amplifier, as the pickup speaker, etc., are not linear. Independent Scratch-Cut is also fitted and special negative feedback circuit employed. The Amplifier can accommodate a wide variety of records from old 78s to new L.P.s, and there is full provision for Radio Tuner, Tape take-off and Playback. It is available to match 2/3 or 15 ohms speakers. Price 12 gns. (carrlage 5/-). Fitted in portable Steel Cabinet, 2 gns. extra.

The New No. 2 "SYMPHONY" AMPLIFIER MARK III, as No. 1 but with 10-watt Push-pull triode output and triodes throughout. Woden mains and output ransformers and choke. Output tapped 3, 7.5 and 15 ohms. Full provision for Tuner and Tape. Competes with the most expensive amplifiers on the market yet costs only 16 gns. (carriage 5/-). Fitted in portable Steel Cabinet 2 gns. extra.

"SYMPHONY" AMPLIFIERS WITH REMOTE CONTROL. Both the above model Amplifiers are available with all controls on a separate Control Panel with up to 4ft. flexible cable which simply plugs into the amplifier. Enables the Amplifier proper to be sat in the bottom of a cabinet whilst the controls are mounted conveniently higher up. Extra cost 2 gns.

No. I "SYMPHONY" FM TUNER. High grade instrument with extremely silent background £15/8/-. Power Pack, £3/7/6.
No. 2 "SYMPHONY" AM/FM TUNER.

Combining all the specifications of the Long, Medium and Short wave Superhet AM Tuner and our No. 1 FM Tuner. Separate Coil Assemblies and I.F.s Fully self-powered

Separate Coil Assemblies and I.F.s Fully self-powered on one chassis. 26 gns.

N.R.S. EMPRESS FM/VHF TUNER/ADAPTOR.

Fine little job, will plug into any radio and add F.M. Edillow. Magic eye assembly £l extra if required. Ditto mounted in beautiful dark walnut cabinet complete with magic eye 16½ gns. Carriage 7/6.

"SYMPHONY" AM/FM RADIOGRAM CHASSIS.

"SYMPHONY" AM/FM RADIOGRAM CHASSIS.

Very high grade radiogram chassis combining Long, Medium and Short and V.H.F. bands, Large engraved dial. Push/pull output for high quality. Complete with 10in. Goodmans speaker 26 gns. Carriage and packing 7/6.

Gram. Units on request

COLLARO 2010, less pickup, £14/15/-, with Studio pickup and transcription cartridge £19/10/-.

LENCO GL50, 4-speed continuously variable from above 78 r.p.m. to below 16 r.p.m. Special Autostop. Price with Studio "O" or "P" head or Goldring variable reluctance head, £21/17/10.

LENCO GL55, as above but without pickup and autostop but fitted with Special Device for Groove Location and knob which completely disengages drive-wheel. Suitable for use with any pickup, especially transcription types and B.J. Arm. Price £17/10/4. Immediate delivery guaranteed. guaranteed,

NORTHERN RADIO SERVICES

II KINGS COLLEGE ROAD, ADELAIDE ROAD, LONDON, N.W.3. Phone: PRImrose 3314 Phone: PRimrose 3314 Tubes: Swiss Cottage and Chalk Farm. Buses: 2, 13, 31, 113 and 187 LENCO GL56, as GL55 but with Studio or Goldring 500 pickup, £23/7/-.

"SYMPHONY" RJ EN. CLOSURE. in polished walnut 24in x Ilin. x 10in., £9. Super 8CSAL Speaker to suit, 7 gns. Real hi-fi in small space.

" SYMPHONY " BASS
REFLEX CABINET KITS.
30in. high, consist of fully-cut
\$\frac{1}{2}in. thick, heavy, inert, nonresonant, patent acoustic board,
deflector plate, felt, all screws,
etc., and full instructions. 8in. etc., and full instructions. 8in. speaker model, 85/-. 10in. speaker model, 97/6. 12in. speaker model, £5/7/6. Carriage 7/6. Ready built, 15/-extra. As above but fully finished in figured walnut veneer with

figured walnut veneer with beautiful moulding and speaker grille, 10in., £11, 12in., £11/10/-. Other veneers to order.

CONSOLE AMPLIFIER CABINETS, 33in. high, liftup lid with piano hinge, take Tape Deck, Gram Unit or Autochanger, Amplifier, Pre-Amplifier, and Radio Feeder Unit, finished medium walnut veneer. De luxe version, price 12 gns. Oak or mahogany veneers and special finishes to order. Carriage according to area. We will quote by return.

LATEST TAPE RECORDERS AND DECKS now available on special credit sale terms. Details on request.



THE MODEL CR50 BRIDGE measures from 10pFd to 100mFd and from I ohm to 10 megohms in fourteen ranges, having a fourteen ranges, having a total scale length of over 120 inches. Indication of balance is given by a magic eye fed from a high gain amplifier valve. A leakage test is incorporated for condensers. The internal standards are Constantan 19% resistors. Specially 1% resistors. Specially designed for bench use with case and panel of steel finished black crackle. Complete with all valves and instructions ready for mmediate operation from Immediate operation from 200/250 volt A.C. mains. Fully guaranteed and priced at only £7/18/- plus 4/6 carriage and packing. Hire Purchase £4/6/3 deposit and five monthly payments of 17/3.

SG50 SIGNAL GENERATOR covers 100 kc/s to 80 mc/s in six continuous ranges on fundamentals (NOT harmonics) either modulated 400 cps or CW. Uses EF91, 6C4 and RMI with double wound mains transformer. The scale is directly calibrated on all ranges with scale length over 60 inches. In de luxe olive green metal case with carrying handle and engraved matching scale of perspex. The cost today is only £8/10/- plus 6/- carriage and packing. Hire Purchase £4/13/-deposit and 5 monthly payments of 18/7.

VV50 VALVE VOLTMETER measures up to 250 volts A.C., R.F. or A.F. with input impedance of 11 Megohms. For mains operation. Price £7/19/6 plus 4/6 carr./packing or £4/6/3 deposit and five monthly payments of 17/3. Further details sent by return on receipt of stamped and self addressed envelope. Trade enquiries welcomed—supplied direct.

NOTE NEW ADDRESS - Now at:-

### GRAYSHAW INSTRUMENTS

126 SANDGATE HIGH STREET, FOLKESTONE, KENT.

# CHAS. H. YOUNG, LTD.-

GLASS INSULATORS 1/6 ea., small ditto, 4½d. ea. or 4/-

CONDENSERS, T.C.C. type III, 8 mfd. 1,000 v. List over £3. Only 10/6. Post 1/9. 8 mfd. 750 v. 5/6 ea. Post 1/6.

SHADED POLE MOTORS Heavy duty type totally enclosed

made for professional tape deck, 35/- ea. Post 2/6.

MINIATURE ROTARY TRANSFORMERS. 12 v.
input, output 360 v. 30 mA. Cont. or 310 v. 70 mA. Intermittent,
21/- ea., or 40/- pr. Post 1/6.

AMERICAN 807 VALVES, new boxed 7/6 ea./ v. 1/0 c. 0.6

CERAMIC PIN VALVEHOLDERS, for 807's, 1/- ea., or 6 for 5/-. 4 free with order for 4 807's

MINIATURE I.F. TRANSFORMERS, Litz wound 450/4/0 Kc/s. Slug tuned. 7/6 per pr. Postage 9d.
CRYSTAL HAND MICROPHONES with polished grille

and handle, four foot of screened lead. Only 21/- post free. WORTH DOUBLE.

POWER UNITS IN BLACK METAL CASE. 200/260 v. input, 200/250 v. 60/80 mA. output, fully smoothed and filtered, also gives 31 v. 3 a. D.C. and 6.3 v. 3 a. A.C., fitted with 6X5 rectifier, only 50/- ea. Carr. paid.

ONLY 30/- ea. Carr. paid.

COPPER AERIAL WIRE, 14 g. H/D, 140 ft. 17/-; 70 ft. 8/6. P. & P. 2/-. Stranded 7/25 140 ft. 10/-; 70ft. 5/-. P. & P. 2/-.

CERAMIC FORMERS, 2½ × 1½, ideal for V.F.O. or turrets, 1/9

RACK MOUNTING PANELS, all 19in. long, 5½in., 7in.,

83in. or103in., 5/9, 6/6, 7/6, 9/- respectively. Post 2/-.
ABSORPTION WAVEMETERS, 3 to 35 mc. in 3 switched

bands, complete with indicator bulb, 15/- ea., post 1/-. TRANSMITTER TUNING CONDS., by Johnson U.S.A.,

500pf. 1,550 v. rating, ceramic insulation, 15/- ea. Post free. TRANSMITTING VALVES. 813, 65/-: 866A. 813, 65/-; 866A, 15/-; 829B,

50/-; TZ40, 35/-; RK25, 30/-; 100TH, 50/-. HRO COILS. 50/100 kc., 20/-; 100/200 kc., 25/-.

AIR SPACED COAX. 150 ohm. very low loss; list 3/11 ft. 20 yd. coils only £1. Post free. NO C.O.D. UNDER EL

All Mail Orders to Dept. 'W' Please print your name and address CHAS. H. YOUNG LTD., 102 HOLLOWAY HEAD, B'HAM I Phone: MIDLAND 3254

> All callers to 110 DALE END, BIRMINGHAM 4 Phone: CENTRAL 1635



TRADE ENQUIRIES

### FOR ALL RADIO BARGAINS

WE PURCHASE ALL TYPES OF RECEIVERS AND TEST GEAR

AMERICAN OSCILLOSCOPE BC. 1060a. Manufactured by Caroled Co. U.S.A. and supplied brand new and boxed. Standard controls. Uses 3GP1A CRT. Operation from 105-125 volts, 50-1600 cycles. Supplied complete with test probe and circuit, £32 each.

TRANSFORMER BARGAIN. Admiralty pattern. Primary 230 volt 50 cycle. Two separate secondary windings each 14 volt centre-tapped 12 amps. This will give either 7, 14, 21 or 28 volts 12 amps, Brand new and boxed, 42/6 each.

BUZZERS. Brand new and boxed. Operate from 3/6 volt D.C. 2/6 each.

AINS
.C 59/6
7/6
F.FI.FI.C. 23/-
nd boxed.
6/9 9/6 6/9 5/- 5/- 10/6 1. 25/- F.M.M.C. 25/- j. 22/6

HEADPHONE ADAPTORS. High to low impedance matching, American type with jack plug, 1/3 each,

COPPER AERIAL WIRE. Brand new reels of bare copper wire, approx. 300ft. Only 3/6 reel.

TRANSISTOR TRANSFORMERS. Inter stage or output, 2/6 each.

RADAR TRANSMITTER APQ-9. Supplied brand new. Complete with 931A photo multiplier cell and resistance network. Other valves used are 2 6AC7, 1 6AG7, 2 807 and 2 8012. Other features are, Lecher lines, cooled by blower motor, and mechanical counter in anode and grid circuit. Price only 79/6 each.

TRANSFORMER SNIP. Parmeko type. Input 230 volt 50 cycle. Output 195 volts. 85 mA. tapped 130 volts. 6.3 volt 5 amp. and 6.3 volt 0.3 amp. Brand new only 14/6 each.

JACK PLUG LEADS. Brand new 6ft. screened leads fitted with two standard P.O. jack plugs. Only 3/- each.

FIELD TELEPHONES. Type Don Mk. 5. Buzzer calling. These are ideal for inter office, house communication, etc., Supplied complete with handset, buzzer, bell, etc. and two 1.5 v. cells ready to operate. Price 39/6 each.

YAXLEY METER SWITCHES. Single pole 12 position, 8 banks. Brand new 7/6 each.

POST OFFICE RACKS. Standard type, 19in. "U" channel, 5ft. high, 59/6 each.

ROTARY CONVERTORS. Input 24 volt D.C. Output 230 volts 50 cycle A.C. 100 watts. Supplied brand new, 92/6 each.

CHOKE BARGAINS	
G.B. 20 henrys 175 ma	10/6
Parmeko 8 henry 250 ma,	10/6
Parmeko 9 henry 100 ma	7/6
Parmeko C core 4 h. 22.5 ma	4/6
Parmeko swinging choke 3.6-4.2	
henry 250 ma. 20 h. no d.c	10/6
Collins 8 henry 100 ma	8/6

COSSOR DOUBLE BEAM OSCILLOSCOPES. Type 339. These laboratory instruments are offered in perfect condition, fully reconditioned and tested. Operation 200/250 volt A.C. Main features are: Frequency 10 cps.-22 mc/s. 10 time base positions, sweep 6 cps.-250,000 cps, Y1Y2 sensitivity 3.6 volts D.C., 1.1 volt RMS. X sensitivity 2.25 volt D.C., 0.8 volt RMS. Size of tube 4½in. PRICE ONLY £21 each.

ADMIRALTY POWER UNIT 234. Input 200/250 volc A.C. 50 cycles, Output 240 volt 120 ma. and 6.3 volt 6 amps. Double choke and paper condenser smoothed. Fitted with 2½in. moving iron meter reading input A.C. volts and D.C. output volts. Mounted in grey metal case for 19in. rack mounting. Supplied in perfect condition, 69/6 each.

AMERICAN PANORAMIC ADAPTORS. Brand new and boxed. For visual indication of signals within a bandwidth of 200 kc/s. For use with receivers having an I.F. frequency between 455 and 475 kc/s. Operates from 110/230 volt A.C. 50/60 cycles. Price £30 each.

TRANSFORMER SNIP. Admiralty pattern. 230 volt 50 cycle Input. Three separate secondary windings each 10 volt centre-tapped 5 amps. This will give either 5, 10, 15, 20, 25 or 30 volts 5 amps. Supplied brand new, ONLY 29/6 each.

### DEAF AID UNITS



Made by famous manufacturer. Complete less only outside bakelite case. Features include, battery space on chassis, tone and volume controls, output transformer matched to 30 ohms, extra sensitive crystal microphone, uses three sub-miniature valves. ONLY 19/6 each. Earpieces to match, 3/6 each. Leads, 1/-. Batteries, (22½ v. and 1.5 v.) 2/9 pr.

Deaf aid spares. CK605 valves, 2/6 each. I meg. pots w/switch, I/- each.

SPECIAL OFFER OF GRAM MOTORS. Garrard 200/250 volt A.C. gram motors complete with turntables. Speed adjustable by a governor from 0-45 r.p.m. Can be used for latest type records 16, 33 or 45 r.p.m. A real snip at only 22/6 each.

# 

AMERICAN EXTENSION SPEAKERS. Brand new and boxed R.C.A. 8in. speakers housed in an attractive black crackle case. 3 ohm coil. Ideal for all applications Only 39'6 each.

50 MICROAMP METERS. A grand offer of brand new test sets containing a flush mounting 50 microamp meter, 2½ in. scale, housed in grey instrument case with chromium plated handle. Price 59/6 each.

THERMAL DELAY RELAYS. Belling-Lee type, operation 12/24 v. D.C. Brand new, 3/6 each.

SUB-STANDARD VOLTMETERS. Six ranges, 0-7.5, 15, 30, 60, 150 and 300 volts D.C. 6in. mirror scale calibrated 0-150 volts, with knife edged pointer. Each instrument calibrated to an accuracy of 0.3% Supplied in perfect condition in polished wood case, size  $7_8^2 \times 7_6^2 \times 4$  in. Price £4/19/6 each.

HOURS OF BUSINESS:—9 a.m.—6 p.m.
Thursday I p.m. Open all day Saturday.
PLEASE PRINT NAME AND ADDRESS CLEARLY,
ALSO INCLUDE POSTAGE OR CARRIAGE ON
ALL ITEMS.



### CRYSTAL MICROPHONE INSERTS

Ideal for tape recorders, amplifiers, etc., extra sensitive. Supplied in good condition and tested, only 4/6 each. Size only 3/4 in. square.

EDDYSTONE 12 VOLT POWER UNITS. Input 12 volt D.C. Output 180 volts 65 ma. Housed in grey metal case complete with all smoothing, 19/6 each.

SUB-STANDARD MILLIAMETERS. Basic movement I ma. Seven ranges 0-1, 5, 20, 50, 100, 200 and 500 ma. 6in. mirror scale calibrated 0-100 ma. Calibrated to an accuracy of 0.1%. Supplied brand new in polished wood case size 7½ x 7½ x 6in. and complete with leather carrying case. Price £12/10/- each.

MODULATION TRANSFORMERS.
Collins type. Push-pull 807-807. 20 watts audio. Brand new 12/6 each. Bendix type for TA-12, 15/- each.

AR88. Brand new 8 bank 6 position screened ceramic wavechange switch assemblies. A must have spare for this receiver. Only 17/6 each. Few brand new drive assemblies left, 10/6 each.

AMERICAN INSTRUMENT POTS. Brand new and boxed. 10,000 ohms, 5\(\frac{1}{2}\)in. Built in correction plate, ideal for bridge, 22/6 each. Colvern type, 3\(\frac{1}{2}\)in. dia. 100,000 or 50,000 ohms, brand new and boxed, 10/6 each.

MARCONI CRYSTAL CALIBRATORS. Frequency coverage 170-240 mc/s. Directly calibrated, accuracy .001%. Supplied brand new and boxed in original transit cases, complete with 5 mc/s. crystal and spare set of 5 valves. Price 65/9/6 each.

MINIATURE H.T. TRANSFORMER. Input 220/240 volt. Output 200 volts 25 ma, and 6.3 volts 1 amp., 10/6 each. Miniature metal rectifier to match, 7/6 each.

BENDIX COMMAND TRANS-MITTERS. Complete with all Valves and Crystal, Type I. Coverage 4-5.3 Mc/s. 22/6 each, brand new and boxed. 29/6 each, Type 2. Coverage 2.1-3 Mc/s. (2.5 meg Xtal). 29/6 each.

HEAVY DUTY TRANSFORMER. Input 230 volt 50 cycles. Output 17.5 volts 35 amps. Brand new and boxed, 72/6 each.

MX-182/PPN-2 BEACON TRANS-MITTER RECEIVERS. Brand new and boxed. Frequency coverage 214-239 Mc/s. Supplied complete with 9 midget Valves. Collapsible Aerial, Headset, and Connector Leads. Self-contained 2 volt Vibrator Power Pack. Price 72/6 each with instruction book.

AMERICAN POWER RHEOSTATS. Supplied brand new and boxed and complete with pointer knobs. 8 ohm 3.3 amp., 8/6; 8 ohm 2.5 amp., 7/6; 90 ohm 0.74 amp., 7/6; 200 ohm 0.35 amp., 5/6.

SOBELL T.V. PATTERN GENERA-TORS. 15 valves, 200/250 volt operation. Models for all channels, £7/19/6 each. MULLARD C.R. BRIDGES. I ohm-10 meg. 10 pf.-10 mfd. 110/230 volt operation, good condition, £5/19/6 each. GARRARD 3 SPEED AUTO CHAN-GERS. Brand new and boxed, fully guaranteed, £8/10/- each.

# ee-Radio

AIRCRAFT RADIO RECEIVER (BY R.C.A.). Freq. 195 kc/s. to 9050 kc/s. (33-1500 metres) continuous. For 28 v. D.C. input with built-in dynamotor. This 6 valve receiver with 2 R.F. stages and 2 I.F. stages with B.F.O. and C.W. is in our opinion one of the finest sets so far released by the Air Ministry. For the very modest price of £10/10/-, carr. paid. In good working order.

S.27 HALLICRAFTER. Freq. range: 27-143 Mc/s. A.M./F.M. The only receiver that needs no further description; in good condition, for the very low price of £35, carr, and packing 20/-

P.C.R.3 RECEIVERS. 13-41, 41-120, 200-550 metres. Brand new condition, boxed; fully tested before despatch. £7/10/-, carr. 7/6. R.1155A RECEIVERS. Still available as previously advertised, in good working order, £8/10/-, carr. 10/-.

R.109 RECEIVERS, 1.8 to 3.9 meg., and 3.9 to 8.5 meg. In good working order, £4/7/6, carr. 10/-.

R.1132A RECEIVER. In good condition, £3/17/6, carr. 7/6.

COLLINS RADIO RECEIVERS TYPE 46159A. Freq. range: 1500-12,000 kc/s. Input 12 v. or 220 v. D.C. Less crystal and power pack. This unit is part of TCS-12-TRANS, receiver equipment. In clean and good condition. Limited quantity. £15, carr. 7/6. R.C.A. BRAND NEW. 15in. 15 ohms. 30 watt P.M. speakers. £9/19/6, carr. 12/6.

C.M.G. 25 PHOTO CELLS (OSRAM). Brand new, 15/-, p.p. 1/-, 50 WATT EX-GOVT. AMPLIFIER with 4-KT66's in paralleled push-pull. Standard 200-250 v. A.C. input. Output imped, 600 ohms. Line. High imp. gram. and mike, input. Bass boost control fitted. Quality amplifier housed in strong metal case, ready for use. Terrific performance, £25, carr. extra.

BC.454. 3-6 Mc/s. Clean and boxed, £1/10/-, p.p. 3/-, BC.455. 6-9 Mc/s. (Command set.) Clean and boxed, £1/7/6, p.p. 3/-.

PHOTO-ELECTRIC MULTIPLIER CELLS Type 931A. £2/10/-, p.p. 1/-. Also 931A, complete on chassis with multiplier network and 2-832 valveholders, etc., £3/10/-, p.p. 2/-.

WAVEMETER CLASS D. Freq. band, 1,900 kc/s. to 8,000 kc/s. (158-37.5 metres) in two ranges, 1,900 kc/s.-4,000 kc/s. Also 4,000 kc/s.-9,000 kc/s., in perfect working order. Supply 6 v. D.C. input. 48/5/-, carr. paid.

E.H.T. TRANSFORMERS: 4.5 kv. at 10 m/a. Pri. 230 v. BARGAIN PRICE 32/6, post 3/-

METERS 33" ROUND FLUSH MOUNTING. B 0-300 v. A.C. 30/-, p.p. 1/6; 0.200 v. A.C. 25/-, p.p. 1/6. BRAND NEW.

MAGNETIC MARCHING COMPASS MK, I. Pocket size, 21in. x Black bakelite case, mirrored lid. 14/6, p.p. 9d.

3A5 VALVES, brand new, (DCC.90), 12/6, p.p. 9d.

CONDENSERS. 2 mfd. 7.5 kv. wkg. at 15 kv. Test (Dubilier). Brand new in orginal crate, £2/10/-, carr. 5/-.

VARIABLE VOLTAGE REGULATOR TRANSFORMERS. Input 230 v. A.C. at 21 amps. Output 57.5 volts in 16 equal steps to 230 v. at 21 amps. Ex-Govt., in perfect condition. £12/10/-,

DON "8" TWIN TELEPHONE CABLE, on 1 mile and 4 mile drums. 45 per mile, 25/- per 4 mile, carr. extra.

VALVE TESTER (by Radio City Products, U.S.A.). Model 314. Brand new, unused with instruction manual. 110–220 v. A.C. 50 c/s. Will test most American valves from 1.1 v. to 200 v. £10,

ROTARY CONVERTERS, Ex-Govt. 12 v. D.C. input 230 v. A.C. Output 50 cycles at 125 watts. Complete in carrying case, with voltage control, sliding resistance, mains switch and 0-300 v. A.C. flush meter. In perfect working order, £8/10/-, carr, extra.

RACKS. STANDARD G.P.O. For 19in. panels. Steel channel sides, correctly drilled, heavy angle base. Height 6ft. £3/10/-, carr. extra. APG9 RADAR JAMMING TRANSMITTER. Containing 93la photo-cell, complete with resistance network; 2-6AC7's, 1-6AG7, 2-807's, 2-8012 valves in push-pull. For use in centimetric bands. £4|19|6, carr. 10|-. Containing 931a

DINGHY S.O.S. TRANSMITTER BC.778E. Complete, 39/6,

BEACON TRANSMITTER RECEIVER RT.37-PPN2. Complete with aerial mast, H-S.30A headset. 9-1.4 v. B7G Min. valves, (5-3A5's, 3-1S5's, 1-1R5), also 2-2 v. 7 pin Syn. vibrators. Complete in heavy duty haversack, new and unused. £5/10/-, carr. 7/6.

BENDIX DYNAMOTORS. 28 v. D.C. Input 230 v. D.C., output at 100 m/a. New and box, 24/6.

CARRIAGE APPLIES TO ENGLAND ONLY

QUOTATIONS TO THE TRADE FOR BULK SUPPLIES. ALSO ACTUAL ENQUIRIES WELCOMED, MANY OTHER LINES IN STOCK

15, LITTLE NEWPORT ST., LONDON, W.C.2.

(ADJOINING LEICESTER SQUARE TUBE STATION)

\_GERrard 6794/1453\_

BROWN'S M/C HEADPHONES with ear pads and 6ft. cord 18/6.

BROWN'S M/C HEADPHONES with ear pads and 6ft. cord 18/6. VALVES. Please send for lists.
RHEOSTATS. 12 v. 1 a., 2/6. 12 v. 5 a., 10/6.
NEW FREQUENCY CRYSTALS. 10/6 each. Lists sent on request.
MAINS TRANSFORMERS. Input 200/2/40 v. Output 3S0-0-350
or 250-0-250 volts 80 mA. and 4 and 6.3 v. 4 a. and 4 and 5 v. 2 a. Price
22/6. Input 200/2/40 v. Output tapped 3, 4, 5, 6, 8, 9, 10, 12, 15, 18,
20, 24, 30 volts, 2 amp., 22/-, Output 17-11-S volts 5 amp., 22/9. Output 17-11-S volts 5 amp., 22/9. Output 17-11-S volts 5 amp., 24/9. Output 17-13 volts 5 amp., 24/9. Output 18-24/9. Outpu

varying time constants. Please send us your requirements or prob-

FISHING ROD AERIALS. Set of 3 9/- or set of 2 6/-. Plus 1/6 rail

FISHING ROD AERIALS. Set of 3 9/- or set of 2 6/-. Plus 1/6 rail charge.

NIFE BATTERIES 1.2 v. 2.5 A 2½ x ½ x 3in., 6/-.

CHROME-VANADIUM HIGH SPZEDSTEEL TWIST DRILLS.

Set of 9, 1/16 to ½, 3/9. Set 7 full size 6/-, 13 10/- in wallets.

MINIATURE RELAYS. 10 amp. Silver Contacts, 12 or 6 v. D.C.

Types S M. 7/6. S.M. or B, or 5 C.O., 3/6. Post paid,

AMERICAN IFF-TX/RX UNITS. New condition, containing
66SH7, 37193, 26H6 Valves. Tunes approx. 160 Mc/s. Toclear, 33/-.

UNISELECTOR SWITCHES. 50 volt D.C. 50 point, 3 level,
26/-, 12 volt D.C. 50 Point 2 level 21/6.

P.O. VEDDER COUNTERS 24-50 volt D.C. 0-9999, 15/6.

GRAM, PICK-UPS. Lightweight white plastic. Balanced armature.

New and boxed 32/6.

ROTARY TRANSFORMERS, input 12 or 6 v, output 250 v. 80/90

mA, 43/-: 12 v Vibrator Packs prices on request.

Ex-W.D. NEW MORSE KEYS 4 6.

Ex-W.D. LR PHONES, NEW WITH LEAD 10/-.

HI-Q.I.F. TRANSFORMERS ½ x ½ x 2½ 8 6 pr.

WAVEMETER A.M. TYPE W/1432. Calibrated Frequency Range.
160 to 260 Mcs. Contains 0-1 mA. meter 2½°. VQ92 Diode and 655 valve, etc. 63/10/-. Also other types—See list.

CHROME EXTENSION CAR AERIALS, 1 ft. to 4 ft. 13/6.

All Carriage Poid in the U.K. from Dept. W.W.

All Carriage Paid in the U.K. from Dept. W.W. Lists gladly sent on request.

THE RADIO AND ELECTRICAL MART 309, HARROW ROAD, WEMBLEY, MIDDLESEX, nr. THE TRIANGLE Phone: WEMBLEY 6655

# CABINETS

MANY & VARIED DESIGNS IN BUREAU, PIANO, CONSOLE & TABLE MODELS

The Contemporary Cabinet MK III/W

Styled in a pleasing burnished full grained walnut veneer (as illus.). It is of an ultra modern appearance and is well suited to the modern trend of furniture design. Size of uncut deckboard 12½in. x 25in., overall height with lid closed 28in.





Send also for our detailed wholesale list for cabinets, wire chassis FM/AM. Complete T.Vs. Radio Aerials, convertors & sundry Electrical components. E.C. shavers, etc.

Trade only supplied V.E.S. WHOLESALE SERVICES Ltd.

Dept. (W.W.), 11, Gunnersbury Lane. Acton, W.3

# A.C. SOLENOID TYPE SAM/T



Increased Performance Continuous 14 ozs. at 3" Instantaneous to 51 lbs.

Same dimensions as type SA Larger and Smaller Sizes Available. Also Transformers to 7 KVA 3 Phase

Greatly Increased Discounts for Quantities

# WEBBER

18 FOREST ROAD, KINGSWOOD, BRISTOL.

PHONE 74065

# AMERICAN "COMMAND" RECEIVERS

Huge purchase from the Air Ministry. These famous compact receivers which can be used for a variety of purposes are offered at ridiculously low prices while stocks last. Complete with 6 metal type valves, I each of IZKB, IZSR7, IZA6, and 3 of IZSI7, in aluminium case size IIIn. x54in.x5in. Circuites supplied. Choice of Models, BC455 (6-9 Mc/s.), 25/-; BC454 (3-6 Mc/s.), 27/6; BC453 (190-550 kc/s, the renowned "Q Fiver"), 59/6. OR BRAND NEW IN MAKER'S CARTONS, 69/6. Trawler Band Model (1.5-3.0 Mc/s), 65/-. OR BRAND NEW IN MAKER'S CARTONS, 75/-.

BC.610 MODULATION TRANS. FORMERS. Brand new spares for this famous American Transmitter. In Maker's Original Cases, ONLY £5 each.

CONSTANT VOLTAGE TRANS-FORMERS. Manufactured by SOLA of CHICAGO, U.S.A. Primary 90-125 v or 190-250 v. Secondary 115 v. precisely at 2 KVA. Can be adjusted for 50 or 60 cycles operation. Primary and secondary are completely isolated, and for 230 v. output two can be used in series. Fully guaranteed. ONLY £21 each or £40 per pair.

RF UNITS TYPE 26. For use with the R.1355 or any receiver with a 6.3 v. supply. This is the variable tuning unit which uses 2 valves EF54 and 1 of EC52. Covers 65-50 Mc/s. (5-6 metres). Complete with valves, and BRAND NEW IN MAKER'S CARTONS. ONLY 29/6

MARCONI BAND III CRYSTAL CALIBRATORS. Frequency range 170-240 Mc/s. Incorporates 5 Mc/s. crystal for better than .001 per cent, cacuracy. Directly calibrated dial, internal A.C. mains pack. Complete with spare set of valves and instruction manual in maker's transit cases. BRAND NEW. ONLY £5/19/6.

TRANSFORMERS. Manufactured to our specification and fully guaranteed, Upright mounting, fully shrouded. Upright mounting, normal primaries, 425 v.-0-425 v. 250 mA., 6.3 v. 4 a., 6.3 v. 4 a., 5 v. 3 a., 65/-. 350 v.-0-350 v. 160 mA., 6.3 v. 6 a., 6.3 v. 3 a., 5 v. 3 a., 47/6. 350 v.-0-350 v. 180 mA., 6.3 v. 5 a., 5 v. 3 a., 37/6. 250 v.-0-250 v. 100 mA., 6.3 v. 6 a., 250 v.-0-250 v. 60 mA., 6.3 v. 3 a., 5 v. 2 a., 21/-.

TRANSFORMERS, FILAI 6.3 v. 2 a., 7/6, 6.3 v. 3 a., 10/6. FILAMENT.

TRANSFORMERS, EHT Upright. mounting. EHT for VCR97 Tube 2,500 v. 5 mA. EHT 100 v. 1.1 a., 2 v. -0.2 v. 2 a., 42/6. EHT 5,500 v. 5 mA., 2 v. 1 a., 79/6. EHT 7,000 v. 5 mA., 2 v. 1 a., 89/6. EHT 7,000 v. 5 mA., 4 v. 1 a., 89/6.

TRANSFORMERS, EX-W.D. AND ADMIRALTY. Built to more than 50 per cent. safety factor with normal A.C. mains primaries. Brand new and 330-0-330 v. 100 mA. 4 v: 3 a., 15/-.

L.T. HEAVY DUTY. Has 2 separate windings of 7 v.-0-7 v. at 12 amps. ONLY 42/6.

L.T. HEAVY DUTY: Has 3 separate windings of 5 v.-0-5 v. at 5 amps., and by using combinations will give various voltages at high current. ONLY 29/6.

### COMMUNICATIONS RECEIVER R.1155

The famous ex-Bomber Command Receiver known the world The famous ex-Bomber Command Receiver known the world over to be supreme in its class. Covers 5 wave ranges: 18.5-7.5 Mc/s., 7.5-3.0 Mc/s., 1,500-600 kc/s., 500-200 kc/s., 200-75 kc/s., and is easily and simply adapted for normal mains use, full details being supplied. (ONLY £10/19/6.)
These are reconditioned, and in perfect working order, fully tested before despatch.
A.C. MAINS POWER PACK OUTPUT STAGE, in black metal case enablishes the receiver to be supplied.

metal case, enabling the receiver to be operated immediately, by just plugging in, without any modification. Can be supplied as follows: WITH built-in 6½ in P.M. speaker, £5/5/-, LESS

as follows: WITH built-in 611n. P.M. speaker, £3/3/-, £630 speaker, £4/10/-.
DEDUCT 10/- IF PURCHASING RECEIVER AND POWER PACK TOGETHER.
Send S.A.E. for illustrated leaflet, or 1/3 for 14-page booklet which gives technical information, circuits, etc., and is supplied

### CLASS D WAVEMETER

Another purchase of this famous crystal-controlled wavemeter which has been repeatedly reviewed and recommended in the "R.S.G.B." Bulletin as being suitable for amateur transin the "R.S.G.B." Bulletin as being suitable for amateur transmitters. Covers 1,9-8.0 Mcfs., and is complete with 100/1,000 kc/s. crystal, 2 valves ECH35, two 6-volt vibrators and instruction manual, Designed for 6 v. D.C. operation, but simple mod. data for A.C. supplied. BRAND NEW IN MAKER'S TRANSIT CASES. ONLY £5/19/6. Transformer

### COLLINS TCS TRANSMITTERS

Special offer of these famous American Transmitters. Frequency range 1.5-12.0 Mc/s. in 3 bands. Employs 7 valves, 2 of 1625 in P.A. Stage, 1625 buffer and 1625 modulator stage, 3 of 12A6 in oscillator stage. Radio telephone or radio telegraph, Provision for VFO or Crystal Control. 4 crystal positions. Has plate and aerial-current meters. In BRAND NEW CONDITION. ONLY £12/10/-. Matching receivers Type 46159 available £8/10/-. OR THE PAIR £20.

**METERS** SIZE AND TYPE PRICE F.S.D. 50 microamps D.C. 500 microamps D.C. 1 m.a. D.C. 5 m.a. D.C. 24in. Flush circular ..... 59/6 27/6 22/6 2in. Flush square (scaled 0-100 10 m.a. D.C. ..... 150 m.a. D.C. ..... 200 m.a. D.C. ..... 10/6 7/6 200 m.a. D.C. 500 m.a. thermo 4 amp. D.C. 20 amp. D.C. 40 amp. D.C. 30-0-30 amp. D.C. 15 volts A.C. 15/-2½in. 300 volts A.C. ..... 2½in. 2 Kilovolts A.C.... 2jin. 300 volts D.C. 2in. Flush square ......

159 RECEIVER UNIT, Contains I each valve, types EF50, EA50, SP61, RL37 and 24 v. selector switch. ONLY 7/6.

R.C.A. 8in. P.M. SPEAKER, mounted R.C.A. 8in. P.M. SPEAKER, mounted in heavy black crackled metal cabinet with chromium grill, and padded feet. Size II‡in. w. × 10‡in. h. × 6in. d. Ideal for use with receivers or as an extension. BRAND NEW IN MAKER'S CARTONS. 'ONLY 45/-.

100 MICROAMPS METERS. 24in circular flush mounting. Widely calibrated scale of 15 divisions marked "yards" which can be rewritten to suit requirements. These movements are almost unobtainable today and being BRAND NEW IN MAKER'S CARTONS are a snip at ONLY 42/6.

"PYE" 45 MC/S I.F. STRIP. Ready made for London Vision Channel, this 5-stage strip contains 6 valves EF50 and I EA 50. BRAND NEW ONLY 59/6 or less valves 39/6.

MODEL-MAKER'S MOTOR. Reversible poles. Only 2in. long and 1½in. diameter with ½in. long spindle. Willioperate on 4, 6, 12 or 24 v. D.C. ONLY. 10/6.

100-0-100 VOLTS METERS by Sangamo Weston. 2½ n. circular, basic movement being 500-0-500 microamps. A really first-class centre zero meter for hundreds of uses. BRAND NEW. IN MAKER'S CARTONS. ONLY 27/6.

POCKET VOLTMETERS. Not av-Govt. Read 0-15 v. and 0-300 v. A.C. or D.C. BRAND NEW AND UN-USED. ONLY 18/6.

WALKIE TALKIE TYPE 18. Covers 6.0-9.0 Mc/s. Complete with valves, microphone and headset, and transmitting and receiving units in metal case. In excellent condition. ONLY 79/6.

AVOMINOR CARRYING CASES. Size Sin, x Sin, x 2in, with long carry-ing strap. In high-quality leather with press stud fixing flap. Made for UNI-VERSAL Avominor. BRAND NEW. ONLY 7/6.

CRYSTALS. British Standard 2-pin 500 kc/s. 15/-. Miniature 200 kc/s and 465 kc/s. 10/- each.

AMERICAN 14v DYNAMOTORS. Output 225 v. 60 mA. ideal for car radio or running electric shaver from car battery. ONLY 45/a

CHOKES. 10H 60 mA., 4/-; 5H

12-WAY SCREENED CABLE. In 10ft.lengths, fitted with plugs, originally made for use with the 19 Set. UN-USED. ONLY 17/6 per lead.

TRI 196 TRANSMITTER SECTION, complete with valves EL32, EF50, CV501, and all components. BRAND NEW. Price ONLY 12/6.

Cash with order please, and print name and address clearly

PLEASE ADD POSTAGE OR CARRIAGE COSTS ON ALL ITEMS

# U.E.I. CORPORATION


Radio Corner, 138 Gray's Inn Road, London, W.C.I. Phone: TERMINUS 7937

(Open until 1 p.m. Saturdays. We are 2 mins, from High Holborn (Chancery Lane Station) and 5 mins, by bus from King's Cross)

# CITY SALE & EXCHANGE LTD

The High Fidelity **Specialists** 

SEPTEMBER, 1956



R.D. Junior Amplifier and Control Unit designed expressly to meet the requirements of the average domestic High Fidelity system, price £26 complete.

PYE FM/AM tuner with magic eye, 29 gns. or in cabinet, 35 gns.

PYE Provost/Proctor amplifier, 25 watt push-pull with separate control unit, £42. TANNOY G.R.F. horn loaded corner speaker, £116/10/-.

LOCKWOOD MAJOR reflex speaker enclosure, £35; also MINOR at £25.

The new B.J. 3 speaker enclosure for sound diffusion, we strongly recommend this with Wharfedale 10 x 8in. unit and the Lorenz tweeter. Price 24 gns. plus speakers (approx. £20).

WHARFEDALE R.J. 8in. cabinet in walnut veneer, £9/10/-. Super 8/CS/AM speaker for this, £7/6/11.

93-94 FLEET STREET, LONDON, E.C.4

# SPECIAL **OFFERS**

W.B. H.F. 1012 plus T10 tweeter, cross over and walnut veneered reflex cabinet £17 complete.

R.D. Baby de luxe pushpull amplifier 8 watts, with separate control unit. £12.

Bell sound A.M./F.M. tuner, self powered, shop soiled, only £15.

Lowther PWI c/cabinet.

PART EXCHANGE & EASY PAYMENTS ARRANGED

Phone: FLEet St. 9391/2

# KAYE ELECTRICAL MANUFACTURING CO.

Manufacturers of Magnetic Relays. B.P.O.3,000 and 600 types. to A.I.D.-I.E.M.E. or G.P.O. Standards.

### CONTACTS

Twin silver 1/2 amp. Twin platinum I amp. Heavy duty 5-8 amp.

### COILS

Up to 100,000Ω Guaranteed.

 $\pm$  3% on Turns.  $\pm$  5% on ohms.

Fully Tropicalised—Jungle or Services finish to Specification.

New descriptive leaflet and price list on request.

Enquiries are invited regarding our newly developed time delay relay unit for giving up to approx. 10 secs. delay with immediate reset.

### Early Deliveries.

Competitive Prices.

Spring Contacts, Coils, Buffer Blocks and components parts for relays supplied separately.

HAVELOCK WORKS, HAVELOCK PLACE, HARROW, Middx.

HARrow 1432.

# MAINS TRANSFORMERS

Frillaries. 200/2307. Fight Silrouded	
HSM63. 250-0-250 v. 60 m/a., 6.3 v. 3 a., 5 v. 2 a. (Midget) HS2. 250-0-250 v. 80 m/a., 0-4-6.3 v. 4 a., 0-4-5 v. 2 a HS3. 350-0-350 v. 80 m/a., 0-4-6.3 v. 4 a., 0-4-5 v. 2 a HS3X. 350-0-350 v. 100 m/a., L.T. as above	16/3 19/- 19/- 23/-
Fully Shrouded	
	2.5.10
FSM63 250-0-250 v. 60 m/a., 6.3 v. 60 m/a., 5 v. 2 a. (Midget)	16/9
FSM66. 250-0-250 v. 60 m/a., 6.3 v. 3 a., 6.3 v. 2 a. (Midget)	17/3
FS43. 425-0-425 v. 200 m/a., 6.3 v. 4 a., C.T., 6.3 v. 4 a., C.T.	
5 v. 3 a	47/6
F36. 250-0-250 v. 100 m/a., 6.3 v. 6 a., C.T., 5. v. 3 a	29/6
THE ALLER TO ALLOCO DIVIDO	
FILAMENT TRANSFORMERS	
Primary. 230 v. F3X. 6.3 v. at 1.5 amps	5/9
D :	
Primaries. 200/250 v.	
F3, 6.3 v, at 3 amp., 8/II. F6. 6.3 v. 2 a	7/6
FI2X. 12 v. 1 a., 7/9. FI2. 0-6,3-12.6 v. 3 a	16/6
F24, 0-12-24 v. 3 a,	23/6
F34. 0-4-9-15-24 v. 3 a	26/6
CWO Postero 1/2 outer under 10/ 1/9 outer unde	- (2)
C.W.O. Postage 1/3 extra under 10/-, 1/9 extra under 2/9 extra under f3	LZ,

H. ASHWORTH (Dept. W.W), 676, Gt. Horton Road, Bradford 7, Yorks.

Lists, etc., stamped addressed envelope please.

3 a. only 12/6.
INSTRUMENT TRANSFORMERS. Par-

EDDYSTONE ROTARY POWER UNITS. In grey metal case. Input 12-v. D.C. Output 180 v. at 60 m/a. Complete with all smoothing and filtering. Size 12in. x 6in. x 5in. Wt. 16lb. BRAND NEW, 19/6. BLOCK PAPPER CAPACITORS, T.C.C. 8 mfd., 1 kV. wkg., upright mtg., size 4in. x 2½in. x 5in. high. Brand new and boxed. TWO for 15/-.

THREE-CORED CABLE. 23/36, rubber in the control of the contro

ins., circular, padded, cotton covered, maroon. 12 yds., 9/-, or 100 yds., 59/6.

METAL RECTIFIERS. 250 v. 100 m/amps., 6/9; 230 v. 60 m/amps., 5/-. Many other types

# Best Buy at Britain's INDICATING UNIT 277. Case size 5½in. x 7in. x 12in. deep. Contains lin. C.R. tube type VCR522 (same as that used in G.E.C. "Miniscope"), 4 VR91, 2 VR92, and a host of useful modern components. Fitted with "Focus" and "Brightness" controls, etc. Should convert to useful miniature oscilloscope. All tubes tested. 59/6. AR77 MAINS TRANSFORMERS. Fully shrouded, drop-through, 3½in. x 3½in. primary 110/125/150/210/240 v. 50–60 c/s. Secs., 325–0-325 v. 100 m/amp., 6.3 v., 3.5 amp., and 5 v. 2 amp. BRAND NEW ex-U.S.A., 29/6. REPLACEMENT MAINS TRANS. for R C.A. Amplifiers, Pri. 105/115/125 v., 50–60 c/s., Secs., 380–350–0-350–380 v., 170 m/amp. 6.3 v., 3 amp., cl. T. and 5 v. 2 amp. ¼in. x 4½in. x 4½in. high. Fully shrouded, 16/6. TRANSFORMER BARGAINS. Brand new ex-manufacturer's surplus drop-through. Primary 200/250 volts 50 cps. Secondary 310–0-310 v. 70 mA., 6.3 v. (3 a., 4 v. (2 a. Can be used with either 4 v. or 6.3 v. rectifier. Only 9/6 plus 1/6 post. A similar type transformer 325–0-325 100 mA., 6.3 v. 4 a., 4 v. 3 a. only 12/6.

DST100 RECEIVERS. Double superhet. 1.6 Mc/s and 110 Kc/s I.F.'s. A giant in size and performance! Covers 50 Kc/s to 30 Mc/s, 7 range turret, "S" and HT meters. and performance: Covers 50 Kc/s to 30 Hc/s, 7 range turret, "S" and HT meters. Controls: IF Regeneration, RF and AF Gain, Tone, Noise Limiter, BFO, Variable Selectivity, etc. Offered less valves, superficially in good condition. Circuit available. CALLERS ONLY. £12/10/-.

COMMUNICATIONS COMMUNICATIONS RECEIVER CR150. Covers 2 to 60 Mc/s. in 5 ranges. Double superhet, with 2 EF50 RF stages, 500 Kc/s crystal calibrator, HT stabiliser, "5" and valve-check meter. Variable selectivity, using TWO double-crystal band-pass filters and audio filter. External power supply required, 300 v., 65 m/amp., and 6.3 v., 3.7 amp. Size and appearance similar to CR100. In good working order and condition, £35. Carr. as for CR100. RECEIVER

PANORAMIC ADAPTORS. Visual display of signals on 3in. C.R. Tube 3BPI. Band width 200 Kc/s. Suitable for receivers with IF's of 450-475 Kc/s, e.g., CR100 and CR150. Operates from 115-230 v. A.C. mains. BRAND NEW as shipped ex-U.S.A. With instruction manual, £30.

HALLICRAFTERS S27 RECEIVERS. Covers 27.8 to 143 Mc/s in 3 ranges. A.M. AND F.M. R.F. stage, 3 I.F. stages, B.F.O., etc. For I10 and 230 v. A.C mains. Reconditioned, as new, £40.

Reconditioned, as new, £40.

R1155 RECEIVERS. Thoroughly checked and tested. From £5/19/6 according to condition. S.A.E. for details or 1/3 for booklet.

A.C. MAINS POWER PACK AND OUTPUT STAGE. These enable the R1155 to be used on A.C. mains WITHOUT ANY MODIFICATION Three types available, £4/10/-, £5/5/-, or de Luxe model with 8in. speaker, £6/10/-, ALL power packs guaranteed SIX MONTHS.

COMMUNICATIONS RECEIVER
CRI00. Covers 60 Kc/s to 30 Mc/s in 6
ranges. 2 RF/s and 3 IF/s, variableselectivity,
B.F. Osc., etc. Operates from 210-250 v.
A.C. mains. Size 16in. x 12½in. x 16½in.
deep, wt. 82lb. S.A.E. for illustrated details,
Price £21, plus £2 carr. and pkg. (£1 refund
when pkg. case regurned) when pkg. case returned),

MODULATION TRANSFORMERS. Bendix type, for TA-12, push-pull 807's to plate and screen modulate two 807's in parallel, 15/-. Collins type, 20 watts, 807 to 807, 12/6.

807. 12/6.

CHOKES. Collins, potted, 160 ohms, 8 Hen., 100 m/amp., 8/6; STC, potted, swinging approx. 5 Hen., 300 m/amp., 12/6; Universal mtg. type, 300 ohms, 30 Hen., 150 m/amp., 10/6; Parmeko, fully shrouded, swinging, 3.6-4.2 Hen. at 250 m/amp., 20 Hen. at no D.C., 10/6; Parmeko fully shrouded, 8 Hen. 250 m/amp., 10/6; Bryce open type, 1.5 Hen., 200 m/amp., 3 Hen., 100 m/amp., or 10 Hen., 200 m/amp. (mtg. feet slightly damaged) 8/6 each; Upright mtg., 6 Hen., 70 m/amp., 6/9.

SOUND-POWERED HANDSETS. Similar to telephone handset. Balanced armature microphone and earpiece. No batteries required, 10/6 each. Breast mike and headphones, as above, 12/6 set.

FIELD TELEPHONES. Army type D, Mk. 5. Buzzer calling, Ideal for building sites, farms, workshops, etc. Complete with handset and batteries. Tested, 39/6 each.

Randset and batteries. Tested, 37/6 each Ral/ARRS FM. RECEIVERS. 60-72 Mc/s. Uses 6 12SG7, 3 12SH7, 1 12SQ7, 1 12H6, 1 12A6, and 1 1629 Magic Eye. Controls: volume, tuning, AFC off/on. 300 or 5,000 ohms output. In black crackled case 14½in.x 8½in.x 9½in.deep. Ext. power supply reqd. Readily altered for Band 2. £4/19/6.

Readily altered for Band 2. £4/19/6.

MARCONI SIGNAL GENERATORS.
Brand new, in original transit case, complete with spares, instruction manual and calibration charts. Type TF390G, 4-32 and 50–100 Mc/s. £25.
CRYSTALS. 200 Kc/s American GEČ, or 465 Kc/s S.T.C., new, boxed, 10/- each.
5FT. P.O. TYPE 19in. RACKS. "U" channel, heavy angle base, 59/6.
R.C.A. SPEAKERS. 8in. P.M. unit in handsome black crackled cabinet. For AR88's, CR100's, etc. BRAND NEW, 45/-.

R.C.A. AMPLIFIERS



MODEL MI-11220. Employs 2 6L6, 4 617, and 1 5U4, Output 12 watts at 5-7.5-15-600 ohms. For 190/250 v. A.C. mains, In grey crackled case, 17in. x 11in. x 9in., wt 38lb. Brand new and boxed. Price, less valves, £9/19/6. Circuit supplied. Set of new boxed valves, 59/6. APQ9 TRANSMITTER. Contains 931A electron multiplier (complete with resistor network, etc.), 2 6AC7, 1 6AG7, 2 807, and 2 blower cooled 8012. Lecher Line tuning with rev. counter. Just the job for centimetric band experiments. Brand new, 79/6. former 325-0-325 100 mA., 6.3 v. 4 a., 4 v. 3 a. only 12/6.

INSTRUMENT TRANSFORMERS. Parmeko. 230 v. A.C. input. 0-65-130-195 v. 85 m/Amp. 6.3 v. 5 amp. and 6.3 v. 3 Amp. Shrouded, 3\(\frac{1}{2}\) in. x 3\(\frac{2}{2}\) in. high. 15/-.

HEAVY DUTY LT TRANSFORMERS. 230 v. A.C. mains input. Secs. 5-0-5 v., 5-0-5 v., and 5-0-5 v., all at 5 amps, each winding. 5, 10, 15, 20, 25, or 30 v. at 5 amps., or other possible combinations. 4\(\frac{2}{2}\) in. x 6in. high. Wt. 12lb. BRAND NEW. 29/6. ANOTHER, 230 v. A.C. mains input. Two separate secondary windings, each 14 v. C.T. 12 amps. 7, 14, 21, or 28 v. at 12 amps., or other possible combinations. Wt. 24lb. Ex-Admiratly. Brand new, 42/6. G.E.C. 200-250 v. A.C. mains input. 30 v. (tapped at 10 v.) 36 amps output. 5\(\frac{2}{2}\) in. x 6in. x 7in. high. Wt. 24lb. 55/-.

SELENIUM BRIDGE RECTIFIERS. Funnel cooled. A.C. input 45 v. R.M.S. D.C. output 30 v. 10 amp. 47/6 each.

HEAVY DUTY SLIDER RESISTORS. 250 watts. Rated to carry 25 amp. 4 ohm resistance. For charging boards, etc. Worm drive. On metal stand 9in. x 4in. x 6in. high. BRAND NEW 7/6 each. ANOTHER, 12 amps. 1 ohm, 150 watts, 6/6. ALSO 14 ohms, graded 1 to 4 amps., 7/6.

RESISTORS. Latest miniature insulated Dubilier \(\frac{1}{2}\) watt type B.T.S. Wire ends. Useful values. ONLY 10/- for 100 assorted! Erie, etc., \(\frac{1}{2}\) and \(\frac{1}{2}\) watt, 1 gross assorted, 10/-R.F. UNITS. ALL BRAND NEW and BOXED. RF24, 20-30 Mc/s, 12/6. RF25, 40-50 Mc/s., 17/6. RF26, 50-65 Mc/s., 29/6 and RF27, 65-85 Mc/s., 32/6.

HIGH VOLTAGE POWER PACKS C.U.S.A. Brand new Input 115 volts A.C. output 1,000 volts at 250 mA. Complete with 21616 valves and 1 spare. Double choke and paper smoothing. 45/5/
EDDYSTONE ROTARY POWER UNITS. In grey metal case. Input 12-v. D.C. Output 180 v. at 60 m/a. Complete with all smoothing and filtering. Size 12in. x 6in. x

RT37/PPN2 BEACON TRANSMITTER-RECEIVER. 214-234 Mc/s. Size I3in. x I0in. x 5in. Contains 5 3A5, 3 IS5, I IR5, and 2 2V. synchronous vibrators. Operates from 2 v. accumulator via 2 built-in vibrapacks. Complete with telescopic mast antenna system (9½ft.), lightweight headphones, Technician Manual, super quality carrying haversack, cords, co-ax. cables, plugs, etc. Total wt. 28lb. BRAND NEW, boxed, American equipment, 72/6.

COMMAND RECEIVERS

COMMAND RECEIVERS

Complete with 6 valves: 3 12SK7, 1 12K8, 1 12SR7, and 1 12A6. Size 5in. x 5in. x 114in. x 114in. deep. In very good condition. Less dynamotor. FREE CIRCUIT WITH EACH SET. BC455, 6-9 Mc/s, 25/-. BC453, 190-550 Kc/s, 59/6. BC454, 3-6 Mc/s, 27/6. BCXXX, 15-3 Mc/s. 65/-. NEW, BOXED, BC453 69/6. BCXXX, 75/-. COMMAND TRANSMITTERS. Complete with 2 1625 (12 v. 807), 1 [626, 1 1629 and Crystal. BC457, 4-5.3 Mc/s (Xtal 4600 Kc/s), 22/6. New, 29/6. BCZZZ 2.1-3 Mc/s (Xtal 2500 Kc/s), Unboxed, 29/6.

TWO-WAY MORSE TRAINING SETS, W/IT Mk. 3.
Consists of 2 valve oscillators (ARPI2's) (one with pitch control), for 1 or 2 operators. Has provision for creating "atmospherics." In polished oak case 12½in. x 10in. x 8in., wt. 161b. Complete with valves, leads, 2 keys, 7-way terminal board, circuit and instructions, but less batteries and phones. Ideal for Cadets, Scouts, etc. SNIP, 19/6.

	METER	BAR	GAINS	
RANGE	TYPE	SIZE		PRICE
50 Microamp.			sh circ., scaled 0-100	59/6
100 Microamp.	. D.C. M/C		sh circ., scaled 0-1,500	
500 Microamp.	. D.C. M/C	2in. Fit	ish square, Weston	27/6
500-0-500 Mici	ro- D.C. M/C	2½in. Flu	sh circular, scaled 10	
amp.		1	·	25/-
1 Milliamp.	D.C. M/C		ish square, Fe/NFe	22/6
1 Milliamp.	D.C. M/C		sk Mounted type	32/6
10 Milliamp.	D.C. M/C		sh circular, blank scale	
100 Milliamp.	D.C. M/C		ish circular	10/6
150 Milliamp.	D.C. M/C		ish square	7/6
200 Milliamp.			ish circular	10/6
	Thermo-couple		jecting circular	6/9
	Thermo-couple		ish square	6/9
20 Amp.	D.C. M/C		jecting circular	7/6
30-0-30 Amp.			oj. circ., car type	5/-
15 Volta	A.C. M/I		ish circular	8/6
300 Volts	A.C. M/I		ish circular	30/-
300 Volts	D.C. M/C	2in. Fit	ash square	10/9
METER RE	CTIFIERS.	Salford	Instruments, I mA	. 8/6;
			in E.M.I. Output I	
			in an in output .	,

5/6. All are full wave bridge and brand new.

MINIATURE MODEL MOTORS. 2in. long x fåin. diam. åin. diam. spindle, wt. 5oz. Will work from 6 v. dry battery and are reversible. Has ball bearings. 8/6.

watt. Colvern, lin. spindle, NEW, 2/6. All other values in stock. PLEASE ADD POSTAGE OR CARRIAGE ON ALL ITEMS 

# CHARLES BRITAIN (Radio) Ltd.

UPPER SAINT MARTIN'S LANE, 11 TEMple Bar 0545 LONDON. W.C.2.


One Minute from Leicester Square Station (up Cranbourn Street) Shop Hours: 9-6 p.m. (9-1 p.m. Thursday). Open all day Saturday

CALLERS

VCR97's from . . Indicator chassis 10 mFd. paper 8 mFd. paper<sub>1</sub>. . 8 mFd. 500 v.

### BAND 3 T.V. CONVERTOR 183/196Mc/s.

Kit of parts complete to build this most



# RADIO-GRAM CHASSIS S. VALVE SUPERHET, LATEST B.V.A. MIDGET SERIES VALVES

3 WAVEBANDS:—L.W. 000m-2000m, M.W.200m-550m, SW. 16m-50m-Chassis size 13\(\frac{1}{2}\) \times \(\frac{1}{2}\) \ti

BRAND NEW & GUARANTEED £9.15.0 Carr. and ins. 4/6. 8" and 10" speakers suitable for this chassis available.

7-Valve De Luxe, push-pull version, 7-watt output £12.10.0

QUALITY FLUORESCENT FITTINGS

Ideal for home or workshop, 4ft., 220-250 v., complete with tube, ballast unit, etc, ready for use. Famous manufacturers' surplus offered at approx, half price. Starter switch type 42/c., Quick start type 47/6, Carr, and ins., 7/6 extra.

### ELECTROLYTICS Leading Makes New Stock

TUBULAR

25/25 v., 50/12 v. 1/9 8 +8/450 v. 4/6

10/25 v. 30/12 v. 1/9 8 +8/450 v. 5/-6

10/25 v. 4/500 v. 2/-8 +18/450 v. 5/-6

10/25 v. 4/500 v. 2/-8 +18/450 v. 5/-6

10/25 v. 2/-8 +18/450 v. 5/-6

18/500 v. 2/-8 +18/450 v. 5/-6

18/500 v. 2/-8 +18/450 v. 5/-6

18/500 v. 2/-8 1+18/450 v. 5/-6

18/500 v. 2/-8 1+18/450 v. 6/-6

16/350 v. 3/-6

18/500 v. 3/-6

18/5

CONDENSERS.—Mica, Silver Mica, All pref, values, 3 pf. to 1,000. 6d, each.

Ditto ceramics 9d, each. Tubulars, 450 v. Hunts and T.C.C. .001 mfd.-01 and 1/350 v., 9d. each. .02-1/500 v., 1/each. .25 Hunts. 1/6. .5 Hunts, 1/9

SPEAKER FRET,—Expanded Bronze anodised metal 8×8in., 2/3; 12×8in. 3/-: 12×12in., 4/3; 12×16in., 6/-: 24×12in., 8/6, eb.
TYGAN FRET (Murphy pattern) 12in.× 12in., 2/-; 12×24in., 3/-; 12×24in., 4/-, etc.

### 87-105 m/cs TUNER UNIT JASON F.M.

Kit of parts to build this modern and highly ast or parts to build this modern and highly mocessful unit complete with drilled chassis and J.B. dial, wound coils and abreering cana, 4 BVA ministrure valves and ab necessary quality components, etc., for only £61,00°, post free, superior dial cali-brated mela, edge lit by 2 pilot lamps, 12,16° extra. Power Pack components kit including double wound mains transformer, £215/e extra.

E2/5/- extra.

Tested and approved by "Radio Constructor," etc. Illustrated handbook with full details 2/-, post free.



### RESISTORS

Carbon type, Pref. values 10 ohms-10 megohms, 20% Tol. i w. 3d.; i w. 5d.; 1 w. 6d.; 2 w. 9d.; 10% Tol. i w. 9d.; 5% Tol. i w. 1/-; 1% Hi-stab. i w. 2/-.

### WIRE WOUND TYPES

Wire ends. Silicone coated. 25 ohms-10,000 ohms. 5 w., 1/3. 10 w. 1/6. 15 w. LINE CORD .3a 60 ohms per ft. 2a 100 ohms per ft., 2 way 6d. per ft., 3 way 7d. per ft.

### LOUDSPEAKERS

P.M. 3 OHM. 5ia. Celes., 17/6; 6ia. Celes. 18/6; 7× din. Goodman's Elliptical, 18/6; 8ia. Elac., 20/-; 8ia. Goodman's special, 21/6; 16in. R. and A. 25/-; 18in. Plessey, 35/-; 8im. M.E. 2 k. ohms field, tapped O.P. trans., 24/6; 34in. Elso., 17/6.

### S.T.C. RECTIFIERS

E.H.T. types KS/25 2 Kv., 4/3; KS/40 3.2 Kv., 6/-; KS/45 3.6 kV., 6/6; KS/50 4 kV., 7/3; KS/100 8 kV., 12/6. Mains types. RMI 125 v. 60 mA., 4/-; RM2 125 v. 100 mA., 4/9; RM3 125 v. 120 mA., 5/9; RM4 250 v. 276 mA..

16/-. RM4B type, 275 v., 276 mA., 17/6. LT types F/W bridge 6-12 v. 1; a., 8/9; 3 a., 15/6; 4 a., 18/6; 6 s., 21/6 each.

### PRE-SET W/W POTS

T.V. kuurled slotted knob type. 25 chms to 30,000 ohms., 3/-; 50.000 ohms., 4/-; 50,000 ohms to 2 Megohms (carbon), 3/-.

### VOLUME CONTROLS

Midget log type, long spindles, all values 10,000 ohms to 2 Merchus. Less sw., 3/-; S.P. sw., 4/-; D.P. sw., 4/9. Lineas types all values 10 ohms to 2 Merchus less switch 4/-. Guaranteed 12 months.

# TRS RADIO COMPONENT SPECIALISTS




70 BRIGSTOCK RD.. THORNTON HEATH. SURREY

Phone: THO 2188, Hours 9 am.—6 pm., I pm. Wed, Open all day Saturday, BY THORNTON HEATH STATION. BUSES 130A, 133, 169, 166, 190

Terms: C.W.O, or G.O.D. Kindly make cheques P.O.s. etc., payable to T.B.S. Post & Paoking up to 1th 7d., 1h, 1/1, 3h., 1/6, 5h., 2/-, 10th., 2/9. Bargain Lists, 3d.

# SAMSON'S SURPLUS STORES Exclusive Purchase!!



# S.T.C. RECTIFIER SUPPLY UNIT No. 11 **TYPE ZB 1023**5

Specification:—A.C. input 100-260 volts. 45-65 cycles. D.C. output 24 volts 11 amps. and 130 volts 600 m.a. very conservatively rated. L.T. and H.T. completely smoothed. All circuits fused. Mains on/off switch. Built In grey metal cabinet as illustrated. Height 5ft. 0in., width Ift. 7½in.; depth Ift. 1½in. Weight 200 lbs. 200 lbs.

200 lbs. These units were originally designed to supply L.T. and H.T. power in conjunction with Bay Power No. 3 to S.O.S./T. 3 channel relephone system, but are ideal heavy duty L.T. and H.T. supply units for the electronic industry, research laboratories, schools, etc., etc. Complete with Instruction Book and circuit. Supplied brand new at a fraction of the maker's price.

£17.10.0 warehouse

If further technical details are required, instruction Book will be forwarded against a deposit of One Pound. Export enquiries are welcomed. We have a limited number of these units ready packed in original transit cases at a small extra charge.

169/171 Edgware Road, London, W.2. Tel.: PAD 7851 125 Tottenham Court Road, W.I. Tel.: EUS 4982 All orders and enquiries to our Edgware Road branch, please. This is open all day Saturday.

# GOOD VALUE - SERVICE AND STOCKS BENDIX RADIO COMPASS MN 267

A superb 12-valve receiver covering 3.4-7 Mc/s., 325-695 Kc/s, 150-325 Kc/s. Valves used 5-6K7, 2-6N7, 695 Kc/s, 150-325 Kc/s. Valves used 5-6K7, 2-6N7, 2-6J5, 1-6B8, 1-6L7, 1-6F6. Complete with 28-volt dynamotor and switching motor, in good condition. Loose stored. PRICE £3/10/-. Carriage 8/6.

### MOVING COIL MICROPHONE

By famous maker. A high-grade microphone combining excellent close speaking performance with low background pick-up. Attractively styled and finished in black and chromium. Brand new, boxed. PRICE 23/19/6. Post 2/-.

### MOVING COIL HEADPHONES

Velvet faced earpads complete with lead and plug 12/6. Slightly soiled, 7/6. Postage 1/6.



### **KELVIN RATIO METER**

Mirror backed. Type Mn HG-ABS KB 630/01. Sin. scale. Deflection approximately 6 micro-amperes, £5/19/6. A few with sluggish movement, £3/10/-. Post 2/6.

MILLIAMMETERS 21 in. round, 0-30 milliamps 6/6 each. SOLAR ELECTROLYTICS, can type. 8 x 8 mfd. 350 v. working, 20 mfd. 150 v. working 2/- each. Clips 4d, each. 250 mfd., 12 v. working 1/3 each, or 12/- per doz. (TCC flat type). SPEAKERS. Unused 8in. with baffle and fret cloth, 12/6 each. Post 1/6.

### POCKET VOLTMETER M.C.

2 ranges. 0-250 V. and 0.15 V. D.C. Press button. 12 6. Post 1/6. VCR97. Brand new, boxed 12/6. Post, insurance

Telephone: GER 2613

Open daily 10.30 a.m. to 4.30 p.m. Closed all day Thursdays. **EXCHANGE** RADIO NEWPORT PLACE LE'CESTER SQUARE LONDON W.C.

# SAMSON'S SURPLUS STORES

# LONDON'S GREATEST DEALERS IN RADIO AND ELECTRONIC EQUIPMENT

HEAVY DUTY L.T. TRANSFORMERS.
Pri. 230 v. Sec. tapped II v., II.5 v., I2 v., I2.6 v.
70 amps. tropically rated. £6/10/-, carr. 7/6.
Pri. 230 v. Sec. tapped 4 v., 7 v., II v. 150 amps.
£7/10/-, carr. 7/6. Pri. 250 v. Sec. I30 v. I8
amps. £6/10/-, carr. 10/-. Pri. 230 v. Sec. 4 v.
C.T. 20 amps. 35/-, carr. 4/-. Pri. 200-250 v.
Sec. I2 v. 45 amps. £3/15/-, carr. 5/-. Pri. 200250 v. Sec. tapped I0-I2 v. I6 amps. 35/-, carr.
4/-. The above transformers are either AM or
Admiralty rated and supplied new and guaranteed.

BRAND NEW A.M. BLOCK CAPACITORS. By famous makers, 10 mfd, 500 v, wkg, at 60 deg. C sub chassis mounting. 6/-. 8 mfd, 1,500 v, wkg, at 60 deg. C. 7/6. 8 mfd, 600 v, wkg, at 71 deg. C, 6/6. 4 mfd, 1,000 v, wkg, at 60 deg. C sub chassis. 5/6. 4 mfd, 800 v, wkg, at 160 deg. F. 5/6. 4 mfd, 400 v, wkg, at 160 deg. F. 3/9. 2.25 mfd, 2,000 v, wkg, at 160 deg. F. 6/6. 2 mfd. 2,500 v, wkg, at 60 deg. C. 7/6. 0.5 mfd, 2,000 v, wkg, at 140 deg. F. 3/9. American I mfd, 750 v, wkg, 2/6. 2,000 plus 2,000 mfd, 12 v, wkg, 6/6. Postage on all condensers 1/6.

HEAVY DUTY SLIDING RESISTORS. 0.4 ohm 25 amp. geared control. 17/6, carr. 2/6. 1 ohm 12 amp. slider control. 12/6, carr. 2/6. 7.5 ohm 4 amp. slider control. 17/6, carr. 2/6. 17.5 ohm 8 amp. fixed with adjustable clip. 17/6, carr. 3/6. 3 ohm 16 amp. slider control. 22/6, carr. 3/6. 4 ohm 20 amp. double-barrel slider. 32/6, carr. 3/6. 60 ohm 1.5 amp. geared control. 17/6, carr. 3/6. Many other type 1 ohm 3 amp. 5/6, postage 1/6. Many other types available. Let us know your requirements. AMERICAN GENERAL ELECTRIC 12in. FIELD RHEOSTATS. 38 ohm 5.6 amp. res. out. 2.1 amp. res. in. 45/-, carr. 5/-.

HEAVY DUTY POTS. 3\(\frac{1}{2}\)in. WW 20 watts, 17K ohms. 10/6, postage 1/6. 2\(\frac{1}{2}\)in. WW 10 watts, 1,000 ohm. 8/6, postage 1/6. Ohmite 2\(\frac{1}{2}\)in, WW 10K 0.07 amps. 7/6 postage 1/6. Berco 3\(\frac{1}{2}\)in. WW 1,200 ohm. 7/6, postage 1/6. Stud switch type pots, 47,500 ohm. 10/6, postage 1/6.

EDDYSTONE SILVER PLATED PLUG-IN COILS. Five pin, 26 turns on ceramic formers, 2½in. dia. Brand new in maker's cartons. 8/6, postage 1/6. Ceramic bases for above, 2/-.

HEAVY DUTY 40 AMP. CONTACTORS. A.C. 220-240 v. 2 pole. Supplied brand new in maker's cartons. 32/6, carr. 3/-.

BANKS OF 4 RESISTANCE MATS. 690 ohm, 150 ohm and 2 of 80 ohm, size of each mat 8 x 6½ in. New and boxed, 10/6 per set. P.P. 1/6. Separate mats 690 ohm or 80 ohm. 2/6 each. P.P. 6d.

ISENTHAL MERCURY CONTACTORS. A.C. 200-240 v. 2 pole 6 amp., contacts completely enclosed, fitted spirit level, overall size 7 x 4½ x 3½in. 35/-, carr. 2/6.

AMERICAN LF CHOKES. 13 henrys 160 ma 160 ohms. 10/6, carr. 2/-. AM LF chokes 10 henrys 65 ma 175 ohms, tropicalized. 5/6, postage 1/6. 10 henrys 45 ma 350 ohms, tropicalized. 3/6, postage 1/6.

WESTINGHOUSE HEAVY DUTY CHARGERS. AC input 200–250 v. D.C., output 144 v. 6 amps. Built in metal cabinets, size 2ft. x 1ft. 10in. x 1ft. 8in. With ammeter. Fine and coarse switch, Variable control fuses and mains switch. £17/10/-, plus carr.

ALL MAIL ORDERS TO OUR EDGWARE ROAD BRANCH PLEASE. THIS IS OPEN ALL DAY SATURDAY. HOURS 9-6. 9-1 THURSDAY.

HOOVER MINIATURE GEARED FLASHER MOTORS TYPE E. 9 R.P.M. at 24 v. D.C. 4½ R.P.M. at 12 v. D.C.



Overall size of motor and gearbox  $4\frac{1}{2} \times 2\frac{1}{4} \times 2\frac{1}{1}$ . Will operate on slightly higher voltage A.C. Mounted on metal box size  $5\frac{1}{2} \times 4\frac{1}{4} \times 2\frac{1}{4}$  in, which contains suppressor unit. SUPPLIED BRAND NEW IN MAKER'S CARTONS. 32/6, carr. 2/-.

AMERICAN ZENITH GEARED MOTORS. 22 R.P.M. at 24 v. D.C. 11 R.P.M. at 12 v. D.C. Overall size of motor and gearbox  $8\frac{1}{2} \times 3\frac{1}{2} \times 3\frac{1}{2}$  in.



Specification of motor: H.P. 1/50. Shunt wound. R.P.M. 7,500. Consumption on 24 v. 1.9 amps. SUPPLIED BRAND NEW IN MAKER'S CARTONS. 52/6, carr. 2/-.

AMERICAN MINIATURE GEARED MOTORS.



2 a m p.
A.C./D.C.
approx.
400 r.p.m.
Double
shaft 18 in.
dia. spindles.

12-24 volts

Overall length of motor  $7\frac{1}{2}$ in. Brand new. 39/6. P.P. 2/-.

169/171 EDGWARE ROAD, LONDON, W.2.

TEL. : PAD 7851

AND

125 TOTTENHAM COURT ROAD, W.1.

TEL. : EUS 4982

AMERICAN MINIATURE BLOWER MOTORS, 12–24 v. Suitable for car heating construction, 12/6, postage 1/6. VERY POWER-FUL AMERICAN 12-24 v. MOTORS. Ideal for models, etc. 12/6, postage 1/6. FROST A.C. 230 v. 1/6 H.P. CAP. START MOTORS. R.P.M. 1,425. Cont. rating. §in. dia. spindle. Supplied new and guaranteed. £3/15/-, carr. 7/6.

W.D. POCKET MAGNETIC MARCHING COMPASSES. Brand new. 17/6, postage 1/-.

NUTS, BOLTS, WASHERS. Special bargain offer. 5/-. Cartons of mixed 2, 4 and 6 B.A. nuts, bolts and washers. Postage 1/-.

CARBON RESISTORS. ½-2 watt. 10/- per 100. Large selection of values. Postage I/-. HIGH GRADE SLEEVING. I½ mil.-5 mil Mixed bundle. 2/6, postage I/-.

INSTRUMENTS, ADMIRALTY INTEGRATORS, TYPE A S91. Incorporating very fine Galvo movement, coil 40 ohms. Centre zero to F.S.D. I microamp. Small mirror one metre radius. A very useful laboratory instrument, 65/-, carr. 2/6. METRO-VICKERS MASTER VOLTMETERS, 0-20 volts A.C. 50 cy. M.l. 6in. mirrored scale. 25/-, P.P. 1/6.

RECORD BOND TESTER. 0.1 ohm, new and guaranteed. 17/6, carr. 3/-.

TELEPHONE CABLE TYPE D8 TWIN. I mile drums. £7/10/-, carr. 10/-. Commando assault telephone cable. P.V.C. 1,000-yard drums. Ideal telephone cable and very useful for the home and garden. 10/6 per drum, P. and.P. 3/-.

ARMY FIELD TELEPHONES. Type D5. Buzzer calling. Complete with hand set and batteries. Built-in strong metal cases. Suitable for farms, building sites, workshops, etc. 49/6, carr. 3/-.

WILLARD AIRCRAFT BATTERIES. 24 v. II A.H. Size 8 x 7½ x 7½ in. NEW IN MAKER'S CARTONS. 49/6, carr. 7/6. EXIDE. 10 volt, 5 A.H. GLASS ACCUMULATORS. Size 7 x 2½ x Sin. Suitable for H.T. unit construction and models, etc. New In maker's cartons. 8/6, P.P. 1/6. MINIATURE. 36 v. 0.2 amp. ACCUMULATORS made by Willard Co. Size 3½ x 1½ x ½in., weight 5½ oz. New and uncharged. 3/6, P.P. 6d.

ALKALINE BATTERIES. Crates of five cells giving 6 v. at 53 A.H. Size of wood crate 15 x 5½ x 11½ in. E/15/6, plus carr. 7/6. Single cells 2.4 v. 18/20 A.H. Size 4½ x 6 x 3½ in. 15/-, carr. 2/-. 36FT. AERIAL MASTS. R.A.F. Type 50. Complete kit consists of a tubular steel section. Length 4ft. Dia. 2in. Set of pickets. Top plate. Base plate. Guys and all fittings. Supplied new in canvas carrying bags. Ideal for T.V. aerial masts. £7/10/-, carr. 7/6. Extra sections 15/- each, carr. 2/-.

CONSTANT VOLTAGE TRANSFORMERS BY SOLA, U.S.A. Pri. 90–125 v. or 190–250 v., Sec. 115 v. at 2 KVA. Pri. and Sec. are completely isolated for 50 or 60 cycle operation. Approx. weight 2001b. £18/10/– each, £35 per pair. Limited supply. Carr. according to distance.

STC EQUIPMENT WIRE. 7/012 stranded copper, plastic covered. Red, blue, green or orange. Brand new. 200-yard drums. 12/6, postage 2/-.

NEVLIN 3,000 WATT AUTO TRANS-FORMERS. Input 200-250. Output 110 v. Completely enclosed in grey metal case. With input voltage selector switch and fuses. Supplied brand new at a fraction of maker's price. £9/15/-, plus carr.

PERSONAL SHOPPERS
WELCOME.
ORDERS ACCEPTED M/A

FROM COLLEGES, SCHOOLS
LABORATORIES ETC.

# MODERN ELECTRICS LT

164 Charing Cross Road, London, W.C.2.

Export enquiries welcomed.

TAPE RECORDERS

Immediate delivery from stock.

TAPE RECURDENS
GRUNDIG TK5 46 gns.
GRUNDIG TK820/3D 98 gns.
SIMON 75 gns.
FERROGRAPH 2A/N 76 gns.
FERROGRAPH
2AN/H 86 gns.
VORTEXION 2A 80 gns.
VORTEXION 2B £99
BRENELL 3-SPEED 48 gns.
DITERED O OF EED TO SHOT
The following Recording Tapes
are available from stock.
1,750ft. 1,200ft. 600ft.
FERROGRAPH
£3/3/- FERROGRAPH 45/- 26/9
GRUNDIG BASF 40/- 25/-
SCOTCH BOY 35/- 21/-
EMI 77 48/
EMI 77 48/ EMI 88 35/- 21/-
EMI 77 48/ EMI 88 35/- 21/-
EMI 77 48/- — EMI 88 35/- 21/- AGFA 37/6 22/6 GEVAERT 35/- 21/- PURETONE 20/- —
EMI 77 48/ EMI 88 35/- 21/- AGFA 37/6 22/6 GEVAERT 35/- 21/-

Long Playing Tapes now in stock

RECORD REPRODUCING FOLLIPMENT

C	O	LLA	RO	TI	RA	N	SC	RIPT	10	N
	P	lodel C456	2010	P.	X			£19 £13	17	0
			nit .						7	0

	GARRARD GRAM UN	ITS		1
	RC98 £1	9 17	7	1
	RC88 £1	7 18	8	1
	RC121D£1	3 13	10	
	301 Transcription £2	6 8	3	1
	TA/AC £1	1 6	7	١
	TA/B for Decca £	8 19	3	ì
	CONNOISSELIR			
	Variable 3 speed £2	8 11	0	
)	SPEAKERS			
	W.B. STENTORIAN			1
		6 17	0	
	T816£			ŀ
•	HF.812 €			
		4 8	6	١.
	HF.1012 tapped coil,			1
	3 7.5 or 15 ohms £	4 19	9	
)	GOODMANS			
	Axiom 150 Mk. II £1	0 15	9	
	Axiom 102			١.
	Axiom 101	4 19	6	4
	Axiom 22£I	5 0	ő	
,	Axiette£	81 8	6	
		0 10		
	WHARFEDALE			
	W15 CS			1
	Super 12CS/AL	7 10	0	L
	W12CS	0 5	0	
	Golden 10 CSB £	8 14	11	
	Super 8CS/AL	7 6	H	
	Super 3	7 0	11	
	Golden 10 CSB & Super 8CS/AL & Super 3 & Super	4 17	3	

### TEST EQUIPMENT

AVO			
Model 8	£23	10	0
Model 7 (latest)	€19	10	0
Uniminor Mk, II			0
Electronic Meter			0
Wide Band Sig/Gen.	£30	0	0
Valve Characteristic			
Meter Mk, III	£75	0	0
D.C. Minor	€5		0
lokV Multiplier for			
Model 8	€3	5	0
Carrying Cases for			
Models 7, 8 and 40	€3	0	0
DVANCE			

AD INITEL			
H.I. (Sig./Gen.)	£28	0	0
E.2 (Sig./Gen.)	£32	10	0
P.1	€22	5	0

COSSOR			
Oscilloscope 1035		0	
Oscilloscope 1052.		0	
Volt: Calibrator I	433 €18	5	

TAYLOR

All new Taylor Test Gear in stock.

PICKUPS AND PLAYERS ACOS, DECCA. COLLARO. CONNOISSEUR, LEAK, FER-RANTI, B.J., GARRARD. PHILIPS

Tel.: TEMple Bar 7587. Covent Gdn. 1703.

Cables: Modcharex, London. Prompt attention to post orders.

### MICROPHONES ACOS

Mic 22 (Crystal)	£4	4	0
Mic inserts for above	£	0	0
Mic 33-1	£2	10	0
Mic 35-1 (Crystal)	£I	5	0
LUSTRAPHONE			
M/C High Imp	€5	15	6
LFV59 Dynamic	€8	18	6
RESLO			
VMC (low imp.)	€6	0	0
RBL/T	€8	15	0
FILM INDUSTRIES			
Ribbon	£8	15	0
MICROPHONE STA	NIP	-	

MICROPHONE STA	ND	S	
Floor, 3 extensions		12	-
Table Stand	£I	5	(
LEAK AMPLIFIERS			
TI 10 complete	€28	7	- (

LEAK AMPLIFIERS			
TL.10 complete	£28	7	0
Point I, TL.12	£28	7	0
Point 2, TL.25	£34	7	0
RCA	£48	0	0
QUAD, Mk. II			0
MULLARD	£18	18	0
E.A.R. 4 watt	£9	9	0
TRIX 4 watt	£16	10	0

ALL GARRARD, CON-NOISSEUR, DECCA and COLLARO HEADS.
SAPPHIRE and DIAMOND STYL! for the above HEADS NOW AVAILABLE.

Manufacturers and suppliers to the Radio Industry. If you have a problem get in touch with our technical department, your enquiry receive immediate attention.

MOSS WIRE MILLS LIMITED

123 Greenwich South Street, London, S.E.IO.

Telephone: TIDeway 3281.

Manufacturers

## 17 3

## 17 3

## 17 3

## 17 3

## 17 3

## 17 3

## 17 3

## 17 3

## 17 3

## 17 3

## 17 3

## 17 3

## 17 3

## 17 3

## 17 3

## 17 3

## 17 3

## 17 3

## 17 3

## 17 3

## 17 3

## 17 3

## 17 3

## 17 3

## 17 3

## 17 3

## 17 3

## 17 3

## 17 3

## 17 3

## 17 3

## 17 3

## 17 3

## 17 3

## 17 3

## 17 3

## 17 3

## 17 3

## 17 3

## 17 3

## 17 3

## 17 3

## 17 3

## 17 3

## 17 3

## 17 3

## 17 3

## 17 3

## 17 3

## 17 3

## 17 3

## 17 3

## 17 3

## 17 3

## 17 3

## 17 3

## 17 3

## 17 3

## 17 3

## 17 3

## 17 3

## 17 3

## 17 3

## 17 3

## 17 3

## 17 3

## 17 3

## 17 3

## 17 3

## 17 3

## 17 3

## 17 3

## 17 3

## 17 3

## 17 3

## 17 3

## 17 3

## 17 3

## 17 3

## 17 3

## 17 3

## 17 3

## 17 3

## 17 3

## 17 3

## 17 3

## 17 3

## 17 3

## 17 3

## 17 3

## 17 3

## 17 3

## 17 3

## 17 3

## 17 3

## 17 3

## 17 3

## 17 3

## 17 3

## 17 3

## 17 3

## 17 3

## 17 3

## 17 3

## 17 3

## 17 3

## 17 3

## 17 3

## 17 3

## 17 3

## 17 3

## 17 3

## 17 3

## 17 3

## 17 3

## 17 3

## 17 3

## 17 3

## 17 3

## 17 3

## 17 3

## 17 3

## 17 3

## 17 3

## 17 3

## 17 3

## 17 3

## 17 4

## 17 4

## 17 4

## 17 4

## 17 4

## 17 4

## 17 4

## 17 4

## 17 4

## 17 4

## 17 4

## 17 4

## 17 4

## 17 4

## 17 4

## 17 4

## 17 4

## 17 4

## 17 4

## 17 4

## 17 4

## 17 4

## 17 4

## 17 4

## 17 4

## 17 4

## 17 4

## 17 4

## 17 4

## 17 4

## 17 4

## 17 4

## 17 4

## 17 4

## 17 4

## 17 4

## 17 4

## 17 4

## 17 4

## 17 4

## 17 4

## 17 4

## 17 4

## 17 4

## 17 4

## 17 4

## 17 4

## 17 4

## 17 4

## 17 4

## 17 4

## 17 4

## 17 4

## 17 4

## 17 4

## 17 4

## 17 4

## 17 4

## 17 4

## 17 4

## 17 4

## 17 4

## 17 4

## 17 4

## 17 4

## 17 4

## 17 4

## 17 4

## 17 4

## 17 4

## 17 4

## 17 4

## 17 4

## 17 4

## 17 4

## 17 4

## 17 4

## 17 4

## 17 4

## 17 4

## 17 4

## 17 4

## 17 4

## 17 4

## 17 4

## 17 4

## 17 4

## 17 4

## 17 4

## 17 4

## 17 4

## 17 4

## 17 4

## 17 4

## 17 4

## 17 4

## 17 4

## 17 4


## 17 4

## 17 4

##

of Loud Speaker

Grills for the Radio Industry.



# TRANSFORMERS

LARGE OR SMALL OUANTITIES TRADE ENQUIRIES WELCOMED

SPECIALISTS IN

FINE WIRE WINDINGS

MINIATURE TRANSFORMERS, PICK-UP, CLOCK AND INSTRUMENT COILS, ETC. VACUUM IMPREGNATION TO APPROVED STANDARDS

ELECTRO-WINDS

CONTRACTORS TO G.P.O. M.O.S., L.E.B., ETC.

123-5-7 PARCHMORE ROAD, THORNTON HEATH, SURREY LIVINGSTONE 2261

# TELEVISION AERIAL COMPONENTS

DESIGNED FOR CONSTRUCTING BAND I & BAND III T.V. AERIALS ELEMENT DIMENSIONS SUPPLIED FOR ALL CHANNELS

Selecting at random from our new multi-page catalogue:

- \* Band III Folded Dipoles (As illustrated)
- \* Reflector and director rod holders
- $\bigstar$  Masthead Fittings for  $\frac{3}{4}$ , 1",  $1\frac{1}{2}$ " and 2" Masts
- \* Mast Coupling units for 2" Masts
- \* Insulators, both Rubber and Plastic (As illustrated)
- \* Alloy Tubing for Elements, Crossboom and Masting

Send I/- P.O. for the revised, fully illustrated catalogue to:

FRINGEVISION LTD., Marlborough, Wilts. Phone 657/8





# 5, Harrow Road, Paddington W.2

PADdington 1008/9 and 0401 OPEN MONDAY to SAT. 9-6. THURS, I o'clock

SEND STAMPS FOR NEW 1956 28-PAGE CATALOGUE

### PIRANI HIGH VACUUM TEST EQUIPMENT

Manufactured by "Pye" Cambridge Ltd., for Atomic Research Station.

Comprising: Pirani Control Unit; Pirani Bridge Unit, Gauge head with calibrator, and Pye scale lamp galvonometer, all items brand new, in original packing. Offered at less than half original cost.

£33-10-0

Complete

Spare Pirani Heads (Edwards M6) 15/-

# **OUARTZ CRYSTALS**



TYPE FT243 fundamental Frequencies. 2 pin  $\frac{1}{2}$ in. spacing. 120 TYPES, 5675 Kc/s, to 8650 (in steps of 25 Kc/s.). 80 TYPES. 5706 Kc/s. to 8340 Kc/s. (in steps of 33.333 Kc/s.)

ALL BRAND NEW 10/- each.

Special price for complete sets of 80 or 120

Above are suitable for re-grinding

TYPE FT24IA 54th harmonic Crystals. 2 pin

gin. spacing.

80 TYPES AVAILABLE 20 Mc/s.—27.9 M/Mc/s.
(in steps of 100 Kc/s.). COMPLETE SETS AVAILABLE.

ALL BRAND NEW 7/6 each.

FT241A 200 kc/s. 10/- each. Crystal Holders for both Types 1/3 each.

### WE HAVE OVER 50,000 BRITISH AND AMERICAN VALVES AVAILABLE AT VERY LOW PRICES— VALVES AVAILABLE AT VERY SEND FOR LISTS

	LAT	EST TY	PES I	WON	IN ST	ЭСК	
EBC41	10/-	EABC80	10/-	12AT6	8/-	PABC80	15/-
EY51	12/-	ECC85	10/-	12AT7	9/-	6AU6	9/6
EF41	11/-	EF80	10/-	12AU6	9/-	117Z3	8/6
EL41	11/-	ECL80	12/6	12BA6	9/-	12AJ7	10/-
EZ40	10/-	PL81	12/6	12BE6	10/-	DK96	9/-
EM34	10/-	PL82	10/-	12AH8	12/6	DL96	9/-
UL42	11/-	PY81	10/-	35W4	8/6	DAF96	9/-
UY41	11/-	EM80	10/-	PCF80	15/-	DF96	9/-
UF41	11/-	6X4	8/-	EBF80	11/6	ECC84	12/6
UCH42	12/6	PY82	10/-	EF85	10/6	6AQ5	10/-
UBC41	10/-	PCC84	12/6	EF89	10/6	PCJ.82	12/6
DK40	10/-	PCF82	12/6	ECF82	15/-	ECH42	12/6
EF80	10/-	12AU7	9/-	EF86	12/6	3A5	12/6

SPECIAL REDUCTION FOR SETS OF VA	ALVES .
1A7GT, 1N5GT, 1H5GT, 1A5GT (or 1Q5GT or 3Q5GT)	37/6 Set
10 EF50 (Ex-Brand New Units) 5/- each	45/,
10 EF50 (Red Sylvania, ex-new units) 6/- each	55/- " 35/- "
1R5, 185, 1T4, 184 or (384 or 3V4)	27/6
TP25, VP23, HL23/DD, PEN26 (or QP25)	25/
DK96, DF96, DAF96, DL96 6K8G, 6K7G, 6Q7G, 25A6G, 25Z5 (or 25Z6G)	32/6 37/6
12K8GT, 12K7GT, 12Q7GT, 35Z4GT, 35L6GT (or 50L6GT)	37/6
128A7GT, 128K7GT, 128Q7GT, 35Z4GT, 35L6GT or 50L6GT	35/

# GARRARD 3-SPEED MIXER AUTO-CHANGER Model RCII0

A.C. 200/250. List price £14/13/-. Brand New.

£8/18/6 P. & P. 5/.

### B.S.R. RECORD CHANGERS

Very latest type "Monarch" in hammered gold flinish. 3-speed with HGP37 crystal turnover pick-tip. Plays mixed records. Brand new and guaranteed. Listed at £ 16/10. £7/19/6, carr. paid.

### FERRANTI TESTVAC

High Speed Vacuum tester, 200-250 A.C.

£10 10 0

# MINIATURE TRANSMITTING STRIP "TYPE 81"

Size 7\(\)in.\times 6\(\)in.\times 3\(\)in. Complete with Valves Type CV415. CV309, 2-6AM6, 2-7D9 and Quartz Crystal, 4,860 ke/s. Fully wired with circuit.

24/10/- complete.

# MINIATURE I.F. STRIP TYPE "373" 9-72 MEG.

Brand new miniature I.F. Strip size 10 jin. × 2 jin. × 3 in. high. Valve line-up: 2·EF92; 3·EF91 and EB91. With circuit. Price (less valves) 7/6, p. & p. 1/6. This I.F. Strip is part of above equipment.

### U.S.A. INDICATOR UNIT BC979A

Complete with 3BFI C/R tube and screen. 7 valves—2-68NTGT, 2-6H6GT, 6G6, 2X2, 6X5G, volume controls, condensers, etc. Ideal for portable 'scope. In black crackle case size 15\(\frac{1}{2}\)in. \(X\)9\(\frac{1}{2}\), \(X\)9\(\frac{1}{2}\). \(X\)9\(\frac{1}{2}\), \(X\)9\(\frac{1}{2}\), \(X\)9\(\frac{1}{2}\). \(X\)9\(\frac{1}{2}\), \(X\)9\(\frac{1}{2}\). \(X\)9\(\frac{1}{2}\).

# TRANSMITTER RECEIVER

Special offer of above set, complete with 5 valves, 4-ARP12 and ATP4, with circuit. Range 7.4 to 9 Mc/s. These sets are not guaranteed but are serviceable.

Junction box 2/6 extra

### 62A INDICATOR UNIT

Containing VCR97 with Mu-Metal Screen. 21 Valves: 12-EF50, 4-SF61, 3-EA50, 2-EB34. Plus Pots, Switches, H.V. Cond., Resistors, Mulrhead S/M Dial. Double Deck Chassis and Crystal. BRAND NEW ORIGINAL CASES, 6716. Carr. 7/6.

# PYE 45 Mc/s STRIP TYPE 3583 UNITS

Size 15in. × 8in. × 2in. Complete with
45 Mc/s. Pye Strip, 12 valves, 10 EP50,
EB34 and EA50, volume controls, and hosts
of Resistors and Condensers. New condition.
Modification data supplied.
Price 69/6. Carrlage paid.

### INDICATOR UNIT TYPE 182A

Unit contains VCR517 Cathode Ray 6in. tube, complete with Mu-Metal screen, 3 EF50, 48F61 and 1 5U4G valves, 9 wirewound volume controls and quantity of resistors and condensers. Offered BRAND NEW (less relay) at 67/6. Plus 7/6 carr. "Radlo-Constructor" scope cheuit included.

# CRYSTAL MICROPHONE

Ideal for Tape Recording, Gramo-phone Amplifier, etc. Very sensitive. Quaranteed and Tested, 5/- (ex-units), or 8/6 Brand new and boxed.



### TRANSISTORS

(Offered at less than half price)
JUNCTION TYPE P.N.P.
(RED-SPOT)

Designed for A.F. Application up to 800 Kc/s. and is suitable for use in Radio Control, Signal Tracers, Local Station Receivers, Oscillators, Transistor Voltmeters, Microphone Pre-Amplifers

### 10'- EACH

(Tested and complete with Technical Data and Circuits,) ELECTRICAL DATA

Maximum collector Maximum collector voltage—5 volts. Maximum collector current—10 M/A. Peak collector voltage—5 volts. Maximum emitter current—10 M/A. Maximum Power Dissipation 25 mW. N.B.—These transistors may be used in place of Mullard OC71 or similar types. voltage-5

R.F. TRANSISTORS (BLUE-SPOT) 1.6 MC.S. 15/- EACH.

# BUILD THE "TELETRON" TRANSISTOR SUPERHET

Complete Kit of Parts with 4 Transistors and 3ln. Speaker. I.F.T.'s, 2-gang miniature cond. V/C. Ferrite Rod, Cond. and Res.

£8/10/"TELETRON" Transistor Superhet with
Push-Pull Output, 6 Transistors, 6×4
Elliptical Speaker, I. F.T.'s. 2-gang ministure
cond. V/C. Ferrite Rod, Cond. and Res. 29

(Call and hear Demonstration Models work-

### MINIATURE COMPONENTS FOR TRANSISTOR CIRCUITS

Fortiphone sub-miniature intervalve P.P. Trans.	
Fortiphone miniature intervalve push-pull Trans.	15/- each
Fortiphone miniature output push-pull Trans.	15/- each
J.B. 2-gang 375 P.F. miniature condenser	11/- each
Miniature W/W 1K V/Controls	2/6 each
On/Off Slide Switch	1/6 each
Ferrite Rod, double wound	10/- each
Teletron miniature oscillator coils	6/6 each
Teletron miniature I.F.T.'s coils	6/6 each

### T/R 1196 RECEIVER

Complete with 6 valves: 2 FF36, 2 FF39, 1 EK32, 1 EBC23, 465 I.F.T., ideal for conversion. In absolute new condition. 27/6, p.p. 2/6, with circuit.

### TR 1196 TRANSMITTER

Transmitter section comprising EL32, EF50, VT501, Relay, etc., 12/6, p.p. 2/6.

COMPLETE TRANSMITTER RECEIVER with 24 v. power pack in original transit case, 57/6, p.p. 5/-.

### CATHODE RAY TUBES

ļ	VCR138A WITH SCREEN	£1	15	0
	VCR139A. 2in. C/R Tube.			
	Brand new in original cartons (carr. free)	.01	15	0
1	VCR97. Guaranteed full T/V	2.1	19	U
1	picture (carr. 2/-)	£2	0	0
ì	VCR517C. Guaranteed full T/V			_
ı	picture	£1	15	0
ı	MU-METAL SCREENS for			
ì	VCR97.or 517. P.P. 1/6		10	0
ı	6in, ENLARGER for VCR97 or 517. P.P. 1/6		17	6
ı				-
ı	VCR97. Slight cut-off. Carr. 2/-		15	0
ı	3BP1. Brand new	£1	10	0
u				

### TRADERS RADIO

23 WARDOUR ST., LONDON, W.I. (Coventry Street end) Grams: "Radiotrade" Phone No. GERrard 3977/8

SPECIAL OFFER OF CURRENT MAN UFACTURE ELECTROLYTIC CONDENSERS

8 mfd. 450 v., 2/6 each; 16 mfd. 450 v., 3/-; 32 mfd. 450 v., 4/-; 8 x 8 mfd.
450 v., 3/9; 8 x 16 mfd. 450 v., 4/-; 16 x 16 mfd. 450 v., 4/6; 32 x 32 mfd.
350 v., 5/-. Bjas Condensers: 25 mfd. 25 v., 1/6; 50 mfd. 50 v., 1/9.
Please note we can offer special discounts for quantities.

ELECTROLYTIC CONDENSERS. Manufacturers' Surplus, in perfect

condition. 16 mfd. 375 v., 2/-; 24 mfd. 350 v., 1/6; 24 mfd. 450 v., 2/3.

BIAS CONDENSERS: 1,000 mfd. 12 v., 1/6; 25 mfd. 25 v., 1/3; 50 mfd. 12 v., 1/-.

BLOCK PAPER CONDENSERS. 12 mfd. 250 v., 7/6; 8 mfd. 600 v., 7/6; 4 mfd. 400 v., 3/6. We carry a large stock of block paper type condensers. We invite your enquiries.

MIDGET MICA CONDENSERS. .0001, .0002, .0003, .0004, .0005 5/- per dozen. 200 Assorted Moulded Mica Condensers, popular values....... £2 10 0

**PAXOLIN SHEET.** 18 v 4½ x ½ in., 1/6; 10 x 10 x ½ in., 1/6; 20 x 10 x ½ in. 3/-; 10 x 10 x ½ in., 2/-; 20 x 10 x ½ in., 4/-. Minimum P. & Pkg. 1/6. BARGAIN OFFER OF METERS.

"S" Meters as used in S.27 receivers, £2/10/-; 0-200m/a., 2½ in., 10/6; 0-300 m/a., 2½in., 10/6; 0-500 m/a., 2½in., 12/6; 0-40 m/a. (scaled 0-3 kV.), 10/6; 0-100 m/a., 2in. (scaled 0-300 "mag feed"), 7/6; 0-2 m/a., 2½in., 12/6.

B.T.H. CRYSTAL DIODES, 1/3. Very special price for large quantities. RESISTORS. 1 watt, 2/6 doz; 1 watt, 3/- doz; I watt, 4/- doz; 2 watt, 6/- doz.

W.W. RESISTORS. 5 watt, 1/6; 10 watt, 2/6; 15 watt, 3/-; 20 watt, 3/6. We carry stocks of resistors from 2 watt to 150 watt W.W. Your enquiries invited.

HIGH STABILITY RESISTORS. 4 watt 5%, 6d.0 ½ watt 5%, 9d.; I watt 5%, I/-. A few values in 1% and 2% still available.

ALL ORDERS FOR RESISTORS C.O.D. PLEASE, AS WE CANNOT GUAR-ANTEE TO STOCK ALL VALUES.

W.W. V/CONTROLS. ALL WELL-KNOWN MAKES. Pre-set types. 2/6; Spindle types, 3/-; Carbon type, less switch spindle and pre-set, 2/-. With switch, 3/6 each

SEMI-MIDGET 2-GANG. .0005 Condenser, size 22 x 2 x 12in., 6/9

PUSH-BUTTON UNITS. 10-way, complete with escutcheon and knobs, 10/6 each; 4-way, 2/6 each; knobs 3/- doz extra.

JONES PLUGS AND SOCKETS. 4-way, 3/-; 6-pin, 3/6; 8-pin, 4/-; 10-pin, 4/6; 12-pin, 6/- per pair.

-	4½ v. Heavy Duty Bell Battery Size 6½ x 4½ x 2½ln. 72 v. H.T. 1.5 v. L.T. Size 6 x 5 x 1½in. 150 v. H.T. Size 2½ x 5½ x 1½in. 60 v. H.T. 1.5 v. L.T. 3½ x 3½ x 1½in. 60 v. H.T. 1.5 v. L.T. 3½ x 3½ x 1½in. All batteries sealed and unused. All plus I/6 post and pkg. Sporeduction for quantities.	2/6 5/6 6/6 4/6
١	WEARITE COILS. PA4, PO4, PA5, PO5, 1/3 eachdoz.	12/-

VALVE HOLDERS. Moulded B9A, 7/6; B7G, 6/-; Int. Oct., 9/-;

	-, -
VALVE HOLDER FITTED WITH LOWER CAN, I/6 per doz. extra. Screening Cans for B7G and B9Adoz.	6/-
Paxolin V/H Int. Oct. B9A, B7G, 5/- per doz.; Eng. Oct., 5-pin, 7-pin doz.	3/-
BELLING-LEE PLUGS AND SOCKETS, 5-pin, 1/9; 7-pin, 2/-; 10-pin each	2/6
AIR-SPACED TRIMMERS, 5, 10, 15, 20, 25, 50; and 75 of pre-set and spindle types, 2/- each	21/-
PYE PLUGS AND SOCKETS, 1/6 per pair, "Tee" piecedeach	1/9
GROMMETS, I grs. assorted grommets, Jin. to lingross	8/6
POST OFFICE LAMP JACKS No. 10, 1/- eachdoz	9/-
Lamp Covers for samedoz	3/-
P74 2-pin plugs and sockets are now available, 3/6 each.	
OUTPUT TRANSFORMERS. Multi-ratio, 5/- each; Pentode	41
or power each	4/-
WESTECTORS. WX6, WX12, W12, W4, I/- eachdoz.	9/-
SIGNAL LAMP HOLDERS. Panel mounting, complete with	
adjusting lampholder, 2/- eachdoz.	21/
TAG STRIPS. 3-way, 2/-; 4-way, 2/6; 5-way, 3/-; 7-way, 4/-;	
28-way doz.	12/-
POINTER KNOBS. Small black with white line, standard fin.	
spindle doz.	7/6

WANDER PLUGS. Red and black......doz. 2/-PHILIPS TRIMMER TOOLS. I/- each......doz. 10/6 CASH WITH ORDER OR C.O.D. ALL ORDERS DEPT. W.I. ALL ORDERS FOR LESS THAN £2 ADD POSTAGE

We invite your enquiries for items not listed Trade Counter open 9 to 6 Monday to Friday Also 9 to 1 Saturdays. Callers Welcomed. WHOLESALE MANUFACTURERS' AND EXPORT ENQUIRIES INVITED Time-saving methods for repetitive and complicated calculations

# or Nomograms

By A. Giet-Translated from the French by H. D. Phippen and J. W. Head

Not only demonstrates the many and varied applications of the Abac or Nomogram, but shows how even those without highly specialised mathematical knowledge may construct their own charts. It deals with both Cartesian abacs and alignment charts and contains a large number of practical examples in mechanics, physics and electrical engineering. This edition has been specially adapted for English readers.

 $8\frac{1}{2}\times5\frac{1}{2}$  235 pp. Illustrated 35s. net By post 35s.10d.

NOW READY from booksellers

Iliffe & Sons Ltd., Dorset House, Stamford St., London, S.E.1



\* \* FOR BOOKS # #

All new Books available on day of publication. Secondhand and rare Books on every subject. Stock of over three million volumes.

JOIN THE SCIENTIFIC BOOK CLUB! You buy Books published at 10/6, 12/6, 15/for ONLY 4/-! Write for details!

119-125 CHARING CROSS ROAD, LONDON, W.C.2 Gerrard 5660 (20 lines) \* Open 9-6 (Thurs. 9-7)

Nearest Station: Tottenham Court Road 

5mm. & 7.5mm. Pea Bulbs

CAP. L.E.S. to British Standard 98/E5. Diameter 5mm. Length 8mm. BALLOONS, Tubular 5mm. Spherical 7.5mm. OVERALL LENGTH. Tubular 15mm. ± 1mm. Spherical 16mm.

RATINGS. Voltages up to 24 volts.

Vitality Bulbs Ltd., Neville Place, London, N.22



Subminiature and all other indicator types.

Phone: BOWes Park 0016

# RADIO HAM SHACK Inc.

368 GREENWICH ST., NEW YORK, N.Y., U.S.A. CABLES: HAMSHACK, NEWYORK SPECIALISTS IN MILITARY & COMMERCIAL ELECTRONICS EQUIPMENT:

AIRCRAFT - GROUND - MARINE - MOBILE

LARGEST STOCKISTS IN THE WORLD

WE SELL WE BUY

TRANSMITTERS AND RECEIVERS					
APN-1	Altimeter aircraft				
ARB	Receiver aircraft	195-9050 KC			
ARC-1 ARC-3	Tranceiver aircraft	100-156 MC			
	Tranceiver aircraft Tranceiver aircraft	100-156 MC			
ARC-4	Tranceiver aircraft Xmitter and receiver Altimeter, aircraft Glide part receiver Radio company airborne	140-144 MC			
ARC-5	Amitter and receiver	TE-MK-HE-AHA			
ARN-1 ARN-5	Clide path receiver	220 8.935 MO			
ARN-6	Radio compass aircoraft Radio compass aircraft Receiver, aircraft Sonobuoy receiver Transmitter Transmitter Transmitter, marine Receiver	100-1750 KC			
ARN-7	Radio compass aircraft	100-1750 KC			
ARR-2	Receiver, aircraft	234-258 MC			
ARR-3	Sonobuoy receiver	60-72 MC-FM-			
ART-13	Transmitter	200KC-18 MC			
BC-191 BC-223	Transmitter	200 KC- 12.5 MC			
BC-223 BC-132	Transmitter, marine	2-5.2 MC			
BG-342	Receiver	1.7-18 MC 1.2-18 MC			
BC-348	Receiver	200 KC-18 MC			
		200 KC-18 MC			
		420-500 MC			
BC-611	Handy talky	3-6 MC			
BC-610	Transmitter	2-18 MO			
BC-639	Handy talky Transmitter Receiver Transmitter	100-156 MC			
BC-640 BC-1023	Transmitter Marker Beacon receiver	100-158 MC 75 MO			
BC-1050	Beacon receiver	195-420 KC			
CRC-7	Handy talky	140 KR MICT			
CRT-3	Xmitter, emergency	500 KC-8280 KC			
DAB	Xmitter, emergency Direction finder ground Direction finder marine Transeiver/direct. finder Transmitter	2-18.1 MC			
DAK	Direction finder marine	250-1500 KC			
DAV-2	Tranceiver/direct. under	2.3-4.5 MO 2-20 MO 1.5-12.5 MO			
	Transmitter Tranceiver	1 5-19 5 MC			
FRC-1 GRC-9	Tranceiver	2.0-32.0 200			
MN-26	Tranceiver Radio compass Beacon trancer, ground	150 KC-12 MC			
PPN-1	Beacon trancvr. ground	214-234 MC			
RAIODB RAK-7	Compass receiver	150 KC-10 MC			
RAK-7	Receiver	10-600 KO			
RAL-7 RBZ	Receiver nortable	2.5 8 MO			
RC-103	Recyr glide path	108.3-110.3 MO			
RC-192	IFF systems	160-186 MC			
SCR-269G	Radio compass	200-1750 KC			
SCR-274N	Airborne command sets	LF-MF-HF-VHF			
SCR-284 SCR-291	Rec/xmitter, mobile	1 X-30 MC			
SCR-300	Trangelver portable	40-48 MC FM			
SCR-503	Radio direction finder	100-3000 KC			
SCR-506 SCR-508	Receiver/transmitter	2-6 MO			
SCR-508	Recr/xmitter, mobile	20-27.9 MC FM			
SCR-509 SCR-510 SCR-511 SCR-522 SCR-536	Radio compass Beacon tranevr. ground Compass receiver Receiver Receiver Receiver Receiver, portable Recvr., glide path IFF systems Radio compass Radio compass Radio compass Radio compass Radio compass Radio direction finder Traneeiver, portable Radio direction finder Receiver/transmitter Receiver/transmitter Receiver/transmitter Traneeiver Traneeiver Traneeiver Traneeiver Traneeiver Traneeiver Traneeiver Traneeiver Traneeiver	3.8-5.8 MC 1.5-30 MC 40-48 MC FM 100-3000 KC 26-6 MC 20-27.9 MC FM 20-27.9 MC FM 20-27.9 MC FM			
80K-310	Tranceiver, mobile Tranceiver, portable	20-21.9 MC FM			
SCR_522	Tranceiver, portable Tranceiver, mobile	2-6 MO 100-156 MC			
SCR-536	Handy talky	3-6 MC			
SCR-543	Tranceiver, mobile	168-445 MO			
SCR-555	Tranceiver, mobile Radio direction finder	18-65 MO			
SCR-578	Transmitter Receiver/transmitter	500 KC			
SCR-608 SCR-609	Tranceiver	27-38.9 MC FM			
SCR-610	Tranceiver	27-38.9 MO FM			
SCR-625	Port. metal detector				
SCR-694		3.8-6.5 MO			
SCR-718	Altimeter, high alt.	0-40,000 FT			
TBY	Tranceiver Altimeter, high alt. Transmitter, portable Receiver/transmitter	28-80 MO 1.5-12 MO 70-99.9 MO FM 230-250 MO FM			
TRC-1-3-4	Radio relay station	70-99.9 MC FM			
TRC-8-11-12	Radio relay station	230-250 MC FM			
TRC-10	Tranceiver, portable	2-12 110			
VRC-3	Tranceiver	40-48 MC FM 0-240 MC 2-8 MC			
19 MK-2 27AA	Transmitter, portable Receiver/transmitter Radio relay station Radio relay station Tranceiver, portable Tranceiver Tranceiver Transmitter 300	-500 KC 2-15 MC			
NIAN	Transmitter 500.	OUT ALO E-NO MIC			
VALVEC					

### **VALVES**

INDUSTRIAL AND	MILITARY	TYPES
----------------	----------	-------

HADOSIMAL	A		
Receiving		e Regula	
Transmitting		Rectific	ers
Klystrons		vitching	
Magnetrons	Photot	:ubes	
Thyratrons	Ignatro		
Cathode Ray	Transis	tors	
Microphones	Keys		dsets
BMC-1 MASK	J-37	H-16U	HI IMP.
T-17 HAND	J-38	HS-23	HI IMP.
T-30 THROAT	J-45	HS-30	LOW IMP.
T-32 DESK	J-47	RS-33	LOW IMP.
T-45 LIP	J-48		LOW IMP.
MANY OTHERS	AVAILABL	E FROM	STOCK

Over one million tubes of all types in stock. Your inquiries will be promptly answered.

	RADAR	
APA-10	Panoramic adaptor	.5-3000 MC
APA-11	Pulse analyser	
APA-16	Bombsight marker	
APA-17	Direction finder	.25-1 KMC
APA-23	Auto, sig. recorder	100 2 10.20
APA-38	Panoramic adaptor	10 MC band
APN-4A	Loran	TO THE DWING
APN-4B	Loran	
APN-9	Loran, lightweight	
APN-7	Transponder, IFF	8-band
APN-19	Radar beacon	8-band
APQ-5	Blind bombing	ap contra
APR-1	Search receiver	-40-3400 MC
APR-2	Search recr/recder	15-1000 MC
APR-4	Search receiver	38-4000 MC
APR-5	Search receiver	1-3.1 KMC
APR-6	Search receiver	6 10 KMC
APS-2	Airborne search	8-band
APS-3	Airborne search	X-band
APS-4	Airborne search	X-band
APS-6	Search/gun aiming	X-band
APS-10	Airborne search/nav.	X-band
APS-13	Aircraft warning	420 MC
APS-15	Search/blind bomg	X-band
APT-4	Radar jammer	165-780 MC
APT-5	Radar jammer	
APX1/2	Transponder, IFF	157-212 MO
CPN-3	Ground beacon	8-band
CPN-6	Ground beacon	X-band
CPN-8	Ground beacon	S-band
CPN-17	Ground beacon	8-band
'SCR-682A	Harbour search	8-band
SCR-584	Ground radar	8-band
SCR-602	Ground radar	220 M.C
SCR-720	Radar aircraft	8-band
TPL	Mobile ground	S-band
TPS-1	Ground portable	1100 MC
UPN-1	Radar, beacon, IFF	S-band
UPN-2	Radar, beacon, IFF	8-band
	SL-SN-SO-SQ Navy Radar	
VC-VD-VE-VF	VG remote radar repeaters	

Туре	Used with	Type		Used with
BD-77	BC-191	MG-149H		
BD-86		MG-153F		
BD-94		MP-10G		TA-2J-24
DA-19A	RTA-1B	PE-59		SCR-240
DM-21	BC-312	PE-73		BC-375
DM-28	BC-348	PE-75		MANY
DM-32	COMMAND	PE-77		EE-97
DM-33	COMMAND	PE-86		RC-19
DM-34 -	SCR-508	PE-94		8CR-522
DM-35	SCR-508	PE-95		SCR-499
DM-36	SCR-508	PE-98		SCR-522
DM-37	SCR-508	PE-101		SCR-515
DM-40	SCR-506	PE-103		SCR-284
DM-41	SCR-506	PE-104		SCR-284
DM-42	SCR-506	PE-108		SCR-543
DM-43	SCR-506	PE-109		SCR-269
DM-53	RC-103	PE-125		SCR-245
DM-64	SCR-808	PE-218		SCR-519A
DM-65	SCR-808	PE-237	80	R-694 and
DY-1	ARR-2X		**	GRC-9
DY-2	ARR-2	PU-7		VARIOUS
DY-9	ARC-1	PU-16		VARIOUS
DY-10	ARC-4	800-1		VARIOUS
DY-11	ART-13	PE-110		SCR-534
DY-12	ART-13	PE-113		SCR-518
DY-17	ART-13	PU-6/TPS	-1	TP8-3
DY-21	ARC-3	PP-4		APQ
DY-22	ARC-3	PP-51		APQ
GN-35		PP-87		APT-4
GN-37	SCR-178	PP-104		APT-5
GN-45	SCR-284	RA-34		BC-191
GN-50	PE-162	RA-38		SCR-268
GN-58	SCR-694	RA-42		BC-639
HRU-28		RA-62 RA-87	m	SCR-624 ELETYPE
MG-149F		KA-87	- T	EDETYPE
TE	LEBUONE AN	ID TELE	CRAP	10

DYNAMOTORS-GENERATORS-INVERTERS

HRU-28 MG-149F TELEPHONE AND TELEGRAPH TELEPHONE AND TELEGRAPH

CW ink tape recorder
BD-71
6 line switchboard
BD-72
12 line switchboard
EE-8
Field phone
EE-65
EE-99
Telephone repeater
EC-261
Code oscillator
TG-10
TG-10
TG-10
TG-14
Code practice keyer
TP-9
Civilian and military telephone and telegraph
centrals, carriers, switchboards, facsimile
and teletype.

centrals, car

RADIO HAM SHACK is proud of its reputation founded on years of efficient, reliable

service to our overseas clients.

Fifty thousand square feet of testing laboratories, reconditioning shops and warehouses is your assurance of the very finest service and stock. All our equipment and material are pretested and checked out with a full money-back or replacement guarantee. Complete inspection facilities are available on our premises.

TEST	EQUIPMENT	
Power a	nd freq. meter	

TS-3/AP		0.1.1
	Power and freq. meter	S-band
TS-3/AP TS-7/ASQ TS-10/APN	Magnetic compensator Altimeter test set Standing wave ind. Sig. gen. freq. mtr. Sig. gen. pwr, mtr. Fluymeter	70 I M
TS-10/APN	Altimeter test set	Delay line
TS-12/AP TS-13/AP	Standing wave ind. A	·band VSWR X-band
TS-13/AP	Sig. gen. freq. mtr.	X-band
TS-14/AP	Sig. gen. pwr. mtr.	8-band
TS-15/AP		4.5K GAUSS
TS-16/APN TS-18/AP	Altimeter test set	340-7250 <b>CYO</b> 100:1-15:1
TS-18/AP	Voltage divider	100:1-15:1
TS-18/AP TS-19/APQ-5 TS-23/APN TS-24/ARR-2	Calibrator	491.04 MC
TS-23/APN	Altimeter test set	
TS-24/ARR-2	Test oscillator Line test set 0-50 MJ	246 MC
TS-27/TSM TS-28/UPN TS-32/TRC-1	Tine test set 0.50 Mi	GG, .1-3 MFD
TO DO ITTON	Synchroscope	30, 12 0 111 2
mg oo mpg 1	Test oscillator 1 KC F	M, 70-100 MC
TS-32/TRU-1	Test osculator I AC F	m, 10-100 MC
TS-88/AP TS-34/AP	Frequency meter	X-band
TS-34/AP	Portable oscilloscope	Fast sweep
TS-35/AP	Sig. gen. pwr. and freq. mt	. X-band
TS-36/AP	Sig. gen. pwr. and freq. mt. Power meter	X-band
TS-45/APM-3	Power and freq. meter	X-band
TS-48/AP	Frequency meter	S-band
TS-47/APR	Signal generator	40-500 MC
TS-46/AP TS-47/APR TS-51/APG-4	Goniometer	10 0 11 -0
TS-56/AP		·L-band
TO SO (A DM	Standing wave ind.	High ait.
TS-59/APN TS-61/AP	Delay line altimeter Echo box	S-band
TS-01/AF	ECHO DOX	
TS-62/AP	Echo box	X-band
TS-67/ARN-5	U/with RC103/AKNB	
TS-62/AP TS-62/AP TS-67/ARN-5 TS-69/AP TS-74/UPM	Echo box U/with RC103/ARN5 Calibrator freq. meter Attenuator and phantom at Test meter Wave guide kit Phantom antenna	.4-1KMO
TS-74/UPM	Attenuator and phantom at	at. B-band
TS-75/U TS-76/APM-3 TS-78/U	Test meter	U/with TB76
TS-76/APM-3	Wave guide kit	U/with TS45
TS-78/17	Phantom antenna Voltage divider X	100-156 MC
TS-89/AP	Voltage divider Y	and 8-bands 050-1110 MC
TR-01/TDC 1	Echo box	050-1110 MC
TO-DI/AFS-L	Broad band alignment.	20-250 MC
TA OO AR	Danada vanistas	20-250 MC 22.85:1
15-88/AF	Decade resistor	22.00:1
TS-89/AP TS-91/TPS-1 TS-92/AP TS-98/AP TS-100/AP	Oscilloscope circular sweep	907 0 75
TS-102/AP TS-108/AP	Range calibrator Sine wa RF dummy load	ve 327.8 KO
TS-108/AP	RF dummy load	I-band
TS-110/AP TS-111/CP TS-117/GP	Echo box	S-band
TS-111/CP		S-band
TS-117/GP	Wavemeter, absorption RF watt meter 20-1000	S-band
TS-118/AP	RF watt meter 20-1000	MCL 5-500 W
TEC. 100/ITTD	Sig. gen. pwr. meter	X-band
TS-120/UP TS-125/AP	Power moter	S-band
TS-125/AP	Power meter Radar range calibrator	ON VID PIDG
TS-126/AP	Radar range cambrator	DAY GON MO
TS-127/U	Frequency meter	870-725 MC
TS-120/AF TS-127/U TS-131/AF TS-133/UPM-1	Frequency meter Field strength meter	375-725 MC 20-3000 MC 115-235 MC 460-570 MC
TS-133/UPM-1	Wavemeter	115-235 MC
TS-135/UPM-1 TS-134/UPM-1 TS-146/UP TS-148/UP TS-155/UP	Wavemeter	460-570 MC
TS-146/UP	FM Sig. gen. wave and pwr. Sig. gen. pwr. freq. meter Spectrum analyser	mtr. X-band
TS-147/UP	Sig. gen. pwr. freq. meter	X-band
TS-148/TTP	Spectrum analyser	X-band
THE TERVITO	Pulse generator	M-hand
TS-159/TPX	Gia con nun frag min	150-900 MC
	pig. gen. pwr. ned. mm.	100-200 BLO
TS-170/ARN-5	Test Oscillator	332.6-335 MC
TS-170/ARN-5 TS-173/UR	Sig_gen. pwr. freq. mtr. Test oscillator Frequency meter	90-450 MC
TS-170/ARN-5		90-450 MO 20-280 MO
TS-170/ARN-5		332.6-335 MO 90-450 MO 20-280 MO 85-1000 MO
TS-170/ARN-5		332.6-335 MC 90-450 MC 20-280 MC 85-1000 MC 157-187 MC
TS-170/ARN-5		85-1000 MC 157-187 MC 400-430 MC
TS-170/ARN-5		85-1000 MC 157-187 MC 400-430 MC
TS-170/ARN-5		20-280 MC 85-1000 MC 157-187 MC 400-430 MC 8-band
TS-170/ARN-5 TS-173/UB TS-174/U TS-175/U TS-182/UP TS-184/AP TS-192/CPM-4 TS-204/AP	Frequency calibrator Frequency calibrator Signal generator Echo box Wavemeter Reflectometer	20-280 MC 85-1000 MC 157-187 MC 400-430 MC 8-band
TS-170/ARN-5 TS-173/UB TS-174/U TS-175/U TS-182/UP TS-184/AP TS-192/CPM-4 TS-204/AP	Frequency calibrator Frequency calibrator Signal generator Echo box Wavemeter Reflectometer	20-280 MC 85-1000 MC 157-187 MC 400-430 MC 8-band
TS-170/ARN-5 TS-173/UB TS-174/U TS-175/U TS-182/UP TS-184/AP TS-192/CPM-4 TS-204/AP	Frequency calibrator Frequency calibrator Signal generator Echo box Wavemeter Reflectometer	20-280 MC 85-1000 MC 157-187 MC 400-430 MC 8-band
TS-170/ARN-5 TS-173/UB TS-175/U TS-182/UP TS-182/UP TS-192/CPM-4 TS-204/AP TS-218/UP TS-226/AP	Frequency calibrator Frequency calibrator Signal generator Echo box Wavemeter Reflectometer Tuned cavity Wattmeter to K KW Wavemeter	20-280 MC 85-1000 MC 157-187 MC 400-430 MC 8-band
TS-170/ARN-5 TS-173/UB TS-175/U TS-182/UP TS-182/UP TS-192/CPM-4 TS-204/AP TS-218/UP TS-226/AP	Frequency calibrator Frequency calibrator Signal generator Echo box Wavemeter Reflectometer Tuned cavity Wattmeter to K W Wavemeter Altimeter calibrator Locan big reperator	20-280 MO 85-1000 MO 157-187 MC 400-430 MC 8-band X-band 400-425 MO 215-275 MC Delay line 1700-2010 KC
TS-170/AKN- TS-173/UB TS-174/U TS-182/UP TS-182/UP TS-192/CPM-4 TS-204/AP TS-204/AP TS-26/AP TS-250/APN TS-250/APN TS-250/APN	Frequency calibrator Frequency calibrator Signal generator Echo box Wavemeter Reflectometer Tuned cavity Wattmeter to K KW Wavemeter Altimeter calibrator Loran sig. generator	20-280 MO 85-1000 MO 157-187 MC 400-430 MC 8-band X-band 400-425 MO 215-275 MC Delay line 1700-2010 KC
TS-170/AKN- TS-173/UB TS-174/U TS-182/UP TS-182/UP TS-192/CPM-4 TS-204/AP TS-204/AP TS-26/AP TS-250/APN TS-250/APN TS-250/APN	Frequency calibrator Frequency calibrator Signal generator Echo box Wavemeter Reflectometer Tuned cavity Wattmeter to K KW Wavemeter Altimeter calibrator Loran sig. generator	20-280 MO 85-1000 MO 157-187 MC 400-430 MC 8-band X-band 400-425 MO 215-275 MC Delay line 1700-2010 KC
TS-170/AKN- TS-173/UB TS-174/U TS-182/UP TS-182/UP TS-192/CPM-4 TS-204/AP TS-204/AP TS-26/AP TS-250/APN TS-250/APN TS-250/APN	Frequency calibrator Frequency calibrator Signal generator Echo box Wavemeter Reflectometer Tuned cavity Wattmeter to K KW Wavemeter Altimeter calibrator Loran sig. generator	20-280 MC 85-1000 MC 157-187 MC 400-430 MC 8-band 400-425 MC 216-275 MC Delay line 1700-2010 KC X-band
TS-170/AKN- TS-173/UE TS-174/U TS-175/U TS-184/AP TS-204/AP TS-204/AP TS-204/AP TS-226/AP TS-250/APN TS-251/UP TS-251/UP TS-259/AP TS-259/AP	Frequency calibrator Frequency calibrator Signal generator Echo box Wavemeter Reflectometer Tuned cavity Wattmeter to K KW Wavemeter Altimeter calibrator Loran sig. generator	20-280 MO 85-1000 MO 157-187 MC 400-430 MC 8-band X-band 400-425 MO 215-275 MC Delay line 1700-2010 KC
TS-170/AKN- TS-173/UE TS-174/U TS-175/U TS-184/AP TS-204/AP TS-204/AP TS-204/AP TS-226/AP TS-250/APN TS-251/UP TS-251/UP TS-259/AP TS-259/AP	Frequency calibrator Frequency calibrator Signal generator Echo box Wavemeter Reflectometer Tuned cavity Wattmeter to K KW Wavemeter Altimeter calibrator Loran sig. generator	20-280 MG 85-1000 MG 157-187 MC 400-430 MG S-band X-band 400-425 MG 218-278 MG Delay line 1700-2010 KG X-band X-band
TS-170/AKN- TS-173/UE TS-174/U TS-175/U TS-184/AP TS-204/AP TS-204/AP TS-204/AP TS-226/AP TS-250/APN TS-251/UP TS-251/UP TS-259/AP TS-259/AP	Frequency calibrator Frequency calibrator Signal generator Echo box Wavemeter Reflectometer Tuned cavity Wattmeter to K KW Wavemeter Altimeter calibrator Loran sig. generator	20-280 MG 85-1000 MG 157-187 MC 400-430 MG 8-band X-band 400-425 MG 216-278 MG Delay line 1700-2010 KC X-band X-band S-band
TS-170/ARM-5 TS-173/UB TS-174/UT TS-182/UP TS-182/UP TS-184/AP TS-204/AP TS-204/AP TS-205/APM-4 TS-250/APM TS-	Fréquency calibrator Frèquency calibrator Signal generator Signal generator Signal generator Signal generator Echo box Wavemeter Reflectometer Tuned cavity Wattmeter to K KW Wattmeter to K KW Altimeter calibrator Loran sig, generator Sig, gen, pwr. and freq, mtz FM signal generator Sig, gen, wattmeter Ktal rect. test set Echo box Test set Test set	20-280 MG 85-1000 MG 157-187 MC 400-430 MG S-band X-band 400-425 MG 218-278 MG Delay line 1700-2010 KG X-band X-band
TS-170/ARM-5 TS-173/UB TS-174/UT TS-182/UP TS-182/UP TS-184/AP TS-204/AP TS-204/AP TS-205/APM-4 TS-250/APM TS-	Frequency calibrator Frequency calibrator Signal generator Echo box Wavemeter Reflectometer Tuned cavity Wattmeter to K KW Wavemeter Altimeter calibrator Loran sig. generator Big. gen. pwr. and freq. mtr FM signal generator Big. gen. wuttmeter Xtal rect. test set Echo box Test set Multimeter	20-289 MC 385-1000 MC 157-187 MC 400-430 MC 8-band X-band 400-425 MC Delay line T/00-2010 KC X-band X-band X-band X-band MC MC MC MC
TS-170/AKN- TS-173/UB TS-174/U TS-182/UP TS-184/AP TS-192/UPM-4 TS-204/AP TS-281/UP TS-281/APM-4 TS-251/UP	Fréquency calibrator Frèquency calibrator Signal generator Signal generator Signal generator Signal generator Bendo box Wavemeter Tuned cavity Wavemeter Watmeter to K KW Wavemeter Watmeter to K KW Wavemeter Watmeter to K KW Wavemeter Signal generator	20-280 MG 85-1000 MG 157-187 MC 400-430 MG 8-band X-band 400-425 MG 216-278 MG Delay line 1700-2010 KC X-band X-band S-band
TS-170/AKN- TS-173/UB TS-174/U TS-182/UP TS-184/AP TS-192/UPM-4 TS-204/AP TS-281/UP TS-281/APM-4 TS-251/UP	Frequency calibrator Frequency calibrator Signal generator Echo box Wavemeter Reflectometer Tuned cavity Wattmeter to K KW Wavemeter Altimeter calibrator Loran sig. generator Big. gen. pwr. and freq. mtr FM signal generator Big. gen. wuttmeter Xtal rect. test set Echo box Test set Multimeter Sweep generator Frequency meter	20-289 MC 385-1000 MC 157-187 MC 400-430 MC 8-band X-band 400-425 MC Delay line T/00-2010 KC X-band X-band X-band X-band MC MC MC MC
TS-170/ARN- TS-173/U- TS-125/UF TS-125/UF TS-1	Frequency calibrator Frequency calibrator Signal generator Echo box Wavemeter Reflectometer Tuned cavity Wattmeter to K KW Wavemeter Altimeter calibrator Loran sig. generator Big. gen. pwr. and freq. mtr FM signal generator Big. gen. wuttmeter Xtal rect. test set Echo box Test set Multimeter Sweep generator Frequency meter	20-289 MC 385-1000 MC 157-187 MC 400-430 MC 8-band X-band 400-425 MC Delay line T/00-2010 KC X-band X-band X-band X-band MC MC MC MC
T8-170/JAK-1 T8-175/UE T8-175/UE T8-175/UF T8-125/UF T8-125/UF T8-125/UF T8-225/JAP T8-225/JAP T8-225/JAP T8-225/JAP T8-225/UF T8-2	Frequency calibrator Frequency calibrator Signal generator Echo box Wavemeter Reflectometer Tuned cavity Wattmeter to K KW Wavemeter Altimeter calibrator Loran sig. generator Big. gen. pwr. and freq. mtr FM signal generator Big. gen. wattmeter Xtal rect. test set Echo box Test set Multimeter Sweep generator Frequency meter Multimeter Voltameter	20-289 MU 58-1000 MG 157-187 MC 400-430 MG 8-band X-band 400-425 MC 215-275 MC Delay line 1700-2010 KC X-band X-band X-band X-band X-band X-band X-band X-band X-band X-band X-band X-band X-band X-band
T8-170/JAK-1 T8-175/UE T8-175/UE T8-175/UF T8-125/UF T8-125/UF T8-125/UF T8-225/JAP T8-225/JAP T8-225/JAP T8-225/JAP T8-225/UF T8-2	Frequency calibrator Frequency calibrator Signal generator Echo box Wavemeter Reflectometer Tuned cavity Wattmeter to K KW Wavemeter Altimeter calibrator Loran sig. generator Big. gen. pwr. and freq. mtr FM signal generator Big. gen. wattmeter Xtal rect. test set Echo box Test set Multimeter Sweep generator Frequency meter Multimeter Voltameter	20-289 MC 385-1000 MC 157-187 MC 400-430 MC 8-band X-band 400-425 MC Delay line T/00-2010 KC X-band X-band X-band X-band MC MC MC MC
T8-170/JAK-1 T8-173/UE T8-175/UF T8-125/UF T8-125/UF T8-125/UF T8-125/UF T8-225/JAP T8-225/JAP T8-225/JAP T8-225/JAP T8-225/JAP T8-23/JAP T8-23/JAP T8-23/JAP T8-23/JAP T8-23/JAP T8-25/JAP T8-	Frequency calibrator Frequency calibrator Signal generator Echo box Wavemeter Reflectometer Tuned cavity Wattmeter to K KW Wavemeter Altimeter calibrator Loran sig. generator Big. gen. pwr. and freq. mtr FM signal generator Big. gen. wuttmeter Xtal rect. test set Echo box Test set Multimeter Sweep generator Frequency meter Multimeter Voltmeter Andlo oscillator Vac, tube voltmeter	20-289 MO 157-187 MC 400-430 MG 8-band X-band 400-425 MC 215-275 MC Delay line 1700-2010 KC X-band X-band S-band 400-420 MC 5-65 MC
T8-170/JAK-1 T8-173/UE T8-175/UF T8-125/UF T8-125/UF T8-125/UF T8-125/UF T8-225/JAP T8-225/JAP T8-225/JAP T8-225/JAP T8-225/JAP T8-23/JAP T8-23/JAP T8-23/JAP T8-23/JAP T8-23/JAP T8-25/JAP T8-	Frequency calibrator Frequency calibrator Signal generator Echo box Wavemeter Reflectometer Tuned cavity Wattmeter to K KW Wavemeter Altimeter calibrator Loran sig. generator Big. gen. pwr. and freq. mtr FM signal generator Big. gen. wuttmeter Xtal rect. test set Echo box Test set Multimeter Sweep generator Frequency meter Multimeter Voltmeter Andlo oscillator Vac, tube voltmeter	20-289 MO 157-187 MC 400-430 MG 8-band X-band 400-425 MC 215-275 MC Delay line 1700-2010 KC X-band X-band S-band 400-420 MC 5-65 MC
TS-170/ARN- TS-173/U- TS-125/UF TS-125/UF TS-185/UF TS-185/UF TS-185/UF TS-185/UF TS-185/UF TS-185/UF TS-185/UF TS-185/UF TS-287/ARN TS-285/UF TS-385/UF TS-	Frequency calibrator Frequency calibrator Signal generator Echo box Wavemeter Reflectometer Tuned cavity Wattmeter to K KW Wavemeter Altimeter calibrator Loran sig. generator Big. gen. pwr. and freq. mtr FM signal generator Big. gen. wuttmeter Xtal rect. test set Echo box Test set Multimeter Sweep generator Frequency meter Multimeter Voltmeter Andlo oscillator Vac, tube voltmeter	20-289 MO 157-187 MC 400-430 MG 8-band X-band 400-425 MC 215-275 MC Delay line 1700-2010 KC X-band X-band S-band 400-420 MC 5-65 MC
T8-170/JAK-1 T8-173/UE T8-175/UF T8-125/UF T8-125/UF T8-125/UF T8-125/UF T8-125/UF T8-225/JAP T8-225/JAP T8-225/JAP T8-225/JAP T8-225/UF T8-225/UF T8-225/UF T8-225/UF T8-225/UF T8-225/UF T8-225/UF T8-225/UF T8-225/UF T8-225/UF T8-25/U	Frequency calibrator Frequency calibrator Signal generator Echo box Wavemeter Reflectometer Tuned cavity Wattmeter to K KW Wavemeter Altimeter calibrator Loran sig. generator Big. gen. pwr. and freq. mtr FM signal generator Big. gen. wuttmeter Xtal rect. test set Echo box Test set Multimeter Sweep generator Frequency meter Multimeter Voltmeter Andlo oscillator Vac, tube voltmeter	20-289 MO 157-187 MC 400-430 MG 8-band X-band 400-425 MC 215-275 MC Delay line 1700-2010 KC X-band X-band S-band 400-420 MC 5-65 MC
TS-170/JARN- TS-173/U- TS-125/UF TS-125/UF TS-	Frequency calibrator Frequency calibrator Signal generator Echo box Wavemeter Reflectometer Tuned cavity Wattmeter to K KW Wavemeter Altimeter calibrator Loran sig. generator Big. gen. pwr. and freq. mtr FM signal generator Big. gen. wuttmeter Xtal rect. test set Echo box Test set Multimeter Sweep generator Frequency meter Multimeter Voltmeter Andlo oscillator Vac, tube voltmeter	20-289 MO 157-187 MC 400-430 MG 8-band X-band 400-425 MC 215-275 MC Delay line 1700-2010 KC X-band X-band S-band 400-420 MC 5-65 MC
T8-170/JARN- T8-173/UE T8-175/UF T8-125/UF T8-125/UF T8-125/UF T8-125/UF T8-125/UF T8-225/JAP T8-225/JAP T8-225/JAP T8-225/JAP T8-225/JAP T8-23/UF T8-23/UF T8-23/UF T8-23/UF T8-23/UF T8-23/UF T8-23/UF T8-23/UF T8-23/UF T8-23/UF T8-23/UF T8-30/UF	Fréquency calibrator Fréquency calibrator Signal generator Signal generator Signal generator Signal generator Refiectometer Tuned cavity Wavemeter Altimeter calibrator Loran sig, generator Sig, gen, pwr. and freq. mit FM signal generator Sig, gen, wttmeter Ktal rect. test set Echo box Test set Wuttimeter Sweep generator Frequency meter Multimeter Audito oscillator Vac, tube voltmeter Megohmetef Wheatstone bridge Tube tester voltohmeter Signal generator	20-289 MO 157-187 MC 400-430 MG 8-band X-band 400-425 MC 215-275 MC Delay line 1700-2010 KC X-band X-band S-band 400-420 MC 5-65 MC
T8-170/JARN- T8-175/UF T8-125/UF T8	Fréquency calibrator Frèquency calibrator Signal generator Signal generator Signal generator Signal generator Beho box Wavemeter Reflectometer Tuned cavity Wattmeter to K KW Wavemeter Altimeter calibrator Loran sig. generator Sig. gen. pwr. and req. mtr FM signal generator FM signal generator Signal generator FM signal generator FM signal generator Sweep generator Fed set set Echo box Test set Multimeter Sweep generator Frequency meter Multimeter Voltameter Voltameter Voltameter Wheatstone bridge Wheatstone bridge Tube tester voltohmeter Signal generator Dynamotor test set	20-289 MU 187-187 MC 187-187 MC 400-430 MG 8-band X-band 400-425 MC 215-278 MC Delay line 700-2010 KC 100 KC 100 KC 100 MEG 00 KC-32 MC
T8-170/JAK-1 T8-175/UF T8-175/UF T8-125/UF T8-125/UF T8-125/UF T8-125/UF T8-125/UF T8-125/UF T8-25/UF T8-25/UF	Fréquency calibrator Fréquency calibrator Signal generator Signal generator Signal generator Signal generator Echo box Wavemeter Reflectometer Tuned cavity Wavemeter Altimeter calibrator Loran sig. generator Sig. gen. pwr. and freq. mit FM signal generator Sig. gen. wuttmeter Ktal rect. test set Echo box Test set Echo box Test set Multimeter Sweep generator Frequency meter Multimeter Voltmetel illator Vac. tube voltmeter Megohmeter Wheatstone bridge Tube tester voltohmeter Signal generator Dynamotor test set Generator Dynamotor test set Generator Dynamotor test set	20-289 MU 157-187 MC 157-187 MC 400-430 MG 8-band A-band 400-425 MC 215-275 MC 215-275 MC 215-275 MC X-band X-band X-band 5-band 400-420 MC 5-65 MC 100 MEG 0-10 MEG 0-10 MEG 470 MC 470 MC
T8-170/ARN- T8-175/UF T8-128/UF T8-128/UF T8-128/UF T8-128/UF T8-128/UF T8-128/UF T8-128/UF T8-128/UF T8-128/UF T8-28/JAP T8-28/JAP T8-28/JAP T8-28/JUF T8-28/JUF T8-28/JUF T8-28/JUF T8-28/JUF T8-28/UF T8-38/UF	Frequency calibrator Frequency calibrator Signal generator Signal generator Signal generator Echo box Wavemeter Reflectometer Tuned cavity Wattmeter to K KW Wavemeter Attimeter calibrator Loran sig. generator Sig. gen. pwr. and freq. mtr FM signal generator Sig. gen. wattmeter Xxal rect. test set Echo box Kuttmeter Kuttmeter Kuttmeter Kuttmeter Wellender generator Frequency meter Multimeter Volumeter Audio oscillator Vac, tube voltmeter Megohmeter Wheatstone bridge Wheatstone bridge Tube tester voltohmeter Signal generator Dynamotor test set Generator Signal generator Dynamotor test set Generator Signal generator	20-289 MU 187-187 MC 187-187 MC 400-430 MG 8-band X-band 400-425 MC 215-278 MC Delay line 700-2010 KC 100 KC 100 KC 100 MEG 00 KC-32 MC
T8-170/JAK-1 T8-175/UF T8-175/UF T8-125/UF T8-125/UF T8-125/UF T8-125/UF T8-125/UF T8-125/UF T8-25/JAP T8-35/JAP T8-35/JA	Frequency calibrator Frequency calibrator Signal generator Signal generator Signal generator Echo box Wavemeter Reflectometer Tuned cavity Wattmeter to K KW Wavemeter Attimeter calibrator Loran sig. generator Sig. gen. pwr. and freq. mtr FM signal generator Sig. gen. wattmeter Xxal rect. test set Echo box Kuttmeter Kuttmeter Kuttmeter Kuttmeter Wellender generator Frequency meter Multimeter Volumeter Audio oscillator Vac, tube voltmeter Megohmeter Wheatstone bridge Wheatstone bridge Tube tester voltohmeter Signal generator Dynamotor test set Generator Signal generator Dynamotor test set Generator Signal generator	20-289 MU 157-187 MC 157-187 MC 400-430 MG 8-band A-band 400-425 MC 215-275 MC 215-275 MC 215-275 MC X-band X-band X-band 5-band 400-420 MC 5-65 MC  100 KC 0-1000 MEG 0-10 MEG 0-10 MEG 470 MC 470 MC 100-156 MC
TS-170/ARN- TS-173/U- TS-125/UP TS-125/UP TS-1	Frequency calibrator Frequency calibrator Signal generator Signal generator Signal generator Signal generator Reflectometer Tuned cavity Wavemeter Attimeter to K KW Wavemeter Attimeter calibrator Loran sig. generator FM signal generator Frequency meter Multimeter Sweep generator Frequency meter Multimeter Voltameter Andio oscillator Vac, tube voltumeter Megohmeter Wheatstone bridge Thub tester voltohmeter Signal generator	20-289 MU 187-187 MC 400-433 MG 8-band 400-425 MG 216-278 MC Delay line 1700-2010 KC X-band X-band 3-band 400-420 MC 5-65 MC 100 KC 0-1000 MEG 00 KC-32 MC 470 MC 100-156 MC
T8-170/JARN- T8-173/U- T8-175/U- T8-125/U- T8-125/U- T8-125/U- T8-125/U- T8-125/U- T8-125/U- T8-28/JAP T8-28/JAP T8-28/JAP T8-28/JAP T8-28/JAP T8-28/JAP T8-28/JAP T8-28/U- T8-25/JAP T8-28/U- T8-25/JAP T8-28/U- T8-25/JAP T8-28/U- T8-25/JAP T8-28/U- T8-25/JAP T8-28/U- T8-25/JAP T8-28/U- T8-25/JAP T8-28/U- T8-25/JAP T8-28/U- T8-25/U- T8-36/U- T8-	Frequency calibrator Frequency calibrator Signal generator Signal generator Signal generator Signal generator Signal generator Signal generator Tuned cavity Wattmeter to K KW Wattmeter to K KW Altimeter calibrator Loran sig, generator Sig, gen, pwr. and freq, mtr FM signal generator Sig, gen, wattmeter Ktal rect. test set Echo box Test set Multimeter Sweep generator Frequency meter Multimeter Voltameter Andio oscillator Vac, tube voltmeter Megohmeter Tube, tester voltohmeter Signal generator Dynamotor test set Generator Signal generator	20-289 MU 187-187 MC 187-187 MC 400-430 MG 8-band A-band 400-428 MC 215-278 MC 215-278 MC 215-278 MC X-band X-band X-band 400-420 MC 5-65 MC 100 KC 0-1000 MEG 0-10 MEG 0-10 MEG 100-156 MC 100-156 MC 1-100-156 MC 1-100-156 MC
TS-170/ARN- TS-173/U- TS-125/UP TS-125/UP TS-1	Frequency calibrator Frequency calibrator Signal generator Signal generator Signal generator Signal generator Signal generator Signal generator Tuned cavity Wattmeter to K KW Wattmeter to K KW Altimeter calibrator Loran sig, generator Sig, gen, pwr. and freq, mtr FM signal generator Sig, gen, wattmeter Ktal rect. test set Echo box Test set Multimeter Sweep generator Frequency meter Multimeter Voltameter Andio oscillator Vac, tube voltmeter Megohmeter Tube, tester voltohmeter Signal generator Dynamotor test set Generator Signal generator	20-289 MU 187-187 MC 400-430 MG 8-band 400-425 MG 215-275 MC Delay line (700-2010 KC X-band 3-band 400-420 MC 5-65 MC 100 KC 0-1000 MEG 00 KC-32 MC 470 MC 100-156 MC 19-58 MC
TS-170/ARN- TS-173/U- TS-125/UP TS-125/UP TS-1	Frequency calibrator Frequency calibrator Signal generator Signal generator Signal generator Signal generator Signal generator Signal generator Tuned cavity Wattmeter to K KW Wattmeter to K KW Altimeter calibrator Loran sig, generator Sig, gen, pwr. and freq, mtr FM signal generator Sig, gen, wattmeter Ktal rect. test set Echo box Test set Multimeter Sweep generator Frequency meter Multimeter Voltameter Andio oscillator Vac, tube voltmeter Megohmeter Tube, tester voltohmeter Signal generator Dynamotor test set Generator Signal generator	20-289 MU 187-187 MC 187-187 MC 400-430 MG 8-band A-band 400-428 MC 215-278 MC 215-278 MC 215-278 MC X-band X-band X-band 400-420 MC 5-65 MC 100 KC 0-1000 MEG 0-10 MEG 0-10 MEG 100-156 MC 100-156 MC 1-100-156 MC 1-100-156 MC
T8-170/JARN- T8-173/US T8-173/US T8-175/UT T8-182/UF T8-182/UF T8-182/UF T8-182/UF T8-182/UF T8-182/UF T8-283/UF T8-383/UF T8-	Frequency calibrator Frequency calibrator Signal generator Signal generator Signal generator Signal generator Signal generator Tuned cavity Wattmeter to K KW Wattmeter to K KW Wattmeter to K KW Altimeter calibrator Loran sig, generator Sig, gen, pwr. and freq, mtr FM signal generator Sig, gen, wattmeter Ktal rect. test set Echo box Test set Multimeter Sweep generator Frequency meter Multimeter Voltameter Andio oscillator Vac, tube voltameter Miggalmeter Tyle state of the set Signal generator	20-289 MU 187-187 MC 400-430 MG 8-band 400-425 MG 215-275 MC Delay line (700-2010 KC X-band 3-band 400-420 MC 5-65 MC 100 KC 0-1000 MEG 00 KC-32 MC 470 MC 100-156 MC 19-58 MC
T8-170/ARN- T8-173/U- T8-175/U- T8-128/UP T8-128/UP T8-128/UP T8-128/UP T8-128/UP T8-128/UP T8-128/UP T8-28/IN T8-38/IN T8-38/	Frequency calibrator Frequency calibrator Signal generator Signal generator Signal generator Echo box Wavemeter Reflectometer Tuned cavity Wattmeter to K KW Wavemeter Attimeter calibrator Loran sig. generator Sig. gen. pwr. and freq. mtr FM signal generator Sig. gen. wattmeter Xtal rect. test set Electric signal generator Sig. gen. wattmeter Multimeter Sweep generator Frequency meter Multimeter Volumeter Audio oscillator Vac, tube voltmeter Westatstone bridge Wheatstone bridge Tube tester voltohmeter Signal generator Dynamotor test set Generator Signal generator	20-289 MU 187-187 MC 400-430 MG 8-band 400-425 MG 216-278 MG Delay line 700-2010 KC X-band X-band 3-band 400-420 MC 5-65 MC 100 KC 0-1000 MEG 0-10 MEG 00 KC-32 MC 470 MC 100-156 MC 100-156 MC 100-156 MC 8-band 1.9-45 MC
T8-170/ARN- T8-173/U- T8-175/U- T8-128/UP T8-128/UP T8-128/UP T8-128/UP T8-128/UP T8-128/UP T8-128/UP T8-28/IN T8-38/IN T8-38/	Frequency calibrator Frequency calibrator Signal generator Signal generator Signal generator Signal generator Signal generator Echo box Wavemeter Reflectometer Tuned cavity Wattmeter to K KW Wattmeter to K KW Altimeter calibrator Loran sig, generator Sig, gen, pwr. and freq, mts FM signal generator Sig, gen, pwr. and freq, mts FM signal generator Sig, gen, wattmeter Ktal rect. test set Echo box Test set Wiltimeter Sweep generator Frequency meter Multimeter Voltimeter Andio oscillator Vac, tube voltmeter Megolmeter Wheatstone bridge Thub tester villohmeter Signal generator	20-289 MU 157-187 MC 157-187 MC 400-430 MG 8-band X-band 400-425 MC Delay line 218-278 MC 218-278 MC 218-278 MC 218-278 MC 3-band 3-band 400-420 MC 5-65 MC  100 KC 0-1000 MEG 0-10 MEG 00 KC-32 MC 470 MC 100-156 MC 100-156 MC 8-230 MC 100-156 MC
T8-170/JARN- T8-173/U- T8-175/U- T8-175/U- T8-184/AP T8-198/UPM-4 T8-184/AP T8-189/UPM-4 T8-184/AP T8-184/APM-48 T8-286/APM-48 T8-286/APM-48 T8-286/APM-48 T8-286/APM-48 T8-286/APM-48 T8-286/APM-48 T8-286/UPM-4 T8-386/UPM-4 T8-	Frequency calibrator Frequency calibrator Signal generator Signal generator Signal generator Signal generator Bendo box Wavemeter Reflectometer Tuned cavity Wattmeter to K KW Wavemeter Attimeter calibrator Loran sig. generator Sig. gen. pwr. and freq. mtr FM signal generator Sig. gen. wattmeter Xxal rect. test set Echo box Test set Echo box Mustimeter Audio noscillator Vac, tube voltmeter Mustimeter Voltmeter Audio oscillator Vac, tube voltmeter Signal generator Frequency Wheatstone bridge Wheatstone bridge Tube tester voltohmeter Signal generator	20-289 MU 157-187 MC 157-187 MC 400-430 MG 8-band X-band 400-425 MC Delay line 218-278 MC 218-278 MC 218-278 MC 218-278 MC 3-band 3-band 400-420 MC 5-65 MC  100 KC 0-1000 MEG 0-10 MEG 00 KC-32 MC 470 MC 100-156 MC 100-156 MC 8-230 MC 100-156 MC
T8-170/JARN- T8-175/UF T8-175/UF T8-175/UF T8-185/UF T8-185/UF T8-185/UF T8-185/UF T8-185/UF T8-185/UF T8-286/UF T8-386/UF T8-	Fréquency calibrator Fréquency calibrator Signal generator Signal generator Signal generator Signal generator Signal generator Signal generator Wavemeter Tuned cavity Wattmetter to K KW Wavemeter Alvemeter Alvemeter Alvemeter Alvemeter Alvemeter Alvemeter Alvemeter Alvemeter Misignal generator Sig. gen. pwr. and freq. mis FM signal generator Sig. gen. wuttmeter Ktal rect. test set Echo box Test set Multimeter Sweep generator Frequency meter Multimeter Voltameter Voltameter Voltameter Voltameter Wheatstone bridge Thub tester voltolameter Signal generator Signal	20-289 MU 157-187 MC 157-187 MC 400-430 MG 8-band X-band 400-425 MC Delay line 218-278 MC 218-278 MC 218-278 MC 218-278 MC 3-band 3-band 400-420 MC 5-65 MC  100 KC 0-1000 MEG 0-10 MEG 00 KC-32 MC 470 MC 100-156 MC 100-156 MC 8-230 MC 100-156 MC
T8-173/JRB- T8-173/JRB- T8-173/JRB- T8-173/JRB- T8-174/JT T8-128/JTP- T8-128/JTP- T8-128/JTP- T8-128/JTP- T8-28/JAP- T8-28/JAP- T8-28/JAP- T8-28/JAP- T8-28/JAP- T8-28/JTP- T8-2	Frequency calibrator Frequency calibrator Signal generator Signal generator Signal generator Signal generator Beho box Wavemeter Reflectometer Tuned cavity Wattmeter to K KW Wavemeter Attimeter calibrator Loran sig. generator Sig. gen. pwr. and freq. mtr FM signal generator Sig. gen. wattmeter Xtal red. test set Xtal red. test set Multimeter Sweep generator Frequency meter Multimeter Volumeter Audio oscillator Vac, tube volumeter Wegohmeter Wheatstone bridge Wheatstone bridge The test volubnmeter Signal generator Signal generator Signal generator Bolometer Signal generator	20-289 MU 187-187 MC 400-430 MG 8-band 400-425 MG 215-275 MC Delay line (700-2010 KC X-band 3-band 400-420 MC 5-65 MC 100 KC 0-1000 MEG 00 KC-32 MC 470 MC 100-156 MC 100-156 MC 100-156 MC 100-156 MC 150-166 MC 156-166 MC
T8-17/JARN- T8-173/JARN- T8-175/JARN- T8-175/JARN- T8-175/JARN- T8-185/JARN- T8-185/JARN- T8-185/JARN- T8-185/JARN- T8-285/JARN- T8-385/JARN- T8-385	Frequency calibrator Frequency calibrator Signal generator Signal generator Signal generator Signal generator Signal generator Wavemeter Reflectometer Tuned cavity Wattmeter to K KW Wattmeter to K KW Wattmeter calibrator Loran sig, generator Sig, gen, pwr. and freq, mts FM signal generator Sig, gen, pwr. and freq, mts FM signal generator Sig, gen, wattmeter Ktal rect. test set Echo box Test set Wiltimeter Sweep generator Frequency meter Multimeter Voltimeter Andio oscillator Vac, tube voltmeter Megohmeter Wheatstone bridge Thub tester villohmeter Signal generator Signal generat	20-289 MU 187-187 MC 187-187 MC 400-430 MG 8-band A-band 21-5-275 MC 215-275 MC 215-275 MC 215-275 MC 3-band 400-420 MC 5-65 MC  100 KC 0-1000 MEG 0-10 MEG 0-10 MEG 0-10 MEG 0-10 MEG 100-156 MC 100-156 MC 100-156 MC 100-156 MC 100-156 MC 100-166 MC 100-166 MC 100-186 MC 156-166 MC 125-20000 KC
T8-173/JRB- T8-173/JRB- T8-173/JRB- T8-173/JRB- T8-175/JRB- T8-175/JRB- T8-175/JRB- T8-175/JRB- T8-175/JRB- T8-185/JRB- T8-185/JRB- T8-285/JRB- T8-285/JRP- T8-283/JRP- T8-283	Frequency calibrator Frequency calibrator Signal generator Signal generator Signal generator Signal generator Signal generator Bendo box Wavemeter Reflectometer Tuned cavity Wattmeter to K KW Wavemeter Attimeter calibrator Loran sig. generator Sig. gen. wattmeter Signal generator Sig. gen. wattmeter Xial red. test set Xial red. test set Wittimeter Xial red. test set Multimeter Sweep generator Frequency meter Multimeter Volumeter Audio oscillator Vac, tube voltmeter Megohmeter Wheatstone bridge Wheatstone bridge Tube tester voltohmeter Signal generator	20-289 MU 187-187 MC 187-187 MC 400-430 MG 8-band A-band 21-5-275 MC 215-275 MC 215-275 MC 215-275 MC 3-band 400-420 MC 5-65 MC  100 KC 0-1000 MEG 0-10 MEG 0-10 MEG 0-10 MEG 0-10 MEG 100-156 MC 100-156 MC 100-156 MC 100-156 MC 100-156 MC 100-166 MC 100-166 MC 100-186 MC 156-166 MC 125-20000 KC
T8-170/JARN- T8-173/US T8-175/UF T8-182/UF T8-182/UF T8-182/UF T8-182/UF T8-182/UF T8-182/UF T8-182/UF T8-284/JAP T8-286/UF T8-386/UF T8	Frequency calibrator Frequency calibrator Signal generator Signal generator Signal generator Signal generator Signal generator Echo box Wavemeter Reflectometer Tuned cavity Wavemeter Watemeter Wissen generator Sig. gen. pwr. and freq. mts FM signal generator Sig. gen. wuttmeter Ktal rect. test set Echo box Test set Echo box Test set Echo box Test set Wiltimeter West set Wiltimeter Voltimeter Voltimeter Voltimeter Voltimeter Wheatstone bridge Tube tester voltohmeter Signal generator Dynamotor test set Generator Signal generator Handy talky test set Signal generator Handy talky test set Signal generator History Histo	20-289 MU 187-187 MC 187-187 MC 400-430 MG 8-band 400-423 MG 215-275 MC 215-275 MC 215-275 MC 215-275 MC 215-275 MC 3-band 400-420 MC 5-65 MC 100 KC 0-1000 MEG 0-10 MEG 0-10 MEG 0-10 MEG 0-10 MEG 0-10 MEG 100-156 MC
T8-170/JAK-18-173/IN- T8-175/IN-	Fréquency calibrator Fréquency calibrator Signal generator Signal generator Signal generator Echo box Wavemeter Reflectometer Tuned cavity Wavemeter Altimeter calibrator Loran sig. generator Sig. gen. pwr. and freq. mts FM signal generator Sig. gen. pwr. and freq. mts FM signal generator Sig. gen. wuttmeter Ktal rect. test set Echo box Test set Wultimeter Sweep generator Frequency meter Vac. tube voltmeter Megohmeter Wheatstone bridge Tube tester voltohmeter Signal generator Signal generator Signal generator Signal generator Signal generator Bignal generator Handy talky test set FFF Lest set Frequency meter Signal generator Test receiver Signal generator Test receiver Signal generator	20-289 MU 187-187 MC 187-187 MC 400-430 MG 8-band A-band 21-5-275 MC 215-275 MC 215-275 MC 215-275 MC 3-band 400-420 MC 5-65 MC  100 KC 0-1000 MEG 0-10 MEG 0-10 MEG 0-10 MEG 0-10 MEG 100-156 MC 100-156 MC 100-156 MC 100-156 MC 100-156 MC 100-166 MC 100-166 MC 100-186 MC 156-166 MC 125-20000 KC
T8-170/JAK-18-173/IN- T8-175/IN-	Fréquency calibrator Fréquency calibrator Signal generator Signal generator Signal generator Echo box Wavemeter Reflectometer Tuned cavity Wavemeter Altimeter calibrator Loran sig. generator Sig. gen. pwr. and freq. mts FM signal generator Sig. gen. pwr. and freq. mts FM signal generator Sig. gen. wuttmeter Ktal rect. test set Echo box Test set Wultimeter Sweep generator Frequency meter Vac. tube voltmeter Megohmeter Wheatstone bridge Tube tester voltohmeter Signal generator Signal generator Signal generator Signal generator Signal generator Bignal generator Handy talky test set FFF Lest set Frequency meter Signal generator Test receiver Signal generator Test receiver Signal generator	20-289 MU 187-187 MC 187-187 MC 400-430 MG 8-band 400-423 MG 215-275 MC 215-275 MC 215-275 MC 215-275 MC 215-275 MC 3-band 400-420 MC 5-65 MC 100 KC 0-1000 MEG 0-10 MEG 0-10 MEG 0-10 MEG 0-10 MEG 0-10 MEG 100-156 MC
T8-170/JARN- T8-173/US T8-175/UF T8-182/UF T8-182/UF T8-182/UF T8-182/UF T8-182/UF T8-182/UF T8-182/UF T8-284/JAP T8-286/UF T8-382/UF T8	Frequency calibrator Frequency calibrator Signal generator Signal generator Signal generator Signal generator Signal generator Wavemeter Reflectometer Tuned cavity Wattmetter to K KW Wattmetter to K KW Wattmeter Life the control of	20-289 MU 187-187 MC 185-1000 MC 187-187 MC 400-430 MC 8-band 400-423 MC 215-275 MC 215-275 MC 215-275 MC 215-275 MC 3-band 3-band 400-420 MC 5-65 MC 100 KC 0-1000 MEG 0-10 MEG 0-10 MEG 0-10 MEG 0-10 MEG 100-156 MC 3-band 19-45 MC 8-230 MC 100-156 MC 156-166 MC 156-166 MC 156-166 MC 156-25 MC 158-25 MC 158-25 MC 158-25 MC 158-25 MC 158-25 MC
T8-170/JAK-18-173/IN- T8-175/IN- T8-175/IN- T8-175/IN- T8-175/IN- T8-175/IN- T8-175/IN- T8-175/IN- T8-175/IN- T8-175/IN- T8-18-175/IN- T8-18-18-18- IN- T8-18-18- IN- T8-18-18- IN- T8-18- IN- IN- IN- IN- IN- IN- IN- IN- IN- IN	Fréquency calibrator Fréquency calibrator Signal generator Signal generator Signal generator Echo box Wavemeter Reflectometer Tuned cavity Wavemeter Altimeter calibrator Loran sig, generator Sig, gen, pwr. and freq, mit FM signal generator Sig, gen, pwr. and freq, mit FM signal generator Sig, gen, wuttmeter Ktal rect. test set Echo box Test set Multimeter Sweep generator Frequency meter Multimeter Audito oscillator Vac, tube voltmeter Megohmeter Wheatstone bridge Tube tester voltohmeter Signal generator Test receiver Signal generator Signal generator Signal generator Test receiver Signal generator	20-289 MU 187-187 MC 187-187 MC 400-430 MG 8-band 400-423 MG 215-275 MC 215-275 MC 215-275 MC 215-275 MC 215-275 MC 3-band 400-420 MC 5-65 MC 100 KC 0-1000 MEG 0-10 MEG 0-10 MEG 0-10 MEG 0-10 MEG 0-10 MEG 100-156 MC
T8-170/JARN- T8-173/US T8-175/UF T8-182/UF T8-182/UF T8-182/UF T8-182/UF T8-182/UF T8-182/UF T8-182/UF T8-284/JAP T8-286/UF T8-382/UF T8	Frequency calibrator Frequency calibrator Signal generator Signal generator Signal generator Signal generator Signal generator Wavemeter Reflectometer Tuned cavity Wattmetter to K KW Wattmetter to K KW Wattmeter Life the control of	20-289 MU 187-187 MC 185-1000 MC 187-187 MC 400-430 MC 8-band 400-423 MC 215-275 MC 215-275 MC 215-275 MC 215-275 MC 3-band 3-band 400-420 MC 5-65 MC 100 KC 0-1000 MEG 0-10 MEG 0-10 MEG 0-10 MEG 0-10 MEG 100-156 MC 3-band 19-45 MC 8-230 MC 100-156 MC 156-166 MC 156-166 MC 156-166 MC 156-25 MC 158-25 MC 158-25 MC 158-25 MC 158-25 MC 158-25 MC



We believe the '888' will become acknowledged as the answer to all problems of reception on amateur bands Bandspread is inherent in the design, each of the six bands occupies the 12in.

Accurate dial readings. Crystal controlled Calibration Oscillator. Selectivity Bandwidth is variable 0.9 Kc/s to 5 Kc/s. Audio Filter for CW with 100 c/s Bandwidth.

Cash Price £110 or on Webb's Extended Payment Terms Cash Frice 1:110 or on webb's Extended Payment Terms— Deposit £55 and 12 payments of £5/0/10 (or 18 of £3/10/4) Also under our Six Months Credit (No Interest) Scheme— Deposit £22 and 6 payments of £14/13/4 by Bankers order. Please ask for forms and conditions of supply. ON DEMONSTRATION AT WEBB'S

a new, unique receiver designed specifically and solely for the AMATEUR BAND OPERATOR ...



Space limitation precludes us doing justice to its many features . . . but every one of the multitude of design details are directed to one end

... to ensure your station

is well equipped for reception

Please ask for the fully detailed brochure. Post free on request from Webb's.

14 SOHO STREET, OXFORD STREET, LONDON, W.I

Telephone: GERrard 2089

Shop Hours 9-5.30

(Thursdays 7 p.m.)

Saturdays 9-1 p.m.



The COMPLETE **TELEVISION** SERVICING INSTRUMENT

> Write now for full details to

AIRMEC HIGH WYCOMBE BUCKINGHAMSHIRE -POLYTHENE---

INSULATORS, END CAPS, PLUGS, ETC.

T.V. AERIALS

Standard Articles or Special Mouldings

AMPLEX APPLIANCES (KENT) LTD.

19 DARTMOUTH ROAD, HAYES, BROMLEY, KENT

(RAVensbourne 5531) All export enquiries to

ANTEX LTD., 3 TOWER HILL, LONDON, E.C.3

# OSMOR

Send 7½d. in stamps for circuits, practical drawings, of F.M. Tuner, Band III Converter, various T.R.F. and Superhet circuits, Miniature circuits, Switching circuit, Price Lists, etc. Components and information supplied concerning most published circuits in WIRELESS WORLD, PRACTICAL WIRELESS, RADIO CONSTRUCTOR.

418 BRIGHTON ROAD, SOUTH CROYDON, SURREY Telephone: CROydon 5148/9

I.T.A. Converters: London, Lichfield, Manchester. A very efficient Band III Converter for all T.V. sets (including TRF). Approximately one hour to build! Guaranteed no breakthrough of Band I. Will convert any Band III Channel to any Band I Channel A.C. or A.C./D.C. Size  $4\frac{1}{8} \times 2\frac{1}{4} \times 3$  in. Circuits, Wiring Diagrams and Full constructional information.

Complete Kit 65/-.

Completely Wired 80/-.

BAND I FILTER-Rejects B.B.C. from I.T.A. aerial and improves picture. Suitable for all makes. Fitted in 2 minutes. Price 10/- inc. instructions.



M&LW FERRITE ROD AERIAL (TYPE QRF4)

WILL IMPROVE SELECTIVITY

(TYPE QFR3)

### FOR VALVES-GUARANTEED NEW AND BOXED

	1					
		954 2/-	ECL80 10/6	PL83 12/-		
Time !	1 1	955 4/9	EF22 8/6	PP225 5/-		
. A diffit	,	956 3/6	EF40 11/6	PY80 10/-		
0Z4 5/6	6F15 14/-	10C112/6				
1A3 3/6	6F6G 7/6	1002 12/6	EF41 11/6	PY81 10/-		
1A5GT. 6/6	6F6M 7/6	10F1 12/6	EF42 13/6	PY82 8/-		
1A7 11/6	6G6G 4/-	10F9 12/6	EF80 10/-	PX25 13/6		
105GT 9/6	6Н6 3/6	10P13 11/6	EF86 12/6	QP21 7/6		
1H50T 10/6	6J5G/GT 5/-	12A6 6/6	EF89 13/6	R19 13/6		
1L4 6/6	6J5M 6/6	12AH7 6/9	EL2 12/6	SP220 . 6/9		
1LD5 6/9	6J6 6/-	12AT7 9/-	EL35 7/6	SP22 6/-		
1N5 10/6	6J7G 6/6	12AU7 9/6	EL41 11/6	U10 9/-		
10P14 . 13/6	6K6GT 7/-	12AX7 10/-	EL84 12/-	U22 8/-		
1R5 8/-	6K7G 5/9	12BE6 10/-	EL91 5/-	U25 13/6		
185 7/6	6K7GT. 6/9	12H6 3/-	EM34 11/6	U403 10/-		
1T4 7/6	6K7 6/9	12J5 4/8	EM80 11/-	U404 11/6		
105 8/-	6K8G 8/9	12J7 9/6	EY51 12/8	UAF42 11/6		
2X2 4/-	6K8GT. 9/6	12K7 9/6	EY86 14/6	UB41 8/-		
	6L6G 9/-	12K8 11/-	EY91 7/-	UBC41 10/-		
			E240 10/-	UCH42 11/-		
394 9/6			EZ41 11/-	UF41 10/-		
305 10/-	6N7 7/- 6Q7G/GT 9/-		EZ80 10/6	UL41 11/-		
384 7/6		12SG7 7/6 12SH7 5/6	E1148 2/-	UY41 10/-		
374 8/6		128J7 8/6	FW4/500 10/-			
4D1 3/- 42 8/-	6SG7 7/6 6SH7 6/-	125K7 6/6	GZ32 12/6	VR21 3/- VR53 6/6		
	6SJ7GT 8/-	125Q7 9/6	H30 5/-	VR54 2/-		
5R4Gy 9/6		15D2 5/-	HL2 5/6	VR55 7/6		
5U4G 8/- 5Y3GT 8/6	68K7 5/6 68L7 8/~	20LI 12/6	HLI320 4/-	VR56 6/-		
	6SN7 8/-	25L6GT 9/6	HL23DD 8/-	VR57 8/-		
5Z4G 8/9 6A7 11/6	6SQ7 9/3	25U4GT 10/-	HP211C 6/9	VR65 3/6		
6A8GT. 10/6	6SS7 8/-	25¥5G 9/9	HP4101 5/-	VR65A 3/3		
6AC7 6/6	6U4GT 15/-	25Z4G 9/6	IC2 9/6	VR66 3/9		
6AG5 6/6	6U5G 8/6	25Z6GT 9/6	IN5 10/6	VR91 4/-		
6AK5 6/6	6U7G 9/-	35L6GT 9/-	KL35 8/6	VR91SYL 7/6		
6AL5 6/6	SVSG/GT 7/8	35W4 9/-	KT2 5/-	VR92 2/-		
6AM5 5/-	6X4 7/6	35Z4GT 8/6	KT33C 10/6	VR105/80 6/6		
6AM6 7/6	6X5G/GT 7/6	41MX 8/-	KT61 13/-	VR116 4/-		
6AQ5 9/-	7B6 9/6	50L6GT 9/-	KT66 12/-	VR119 4/-		
6AT6 8/9	7B7 9/-	225DU 8/-	KTW61 7/9	VR136 7/-		
6B8 4/-	705 8/-	AC6/PEN 7/-	KTW63 8/6	VR137 5/6		
6BA6 8/-	706 8/-	ATP4 6/6	KTZ41 6/-	VR150/30 6/6		
6BE6 8/-	797 8/-	CBL1 13/6	LP220 6/9	VP23 8/-		
6BW6 8/6	7R7 8/6	DH73M 10/- DM70 . 10/6	MS/PEN 5/-	V870 3/-		
6BW7 12/6	787 9/-	DM70 10/6	P61 6/9	VT52 8/-		
6C4 7/6	774 8/6	EAF42 12/6	P215 5/-	VT501 6/-		
6C5GT 7/6	75 10/6	EB41 9/-	P215 5/- PEN25 5/-	VU39 8/9		
6C6 6/6	77 8/-	EBC41 10/-	PEN46 7/-	VU64 9/-		
6C8 2/6	80 8/6	EBF80 11/-	PEN220A 4/-	VU111 2/6		
6C9 10/6	807 6/6	EC91 9/6	PCC84 10/-	VU120A 3/-		
6CH6 8/-	8D2 2/9	ECC31 8/6	PCF80 9/-	W77 8/6		
6D6 7/3	9D2 3/9	ECC84 12/6 ECC85 10/-	PCF82 12/6	W61 8/-		
6F1 13/6	9001 5/6	ECC85 10/-	PCL83 12/-	X65 10/-		
	9003 5/6	ECF82 15/-				
6F13 14/-	9004 5/6	ECH35 11/6	PL81 12/6	X66 11/6		
6F14 12/6	9006 6/-		PL82 10/-	¥63 9/-		
	Packing	and postage 6d.	per valve.			

WIRE WOUND CONTROLS

By Colvern, etc., all with \$\frac{1}{2}\text{in.}\$ spindle.

5 ohms, 100 ohms, 200 ohms, 200 ohms, 205

500 ohms, 1K ohms, 5K ohms, 10K ohms,

20K ohms, 25K ohms and 50K ohms. 20K ohms, All 2/6 each,

# A NEW ALPHA KIT FORYOU TO BUILD

s itcase Portable. AC/DC Mains/ Battery Receiver, 4 valves (DK96, DL96, etc.), 2 wave-band Superhet in an attractive l'zard grey case in an attractive I zard grey case size 81° x 81° x 41°. Full kit of parts down to last nut and bolt. ctive l'zard grey case

Or if you prefer you can build the battery version first for £7.17.6 and add the mains components ater. Post extra on kit 2/8.



G.E.C. CABINET LOUDSPEAKERS, Cat. No. BC1955

BCI955 8in. P.M. moving coll loudspeaker unit, 2/4 ohms with volume control in very attractive cabinet Price 52/6 each, poet 2/6.

CONDENSERS
BEC 100 MFD 25 v 1
BEC 500 MFD 12 v 1
TCC 25 MFD 25 v 1
DUBILIER 100 MFD 12 v 1
BEC 50 MFD 50 v 2
TCC 25 MFD 50 v 1
TCC 50 MFD 25 v 1
TCC 250 MFD 12 v 1
BEC 250 MFD 25 v 1
BEC 12 MFD 50 v 1
TCC 50 MFD 12 v 1
BEC 250250 MFD 6 v 1
DUBILIER 50-12 MFD 12 v 1
OUTPUT TRANSFORMERS
Multi Ratio Type, each 6
Midget for 384 Output each

OUTPUT TRANSFORMERS	
Multi Ratio Type, each	6/6
Midget for 384 Output, each	4/6
Standard 5,000 ohms, each	4/6
Standard 10,000 ohms, each	4/6
Igranic Jack Plugs, each	2/3
Bell Lee 7-pin Plug and Socket, each	1/6

CHARGER RECTIFIERS-All Full Was 12 volt 1 amp., each 5/3
12 volt, 2 amp., each 8/6
12 volt, 3 amp., each 13/6

VOLUME CONTROLS
Type with Single Pole Switch.
5K ohms; 10K ohms; 20K ohms; 50K ohms; ohms; } meg.; } meg.; 1 meg.; 2 meg.

DUAL VOLUME CONTROL
With Double Pole Switch 500K ohms and
500K ohms. Price 6/9 each.

### ALPHA 3-VALVE T.R.F. KIT

\* Easy to build. \* Valves 6J7, 6K7, 6V6GT plus metal rectifier. Full instructions, point to point wiring diagram. Price £5/10/- each. Post and Packing 3/-. Circuit diagram and full shopping list 1/-. All components may be purchased separately.

\* Walnut finished cabinet.



MAINS TRANSFORMERS

3-way mounting type Primary: 200-220-240v.
Secondarys: 250-0-250 v., 80 M/A 0-6.3
v. 4 amp. 0-4 v. 2 amp. Both tapped
at 4 v., each ..... 18/6 at 4 v., each
MT2
Primary: 200-220-240 v.
Secondarys: 350-0-350 v. 80 M/A 0-6.3
v. 4 amp. 0-5 v. 2 amp. Both tapped
at 4 v., each

Primary: 200-220-240 v.

Recondary: 30 v. 2 amps.

Taps at 3 v., 4 v., 6 v., 8 v., 9 v., 10 v.,

15 v., 18 v., 20 v., 24 v., each ... 18/6

2/- packing & post on above transformers.

### CRT ISOLATION TRANSFORMERS

NR9A 2 volt: NR9B 4 Volt: NR9C 6.3 v.: NR9D 10.8 v.: NR9E 13.3 v. Price 10/6 each, all for use on receivers with own each, all fo transformer.


NR14 Input 230/240 v., output 2-21-21-21-3 volts at 2 amps. 17/6 each.

NR12 Input 220/240 v. Multi output 0-2-4-6.3-7.3-10-13 volts, 25% and 50% BOOST. 21/- each.

NR15 Input 220/240 v. Output 6.3 v., with 25% and 50% BOOST. Price 17/8 each.

# AMERICAN INDICATOR UNIT TYPE BC929A

... 18/6



Brand new incorporating 3in. tube 3BP1, with mu-metal shield, two 68N7GT, two 6H6GT, 6X6G, 2X2, 6G6G, into potentiometers, 24 v. aerial switch motor, transformer, and a host of small components. The whole unit, which measures only 8\frac{1}{2}\ln \times 1 \frac{3}{2}\ln \ln \ln \times 1 \frac{3}{2}\ln \ln \ln \times 1 \frac{3}{2}\ln \ln \times 1 \frac{3}{2}\ln \ln \ln

TRANSFORMERS, ETC.

HEATER TRANSFORMERS

230 v. Input 2 volt .5 amp., each .... 5/-230 v. Input 2 volt 3.0 amp., each .. 8'3 230 v. Input 4 volt 1.5 amp., each.... 5/6 230 v. Input 4 volt 3.0 amp., each.... 10/6 230 v. Input 5 volt 2.0 amp., each . . . 10.6 230 v. Input 6.3 volt, .5 amp., each. . . . 5/6 230 v. Input 6.3 volt 1.5 amp., each. . 6.6 230 v. Input 6.3 volt 3.0 amp., each. . 9/6

230 v. Input 12 volt, .75 amp., each .. 5/6

CHOKES
20H, 250 ohms, 60 M/A. Clamp construction, each 6/-1
10H, 200 ohms, 90 M/A. Clamp construction, each 9/3
10H, 200 ohms, 150 M/A. Clamp construction, each 13/-

TRANSFORMERS FOR BATTERY 5/3 CHARGERS

Aerialite Band III Aerials, 5 element, 702 × U. An array with universal lin,-2in. masthead bracket, suitable channels 8, 9 and 10. Price 41/-, carriage 4/6. Aerialite Coaxial outlet boxes at 4/6 each. Aerialite Coaxial plugs and sockets at 1/1 each,

Transformers T1154N, 25/- each. Transformers T1154H, 37/- each. Transformers T1154 in rough condition, 15/-

If you are not in possession

TYANA SOLDERING IRON

Lightweight 40 watt iron, with easily replaceable elements and bits. 200/250 v. price 16/9 each.

TRANSFORMER MT6

Small mains transformer suitable for TV convertors, etc. Primary 230 v. Secondary 250 v. 40 M/A and 6.3 v., 1.5A. Price 15/6 each. Postage 1/6.

PURETONE TAPE

1,200ft. Reels, Plastic Spool. 17/6 each.

of our 1956 24-page illuscach. Carriage and postage on above transformers is 12/6. Weters 0-100 m/a. panel mounting, 7/6 each. Meters 0-5 amp. R.F. panel mounting, 7/8 ea.

LOUDSPEAKER UNITS—all 2/4 ohm, 17/6 each 34 in. types
5ln. types by Goodmans, Elac, Lectrona, Bafflette, etc., all.....
64in. types by Goodmans, B. & A., 17/6 each Plessey, etc., all 18/6 each Rin. types by Goodmans, Plessey, 19/6 each

35/- each Goodmans 4in. z 7in. elliptical 19/6 each

WHEN ORDERING PLEASE QUOTE DEPT W.W.



5/6 VINCES CHAMBERS VICTORIA SQUARE

TERMS: Cash with order or C.O.D. Postage and Packing charges extra, as follows: Orders value 10/- add 9d.; 20/- add 1/6; 40/- add 2/-; £5 add 3/-; unless otherwise stated. Minimum C.O.D. fee and postage 2/6.

MAIL ORDER ONLY

Hear the


SOUND SALES PHASE

INVERTER SPEAKER

with the

JUNIOR MK H AMPLIFIER & F.M. UNIT

> in our NEW



# **DEMONSTRATION ROOM**

Also

AMPLIFIERS . F.M. TUNERS SPEAKERS . GRAM UNITS PICK-UPS, etc.

by ACOS · ACOUSTICAL · ARMSTRONG CHAPMAN . COLLARO . CONNOIS-SEUR . GARRARD . LEAK . LENCO ROGERS . R.C.A., etc.

**FULLY ILLUSTRATED** CATALOGUE 6d. Post Free

### MULLARD 200 mW. TRANSISTOR AMPLIFIER

GILSON DRIVER AND OUTPUT £1 EACH

T.C.C. MIDGET CAPACITORS.

_		
TRANSISTO	RS	
MULLARD	OC 70 21/	_
	OC 71 24	
	OC 72 30	_
	(Matched pair £3)	
S.T.C.	TJI, TPI, TP2, each 40,	<u> _</u>
	TJ2 45	<u> </u> _
	TJ3 50	-

### OSRAM 912 PLUS. MULLARD 5/10

GILSON TRANSFORMERS, T.C.C. CON-DENSER KITS, LAB RESISTOR KITS. DRILLED CHASSIS, ETC.

RESISTORS-HI-STAB

LAB 1 w. 2% WELWYN I w. 1% 2/4 .. T.C.C. PRECISION CONDENSERS-1%.

25. HIGH HOLBORN LONDON, W.C.I

Tei.: HOLborn 6231/2

### "O-MAX" CHASSIS CUTTERS

STILL the easiest and quickest way of cutting holes in SHEET METAL.

∄″ (a)	each 12/9	
1" or 7" (a)		
1", 1\frac{1}{6}" or 1\frac{1}{4}" (b)	16/-	
(b)	18/-	The state of the s
2 32 (c)	33/6	OU
2½" (c) 1" square	38/6	中国
(b) Keys (a)-		- min
(b)—1/6; 2/3.	(c)—	Patent No. 619178

Q-MAX" MODEL



G.D.O.—IA GRIP DIP OSCILLATOR

is an idealinstrument for the determina-tion of tuned circuit resonant frequency, tuning transmitters without application of power, for the determination of coil mutual and inductances and both

fixed and stray capacitances. Covers I.5 to 300 Mc/s. in eight ranges. PRICE 12 Gns. Complete. (Or 6 Gns. Dep. and 12 monthly payments of 11/7.)

### ARMSTRONG AF/105 AM/FM RADIOGRAM CHASSIS

10 Watts Output F.M., 2 Shorts and Long Waveband

# HATFIFLD IMPROVES EVEN ON "PERFECT" WAVEFORM

(With apologies to you know who)

Even on perfect waveform? Well, it's a bit difficult when the distortion is as low as 0.28 of 1%, but we have managed it, and, even more important, with fewer components, and the oscillator is now complete with directions for working at 50 Kc/s or up to 75 Kc/s.

Bias Oscillator Coils. The HATFIELD oscillator has COM-PLETE STABILITY, LESS THAN 0.28 of 1% distortion, R.M.S. output voltage 50% greater than the H.T. voltage, I valve, I coil, simple circuit.

Sounds incredible, but it is GUARANTEED.
Send for copy of N.P.L. report. The HATFIELD oscillator is now made with output impedances to suit any Head on the market.

TAPE RECORDISTS! Are you Completely satisfied with your recordings? Bad waveform in an oscillator can cause DISTORTION due to intermodulation. NOISY BACKGROUND due to D.C. component in an asymmetrical waveform and INTERFERENCE with radio due to harmonics beating with incoming signal. The fundamental frequency cannot cause audible beats.

COIL, complete with circuit, 10/6 post free. Patent app. for.

THE "VISCOUNT" tape recorder, successor to the "Herga" and making FULL use of the push-button facilities of the wonderful new Motek K8 deck, Servo brakes, Button control of Amplifier roller, pads and brakes. Adjustable Azimuth and possibility of changing from B.S.I. to Continental Standard. But write for leaflet and judge whether this is not the best value in recorders at 42 guineas, or £22/2/- down and 12 monthly payments of £3/4/-.

BIAS REJECTOR COILS

Even a small amount of bias frequency getting into the amplifier can cause a lot of trouble, and nearly all tape recorders need a rejector coil to prevent this.

COIL, complete with instructions, 5/6 post paid.

MOTEK TAPE DECKS
The famous K8 deck; twin track, two speed, with push buttons and SERVO braking, is a beautifully finished job at only 20 gns. Post free. Or H.P. terms on application.

HATFIELD RADIO 78 STROUD GREEN RD., LONDON. N.4

# PHILIPS ELECTRICAL INDUSTRIES LIMITED

require RADIO AND TELEVISION ENGINEERS for the Laboratories of their modern factory now nearing completion at Croydon. Candidates should possess either an Engineering degree or H.N.C. (light electrical) or C & G (Full Tech.), but those in the course of study for these qualifications will be considered and if appointed, assisted with their training. Facilities would be provided for obtaining further qualifications with a view to a progressive career which can involve moving to other spheres of activity within the Organisation.

Applicants should apply in writing to the Personnel Officer, PHILIPS ELECTRICAL INDUSTRIES Officer, PHILIPS ELECTRICAL I. LIMITED, Croydon Unit, Commerce Way, Purley Way, Croydon, quoting reference No. G/1.

# **ELECTRONIC** MANUFACTURING COMPANY

is prepared to receive suggestions from Development Engineers and Inventors, with a view to manufacture.

> Fair arrangements regarding Royalties and Patents.

Replies may be made in strict confidence to the General Manager,

c/o BOX 3062, WIRELESS WORLD, DORSET HOUSE, STAMFORD ST., LONDON, S.E.1.

# Introducing

POWER

POINT

2 needles and ceramic cartridge in one miniature unit!

Two and a half million Power Point cartridges have already been sold in the United States of America. E.V. Limited now make available in the United Kingdom this revolutionary Power Point.

Directly coupling the sapphire stylus to the ceramic element and encasing in nylon results in a miniature cartridge of outstanding performance.

A range of mountings is available to suit all tone-arm designs.









Write for data sheets and specifications to:-

E.V. Limited.

Sales Office: 96A Mount Street, London, W.I

Factory: Bletchley, Buckinghamshire

A Member of the Camp Bird Industries Group





# T.V. TUBES 17- 16- 15- 14- 12-Inch T.V. TUBES

Second Hand with 6 MONTHS' GUARANTEE 17 Inch RECTANGULAR, £7.10.0. 14 inch RECTANGULAR, £5.10.0.

15- 14- 12-Inch ROUND TRIODES 3 MONTHS' GUARANTEE

OVER STOCK SALE. These tubes are offered until space is cleared. Prices are plus 15/6. Insured carriage. Cash with order. Imperfect and blemished tubes from 12/6. Ideal for testing. Send for Mammoth list of Summer Prices. PLEASE PRINT NAME AND ADDRESS.

# GUARANTEED

Many of our clients have successfully converted this chassis to 14" and 17" as the E.H.T. can be simply adjusted to satisfy any of these type tubes.

Cam use simply sujusted to savisty any of these type tubes.

Complete chassis by famous manufacture. B.F. E.H.T. unit included. Drawing FREE easily fitted to table or consol model, owing to this chassis being in three separate units (Power, Sound & Vision, and Time Base) interconnected. THIS CHASEN IS LESS VALVES AND TUBE, but see our catalogue for cheap tubes and valves. Our £5 tube fits this chassis. List of valves by request (stamp only) Carriage 5/- London. 10/- Frovinces. Channels 1-5.

SPEAKER SALE. 8/9 each to clear. 8in. P.M. std. 3-5 ohms. or with matching O.P. trans. 10/9. Post 1/9.

### T.V. CHASSIS UNITS

TIME BASE. 10/6. Containing scanning coil, focus unit, line trans., etc. FREE drawing. Carr. 3/6.

SOUND AND VISION STRIP. 27/6. S/het., complete s/vision strip, 10 valve holders (EFS1, etc.). Less valves. FREE drawing. Post 2/6.

FOWER FACE AND AMPLIFIER. 29/8. Mains E.H.T. 5 kv., 325 v., 250 mA. Smoothed H.T. Heaters, 6 v. at 5 amp., 4 v. at 5 amp., 4 v. at 5 amp. Extra winding for 2 or 4 v. tubes. FRE5 drawing. Carr. 5/6.


P. FACK AND AMP. 22/6. Output stage 6V6 with O.P. trans., 30 hms matching. Choke. Smoothed H.T. 350 v., 250 mA., 6.3 v. at 45 amp., 22 v. at 3 amp., 6.3 v. at 4 amp., and 4 v. centre tapped. Less valves. Ins., carr., 5/6.

P. FACK AND AMP. 22/6. Output stage FEN45. O.P. trans. Choke. Smoothed H.T. 325 v., at 250 mA., 4 v. at 5 amp., 4 v. at 5 amp. 4 v. at 5 amp. 6.2 v. at 5 amp., 6.2 v. at 5 amp., 4 v. at 5 amp., 6.2 v. at 5 amp., 6 v. and 22 v. windings, 15/9. P. & P. 2/3.

### RADIOS AND R/GRAM. CHASSIS

RADIO CHASSIS, 39/6. 3 w/band and gram. Extra speaker sockets. 5 valves (Int. Octal). Built-in portable aerial optional, 4 knob control. A.C. or Universal. obcional, 4 knot control. Ac. of onversal. Less valves (see our cheap list). 8in. P.M. Speaker, 7/9, with order. Set of knobs, 2/-, Chassis, 15½in. x 7in. x 9in. (when speaker is fitted). Carr. 4/6.

SIMILAR CHASSIS, 39/6, but with 3-knob control, less valves and less built-in port' able aerial. P. & P. 4/6. (121 in. x 7 in. x 27in.).



### RADIOGRAM CHASSIS 29/9

Including 8in. speaker, dial and knobs. 5 valve, s/het., 3 w/band. A.C. mains. Complete. Guar. tested. Less valves. Inc. and carr., 4/6.

COIL PACKS, 3/9. 3 band, including pair 465 I.F.s, 2-gang cond. and dial (similar draw-

### **CANDELABRUM 19/9** 3 LIGHT FITTING

SPECIAL PURCHASE FREE GIFT OF 3 SHADE BOWLS. Together with flex and lampholders. Not normally supplied except at extrass. P. & P. 2/9.

OVERLOAD CUT-OUT, 7/8. Mains trip switch variable from 2 to 4 amp. (400 to 800 watts) pre-set at 2.9 amps. (200-250 volts) Mains.

RECEIVER NO. 71, 6/9. X.W.D. Full of gear, resis., etc.; works V.H.F. Drawings free with order. Post 1/9 (less valves).

DUNLOPILLO COACH SEATS. 19/6. Size 34 x 16 x 4in. thick, moquette covered. Ideal for care caravana. etc. Post 2/6.

Stamp only for catalogue.

MONEY BACK GUARANTEE.

# REMEMBER SATURDAY

OPEN ALL DAY 621 ROMFORD ROAD, LONDON, E.IZ. Tele: GRA 6677.

# Make your Ability

### UNLIMITED OPPORTUNITIES

exist today for "getting on"

trained man. Develop your talents and help yourself to success.

STUDY IS EASY with I.C.S. guidance. The courses are thorough. Printed manuals fully illustrated, make study simple and progress sure. YOUR ROAD SUCCESS can start from Complete here-today. this coupon and post it to us, for full particulars of the course which interests you.

Radio Engineering Sales Promotion

Woodworking

Sanitary Engineering Secretarial

Surveying Television Engineering

Also coaching for all principal professional, commercial and

. . . but only for the fully

# Start today - the I.C.S. way

COURSES IN: Accountancy Advertising Architecture Bookkeeping

Engineering Civil Engineering Commercial Art Commerce Draughtsmanship Electrical

Engineering Electronics Farming and Horticulture Fire Engineering General Education

Journalism and Short Story Writing Languages Management

Mechanical Engineering Building Engineering
Construction Motor Engineering Radar

educational exams. Examination students are coached until successful INTERNATIONAL CORRESPONDENCE SCHOOLS Dept. 223F. International Buildings, Kingsway, London, W.C.2.

Please send free book on subject..... NAME. ..... AGE..... Block Letters blease

ADDRESS .....

the world's largest correspondence school- over 6,000,000 students

# BAND III CHANNELS 8-9-10

A new CONVERTOR KIT is now available for LONDON-MIDLANDS-NORTH

Fit this new convertor not to your set but inside your set, even 9in. table models, and retain that professional look.

This convertor has been evolved since the I.T.A. transmissions began, and is based upon experience gained in the conversion of very many Band I sets In the London area.

IT will convert any set, any age, TRF or Superhet IT includes station switching IT provides pre-set contrast balancing

IT uses only one aerial input for both bands IT provides manual tuning on Band III

IT is totally screened

completely rejects unwanted signals

IT requires no additional power supply where either 6.3V or .3 amp line is available,

CONVERTOR wired and aligned with fitting instruc-2 tions 6 KIT complete in every detail, less knobs ..... £2 12 6 KNOBS each ..... 0 CIRCUIT and instructions in detail (free with kit)..... 3 6 BAND III AERIALS (send for list), from..... 6 12 CROSS-OVER UNITS-Outdoor (printed circuit) 15 0 AERAXIAL feeder cable per yard.....

When ordering please state present B.B.C. Station and I.T.A. Orders over £2 post free.

C. & G. KITS 285, LOWER ADDISCOMBE ROAD, ADDISCOMBE, CROYDON. SURREY

Phone: ADDiscombe 5262

### C.R.T. ISOLATION TRANSFORMERS

For Cathode Ray Tubes having Heater/Cathode short circuit for C.R. Tubes with falling emission.

Type A. Low leakage windings. Eatho 1:1.25 giving a 25% bost on Secondary.

2 volt 10/6 each With Tag 4 volt 10/6 each Panel and 6.3 volt 10/6 each Solder Tags

a 25% boost on Secondary,
2 volt
4 volt
10/6 each With Tag
4 volt
10/6 each Banel and
6.3 volt
10/6 each Bolder Tags
10.8 volt
10/6 each
10.8 volt
10/6 each

Output 2-2;-2;-2;-2;-0 voits at 2 amps. With lag Fanel 17/6 each.
All Isolation Transformers are individually boxed, labelled and clearly marked with relevant data.
NOTE:—It is essential to use mains grimmary types with T.V. receivers havins series connected heaters.

I.F. TRANSFORMERS 7/6 pair

465 Ke/s Slug tuning Miniature Can,  $2\flat \times \sharp in. \times \sharp in.$  High Q and good band width. By Pye Radio. Data sheet supplied.

HEATER TRANS. Tapped 200/250 v. 6.3 v. 1½ amp., 7/6. COPPER PLATED AERIAL RODS. ½ x 12in. push fitting, 3/2 doz. Post 1/-. ALADDIN FORMERS and cores. ½m., 8d.; ½m. 10d. ½m. FORMERS with Can. and Core. ½in. sq. x 1½in. and ½in. sq. x 2½in., 2/- ca. SLOW MOTION DRIVES. Episyelle ratio 6:1, 9/3. TYANA. Midget Soldering Iron. 200/220 v. or 230/250 v., 16/9.

TYANA. Higger oversease.

16/9.

SOLON MIDGET IRON. 25 w., 24/-.

MIKE TRANS. Ratio 50:1, 3/9 sa., new and boxed.

MAINS DROPPERS. 3 × 1/in. Three Adj. Sliders. 3 amp.
750 chms, 4/3. 2 amp., 1,000 chms, 4/3.

LINE CORD. 3 amp., 60 chms, per loot, 2 amp., 100 chms per loot, 2 way 6d. per loot, 3 way 7d. per loot.

CRYSTAL MIKE INSERT by Acce, precision engineered. Size only 1% × 3/16tm. Bargain. Price 6/6. No transformer required

LOUDSPEAKERS P.M. 3 OHM.

51n. R.A., 17/6.

71n. × 41n. Goodmans, 21/34in. square, Elac., 21/54in. quare, Elac., 21/54in. Goodmans, 18/6.
64in. dtto w/frans, 21/54in. M.E. 25/6.
64in. dtto w/frans, 21/54in. M.E. 25. & or 2 k. field, tapped 0.P. trusait, 24/6CRYSTAL DIODE. 6.E.C., 2/6CRYSTAL DIODE. 6.E.C., 2/6CRYSTAL BET CONSTRUCTION, 1/40 CREGUTS USING GERMANIUM DIODES, 3/41 R. BEADPHONES, 4,000 ohms. Brand new, 17/6 pr.
SWITCH CLEANER Fluid, squirt spout. 4/3 tin.
TWIN GANG TUNING CONDENSERS. 0005 mid. midget
with trimmers, 8/6, 375 pl. midget less trimmers, 6/6;
0005 Standard size with trimmers and feet, 9/-; less trimmers, 8/-; dithe, solled, 2/6. Cossor 3-gang 500 pl., 7/6.

SUPERHET COLL PACK 27/6. Miniature size  $2\frac{1}{2} \times 2\frac{1}{2} \times 1\frac{1}{2}$  in. High Q dust cored coils. SHORT, MED., LONG. GRAM switching with connection diagram and circuit.

VALVE HOLDERS. Pax int. Oct., 4d. EF50, EA50, 6d. B12A, ORT, 1/3. Eng. and Amer. 4, 5, 6, 7 and 9 pin. 1/MOULDED Maxda and Int. Oct., 6d., B76, B8A, B8G, B9A.
9d., B76 with can. 1/6, VCR97, 2/6. B9A with can. 2/6.
CERAMIO. EF50, B76, Int. Oct. 1/2. B76 with can. 1/9.
SPEAKER FRET. Woven Plastic TYGAN. Walmut tone,
1lin. wide, 2/- per loot. Expanded metal, sold, 9\(\text{in.}\) x 12in.,
6\(\text{in.}\) Swin. Baffle Silk overed, 1/- each.
WAYEGHANGE SWITCHES
2 p. 2-way, 3 p. 2-way, sbort spindle

WAYECHANGE SWITCHES
2 p. 2-way, 3 p. 2-way, short spindle
5 p. 4-way, 2 wafer, long spindle
2 p. 6-way, 4 p. 2-way, 4 p. 3-way, long spindle
3 p. 4-way, 1 p. 12-way, long spindle

KNOBS. GOLD ENGRAYED. Wainst or Ivory. 1jin., diam., 1/6 each. "Focus." "Contrast." Brilliance." "Brilliance." "Onlord." "Volume." "Vol. On. Off." "Your "Vol. On. Off." "Your "Tuning." "Trehle." "Bass." "Wavechange." "Badio Gram." "S.M.L. Gram." "Record-Flay," "Brightness." Ditto, not engraved. 1/-.



**ALL-WAVE RADIOGRAM CHASSIS** 

ALL-WAVE RADIOGRAM CHASSIS
S.W. 16 m.—50 m.
M.W. 200 m.—650 m.
LATEST MULLARD
EUR42, EF41, E8041,
12 month Guarantee. A.C. 200/250 v. 4-way switch.
Short-Medium-Long-Gram. A.V.C. and Negative feedback. 4.2 watts. Chassis 13 in. × 5 in. × 2 in.
Glass Dial 10 × 4 jin., horizontal or vertical availaged and calibrach. Chassis isolated from mans.
T.S.L. Tweeter supplied free

BRAND NEW £10.10.0 Carr. 4/6 TERMS: Deposit £5.5.0 and 6 monthly payments of £1 MATCHED SPEAKERS FOR ABOVE CHASSIS. 8in., 19/6. 10in.. 25/~; 12in.. 30/~.

### RECOMMENDED FOR ABOVE CHASSIS

R.C.S. SCOOP ollaro Autochanger RC531 for 78 R.P.M 10in. and 12in. Records. Brand new in maker's boxes! High impedance, lightweight pickup with sapphire needle, will match any amplifier or radio. **25.19.6** Less than half price.

Carr. 5/6



BARGAIN

TERMS: Deposit £4 and 6 monthly payments of 15/-Brand new Plessey 3-speed Autochange Mixer Unit for 7, 10 and 12hn. Records. Twin Hi-Fi Xial Head with Duopoint sapphire stylus. Plays 4,000 records. Sprung mounting. Baseboard required 15 in. x 12 in. Height 5 jin. Depth 2in. Super Quality. Post free. A.C. 200/250 v.

Walnut Veneered Playing Desk cut out ready for Plessey, only sold complete with Changer, 10/8 extra

B.S.R. MONARCH. 3-speed Motor and Turntable with selecting switch for 33, 45 and 73 r.p.m. records. 100-120 v. and 200-230 v. A.O. 50 cps. Also B.S.R. MONARGH Lightweight Pick-up with Acos Ktal turnover head, separate Sapphire stylus for L.P. and standard records. SPECIAL OFFER, THE TWO 2A/15/6, post 2/8.

AMPLION. 3-speed Single Record unit with Acos 37 Turnover Head, each Sapphire Stylus head plays 2,000 records. Starting Switch Automatically places Pick-up on records, 7inn, 10in. or 12in. Auto Stop. Baseplate 12×8 jin. Height 2jin. Dopth 13in. Price £7/15/6. Post Iree.

Teletron Band III Converter

For London, Midland and Northern Transmissions Suitable for all T.V. makes. T.R.F. or Superhet

Ready wound coils, two EF80 valves, all components, punched chassis, circuit diagram, wiring plans. COMPLETE KIT for mains operation, 200-250 v. A.C. £3/10/-.

AS ABOVE less POWER PACK, Requires 200 v. 20 mA. H.T. 6.3 v.6 a. L.T.... Mains Transformer to above Spec.... £2/5/-10/6 Miniature Westinghouse Rect., ditto Larger chassis for Malns Model ....
Teletron Coilses with Punched and drilled chassis. 3/9 15/-7/6 Teletron Coilset with plans .........
BBC/ITA Aerial Crossover Unit ...... Variable Attenuator Full plans and circuit details

T.V. PRE-AMP. (MoMIGHAEL)
Will amplify output of your Band 3 Converter, Tunable Channels 1 to 6. Midget size. High gain fringe
model. B.V.A. Valve. Full instructions supplied.
READY FOR USE. (H.T. 200V., L.T. 6.3V., 3 amp.
required.) PRICE 25;—cach. BRAND NEW.
SPECIAL MAINS FOWER PACK for above, 25;—cstra.

### Volume Controls

Midget size
Long spindles. Guaranteed 1 year, All values
10,000 ohms to 2 Meg.
No Sw. S.P.Sw. D.P.Sw.
3/- 4/- 4/9
EXT. SPER. TYPE 3/-.

Semi-air spaced Polythene insulated in dia. Stranded core. Ideal Band III. Losses ent 50%...9d. yd. STANDARD lin. Coaxial ..... 8d. vd.

80 CABLE COAXIA

COAXIAL PLUGS 1/- DOUBLE SOCKET 1/3
SOCKETS 1/- OUTLET BOXES 4/6
Band 3 Dipole Indoor, 6/6. Band 3 Twigs, 7/6 pr.
BALANCED TWIN FEEDER per yd., 6d. 800 or 300 0.
TWIN SCREENED BALANCED FEEDER 1/- yd., 80 ohms,
TRIMMERS, Ceramic, 30, 50, 70 pf., 9d. 100 pf., 150 pf.,
1/3. 250 pf., 1/6. 600 pf., 750 pf., 1/9.

ALUMINIUM CHASSIS. 18 s.w.g. Plain, undrilled, with 4 sides, riveted corners and lattice fixing holes, with 2½in, sides.  $7 \times 4in$ , 4/6;  $9 \times 6in$ , 5/9;  $11 \times 7in$ , 6/9;  $13 \times 6in$ , 9/6;  $14 \times 11in$ , 10/6;  $15 \times 14in$ , 12/6 and  $18 \times 16 \times 3in$ , 16/6.

CHROMIUM PEN TORCHES with battery and bulb, 2/6.
BLAGK CRAOKLE PAINT. Air drying, 3/- tin.
P.V.G. CONN. WIRE. 10 colours, sincle or stranded, 2d. yd.
5in. RADIO SOREWDRIVERS, 44d. each.
NEON MAINT TESTER SCREWDRIVERS, 5/6.
MULTICORE SOLDER 60/40. 18 s.w.g., 3d., 16 s.w.g., 4d.

yard, 11b. 2/6.

PURETONE RECORDING TAPE 12/6 1,200 ft. on standard fitting 7" Plastic reels. E boxed, 12/6. Spools 5" metal 1/6, 7" plastic 4/3. Brand new.

| locat, 12/6. Spools 5\* metal 1/6, 7\* placite 4/3.
| SENTERGER | REDITIFERS | E. H. T. TYPE FLY-BACK
| VOLTAGES | K3/45 2 kV, 4/3; K3/40 3.2 kV, 6/- K3/45,
3.6 kV, 6/6; K3/50 4 kV, 7/3; K3/40 3.2 kV, 6/- K3/45,
3.6 kV, 6/6; K3/50 4 kV, 7/3; K3/100 8 kV, 12/6;
| MAINS TYPE | RM1, 122 v; 60 ma, 4/-; RM2, 100 ma,
4/9; RM3, 120 ma, 5/9; RM4, 250 v, 270 ma, 16/6, E.O. Neon Osglun, M.B.C. 180 volt, 2/6
| COLLS. Wearte, "P" type, 3/- each. Osmor Midget
| Q" type adj. dust core, 4/- each. All ranges.
| TELETEON, L. & Med, T.E.P., with reaction, 3/6.
| H.P. CHOKES, Iron cored. 14 M.H., 3/- each.

F.M. TUNER COLL KIT. 22/6. H.F. coll, Aerial coll, Oscillator coll, two I.F. Transformers 10.7 Mc/s. Detector transformer and heater choke. With oircuit and component list, using four 6AM6. Chassis and Dial 13/6.

CONDENSERS. New stock. .001 mfd. 7 kV. T.C.C., 5/6. Ditto 20 kV., 9/6; 100 pf. to 500 pf. Micas. 6d.; Tubular 500 v. .001 to .01 mfd., 8d.; 0.5, 1, 1/-; 2.5, 1/6; 5.1/9; 1/350 v., 9d.; 1/800 v., 1/3. CERAMIC CONDS, 500 v., 3 pt. to .01 mfd., 10d. SILVER MICA CONDENSERS. 10%, 5 pt. to 500 pf., 1/8. 600 pt. to 3,000 pr., 1/3. DITTO 1% L5 pt. to 500 pf., 1/8. 515 pt. to 1,000 pf., 2/NEW ELECTROLYTICS. FAMOUS MAKES. CAN TYPES 1/276 v. 2/1/2450 v. 3/1/2450 v. FULL WAVE BRIDGE SELENIUM RECTIFIERS. 2, 6 or

FULL WAVE BRIDGE SELENIUM RECTIFIERS. 2, 6 or 22 v. 14 smp., 8/9; 2 a., 11/3; 4 a., 17/6. CHARSER TRANSFORMERS. Tapped taput 200/250 v. 6 to charging at 2, 6 or 12 v. 14 smp., 13/6; 4 smp., 21/. All BERNARDS books in stock. In 3/2 v. 14 smp., 21/. All BERNARDS books in stock. In 3/2 v. 14/2 v.

WALVES
SMALL SELECTION FROM OUR STOCKS 1/6 EA50 6/6 6AL5 6J5 6K6 954 2/6 2X2 1T4 1S5 384 3V4 5U4 6AM6 6AT6 6J7 6K8 6SL7 6K7G EBF80 ECH35 Equip. SP61 SP41 EF92 E1148 EB34 EB91 HVR2 ECL80 ECH42 (near) EF36 ECH42 EF41 EF80 EL41 EZ40 KT330 MU14 PL81 PY81 7/6 6BE6 6BW6 7/6 EL32 HVR2A PEN25

6X4 6X5

807 EF39

12K8, 12Q7, 12K7, 35L6, 35Z4 Special Price-37/6-The Set

68N7

6V6GT EBC33 EF50

EF91

6K6GT 6K7M

We have no connection with any other firm. Please address all Mail Orders correctly as below.

### 307 WHITEHORSE RD., WEST GROYDON OPEN ALL DAY-(Wed. 1 p.m.) 10-page list 3d.

# "I'M SET TO GO PLACES

FOUR VALVE SUPERHET

LONG WAVE MEDIUM WAVE

LARGE ELLIPTICAL SPEAKER

B7G MINIATURE VALVES

SIMPLE CONSTRUCTION

Price £7.15.0 blus 4/- carriage Send 1/6 for SUPEREX "55"



The

# SUPERIOR BUREAU



An elegant cabinet in richly figured walnut veneer, internal panels in polished sycamore. A drop front lid covers a sloping, uncut control panel (16in. long x 104in. high) alongside which is an uncut base-board (15fin. long x 134in. back to front). The inside of the drop front lid is panelled in heire learners to In the front). The inside of the drop front lid is panelled in beige leatherette. In the lower part of the cabinet are two large storage cupboards (13½in. high, 7½in. wide, 16½in. deep). The lid and cupboard handles are in chased Florentine bronze. Overall dimensions (33in. high, 34in. long, 16gin, deep).

Price £17 plus 25/- carriage. Send for Cabinet Leaflet.



### BUREAU CABINET

A well-designed Bureau-type cabinet in a medium size. Veneered in a highly figured walnut. Outside dimensions, length 29½in., depth 16in., height 32in. Sloping control panel on right hand side approx. 13in. x 10½in. Removable baseboard on right hand side approx. 13in. x 13in. Large storage compartment located inside the cabinet, above motor board.

PRICE 12 GNS. Packing and carriage 20/-

LOCATION: On the main Harrow Road between Harlesden and Wembley.

SHOP OPEN: 9 a.m. to 6 p.m. Monday to Saturday. I p.m. Thursday.

TERMS: Cash with order or C.O.D. Extra charge for C.O.D. U.K. and N. Ireland.



### MARCONI INSTRUMENTS LTD. TECHNICAL PERSONNEL REQUIRED

SENIOR AND JUNIOR MECHANICAL DESIGN **ENGINEERS** 

SENIOR AND JUNIOR ELECTRICAL DESIGN **ENGINEERS** 

DUTIES: To undertake the design of Test Equipment covering practically the whole electronic field, including Guided Weapons and Nucleonics. Considerable personal responsibility and freedom is given and there are no set rules regarding the number of people engaged on a project, the allocation of project leaders etc. tion of project leaders, etc.

QUALIFICATIONS: The ability to design equipment, and aggressively progress a project through to the stage where a model is made and the information stage where a model is made and the information is available for a production drawing office. Senior engineers are usually of B.Sc. standard, while Junior engineers are often .University Graduates, or Graduate Members of one of the Professional Institutions, but this is in no way mandatory. The ability to progress the project through to a satisfactory conclusion is the prime requirement. Due to expanding activities men with drive and initiative can be sure of progressive advancement. can be sure of progressive advancement.

Comprehensive pension and assurance schemes are in operation and Canteen and Social Club facilities are

On well served transport routes.
HOLIDAY ARRANGEMENTS MADE CAN BE

Write for interview to:—
DEPT. C.P.S., 336/7 STRAND, W.C.2,
or call any day including Saturday mornings to:—

MARCONI INSTRUMENTS LTD., LONGACRES, HATFIELD ROAD, ST. ALBANS, HERTS.

### FOR SOUND WITH FILM

the world famous



high fidelity magnetic tape recorder

# IS UNIQUE

Send for details.

Excel Sound Services Ltd. (Dept. W.D.N.)

Garfield Avenue, Bradford, Yorkshire.

# -Fi in the SOUTH

SPEAKERS, AMPLIFIERS, PICK-UPS MOTORS, CABINETS BY ALL LEADING MAKERS

> COMPARATIVE TESTS IN OUR DEMONSTRATION ROOM

**OVER 20,000 RECORDS FOR PERSONAL CALLERS** OR MAIL ORDER

# J. F. SUTTON

89 CRANE STREET

Phone SALISBURY 4633



Comprehensive and up-to-date—operating characteristics of over 2,800 valves and C.R. tubes . . . .

## VALVE DATA 5th. Ed.

Compiled by "Wireless World"

Gives in tabular form the characteristics of approximately 2,500 types of British and American valves and of 37 transistors for radio, telecommunications and electronic circuits, together with particulars of over 300 cathode ray tubes.

The main tables give the electrical characteristics of each valve, and include a key to the valve base connections of which there are 19 pages of diagrams. The main tables further classify the valves into current, replacement or obsolete types as recommended by the makers.

This edition has been completely revised and enlarged so as to include all the latest types, and the comprehensive list of valve equivalents, first introduced in the previous edition, has been revised and expanded. A new feature is the improved method of presenting the valve-base connections, which should prove of considerable assistance to those using the tables.

4s.6d. net. By post 5s.

Essential for every radio designer, experimenter and service engineer . . . 5th Edition NOW READY

Lists over 1,600

of the world's broadcasting and television stations

from booksellers and radio dealers

# Guide to Broadcasting Stations, 1956-57

Compiled by "Wireless World"

All European long and medium-wave broadcasting stations and over 1,900 short-wave transmitters in 125 countries are listed both geographically and in order of frequency and wavelength in this revised edition. The information, checked against measurements made at the BBC receiving station at Tatsfield, has been corrected to mid-July. Frequencies of over 500 v.h.f. broadcasting stations in Europe and operating details of European television stations are also included.

 $7\frac{2}{3}$ in. ×  $4\frac{2}{3}$ in. 80 pp

2s. 6d. net (By post 2s. 10d.)

Published for "Wireless World" by

lliffe and Sons Limited

Dorset House

Stamford Street

London S.E.I

## DEPENDABLE RADIO SUPPLIES

12a TOTTENHAM STREET, W.I TEL.: LANGHAM 7391/7392 I minute Goodge St. Station

LARGE QUANITITY OF METALPACK CONDENSERS FOR SUPER TROPICAL USE, AT MUCH BELOW COST.

	Type		Type
Values	Number	Values	Number
0.1	CP45N	0.5	CP91S
0.25	CP48N	0.02	CP45U
0.5	CP47N	100.0	CP49W
1.0	CP91N	0,002	CP49W
0.05	CP45S	0.005	CP45W
0.1	CP46S	0.01	CP45W
0.25	CP47S	0.1	CP47W

## BRAND NEW TAPE RECORDER MOTOR AT HALF MANUFACTURER'S COST

Single phase motors suitable for tape recorders, radiograms, ers, radiograms, workshops, etc., etc. Has many uses. Reversible 200-230 v. 5in. oz. torque. 1,400 r.p.m. Capacitor start. Weight 4½ bl. Length overlb. Length over all Sin., spindle both ends. \$\frac{1}{2}\text{in.} \times \frac{1}{2}\text{in.} \times \frac{1}{2}\text{in.} \times \frac{1}{2}\text{in.} \times \frac{1}{2}\text{in.} \text{capacitor, 55/-.}



Price, inc. P.P. and

## ROTARY CONVERTORS

Delivery Ex Stock. Quotations on application.



Input 11.5 v. Output 250 v. at 125mA.

H.T.32 Input 11.5 v Output 490 v. at 65mA.

H T. 11,11.5v. in., out 365 v.-310 v., 30 mA.

Fully tropicalised if required.

## TANNOY LOUD HAILERS EX-GOV.

Impedance  $7\frac{1}{2}\Omega$ Handling cap. 8 watts price 29/6, post 3/-.



POST OFFICE RELAYS
Type 3,000, 100 ohm coil. 3 makes L. Duty
contacts, 10/6. 175 ohm coil. 4 makes and 4
breaks, medium heavy contacts, 12/6. Both
brand new. P.P. I/- each.



250 watts at 25 amps. Resistance 0.4 ohms. Suitable for charging board, etc

I ohm at 125 watts 12 amps.

Both brand new. Price 12/6. Post 3/-, Quantity and Export Enquiries Invited.

Callers also welcome

Open Monday to Friday 9,30-5,30, Sat. 9,30-1 TERMS—CASH WITH ORDER AND C.O.D DEPENDABLE—ALWAYS DEPENDABLE NEW S.T.C. AND "WESTALITE" SELENIUM RECTIFIERS. Largest L.T. range in Great Britain. Latest Current Products. NOT Surplus.

#### REVISED PRICES 1st MAY

REVISED PRICES 1st WIAY

S.T. & C. E.H.T. K3/15, 4/9; K3/45, 8/10; K3/50, 9/4; K3/100, I5/10; all post 4d. extra RIDGE CONNECTED FULL WAVE. 17v 1a, 18/6; 1.5a, 32/6; 2.5a, 39/-; 3a., 37/6; 4a., 45/6; 5a., 48/6; all post free.

33 v. 0.6a., 29/-; 1a., 31/6; 1.5a., 57/-; 2a., 65/-; 3a., 66/-; 4a., 78/-; 5a., 88/-, all post 1/6; 54v. 1a., 42/6; 1.5a., 78/-; 2a., 91/-; 3a., 18/-; 72v. 1a., 55/-; 1.5a., 97/-; 2a., 118/-; 3a., 118/-; 5a., 164/-; 10v., 1a., 80/-; 1.5a., 27/-; 2a., 118/-; 3a., 118/-; 5a., 164/-; 10v., 1a., 80/-; 1.5a., 27/-; 2a., 166/-; 3a., 170/-; 5a., 237/6; all post 1/10.

BRIDGE CONNECTED WITH, 7½in., SQUARE COOLING FINS 17v. 6a., 64/-; 10a., 74/-, post 2/3.

BRIDGE CONNECTED HEAVY DUTY FUNNEL COOLED or 7½in. SQUARE COOLING FINS. Both types, same price. 17v. 12a., 124/-; 20a., 144/-; 30a., 210/-; 50a., 340/-; 33v. 6a., 106/-; 10a., 128/-; 12a., 210/-; 20a., 250/-; 54v. 6a., 148/-; 10a., 69; 72v. 6a., 190/-; 10a., 235/-, all post 3/-. 335/-, all post 3/

#### LATEST PRICE LIST

"WESTALITE" (BRIDGE), 12-15v.
D.C. 1,2a., 18/8; 2a., 25/-; 2,5a., 32/10;
5a., 37/4; 10a., 64/6; 20a., 117/8; 30a., 171/2;
50a., 278/-; 24v. 1,2a., 18/8; 2,5a., 32/10;
5a., 60/4; 10a., 109/8; 20a., 208/4; 36v.,
1,2a., 32/10; 2,5a., 60/4; 5a., 82/8; 10a.,
154/6; 100v. 1,2a., 60/4; 2,5a., 115/4; 5a.,
195/10; 10a., 39/18, Post from 1/6.
E.H.T. Rects., 14D134, 24/10; 36EHT60,
35/10; post 4d. extra.

Wholesale and Retail Special Price for Export and Quantity

### T. W. PEARCE

66 Great Percy Street, London, W.C.1 Off Pentonville Rd. Between King's Cross and Angel

#### RANK PRECISION INDUSTRIES (B.A.F.) LTD.

have vacancies in their laboratory for:

- (a) SENIOR PERSONNEL with experience and qualifications.
- (b) ASSISTANTS with at least 10 years' experience on electronic equipment.
- (d) JUNIORS

with qualifications or carrying out advanced study who have considerable interests in electronics or sound reproduction.

Work includes development of sound-recording and electroacoustical equipment amplifiers, etc., for a variety of applications. All positions are permanent and pensionable.

Applications in writing, stating age, experience and qualifications, marked (a), (b) or (c), should be addressed to

The Personnel Manager, RANK PRECISION INDUS-TRIES (B.A.F.) LIMITED, Woodger Road, W.12.

THE

GENERAL ELECTRIC CO., LTD. SPON STREET, COVENTRY

SENIOR AND JUNIOR DEVELOPMENT ENGINEERS SENIOR AND JUNIOR DRAUGHTSMEN

are required for a newly formed CONTRACTS ENGINEERING

DEPARTMENT

This Department is mainly concerned with the development of electronic equipment of various types for the Services but also. undertakes the development of some commercial electronic equipment. It is responsible for the design and construction of the pre-production models and also for seeing that equipments go into production smoothly.

Covering such a wide field the Department offers every opportunity to men with ability and initiative and those joining now will be able to take part from its inception, in the development of a large equipment for the Services.

Applicants for posts as DE-VELOPMENT ENGINEERS should hold a degree in electrical engineering or its equivalent and should preferably have com-pleted a graduate apprenticeship. Some previous experience of this type of work is desirable for all development engineers but is essential for the senior positions.

Applicants for posts as DRAUGHTSMEN should preferably hold a Higher National Certificate or its equivalent. Some previous experience of this type of work is essential for the senior positions.

Those interested should write giving details of qualifications and career to date to the Personnel Manager at the above address.

# L/P THE RECORD

Because of Staff Holidays we shall not be open for changing records from August 25th until Sept. Ist.

OFFERS A
UNIQUE
LIBRARY
SERVICE
TO THE
CLASSICAL
L/P

AS LITTLE
AS 1/PER WEEK
EACH
L/P
BORROWED

#### REMEMBER !

ENTHUSIAST

- Subscription includes postage and packing this end.
- Return of Post C h a n g i n g Service.
- Special arrangements for members interested in new issues.
- Our completely comprehensive catalogue is currently extended to include virtually every recommended L/P issued.

For full details send S.A.E.

to :--

AND ...

- We can supply a brand-new (guar-anteed unplayed) factory fresh copy of any available L/P to order N.B. (except H.M.V.). With each purchase goes a POST FREE change of Library records.
- Many of the LIB-RARY COPIES are themselves marked down for sale at most reasonable second-hand prices.

  (Surely the ideal way to buy a "used" record is to hear it

The L/P Record Library, Squires Gate, Station Approach, Blackpool, Lancs.

first!)

L/P THE RECORD

L/P THE RECORD



## HOLLERITH

#### ELECTRONIC COMPUTING

The continuing expansion of the British Tabulating Machine Co. Ltd., in the electronic computing field, in collaboration with the General Electric Co., Ltd., and the International Computer Corporation of America, offers excellent opportunities for junior or senior engineers interested in the design and construction of computing and calculating machines. We undertake to train at full pay, by practical work on development projects, applicants with suitable qualifications but with no previous experience in this field.

The qualifications looked for include either a degree or Higher National Certificate in electrical engineering, physics, mathematics, or electronic experience

Facilities include Pension Fund, Sick Pay, and further education arrangements. Assistance with housing can be given.

Applications or enquiries should be addressed to the Personnel Superintendent, quoting reference: WW/19.

## THE BRITISH TABULATING MACHINE COMPANY, LIMITED

Icknield Way, Letchworth, Herts.

# TELEVISION DEVELOPMENT ENGINEERS

E. K. COLE LTD., SOUTHEND-ON-SEA, ESSEX.

Vacancies exist for suitably qualified engineers at the Prittlewell works, where the Development and Engineering laboratories and workshops are being extended. Interesting and absorbing work in ideal conditions. Write or call Personnel Manager.

# MARCONI INSTRUMENTS LTD. DRAUGHTSMEN

We require a number of Senior Draughtsmen with experience in the electronic field. Due to expanding activities men with experience and initiative can be sure of progressive advancement.

Comprehensive pension and assurance schemes are in operation.

On well served transport routes.

Holiday arrangements made can be maintained.

Write for interview to:

**DEPT., C.P.S., 336/7, STRAND, W.C.2.** or, call any day including Saturday mornings at:—

MARCONI INSTRUMENTS LTD. LONGACRES, HATFIELD ROAD, ST. ALBANS, HERTS.

M.W.T. RADAR. Marconi's Wireless Telegraph Company Limited, Chelmsford, invite applications for the following appointments in their Radar Division.

SYSTEMS DESIGN ENGINEER: Applicants must hold an H.N.C. as a minimum technical qualification and should have some operational experience of ground radar equipment. Experience in evolving radar systems desirable.

SYSTEMS PLANNING ENGINEER. Applicants must have installation experience of ground or ship-borne radar equipment. Technical qualifications up to H.N.C. standard desirable but not essential if applicants have sound experience.

SALES ENGINEER. This appointment is suitable for applicants who possess good technical experience of ground radar, obtained for example in a technical branch of the R.A.F. This experience should be coupled with a good technical qualification such as a University Degree or H.N.C.

All the above appointments are permanent and pensionable. Applications will be treated as confidential and should be addressed to Marconi's Wireless Telegraph Co. Ltd., Dept. C.P.S., Marconi House, 336/7, Strand, W.C.2. Please quote Ref. 2060A.

#### APPOINTMENTS VACANT

# 'BELLING - LEE' are looking for

#### RESEARCH ENGINEERS (Technologists).

For development of (1) VHF and UHF receiving aerials.
(2) Interference suppressors and screened compartments.
(3) Circuit protection devices (fuses, cutouts, etc.). Minimum qualifications Grad.I.E.E., H.N.C. (advanced) or equivalent.

#### RESEARCH ASSISTANTS (Technicians).

To act as assistants to the above. Minimum qualifications O.N.C.

#### MATERIALS ENGINEER.

To study and advise on suitability of existing or new materials for its products. Previous experience essential. Minimum qualifications: a degree in chemistry and proved knowledge of metallurgy.

#### TECHNICAL WRITER.

To prepare clear and concise reports from laboratory notes and précis suitable for advertisements, trade and internal circulation. This is a position for a man or woman with moderate technical qualifications, but a sound general education and a flair for writing are essential.

As part of the Company's plans for expansion the research department has recently been enlarged, and we have vacancies there for men and women of ability for whom there are excellent prospects of advancement.

We are well established and have an excellent record of technical achievement and integrity in the radio and electronic field: we manufacture an extensive range which includes components, fuses, cutouts, aerials, interference suppressors, screened compartments and electrical car accessories.

We think that this range of activities will appeal to those with a genuine interest in electronics, particularly as we do not "type" our research staff but encourage them to move from subject to subject according to their aptitude and ability.

The establishment is pleasantly situated on the outskirts of London at the edge of the Green Belt, and excellent facilities for further study exist at the Enfield Technical College: the appointments are permanent and include membership of a pension and life assurance scheme: we can arrange holidays this year.

Applications (which will be treated as strictly confidential) to the Secretary, Great Cambridge Road, Enfield, Middlesex, should give all personal details, experience, qualifications and some indication of the salary expected.



MWT RADIO AND RADAR RESEARCH. MARCONI'S WIRELESS TELEGRAPH COMPANY LIMITED offer opportunities for QUALIFIED ENGINEERS & PHYSICISTS for interesting appointments in their Research Department near Chelmsford for work on the following:

COMMUNICATION SYSTEMS
RADAR
GUIDED WEAPONS
MICROWAVE TECHNIQUES
APPLIED PHYSICS

The above appointments offer considerable scope for advancement. Please apply, in confidence, giving full details and quoting Ref. 2300 to Mr. J. L. Scott, Dept. C.P.S., Marconi House, 336/7, Strand, W.C.2.

## ELECTRONIC ENGINEERS

required by

# ADVANCE COMPONENTS LIMITED

for the design of electronic instruments. Experience and an appreciation of the problems of design for production needed. A permanent position in our pleasantly situated new Works. Good salary. Company Pension Scheme.

Apply to: The Technical Director,

Advance Components Ltd.,

Roebuck Road, Hainault, Essex.

## MARCONI INSTRUMENTS LTD., TEST ENGINEER/INSPECTOR

required

DUTIES: Fault finding and testing of telecommunication equipments and industrial electronic instruments on small scale production line with interesting work on new projects as developed.

QUALIFICATIONS: Wide practical experience of test methods and equipments in H.M. Forces or Industry backed by sound theoretical knowledge. Candidates should be first-class RADAR and RADIO Technicians, preferably possessing Higher National Certificate, or equivalent in telecommunications. Lack of academic qualifications should not serve as deterrent to engineers of proved ability.

Comprehensive pension and assurance schemes are in operation and Canteen and Social Club facilities are provided.

On well served transport routes.

Holiday arrangements made can be maintained.

Write for interview to:-

DEPT. C.P.S., 336/7 STRAND, W.C.2.

or call any day including Saturday mornings at :—
MARCONI INSTRUMENTS LTD.,
LONGACRES, HATFIELD ROAD,
ST. ALBANS, HERTS.

A book for every viewer, homeconstructor and service engineer

Correcting

# TELEVISION PICTURE FAULTS

By John Cura and Leonard Stanley

Uses about 150 remarkable photographs of actual faults appearing on the screen of a television receiver to enable quick diagnosis of trouble. The accompanying text explains what action can be taken to remedy the faults and is primarily written in everyday language for the ordinary viewer. Further details of a more technical nature are included in differently displayed text for the service engineer, the advanced amateur, and the home constructor.

 $7\frac{1}{4}$ " x  $4\frac{3}{4}$ " 77 pp. Illus. 3/6 net. By post 3/10.

## Over 150 illustrations of actual picture faults

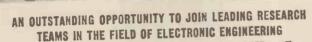
from all booksellers

lliffe & Sons Ltd., Dorset House, Stamford St., London, S.E.I.



NEW RESEARCH & DEVELOPMENT ESTABLISHMENT
GOODWYNS PLACE,
DORKING, SURREY

ø



The SOLARTRON ELECTRONIC GROUP offers excellent opportunities for progressive careers at its new Research Laboratories, designing and developing the electronic equipment of the future in the instrument and automatic control fields. With the successful Solartron Electronic Group you will find a fresh and stimulating atmosphere, the encouragement of individual responsibility, and superb test equipment facilities.

## PROGRESSIVE OPPORTUNITIES FOR

SECTION LEADERS

With experience in leadership and proven ability in original circuit design work of advanced nature in the following fields: OSCILLOSCOPES. ELECTRONIC TEST EQUIPMENT. Candidates must sincerely believe in their ability to produce designs which will reach a new high in world standards.

PROJECT ENGINEERS

Skilled in developing electronic equipment from basic circuitry, and with a working knowledge of production design requirements. Men with drive, ambition, and a good eye for detail are particularly required.

JUNIOR ENGINEERS

With a sound theoretical background and keen to learn all aspects of instrument and automatic control equipment design practice. Degree, Higher National Diploma or Certificate, or equivalent experience essential.

Because these are outstanding opportunities recruitment will be very selective and will continue for several months. Salaries will be relatively high to match the standard required.

\* Apply in writing, giving full information, to the Personnel Director:

THE SOLARTRON ELECTRONIC GROUP LTD

Queens Road, Thames Ditton, Surrey.

8 monthly

payments of £4 8 8 £6 8 4

£14

2

NEW G.E.C. MOBILE RX/TX complete with 12 v. rotary power unit, 80.9, 81.1, 81.3 Mc/s, 7 watt output. Special price £25. 1294 RECEIVERS in good order, £20 each.

MULTI-RANGE TEST METERS by Weston, Radio City Products and other well-known makers.

SPECIAL OFFER of Constructor's parcel of 100 assorted resistors comprising  $\frac{1}{4}, \frac{1}{2}$ , 1 and 2 watt from 10 meg.-22 ohms, 12/6.

MEGGER SAFETY OHMMETERS. Perfect 63

H.R.O. SENIOR RECEIVERS. With A.C. P.P., 5 coils, £28. D.S.T. 100 RECEIVERS, as new. Coverage is 7 bands from 30 Mc/s. to 50 Kc/s., £20 each.

HALLICRAFTERS SX28, S27, S41, S38, etc. Perfect cond. AR88LF, AR88D, CR100, from stock.

CANADIAN R.103 RECEIVERS, as new, modified, 'or A.C. working, £14.

A.C./D.C. MOTORS suitable for sewing machines, 47/6 each. A.C./D.C. 12 v.-15 v. MOTORS, long spindle for models, 15/-

NEW M/C MICROPHONES, hand type, with 12 yds. heavy duty screened cable, £3 each.

TEST EQUIPMENT. We hold a comprehensive stock. Multi-range meters at 1,000 and 20,000 o.p.v., valve testers, signal genes. RECTIFIERS, 12 v., bridged, 8 amps, 18/6 each.

MAINS TRANSFORMERS. 350-0-350 v. Ellison at 120 mA. 6.3 v. 5 a., C.T. 5 v. 3 a., 37/6. Full range of all types of Ellison products in stock.

F.M. DEVIATION METER, in perfect working order, £20. PARTRIDGE TRANSFORMERS, 100 m/a. 250-0-250 v., 6.3 v., 110-230 v. input. £1 each.

H.R.O. COIL, 0.48-0.96 Mc/s., etc., at £2/5/- per coil.

Your post enquiries welcomed. S.A.E. for reply, please. Orders, C.W.O. or pro-forma invoice, no C.O.D. Prices quoted do not include carriage and packing.

Callers welcomed-all stock must be sold within six months.

### SERVICE RADIO SPARES

4. LISLE STREET, LONDON, W.C.2

Telephone: GERrard 1734

## FDDYSTONE COMMUNICATION RECEIVERS



Model 840A illustrated Cash Prices and Special Credit Terms

Model		Cas	h F	ric	e Dep	osi	t
820		€38	0	-0	€4	8	8
840A		€55	0	-0	€6	8	4
750		€78	0	0	69	2	0
680X		£120	0	-0	£14	0	0
	Carria	ge paid	P	ег	passenger	tr	ain

Model 840A, is for A. C. or D.C. 110/250 v. making it especially suitable for universal use. 750 and 680X 110/250 v. A.C. The very large tuning dials are clearly marked with band spread logging. Sliky gear driven flywheel loaded tuning mechanism. These sets are the choice of the discerning professional and amateur users. Descriptive literature gladly forwarded.

Latest EDDYSTONE Component Catalogue I/-.



Eddystone Specialists

ROAD, LIVERPOOL, 4 55 COUNTY Telephone: AINTREE 1445

Branch Address: MARKET CROSS, ORMSKIRK

## FM/AM RECEIVERS AND TUNERS-

BEL, MARLBOROUGH YARD.

LONDON, ARCHWAY, N.19. ARChway 5078

#### No. 19 WIRELESS SETS WANTED

QUANTITY OF MK. III REQUIRED BY EXPORTERS. ALSO SPARE PARTS. STATE PRICE AND QUANTITY.

BOX. NO. 3163.

#### RADIO & TELEVISION COMPONENTS WE OPERATE A PROMPT & EFFICIENT MAIL ORDER SERVICE

"VIEWMASTER" & "TELE-KING" specialists Easy terms available, Stamp (only) for lists.

JAMES H. MARTIN & CO., FINSTHWAITE, NEWBY BRIDGE, ULVERSTON, LANCS.

## PRINTED CIRCUITS

#### TECHNOGRAPH PRINTED CIRCUITS LIMITED

ploneers in the development of printed circuits and proprietors of world patents in this field, have many years' experience in the applicacation of this technique to a wide variety of industries including telecommunications, electronics, aircraft production and electrical engineering.

Their services and the benefit of their experience in these and related fields are available to companies considering the use of this rapidly expanding technique, either by way of manufacture or the granting of licences to suitable parties. Firms interested are invited to apply for further information on the processes and patents available.

## TECHNOGRAPH PRINTED CIRCUITS LIMITED

32 Shaftesbury Avenue, LONDON, W.I

Telephone: GERrard 4532

### "DIPLOMA" HEADPHONES



High Resistance (Complete with cord. Lightweight (4,000 ohms).

17/6 Ideal for CRYSTAL SETS
The 'TYANA' Standard Soldering Iron

- Adjustable Bit.
  Weight approx. 4 oz.
  Heating Time 3 min.

- @ 40 Watt economy Consumption.
- Standard Voltage Ranges.

16/9

Replacement Elements and Bits always available.

KENROY LIMITED 152/297 UPPER ST., ISLINGTON, LONDON, N.1

Telephone: CANonbury 4905-4663

# PYE TELECOMMUNICATIONS LTD.

Ditton Works, Cambridge

invite applications from both

#### SENIOR and JUNIOR ENGINEERS

for permanent and progressive employment in the

#### AERONAUTICAL DIVISION,

for the development and installation of ground to air projects, and the design of airborne communications and navigation equipment. Experience in transistor circuitry advantageous.

Applications, giving full details of experience etc., should be addressed to the

PERSONNEL MANAGER quoting reference TB/A.

## MARCONI INSTRUMENTS LTD., TEST ROOM PERSONNEL REQUIRED

DUTIES: Testing and calibrating of a wide range of telecommunication and industrial electronic instruments.

QUALIFICATIONS: Completion of recognised engineering apprenticeship, or H.M. Services Radio School training with good subsequent experience in the electronic field. Ordinary, or Higher National Certificate very desirable, but younger men with G.C.E., or, higher education with City and Guilds standard in electronics, or, communications, will be considered. Some knowledge of industrial instruments would be an advantage.

Comprehensive pension and assurance scheme is in operation and Social and Sports Club facilities are provided.

On well served transport routes.

Write for interview to:-

DEPT. C.P.S., 336/7 STRAND, W.C.2.,

or, call any day including Saturday mornings at:-

MARCONI INSTRUMENTS LTD., LONGACRES, HATFIELD ROAD, ST. ALBANS, HERTS.

# WEBB'S SERVICE DEPARTMENT

Renovation and re-alignment of Communications Receivers a speciality.

We can also offer skilled overhaul of High Fidelity Amplifiers and Equipment.

WEBB'S RADIO
14 SOHO STREET, LONDON, W.1

Service Dept. — 'Phone GERrard 7308 Sales Dept. — 'Phone GERrard 2089 'Radiospares'
Quality Parts

The Service Engineer's First Choice



## WANTED

B. C. 312 B. C. 342

Receivers. We will pay

£28

each for sets in good condition.

P.C.A. Radio.

Beavor Lane, Hammersmith, W.6

RIVerside 8006

ALWAYS "FIT"



SUSPENSION DRAWER SLIDES, SUN and PLANET FRICTION ELIMINATION and SHEAVES

Ask for Brochure and pages 47, 49 and 53



Engineers, Patentees and Sole Manufacturers

AUTOSET (PRODUCTION) LTD., DEPT. "H," STOUR STREET, BIRMINGHAM

Tel.: EDG 1143 (3 lines) Please mention Wireless World ESTD. over 35 years



## ELECTRONIC ENGINE

Opportunities exist at the Chadderton Factory of

MESSRS.

for Electronic Engineers for development work on Servo Systems associated with the control of

## SUPERSONIC AIRCRAFT

Qualifications:

Physics or Electrical Engineering Degree or H.N.C. in Electronics or Electrical Engineering.

Applications should be addressed to:-The Personnel Manager, A. V. Roe & Co., Limited, Greengate, Middleton, Manchester.



"ENGINEERING OPPORTUNITIES." Full details of the easiest way to pass A.M.I.Mech.E., A.M.I.G.E., C. & G. (Electrical, etc.), General Cert., etc., on "NO PASS—NO FEE" terms and details of Courses in all branches



BRITISH INSTITUTE BY ENGINEERING TECHNOLOGY

# SHORT BROTHERS HARLAND LTD.

**SENIOR** 

## A. V. ROE & CO., LTD. MATHEMATICIAN

is required for the

ANALYTICAL SECTION of the

#### DEPARTMENT RESEARCH

Applicants should possess a Degree, preferably with Honours, in Mathematics, Physics or Electrical Engineering, and should have had some experience of the theory of feedback systems and servo-mechanisms.

The work is concerned with guided missile and navigational systems, automatic pilots, analogue computors, flight simulators, servos and automatic control developments. The Appointment is Permanent and Pensionable.

The Organisation is expanding and its Laboratories and Equipment are all new. Salaries and prospects are good.

Assistance with Housing and with removal expenses.

Apply with full details to:

SHORT BROTHERS & HARLAND LTD..

Staff Appointments Officer.

P.O. Box 241, Belfast, Quoting S.A. 164.

# SENIOR ENGINEER

wanted by

Felgate Radio Ltd.

Degree or similar qualification necessary. Candidates who have been associated with production will receive preference.

Duties include the design of domestic radio and television, high fidelity audio equipment and miniature transmitter receivers.

Apply Managing Director: FELGATE RADIO LTD. Felgate House, Studland Street, Hammersmith, W.6

## -WHY WASTE TIME-

Give that set its best chance FIT QUALITY COMPONENTS

Catalogue I/-.

ALL POPULAR CIRCUITS

EST. 1925

189, DUNSTABLE ROAD. LUTON BEDS.

Phone: Luton 2677

#### RANK PRECISION INDUSTRIES (B.A.F.) LTD.

have vacancies for **EXPERIENCED** INSPECTORS in ELECTRICAL AND MECHANICAL TEST DEPARTMENTS.

H.N.C. (Mech.) or (Elect.) Engineering an advantage. Permanent and pensionable appointments. Five-day week. Sports and Social Club. Applications in writing stating age, experience and qualifications to, or call for interview,

PERSONNEL MANAGER, RANK PRECISION INDUS-TRIES (B.A.F.) LIMITED, Woodger Road, W.12.

A Vacancy exists for one Senior Design Draughtsman possessing several years' experience in the design of Electronic Equipment. This post offers considerable scope for interesting and original work with the opportunity of advancement in a new, expanding unit. Applicants should have had at least three years' experience in a similar capacity and possess H.N.C. Electrical, or equivalent. Please write giving details of age, qualifications and experience to PLESSEY NUCLEONICS LTD., WEEDON ROAD, NORTHAMPTON. Vacancy exists for one Senior ROAD, NORTHAMPTON, **OUOTING REFERENCE P.N.8.** 

## GRADUATES REQUIRED FOR GUIDED WEAPONS WORK IN AUSTRALIA

A number of positions exist for Mathematicians or Physicists for interesting work in the Australian Division of Sir W. G. Armstrong Whitworth Aircraft Limited.

These positions offer an attractive career in the Guided Weapon field to applicants who have a genuine interest in work associated with the analysis and interpretation of flight trial results, and while previous experience is desirable it is not essential.

The salaries are generous and successful applicants will also be eligible for our excellent superannuation scheme. The Division is located in Salisbury, South Australia, and passages will be provided for candidates and, if married, for their families. Assistance will also be given in obtaining housing.

All replies should be addressed to:-

Technical Appointments Officer, Sir W. G. Armstrong Whitworth Aircraft Limited. Baginton, Nr. Coventry. Ouoting reference A.DIV./8

## RADIO AND TELEVISION SERVICE ENGINEERS

**OUALIFIED MEN FOR** HAMMERSMITH AND PLAISTOW E. DEPOTS

5s. 0ld. per hour. Time and half over 44. T.U. conditions. Pension scheme.

Holiday and sickness benefits. Staff canteen. Superannuation Scheme.

Apply to - Staff Office, London Co-operative Society, Ltd., 54, Maryland St., STRATFORD, E.15\*

### PLESSEY

NUCLEONICS LYE

NUCLEONICS LYD., have a vacancy for a Senior Electronic Engineer with experience in the design of pulse circuits and an interest in the application of electronics to nuclear problems. The successful applicant will be expected to carry out original design on a variety of interesting problems and be able to operate with a minimum of supervision. An attractive salary is contemplated, dependent upon qualifications and experience which should be a degree in Physics or Electrical Engineering, plus two to three years experience in a similar field. Please write stating full details to: PLESSEY NUCLEONICS LTD., WEEDON RD., NORTHAMPTON, QUOTING REFERENCE P.N.7.

#### RANK PRECISION INDUSTRIES (B.A.F.) LTD.,

have vacancies for experienced DESIGN DRAUGHTSMEN and DRAUGHTSMEN.

The work is of an interesting nature in connexion with Precision Optical, Mechanical and Electronic Instruments; also, Sound Recording and Reprodu-H.N.C. in cing Equipment. Electrical or Mechanical Engineering desirable, but applicants must have reached O.N.C. standard or equivalent qualification. Permanent and pensionable appointments. Canteen. Sports and Welfare facilities. Please apply

The Personnel Manager, RANK PRECISION INDUSTRIES (B.A.F.) LIMITED, Woodger Road, W.12.

#### SENIOR ELECTRONIC ENGINEER

#### SIR W. G. ARMSTRONG WHITWORTH AIRCRAFT LIMITED

require an Assistant Chief Electronics Engineer to undertake work on general tele-communication problems. His main responsibility would be to take charge of the Electronics Laboratories but he would also be required to cover other sections of the overall development programme.

The appointment is of a senior nature carrying considerable responsibility and offering ample scope for initiative and the development of new ideas. The successful candidate will also be intimately connected with the expansion of laboratory facilities now in progress.

Applicants should have a minimum of five years experience in research and development in electronics or light current electrical engineering or equivalent experience. Qualifications should include a good degree in Physics or Engineering, It is also desirable that candidates should be corporate members of a senior engineering institution. Although not essential, Service radar or radio experience would be an advantage particularly in the guided weapons field.

The salary scale will be commensurate with the high degree of responsibility associated with this senior post, and an attractive superannuation scheme is in operation.

Applications will be treated in the strictest confidence and should be addressed to:-

Technical Appointments Officer Sir W. G. Armstrong Whitworth Aircraft Limited, Baginton, Nr. Coventry

Quoting reference E/2.

#### RRITISH SAROZAL LIMITED

PRESENTS:

## R.C.A. Model AVT-22-B **5 KW COMMUNICATIONS & BROADCAST** TRANSMITTER (for export only)

\* We are pleased to offer the RCA AVT-22-B Transmitters and the associated equipment (Master Oscillator, Power Transformer, Modulation Transformer, Crystal Oscillator, Electronic Keyer, 3-phase Auto Transformer (400/230 v. 18 KVA) and Portable Broadcast Amplifier).

The transmitter combines the highest efficiency compatible with communications and broadcast standards. Design features include drop-down and slide-out units for easy access, protective interlocks, optional electronic telegraph keying and safe operation in the temperature range — 40°C to + 55°C, 95%humidity.

#### \* BRIEF SPECIFICATION AVT-22-B

Power Output: 5 kW.

FREQUENCY RANGE: 2.5 to 19 mc/s in three bands, crystal or master oscillator controlled.

EMISSIONS: AI, A2 and A3.

MODULATION: High Level Class B.

SPECIAL FEATURES: On telegraph, electronic keying up to 400 words per minute. Facility for optional use on half power, The equipment matches a resistive antenna or line load 50

to 1,000 ohms.

#### \* MASTER OSCILLATOR AVT-22

The AVT-22 Master Oscillator is a highly stable source of RF power which may be utilised as an exciter at any frequency between 2 and 20 Mc/s. In conjunction with the AVT-22-B the unit is used for frequency modulation of telegraphically keyed CW signals. The Master Oscillator delivers a signal with a maximum deviation of  $\pm$  500 cycles (1,000 cycles swing) in the carrier frequency in the carrier frequency.

The Master Oscillator can be used with any type of Transmitter and is composed of the following major items:—

| Oscillator Unit

Tone Generator Regulated Power Supply Unit

Auto Transformer
Transmission Line Cable 50ft. long

I set R.C.A. Tubes.

★ TR-50 SERIES We are now in a position to speed up delivery of our well-known Series of TR-50 Transmitter-Receiver Installations (50 watt power output, 1.5—12 mc/s, 12 v. 24 v. or 115/230 v A.C., full set of equipment spares for 5 years' operation).

★ R.C.A. Speech Inversion Equipment (ask for details).

We can help you with most of your communications and broadcast problems (short wave and medium wave Broadcast Transmitters, Studio Equipment, ett.). Your requirements can be fulfilled, without delay, at low cost with fully approved equipment.

## BRITISH SAROZAL LIMITED ELECTRONIC WORKS

1-3 MARYLEBONE PASSAGE - MARGARET STREET' - LONDON - W.I Telephone: LANgham 9351 (3 lines) Cables: SAROZAL, LONDON A.I.D. and A.R.B. Approved.

## Z. & I. AERO SERVICES LTD.

## Fully Serviced and Guaranteed Test Equipment



LAVOIE MODEL 105-SM (TS-127-U) WAVEMETER

357 to 725 mc/s

This is a portable Precision Heterodyne Type Frequency Meter.

High Stability.

Light Weight.

Automatic Time Switch for consistent reading.

h Individual Calibration.
Power Supplies: 1.5 v. and 45 v. Dry

PRICE, perfect operating condition, £25.
PRICE, brand new, in original case and complete with accessories and spares, £32/10/-.

MARCONI TYPE TF-428 (or equivalent ex-service type) valva voltmaters, range 0-150 volts, £17.

MARCONI TYPE 12 OSCILLOSCOPE Pedestal Model, 12in. screen, single beam. Time base 3 to 30,000 c/s. Eminently suitable demonstration purposes. PRICE £45.

MARCONI TYPE TF-329C " Q " METER. "Q" range - 10 to 500, frequency range .5 to 50 mc/s., £80.

A.C. WAVEMETER, 0-100 watts scale, multiplier position X1, 2, 5, 10, 20, 50, 100 PRICE, in perfect operating condition, £42.

SIGNAL GENERATORS.

Marconi Type TF-144G, 85 kc/s to 25 mc/s, £85.

Marconi Type TF-590G, 16-150 mc/s., £25.

Marconi Type TF-517E, 150 to 300 mc/s., £30.

Marconi Type TF-517F, 18-58 mc/s and 150-300 mc/s., £35.

Marconi TF-675D Modulation Generator.

Marconi TF-675D Modulation Generator.

Marconi TF-675D Modulation Generator (Pulse Generator), repetition speed 500 to 3,000 c/s., pulse width 2.0 to 12.5 microseconds, £25.

1-222 Crystal Controller Signal Generator, range 8-15 mc/s and 150-230 mc/s. £13/5/-. Type 804 General Radio/Federal Radio Signal Generator, range 7.5-330 mc/s., £65.

TS-34-AP PORTABLE OSCILLOSCOPE. 2in. tube magnified to 3in, field with a built-in

lens. Viewable Waveforms: 30 c/s.-1 mc/s. (sine-wave); .25-30,000 microsec. (pulse). Input voltage .1-300 volts. PRICE, brand new, in carrying case and complete with full range of accessories. £35. Voltage Divider for the above, Type TS-89/AP, extending the range to 20,000 volts. £12.

DUAL PEN EVERSHED VOLTAGE RECORDER. Range 160-240 volts, 8-day clockwork chart drive, complete with 12 charts, spare pens and accessories, £75.

WINSLOW TYPE 301 WHEATSTONE BRIDGE, with built-in Galvanometer, 4-decade type. Multiplier switch positions: 1/1000, 1/100, 1/10, 1/9, 1/4, 1/1, 10, 100. PRICE £22.

R-65/APN-9 Receiver-Indicator Units (LORAN), complete and released to A.R.B. requirements. PRICE, F.O.B. London, £120

We urgently require Communication Receivers BC-342 and B-C312 (unmodified)

Please write for details of the above and other Test Equipment and Communication Receivers

## AERO SERVICES LTD.

19 Buckingham Street, London, W.C.2.

Telephone: TRAfalgar 2371/2/3.

## Wireless World Classified Advertisements

Rate 7/- for 2 lines or less and 3/6 for every additional line or part thereof, average lines 6 words. Box Number: 2 words plus Jr., Address ceplies: Box 0,000 clo 'Wireless World' Dorset House, Stamford St., London, S.E.1.) Trade discount details available on application. Press Day October 1956 issue, Thursday, August 30th, No responsibility accepted for errors.

#### WARNING

Readers are warned that Government surplus components and valves which may be offered for sale through our displayed or classified columns carry no manufacturers' guarantee: Many of these items will have been designed for special purposes making them unsuitable for civilian use, or may have deteriorated as a result of the conditions under which they have result of the conditions under which they have been stored. We cannot undertake to deal with any complaints regarding any such items pur-

NEW RECEIVERS AND AMPLIFIERS
SHRLEY LABORATORIES. Ltd., 3, Prospect
Place, Worthing, Sussex. Tel. 30536.
THE JTR/SI stereosonic tape recording and
replay amplifier, separate meter monitoring or
record and playback on both channels, 13watts
O/P each channel. 96gns; TWA/15 tape recording
and replay pre-amplifier, 15watts O/P, for
Wearite and Collaro decks, 45gns; TW/PA
recording and replay pre-amplifier, 30gns; both
with valve voltimeter monitoring; type SB/1-15E
high-fidelity amplifier, exceptionally wide tonecontrol system, 40mv sensitivity, 20gns; with
two linpuis and 3-position gram filter, 22ms;
specialized amplifiers for the musical and
selentific industries including the Mullard
20watt. Toos

CPENCER-WEST Distribution and Communal

S PENCER-WEST Distribution and Communal Reception Amplifiers cater for all requirements.—Full data and leafiets on request to Spencer-West, Ltd., Quay Works, Oreat Yarmouth, Norfolk. Tel. 4784.

Spencer-West, Ltd., Quay Works, Great Yarmouth, Norfolk. Tel. 4794.

RECEIVERS AND AMPLIFIERS—
SURPLUS AND SECONOHAND

HRO RX's and coils in stock, also AR88.

BC348R. CR100. etc.—Requirements please
to R T. & I. Service, 254, Grove Green Rd.,
London. E 11. Ley 4986.

"WIRELESS WORLD" 7-valve F.M. tuner
unused with cathode follower, magic
eye and power supply, fitted with latest type
F.M. components including specified temperature compensating capacitors; price £14/15, including 7 valves, approx. half original price,
exceptionally good reproduction, ideal for use
with all high fidelity amplifiers and recorders,
as above, but including high-grade cabinet
14/5/inX9/5/inXsin with slow motion tuning
indicator. £18/10, limited number; bargain.—
Box 1919.

Box 1919.

NEW TEST EQUIPMENT

S.I.M. TV signal intensity meter, directly
calibrated in microvolts, indispensable for
TV aerial and feeder installations, and finding
tinat "elusive fault."—Send for full details to
Radio-Alds, Ltd., 29, Market St., Watford,
Tel. 5988.

Tel. 5988. FQUIPMENT—SURPLUS AND
TEST FQUIPMENT—SURPLUS AND
SECONDHAND

DMIRALTY wavenetered of oscillator G35.
A supply unit wavenetered of oscillator G35.
The supply unit wavenetered of oscillator G35.
A supply unit wavenetered of order of order of order of order of order of order of oscillator of order of oscillator oscilla

WANTED, Cossor model 1035 oscilloscope, state condition and price.—Box 3139,

## **Partridge**

TRANSFORMER MOUNTINGS


E

ı

ı

п

ı



-open-

1"

ı



potted -



hermetically - sealed -

> which do you prefer?

Above are illustrated 3 alternative mountings available in the Partridge range of components specified for the Mullard High Quality Amplifiers.

Send for complete details of standard and special transformers.

PARTRIDGE TRANSFORMERS LTD **SURREY** TOLWORTH

Phone: ELMbridge 673718

ELECTROLYTIC condensers, 24 u.f., 600v workings, 2/6, p. & p. 9d; also power packs, 500v 200 m.a., £5; 1,000v, £3.—Telemit, 596. College Rd. Birmingham, 23. [6198

CRYSTAL microphone inserts (Cosmocord Mic 6/4), in popular demand by Hams and sound engineers: quaranteed newly made and boxed, 15/6 oost free Radio-Alds. Ltd 29 Market St., Watford, Herts.

CONSTRUCTORS.—Every type of component part supplied for constructors, brand new and all guaranteed at below list price; all types of condensers, resistors, valves and transformers; stamp for lists; very quick M.O.S.—D. R. Smith, 47, Stannary St., Halifax. Tel. 66365.

COMPONENTS—SIRPLUS AND SECONDHAND SECONDHAND COURT Rd., London, W.I. Tel Museum COMPONENTS—SIRPLUS AND SECONDHAND

ADIO CLEARANCE. Ltd. 27. Tottenham 1188 Durt Rd., London. W1. Tel. Museum 1188 Discreption of the control of the control

Overnment, page 172.

Overnment, page 173.

Overnment, page 174.

Overnment, page 175.

Overnment, page 175.

Overnment, page 176.

Overnment, page 176.

Overnment, page 178.

Overnment, page 178.

MAGSLIPS at low prices, fully guaranteed, 5 in Resolver No. 5 (AP 10361), 500-78, unused, each in tin, 35/-, post 2/1; large stocks of these and other types.—P. B. Crawshay, 94, Pixmore Way, Letchworth, Herts. Tel. 1851. [0087

NEW GRAMOPHONE AND SOUND
EQUIPMENT
RANSISTOR pre-amps for tape playback:

RECORDING units. osc erase and bias, with meter level 17gns; R/P amps, 6 watts U/L. Zegns
REFLECTOGRAPH tape-decks, now £36:
Stereoschic, £55'6'8,
COLLARO, Wearite and all decks and amps availan'e HARD'NG ELECTRONICS, 120a, Mora Rd. Cricklewood. London, N.W.2. Tel. Gladstone 1770

PHOTO-OPTIX, the tape recorder specialists, offer you a complete range of recorders including Ferrogrand, Simon. Grundig, Elizabethan, Philips and the "Presstomatic," their new recorder with the lawet of are automatic twin-track Tape Deck, all available on very easy terms, send or leaflets or call and hear them demonstrated.—Photo-Optix (London), Ltd. (Dept. W.W.), 73-75, Praed St., London. W.2. Pad. 2891. [0212]

ENSON'S ETTER ARGAINS

BRAND NEW. Command receivers. L5. 3 mcs. with 6 valves, 55/- (post 3/-). AN/PPN-L4. 214/224 mcs., with 2/6AKb. 3/9804, 5/9002 serial, leads, 6 v. vibrapack, phone (lightweight) and handbook. 95/-. AN/PPN-2, as above but with 1R5, 3/185, 6/8A5 and double output 2 v. vibrapack, in 2/1906 and 1/2006 2 w., 4 b.; 2 p., 3 w., 1 b., 1/3. List and enquiries.

1 b., 1/3.
List and enquiries. S.A.E., please! Terms: C.W.O.
Postage extra. Immediate despatch.
Caliers and Post. W. A. BENSON (WW), 308 Rathbone
Road. Liverpool. 13, S70 1604. Callers. SUPERADIO
(W'chapel) LTD., 116 Whitechapel, Liverpool. 1, ROY 1130

## SURPLUS

TRANSMITTERS. Over 70 different types in stock, ranging from the BC611 American Handle Talkie to the Marconi SWB-8, 3.500 watts.

RECEIVERS. Nearly 100 types available from 15 kc, to 1,000 Mc/s., including portable and directional, the smallest hand held and the largest weighing 10 cwt. and using

F EQUIPMENT. American only.

100 different types of instruments in stock.

VALVES. American, over British, over 150 types. 200 types.

RECORDING GEAR by Dictaphone, M.S.S., Amertype, Soundscriber, Armour, R.C.A., Utah, Memovox, Edison, etc., for disc, wire, film and tape. Dictaphone,

POWER SUPPLY. Dynamotors, Motor Generators, Rectifiers. Vibrators, Inverters, from 2 volts 100 amps. to 18,000 volts ½ amp.

AERIAL EQUIPMENT. Whips, 12in. to 20ft. Masts 20ft. to 80ft. Brackets, bases, wire guys, beams,

MISCELLANEOUS. Amplifiers, Cablnets, Chests, Chokes, Controls, Cords, Crystals, Electric Accessories, Fuses, Hardware In-sulators, Loudspeakers, Meters, Plugs, Relays, witchgear, Transformers, etc.

Full lists available

Send your requirements. All packing and shipping facilities.

#### P. HARRIS

ORGANFORD

DORSET

Telephone: Lychett Minster 212,

NEW GRAMOPHONE AND SOUND

THE new automatic twin track. 3-speed Collaro Tape Deck (no annuiner) is available at Photo-Optix (London), Ldd. The Tape Recorder Specialists, at 19gns.—73-75, Pract St. London, W.2. Pad. 2891.

St. London, W.2. Pad. 2891. [6195]

SPECIAL offer recording tape now in its 9th month but drawing to a close; Prof., tape at 1,200ft, 22/6 inc. p.p. (£1 ea. 6 and above, 16 p.p.), plastic not paper, gueranreed. RECORDERS by Perrograph, Leevers, Rich; disk recorders, blank disks, micropnones. TAPE/DISK service, specialists in music recording and editling, many years' experience. "EROICA" RECORDING STUDIOS (1949). Recorder House, Peel St. Eccles, M/c. Eccles 1624. Director, Thurlow Smith, A.R.M.C.M. [0122]

1624. Director, Thurlow Smain, a.t. [0122]
CINE-VOX disc recording equipments. type
C71, for high-quality recordings from existing microphone equipment; price from 28gns; also available as a complete channel inclusive of mic., amplifier and playback equipment, at 70gns; type C7 for highest quality professional requirements—recorder mechanism at 48gns, or complete channel at 110gns; demonstrations arranged in London.
PLEASE write for details to K.T.S., Ltd... "Coplow," Park Rd., Braunton, N. Devon, Tel.
Braunton 224. Callers by appointment only

CRAMOPHONE AND SOUND EQUIPMENT—
SURPLUS AND SECONDHANO
2-SPEED disc recorder hot stylus, 150 input;
£20.—15, High St., Yeadon, Leeds. [6157]
ONE only; Playtime Plus tape recorder, case
slightly marked: £20.
ONE only; Caltor Super HI-F1 tape recorder,
list £65, case as above; £45.
ONE only; Concertone tape recorder, list £50,
PLAYTIME Plus, latest model, used once only;
£25.

25.

EDITOR Standard, latest model, used once only, £25.

EDITOR Standard, latest model, used once only; £35.

ONE only; Quad II amplifier, latest model, complete and perfect; £35.

ONE only; Collaro 2010 with transcription P.U., perfect; £14.

ONE only; Clavioline Concert model, list £135, used once only and perfect; £100.

GRAMOPHONE records, 10in 78rpm, new, surplus, 30/- per dozen.

STATE preferences; cash with order; all carriage paid.

SNELL THE MUSIC SHOP, Est. 50 years.—

15. Station Rd. Llanelly [6223]

E.M.I. 2300 disc recorder, as new; £70.—

E.M.I. 2500 disc recorder, as new; £70.—

CRECOLUMN britt CIB DE transcription.

3. [6132

SPECIALLY built CJR D5 tape recorder. 9ii reels, twin amplifiers; £75,—Grimsdyke 409

WYNDSOR tape recorder with Lane tape deck, as new condition; offers?—Box 3157. COLLARO 78rpm gramophone units, head and motor board; offers for up to 50.

Box 3285

— head and motor board, oness to up. [6219]
—Box 5225 bublic address equipment; hardly used; £30, seen London.—15, Larkfeld Rd., Farnham, Surrey. (Farnham 5532.) [6205]

WANTED, EXCHANGE, ETC.

WANTED: receivers A.P.R.4, also T.N.16, 17, 18, 19, etc. and any radio test rear.
LESLIE DIXON & Co., 214, Queenstown Rd..
Battersea. S.W.8. Macaulay 2159. 70176

WANTED urgently, tuner units TN-17 and TN-18 for APR4 receiver; advise prices to Telecommunications, Ltd., Finglas, Dublin, Ireland.

to Telecommunications, Ltd., Finglas, Dublin. Ireland.

WANTED. valves, TV tubes, televisions. radios, radiograms, tape recorders.—Stan Willetts 43, Spon Lane. West Bromwich. Staffs. Tel. 2892.

WANTED. HRO colls. Rxs. etc., A.R.38s. BES48s, B27s, etc.—Details to R.T. & I. Service. 254. Grove Green Rd., London. E.II. Ley. 4986.

WANTED. B.C.610 Hallicrafters, E.T.4356.

WANTED and Spare parts for same; best prices.—P.C.A. Radio, Beavor Lane, Hammersmith. W.6.

URGENTLY wanted, manuals or instruction books, data. etc., on American or British Army, Navy or Air Force radio and electrical equipment.—Harris. 93, Wardour St., W.I. Gerrard 2504.

MMETER and Voltmeter Selector Switches, 4-5- or 6-way Rotary Switches, 5amp. 230V; quantities of the above required by elec-trical manufacturer; reply stating price and full details.—Box 2046. [6045]

The state of the s

## "AUTOMAT"

## THE 100% RELIABLE CHARGER

As supplied to the Ministries, Airlines, etc. Rectifler stacks, best makes, with or without Transformer, 1 Watt to 1 Kw. Complete Power Units to order.



5 amp., 26/10/FOOLPROOF CHARGER
KITS. Rellable and long
lasting as sold 13 years thru W.W.—New No. 2 kit 12 v.
2 amp. rectifier, 50 watt impregnated trans. ballast
bulb for 6 v./12 v. charger, 29/6, p.p. 2/-. Handsome
steel case, 10/- extra. Ditto but ammeter model, add
11/-. No. 1 kit, 12 v. 3 a. Westalite rectifier, 65 watt
trans. ballast/indicator bulb for 2 v., 6 v., 12 v., churger,
42/-. p.p. 2/-, special case louved, punched, enam. grey,
12/6. No. 1 kit, 3 u., rect, 65 watt trans. ballast res.,
ammeter, for 2 v., 6 v., 12 v., 3 a., 51/-, case 12/6 extra,
p.p. 2/-

p.p. 2)-.

SELENIUM RECTIFIERS, new stock, best makes, 40 mA. to 10 arup., 2 v. to 110 v.—Examples, 12 v. 2 a., h. wave, 7.-, t.w., 9 -, 12/14 v. 3 a. to 3.4 a., 15.-, p.p. 8d. 12 v. 5 a., 24/-, large funed 6 amp., 29/-, 24 v. 0.3 a., 9/-, 24 v. 1 a., 13/6, 24 v. 15 a., 15/6, 24 v. f. a., 42/-, 6 a., 55/-, 50 v., 1 a., 25/-, 2 a., 28/-, p.p. 1/-. H.T. Rects., selenium, R.M. 2. 3/4, 200 v. 6 mA., Westal, 6/-, 280-0-260 80 mA., 14/-, 250 v. 100 mA. bridge, 14/-, 140 v. 25 mA. h.w., 5/-, p.p. 7d. 24 v. 2 amp., 19/-, 24 v., 0.5 a., 11/6.

### CHAMPION PRODUCTS

43 UPLANDS WAY, LONDON, N.21

\*Phone: LAB 4457

## **POTENTIOMETERS**




## New!

## **GILSON**

15 and 30 WATT

# **TRANSFORMERS**

for U-L Amplifiers



#### 30-WATT TYPE Ref. WO866

Primary inductance > 250 H. Leakage inductance < 4 in H. Wide Frequency range at full power. H.F. response level to > 80K~. 7,000/3.7/15 ohms, 43% pri. taps for E.L. 34's, KT66's or 807's.

List Price £5.12.6

#### 15-WATT TYPE Ref. WO 892

Primary inductance: 290 Henrys. Leakage inductance P-S 28 mH. Leakage inductance & P-- P 30 mH. Wide frequency range at full power. 3.7 and 15 ohms secondaries 43% tapped primary. This transformer is particularly suitable for use with amplifiers having E.L.84/N 709 valves in the output stage and when loudspeakers employing cross-over networks have to be fed.

List Price £3 . 2 . 6

with universal mounting frames

These transformers are correctly designed for UL operation and can give excellent stability n amplifier circuits using large values of negative feedback of the order of 30 db from the secondary.

Please write for information leaflets on the above.

## R. F. GILSON LTD.

11a ST. GEORGE'S RD. WIMBLEDON, S.W.19 Phone: WIMbledon 5695

MAKERS OF NEON SIGN TRANSFORMERS Contractors to Admiralty, etc, A.I.D. Approved

Our stockists include: Berry's (Short Wave) Ltd., 25, High Holborn London, W.C.I. I. T. Filmer, Bexley VALVES WANTED

A LL types of valves British or American. transmitting and receiving; keenest cash prices paid. What have you to offer?—Write or call Love Bros., 9a, Diana Place, Euston Rd., N.W.1.

LEWIS RADIO have the best selection and finest finish.—See page 179. [0224

REPAIRS AND SERVICE
MAINS transformers rewound, new transformers to any specification.
MOTOR rewinds and complete overhauls; first-class workmanship; fully guaranteed.
F.M. ELECTRIC Co., Ltd., Potters Bldes.
Warser Gate, Nottingham. Est. 1917, Tel. 47898.

r.M. ELECTRIO Co., Ltd., Potters Bldes., Warser Gate, Nottingham, Est. 1917. Tel. 47898.

SERVICE sheets, radio, TV, 4,000 models, sale, loan; lists 1/-; enquiries s.a.e.—Telray, 11. Maudiand Bk., Preston.

Mains transformers, E.H.T.s, chokes, field coils, etc., promptly and efficiently rewound or manufactured to any specification. LADBROKE REWIND SERVICE, Ltd., 820a, Harrow Rd., London, N.W.10.

TRANSFORMER rewind service mains, elivery, range of replacement types ex-stock or manufactured to your specification. METROPOLITAN RADIO SERVICE Co., 75, Kilburn Lane, London, W.10. Ladbroke 2296.

REWINDS and conversions to mains and output trans., pick-ups. fields, clock coils, etc., from 4/6; P.P. equipment a specialty; all work guar unteed.—N.L. Rewinds, 173, High Rd., Willesden Green, N.W.10. Tel. Wordsworth 7791.

D. C. BOULTON for repairs to any loud-speaker, specialists on heavy and P.A. types; cone assembles, field coils, repair accessories, pressure units, microphones; transformers rewound and to specification; motor rewinds.—Lumby St., Manchester Rd., Bradford, Tel. 22838.

PAINTS. CELLULOSE, ETC.

PAINTS. CELLULOSE, ETC.

PAINTS. CELLULOSE. ETC.

PAINTS. CELLULOSE. ETC.

PAINTS. CELLULOSE. ETC.

Jóp per ¼th pint can.—G. A. Miller. 8.

Kenton Park Cres., Kenton, Middx. [6167] PAINT spraying handbook, 3/6 post free, cellulose and synthetic paints and all spraying requisites supplied; catalogues free,—Leonard Brooks, Ltd., 53, Harold Wood, Romford,

P.T.F.E. machined and moulded, A.I.D. approved.—Bel, Marlborough Yard, London, N.19. Arc. 5078.

CAPACITY AVAILABLE

FACTORY Capacity available for the following categories:
PLASTICS injection Moulding (5 oz),
ALUMINIUM Die-Casting.
LIGHT Engineering.
ELECTRONIC & Electrical Assembly. Location Wiltshire.—Box 0077

[0114]

MISCELLANEOUS
QUANTITY television chassis, completely
wired, brand new, only finest quality components used.—Write Box 2855. [6158 ponents used.—Write Box 2000. 12000 capacity aerials, retail 1/6 and 2/6, with showcards, to clear, cheap.—[6228]

To wholesalers, manufacturers, etc.; large stock Yaxley type switches, etc., to clear.—Box 3326.

Box 5326. "Converters—200/250 D.C. to Geat.

25 200/250 A.C. 1½ amps; £4 each, ex works.—Department ENW, Cadbury Brothers, Ltd. Bourneville, Birmingham. [6159

YOUR own tape recording transferred to disc 78s or L.P.s. Write, call or phone Queensway. Tel. Bay. 4992. Studio Recordings 1603. W.Z. Tel. Bay. 4992. Studio Recordings 1603. "ETALWORK, all types cabinets, chassis, racks, etc., to your own specification; capacity available for small milling and capstan work up to 1ln bar. PhilipOTT'S METAL WORKS, Ltd. (G4B1)—Chapman St., Loughborough. [6208]

Chapman St., Loughborough. [6098]

TAPE to disc recording, 48-hr. service; L.P. (30 min.) 22/-, 78's 11/-; e.a.e. leaflet.—
Comprehensive Recording Service, A. D. Marsh, Little Place, Moss, Delph Lane, Aughton, Ormskirk, Lencs. Aug. 3102. [6197]

TAPE/DISC for connoisseurs, use Britain's oldest full-time transfer service; 40 min. L.P. 3gns; special prof. qual. tape, 25/- and 21/-.—Sound News Productions, 59, Bryanston St., W.I. Amb. 0091.

BUILD your own TV and learn about its operation, maintenance and servicing, qualified engineer/tutor available whilst you are learning and building.—Free brochure from E.M.I. Institutes. Dept. WW58, London, W4. (Associated with H.M.V.)

(Associated with H.M.V.)

COIL Winding Machine. Neville's. Type
Montreal. Only had very little use. Perfect condition including electrical equipment
and reel stand. Open to reasonable offer.—The
Medical Supply Association. Ltd.. 53. Park
Royal Rd.. N.W.IO. Elgar 4011


I.T.A. aerial assemblies for channels 8 or 9
consisting of director. 2 driven elements,
moulded insulator and mounting bracket, these
aerials are of American manufacture and represent amazing value; our price 15/- plus 2/6 post
and packing

and packing
HIGH-GRADE low loss co-axial cable, 1/- per
HIGH-GRADE

# armstrong

Three-in-one


AM/FM RADIOGRAM CHASSIS



AM and FM Tuners and High Fidelity Amplifier on one compact chassis

- FM, Long, Medium and two Short Wavebands.
- Sensitivity on FM better than 10 microvolts with freedom from drift Exceptional Selectivity for Continental

- Exceptional Selectivity for Continental reception on the AM bands 10 watt push-pull amplifier Distortion: Less than 0.5% at 8 watts Frequency Range: 15-35,000 c.p.s. ±
- Independent and continuously variable Bass and Treble Controls with Visual setting indicators.



MODEL FC 48-£25.2.0.

For those who do not require the FM band but wish to maintain the quality of gramophone reproduction and AM reception, the FC 48 can be recommended. It has substantially the same Amplifier and AM circuit specification as the 105.

## The MISSING LINK-PABO-1

TAPE PRE-AMP AND ERASE UNIT with built-in Recording Level Indicator and Monitoring facilities.



PABO-1 provides the essential link up to the Tape Deck when used with a high fidelity Amplifier. £12 10 0

ARMSTRONG WIRELESS & CO. LTD. Wariters Road, London, N.7.

Telephone : NORth 3213 \_

# OPPORTUNITIES



Get this FREE Book!

'ENGINEERING OPPORTUNITIES'

reveals how you can become technically qualified at home for a highly paid key-appointment in the vast Radio and Television Industry In 144 pages of intensely interesting matter, it includes full details of our up-tothe-minute home study courses in all branches of TELEVISION and RADIO, A.M. Brit. I. R. E., City & Guilds, Special Television, Servicing, Sound Film Projection, Short

We definitely Guarantee

General Wireless Courses.

#### "NO PASS—NO FEE"

If you're earning less than £15 a week this enlightening book is for you. Write for yourcopy today. It will be sent FREE and without obligation.

BRITISH INSTITUTE OF ENGINEERING TECHNOLOGY

388b COLLEGE HOUSE, 29-81, WRIGHT'S LANE, LONDON, W.S.



## \*\*\*ENGRAVING

Electronic Equipment, Scales, Indicators, etc. Send or phone your requirements.

A.G. ENGRAVING 292 EARLSFIELD ROAD, S.W.18
Phone: BATtersed 9897

Build your own Tape Recorder with the

## 'ASPDEN' TAPE DECK KITS

Compact model 74in. x Ilin., 5in, reels.....kit £7 10 0

Standard model 103in. x 15in., 7in. reels...kit £8 10 0 Easy to assemble, with full working drawings and instructions. First class motor, latest design High-Fidelity heads.

and the recorder 

"... very pleased with its performance—must congratulate you for supplying such an excellent kit." W. P., Portsmouth.

Send stamp for full particulars to:

## S. ASPDEN

10. MARKET STREET, WESHAM, KIRKHAM, LANCS.

NOTICES

NOTICES

PRITISH SOUND RECORDING ASSOCIATION. Details of membership, open to
the professional sound recording engineer and
all others interested in recording high quality
reproduction and other branches of audio
engineering, together with details of the London lecture programme and the Manchester.
Portsmouth and Cardin Centres, may be obtained from the Hon. Membership Secretary,
H. J. Houlgate, A.M.I.E.E., 12, Strongbow Rd.,
Eltham, S.E.9. [0031

WAR DEPARTMENT.

VACANCIES exist for nine Temporary Civilian Instructors Grade III to teach Radio Technicians Line Technicians and Telegraph Technicians up to Class III Standard. Applicants should have served an acceptable apprenticeship, be fully experienced in the trade and capable of teaching subjects included in one or more of these trades.

THE possession of Ordinary National Certificate, or equivalent qualification in mathematics and physics, is desirable.

APPOINTMENTS will be made after testing and interview by a Board of Officers, and will be subject to six months' trial.

SALARY: Grade III £716 (at age 28) rising by annual increases subject to satisfactory service to £835 for a 5-day week of 44 hours.

APPLY in writing to: Officer Commanding. 1st Traiting Regiment, Royal Signals, Catterick Camp, Yorkshire.

CLOSING date for receipt of applications is September 10th, 1956.

RADAR SITE ENGINEERS.

RADAR SITE ENGINEERS.

SITE ENGINEERS are needed for the supervision of large outdoor installation projects; the duties are principally of an administrative nature but successful applicants will be required to have a high standard of technical knowledge. together with a forceful yet pleasant personality; the posts offer an interesting career for those who can successfully combine the administrative and technical work involved.

—Apply in writing to: The Manager, Decca Radar Ltd. Heavy Installations Division, Decca Corner House, New Malden, Surrey.

ASSISTANT CARTAINS

ASSISTANT Controller—Posts and Telegraphs. To instal and maintain telecommunications equipment and systems including land-lines, cables, telephones, teleprinters, carrier, V.F.T., radio including V.H.F. and to administer Telecommunication and Postal Services. CONTRACT appointment for 3 years; saler 1,141-22.09 gross, plus gratuity £37/10 for each completed 3 months' service. FREE passages for officer, wife and 3 children aged under 18.
PURNISHED quarters if available, at low ren-

FREE passages for officer, wife and 3 children aged under 18.

FURNISHED quarters if available, at low rental. Generous home leave on full salary.

CANDIDATES should be A.M.I.E.E. or be exempted from the Institution's examinations and have practical experience of Telecommunications.—Write Director of Recruitment, Colonial Office, London, S.W.I. giving age, qualifications and experience, quoting BCD 108/22/01.

UNIVERSITY COLLEGE London

GOVEYSICS Devertment.

GOVEYSICS DEVERTME

MUNICIPAL Technical College.
APPLICATIONS are invited for the following posts in the Electrical Engineering Department.

ment:—
1. LECTURER in Light Current Engineering.
2. LECTURER in Heavy Current Engineering.
3. ASSISTANT Grade B.
THE salary for each post will be in accordance with the Burnham Technical Report.
APPLICATION forms and further particulars may be obtained from the Director of Education. Education Offices, Union Street West, O'dham, to whom they should be returned within 14 days of the appearance of this advertisement. HER MAJESTY'S OVERSEA CIVIL SERVICE.

HER MAJESTY'S OVERSEA CIVIL SERVICE.

CHIEF Engineer, Telecommunications Department Mauritius.
TO be responsible for the Engineering Branch, particularly for the installation and maintenance of B.B. and Automatic Exchanges, training of lecturical staff and as mecessary to take observed of the Department.

Outside the Department for three years. Salary Elizary (10 p.a., plus cost of living allowance. Contract appointment for three years. Salary Elizary (10 p.a., plus cost of living allowance. Contract gratuity—£50 for each three months' resident service. Free passages for officer, wife and up to three children. Quarters, if available. Generous leave.

CANDIDATES must be A.M.I.E.E. or be exempted from the Institution's examinations, and have considerable practical experience in maintenance and installation of telecommunications equipment particularly automatic exchanges.

WRITE Director of Recruitment, Colonial Office, London, S.W.I. giving age qualifications and exocrience quotting BCD 133/52/01. [6200 DESIGN Drauchtsmen required for interesting work on electrical control equipment and switchboards.—Aish & Co., Ltd., Poole.

TRAINEE required by old-established London retai, radio san delectrical business; good opportunity for keen man; state age and full details of career.—Box 3379. [6241]

## Fidelia

HAND BUILT



the estant of regular VIIF/FM trans. Insidence we have supplied Fidelia AM/FM equipment to every area where transmissions are receivable as well as to district that are still awaiting "the day." The outstanding quality available from these transmissions with suitable equipment has served to re-emphasise the high standard of the Fidelia andio design. All equipment is hand built and our range includes:

Fidelia Major AM/FM 12 valves, 9 watt triode push-pull output. Normal wavebands plus VHF and gram. Separate bass and treble controls etc., 244.

Fidelia de Luxe AM/FM 11 valves, 7 watt triode push-pull output, 0/R tuning indicator, etc., £33/12 Fidelia Imperial. A new model for VHF reception and gram, reproduction. Suitable for almost any type of pickup and available with alternative amplifier units.



Full details of these and our other models willingly on request.

2 AMHURST ROAD, TELESCOMBE CLIFFS, Nr. Brighton, SUSSEX Tel.: Peacehaven 3156

-DEVELOPMENTS

#### CHEAPER IN **NEW CABLE** SMALL COILS

All coils 20-40 yds. in length, unless requested shorter All prices per 100 yd. lot, less supplied add 5%. Full 100 yd coils are available add 5% to any price.

TWIN FLAT 19-44 3/029 3/029 WE 3/036 WE 7/029 WE Plastic 4/1-63/8 80/- 107/- 129/8 Rubber 48/6 62/6 75/8 97/8 137/- FLUORESCENTS Comp. with choke and starter less tub. 54th coils 4ft. square shape. 37/6. Hexagon, 39/8 65tt. square shape. 37/6. Hexagon, 49/8 Condenser extra. 4t. 6/6:5tt. 9/6.

Send for full fluorescent and control goar also cable, accessories and radio lists. Add part carriage sons mill orders please BRIDISCO (W), 591 GREEN LANES, LONDON, N.8

## WAFER SWITCHES TO SPECIFICATION

One or more A.B. Type "H" wafer switches to any desired contact specification.

Write for design chart and new comprehensive price list.

#### SWITCHES FOR 912-PLUS

SI (14061/BI) 14/6 pair S2 (14062/BI) (SS/556/1) 11/6 S5 (SS/556/2) 10/6

Truvox Amplifier Switch Type 12119/B3: 14/6d.

#### SPECIALIST SWITCHES

23 RADNOR MEWS · LONDON W.2 AMBassador 2308

Enquiries by post or phone only

NEW!

5th Edn.

"Wireless World"

## RADIO VALVE DATA

Characteristics of over 2,500 Valves, Transistors and C.R. Tubes.

Price 4/6 Post 6d.

Wireless Servicing Manual, by W. T Cocking. 17/6. Post I/-. Correcting Television Picture Faults, by J. Cura and L. Stanley. 3/6. Post

4d.
Television Engineering Principles and Practice Vol. 2. A "Wireless World" Publication. 35/-. Post I/-. Variable Resistors Vol. 2, by G. W. A. Dummer. 30/-. Post 9d.
Color Television Receiver Practices, by C. E. Dean. 36/-. Post I/-. Basic Audio Course, by D. C. Hoefler. 22/-. Post I/-.

The Oscilloscope at Work, by A. Haas and R. W. Hallows. 15/-. Post 6d.
Television Receiver Servicing Vol. I. Time-Base Circuits, by E. A. Spreadbury. 21/-. Post 1/-.

21/-. Post 1/-.
Television Receiver Servicing Vol. 2.
Receiver and Power Supply Circuits,
by E. A. Spreadbury. 21/-. Post 1/-.
High Fidelity Circuit Design, by N. H.
Crowhurst and G. F. Cooper. 48/-.

Post I/-. adio and Television Engineers' Reference Book, by E. Molloy. 70/-.

Post I/-.
Radio Electronics, by S. Seely. 52/6. Post

Television Engineers' Pocket Book, by E. Molloy and J. P. Hawker. 10/6. Post 6d.

Flectronic and Radio Engineering, by F. E. Terman. 71/6. Post I/-. High Fidelity: the why and how for amateurs, by G. A. Briggs. 12/6. Post

9d.
Practical TV Aerial Manual for Bands I and III, by R. Laidlaw. 4/6. Post 4d. The Radio Amateur's Handbook, by A.R.R.L. 30/-. Post I/3.
Radio Designer's Handbook, by F. Langford-Smith. 4/2/-. Post I/3.
Electronic Musical Instruments, by R. H. Dorf. 55/-. Post I/-.
Radio Servicing Pocket Book, by E. Molloy and J. P. Hawker. 10/6. Post 6d.

Solution of Problems in Telecom-munications, by C. S. Henson. 25/-. Post 6d.

Handbook of Line Communication Vol. 1, by The Royal Signals 1947. 30/-. Post I/3.

## THE MODERN BOOK CO. 19-23 Praed Street. London, W.2.

Britain's Largest Stockists of British & American Technical Books.

Please write or call for our catalogue

'Phone: PADdington 4185.

Open 6 days 9-6 p.m.

## DEVELOPMENT Eng.neers (two)

VACANCIES exist in the expanding development section of a firm of gyroscope engineers in the Midlands; candidates for one of these vacancies should have an electrical engineering background with a knowledge of electronics; candidates for these vacancies should preferably possess a degree or H.N.C.; the posts offer excellent opportunities for young men who are adaptable and willing to learn new techniques; appointments are pensionable after a probationary period.—Box 2968. [6175]

THE COLLEGE OF AERONAUTICS.

AT the request of H.M. Government, the College is providing yearly courses on the theory and oractice of guided missiles to graduate students sponsored by N.A.T.O. countries APPLICATIONS are invited for appointments to the teaching and engineering staff from candidates with suitable qualifications and experience in any of the following subjects:

AERODYNAMICS.

STRUCTURAL and mechanical testing.

PROPULSION.

CONTROL.
SIMULATION.
PRODUCTION.
PRODUCTION.
PRACTICAL experience in G.W. work is desirable but consideration will also be given to candidates with adequate knowledge of the basic techniques.

techniques.

SALARY depending upon qualifications and experience in the range £750-£1.400, plus family allowance where applicable.

"APPROVED employment" conditions under Civil Service regulations will apply. APPLICATIONS giving full particulars and names and addresses of three referees should be forwarded to the Recorder, The College of Aeronautics, Cranfield. Bletchley. Bucks. Further particulars available on request. [6131]

HAVE vacancies for 1. TEST Engineer for testing and calibrating electrical and electronic instruments, preferably with H.N.C. in Telecommunications.
2. SERVICE Engineer with H.N.C. or equivalent qualifications, to deal with faults and repair of electronic test apparatus mainly in a frequency range up to 200Kc/s.
SALARY commensurate with qualifications and experience. A pension scheme is in operation; sports ground and excellent recreational, social and canteen facilities.—Please write, giving full details to the Personnel Manager. [6177]
A SSISTANT Controllers of Telecommunications.

full details to the Personnel Manager. [6177]

A SSISTANT Controllers of Telecommunications.

ENGINEERING) Pederation of Malaya.

DUTIES include staff management and responsibility for maintenance, installation and operation of telecommunications equipment including exchanges, carrier equipment, telegraph and rallway signalling equipment and minor radio stations.

APPOINTMENTS on contract/gratuity terms with salary according to qualifications and experience in the range \$818 to \$1.599 (£1.145 to £2.378 per annum). Variable cost of living allowance and substantial gratuity, free passages; quarters if available, at reasonable rentals; generous leave.

CANDIDATES under 40 years of age must be corporate or graduate members of the 1.E.E. or hold a degree or diploma acceptable by the Institution for corporate membership; 2 years' experience in practical telecommunications work is necessary.

WRITE Director of Recruitment, Colonial Office, London, S.W.1, giving age, qualifications and experience, quoting BCD 133/23/03. [6194]

TELECOMMUNICATIONS Engineer required

TELECOMMUNIOATIONS Engineer required by SIERRA Leone Posts & Telegraphs Dept., for one or two tours each of 18-24 months in the first instance. Salary scale (including Expatriation Pay) £1.376 rising to £1.663 a year. Gratuity at rate £150 a year Outfut allowance £60. Pree passages for officer and wife; also for two children under age 19 or grant up to £150 annually for maintenance in U.K. Liberal leave on full salary. Candidates must have C. & G. qualifications with sound theoretical knowledge and wide practical experience in all aspects of telecommunications engineering. Candidates who are A.M.I.E.E. outes exams are cligible for salary scale including Expatriation Pay) £1.466 rising to £1.857 a year.—Write to the Crown Agents, 4 Millbank, London, S.W.I. State age, name in block letters, full qualifications and experience and quote McC/41530 WI. 16213. Marloes Road. Kensington, W.B. TWO Hearing-aid Technicians required; national salary scales and conditions. APPLICATIONS, giving full particulars, to Hosgital Secretary (W.W.100) immediately, S.ENTUCE engineer for TV and radio, excellent vacancy for experienced man, permanency with excellent working conditions in busy workshop.


Shop. BOWERS & WILKINS, Ltd., 1, Becket Buildings, Littlehampton Rd., Worthing. 16196
ELECTRONIC Draughtsmen; interesting and progressive positions with leading London studio engaged in producing technical manuals; also vacancies for technical illustrators and junior artists.—Apply to Managing Director, Studio Irwin Technical, Ltd., 118, Chancery Lane, W.C.2. Tel. Chancery 4141. [6224]

# on the blowing of trumpets



## **TRANSFORMERS**

Praise for Savage "Massicore" Transformers comes from Scientists. Technicians, and Amateurs all over the world. This trumpet blowing is most gratifying to us, so also are the repeat orders from our silent customers!



#### **TRANSFORMERS** SAVAGE LIMITED

NURSTEED RD., DEVIZES, WILTS.

TEL, DEVIZES 932

#### COMMUNICATIONS EQUIPMENT

COMMUNICATIONS EQUIPMENT WIRELESS SET 19 Mk. III. Frequency 2-8 Mc/s., and 285 Mc/s. Antenna output 8 watt. Systems A.1, A.2, A.3. Power source 12 v. battery with operating equipment for mobile or ground use.

AMPLIFICE R.F. No. 2. For use with Wireless Set K. 10, 19 Mk. III. Boosts antenna output to 30 watts. WIRELESS SET K32D. Frequency 2-6 Mc/s. In two switched bands. O.W. and frequency modulated and amplitude modulated R.T. Remote control facilities. Mobile or fixed station use. Power source 12 v. D.C. WIRELESS SET 82 Mk. III. Frequency range 1.5-10 Mc/s in two switched bands. Crystal controlled. For mobile use. Systems A.1, A.2, A.3—with operating equipment. Fower source 12 v. D.C. CRYSTAL CALIBRATOR No. 10 for use with Wireless Set 62.

Set 62. WALKIE-TALKIE TYPE 58 (CANADIAN), Frequency range 6-9 Mo/s. Complete with accessories. HANDY TALKIE SCR536. Frequency range 3.5-6 Mo/s. Complete with spare coils, etc. TCS TRANSMITTER/RECEIVER STATIONS complete.

TGS TRANSMITTER/RÉCEIVER STATIONS complete. Prequency range 1,500 kc/s. 12,000 kc/s. Output 10 watts phone, 25 watts C.W. All operating equipment lacinding Remote Control with lond-speaker and choice of Dynamotor Supply (12 v., 24 v., or 115 v.). ARCRAFT RADIO COMPASSES. Installation Type SCE259G. Frequency coverage 200 Kc/s. 1,760 Kc/s. in three switched bands. Superitet communications receiver with compasse icruit iclements. Remote control facilities and motor driven acrial loop complete with all operating accessives.

receiver with compass eitem cerements. Remote control facilities and motor driven aerial loop complete with all operating accessories.

ARBORNE VHF EQUIPMENT. ARC-1 multi-channel transmitter/receiver complete. 100-156 Mc/s. ARC-3 to channel transmitter/receiver complete 100-156 Mc/s.

TELEGRAPH AND TELEPHONE EQUIPMENT. Milter, then and directional. High Speed Morse Telegraph Transmitters. Telegraph Tape Printers. Terminal Units Apparatus VF Speech + Simplex. Apparatus VF Speech + Simplex. Apparatus VF Speech + Simplex. Apparatus two-tone Telegraph. Carrier Terninals 1 + 1: Field Telephone Sets types D, F, H and L. Switchboards, universal call, 6-line and 10-line. Prices and further details on request. 3Ch Dx Relay Unit Group 1/2.

Transmitting valves types 80g, 80g, 83g. XML Multer 3in. used at 6/6 each.

Morse Keys, totally enclosed Air Ministry type, at 1/6 each.

each.
Aerial winches, Air Ministry type 5, at 2/6 each.
Flexible Drives, 7ft. 6in. long.
F.T. 243 Crystals, frequencies between 3,000 Kc/s. and 6,000 Kc/s., at 10/- each.

R. GILFILLAN & CO. LTD.,

7, HIGH ST., WORTHING, SUSSEX
Tel. Worthing 8719 and 30181
Cables 'GIL WORTHING' Codes BENTLEY'S 2nd

## -PRECISION SHEET METALWORK-

We specialise in manufacturing of Chassis in all metals, large or small quantities to your own specifications.

#### V. W. BEAMISH

Shardeloes Garage, Shardeloes Rd., New Cross, London, 8.E.14.

Telephone: TIDeway 4795

## LYONS RADIO

RADIO EXHIBITION. As in the past we are holding BARGAIN SALE commencing with the RADIO EXHIBITION. As in the pass we are noting to BARGAIN SALE commenting with the opening of the Radio Exhibition. Our premises are a little over a mile from Earls Court so if in town why not pay us a visit and secure some of the many bargains which will be displayed all at CLEARANCE PRICES. Despatch

visit and secure some of the many bargains which will be displayed all at CLEARANGE PRICES. Despatch of purchases gladly arranged.

BEAGON/RANSMITTER (RECEIVERS
Most interesting and useful pulse Trans, 23c, with built power unit which lends itself to a wide range of experimental work. Originally employed for pulse transmission and reception and code communication between 314 and 234 Me/s. Receiver: 7 valve super regenerative with auto gain. Valve line-up 1R5, 3a5, 185, 3a5, 185, 185. Transmitter: Tuned anode, tanned filament, employing 2-3a5: a. Power Unit: Coniets of 2-2 v. synchronous vibrators with 3a5 for bias voltages and selenium rectifier for filament voltage for the D.C. amplifier stage. Included are, super light-policy of the control of

carr. //6.
SIMPLE WOBBULATOR. We can supply the ELEC-TRO-MAGNETIC FREQUENCY MODULATOR as described in the "Wireless World" for June, page 252. PRICE 7/6. post 1/3.

3 GOLDHAWK ROAD (Dept. M.W.)

SHEPHERDS BUSH, LONDON, W.12 Telephone: Shepherds Bush 1729

FEDERATION OF RHODESIA AND NYASA-VACANCIES: Broadcasting Technicians Fed-

VACANCIES: Broadcasting Technicians Federal Broadcasting Service.

APPLICANTS, 20-28, must have had at least two years experience in the maintenance of programme in-put or transmitting equipment and hold the following qualifications:—

(a) CITY and Guilds Radio III

(a) CITY and Guilds Radio III

(b) GITY and Guilds Radio III

(c) CITY and Guilds Radio III

(d) CITY and Guilds Radio III

(e) CITY and Guilds Radio III

(e) CITY and Guilds Radio III

(e) Telegraphy I, Telephone Ex. Systems II, Line Transmisson I, Line Plant Practice I.

(f) STARTING Salary: £460-£950 (£510-£1.000 if holding School Certificate or equivalent in addition to the quals. shown above) on Scale rising to £1.100 starting point depending on age and experience.

(f) Company Compan

A SSISTANTS (Scientific). The Civil Service A Commissioners invite applications for pensionable posts AGE at least 17½ and under 26 years of age on 1st January, 1956, with extension for regular service in H.M. Forces, but candidates over 26 with specialized experience may be admitted. CANDIDATES must produce evidence of having reached a prescribed standard of education, particularly in a science or mathematical subject. At least two years experience in the duties of the class gained by service in a Government Department or other Civilian scientific establishment or in technical bivanches of the Forces essential in one of the following groups of scientific subjects:—

(i) Engineering and physical sciences.
(ii) Chemistry, bio-chemistry and metallurgy.
(iii) Biological Sciences.
(iv) General (including geology, meteorology, general work ranging over two or more groups in 10 to (iii) and highly skilled work in laboratory crafts such as glass-

work in laboratory crafts such as glass-blowing).

INCLUSIVE salary scale £340 (at 18) to £635 (men) or £561 (women). Starting pay up to £460 (men) or £424 (women) at 25. Women's pay subject to improvement under Equal Pay Scheme. Somewhat less in provinces. Opportunities for promotion.

FURTHER particulars, for which you are advised to make early application, from Civil Service Commission. Scientific Branch, 30, Old Burlington St., London, W.1, quoting No. 589/58.

Burlington St., London, W.1, quoting No. 559/56.

ATRACTIVE posts in electronics at all levels of from the very senior downwards are offered in the fields of:—
DEVELOPMENT of small electronic equipments associated with computers and servos and precision electro-mechanical and hydraulic devices for military and civilian use, degree or Grad. I.E. but H.N.C. and O.N.C. considered for more junior posts.

AERO servicing of our equipments fitted between the considered for more fundered for more funder for equipments fitted Country and military alreaft; besides at least C. and G.H.I. Radio, better still H.N.C. or O.N.C. candidates must be willing to fly in many different types of aircraft.
TEIALS of guided weapon systems, both engineers and assistants are required with experience and qualifications in electronics, posts based at Coventry. West Wales and occasionally at Feltham (Middx).—Applicants who are British born nationals should write giving full details to the Personnel Manager, Sperry Gyroscope Co., Ltd., Great West Rd., Bren for Middlesex.

TLECTRONIO Development Engineers are re-

British born nationals should write giving the details to the Personnel Manager, Sperry Gyroscope Co., Ltd., Great West Rd., Brentford Middlesex, Ltd., Ltd.,

LETTERS should be addressed to: R. C. Heath, Chief Engineer

TELEVISION.—Leading and progressive Murburgh and prospective of the conditions and prospective of the conditions and prospects.—Singer's. Mai. 6408.

SENIOR TV Receiver Design Engineer requirements of the conditions and prospects.—Singer's. Mai. 6408.

SENIOR TV Receiver Design Engineer requirements by Pye. Ltd.. of Cambridge: Salary according to qualifications and experience between £1.500 and £2.500 per annum.—Applications should be addressed to the Chief Engineer, quoting TVR.

INTERESTING and congenial position in London retail business of good standing; applicant, must have high standards of service; state age and full details of career.—Box 3381.

#### SOUTHERN RADIO'S WIRELESS BARGAINS

TRANSRECEIVERS. Type "38" (Walkle-Talkie). Complete with 5 valves. In metal carrying case. Ready for use. Less external attachments, 30/- per set. ATTACHMENTS for use with "38" TRANSRECEIVER HEAD-PHONES, 15/6; THROAT MICROPHONE with Lead and Plug, 4/6; JUNCTION BOX, 2/6; AFRIAL 2/6; Lead and AERIAL AERIAL, 2/6. TRANSRECEIVERS. TRANSRECEIVERS. Type "18" Mark III.
TWO UNITS (Receiver and Sender) contained in
Metal Case. Complete with Six Valves, Microammeter, etc. LESS EXTERNAL ATTACH-

ammeter, etc. MENTS, £4/10/-TRANSMITTERS. TII54. Complete all valves, etc., etc., Perfect order. 3 frequencies. £2/7/6, in transit case. Delivered U.K.

BOMBSIGHT COMPUTERS. Ex-R.A.F.

BOMBSIGHT COMPUTERS. Ex.R.A.F.
BRAND NEW. A wealth of Components.
GYRO MOTORS, REV. COUNTERS, GEAR
WHEELS, etc., etc. Ideal for Model Makers,
Experimenters, etc., £3.
LUFBRA HOLE CUTTERS. Adjustable \$\frac{3}{2}\text{in.}\$
to \$\frac{3}{2}\text{in.}\$ For Metal, Wood, Plastic, etc., \$T/-2.
RESISTANCES. 100 ASSORTED USEFUL
VALUES. Wire Ended, 12/6 per 100.
CONDENSERS. 100 ASSORTED. Mica,
Metal Tubular, etc., 15/- per 100.
PLASTIC CASES. 14in. x 10\frac{2}{2}\text{in.}\$ Transparent.
Ideal for Maps. Display, etc., 5/6.

Ideal for Maps, Display, etc., 5/6.

STAR IDENTIFIERS. Type I A-N. Covers both Hemispheres. In case, 5/6.

CONTACTOR TIME SWITCHES. In sound-

per sec. Thermostatic Control, 11/6.

REMOTE CONTACTORS. use with above, 7/6.

MORSE PRACTICE SET with Buzzer on Base,

MORSE PRACTICE SET with Buzzer on Base, 6/9. Complete with Battery, 9/6.
MORSE TAPPERS, Std., 3/6; Midget, 2/9. CRYSTAL MONITORS. Type 2. New in Transit Case. Less Valves, 8/-.
METERS AND AIRCRAFT INSTRUMENTS. Only need Adjustment or with broken Glass. TWELVE INSTRUMENTS, including 3 brand new Aircraft Instruments, 35/- for 12. Postage or carriextra. Full list of Radio Books, 2½d. SOUTHERN RADIO SUPPLY LTD. II LITTLE NEWPORT STREET LONDON, W.C.2. Gerrard 6653

### FM and HI-FI COMPONENTS

in stock for the

WIRELESS WORLD FM TUNER UNIT DENCO FM TUNER circuits Is. 6d, RADIO CONSTRUCTOR FM 25. 0d. MULLARD AMPLIFIERS 35. 6d. OSRAM 912 PLUS AMPLIFIER 45. 0d.

Separate price lists on request to MAYPOLE ESTATE SEXLEY, KENT J. T. FILMER Tel: Bexleyheath 7267

## OUARTZ CRYSTAL UNITS



The type B7 unit is mounted in the standard B7G valve envelope and is hermetically sealed and fully evacuated.

Available for the frequency ranges from 100 kc/s to 500 kc/s. and from 3 Mc/s. to 16 Mc/s. Gold electrodes applied by cathodic sputtering give permanence of calibration. Normal adjustment accuracy 0.01 % Max. adjustment accuracy 0.003%.

Early delivery can be given of some frequen-cies, and we will be pleased to quote for your specific requirements.

THE QUARTZ CRYSTAL Co. Ltd. 63-71, Kingston Road, NEW MALDEN, SURREY

Telephone: MALden 0334 QUARTZCO NEW MALDEN

### TELEPHONE SETS



IN ATTRACTIVE BAKELITE CASE Ideal for communication between 2 or more positions, up to one mile, e.g., STORES, FACTORY AND OFFICE; FARM BUILD-INGS; GARDEN SHED and HOUSE, etc. Price for 2 sets in individual carrying cases, complete with long life batteries, bells, ringer and 100 ft. telephone cable.

£7 . 10 . O Per Pair Carr. (G.B.) 5/-TELE "H" SOUND POWERED In metal case, requires no batteries. Price per pair £9,10.0 carr. (G.B.) 5/-. Single sets can be supplied on both above items if required.

## SPECIAL OFFER OF AERIAL MASTS 36 ft. HIGH

Kits comprise:—
9 2in. dia. Tubular Steel (Copper Plated) Sections of 4ft. length, top-section and base. Pickets, Guys and Fittings.
Canvas Carrying Bags contain

all items.

YOU can purchase this normally expensive MAST for a fraction of its cost, i.e.,

£7.10.0 ONLY

(Carr. //6)

The MAST is particularly unitable to take aerials for Tx. Rx. F.M. and T.Y. Rx. F.M. and T.Y. Rx. F.M. and Tabas many other uses.

Extra 4ft. sections can be supplied at 11/6 per section.

## ARMY 32 ft. HIGH

Lightweight kit comprising:—10 steel screw-in sections of approx lin. dia. Spray painted, together with complete set of guys, insulators, pege, etc. All in canvas carrying bag. Ideal for permanent lightweight installations or test sites. camping, etc. (Carr. 7/6)

## **SWITCHBOARDS**



## A SPECIAL PURCHASE

of these versatile SWITCHBOARDS from the Air Ministry enables us to offer:-

SWITCHBOARD A. D. 1240
Rectifier Supply Unit Head & Breast Set 10 years spares Fused Protector at the ridiculous price of only

Data sheets and photos will be sent for a deposit of 20/- (Returnable)

(Installation complete as above)

The Switchboard has 2 Exchange lines plus 14 Extensions plus Operator's position. It is easily modified for use as 16 Extn. lines plus Opt., or 7 Exch. lines plus P Extns. plus Opt., or any use between these (e.g., 3 Exch. lines plus 13 Exts. plus Opt.)

Enquiries are invited for Component Parts as listed above HATTER & DAVIS (RELAYS) LTD 126, Kensal Road, London, W.10 LADbroke 0666 SITUATIONS VACANT

ENGINEER required experienced in television
RITZ RADIO & ELECTRICAL Co. 306, Neasden Lane, N.W.10. Gladstone 4983. [6210
ENGINEERS, Physicists, Technicians and
British Telecommunications Research, Ltd.
VACANCIES exist in departments concerned
With:

Telecommunications Research, Ltd.
VACANCIES exist in departments concerned

WIDE-BAND line communication systems; MEASURING and Testing equipment for

(c) (d) fields Magnetic materials and semi-conductors; TRANSISTOR applications to above

(d) TRANSISTOR applications to acover fields;
(e) WAVE filters, transformers and networks;
(f) ELECTRONIC switching and computing.
ATTRACTIVE posts are offered to appropriately qualified persons, and the appointments would be permanent.
THE company operates a superannuation scheme and offers very attractive working conditions with generous holiday and leave arrangements, and good social and recreational facilities. Summary of general conditions, etc., is available on request.
ALL applications will be dealt with in strict confidence and should be addressed to the Director of Research, British Telecommunications Research, Ltd., Taplow Court, mr. Maidenhead, Berks, quoting reference A/18.

[6235]
[6235]
[6236]
[6236]
[6236]
[6236]
[6236]
[6236]
[6236]
[6236]
[6236]
[6236]
[6236]
[6236]
[6236]
[6236]
[6236]
[6236]
[6236]
[6236]
[6236]
[6236]
[6236]
[6236]
[6236]
[6236]
[6236]
[6236]
[6236]
[6236]
[6236]
[6236]
[6236]
[6236]
[6236]
[6236]
[6236]
[6236]
[6236]
[6236]
[6236]
[6236]
[6236]
[6236]
[6236]
[6236]
[6236]
[6236]
[6236]
[6236]
[6236]
[6236]
[6236]
[6236]
[6236]
[6236]
[6236]
[6236]
[6236]
[6236]
[6236]
[6236]
[6236]
[6236]
[6236]
[6236]
[6236]
[6236]
[6236]
[6236]
[6236]
[6236]
[6236]
[6236]
[6236]
[6236]
[6236]
[6236]
[6236]
[6236]
[6236]
[6236]
[6236]
[6236]
[6236]
[6236]
[6236]
[6236]
[6236]
[6236]
[6236]
[6236]
[6236]
[6236]
[6236]
[6236]
[6236]
[6236]
[6236]
[6236]
[6236]
[6236]
[6236]
[6236]
[6236]
[6236]
[6236]
[6236]
[6236]
[6236]
[6236]
[6236]
[6236]
[6236]
[6236]
[6236]
[6236]
[6236]
[6236]
[6236]
[6236]
[6236]
[6236]
[6236]
[6236]
[6236]
[6236]
[6236]
[6236]
[6236]
[6236]
[6236]
[6236]
[6236]
[6236]
[6236]
[6236]
[6236]
[6236]
[6236]
[6236]
[6236]
[6236]
[6236]
[6236]
[6236]
[6236]
[6236]
[6236]
[6236]
[6236]
[6236]
[6236]
[6236]
[6236]
[6236]
[6236]
[6236]
[6236]
[6236]
[6236]
[6236]
[6236]
[6236]
[6236]
[6236]
[6236]
[6236]
[6236]
[6236]
[6236]
[6236]
[6236]
[6236]
[6236]
[6236]
[6236]
[6236]
[6236]
[6236]
[6236]
[6236]
[6236]
[6236]
[6236]
[6236]
[6236]
[6236]
[6236]
[6236]
[6236]
[6236]
[6236]

SENIOR and Junior Electrical and Mechanical SENIOR and Junior Electrical and Mechanical Draughtsmen required for the Electronics drawing office at the Rugby Works of the B.T.H. Co., Ltd. Please apply in writing to-HIEF Draughtsman. Electronics Drawing Office, British Thomson-Houston Co., Ltd., Rugby, giving details of age, experience, etc.

COMPETENT television engineer required by firm who pride themselves on efficient service; permanency, good pay, assistance with accommodation.—Goulden & Wind, 42, High St., Deal, Kent.

DRAUGHTSMAN required with experience of electronic equipment and circuitry.—
Apply with details of experience and salary required to Parmeko, Ltd., Percy Bd., Aylestone Park, Leicester.

PPLICATIONS are invited for the undermentioned pos:s which are vacant in the Telecommunications. Laboratory of British Insulated Callender's Cables Ltd., at Kirkby, mean Literangli—

Insulated Callender's Cables Ltd., at Kirkby, near Liverpool:—
ENOINEER to supervise work in connection with a wide variety of experimental measurements on Telephone Cables. The post involves Ilaison with the Cable Designers and the formulation and supervision of agreed measurement programmes. Previous experience in this type of work would be an advantage. Qualifications should include either a degree in Engineering or Physics or Corporate Membership of the Institution of Electrical Engineers.

Qualifications should include either a degree in Engineering or Physics or Corporate Membership of the Institution of Electrical Electrical Membership of the Institution of Electrical Membership of the Electrical Membership of the Electrical Measuring Equipment of Electrical Measuring Equipment of Electrical Measuring Equipment for Telephone Cables Candidate should be capable of Italiang with Drawing Office and Model Shop for the production of prototype equipment. Previous experience in this type of work would be an advantage.

APPLICATIONS, quoting reference P/43/56. should be addressed to the Staff Officer, B.I.C.C., Ltd., Prescot, Lancs. [6172]

INSTRUMENT Mechanics are required at the Calder Hall Works of the United Kingdom Atomic Energy Authority. Duties cover maintenance of instrumentation in reactors and chemical plants, also a wide range of specialized electronic equipment.

CANDIDATES must be experienced in industrial instrumentation or electronics either thing apprenticeship or equivalent qualifications and apprenticeship or equivalent qualifications and specialized in the struments will be provided as necessary. RATE of pay for a 44 hour week is 189/- A Job Grading Scheme operates. The work is divided into three grades (A, B and C) and additional lead rates of 42/-, 30/- and 12/-respectively are paid.

MARRIED applicants thing outside the daily travel distance of the Works will be riven of the works. Sellafield, Cumberland. [6165]

Married and the proposition of the proposition o

408, HIGH STREET, LEWISHAM, S.E.13 Tel.: Lee Green 0309. Nr. Lewisham Hospital.

TERMS: CASH WITH ORDER (No C.O.D.).

All Goods sent on 7 days' approval against

MAINS TRANSFORMERS. Input 200/230 Volts OUTPUT 0/9/18 Volts at 3/4 amps., 25/- each; another output 124/0/12½ volts 2 amps., 25/- each; another suitable for soil heating, garage lighting, etc., 0/4/7½ volts, 20/25 amps., 52/6 each; another 4 volts 20 amps. twice, 35/- each.

EX-GOVT. ROTARY CONVERTORS 24 volts D.G. Input 50 volts 50 cycles, I phase at 450 water OUTPUT (complete with Step Up Transformer) from 50 volts to 230 volts, £13/10/- each or CONVERTOR only £9/10/- each.

EX-NAVAL ROTARY CONVERTORS 110 volts D.C. Input. Output 230 volts 50 cycles I phase 250 watts capable of 50 per cent. overload, in good condition, guaranteed weight approx. 110 lb. 413/10/- each.

SPARK COILS, fat spark on 4 to 6 volts, complete with trembler, 17/6, p/p 1/6 each.

TOTE SWITCHES with operating gear, large 25/-, small, 15/- each.

† H.P. D.C. MOTORS, 110 volts, 3,000 r.p.m., new, 35/-; starters to suit N.V.R. 25/-.

MAGSLIP MOTORS, 50 volts, A.C., large size, as new, 8/6, p/p 1/6. each. A.C. MOTORS, 230 volts, sewing machine size, 35/- each.

IRON CLAD Safety Switches, 2 pole, D.P., D.T., 250 volts, 60 amp., new, 18/6, p/p 1/6 each. D.C. MOTORS, 24 volts, large size 8/6, p/p 1/- each.

ROTARY CONVERTORS, new, with all smoothing and control, input 28 volts D.C. Output 300 volts 200 M/amps, 150 volts, 10 M/amps and 14.5 volts 5 amps. All outputs are D.C. 45/- p/p 2/6 each. LARGE METER Movements, fairly low F.S.D., average 6 Inch deflection, very high quality, 7/6, p/p 1/6 each.

MOVING COIL Meters, all 2 to 3 inches dia., damaged cases or glasses. 3 for 10/-, guaranteed one sound meter; 6 for 18/-, two sound meters, no junk, all are or suitable for M/amp. meters.

MAINS TRANSFORMERS all 200/250 volts primaries (New) Heavy duty Output combination of 0/6/12/18/24/30/36 volts 4/5 amps., 38/6 each. Ditto 15 amps. Output 75/- each. Another combination of 0/6/12/18/24 volts 6/8 amps., 51/6 each. Ditto 15 amps. Output 8/5 amps. 31/6 each. Ditto 10/12 amps., 38/6 each. Ditto 2/30 amps. Output. 85/- each.

MEDIUM SPOT WELDER TRANSFORMERS, Input 200/250 volts, OUTPUT combination of 0/2/4/6/8/10/12 volts at 50/70 amps., £3/7/6 each, Ditto 120/150 amps. Output. £7/10/- each.

PRE-PAYMENT 1/- SLOT METERS 200/250 volts A.C. 10 amp. size only, 100 per cent, overload set at 2d. per unit (guaranteed 12 months), £3/17/6 each. Ditto credit type 10 amps. only, 25/- each.

RECTIFIERS FOR CHARGERS 6 or 12 volts Output 2 amps. 9/6 each, 4 amps., 22/6 each, 6 amps., 36/- each. MAINS TRANSFORMERS to suit, 25/-, 30/- and 46/6 each respectively.

EX-CANADIAN EX-GOVT. ROTARY TRANS-FORMERS for No. 19 receiver. Input 12 volts D.C. OUTPUTS 275 volts 110 M/amps.; also another output of 500 volts 50 M/amps. completely smoothed, 30/- each.

AUTO WOUND Voltage changer TRANS-FORMERS. Tapped 0/110/200/230/230 volts 200 watts, 48/6 cach; 350 watts, 57/6 cach; 500 watts, 76/6 each; 1,000 watts, 65/5/- each; 1,500 watts, £8/5/- each; 3,000 watts, £17/10/- each.

EX-R.A.F. ROTARY TRANSFORMERS. Input 24/28 volts D.C. OUTPUT, I,200 volts 70 M/amps. hour rating, I0/- each. Ditto I8/24 volts 50 M/amps. Output constant, 25/- each. These latter ones can be used as motors off A.C. mains with a little alteration.

EX-R.A.F. MORSE TAPPING KEYS, 5/- each. SINGLE EARPHONE with carbon microphone 40 ohms. 8/6 each.

Any TRANSFORMERS made to order within 7 days from date of order. Please ask for quote. Numerous other items in stock. Please ask for quotation.

MAINS TRANSFORMERS. 110/250 volt input, 300/0/300 volt 70/80 M/amps, 12 volt 1A. 4 volt 2A. Useful for Wireless, Model Trains, Chargers, etc., or as an 80-watt Auto Transformer 110/250 volts. 10/9 each. Guaranteed.

Clients in Eire and Northern Ireland, please ask for quotation as to carriage charges. The above charges only apply to England.

SPLENDID ODD BARGAINS FOR VISITORS OPEN ALL DAY SATURDAY PLEASE PRINT YOUR NAME AND ADDRESS 1

## SOLDERING ?

**FLECTRIC** SOLDERING IRONS

> for 25 years the best

25 watt lastrument Model

## A model for every purpose

Leaflets on request from:

W. T. HENLEY'S TELEGRAPH WORKS CO. LTD. 51-53 Hatton Garden, London E.C.1

Tel: CHAncery 6822

#### BRASS, COPPER, DURAL, ALUMINIUM, BRONZE

ROD, BAR, SHFET, TUBE, STRIP, WIRE 3,000 STANDARD STOCK SIZES No Quantity too Small. List on Application.

H. ROLLET & Co. Lid. 6 Chesham Place, S. W.1. SLOane 3463
ALSO AT LIVERPOOL, BIRMINGHAM,
MANCHESTER, LEEDS

## **ODDIE FASTENERS**



THIS FASTENER WITH ENDLESS APPLICATIONS-SIMPLE-POSITIVE MADE IN SELF-LOCKING. VARIETY OF TYPES AND SIZES. SPECIAL FASTENERS TO SUIT CUSTOMERS' REQUIREMENTS.

WIDELY USED IN THE RADIO INDUSTRY.

Illustrated brochure and other information will be gladly sent on request, DEPT. "W.W."

Oddie, Bradbury & Cull Ltd., Southampton Tel.: 55883 Cables: Fasteners, Southampton

SITUATIONS VACANT

Television engineer to join first class team in well equipped and organized service department. Top wages for 1st class man. Barnes & Avis Ltd., 35, London Street, Reading. [6170]

OLD-ESTABLISHED London retail radio business requires television service engineer, also trainee; driving experience essential; good prospects for capable men; state age and details of experience—Box 3380. [6242]

Memichael Raddo, Ltd., Slough, Bucks, Mawe vacancies from time to time for electronic engineers to be engaged on Government projects; those wishing to be considered are invited to write fully to the Chief Engineer, Equipment Division.

Tv Engineer required for outside servicing; able to drive; old established company in North London area; permanency after satisfactory trial period; holidays arrangements honoured.—Write stating age, experience to Box 3060. [6187]

Senior Engineer required by Electronic Scholender, Equipment Division in the stating age, experience to Box 3060. [6187]

Senior Engineer required by Electronic Scholender, with experience of test gear development factory standards and maintenance of electrical special purpose plant. Fermanent position requiring man with experience of Transistor Circutry, required Spiant, engineer required, Lox 2530. [6184]

Senior Development Engineering with experience of Transistor Circutry, required for work on Miniature Electronic Equipment, B.Sc., or equivalent qualifications. Salary 2590 E1.000. Apply to the Chief Engineer, Ardente Acoustic Laboratories, 62, Horn Lane, Acton, W.3.

Pye Limited, Radio Works, Cambridge, invites applications for positions as Technical Authors and Illustrators for the compilance of Maintenance Handbooks dealing with radio equipment; applicants must possess command of English and some technical knowledge—Applications in writing to Personnel Officer.

LECTRONIC Test Engineers are required by the General Electric Co., Ltd., Radio and Television Works. Spon St., Coventry; exservice radio and radar technicians and men with smillar e

the above address.

ELECTRICAL Installation Draughtsman required in the television transmitter field; experienced in light power cabling, switchagear, accessories and general cable installation details, interesting projects in hand offering chief European Splittles.—Please write to the Cambridge, quoting "T.L.P.St. Andrew" [6178].

A Noportunity has arisen for a young, energetic Electronic Engineer of good education and pleasant personality to train for a position on the sales staff of well-established, progressive company, superannuation scheme.—Apply Managing Director, Electronics Division, Gresham Transformers, Ltd., Feltham, Middlesex.

DESIGNER draughtsmen required by firm engaged in radio and electronic instrument work: experience in this field highly desirable: these are senior staff, pensionable appointments. Apply with details of experience and salary required to Personnel Officer, British Communications Corporation. Ltd., Exhibition Grounds, Wembley.

Grounds. Wembley.

GOD class radio and television dealers have opening for another experienced engineer who would help to retain their high reputation for service, top salary plus bonus, commencing date with respect heliday arrangements, permanency; excellent opportunity in expanding concern for loyal qualified man.—Sievers.

Marsh Road, Plnner 9283.

Marsh Road, Plnner 9283.

concern for loyal qualified man.—Sievers, Marsh Road, Pinner 9283.

BRITISH OVERSEAS AIRWAYS CORPORATION have a vacancy at London Airport for an Assistant in Communications Branch. The futies comprise investigation of an analysis of operational performance on an additional performance of communications and additional performance of the communications and additional performance of the communications and additional performance of the communication and additional performance of the communication and application and International organizations.
CANDIDATES will be required to have experience in development and application of aeronautical radio, and applications are invited from those possessing a degree in electrical engineering and/or membership of an appropriate professional body.
SALARY 2975 to £1,195 according to ability and qualifications.
GENEROUS pension, insurance and sickness schemes; excellent sports and social activities.—Apply, giving full details of experience to Assistant Staff Manager (Appointments), BO.A.C. London Airport. [6212]

B.O.A.C., London Airport. [6212]
THE National Institute for Medical Research
has a vacancy in the Engineering Division
for an Electronics Technician to be responsible
for the repair and maintenance of instruments;
the initial salary will be within the range of
£520-£630 p.a.; there is a superannuation
scheme and the appointment will be established
aiter a probationary period.—Apply in writing
to Personnel Omoer. National Institute for
Medical Research. The Ridgeway. Mill Hill.
London, N.W.7. [6188]

# RADIO AND RADAR **TECHNIQUE**

By A. T. STARR, M.A., Ph.D., M.I.E.E.

This important book concentrates present-day knowledge of the essential methods and techniques, paying particular attention to noise, microwave techniques, waveform, pulse circuit techniques, and electronic tubes. Profusely illustrated. 830 pages. 60/- net.

"... will without doubt find a place upon the shelves of all the better technical and scientific libraries ... will doubtless become a standard work." MACHINERY LLOYD.

#### PITMAN

Parker Street, Kingsway, London, W.C.2

#### MALVYN ENGINEERING WORKS

Manufacturers of: Chassis, Small Pressings, Machined Components, Wiring and Mechanical Assemblies to specification.

Single and Production Quantities 100 PARK ROAD, WARE, HERTS.

- Telephone: Ware 465 -



for High Stability Resistors by Welwyn, E.M.I., Dubilier

	5%	2%	1%
½ watt.	7½d	l0d	1/3
$\frac{1}{2}$ watt.	9d	E/-	E/6
I watt.	10½d	1/3	1/9
2 watt.	1/-	1/6	2/-

Send for List of over 400.

#### H. L. SMITH & CO. LTD.

287/289 EDGWARE ROAD, LONDON, W.2 Telephone: Paddington 5891

## **—TUNERS**



F.M. V.H.F. TUNER completely stable drift free tuning. Volume control Tuning indica-tor, A.V C. Sensitivity better than 4 µV for 20 db quieting. 21 gns. Tax paid.



A.M. 9-band all-wave tuner. 13 m.-570 m. Band spread, variable selectivity. Tuning indicator. Logging scale, delayed amplified indicator. Logging scale, delayed amplified A.V.C. Tropicalised. Sensitivity better than 2 µV for 250 m/v output. £46/4/- tax paid



FM/AM: World Wide A.M. in 2 ranges. SSE/FM 12.5 m-37 m.; 35 m.-100 m.; 90 m.-250 m.;190 m.-250. m.; 195 m.-550 m.; 890-2,000 m. Sensitivity better than 10  $\mu$ V on all ranges. PLUS completely stable drift free VHF.FM. Sensitivity better than 8  $\mu$ V for 20 db quieting. Tuning indicator on all bands AM and FM. £34/2/6 tax paid.

All tuners suitable for modern high quality amplifiers. Most tuners available with Escutcheons in Gold, Silver or Bronze.

## C. T. CHAPMAN (Reproducers) LTD

RILEY WORKS, RILEY STREET, CHELSEA. S.W.10

FLAxman 4577/8

Export Enquiries Invited

WIRELESS WORLD

SITUATIONS VACANT

LABORATORY Assistant for technical control
of production in capacitor factory; intermediate B.Sc. standard or equivalent in physics
or chemistry, with particular interest in applied
electricity (not electronics).—Apply Personnel
Manager, Dubilier Condenser Co. (1925). Ltd.,
Victoria Rd., N. Acton, W.3. (Opposite N.
Acton Station.)

E.M.I. DOMESTIC ELECTRONICS DIVISION
have vacancies for Design Engineers to work
in the field of magnetic recording equipment,
high-fidelity and TV receivers; applicants should
possess engineering degree or equivalent and
have had several years experience in electronics;
salary commensurate with ability.—Apply or
write Persornel Dept., DED/10, E.M.I., Ltd.,
Blyth Rd., Hayes, Middx.

DEVELOPMENT engineer required for Electronic Laboratory in established engineering firm. H.M.C., C. & G. in Telecomms., or
similar qualification desirable, must be practical with some general design experience in
electronic-mechanical devices including magnetic recording, pension scheme.—Write full
particulars of previous career to S. E. Opperman, Ltd., Boreham Wood, Herts. [6160]

ELECTRONIC Engineers; experienced in the
design of high power audio-frequency
amplifiers and test equipment, required to build
use we department in expanding new field
assign of high power audio-frequency
amplifiers and test equipment, required to build
use we department in expanding new field
assign of high power audio-frequency
amplifiers and test equipment, required to build
use we department in expanding new field
assign of high power audio-frequency
amplifiers and test equipment, required to build
use we department in expanding new field
assign of high power audio-frequency
amplifiers and test equipment, required to build
use the product of the product of the capacity
and the devices for enterprising engineers
with deference—Note grower and control test Engineer for interesting work
or equivalent; preference will be given to applicants with experience in pulse techniques.
Ho

Housing with a special controls. Housing was been also been always to the controls. Act of the controls of the controls. Works Superintendent, to the controls. Ltd. No. 1 Factory, Templefields, Harlow, Essex.

April Detenhicians required by International Act of the controls. Ltd. for overseas service; permanent and pensionable positions; inclusive salary from £894 per annum to £1,373 per annum. tax free, according to marital status; free accommodation; kit allowance; free air fares; generous U.K. leave—Qualified candidates, to whom replies only will be sent, please write, quoting FT to Personnel Officer. 40. Park St. will be sent, please write, quoting FT to Personnel Officer. 40. Park St. will be sent, please write, quoting FT to Personnel Officer. 40. Park St. will be sent, please write, quoting FT to Personnel Officer. 40. Park St. will be sent, please write, quoting FT to Personnel Officer. 40. Park St. will be sent, please write, quoting FT to Personnel Officer. 40. Park St. will be sent, please write, quoting ft to Personnel Officer. 40. Park St. will be sent, please write, quoting ft to Personnel Officer. 40. Park St. will be sent, please write, quoting ft to Personnel Officer. 40. Park St. will be sent, please write, quoting ft to Personnel Officer. 40. Park St. will be sent, please write, quoting ft to Personnel Officer. 40. Park St. will be sent, please with the indicate of the please will be averaged to please will be averaged by the please will be averaged by the please will be an advantage but not essential; progressive position with ample scope for right man; preferably under 30. DeCCA RADAR, Ltd., have vacancles in DecCA RADAR, Ltd., have vacancles in their development drawing office for Checker proughtsman and Senior Draughtsmen. These vacancles offer an excellent opportunity to those desirous of advancement in a growing company engaged in the rapidly expanding field of navigational radar. Salaries in accordance with experience. Apply to The Chief Draughtsman, Decca Radar, Ltd., 9, Davis Rd., To

Grief Draughtshian, Courtey. [5245]

G.E.C. require keen young men for interesting work in the field of electronics and sound reproduction. Training will be given to promising candidates who are at present taking a suitable course of study, and good opportunities will be available for gaining valuable design experience in these branches of engineering.—Apply in writing, quoting Ref. SD, to Staff Manager, Magnet House, Kingsway, W.C.2. giving full details of age and experience.

way. W.C.2. giving full details of age and experience.

PNGINEER for printed circuits required for development of printed circuit processes, including electro-plating of various metals, also development of printed resistors; qualifications B.Sc., or equivalent and experience of electro-plating and/or carbon resistors is desirable; superannuation scheme.—Write, giving full details of qualifications, experience, age and salary required to Personnel Manager, The Resistance of the processes of the

THE CONNOISSEUR'S CHOICE




A 2-speaker system; the ULTRASONIC for a wide distribution of all treble and the 12in. DE-LUXE for smooth clean bass.

Write for full details of our High Fidelity Equipment, which includes GOODSELL "Golden Range," with the ORTOFON Pick-Ups with Dlamond Styli, and the WOOLLETT Transcription Gramophone Turntable.

WE NOW FIT DIAMOND STYLUS TO ALL ORTOFON PICK-UP HEADS IN ACCORDANCE WITH THE MANUFACTURERS' SPECIFI-CATIONS.

THE CONNOISSEUR'S CHOICE



#### The PRESIDENT Audio Consolette

A High Fidelity Tone Control Pre-Amplifier and Power Amplifier encased in a compact attractive cabinet. ( $\prod_{\frac{1}{4}}$ in. wide x 6 in. high x 14in. deep.)

Mail orders only pending the opening of our new showrooms.

Trade and Export enquiries invited

### JOHN LIONNET & CO.

DEPT. W. 62-63 Queen Street, London, E.C.4 Tel: CITy 7167

DUINDE 12 B/G FAR LASTING DELIGHT.


NATURALNESS is the key to lasting delight in sound. It is easy to impress for a while by big bass boom and only a little less easy to create a top fizz which at first adds zipp to everything. But these don't last.

When you hear NATURAL sound recreated truthfully without extra trimmings and giving full measure without adding make-weight, when you hear your radio or records coming to real life, you will know what DUODE NATURALNESS means.

The new 12 B/C twelve inch unit at £15 is very full value. It has the unique dual drive with built-in crossover and feedback, the linen spirally corrugated graded compliance cone with cloth surround, a good magnet, and all the individual care and craftsmanship necessary to achieve DUODE NATURAL SOUND.

INSIST ON HEARING A DUODE

**DUODE SOUND REPRODUCERS** 3. Newman Yard, London, W.I



CORNER REFLECTOR Loudspeakers

By turning the speaker cone away from the listener and using two walls of a room to reflect the sound, the music appears to be spread across a very wide stage with a strong illusion of depth perspective.

Made in three sizesree sizes—send for fully illustrated Licensed under Pat. No. 28638/49. leaflet.

E M G HANDMADE GRAMOPHONES LTD

6 Noveman Street London W1

SITUATIONS VACANT

JUNIOR Development Engineers and technicians are offered an opportunity to broaden their experience and scope to use their initiative in a newly-formed department primarily observed to the development of the sevilopment of caronic equipment to the Seviloss and the control of grades of electronic nisheers with or without experience in this field of development; those interested should write giving details of career to date to the Personnel Manager (Ref. JE). The General Electric Co., Ltd., Son Street, Coventry.

Philips Electrical, Ltd., wish to fill a read office; candidates should be graduate engineers under 28 years of age with a well defined aptitude for a commercial career; experience of work in connection with television equipment would be an advantage; the post carries an initial salary of not less than £650 per annum at age 25 and prospects of development and promotion are good.—Applicants should write giving fullest details of career to Personnel Officer, reference No. 824, Century House. Shaftesbury Avenue, London. W.C.2.

COMMUNICATIONS Engineer required for MINICATIONS Engineer required for MINICATIONS Engineer required for MINICATIONS Engineer required for MINICATIONS Engineer required for Shaftesbury Avenue, London. W.C.2.

COMMUNICATIONS Engineer required for MINICATIONS Engineer required for MINICATIONS Engineer required for MINICATIONS Engineer required for MINICATIONS Engineer required for mission equipment; practical experience maintenance multi-channel carrier equipment and V.H.F. radio equipment; knowledge V.F. telegraph and automatic velephone exchange statistics, and the minimum emoluments £1.600 p.a.; paid home leave with passages.—Write, quoting No. 564, to Box No. 161, c/o Charles Barker & Sons, Ltd., Gateway House, London, E.C.4,

PEQUIRED for immediate employment in reart installations and v.h.f. ground stations; candidate must have at least 5 years experience servicing and maintenance and servicing of the development of the statistic experience, age, marital status

of cducation, qualifications and experience should be tabulated under a covering letter to Box '3573

WAR OFFICE requires Temporary Technical Cofficer (Technical Grade I) at Malvern, Worcs, responsible for section engaged on writing technical reports and handbooks on repair and maintenance methods of Army Wireless Equipment, must have served full apprenticeship, hold H.N.C. or equivalent, sound technical background in all communication techniques, experience of all radio transmission and reception methods, VHF and FM in particular, test equipment for alignment and setting up of wireless equipment. experience in technical writing and possess qualities of leadership and tact; salary within range £860 to £1.070 according to age, qualifications and experience. Forms from M.L.N.S., Technical and Scientific Register (K). 26, King St., London, S.W.I. quoting D 258/6A.

BRITISH EUROPEAN AIRWAYS require radio maintenance engineers at Manchester Airport. Salary £14-£16/9 p.w. plus 12/6 p.w. special bonus. Shift pay. Applicants should have considerable experience of aircraft radio servicing and maintenance over a period of at least 4 years. Knowledge of aircraft radio maintenance fine so licence to appraisable, plus ability to supervise aircraft and ground equipment accumulator routine maintenance. Keen and fully skilled men who are interested in full employment with good furtier prospects should apply in writing, giving full details of age, experience and qualifications, to Semior Personnel Officer, Area and Outstations.



RADIOGRAM MANUFACTURERS SURPLUS

Garrard EC110 3-speed Mixer Autochangers. GC2 crystal heads, twin eapphire styll. Makers cartons. AC mains 200/250 voits. Our price £8/19/6.

Garrard RC70 Single Speed A0/DC Autochangers. Our price \$4/10/-.

Garrard RC65 Variable Speed Centre Drive 78 r.p.m. Mixer Autochangers. AC/DC in makers cartons. Mixer Autochangers. Our price £4/19/6.

Collaro EC54 Latest Type 3-Speed Autochangers with O or T turnover heads. Makers cartons. Our price £9/19/6.

Rexine Covered Cabinets to house the above units Ex well known manufacturer. Our price 45/-

Revine Covered Portable Record Player Gabinets cut for B.S. R. Regent HF100 units, with space for amplifier. Ex well known manufacturer. Our price £2/19/6. Larger size cut for Monarch changer £3/5/s.

3-Speed Record Players fitted with Asos turnover Hilp59 pick ups with twin sapphire styll, rexine case with Hd, fitted classe and handle. Worth 10 gns. Our price 27/15/6.

Crystal Pick-Ups fitted Acos HGP59 cartridge Ultra lightweight. Our price 27/6.

Carriage, Packing, and Insurance 5/6. Send stamp for complete bargain lists.

### RONALD WILSON & CO.,

(DEPT. W.W.), 12 BRIDGE STREET, WORCESTER

#### LOUDSPEAKER CABINETS

GOODMANS W.B. G.E.C. **KELLY and JENSEN** STANDARD BASS REFLEX CABINETS **Demonstrations** without Appointment

You can see your cabinet being made in our cabinet-making workshop.

Cabinets made to order.

ARMSTRONG CHASSIS AND AMPLIFIERS LOUDSPEAKERS.

Open till 5.30 Saturdays.

A. DAVIES & CO. (Cabinet Makers) 3 Parkhill Place, off Parkhill Road, London, N.W.3, GULLIVER 5775.



PULLIN SERIES 100 TEST METER

AC/DC 10.000 A/V 21 RANGES 100 µA to 1000 V

COMPLETE IN DIE-CAST CASE WITH TEST LEADS CLIPS AND PRODS FULLY GUARANTEED

Sent post free for £2.10.0 and nine further monthly payments of £1.4.6,

Cash price £12.7.6.

FRITH RADIOCRAFT LTD CHURCHGATE
ICRSTER
ONE 58927

CHURCHGATE

28 HIGH STREET
NEWPORT PAGNELL,
BUCKS. PHONE 287 PHONE EBBET

APPLICATIONS are myited from radio be interested in employment with fartists whalter copters statehed to Antarctic floating factory expeditions which depart each year October, returning april/May. Attractive terms include good salary and two months' holiday each summer. Preference given to applicants with a summer. Preference given to applicants with a summer. Applications, with full sufficients, of the summer. Applications, with full sufficients, of the summer. Applications with full sufficients as a summer of the sum

SITUATIONS VACANT

MINISTRY OF SUPPLY requires Electronic Engineers at London H.Q. to plan and progress supply of wide range of electronic equipment with particular reference to ground radar equipment and instanation of ground radar systems. Qualifications: recognised engineering apprenticeshisp or equivalent in electronics. A.F.R. Ae.S., A.M.I.C.E., Mech.E. or E.E. or exempting qualifications; should have thorough knowledge of ground radar equipment, particularly of types used by R.A.F. for control and interception of aircraft; experience in installation of radar or comparable equipment an advantage; salary within E755 (age 25)-E.I.190.—Forms from M.L.N.S., Technical and Scientific Register (K), 26, King Street, London, S.W.I quoting D270/6A. [6182]

and Scientific Register (K). 26, King Street, London, S.W.1 quoting D270/6A. [6182]

ELECTRONIC Engineers are required by the Equipment Engineering Department of Westinghouse Brake & Signal Co., Ltd., at Chippenham, Wiltshire, to take part in the development and subsequent engineering design for production of new control systems, empoying electronic techniques, for traffic control on British and Overseas Railways. The scope of the work will range from practical experimental work to the issue of design instructions on which will be based manufacturing drawings, together with the compilation of manufacturing specifications and descriptive pamphlets. In addition, co-operation will be required with production engineers during manufacture of first-off equipments in the company's Chippenham works. For Strions are available for University graduates with a good Telecommunication Degree in Electrical Engineering. Some experience with transistor techniques is required, together with experience of line communication systems employing audio and carrier frequencies. A knowledge of computing techniques would also be an advantage but is not essential.

techniques would also be an advantage but is not essential. THE salaries will be determined by age, qualifications and experience; the company operates a pension scheme and a 5-day week. FOR further information, write giving age and full particulars to Personnel Superintendent, Westinghouse Brake & Signal Co., Ltd., Chippenham, Wilts, quoting Reference No. EQUIP/N/Q.

penham, Wilts, quoting Reference No. EQUIP/N/Q. [6237]

TECHNICAL Assistant, Grade One, required Coast, for Kumasi College of Technology, Gold Coast, for two tours, normally of ten months. Option of appointment either (a) on agreement with prospect of permanent and pensionable employment with salary (including 5% non-pensionable addition) in scale 2871 rising to £1.060 a year. or (b) on contract with salary (including 5% non-pensionable addition) in scale 2871 rising to £1.166 a year plus greater at rate of £150 a year. Possibility of the contract of £150 a year. Possibility of coording to exertence. Outfit allowance £60 in certain circumeness available for officer and family. Preservation of Superannuation rights continued to the contract of the communications of Superannuation rights. Preservation of Superannuation rights preservation of Superannuation rights of the communications of telecommunications culpment or with an operating organisation. Write to the Crown Agents, 4, Millbank, London, S.W.1. State age, name in block letters, full qualifications and experience and quote [6168]



#### UNIVERSITY OF ABERDEEN and ROBERT GORDON'S COLLEGES.

Applications are invited for the post of READER in APPLIED THERMODYNA-MICS in the University and HEAD of the DEP ARTMENT of MECHANICAL DEPARTMENT of MECHANICAL ENGINEERING in Robert Gordon's Technical College. Salary £2,000 per annum with superannuation (F.S.S.U.) and children's allowance. Part of removal expenses refunded.

Applications (20 coples) giving names of three referees should be lodged, not later than 25th September, 1956, with the Secretary, The University, Aberdeen, from whom conditions of appointment and forms of application should be obtained.

AIR MINISTRY requires Experimental Officers at Rulslip, Middlesex, for general experimental duties concerned with radio and radar installations employed in Royal Air Force. Duties include technical investigations into existing systems, field measurements, work on modifications and development of ancillary equipment. Qualifications: Higher School Certificate (Science) or equivalent qualification. Some experience of communications systems or radar control essential. Minimum age 26. Salary within range £900-£1,105.—Forms from M.L.N.S., Technical and Scientific Register (K), 26, King St., London, S.W.I., quoting 0302/6A. Closing date September 14, 1956. [6217

SITUATIONS WANTED

CHIEF Inspector A.I.D. electronics components printed circuits, London area only,— Box 3284. [6220

TECHNICAL TRAINING

LEARN it as you do it, we provide practical equipment combined with instruction in radio, television electricity, mechanics, chemistry, photography, etc.—write for full details to E.M.I. Institutes, Dept. WW47, London, W.4. [0006]

CITY and Guilds (Electrical, etc.) on "No Pass—No Fee" terms, over 95% successes.

—For full details of modern courses in all branches of Electrical Technology send for our 144-page handbook, free and post free. B.I.E.T. (Dept. 388A), 29, Wright's Lane. London, W.8.

TUITION NOTHING succeeds like success! What we have done, a thousand times we can do again for you—see the B.N.R.S. advt. page 86. [0172] WIRELESS operating: attendance and postal courses.—Stamp for reply to Manager, The Wireless School, Manor Gdns., London. N.7.

FULL-TIME courses for P.M.G. Certs., Condon. N.T. (1904)

F. C.G.L.I. Telecommunications. Radar Maintenance Cert. and B.Sc (Eng.): prospectus free.—Technical College, Hull. (1911)

WIRELESS.—See the world as a radio officer in the Merchant Navy: short training period. low fees; scholarships, etc., available; boarding and day students; stamp for prospectus.—Wireless College, Colwyn Bay (1918)

A.M.I.Mech. E., A.M.Brit.I.R.E. City and Guilds, etc., on "No Pass—No Fee" terms, over 95% successes—or details of texams and courses in all branches of Engineering, Building, etc., write for 144-page Handbook—Free: B.I.E.T. (Dept. 3873). 28, wright's Lane, London, W.8. (1918)

Lane, London, W.8.

TV & Radio.—A.M.Brit.I.R.E., City & Radio.—A.M.Brit.I.R.E., City & Radio.—A.M.Brit.I.R.E., City & Rodids, R.T.E.B. Cert., etc., on "No-Pass—No Fee" terms; over 95% successes—Details of Exams, and Home Training Courses in all branches of Radio and T.V. write for 144-page Handbook—Free, B.I.E.T. (Dept. 337A), 29, Wright's Lane, London, W.8. [O116]

THE Institute of Practical Radio Engineers Have available home study courses in every phase of radio and television engineering, specialising in the practical training of apprentices in the retail trade, enrolments limited, fees moderate.—The Syllabus of Instructional Text may be obtained post free from the Secretary, I.P.R.E., Fairfield House, 20. Fairfield T. Crouch End, London, N.8.

[REE! Brochure giving details of home study

Tary. I.P.R.E.. Fairfield House. 20. Fairfield Rd.. Crouch End. London. N.8 [0088]

RESE! Brochure giving details of home study training in radio, television and all branches of electronics; courses for the hobby enthusiast, or for those aiming at the A.M.Brit.I.R.E. City and Guilds, R.T.E.B., and other professional examinations; train with the college operated by Britain's largest electronics organization; moderate fees.—Write to E.M.I. Institutes, Dept. WW28, London. W.4. [0179]

WIRELESS telegraphy.—Merchant Navy Offers to youths 16 upwards after qualification, lucrative positions as radio officers.—Apply British School of Telegraphy 179, Clapham Rd., S.W.9. [Est. 1906.] Recognised by Ministry of Education, moderate fees, modern equipment, day and evening tution; also postal courses in theory of wireless telegraphy for P.M.G. Certs. and Amateur Transmitting Licence.

P.M.G. Cercs. (2012)
Licence. BOOKS, INSTRUCTIONS. ETC.

I.P.R.E. technical publications, 5.500 Alignment Peaks for Superheterodynes, 5/9 post free, data for constructing TV aerial strength meter 7/6, sample copy. The Practical Radio Engineer, "quarterly publication of the Institute 2/-; membership and examination data, 1/Sec. I.P.R.E. 20, Fairfield Rd. London, N.S.

"TELEVISION Receiving Equipment." By W. T. Cocking, M.I.E.E. An exhaustive description of each stage of the normal television receiver. Other chapters deal with special circuits, faults and their remedies, selectivity, servicing, etc. 3rd Edition, 18/- net from all booksellers. By post 19/1 from Illife & Sons Ltd., Dorset House, Stamford St., London, S.E.I.

Dorset House, Stamford St., London, S.E.1.

"R ADIO Interference Suppression: As Applied to Radio and Television Reception."
By G. L. Stephens, A.M.I.E.E. 2nd Ed. An up-to-date guide to the various methods of suppressing electrical interference with radio and television reception. Many practical applications are given, particular attention being paid to the problem of interference at television frequencies. Other chapters deal with the design and choice of suppressor components, methods of locating the source of interference, and suppression at the receiver itself. 10/6 net from all booksellers. By post 11/1 from Illiffe & Sons Ltd., Dorset House, Stamford St., London, S.E.1.

### NEW BOOKS ON RADIO & TELEVISION

21/-1/Beginners Guide to Radio, by F. J.
Camm. Postage 6d.
Wireless Servicing Manual, by W. T.
Cocking, complete new edition.
Postage 1/Transistors and Crystal Diodes, by
B. R. Bettridge. Postage 4d.
T.V. Receiver Servicing Vol. 2, Receiver
and Power Supply Circuits. Postage 7/6 17/6 5/\_ 21/-1/6.
Radio Valve Data, by Wireless World.
Complete new edition. Postage 8d.
T.V. Picture Faults, by J. Cura, revised edition. Postage 4d.
How to Listen to the World. 1956 edition by O. Lund Johansen. Postage 4d. 4/6 3/6 4/6 age 6d.

Write or call for lists of English and American publications.

UNIVERSAL BOOK CO. 12 LITTLE NEWPORT STREET, LONDON, W.C.2. (adjoining Lisle Street).

## METER REPAIRS



All types - Any make Single and Multi-range repaired and recalibrated

Meters converted and rescaled PHONE FOR IMMEDIATE SERVICE E.I.R. INSTRUMENTS LTD. 329 Kilburn Lane, London, W.9 Tel.: LADbroke 4168

## SPECIAL OFFER G.E.C. & B.T.H. GERMANIUM CRYSTAL

DIODES 1/- each. Postage 2½d.

Diagrams and three Crystal Set Circuits Free with each diode. A large purchase of these fully GUARANTEED diodes from the manufacturers enables us to make this attractive offer.

COPPER INSTRUMENT WIRE ENAMELLED, TINNED, LITZ, COTTON AND SILK COVERED COTTON AND SILK COVERED
All gauges available.
B.A. SCREWS, NUTS, WASHERS,
soldering tags, eyelets and rivets.
EBONITE AND BAKELITE PANELS,
TUFNOL ROD, PAXOLIN TYPE COIL
FORMERS AND TUBES
ALL DIAMETERS.
SEND STAMP FOR LIST. TRADE SUPPLIED

**POST RADIO SUPPLIES** 33 Bourne Gardens, London, E.4

# SENIOR **ELECTRONI** ENGINEE

required by The

DEPARTMENT RESEARCH

of

# BROTHERS HARLAND

for work on

Automatic Controls for Vertical Take Off and other aircraft. guided missiles, computing systems, etc.

QUALIFICATIONS: University Degree, capacity to control a development team.

**EXPERIENCE:** Several years of one of the following:

Electronics. Radio or Radar circuits and equipment; Analogue Computing Devices, and Servo-mechanisms.

This is a Permanent and Pensionable Appointment in an expanding organisation with new and well equipped Laboratories.

Salaries are commensurate with responsibility and prospects are good. Assistance with Housing and with Removal Expenses.

Apply with full details to:

Staff Appointments Officer, SHORT BROTHERS & HARLAND LTD.,

P.O. Box 241, Belfast,

Quoting S.A. 165.



Ask for Leaflet Ref. 2356 which gives full technical details of this wonderful new unit.

# SPENCER - WEST

Perfect results with any receiver. From your dealer or on 7 days approval from:

SPENCER - WEST LTD.. Quay Works, Great Yarmouth Phones: 4794 & 3009



3-VALVE QUALITY AMPLIFIERS 3-4 wt. 16 S.W.G. al. chass; neg. 'dobk.; vol. and tone controls; A.C. 200-250 v.; voltage panel; 2-4\Omega spkr. socket: new comp. and PLAYING TESTED; B7g 6½ x 5 x 4½in. £450. INT. OCT. 9 x 6 x 4½in. £4/2/6. Carr. 3/6 either model and state type P.U. E.K.E., 47, Arksey Lane, Bentley, Doncaster.

## Good Investments

Chart Recorders. By leading British makers, Wall mounting in black enamelled case. 230 volt A.C. syncfironous motor, chart speed to specification. Tested and guaranteed, Variacs. Few only. Type CMH. 0-270 volts.

only. Type CMH. 0-270 volts.

Wavemeters. Type 1191, new surplus stock in original transit cases, complete with Crystal and Charts, also set of spare valves. T.E.149

Wavemeter with Crystal, charts, valves and instruction booklet. New in transit case. 200 kc/s. to 30 Mc/s., accuracy 0.005%.

Precision Temperature Control Ovens, for quartz crystals. 230 v./1/50 c/s. Give stability with suitable crystals of better than 2 parts in a million. Fitted thermostat and thermometer, temp. adjustable 40/60 degrees C. As new and guaranteed. 69/10/-.

Rotary Converters D.C./A.C. 24 volts D.C. to

guaranteed. 69/10/-.
Rotary Converters D.C./A.C. 24 volts D.C. to
230 v. A.C. 100 watts, 95/- or in metal cabinet
fitted Voltmeter regulator, on-off Switches and
fuses, 68/10/-. 110 v. D.C. to 230 v. A.C. 200
watts, £12/10/-. Starter, 45/-. Carriage and
Packing extra at cost.

Motor Alternators 28 volts D.C. input 115 volts
750 V.A. 3 ph. 400 cycles 24 volts 250 V.A. 400
cycles. Single Phase output. 24 volts D.C. input
115 volt 115 V.A. 400 cycles output. Write for
special leaflet.


special leaflet.

Leslie Dixon & Co. Dept. A, 214 Queenstown Road, London, S.W.3

Telephone : MACaulay 2159

ellence in

Specialists in Sub miniature Telecommunication Components



#### **TEMPATRIMMER**

Nominal capacity 6.5pf-Temperature Coefficient continuously adjustable from +2000 to -2000 parts per million per degree Centigrade. Length 1.31" Width .670" Height .5"

Details from-

# ULVERSTON, NORTH LANCS

Tel: ULVERSTON 3306

## ARINETS

WE CAN SUPPLY ANY CABINET to YOUR OWN



SPECIFICATION The Contemporary (left) is oak ven-eered with mahogany interior normally wax normally wax finished at £9/15/-. Available in any shade to order at slight extra cost. The Cabinet (below) can be (below) can be supplied in any shade of walnut, oak or mahogany for £19/19/-.

Both Cabinets could be supplied as a complete radiogram incorporating any of the following combinations of units:-5 valve chassis, £12/10/-. 8 valve Armstrong, FC48, £25/2/-. FC48. £23/2/-. 14 valve Armstrong, EXPI25/C, £51/19/6. 8 valve FM/AM,

EXPI25/C, £51/19/6.

8 valve FM/AM,
£21/15/9 valve AM/FM 26gns
(incl. 2 speakers).
3-speed Garrard and Collaro
autochanger, also BSR Monarch, £7/19/6, and
Plessey Autochanger, £9/15/-, 8in., 10in., and 12in.
Goodmans, Wharfedale, G.E.C., and W.B. Speakers. Send for free illustrated catalogue of cabinets, chassis, autochangers and speakers, etc. H.P. can be arranged.

## LEWIS RADIO COMPANY

120, GREEN LANES, PALMERS GREEN, LONDON, N.I3. BOWes Park 6064.

A

V

### CHIEF TEST ENGINEER

is sought to take charge of a depart-ment concerned with the production testing of a wide variety of electronic equipment.

This is a responsible position requiring substantial previous practical experience of such test work, together with organising ability and a high standard of technical integrity.

Continued expansion of the laboratories has also created further vacancies for

#### **DEVELOPMENT ENGINEERS**

to be concerned with the circuit design of ship and air-borne electronic INSTRUMENTS and COMMUNICATIONS EQUIP-MENT. Experience in one of these flelds is desirable but by no means essential

essential.

Candidates for the former position should preferably have qualifications to HNC standard or the equivalent; for the latter, qualifications up to and including this standard are acceptable.

All appointments are permanent and pensionable and carry attractive salaries, they offer excellent pros-pects and the opportunity to work on a variety of interesting projects.

Apply in confidence to the SUPER-INTENDENT, ELECTRONIC DEVELOPMENT DIVISION, R. B. PULLIN AND COMPANY LIMITED, GREAT WEST RD., BRENTFORD, MIDDLESEX.

D

U

Т

#### THE NEW AXIOM ENCLO-SURES built to the specification of GOODMANS.

Completely Fitted comprising 12in. Axiom No. 150 Mk. II Speaker. The Acoustic Resistance Unit and Cabinet to Messrs. Goodmans specification. Lined and Quilted with lin. cotton felt and constructed of \$\frac{3}{4}\$in. Weyrock.

Cash Price 27/18/6 or £4/7/6 deposit and 9 payments of 57/3 monthly. Cabinet only £14/7/6 or £2/5/- deposit and 9 payments of 59/9 monthly. Delivery 12/6 cash or terms. Also in Corner Cabinets 27/6 extra. Write for catalogue of cabinets for Records— Equipment-Speakers.

#### A. L. STAMFORD

(Dept. D4), 20 College Parade, Salusbury Road, London, N.W.6.



#### !! TWIN SPOTLIGHTS !!



Model 100W. 96/6 post free. Available 110, 200/220, 220/250v. INSTANT HEATING. You only consume current when actually soldering. One Year Guarantee except on soldering bits and lamps. S. KEMPNER Ltd., 29 Paddington St., LONDON, W.I. Phone: HUNTER 0755.

## METAL SPINNING OUR SPECIALITY

LOUDSPEAKER HORNS, Etc., Etc. PARABOLIC REFLECTORS up to 9ft. dig. POWER **PRESSWORK** 250 capacity, including Hydraulic to ton GENERAL SHEET METAL WORK, ARGON, ARC & OXY-ACETYLENE WELDING

SWINTON STREET, KING'S CROSS, LONDON, W.C.I.

'Phone: TERminus 7422/3

Grams: Alipryde Phone London



"PERMATIP"

"PERMABIT"

INSTRUMENTS

FOR GREATER

> SOLDERING EFFICIENCY

The soldering bit which maintains its face indefinitely without attention. 25 models available for mains or low voltage supply. Bit sizes 3/32 to 3/8 inch. Full details in booklet S.P.5 from sole manufacturers:—

LIGHT SOLDERING DEVELOPMENTS LTD. 106, GEORGE ST., CROYDON, SURREY - Tel. CROydon 8589 -

## LOCKWOOD

makers of

**Fine Cabinets** 

and woodwork of every description for the Radio and allied trade-

LOCKWOOD & COMPANY (WOODWORKERS) LTD.
Lowland Rd., Harrow, Middlesex. Byron 3740

METER DAMAGED? YOUR



Leading Blectrical Instrument Repairers to the Industry

Contractors to the Ministry of Supply and General Post Office, Repairs by skilled craftenen of all makes and types of Voltneters, Aumeters, Microammeters, Muttraige Test meters, Electrical Thermometers, Becording instruments, etc. Quick deliveries—for speedy estimate send defective instruments by registered post to:—



L. CLASER & CO. LTD.

Electrical Instrument Repairer 96-100 ALDERSGATE STREET, E.C. (Tel. . MONarch 6822)

## MORSE CODE Training



COURSES for BEGINNERS and OPERATORS, also a SPECIAL COURSE for passing the G.P.O. Morse Test for securing an AMATEUR'S TRANSMITTING LICENCE.

Send for the Candler BOOK OF FACTS It gives details of all courses. Fees are reasonable.

Terms: Cash or Monthly Payments CANDLER SYSTEM THE (55W) 52b ABINGDON ROAD, LONDON, W.8 Condler System Co., Denver, Colorado U.S.A.

#### The UNIQUE BENDER



YOU HAVE SEEN

from our successive advertisements what the UNIQUE BENDER looks

Now we show examples of a few of the many jobs it will handle. It also makes angles, channels, folded and beaded edges and special sections up to 39 in. long; Quickly, Accurately, and with Professional Finish



For 6 page Folder write to:-

A. A. TOOLS (W)

197a Whiteacre Rd., Ashton-u-Lyne Every genuine A.A. tool bears this mark,

### TAPE RECORDER

Has every worthwhile feature at a price you can afford Literature free from:

BRENELL ENGINEERING CO. LTD. 2 Northington Street, London, W.C.1



SIFAM ELECTRICAL INSTRUMENT CO. LTD. TOROUAY

# Leads the world in TAPE RECORDING

For details of the world's most advanced Tape Units and Tape Recorders contact

VERDIK SALES LTD. 8, RUPERT COURT, WARDOUR ST., LONDON, W.I Gerrard \$266

A.I.D.

**TRANSFORMERS** 

of all types up to 25 KVA for Single or Three Phase operation. Phase Conversion, etc.

MAINS

Output and Special Purpose Transformers for Radio Equipment; Chokes, etc. COILS

for Contactors, E.M. Brakes, Air Valves, etc., and coil WINDINGS for all purposes.

SOLENOIDS for A.C. and D.C. Operation

W. F. PARSONAGE & Co., Ltd. INDUCTA WORKS . Park Rd . Bloxwich .

Telephone: BLOX 66464

#### THE POLYTECHNIC 309 REGENT STREET, W.1.

Electrical Engineering Department Head of Dopartment; D. O. Bishop, Ph.D., M.I.E.E.

M.I.E.E.


BULL-TIMB DAY COURSES are held for a Diploma in Electrical Engineering (Power and Telecommunications) extending over a period of three to four years. Courses are also held for the B.Sc. (Eng.) Degree of the University of London (External).

Session 1956-1957 begins on September 18th,

EVENING COURSES in the above subjects IN TENING COURSES In the above subjects and sies in Radio and Television Service Work commence on Monday Sentember 24th. The courses prepare for the Ordhary and Higher National Certificates and for the City and Guilds of London Institute examinations. New students will be enrolled on September 19th, 5-8 p.m.

Prospectuses may be obtained on application to the DIRECTOR OF EDUCATION.

TELETRON SUPER INDUCTOR COILS



Ferrite Rod Aerials. Wound on high permeability Ferroxcube rod, Medium wave 8/9, Dual wave 12/9.



Type HAX. Selective crystal Type HAX. Selective crystal diode coil for tape and quality ampliflers, MW 3/-. LW 3/6. Dual wave TRF Coils, matched pairs (as illustrated) 7/-pair. Type S.S.O. Supersonic Tape Osc. coil, provides 6.3 v. 3 a. RF for pre-amp heater. Eliminates induced 50 c/s hum, 40/100 kc, 15/- ea. Transistor coils, etc. Available from leading stockists. Stamp for

Available from leading stockists. Stamp for complete data and circuits.

THE TELETRON CO. LTD., 266, Nightingale Rd., London, N.9. How. 2527

PROVED The finest method for cleaning records

Aiready over 20,000 enthusiastic users

"Dust Bug" AUTOMATIC GRAMOPHONE RECORD CLEANER PATENT APPLIED FOR

Price reduced to 17/6 (plus 7/- purchase tax)

from your local dealer or

CECIL E. WATTS

Consu'tant and Engineer (Sound Recording and Reproduction) Darby House, SUNBURY-on-THAMES, MIDDX

## TESTERS REQUIRED

for

## RADAR&ELECTRONIC WORK

Holding of Ordinary or Higher National Certificate an advantage, but men with suitable Service or Civilian experience will be considered. Opportunities for advancement available for progressive candidates.

Good rates of pay, conditions, canteen facilities, etc.


Apply in person or in writing to:-

**Employment Department,** 

## Metropolitan - Vickers Electrical Co., Ltd., Trafford Park, Manchester 17

N.B.: For the convenience of applicants the Employment Department is open for interviews as follows:—

Monday and Friday 8.30 a.m. to 4 p.m. Tuesday, Wednesday and Thursday 8.30 a.m. to 6.30 p.m., and Saturday 8.30 a.m. to 11.30 a.m.



# RONETTE FONOFLUID PICK UP

SUPPLIED TO MANUFACTURERS ONLY

TECHNICAL DETAILS AND SPECIFICATIONS ON DEMAND

## TRIANON-ELECTRIC LTD.

95, COBBOLD ROAD, LONDON, N.W.10

Willesden 2116

# PHILIPS ELECTRICAL INDUSTRIES LIMITED

have a number of vacancies for

- (1) SENIOR ELECTRICAL DRAUGHTSMEN
- (2) SENIOR MECHANICAL DESIGNERS

in the Design Laboratories of their new

RADIO AND TELEVISION FACTORY

being opened at Croydon, Surrey.

Starting salaries will be up to £850 p.a. for senior draughtsmen and £1,000 p.a. for senior designers. The Company provides a 5-day week, a Staff Superannuation Scheme, and long service Holiday and Sick Pay Schemes.

Applicants are invited to write to:

The Personnel Officer,
Philips Electrical Industries, Ltd.,
Croydon Works,
Commerce Way, Croydon.

## The Northern Polytechnic Holloway Road, London, N.7.

Principal: A. S. M. Symons, Ph.D., B.Sc., A.R.C.S., D.I.C., F.Inst.P.

Department of Telecommunications

Head of Department: J. C. G. Gilbert, M.Brit. I.R.E., Assoc.I.E.B., F.T.S.

Full-time, Part-time, Day and Evening Courses in Telecommunications Engineering in preparation for the Full Technological Certificate of the City and Guilds of London Institute, and Graduateship of the British Institution of Radio Engineers.

Evening classes in Industrial Electronics, Computors, Radar Principles and Practice, Electro-acoustics and audio frequency engineering.

Full-time one year course in Radio Servicing and full-time one year course in Television Servicing, also part-time day release and evening classes are held in these subjects in preparation for the City and Guilds of London Institute and the Radio Trades Examination Board's Certificates.

Special short courses are available for qualified Service Engineers interested in Band III Television and Frequency Modulated Sound broadcasting.

All the above courses include practical laboratory and workshop experience.

London fees: £30 per year, or £11 per term, plus £2 registration fee, for full-time courses. (No fee for students under 18 years of age.) Evening class fees range from 40/- to 55/- Enrolment for day classes by appointment. Enrolment for evening classes, 5,30-7,30 p.m. 17th and 18th September, 1956.

New term commences 24th September 1956.
PROSPECTUS FREE on application to the Secretary.

An important Company engaged in the design and development of major guided weapon projects require an Executive Assistant for Administrative duties. The successful candidate must be trained in electronic or electrical engineering and the qualifications should include a University Degree or similar standard of attainment in the Services, and in addition workshop experience would be an advantage.

Applicants should be proficient in administration and be familiar with committee and associated office procedure. Their age should not be less than 30, although consideration would be given to an applicant below this limit in exceptional circumstances.

This is a responsible position and will carry an attractive salary and excellent prospects.

Pleasant working conditions and amenities are provided and a generous pension scheme is in operation.

Replies will be treated in the strictest confidence and should be addressed to:—

T.A.O. Box No. 2765.

Quoting reference: Comp/3.

## INDEX TO ADVERTISERS

A.A. Tools Page 180	Ferranti Ltd. Page   Page   28	Pearce, T. W. PAGE
A.A. Tools Acoustical Mfg. Co., Ltd. 43 Adcola Products, Ltd. 73 Advance Components, Ltd. 65	Ferranti, Ltd.         28           Filmer, J. T.         172           Poyle, W. & G., Ltd.         146           Fringevision, Ltd.         144           Frith Radiccraft, Ltd.         176           Furzehill Laboratories, Ltd.         62	Diamon Cin Trope & Con Yed
Advance Components, Ltd. 65	Fringevision, Ltd.	Printing of Isaacle 2011 Ed. 178 Post Radio Supplies 178 Power Controls, Ltd. 178 Premier Radio Co. 93, 94, 95 Proops Bros., Ltd. 132, 132 Pulilin, R. B. 179 Pye, Ltd. 30, 75 Fye, W. G., Ltd. 56
Aeriante, Ltd	Furzehill Laboratories, Ltd. 62	Proops Bros., Ltd. 132, 133
A.G. Engraving 170 Aircraft Marine Products (Great Britain).	Gabriel Manufacturing Co., Ltd 83	Pye, Ltd 30, 75
Ltd. 69 Airmec, Ltd. 25, 148	Gardina Radio Itd	Pye, w. G., Ltd 30
A.G. Engraving Airoratt Marine Products (Great Britain), Airoratt Marine Products (Great Britain), Airoratt Marine Products (Great Britain), 69 Alrine Ltd. 25, 146 Alpha Radio Supply Co., The 25, 148 Amiassador Radio & Teievision 84 Amiaex Appliances (Kent), Ltd. 148 Andec, Ltd. 80 Anders Electronics, Ltd. 68 Antex 84	Gaipins	Quartz Crystal Co., Ltd 172
Amplex Appliances (Kent), Ltd 148 Andec, Ltd. 80	General Electric Co., Ltd.	Radio & Electrical Mart, Ltd 138
Anders Electronics, Ltd. 68	Gilson, R. F., Ltd.	Radio & T.V. Components (Acton) Ltd. 123 Radio Component Specialists
Antiference, Ltd	Goldring Manuacturing (Gt. Britain)	Radio Exchange Co., The 142 Radio Ham Shack 147
Antex 84 Antiference, Ltd. 40 Appo.ntments Vacant 154, 156, 158, 159, 160, Aprolectric Switches, Ltd. 85 Ardertic Approximation 154, 156, 177, 178, 181, 181, 181, 181, 181, 181	Goodmans Industries, Ltd 13, 61	Radio Resistor, Ltd. 68 Radio Servicing Co. 85
Ardente Acoustic Laporatories, Ltd 50	Grayshaw Instruments	Radio Supply Co. 130, 131
Armstrong Wire,ess & Television Co.,	Griffiths Hansen (Recordings), Ltd 80 Grundig (Gt. Britain), Ltd 110	Radio Traders Ltd
Ardente Acoustic Laborator es, Ltd. 50 Ariel Sound, Ltd. 76 Armstrong Wire.ess & Television Co., Ltd. 16 Ashworth, W. 146 Ashworth, W. 146 Ashworth Co., Ltd. The 170 Automatic Coil Winder & Electrical Equipment Co., Ltd. The 170 Automatic Telephone & Electrical Co., Ltd. 7	Hoddon Thomotonmone I td 199	Radio & Electrical Mart, Ltd.         138           Radio & T.V. Components (Acton) & Ltd.         123           Radio Component Specialsts         153           Radio Exchange Co., The         142           Radio Exchange Co.         147           Radio Resistor, Ltd.         68           Radio Servicing Co.         85           Radio Servicing Co.         163           Radio Supply Co.         130, 131           Radio Traders Ltd.         146           R.C.A., Great Britain, Ltd.         2           Reisance Mig. Co. (Southwark), Ltd.         168           Rogers Development Co.         116           Rollet, H., & Co., Ltd.         63           Rolet, H., & Co., Ltd.         174           Rudman Darlington (Electronics), Ltd.         115
Automatic Coil Winder & Electrical Equip-	Hall Electric, Ltd. 20, 21	Rola Celestion, Ltd. 63
Automatic Telephone & Electrical Co.,	Harris, P	Rudman Darlington (Electronics), Ltd 115
Ltd. Autoset (Production), Ltd. 163	Hatfield Radio	Salford Electrical Instruments, Ltd 67
Balun, Ltd. 121	Haddon Transformers, Ltd.   122   Hall Electric, Ltd.   20, 21   Hanney, L. F.   116   Harris, P.   168   Hartiey, H. A., Co., Ltd.   50   Hatfield Radio   150   Hatter & Davis, Ltd.   173   Heniey's, W. T., Telegraph Works Co., Ltd.   174   Henry's (Radio, Ltd.)   145   Higher & Watts, Ltd.   33   Hiyac, Ltd.   78   H.P. Radio Services, Ltd.   162   Hughes, F. A., & Co., Ltd.   64   Hunton, Ltd.   72	Salford Electrical Instruments, Ltd. 67 Samsons Surplus Stores 142, 143 Sangamo Weston, Ltd. 110 Savage Transformers, Ltd. 171 Savage, W. Bryan, Ltd. 77 Serv.ce Radio Spares 162 Shawe Metal Spinning Works 179 Semens & Halsze 35 Sifam Electrical Instruments Co. Ltd. 180
Balun, Ltd.   121     Beamish, V. W.   1722     Belcher (Radio Services), Ltd.   47     Belling & Lee, Ltd.   101     Bel Sound Products, Ltd.   162     Benson, W. A.   163     Berry's (Short Wave), Ltd.   163     Berry's (Short Wave), Ltd.   164     Bear   164     Bear   165     Bear   1	Henry's (Radio, Ltd.)	Savage Transformers, Ltd. 171 Savage, W. Bryan, Ltd. 77
Belling & Lee, Ltd. 101 Bel Sound Products Ltd 162	Hilger & Watts, Ltd. 38 Hivac, Ltd. 78	Service Radio Spares
Benson, W. A. 163  Berry's (Short Waye) Ltd 150	H.P. Radio Services, Ltd. 162 Hughes, F. A., & Co., Ltd. 64	S.emens & Halske
D W Bostnore I td 70	Hunton, Ltd. 72	Sammonds, L. E., Ltd
Bradmatic, Ltd. 92		Smith, H. L., & Co., Ltd
Britain, Chas., (Radio), Ltd. 141	Iliffe & Sons Ltd	Southern Radio Supply, Ltd. 172
Bradmatic, Ltd. 92 Brennell Eng., Ltd. 180 Britain, Chas., (Radio), Ltd. 141 British Communicating Corpn., Ltd. 71 British Distributing Co. 170 British Institute of Engineering Technology.		Specto, Ltd. 119 Specto, Ltd. 119
nology	Jason Motor & Electronic Co	S.emens & Halsze 35 Sifam Electrical Instruments Co., Ltd. 180 S.mmonds, L. E., Ltd. 84 Smith, G. W., (Radio), Ltd. 177 Smith, H. L., & Co., Ltd. 174 Solartron Electronic Group, Ltd. 161 Southern Radio Supply, Ltd. 172 Specialist Switches 170 Specto, Ltd. 119 Spencer-West 178 Stamford, A. L. 179 Standard Telephones & Cables, Ltd. 89, 99, 104 Steatite Insulations, Ltd. 81
British National Radio School 86	Kave Electrical Mfg Co. 140	Steatite Insulations, Ltd
British Sarozal, Ltd. 166	Kaye Electrical Mfg. Co.         140           Kempner S., Ltd.         179           Kenroy, Ltd.         162           Keyswitch Co., The         120           Koelectric, Ltd.         68	Stewart Transformers, Ltd
Brookes Crystais, Ltd. 78	Keyswitch Co., The 120	Sugden, A. R., & Co. (Engineers), Ltd. 72 Superior Radio Supplies 154
Bulgin, A. F., & Co., Ltd. Edit. 459		Stratton & Co. Ltd. 08 Sugden, A. R., & Co. (Engineers), Ltd. 72 Superior Rado Supplies 154 Sutton Coldfield Electrical Engineers 74 Sutton, J. F. 154
British Institute of Engineering Technology noiogy sulated Callender's Cables, Ltd. 57 British National Radio School 86 British Physical Laboratories 80 British Sarozal, Ltd. 64 Brookes Crystals, Ltd. 78 Brown, S. G., Ltd. 78 Bullein, A. F. & Co., Ltd. Edit. 459 Bull. J., & Sons Bullers, Ltd. 62	Labgear (Cambridge), Ltd. 122 Laboratorium Wennebostel 157 Lancaster Hi-Fidelity Acoustical Equipment Co. 90	
C. & G. Kits	Lancaster Hi-Fidelity Acoustical Equip-	Taple Recorders (Electronics), Ltd. 117 Taylor Electrical Co. Ltd. 55 Taylor Tunnicliff (Refractories), Ltd. 55 Technical Suppliers, Ltd. 126 Tectroniz Inc. 32
Candler System Co. 180 Cementation (Muffelite), Ltd. 44	ment Codo 90 Lasky's Radio 127, 128 129 Leak H J, & Co. Ltd. 111 Leevers-Rich Equipment, Ltd. 48 Lewis Radio Co 179	Technical Suppliers, Ltd
Chapman, C. T., (Reproducers), Ltd 175	Leevers-Rich Equipment, Ltd. 48 Lewis Radio Co. 179	Telegraph Condenser Co., Ltd Cover iii
City Sale & Exchange, Ltd. 140	Lewis Radio Co. 179 Light Soldering Developments, Ltd. 180 Lionnet, J., & Co. 175 Lockwood & Co. (Woodworkers), Ltd. 180 Long Playing Record Library 157	Co. Ltd
Collaro, Ltd. 9	Long Playing Record Library 180	Teletron Co., The 180
Cosmocord, Ltd. 100	Long Playing Record Library         157           Lowther Mfg. Co.         86           L. R. Supply Co.         114           Lyons Radio, Ltd.         172	Trianon Electric, Ltd
Cossor Instruments, Ltd. 16	Lyons Radio, Ltd	Textronix Inc. 32 Relegraph Condenser Co., Ltd. Cover lif- relegraph Construction & Maintenance Co. Ltd. 58 Tele-Redio (1943), Ltd. 58 Teletron Co. The 180 Thermionic Productions, Ltd. 34 Trianon Electric, Ltd. 52, 181 Trix Electrical Co. Ltd. Edit, 457 T.R.S. 142
	Magnetic Devices, Ltd.         22           Mall Order Supply Co.         45           Malvyn Eng. Co.         174           Marconi Instruments, Ltd         105           Marconi's Wireless Telegraph Co., Ltd.         105           Martin. J. E.         162           McMurdo Instruments Co.         Ltd.         126           Midnand Instrument Co.         126           Minnesota         Minling and Manufacturing         26           Modern Book Co.         171           Modern Electrics, Ltd.         144           Moss Wire Mills         144           M.R. Supplies Ltd.         92           Multard, Ltd.         3, 24, 79, 98, 107           Multicore Solders Ltd.         Cover 1v           Multitatone Electric Co., Ltd.         60           Murex. Ltd.         46	Universal Book Co
Daily Mirror 48, 49 Daly (Condensers), Ltd. 92	Malvyn Eng. Co. 174 Marconi Instruments, Ltd.	Universal Book Co
Davies, Jack, (Relays), Ltd	Marconi's Wireless Telegraph Co., Ltd. 105	University of Aberdeen 177
De La Rue, Thomas, & Co., Ltd	McMurdo Instruments Co., Ltd. 53 Midiand Instrument Co. 126	Valradio, Ltd 70 Verdik Sales, Ltd. 180
Dependable Radio Supplies	Minnesota Mining and Manufacturing	Valradio, Ltd.         70           Verdik Sales, Ltd.         180           V.E.S. Wholesale Serwices, Ltd.         138           Vitality Bulbs         146           Vertexion Ltd.         100
Dixon, L. & Co	Modern Book Co	Vitality Bulbs 146 Vortexion, Ltd. 109
Daiy         (Condensers), Ltd.         92           Dayles, A., & Co.         176           Davis, Jack, (Relays), Ltd.         120           De La Rue, Thomas, & Co., Ltd.         31           Denco (Clacton), Ltd.         56           Dependable Radio Supplies         156           Dixon, L. & Co.         152           Dixon, L. & Co.         152           Domestic Direct Sales, Ltd.         42           Dubliter Condenser Co. (1925), Ltd.         87           Duke & Co.         152           Dulci, Co., Ltd., The         46           Duode Natural Reproducers         176	Moss Wire Mills	Walmore Electronics, Ltd
Dulci, Co., Ltd., The	Mullard, Ltd 3, 24, 79, 98, 107 Multicore Solders Ltd. Cover by	Watts. Cecil E. 180 Waveforms, Ltd. 38
	Multitone Electric Co., Ltd. 60 Murex. Ltd. 46	Wayne Kerr Laboratories, Ltd., The 15 Webber R. A. Ltd. 138
Even Electric Ltd 54		Westinghouse Brake & Signal Co. Ltd 90
E.I.R., Ltd. 178 E.K.E. 178 Electro-Acquistic Developments 170	Neo Electrical Industries, Ltd. 177 Newnes. George, Ltd. 11, 12 Northern Polytechnic 180, 181	Westwood, L
Electro-Acoustic Industries, Ltd 25 Electro-Methods, Ltd	Northern Radio Services	Westwood, L. 118 Weymouth Radio Mfg. Co., Ltd., The 91 Wharfedale Wireless Works 14, 74 White, S. S., Co., of Gt. Britain, Ltd.
Electrothermal Engineering, Ltd. 117 Electro-Winds, Ltd. 144	Oddle, Bradbury & Cull, Ltd 174	The 60 Whiteley Electrical Co., Ltd., 41
Electronic Instruments (H'ton), Ltd. 76	Oddle, Bradbury & Cull, Ltd. 174 Osmor Radio Products, Ltd. 148 Oxley Developments Co. 179	Wilkinson, L. (Croydon), Ltd. 114 Wilson, Ronald 176
E.M.G. Handmade Gramophones, Ltd 176 E.M.I. Institutes 103 106	Painton & Co., Ltd.	Wolsey Television Ltd. 115
English Electric Valve Co., Ltd 33 Enthoyen Solders, Ltd	Painton & Co., Ltd.     18. 19       Palmer, G. A. Stanley, Ltd.     76. 86       Parmeko, Ltd.     102       Parsonage, W. F. & Co., Ltd.     180       Partridge Transformers, Ltd.     167       P.C.A. Radio     88. 240	Young A W
Eta Tool Co. (Leicester). Ltd 82 E V. Ltd	Parsonage, W. F. & Co. Ltd. 180 Partridge Transformers, Ltd. 167	Young, C. H 136
E I R. Ltd. 17E E K E 177 E Electro-Acoustic Developments 17C Electro-Acoustic Industries, Ltd. 27 Electro-Acoustic Industries, Ltd. 27 Electro-Methods, Ltd. 25 Electro-Methods, Ltd. 25 Electro-Winds, Ltd. 25 Electro-Winds, Ltd. 24 Electronic Instruments (H'ton), Ltd. 27 Electronic Precision Equipment 112, 112 E.M. G. Handmade Gramophones, Ltd. 176 E.M. I. Institutes 103, 106 Emglish Electric Valve Co. Ltd. 35 Enthoven Solders, Ltd. 6 Eta Tool Co. (Leicester), Ltd. 86 E V. Ltd. 155 Excel Sound Services, Ltd. 155	P.C.A. Radio	Z. & I. Aero Services, Ltd 168

# GIVE FOR THOSE WHO GAVE



Thousands of our finest men and women in the Royal Air Forces have given their service, their health, and in many cases, their lives for their Country and in defence of Freedom. Today many of them and their dependants, are in urgent need of the R.A.F. Association's Welfare Service. Please give all you can for the emblem on Wings Day or send a donation direct to Headquarters.





WEAR THIS EMBLEM
ON SATURDAY

# WINGS DAY SATURDAY, SEPTEMBER 15th



ROYAL AIR FORCES ASSOCIATION, 83, Portland Place, W.I

Incorporated by Royal Charter

Registered under the War Charities Act, 1940

PROCEEDS TO BE DEVOTED TO CHARITABLE AND WELFARE PURPOSES

Space donated by

THE TELEGRAPH CONDENSER CO. LTD.

North Acton · London W3 · Tel: ACOrn 0061

# First public demonstration of factory production line using



The bit on the left, used with Savbit Alloy, has made 10,000 joints. The centre bit, used for 1,000 joints and the bit on the right for 7,500 joints, were used with a standard tin/lead alloy.

#### 7 lb. REEL



Savbit Type Alloy is supplied on 7 ib. reels for factory use. Ersin Multicore 5-core Solder is also supplied in 6 other alloys and 9 gauges. Prices on application



Savbit Type I Alloy can also be obtained on 1 lb. reels for use where each operative uses comparatively small quantities of solder. 15/- each (Subject)

#### SIZE 1 CARTON



This popular pack contains Ersin Multicore Solder in any of 4 specifications

Also supplied containing Savbit Type | Alloy (Illustrated). 5/- each (subject)

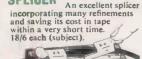
#### HOME CONSTRUCTORS 2/6 PACK



alloy or - for soldering print-- for ed circuits — 40 ft. of 22 s.w.g. 60/40 alloy wound on a reel



## **BID RECORDING TAPE** SPLICER



#### STRIPPER WIRE & CUTTER



This 3-in-1 tool strips insulation. cuts wires cleanly and strips plastic twin flex. It's a really useful tool for amateur and professional electricians 3/6 each (subject)

## Manufacturers of Alba Radio and Television are co-operating with Multicore Solders Limited to give the first ever demonstration of soldering at the Radio Show using Ersin Multicore SAVBIT Type 1 Alloy.

Like many manufacturers of radio, television and electronic equipment, A. J. Balcombe Limited are adopting the new Ersin Multicore SAVBIT Type 1 Alloy for exclusive use in their factory because it prolongs the life of copper solder bits by up to 10 times effecting considerable economies.

## THE DEVELOPMENT OF ERSIN MULTICORE SAVBIT TYPE 1 ALLOY

After extensive research at the Multicore Laboratories it was discovered that the main cause of bit wear was absorption of the copper from the solder bit into the solder alloy. Ersin Multicore Savbit Type 1 Alloy which is supplied containing 5 cores of noncorrosive Type 366 Flux also contains a small percentage of copper.

It was tested under actual production line conditions and found to reduce absorption from the copper bit very considerably, with no effect on the speed of soldering.

Ersin Multicore Savbit Type 1 Alloy costs approx. £1 per cwt. less than standard 60/40 alloy of similar gauge.

MULTICORE SOLDERS LTD., MULTICORE WORKS, HEMEL HEMPSTEAD, HERTS. (BOXMOOR 3636)