RELAYS

ex stock in 7 days

*C.S.A. APPROVED IN CANADA AND GREAT BRITAIN





- ★ 3 pole 7.5 amp
- ★ 5 million ops. min.
- * 12/4 each per 1000 Single pole 9/7 each per 1000
- ★ 2 pole 5 amp
- ★ 5 million ops. min.
- * 14/8 each per 1000

*MM Contactor



- ★ 2 pole 15 amps
- .5 million operations minimum
- ★ 17/8 each per 1000

MHP Plug-in relay



- 4 pole, 1 amp
- 100 million operations
- 13/- each SOLDER TERMS

2 pole 81 - each per 1000

1051



- * Snap action microswitch relay
- ★ 7.5 amp. 1 million operations Also available in plug-in version
- ★ 7/5 each per 1000

*MKP Plug-in relay



- *MK103
- * Single pole 3 amp
- 1 million operations minimum

★ 5/11 each per 1000



MK403P NEW Plug-in relay




- 4 pole 3 amp 5 million
- operations minimum
- 29/- each per 1000 SOLDER TERMS
- 21/9 each per 1000

RELAYS

made to measure
APPROVALS: G.E.G.B. No. 131 & 92 · B.R. POST OFFICE KRL · U.K.A.E.A.

P.O. 3000 RELAY

- Manufactured to full G.P.O. specification, also to Industrial Standards
- Contacts up to 30 amp





P33 PLUG-IN RELAY

- Plug-in version to BPO 3000 relay, made to measure for Industrial Applications
- Contact ratings up to 10A/750V
- Positive-lock retaining clip
- 30 million operations minimum

P.O. 600 RELAY

- Contacts up to 10A
- Sensitivities
- Up to 18 contact springs



COMPONENT BOARD P304

- Compact version of BPO 3000 relay
- down to 30mW





- Plug-in component board unit for low cost, easy chassis fabrication
- 15/- each per 500 FROM STOCK

CONTACTOR K700 RELAY

- High-current/highvoltage 3000-type relay
- Contact up to 30A240V a.c.
- Sensitivities down to 45mW
- PTFE armature bar/lifting rods



KEYSWITCH


RELAYS

KEYSWITCH RELAYS LIMITED

120/132 Cricklewood Lane - London - NW2 - Tel: 01-452 3344 Telex: 262754

WW-001 FOR FURTHER DETAILS

When is an Avo meter not an Avometer?



When it tests nuvistors, compactrons & 13-pin valves

The new Avo VCM163 Valve Characteristic Meter is one of the most versatile valve testers ever developed. With facilities for testing valves with as many as 13 pin connections (and 2 top caps), plus recently introduced types such as nuvistors and compactrons, the VCM163 provides both rapid fault diagnosis and comprehensive static/dynamic characteristics data. Nevertheless, it is even simpler to use than previous models – no backing-off is required. A separate meter displays mutual conductance values continuously during testing, and there is pushbutton

monitoring of screen parameters. The full range of h.t. voltage –12.6V to 400V – can be applied to anode and screen, heater voltage is adjustable in 0.1V steps from 0 to 119.9 and grid voltage may be varied continuously from 0 to 100V (calibrated). Get complete information about the VCM163 from your local dealer or Avo Ltd, Avocet House, Dover, Kent. Telephone Dover 2626. Telex 96283.




Mour

AVΩ MEANS BASIC MEASUREMENTS ALL OVER THE WORLD

8 TRACKS

ON 1/4" TAPE



8/8

4/8

2/8

The ever-increasing application of digital techniques to data acquisition has prompted Marriott Magnetics to investigate track density in $\frac{1}{4}$ inch wide magnetic tape. The possibility of using readily available and comparatively cheap tape and tape transport mechanisms opens up new and attractive avenues of approach to many applications which hitherto have been dismissed on cost grounds. This 8/8 head is a valuable newcomer to our standard range which now includes $\frac{4}{8}$ and $\frac{2}{8}$ in addition to the $\frac{4}{4}$ — $\frac{2}{4}$ and $\frac{1}{4}$ configuration.

Combination Record/Playback/Erase heads to the above configuration are available for some of the above types.

Marriott Magnetics were the very first company in the world to mass-produce miniature heads, and in 1959 Marriotts scooped the world by mass-producing a four-track head. Well over 5 million heads have been sold since then, and it is the company's firm intention to continue leading the world in the design and manufacture of Magnetic Recording Heads.

RESEARCH AND DEVELOPMENT

Marriott Magnetics' research and development activities are directed towards continuously improving the mechanical and electrical characteristics of their heads through the use of many new ideas, engineering approaches and manufacturing techniques. Much research and development effort is applied to the development of heads with unique configurations for many special and unusual instrumentation applications. A highly efficient pre-production group works closely with research and development to provide a fast service of prototypes, small quantity production and special heads.

MANUFACTURING

Marriott Magnetics maintain a complete facility; fully equipped with the machines, tools, optical equipment and electronic test instruments for mass production of precision heads. Machinery, assembly, test and inspection operations are performed by operators experienced in close tolerance and precision assembly work.

Material handling methods are used to permit cost reduction and quick delivery of Standard Heads. Assembly, test and inspection procedures are carried out under most controlled conditions.

ENGINEERING

Marriott Magnetics' engineering staff has extensive experience in application of design, manufacturing and test techniques to head production problems, and taking a new design through the prototype stage to quantity manufacture. The ability to analyse and to provide answers quickly to engineering problems peculiar to precision heads results in a quality product with superior operational characteristics and very uniform production runs.

QUALITY CONTROL

Continuous piece part inspection and evaluation of each Sub-Assembly are the two basic points of Marriott Magnetics' quality control system. Incoming materials and parts are closely inspected to ensure that mechanical and electrical specifications are met. All completed heads are vigorously inspected and performance tested to ensure complete customer satisfaction.

MARRIOTT MAGNETICS LTD.


WATERSIDE WORKS

PONSHARDEN

PENRYN

CORNWALL

Telephone: Penryn 3591-3363 ww-004 FOR FURTHER DETAILS



This looks like a 'B' size Ignitron

but it controls 65% MORE POWER and saves money

The new EEV Mini 'C' Ignitron

It's well-known that 'B' and 'C' Ignitrons are often used for applications which call for something in between. You can either overwork a 'B' or underwork a 'C'. Whatever you do wastes money. To cut out this waste EEV has developed a new Mini 'C' Ignitron which has a standard international 'B' size envelope, but can handle 65% more KVA than the 'B' size. The new tube has a number of advantages. Take-over voltage is low to minimise misfiring at low current conditions, which in turn increases ignitor life. When used in place of a standard 'B' size ignitron, you will find that the Mini 'C' lasts nearly twice as long. The cooling water is in direct contact with the vacuum envelope, and the inlet

has been streamlined for better water flow. This adds up to better cooling, especially at hot spots, and reduced clogging by sediment. Both water connections are of the quick release type. Plastic coating is optional. The Mini 'C' fits standard 'B' size sockets, so that you can use it to uprate existing equipment to provide new intermediate types. Makers of welding equipment will see in the Mini 'C' a means of extending their range, as there is no need for a new socket size calling for radical design changes. Use the Mini 'C' in place of an overworked 'B' size for longer life, or to replace an underworked 'C' size for lower running costs. In both cases it will save you money.

EEV's new Mini 'C' Ignitron is available from stockists throughout the country.

Coventry Factors Ltd, Coronet House, Upper Well Street

Downes & Davies Ltd, G.P.O. Box 555. 72 Chapeltown Street

Edmundson Electronics Ltd, 60-74 Market Parade, Rye Lane, Peckham

Gothic Electrical Supplies Ltd, Gothic House, Henrietta Street

Harper Robertson Electronics Ltd, 97 St George's Road

Smith & Cookson Ltd, 49 57 Bridgewater Street

The Needham Engineering Co. Ltd, P.O. Box 23, Townhead Street

Wireless Electric Ltd, Wirelect House, St Thomas Street

Ighout the Country.

Coventry Tel: Coventry 21051

Manchester 1 Tel: Ardwick 5292

London SE15 Tel: New Cross 9731

BirmIngham 19 Tel: Central 5060

Glasgow C3 Tel: Douglas 2711

Liverpool 1 Tel: Royal 3154-7

Sheffield 1 Tel: Sheffield 27161

Bristol 1 Tel: Bristol 294313



ENGLISH ELECTRIC VALVE COMPANY LIMITED CARHOLME ROAD, LINCOLN. TELEPHONE: 26352

Let cathodeon provide you with a megacycle escort


(... anything from 1-140 motorcycles)

We at Cathodeon are very happy to sit back in our swivel chairs and let your orders for crystals drop into the mailbox day after day. It's a great life and doubtless has everything to do with our reputation for a first-class product and reliable delivery. But we know that, on occasion, you would also welcome some assistance in determining the optimum crystal specification for a new or unfamiliar application. That's where you can call on us again! If you're heading into strange territory, chances are Cathodeon have already mapped out the route and we'll gladly provide a megacycle escort to keep you on the right road.


Got the drift? Better 'phone Cathodeon now!—or write to the megacycle factory, Cathodeon Crystals Ltd., Linton, Cambridgeshire. Telephone: Linton 501. Telex: 81212. Cables: 'Quartz' Cambridge.

cathodeon

QUARTZ CRYSTALS · CRYSTAL FILTERS · CRYSTAL OVENS



WW-006 FOR FURTHER DETAILS



Mercury Vapour Rectifiers

DATA					Max. d.c. output 3-phase full wave			
Туре	Service type	Peak inverse voltage max. (kV)	Peak anode current max. (A)	Mean anode current max. (A)	Voltage (kV)	Current (A)		
869B	.,,,,,	20.0	10.0	2.5	19.0	7.5		
AH200		20.0	10.0	2.5	19.0	7.5		
AH205/ 857B	CV2673	22.0	40.0	10.0	21.0	30.0		
AH211A	CV532	16.0	8.0	2.0	15.2	6.0		
AH221	CV5 CV1435	20.0	5.0	1.25	19.0	3.75		
AH238	CV1629	13.0	5.0	1.25	12.4	3.75		
BD10		1.0	25.0	8.0	-0.95	24.0		
BD12*	Martinery	1.0	2 x 50	2 x 16.5	0.95	49.5		

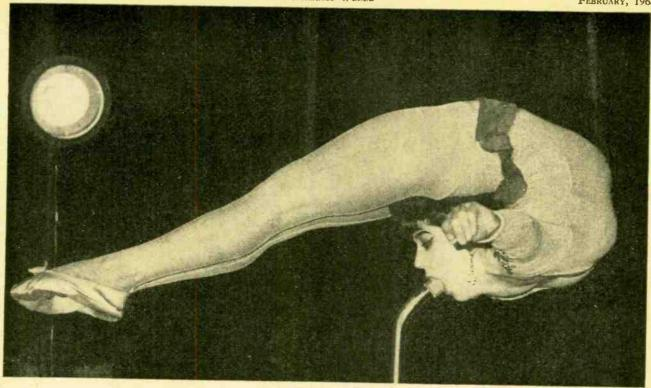
*Full wave rectifier.

This range of Mercury Vapour Rectifiers is available from your local EEV stockist. English Electric Valves production methods ensure the reliability and performance you are looking for and prices are competitive.

production methods streams	
Coventry Factors Ltd. Coronel House, UpperWell Street	Coventry Tel: Coventry 21051
Downes & Davies Ltd, G.P.O. Box 555, 72 Chapeltown Street	Manchester 1 Tel: Ardwick 5292
Edmundson Electronics Ltd, 60-74 Market Parade, Rye Lane, Peckham	London SE15 Tel: New Cross 9731
Gothle Electrical Supplies Ltd, Gothic House, Henrietta Street	Birmingham 19 Tel: Central 5060
Harper Robertson Electronics Ltd, 97 St George's Road	Glasgow C3 Tel; Douglas 27t1
Smith & Cookson Ltd. 49/57 Bridgewater Street	Liverpool 1 Tel: Royal 3154-7
The Needham Engineering Co. Ltd. P.O. Box 23, Townhead Street	Sheffield 1 Tel: Sheffield 27161
Wireless Electric Ltd. Wirelect House, St Thomas Street	Bristot 1 Tel: Bristot 294313
Wireless Electric Ltd. Wilelect House, of Francisco	



ENGLISH ELECTRIC VALVE COMPANY LIMITED CARHOLME ROAD, "LINCOLN, TELEPHONE: 26352 WW-007 FOR FURTHER DETAILS



we are also a very flexible lot at Silenrology and when we get the bit between

transmission, shock, vibration or what-have-you problem. There is usually more than one way to approach the answer and that is where Silentbloc mental flexibility comes inour design team will bend over backwards to make sure it's the best possible, not only functionally but cost-wise too. The spotlight is on Silentbloc mountings, couplings, bearings, ball joints, link assemblies and every kind of vibration-damping device,


SILENTBLOC LIMITED . MANOR ROYAL . CRAWLEY . SUSSEX Telephone: Crawley 27733 Telegrams: Silentbloc Crawley Telex: 87177

Andre Rubber Co. Ltd. is another Silentbloc Company. Silentbloc products are also manufactured by Silentbloc (Australia) Pty. Ltd. Melbourne.

Broadway S/701

WW-008 FOR FURTHER DETAILS





DATA	Service	Operating voltage approx.	Striking vo	oltage (V)	Tube current range	Regulation max.	Base	
Туре	type	(V)	0	•	(mA)	(V)		
OA2	CV1832	150	185	225	5-30	6.0	B7G	
OA2WA‡	CV4020	150	165	225	5-30	5.0	B7G	
OB2	CV1833	108	133	210	5-30	3.5	B7G	
OB2WA‡	CV4028	108	133	210	5-30	3.0	B7G	
OC2	CV8766	75	115	145	5-30	4.5	B7G	
QS75/20	CV284†	75	110	160	2-20	6.0	B7G	
QS75/60	CV434	75	117		5-60	5.0	B8G	
QS92/10	CV188††	92	140	_	1-10	5.0	Br.4-pin	
QS95/10	CV286	95	110	_	2-10	5.0	B7G	
QS108/45	CV422	108	120	_	5-45	5.0	B8G	
QS150/15	CV287	150	170	_	2-15	5.0	B7G	
QS150/45	CV395	150	170	_	5-45	5.0	B8G	
QS1202‡	CV4052	108	133	210	2-15	3.0	B7G/F	
QS1203‡	CV4053	150	180	225	2-15	4.5	B7G/F	
QS1215	CV5173	90	115	115	1-40	8.0	B7G	

‡ A rugged and reliable type O in normal lighting In total darkness † Also CV1070 (operating voltage 100V) † Also CV5083 (operating voltage 70V)

This range of cold cathode Voltage Stabilisers is available from your local EEV stockist. English Electric Valves production methods ensure the reliability and performance you are looking for and prices are competitive.

Oventry Factors Ltd, Coronet House, Upper Well Street	Coventry Tel: Coventry 21051
Downes & Davies Ltd, G.P.O, Box 555, 72 Chapeltown Street	Manchester 1 Tel: Ardwick 5292
dmundson Electronics Ltd, 60-74 Market Parade, Rye Lane, Peckham	London SE15 Tel: New Cross 9731
Sothic Electrical Supplies Ltd. Gothic House, Henrietja Street	Birmingham 19 Tel: Central 5060
tarper Robertson Electronics Ltd, 97 St George's Road	Glasgow C3 Ter. Douglas 2711
Smith & Cookson Ltd, 49/57 Bridgewater Street	Liverpool 1 Tel: Royal 3154-7
he Needham Engineering Co. Ltd. P.O. Box 23, Townhead Street	Sheffield 1 Tel: Sheffield 27161
Wireless Electric Ltd, Wirelect House, St Thomas Street	Bristol 3 Tel: Bristol 294313



ENGLISH ELECTRIC VALVE COMPANY LIMITED CARHOLME ROAD, LINCOLN, TELEPHONE: 26352

See all these models, and many more... in the latest HEATHKIT Catalogue

12+2W TRANSISTOR STEREO AMPLIFIER Model TSA-12

Luxury performance at lowest possible

Attractive low-silhouette styling in compact sizes 31° × h151° w × 10° deep.

●17 transistors, 6 diode circuit ●±1 dB., 16 to 50,000 c/s at 12 watts per channel into 8 ohms ●Output suitable for 8 or 15 ohm loudspeakers ●3 stereo inputs for Grams, Radio and Aux. ●Modern low silhouette styling ●Attractive aluminium, golden anodised front panel ● Handsome assembled and finished walnut veneered cabinet available ●Matches Heathkit models TFM-1 and AFM-2 transistor tuners.

Kit £30.10.0 (less cabinet) Beautiful Walnut cabinet £2.5.0. extra

Ready-to-use £42.10.0

LOW-COST TRANSISTOR STEREO AMPLIFIER, TS-23



Incorporates all the essential features (or good quality sound reproduction from record, radio and other sources • 16 transistor, 4 diode circuit • Good frequency response • 3 watts r.m.s. (15 ohms) each channel • 6 position selector switch easily handles your record, radio or tapinguts—stereo or mono • Separate controls provide bass boost, treble cut, amplifier balance and 3½in. high x 13in. wide x 8in. deep • Beautiful walnut veneered cabinet (optional extractive Perspex front panel.

KIT £17.15.0 (less cabinet) Walnut veneered cabinet £2/5/- extra.

KIT £18.19.0 (with cabinet)

TRANSISTOR AM-FM STEREO TUNER, AFM-2



18 Transistor, 7 diode circuit • AM-LW/MW, FM Stereo and FM Mono tuning • Automatic stereo indicator light • Stereo phase control for maximum separation, minimum distortion • Automatic frequency control for positive "lock-in" tuning • Automatic frequency control for even, steady volume • Preassembled and aligned "front end" FM unit • Separate AM and FM printed circuit boards • Selffully finished walnut veneered cabinet, available as optional extra. Comprising: AFM-2T RF Tuning Heart kit £7/17/6 incl. P.T., AFM-2A IF Amplifier and power supply kit £24/9/6.

TOTAL PRICE KIT £32.7.0 incl. P.T.

Optional extra: Walnut veneered cabinet £2/5/- extra

TRANSISTOR FM STEREO TUNER, TFM-IS

(Mono version TFM-IM available)



phase control to maximise stereo separation, minimise distortion of 4-stage IF section ensures high sensitivity and selectivity of Filtered outputs for direct "beat-free" stereo recording of Automátic stereo indicator light of Prealigned, preassembled "front-end" tuner and one circuit board for fast, simple assembly. Cabinet £2/5/- extra. Comprising: TFM-TIR T Juning Heart Kit, £5/16/-incl. P.T., TFMA-IM (Mono) IF Amplifier, Power supply £15/3/-. Kit or TFMA-IS (Stereo) IF Amplifier, Power supply £19/2/- Kit.

TOTAL PRICE KIT (Stereo) £20.19.0 incl. P.T. TOTAL PRICE KIT (Mono) £24.18.0 incl. P.T.

Optional extra: Walnut veneered cabinet £2/5/- extra.

All models must perform to published specification when assembled in accordance with the instruction manual. ALL MODELS COVERED BY MONEY BACK GUARANTEE.

BERKELEY SLIM-LINE SPEAKER SYSTEM

· Specially designed to obtain optimum performance from the slim elegant cabinet

Beautiful walnut veneered, fully finished cabinet

Makes attractive addition to any room Stood on end uses only 17in. 77in. of floor space • Two specially designed loudspeakers give adequate power handling for most applications • 12in. low resonance unit and 4in. Mid/High frequency unit, covers 30-17,000 c/s. • Build it in an evening • Professional attractive styling • Use one for mono and a pair for stereo . Outstanding performance at a low price . Shelf or floor standing • Use vertical or horizontal • Designe to harmonize with modern or traditional decor.

KIT £19.10.0 Ready-to-Use £24.0.0

LOW-COST SPEAKER SYSTEM SSU-I (not illustrated)

·Build it yourself in an evening •All wooden parts accurately pre-cut, drilled Build it yourself in an evening ●All wooden parts accurately pre-cut, drilled and sanded ●Wide frequency response ●Two specially designed loudspeakers ●Hi-Fi on a budget ●Glue, sandpaper, etc. are included in kit ●Use one for mono, two for stereo ●Finish it to match your own furnishing ●16 page instruction manual ●7in. or 15in. legs optional extra, 14/6 ● Use vertical or horizontal.

KIT £11.17.6 (less legs)

LOW-COST SHORTWAVE RECEIVER, GR-64E

• 4 bands—3 short wave bands cover 1 Mc/s
to 30 Mc/s, plus 550 kc/s to 1,620 kc/s AM
broadcast band • Built-In 5in. permanent
magnet speaker for a big, bold sound • Illuminated 7in. slide-rule dial with extra logging
scale • Easy to read lighted bandspread tuning
dial for precise station selection • Relative
signal strength indicator aids pin-point station
tuning • 4-valve superhet circuit plus two
silicon diode rectifiers • Variable BFO control for code and SSB transmissions
• Built-in external antenna connections • Built-in AM rod antenna • Fast,
simple circuit board construction assures stability • Handsome "low-boy" styling
—charcoal grey cabinet, black front panel, and green and white band markings
• Headphone jack for private listening. Power requirements: 115, 230 v. 50-60 c/s
A.C. 30 watts. Dimensions: 13½in. wide x 6in. high x 9in. deep. • 4 bands-3 short wave bands cover | Mc/s



KIT £22.8.0 Ready-to-Use £27.8.0

GENERAL COVERAGE RECEIVER, GG-IU (not illustrated)

Powerful 10 transistor, 5 diode circuit ●Tunes 580 to 1,550 kc/s and 1.69 to 30 Mc/s in five bands ●Bandspread on all bands ●Fixed-aligned ceramic IF transfilters for best selectivity ●Pre-assembled and aligned "front-end" for fast, easy assembly ●Built-in 6in. X 4in. speaker ■Tuning meter for pin-point tuning ●Completely self-contained for portability.

KIT £37.17.6. Ready-to-Use £45.17.6



Send for the Latest FREE CATALOGUE

Now with more Kits more colour. Now with more Kits more colour. Fully describes these models along with over 150 models for Stereo/Hi-Fi, test and laboratory instruments, amateur radio gear, intercomparation educational kits. Includes helpful Information on Hi-Fi in your home and planning your Hi-Fi system. Mail coupon or write Daystrom Ltd., Dept. WWI Gloucester.

VISIT THE HEATHKIT CENTRES 233 TOTTENHAM COURT ROAD, LONDON, W.1 Open Mon.-Fri. 9 a.m.-5.30 p.m. Sat. 9 a.m.-J p.m. AND

17-18 ST. MARTINS HOUSE, BULL RÍNG, BIRMINGHAM Open Tues.-Sat. 9 a.m.-6 p.m. inclusive.

HEATHKIT

Please Address enquiries to: DAYSTROM LTD., Dept. WW.2, Gloucester.

☐ Enclosed is £.....post paid U.K. only

Please send model(s)....

Please send me FREE Heathkit Cqtalogue

NAME

Prices and specifications subject to change without notice.

VW-010 FOR FURTHER DETAILS

IT World-Leader

INSTRUMENTS · HI-FI · RADIO · Electronic kits

The construction manual provided with the kit ensures successful assembly

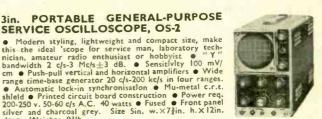


SIN. WIDE BAND GENERAL-PURPOSE OSCILLOSCOPE, 10-12U


o" Y" sensitivity 10 mV. r.m.s. per cm. at 1 kc/s. • Bandwidth 3 c/s-4.5 Mc/s. • Frequency compensated input attenuator X1, X10, X100. T/B, 10 c/s-500 kc/s. in 5 steps.
• Two extra switch selected pre-set sweep frequencies in T/B range. • T/B output approx. 10 v. peak to peak. • Built-in IV callbrator • Facility for " Z" axis modulation • Electronically stabilised power supply • Power req. 200-250 v. A.C., 40-60 c/s., 80 watts • Fused • Front panel, silver and charcoal grey • Cabinet, charcoal grey, size 8⅓ x 14×17in. deep. Net weight 23lb. 56-page construction and operation manual. deep. manual.

Kit £35.17.6. Ready-to-use £45.15.0

Attenuator and demodulator probes available as optional extras.



shleld ⊕ Printed circuit board construction ⊕ Power req. 200-250 v. 50-60 c/s A.C. 40 watts ⊕ Fused ⊕ Front panel silver and charcoal grey. Size 5in. w.×7\(\frac{3}{2}\)in. h.×12in. deep. Weight: 9\(\frac{3}{2}\)ib. Kit £23.18.0. Ready-to-use £31.18.0



6in. VALVE VOLTMETER, IM-13U

offin. VALVE VOLTMETER, 1M-13U

• Modern styling • Extra features • The ideal VVM for the Electronic Engineer • 6in. Ernest Turner 200μA, meter with multi-coloured scales • Unique glmbal bracket allows bench, shelf or wall mounting • Measures A.C. (r.m.s.), D.C. volts 0-1.5, 5, 15, 50, 150, 500, 1,500 • Resistance range 0.1 to 1,000 MΩ with int. battery • Vernier action zero and ohms adjustment • Roller-tinned operation manual • Size 5×121 × 4½in. Compfete with test prod and leads.

Kit 18-18.0 Readwite use 624-18.0

Kit £18.18.0. Ready-to-use £26.18.0

onandaranganananan atampaksa munsa munsa munanga maga maga tarsa dampsa kanas tan munatangang panagamataan kana

4 in. Valve Voltmeter-V-7A (not illustrated). Kit £13.18.6. Ready-to-use £19.18.6

GENERAL-PURPOSE SERVICE RF SIGNAL GENERATOR, RF-IU

3in. PORTABLE GENERAL-PURPOSE

Modern styling, lightweight and compact size, make

SERVICE OSCILLOSCOPE, OS-2

● Ideal for the alignment and trouble shooting of RF, IF and audio circuits ● Large easy-to-read dial ● Pre-aligned coil and bandswitch assembly RF output of at least millivolts ● 100 kc/s-100 Mc/s. fundamentals up to 200 Mc/s harmonics ● 400 cycle audio signal with 4 v. output ● Dimensions 9½in. wide × 6½In. high × 5In. deep.



Kit £13.18.0. Ready-to-use £20.8.0 AUDIO SIGNAL GENERATOR, AG-9U (not illustrated) Kit £23.15.0. Ready-to-use £31.15.0

See these and other Heathkit models in the FREE catalogue

NEW! PORTABLE STEREO TAPE RECORDER, STR-I

1 track stereo or mono record and play-back at 7½, 3½ and 1½ T.p.s. ■ 18 transistor circuit ■ Record level indicator ■ Digital counter with zero reset ■ Stereo mic aux. inputs. ■ Speaker/headphone outputs. ■ Built-in audio amplifier gives 4 watts rms output per channel. ■ Two high efficiency 8ln. x 5in. speakers.

Versatile Recording facilities. So-easy-to-build. Outstanding performance for price.

Kit £45.18.0. Ready-to-use £59.15.0

NEW! PORTABLE STEREO RECORD PLAYER, SRP-I

· Compact, economical stereo and mono lume, Balance overall 27in. Dimensions: wide x 14in. high x7in. deep.



Kit £27.15.0. Ready-to-use price on request.

THE CAR RADIO TO COMPLETE YOUR MOTORING PLEASURE CR-I



Complete your motoring pleasure with this small, compact, high output unit. Superb long and medium wave entertainment whenever you drive. For 12v. positive or 12v. negative car earth systems.

● 8 latest semi-conductors (6 translstors, 2 diode circuit) ● Powerful output (4 watts) will drive two speakers. ● Styled to harmonise with most car colour schemes ● Supplied in two units, pre-assembled and aligned RF unit kit. £1.13.6 inc. P.T. IF/AF amplifier kit £11.3.6.

Total price kit (excl. LS)....£12.17.0 inc. P.T. L/speakers and accessories available as extras.

"OXFORD" LUXURY TRANSISTOR PORTABLE, UXR-2

This superb transistor radio is the ideal domestic or personal portable Medium and Long Wave receiver • Solid leather case and handle • Easy-to read tuning scale • Extra large loudspeaker. Push button L, MW and tone • 10 semi-conductors (7 transistors plus 3 diodes) • Sockets for personal earphones, tape recorder, car aerial • Internal 9-volt battery (not supplied) lasts for months • Latest printed circuit techniques • Comprehensive, easy-to-follow, fully illustrated Instruction Manual.



Kit £14.18.0 inc. P.T. Ready-to-use price on request

Prices quoted are Mail Order, and include free delivery in U.K.
Retail prices slightly higher.

--- DAYSTROM

DEPT. WW.2, GLOUCESTER, ENGLAND

Member of the Schlumberger Group including the Heath Company

MANUFACTURERS OF THE WORLD-FAMOUS EASY-TO-BUILD ELECTRONIC KITS

WW-011 FOR FURTHER DETAILS

measure µV's from 1Hz to 450MHz **VOLTMETERS**


TRANSISTOR A.C. MICROVOLTMETERS

Response from IHz to 3MHz with amplifier output available. Two versions differ only in meter size and bandwidth switch on type TM3B.

TYPE TM3A

Complete with bat-tery and input lead,

OPTIONAL EXTRAS Leather case £4/10/-.
A.C Power Unit £7/10/-.





TYPE TM3B

Complete with battery and input lead

OPTIONAL EXTRAS Leather Case £5. A.C. Power Unit £7/10/-.

VOLTMETER RANGES

15μV, 50μV, 150μV . . . 500V f.s.d. Accuracy 1% ±1% f.s.d. ±1μV at IkHz,

dB RANGES

- 100dB to + 50dB in 10dB steps. Scale - 20dB to + 6dB. 0dB - 1mW into 600\$2.

FREQUENCY RESPONSE

Above 500µV: 4.3dB from 1Hz to 3MHz. 0. 3dB from 4Hz to 1MHz
0. 500µV: 3dB from 2Hz to 2MHz,
0. 500µV: 3dB from 2Hz to 2MHz,
0. 500µV: 3dB from 1Hz to 1MHz,
0. 50µV: 3dB from 7Hz to 500kHz,
0. 15µV: 3dB from 20Hz to 200kHz,

AMPLIFIER OUTPUT

150mV at f.s.d. on all ranges. Will drive a load of 200kQ and 50pF without loss.

POWER SUPPLY

One type PP9 battery, life 1000 hours; or, A.C. mains when Power Unit fitted.

***** BROADBAND VOLTMETERS

As A.C. Microvoltmeters plus H.F. probe to extend response to 450MHz. Two versions differ only in meter size and L.F. bandwidth switch on type TM6B.



Complete with battery and input lead

OPTIONAL EXTRAS Leather Case £4/10/-.
A.C. Power Unit
£7/10/-.





TYPE TM6B

Complete with bat-tery and input lead.

OPTIONAL EXTRAS Leather Case £5.
A.C. Power Unit
£7/10/-.

H.F. VOLTAGE RANGES

ImV, 3mV, 10mV . . . 3V f.s.d. Square law scales. Accuracy ±4% of reading ±1% of f.s.d. at 30MHz.

H.F. dB RANGES

-50dB, -40dB, -30dB . . . +20dB. cate -10dB to +3dB. 0dB = ImW Scale -1

H.F. RESPONSE

±0.7dB from IMHz to 50MHz. ±3dB from 300kHz to 400MHz. ±6dB from 400MHz to 450MHz.

L.F. RANGES

As TM3A and TM3B except for the omission or 15µV and 150µV.

POWER SUPPLY

One type PP9 battery, life 1000 hours on L.F. ranges and 400 hours on H.F. ranges; or, A.C. mains when Levell Power Unit is fitted

PORTABLE INSTRUMENTS

WW-012 FOR FURTHER DETAILS

LEVELL ELECTRONICS LTD., Park Road, High Barnet, Herts. Tel.: 01-449 5028

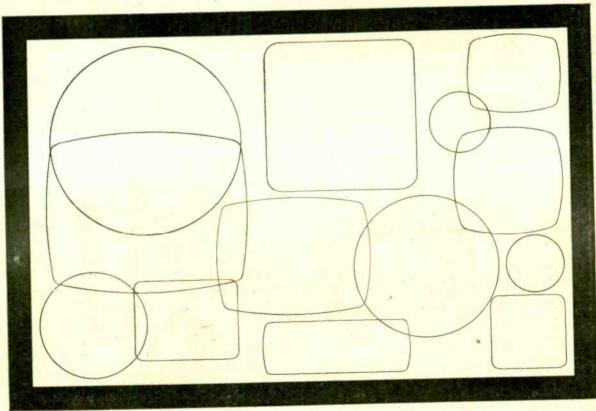
Fully detailed leaflets are available on our

complete range of portable instruments.

FEBRUARY, 1968 WIRELESS WORLD

Instead of illustrating a lot of meters you may not need let's just say Anders carry the largest stocks in the U.K.

And you can say that again! We have just compiled a catalogue* and even we are surprised at the variety of standard and non-standard meters we offer for off-the-shelf delivery. Among them there is almost certain to be that meter you need in a hurry. It would be interesting (for both of us) to find out. It won't take a moment when you've got through to Euston 1639. (By the way, for 'meter' read 'meters', ... whenever the occasion demands).





New TELEFRONT Series with clear plasfic bezels

*We'll gladly send one to any manufacturer or bona-fide engineer.

Manufacture and distribution of electrical measuring instruments and electronic equipment. The largest stocks in the U.K. for off-the-shelf delivery. Prompt supply of non-standard instruments and ancillaries.

Sole U.K. distribution of FRAHM vibrating reed frequency meters and tachometers.

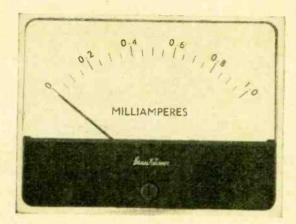
ANDERS METER SERVICE

Anders Electronics Ltd · 48/56 Bayham Place · Bayham Street · London NW1 · Telephone 01-387 9092

Ministry of Aviation Approved

WW-013 FOR FURTHER DETAILS

ONE ...



... OR ONE THOUSAND-

To Your Specification and Delivery

Whether your need is for a single instrument or a thousand (or even more) the Ernest Turner organisation is geared to give the same renowned service. From a very wide choice of movements and case styles we can provide precisely the Instrument for your application, including the manufacture of special dials and provision of built-in or external units to permit indication of any electrical quantity.

We invite your specific enquiry for any number of instruments from one upward, and we should be pleased to send you a copy of our general catalogue 86/25 on request.

ERNEST TURNER ELECTRICAL INSTRUMENTS LTD.

CHILTERN WORKS, HIGH WYCOMBE

BUCKS

Tel: 30931-4

WW-014 FOR FURTHER DETAILS

ALUABLE NEW HANDBOOK

Have you had your copy of "Engineering Opportunities"?

The new edition of "ENGINEERING OPPOR-TUNITIES" is now available—without chargeto all who are anxious for a worthwhile post in Engineering. Frank, informative and completely up to date, the new "ENGINEERING OPPORTUNITIES" should be in the hands of every person engaged in any branch of the Engineering industry, irrespective of age, experience or training.

On 'SATISFACTION OR REFUND OF FEE' terms

This remarkable book gives details of examinations and courses in every branch of Engineering, Building, etc., outlines the openings available and describes our Special Appointments Department.

WHICH OF THESE IS YOUR PET SUBJECT?

ELECTRONIC ENG.

Advanced Electronic Eng. —
Gen. Electronic Eng. — Applied
Electronics — Practical Electronics — Radar Tech. —
Frequency Modulation — Transistors.

ELECTRICAL ENG.

Advanced Electrical Eng. —
Gen. Electrical Eng. —
Installations — Draughtsmanship — Illuminating Eng. —
Refrigeration — Elem. Electrical Science — Electrical
Supply — Mining Electrical
Fine

CIVIL ENG.

Advanced Givil Eng. — Gen.
Civil Eng. — Municipal Eng. —
Structural Eng. — Sanitary
Eng. — Road Eng. — Hydraulies — Mining — Water
Supply — Petrol Tech.

RADIO ENG.

Advanced Radio — Gen.
Radio — Radio & TV Servicing — TV Eng. — Telecommunications — Sound Recording — Automation — Radio Amateurs' Exam.

MECHANICAL ENG.

MECHANICAL ENG.
Advanced Mechanical Eng.—
Gen. Mechanical Eng.—
Maintenance Eng. — Diesel
Eng. — Press Tool Design.—
Sheet Metal Work—Welding.—
Eng. Pattern Making.—
Inspection — Draughtsmaniship.—
Metallurgy.— Production

AUTOMOBILE ENG. Advanced Automobile Eng. —
Gen. Automobile Eng. —
Automobile Maintenance —
Repair — Automobile Diesel
Maintenance — Automobile
Electrical Equipment — Garage Management.

WE HAVE A WIDE RANGE OF COURSES IN OTHER SUBJECTS IN-CLUDING CHEMICAL ENG., AERO ENG., MANAGEMENT, INSTRU-MENT TECHNOLOGY, WORKS STUDY, MATHEMATICS, ETC.

Which qualification would increase your earning power?
A.M.I.E.R.E., A.M.I.Mech.E., A.M.S.E., A.M.I.C.E., B.Sc.,
A.M.I.P.E., A.M.I.M.I., A.R.I.B.A., A.I.O.B., A.M.I.Chem.E., A.R.I.C.S.,
M.R.S.H., A.M.I.E.D., A.M.I.Mun.E., C.ENG., CITY & GUILDS,
GEN. CERT. OF EDUCATION, ETC.

BRITISH INSTITUTE OF ENGINEERING TECHNOLOGY

446A ALDERMASTON COURT, ALDERMASTON, BERKSHIRE

THIS BOOK TELLS YOU

- HOW to get a better paid, more interest-
- ing job.

 HOW to qualify for rapid promotion.

 HOW to put some letters after your name and become a key man . . . quickly and

- and become a key mun
 easily.

 HOW to benefit from our free Advisory
 and Appointments Depts.
 HOW you can take advantage of the
 chances you are now missing.
 HOW, irrespective of your age, education
 ar experience, YOU can succeed in any
 branch of Engineering.
 132 PAGES OF EXPERT
 CAREER-GUIDANCE

PRACTICAL EQUIPMENT

Basic Practical and Theoretic Courses for beginners in Radio, T.V., Electronics, etc. A.M.I.E.R.E. City & Guilds Radio Amateurs' Exam., R.T.E.B. Certificate, P.M.G.Certificate, P.M.G.Certificate, P.M.G.Certificate, P.M.G. Practical Radio, Radio & Television Servicing, Practical Electronics, Electronics Engineering,

INCLUDING TOOLS

The specialist Elec-tronics Division of B.I.E.T. NOW offers you a NOW offers you a real laboratory train-ing at home with practical equipment practical equipment.
Ask for details.

You are bound to benefit from reading OPPORTUNI-"ENGINEERING TIES," Send for your copy now-FREE and without obligation.



3d. stamp if posted in an unsealed envelope.

TO B.I.E.T. 446A ALDERMASTON COURT, ALDERMASTON, BERKSHIRE.

Please	send	me	a i	FREE	cop	y of	"E	NG	INE	ERINC	3
OPPO	RTUN	VIII	ES.	1	am 1	nteres	ted	1n (:	state	subject	3
exam	or care	er).									

NAME..... ADDRESS

WRITE IF YOU PREFER NOT TO CUT THIS PAGE

IN THE ITS KIND LEADING INSTITUTE OF THE

WW-015 FOR FURTHER DETAILS

do you need a stable and accurate A.C. voltage source...?



Since its introduction the Bradley 125B A.C. Calibrator has established itself as a versatile A.C. voltage source, not only for the calibration of instruments and the testing of meters, but also as a stable source for driving high resolution digital measuring systems and calibration potentiometers. Further it is a well-tried instrument, which does not have a rival anywhere in the world, at the price . . . £395.

A.C. Output

The A.C. voltage (R.M.S. or average) is controlled by four stud switches giving a clear in-line digital read-out. The range is from 0 to 511 volts in 100 mV steps. The accuracy is 0.2% of setting, whilst the regulation is better than 0.15% and the distortion is less than 0.15%. The output is continuously referred to a Weston Standard Cell.

Output Frequency

Plug in oscillator units cover the range 40-2400 Hz. The instrument is normally supplied with 1 plug-in unit giving output frequencies of 50, 60, 400 and 1000 Hz. An alternative unit giving 50, 400, 1000 and 2400 Hz can be supplied if required.

Percentage Deviation Indicator

A feature of the instrument is that the selected output voltage can be continuously varied over the ranges $\pm 5\%$ and $\pm 0.5\%$, with meter indication.

Ratio Transformer

A x 10 and x 100 Ratio Transformer is available as an extra. This will extend the output down to 1 mV in 10 mV and 1 mV steps.

The full specification is given in our booklet 'Calibration Equipment'. This also describes our D.C. voltage and current sources. May we send you a copy?

Or better still, try the instrument yourself.

We will be pleased for our Area Sales Engineer to call. Write, or phone 01-450 7811

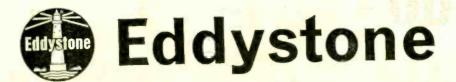
BRADLEY

INSTRUMENTS

G. & E. BRADLEY LTD

ELECTRAL HOUSE, NEASDEN LANE, LONDON, N.W.10


WW-016 FOR FURTHER DETAILS



Professional communications receivers

940 single conversion superheterodyne receiver

for c.w, a.m and s.s.b modes in the range 480 kHz to 30 MHz. The sensitive thirteenvalve circuit uses a low-noise, high-gain cascode r.f amplifier followed by a second r.f stage, two i.f amplifiers, phased crystal filter, separate detectors for a.m. c.w/s.s.b, silicon diode noise limiter and push-pull audio output. Sensitivity substantially constant at 3 uV for a 15 dB signal-to-noise ratio, 30% modulation and 50 mW output. The efficient a.g.c circuit ensures a change of less than 9 dB in audio output with a carrier level increase of 100 dB above 5 uV. Audio response level within 3 dB over the range 100 Hz to 8000 Hz. Connections for 2.5-ohm speaker and 600-ohm line, balanced or unbalanced. Power supply 110/125V and 200/240V a.c 40-60 Hz.





770R Mark II

for reception of c.w, a.m narrow and broadband f.m signals in the range 19 MHz to 165 MHz in six bands. Selectivity automatically adjusted to suit signal mode. Twenty valves and two germanium diodes are used in a highly sensifive circuit with push-pull audlo output and provision for a 2.5-ohm speaker, 600-ohm balanced line or high resistance telephones. Power requirement 100/125V and 200/250V a.c 40—60 Hz.



770U Mark II receiver

for coverage of a.m and f.m signals in the range 150 MHz to 500 MHz in six bands. High sensitivity with circuitry using nineteen valves, four diodes and one transistor. The r.f section incorporates a specially designed tuner, a fully tuned grounded-grid amplifier followed by a diode mixer. Low-impedance outputs available at the first i.f of 50 MHz and also at the second i.f at 5.2 MHz. Power requirement 100/125V and 200/250V a.c 40—60 Hz.



830/7 wide-range receiver


fully tunable from 300 kHz to 30 MHz in nine ranges and accepting c.w, a.m and s.s.b signals. Overall bandwidth continuously variable within the limits of 1.3 kHz and 6 kHz and narrowed to 50 Hz with 100 kHz crystal filter. Instant changeover to crystal control with rapid selection of up to eight spot frequencies. Sensitivity better than 3 uV for a 15 dB signal-to-noise ratio. Power requirement 100/125V and 200/250V a.c 40—60 Hz.

Write for list of UK and overseas agents to Eddystone Radio Limited, Alvechurch Road, Birmingham 31 Telephone: Priory 2231 Telex: 33708

A MARCONI COMPANY

LTD ED/37

IF THIS
IS NOT THE
ONE YOU
WANT WE STILL
HAVE A FEW
MILLION OTHERS



VALVES FOR:

Radio and Television Manufacturers.

Radio and Television Service Departments.

Radio Relay Companies

Audio Equipment.

Electronic Equipment.

Instrumentation.

Computers.

Marine Radar.

Communication Equipment.

Research and Development.

Government Departments.

Aircraft Military and Civil.

Ministry of Aviation Approved Inspection. Air Registration Board Approved Inspection.

For quality, reliability and world-wide availability, rely on Hall Electric's speed, intelligence and reputation.

PHALTRON RADIO VALVES & TUBES

Hall Electric Ltd., Haltron House, Anglers Lane, London, N.W.5.

Telephone: 01-485 8531 (10 lines). Telex: 2-2573. Cables: Hallectric, London, N.W.5.

WW-018 FOR FURTHER DETAILS

TIMERS

MICRO SWITCHES

PROCESS TIMERS

611-T Delay Relay



approx. 40/- each.

secs. Delay.

15 amp. c/o
micro-switch
fitted

± 2, 5, 15 & 25

OF A.C. & D.C.

S5G

40/- each, dependent on quantity. AT-10
PNEUMATIC TIMER - delay relay



★ Fully adjustable up to 200 seconds. Fitted with 15 amp. S.P.D.T. switch.

★ One model provides delay after energise or delay after de-energise.

approx. £6.0.0 dependent on quantity.

STP Sub-Mini Process Timer

SYNCHRONOUS MOTOR & CLUTCH






* INSTANTANEOUS
AND TIMED OUT 2
AMP CONTACTS

* RANGES: 10 SECS. TO 36 MINS.

approx. £5.0.0 each.

SYS MINI-TIMER



SYNCHRONOUS MOTOR & CLUICH

- * 10 MILLION OPERATIONS
- Instantaneous & Timed out
 3 AMP contacts.
- ★ Repeat Accuracy ±½%. 10 secs. to 28 Hrs. May also be used as impulse start and automatic reset.

£9.15.0 dependent on quantity. approx.

MAINS OPERATED

YL 2 GPA PROXIMITY SWITCH



*FOR BATCHING, CONVEYORS,
MACHINE TOOL CONTROL, PACKAGING, SORTING, etc.
*SEMSES FERROUS OBJECTS
*NEEDS NO MECHANICAL FORCE
OR PRESSURE TO OPERATE
SOLID STATE SENSING HEAD INCLUDES
CONSTANT VOLTAGE CIRCUIT

approx. £11.0.0 dependent on quantity.

OTHER INDUCTIVE AND CAPACITY TYPES AVAILABLE

U.L. APPROVED (Appr. No. 32667) ALWAYS AVAILABLE FROM STOCK U.S. MIL. SPEC.



* I MILLION OPS.
5 amp. c/o Sub-miniature Micro-switch.

2/5 each per 1,000

VAQ

★ 10 amp. c/o PUSH BUTTON Panel mounting. Buttons in six colours.

4/2 each per 250.

HEAVY DUTY PUSH-BUTTON SWITCHES

7 different panel mounting actuators including; knob, key, and lever, as well as push on/push off. Up to 4 switch blocks can be fitted. Dust and splash proof, D/P slow make and break, 5 amp rating. Full lit-





* 15/10 AMPS. c/o * 100,000 ops. 1/8 each

per 1,000 Single Throw 1/4 each

LIMIT SWITCH WL 10 FNJ

- ★ 10 AMP 2 CIRCUIT ★ 5 INCH FLEXIBLE ACTUATOR AS ILLUSTRATED
- AS LOW AS 47/7 EACH.

 FIVE OTHER STANDARD TYPES

AVAII ABLE

V-10-1B

★ I MILLION
OPERATIONS.
★ 10 amp. c/o.

erature on request.

COMPARE OUR SPEC. & OUR PRICES WITH OTHER SIMILAR TYPES.

Screw Terms. 2/2 each per 1,000 V-10-1A Solder Tags 1/11 each per 1,000 CCR-5



New! Approx. 4 - each per 1000.
Light force wire operated Micro-switch.
Designed for even more economical coin operation mechanism.


NEW RANGE OF SLOW BREAK-&-MAKE HEAVY DUTY PUSH-BUTTON SWITCH ACTUATORS. PANEL MOUNTING, TO BE USED WITH I to 4 D/P S/T SWITCH BLOCKS. COLOURED KNOBS. ALSO PUSH-ON/PUSH-OFF TYPES. SUITABLE FOR MACHINE TOOLS, MOULDING & PACKAGING MACHINES & CONTROL PANELS. FULL LITERATURE & DETAILS ON REQUEST.

(Dept. W.W.9) OMRON PRECISION CONTROLS

OMRON LTD: 313 Edgware Road, London, W.2

Tel.: 01-723 2370





ERTAS, or to give its full title – the Ever Ready Technical Advisory Service, is a specialised branch of the Ever Ready Organisation. Its aim is to help the portable appliance manufacturer to get the best possible performance from battery-operated products.

ERTAS is supported by highly specialised Research Scientists at Ever Ready's Central

Research Laboratories. Ever Ready welcomes you to take advantage of this department's far reaching technical services which ensure that the correct battery is selected for your particular requirement.

Up-to-date technical information on our latest products is available on request.



Write to Mr. S. H. Dear. Technical Sales Manager

Write to Mr. S. H. Dear. Technical Sales Manager

(GB) LIMITED

(GB) LIMITED

(1255 High Road

(1255 High Roa

WW-022 FOR FURTHER DETAILS

QUAD for the closest approach to the original sound




QUAD 303 POWER AMPLIFIER

A two channel power amplifier of unique design capable of a standard of quality* limited solely by the capabilities of the accessories with which it is used.

*Distortion: harmonic, intermodulation, amplitude, steady state or modulated and however weighted, several times lower than any other amplifier known to us

QUAD 33 CONTROL UNIT


A self powered control unit to select, match, correct and amplify for the closest approach to the original sound inherent in the programme.



For further details, ask any dealer advertising in this magazine, or send a postcard to:—ACOUSTICAL MANUFACTURING COMPANY LTD., HUNTINGDON.

WW-023 FOR FURTHER DETAILS

TRANSIT PACK PROTECTION WITH FOAMAIR



Prevention is better than claim. Even your most fragile apparatus will arrive intact when packed in Foamair. A flexible urethane, Foamair gives complete protection against vibration and shock.

The illustration shows a highly successful transit pack designed for exporting brittle furnace elements to Russia. Commissioned by Morganite Electroheat Limited, the bespoke pack was repeatedly tested at the prototype stage: complete consignments survived fourfoot drop tests on to concrete.

As it can be cut or profiled to any shape, let us tailor Foamair to your product. If you cannot risk sending it, we'll arrange to have it collected. Then we'll safely consign it back to you packed in Foamair.



FOAMAIR LIMITED

21 West Ferry Road, Millwall, London, E.14. Telephone: EASt 5665 (4 lines)

Member of the Kayloam group of companies

WW-024 FOR FURTHER DETAILS



20 WATT SOLDERING INSTRUMENT



- CONTROLLED TEMPERATURE
 Design holds max. temp. of 380°C.
 within close limits.
- EASY BIT REPLACEMENT

 Simple, fast replacement of low-cost copper bits. Non-wearing PERMATIP bits cut servicing costs.
- BEAUTIFULLY COMPACT

 Length 7½In. Weight 1½ oz. Max. handle dia. 0.715in.
- UNEQUALLED PERFORMANCE

 Ideal for fast production soldering
 on the majority of modern electronic
 equipment.
- ALL VOLTAGES
- NEON INDICATOR 10, 18, 20 & 25 watt models supplied to special order with Neon Indicator.

The LITESOLD range includes six other models (10, 18, 25, 30, 35 and 55 watts), and many accessories. Please ask for colour catalogue L5.

LIGHT SOLDERING DEVELOPMENTS LTD.

28 Sydenham Road, Croydon, CR9 2LL Tel. 01-688 8589 & 4559

WW-025 FOR FURTHER DETAILS



-the first name in mobile radio





PYE 'CAMBRIDGE' mobile radio

for dependable, reliability-tested, peak-performance, always

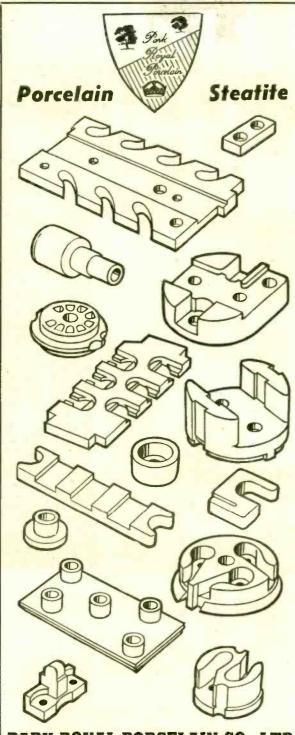
- ☐ All-transistor receiver 100 mA battery drain
- G.P.O. approved; meets U.S., Canadian and European
- specifications

 Sealed I.F. block fitters
- ☐ A.M. or F.M. versions ☐ Dust and splash proof
- ☐ Option of 12½ kc/s, 20/25/30 kc/s or 40/50/60 kc/s channel spacing ☐ 1 to 8 channels available

Pye Telecommunications Limited, Cambridge, England. Telephone Cambridge 61222. Telex 81166



M.R.13



PARK ROYAL PORCELAIN CO., LTD.

Incorporating V. G. Porcelain Co., Ltd.

GORST ROAD PARK ROYAL LONDON, N.W.10 Telephones: ELGAR 1411/7 Telex: London 25589

WW-027 FOR FURTHER DETAILS



Be present

ELECTRONIC COMPONENTS OF AND OF AUDIO-EQUIPMENT

FROM APRIL 1st TO 6th 1968 - PARIS



ON COLOUR TELEVISION


scientific and technical considerations FROM MARCH 25th TO 29th 1968 - PARIS

Programme and registration conditions on request

S.D.S.A. - RELATIONS EXTERIEURES 6. RUE DE PRESLES - 75 PARIS 15 - FRANCE

WW-028 FOR FURTHER DETAILS





Pinnacle

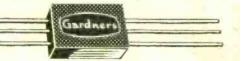
The widest ranging and most comprehensive valve catalogue available from any independent supplier.

PINNACLE ELECTRONICS LTD ACHILLES STREET . NEW CROSS . LONDON S.E.14

Telephone: All Departments-01-692 7285 Direct orders-01-692 7714

WW-029 FOR FURTHER DETAILS

The Lilliput Series



ULTRA MINIATURE, INVERTER, WIDE BAND, CARRIER MATCHING, DRIVER AND PULSE TRANSFORMERS, A.F. AND SMOOTHING INDUCTORS

Gardners Lilliput series of Ultra Miniature transformers has been specifically developed for compatibility with other wired-in modules used on printed circuit boards. Exceptional performance has been achieved by a unique form of construction incorporating extremely thin (down to 3:2 microns) high permeability core materials and a very short length of coil turn. Transformers in this new series are particularly suitable for pulse and switching circuits with rise times of 10 nanoseconds or less



GT12A. Describes the Lilliput series of Ultra Minlature transformers and gives useful information and data on their application In transistor converter/inverter, wide band communication and high speed pulse circuits.

The Alpha Series

FILTERS, DELAY LINES, TRANSFORMERS, MODULATORS, HIGH STABILITY INDUCTORS, TUNED CIRCUITS, OSCILLATORS



A range of custom built components from simple or hybrid transformers and modulators to highly complex multi-section filters or complete active networks of exceptional stability hermetically sealed to DEF. 5214 Humidity Class H1.



GT16. Gives a general description of the Alpha series assemblies and describes their suitability for wound components where a high degree of stability is required.

Low Voltage Isolating and Auto Transformers



A comprehensive range of conventional double wound and auto transformers for applications in industry and in the home. Nearly 200 types are available in six different styles and with outputs from 6 volts to 240 volts and from 5VA rating to 2 kilowatts. All types are normally held in stock in reasonable quantities for immediate delivery.



GT 17. Everyone in the electronics industry uses low voltage, Isolating and auto transformers at some time or other and this booklet describes the complete Gardner range of this type of transformer in a convenient and presentable form.

Complete coupon and post indicating publication(s) required



Gardners Transformers Ltd., Christchurch, Hampshire Telephone: Christchurch 1734 Telex 41276

i	Lilliput Series Alpha Series Low Voltage Isolating, Auto Transformers
	Name
ı	Designation
	Company
ı	Address

WW-030 FOR FURTHER DETAILS

COMMUNICATION RECEIVERS EDDYSTONE

For the Professional or Amateur user who likes the Best.



840C €66

HIRE PURCHASE TERMS

Model	Cash Price	Deposit		12 mthly.		Total H.P. Price		ce	24 mthly.			H.P. Price					
EC10	£53		£15			£3	8	2	£55	18	0	£1	19	2	£62	0	0
840C	£66		£16	10	0	€4	8	9	€69	15	0	£2	7	6	£73	10	0
EB35	€60 6								£63								
940	£133		£34			83	17	3	£140	7	0	€4	14	9	£147	14	0
EA12	£185		£47				2 7		£195								
					- A-		- 20	-	andhe	15 4	cie	nd.					

Quotation on request. Delivered Carriage paid by Passenger Train.

CARRIAGE PAID



SEND GASTAMP FOR LITERATURE

The Eddystone Specialists

SERVICES LTD. SI COUNTY ROAD LIVERPOOL, 4

ESTAB. 1935

WW-031 FOR FURTHER DETAILS

Speed up Repair Work

Vital time-saving repair data for nearly 600 MODELS

AND STEP UP YOUR EARNINGS

Nearly 1,000 pages of Circuits, Data and Repair instructions—including the latest facts on colour TV... that's what you get in this big 2-volume RADIO & TV SERVICING. All the information you need for the 1965/67 Popular Television, Radio, Radiograms, Car Radios, Record Reproducers, Tape Recorders is here—to guarantee quicker turn-round of repair Jobs ... to Increase your earnings. Thousands of sets of previous editions have been sold—solid proof of its value to you as essential workshop "equipment."

FOR THE FIRST TIME-ADVANCE DATA ON

COLOUR TV (Pal System)

A big 32-page section well worth seeing

STUDY IT - USE IT

FREE for 7 days

To: Euckingham Press Ltd., 4 Fltzroy Square, London Please send RADIO & TELEVISION SERVICING witho to buy if you accept my application. I will return it in 8 Tick Full cash price here \(\sqrt{10} \) \(\sqrt{10} \) dep. & 16 monthly payments of 10/	days or post
If you are under 21 your father must fill up coupon.	The address on left is
Full Name (BLOCK LETTERS) Address	Furnished accom Temporary address
County	If none of the above please answer here
Occupation Mr. Signature Mrs. Miss	RV2/3431
Cash price £8. (Credit price £8.10s.) For Eire & N.I. send £8 with	coupon.

WW-032 FOR FURTHER DETAILS




WW-033 FOR FURTHER DETAILS

O.K!

-so you're not a

surgeon...



.... but if you are concerned with hospital teaching or administration you can help bring the most advanced surgery techniques and the atmosphere of the operating theatre to as many young doctors as you can comfortably house, through the medium of G.E.C. Closed-Circuit Television.

Similarly, if you are concerned with educational training, in commerce or industry, the same G.E.C. equipment is readily available to you. Ask G.E.C. about it today. Send for full information on the high-quality equipment now available at a price which sets new standards for general purpose systems.

G.E.C. Communications—increasing efficiency, helping the community.

Radio Telephones, Mobile
Air-to-Ground, Long Distance &
Hospital Communications.
Closed Circuit Television.
Remote Control & Supervisory Systems.

Communications Division

S.E.C. Electronics

Information Centre, G.E.C. (Electronics) Limited, Communications Division, Spon Street, Coventry Telephone: Coventry 24155. A subsidiary of the General Electric Company Limited, of England

WW-034 FOR FURTHER DETAILS

HOWELLS RADIO LTD. MINISTRY OF AVIATION INSPECTION APPROVED

TRANSFORMERS

STANDARD RANGE OR DESIGNED TO YOUR

SPECIFICATION
0-50KVA, "C" CORE, PULSE, 3 PHASE, 6 PHASE, TOROIDS, ETC.

Transformers for 20W Transistor Amplifier (W.W., Nov.

1966). Driver

Mains

22/6 29/6

Carr. Carr. 4/6

L.P. Filter, Chassis Mounting 11/6. Carr. 1/-. L.P. Filter, Printed Circuit Mounting 14/6. Carr. 1/-.

*MAINS TRANSFORMERS

350-0-350 v. 60 mA., 6.3 v. 2 A. £1/15/-. Carr. 4/6. 500 v. 300 mA. 6.3 v. 4 A., 6.3 v. 1 A. £3/12/6. Carr. 5/6 500-0-500 v. 0.25 A., 6.3 v. 4 Act., 6.3 v. 3 Act., 5 v. 3 A. £4/10/6. Carr. 6/6.

525-0-525 v. 0.5 A., 6.3 v., 6 Act., 6.3 v., 6 Act., 5 v. 6 A. £5/5/-. Carr. 6/6.

*LOW VOLTAGE

30-0-30 v. 4 A. 15 v. 2 A.

£2/5/6. Carr. 5/6. £1/12/6. Carr. 3/-. £2/1/-. Carr. 4/6.

15 v. 6 A. £2/15/-. Carr. 5/6. 15 v. 10 A.

STEP DOWN TRANSFORMER Primary 0-415-440 v. Sec. 250 v. 1.5 A. £5/5/-. Carr. 6/6. *PRIMARIES 10-0-200-220-240 v.

CHASSIS, CABINETS & PRECISION METALWORK ELECTRONICS—DEVELOPMENT & ASSEMBLY

CASH WITH ORDERS PLEASE Carlton Street, Manchester 14, Lancashire TEL. (STD 061) 226-3411

WW-035 FOR FURTHER DETAILS

PARKER'S SHEET METAL FOLDING MACHINES

NEW BENCH MODEL



Capacity 36in. wide x 18-gauge mild steel. channels Forms and angles down to 45 deg., which can be flattened to give safe edge. Depth of fold according to height of bench. Will form flanges.

Weight approx. 2 cwt.

Send for details:

A. B. PARKER FOLDING MACHINE WORKS UPPER GEORGE STREET, HECKMONDWIKE, YORKSHIRE Tel: 3947

WW-036 FOR FURTHER DETAILS

A.C. SOLENOID type SAM/T



Now fitted with stainless steel guides-six times the

Continuous 14 oz. at lin. Instantaneous to 54lb.

Larger and smaller sizes available.

Also Transformers to 8kVA 3 phase.


Phone: 65-7228/9 KNAPPS LANE, CLAY HILL, BRISTOL 5.

WW-037 FOR FURTHER DETAILS



WW-038 FOR FURTHER DETAILS

audiosuite BY GOODMANS



Take a 'top-flight' Amplifier, choose your loudspeaker from a quality-proven High Fidelity range, add a Tuner designed and built by experts and a transcription Record Player guaranteed by Goodmans and there you have it - the most compact, adaptable, handsome, and the most technically advanced audio system in the world-true High Fidelity. This is the AUDIO SUITE-by GOODMANS.

Ignore if you will, the handsome appearance, the compactness, the versatility of the Audio Suite. Judge it on the specification and performance alone.

Send for full technical details included in Goodmans High Fidelity Manual or, if you have one already, then send for the Audio Suite booklet in full colour. When you've read all about it - call at your nearest Hi-Fi dealer - see it in the flesh and listen to a demonstration. Judge for yourself the simple sophistication of the controls and facilities, see how easy they are to use.

The Audio Suite is completed - to individual choice-with loudspeaker systems from Goodmans 'M' Range.

MAXIM Unrivalled true High Fidelity in ultra compact size - only $10\frac{1}{2}$ " x $5\frac{1}{2}$ " x $7\frac{1}{4}$ " deep.

MEZZO II The most advanced High Fidelity Bookshelf reproducer, Flush-fitted attenuator, 12" x 19\" x 9" deep.

MAGNUM-K Studio quality, 3-speaker system, two attenuator controls. 24" x 15" x 114" deep.

MAGNUM-K



MEZZO II



AUDIO SUITE

(Top right) MAXAMP 30 High Fidelity Stereo Amplifier. (Top left) STEREOMAX High Fidelity AM/FM Stereo FM Tuner, (Top centre) MT1000 High Fidelity Record Player complete with arm and cartridge.

All Audio Suite and M-Range units are available in Walnut or Teak finish to order

FREE Please send free copy of Goodmans

(tick which required)

High Fidelity Manual Audio Suite Booklet

and the name of my nearest Goodmans Dealer.

Name

Address

WW 2/68

GOODMANS LOUDSPEAKERS LTD · AXIOM WORKS · WEMBLEY · MIDDX. Tel: 01-902 1200

MAXIN

WW-039 FOR FURTHER DETAILS



Quality, quantity and speed . . . they all add up to Harwin precision turned-parts service!

Quality first. Pins, lugs, inserts – in fact any turned part for electronics must be precision-made. Harwin do it to order – any size, any shape.

Now quantity. Thousands? Millions? Harwin can do it at speed . . . with quick delivery and low costs.

It all adds up to Harwin service.

Let us have your turned parts problem


...we know three ways we can
solve it better!

Harwin do you a good turn! Turned parts - indicator units lugs - stand-offs - brackets - insulators - resistors terminal boards . . . and more.

HARWIN

HARWIN ENGINEERS LTD FITZHERBERT ROAD FARLINGTON, HANTS. Tel: Cosham 70451/2/3

WW-040 FOR FURTHER DETAILS



WW-041 FOR FURTHER DETAILS

* Technically Proven For Exacting Performance



Model JR-500SE CRYSTAL CONTROL TYPE DOUBLE CONVERSION COMMUNICATION RECEIVER

- * Superior stability performance is obtained by the use of a crystal controlled first local oscillator and also, a VFO type 2nd oscillator.
- * Frequency Range: 3.5 MHz-29.7 MHz (7 Bands)
- * Hi-Sensitivity: 1.5pV for 10 dB S/N Ratio (at 14 MHz)
- * Hi-Selectivity: ±2 KHz at -6 dB ±6 KHz at -60 dB
- * Dimensions: Width 13", Height 7", Depth 10".



Model 9R-59DE BUILT IN MECHANICAL FILTER 8 TUBES COMMUNICATION RECEIVER

- * Continuous coverage from 550 KHz to 30 MHz and direct reading dial on amateur bands.
- * A mechanical filter enabling superb selectivity with ordinary IF transformers.
- * Frequency Range: 550 KHz to 30 MHz (4 Bands)
- * Sensitivity: 2 pV for 10 dB S/N Ratio (at 10 MHz)
- * Selectivity: ±5 KHz at -60dB (±1.3 KHz at -6dB) When use the Mechanical Filter
- * Dimensions: Width 15", Height 7". Deoth 10".

TRIO

manufactured by TRIO Corporation, Tokyo, Japan.

Sole Agent for the U.K.

B.H. MORRIS & CO., (RADIO) LTD.

84/88, Nelson Street, London E.I., Phone: 01-790 4824

TO: B.H. Morris & Co., (Radio) Ltd.

84/88. Nelson Street , London E.I.

Send me information on TRIO COMMUNICATION

RECEIVERS & name of nearest TRIO retailer.

NAME :

ADDRESS :

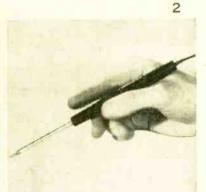
WW-042 FOR FURTHER DETAILS







Everything you need for precision soldering from Enthoven







3



New free booklet describes the complete range of Enthoven Solder products. Ask now for your copy of 'Soldering with Enthoven.' Tools, materials and knowledge. Two of the neatest irons ever made. The finest, most reliable materials—backed by over 150 years' experience of smelting and refining non-ferrous metals. And Intimate knowledge of modern soldering techniques, the product of special experience built up over the years, confirmed when necessary in one of Europe's most advanced metallurgical laboratories. This is what Enthoven offer you. 1 Washers and preforms, cored and solid, standard and special. 2 Miniscope soldering iron for fine work. 3 Superspeed six-second heat soldering iron. 4 Preservative, metal, Tricene-de-oxidant, lacquer, flux, and thinners for printed circuits. 5 Superspeed solder . . . stellate cored, wide range of alloys, gauges and packings.




ENTHOVEN SOLDERS LIMITED

Head Office and Sales Office
Dominion Buildings South Place London EC2
Telephone: 01-628 8030

WW-043 FOR FURTHER DETAILS





Only S.M.E. Precision Pick-up Arms offer all these features. Choice of arm length Model 3009 (9in.) or Model 3012 (12in.) for still lower tracking error—of special importance with elliptical styli · low inertia · High precision ball races and knife-edge bearings for minimum pivot friction . Linear offset chosen for lowest distortion. Automatic slow-descent with hydraulic control. Bias adjuster calibrated for tracking force • Exact overhang adjustment with alignment protractor • Precise tracking force from 4-5 grams applied without a gauge · Shielded output socket · Low capacity 4ft. connecting cable with quality plugs · Light-weight shell · Camera finish in satin chrome, gun-black and anodised alloy . Comprehensive instructions . Rational development—all improvements can be incorporated in any existing Series II arm.

For sales and service ring Steyning 2228

S M E LIMITED

STEYNING . SUSSEX .

WW-044 FOR FURTHER DETAILS

D.C. RELAY TYPE. R.3. TWIN



Twin coils and armatures. Two completely independent relays in one.


A space and money saver!

MECHANICAL RELAY LATCH

Enables the P.O. 3000 type relay to be held in the closed position when the coil is de-energised and until manually released. Does not impair the versatility of the contact arrangements, nor affect the normal mounting position.



THE REMANENCE RELAY



This is a 3000 type relay capable of latching in the energised position after the supply is removed until a suitable releasing current is applied in the opposite direction. This releasing current is controlled with a single coil, by reducing the operating current in reverse or with a double

coll, via a pair of contacts employed on the relay to energise the second coil.

ELECTRO-MAGNETIC COUNTERS




MAJOR TYPE $6'' \times 1\frac{1}{2}'' \times 1\frac{1}{12}''$. Counts when coil is energised. 3V DC—220V DC. Speed approx. 8 per second.



MINOR TYPE 4g" × 1" × 1". Counts when coil is de-energised 3V DC 110V/DC Speed approx. 10 per second.

JACK DAVIS (RELAYS) LTD. 9/10, Mallow Street, London, E.C.1 Telephone: CLErkenwell 3661-2

WW-045 FOR FURTHER DETAILS



We make <u>our</u> monolithic capacitors in Britain

Monobloc; an advanced product for sophisticated applications. A tiny component that has become the most exciting prodigy this side of the Atlantic. Its capacitance is vast, its size minute - up to 1 uf in $0.3 \times 0.3 \times 0.1$ in. (nine times smaller than a postage stamp). This capacitanceto-volume ratio is achieved by the unique monolithic construction. Wafer-thin ceramic dielectrics and platinum electrodes are fused into a solid, layered structure, to give a volumetric efficiency 10 to

100 times that of conventional capacitors. It's a rugged little device. The layered construction gives excellent stability and resistance to every form of shock and environmental stress.

We manufacture a preferred range, concentrated on the individual requirements of the British designer. There are other configurations available for more complicated designs: glass-encased, precision moulded, phenolic coated, and unencapsulated chips for hybrid integrated circuits.

The monolithic capacitor is already a pretty important contribution to the progress of modern electronics — our Monobloc Ceramicon design caters for projects of the future.

Contact us for the full details. Technical Sales,

Erie Resistor Limited,

South Denes, Great Yarmouth, Norfolk.

Phone: 0493 4911 Telex: 97421

Monoblocs are featured in the 1.968 edition 6 catalogue of S.T.C. Electronic Services.

Monobloc and Ceramicon are registered trade marks.

WW--046 FOR FURTHER DETAILS

A new science project combining the fascination of optics with electronics . . . the new field of



Demonstrations of these devices operating as

SPEECH LINK and ON/OFF LINK are being given daily at our only

52 TOTTENHAM COURT ROAD, LONDON, W.1.

address.

These new devices offer features which can be exploited in an extremely wide field of applications. Their outstanding modulation and switching capabilities, coupled with completely solid state circuit design and small physical size make them ideally suited to such purposes as short distance speech and data links, remote relay controls, safety devices, burglar alarms, batch counters, level detectors, etc.

MGA10

Post Free 28 6

TYPE MGA 100 General Purpose Gallium Arsenide Light Source A filamentless, Gallium Arsenide infra-red emitter, only 5.54 mm. dia. and 8.1 mm. long. Features a robust cylindrical package coaxial with the beam, facilitating optical allgnment and heatsinking.

MAX RATINGS

Forward current $I_F max.^{\circ}$ D.C......400mA. Forward peok current $I_F max.^{\circ}$ (pk)......64 Power dissipation*......600mW. Derating factor for T_{amb} greater than $25^{\circ}C^{\bullet}$7-5mW/°C Reverse voltage $V_F max$1-0V. "When mounted on an aluminium heat sink $lin. \times \frac{1}{2}in. \times \frac{1}{2}in$. Supplied complete with suitable lenses, full Technical Data and Application Sheets, including Line of Sight Speech Link.

TYPE MSP3 Solid State Photo Receiving Device

An ultra-sensitive infra-red and visible light detector, this device is a complete silicon photo-electric receiver with a peak spectral response at 9500A. Size only 6.4 mm. dia. and 25.4 mm. long, yet absolutely complete, the device will generate sufficient power to drive an external relay. Chiefly intended for use in optical links based on Gallium Arsenide Light Sources, they are equally suitable for systems based on visible light. Features a robust cylindrical package coaxial with the incident light facilitating optical alignment and heat-sinking.

MAX RATINGS

Total dissipation (In free alr. Tamb 25°C)... 100mW. Derating Factor.....2mWj°C Output Current Intensity.....100mA. Voltage....25V. Operating Temperature.....from 30° to +125°C.

Supplied complete with suitable lenses, full Technical Data and Application Sheets, including Line of Sight Speech Link

Type 31 F2 Micro-miniature Infra-Red Detector

286 EACH Extremely small photo diodes of silicon NPN passivaodes of silicon NPN passivated planar construction and suitable for Punched Card Readers, Counters, Film Sound Track, etc.

Supplied complete with suitable lenses, full Technical Data and Application Sheets including Line of Sight Speech Link.

BROTHERS

52 Tottenham Court Road, London, W.1. Telephone: LANgham 0141 (01-580 0141)



And these new solid state devices

RCA TRIACS Type 40432

RCA TRIACS Type 40432 Intended primarily for phase control of A.C. loads in light dimming, universal and induction motor control, heater control, etc., these gate controlled full-wave A.C. silicon switches, with integral trigger, switch from a blocking state to a conducting state for either polarity of applied voltage with positive or negative gate triggering.

Supplied complete with full Data and Application Sheets.

INTEGRATED CIRCUIT RCA—CA 3020 AF POWER AMPLIFIER & PRE-AMPLIFIER (or servo-amplifier)
The RCA-CA 3020 is an integrated-circuit, Multistage, Multi-Purpose AF Power Amplifier on a single monolithic silicon chip, providing a stabilized direct-coupled amplifier, performing pre-amp., phase inverter, driver and power output functions without transformers, and with one power supply suitable for sound, communications and control systems. control systems.

Supplied complete with full Data and Application Sheets



Post Free



7 - EACH

WW-047 FOR FURTHER DETAILS

1Take a tone

generator...
incorporating
L-C oscillator
and emitter
follower, and
available at
31 frequencies
120 Hz apart

2

two band-pass filters... available for 31

centre frequencies with an insertion loss less than 5db

3

a tone detector...

with built-in amplifier, rectifier and d.c. switching circuit 4

and an electronic

switch...(optional) incorporating two separate switches independently controlled by current or voltage sources—

COMPLETE System and you've got a one-way channel of a low-cost, remote control or signalling system!

Could it be simpler?

Four miniature transistorised units which enable you to build up your own remote control or telegraph system.

Up to 31 channels in the 540 to 4,000 Hz range.


Suitable for wire or radio link.

Plug into standard type-3,000 relay bases or our universal chassis.

Low pass filter (2.7 or 2.3 kHz) just added to the range.

Hybrid and line transformers available. Off-the-shelf delivery for common types. Want to know more? Just write to:

The Plessey Company Limited
A T & E (Bridgnorth) Division
Bridgnorth, Shropshire, England
Telephone: Bridgnorth 4021 Telex: 33373



PLESSEY Electronics

WW-048 FOR FURTHER DETAILS

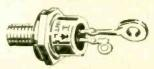


PE(RT)6A

HARMSWORTH · TOWNLEY & CO

Components Dept. ask for Todmorden 2601 extension 1





INTERNATIONAL RECTIFIER

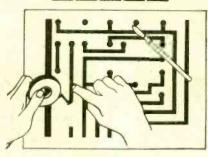
Quality Semi-Conductors.

Complete Rectifier Assemblies up to thousands of Amps, Diodes, Thyristors, Zeners, Encapsulated Bridges, Photocells, Klipsel Surge Protectors.

For experiment and teaching:—
ZENER KITS, THYRISTOR KITS.

Bulletins and prices on request.

BRADY



PRINTED CIRCUIT DRAFTING AIDS

Save drafting time and costs. Self-adhesive shapes and tapes. Terminal circles—fillets—tees—elbows—universal corners and mounting holes.

Bulletins and prices on request.

WW-049 FOR FURTHER DETAILS

ENGLISH ELECTRIC




GS FUSES

or the protection of rectifiers and thyristors.


Bulletins and prices on request.

KLIPPON



Rail Mounted Terminals and Terminal Blocks 0.5-250 Amps.


Bulletins and prices on request.



TRANSFORMERS

0.25 kVA to 300 kVA I phase and 3 phase





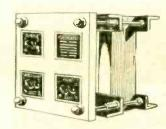
LOW VOLTAGE HIGH CURRENT TRANSFORMERS

with output currents of hundreds, thousands and tens of thousands of amps.

I phase and 3 phase.

DC POWER SUPPLIES

For Magnets, Accelerators, Plating, Anodising, Spectroscopy, Plasma Arc, Toronto Arc, Electron Beams, Electrolysis, Welding, Quartz Lamps, Mercury Vapour Lamps. From 100 W to 200 KW.



VOLTMOBILES

64 steps on load switching Auto-Transformers. I phase and 3 phase. 20-400 Amps.

Zero to 100% Volts or 125% of Input Volts.

Voltmobiles are low-cost controllers, for furnaces, rectifier sets and other loads.

LET US HAVE YOUR
SPECIFIC REQUIREMENTS

HARMSWORTH TOWNLEY & CO.

Equipment Dept. ask for Todmorden 2601 extension 3

WW-050 FOR FURTHER DETAILS

SANSUI isn't just a pretty face (although every unit is superbly styled) and the vital statist prove it!



MODEL 1000A AM/FM Multiplex Stereo Tuner Amplifier

This is a high-quality, tubed unit that uses the latest Nuvistor devices and power tubes. Other features include High-cut and Low-cut Filters for virtually interference-free enjoyment, a Muting switch that further reduces noise, and an Automatic Frequency Control switch to eliminate 'drift'.

RMS power: 40/40 W. Music power: 100 W (IHFM).

Harmonic distortion: 1.0% at 1000 Hz RMS rated power output.

Overall frequency response: 20-20,000 Hz ± 1 dB.

FM sensitivity: 1.8 µV (IHFM).



MODEL 500A AM/FM Multiplex Stereo Tuner Amplifier

A tubed unit with a similar performance to the 1000A, but giving a lower power output.

RMS power: 23/23 W.

Music power: 50 W (IHFM).

Harmonic distortion: 1.0% at 1000 Hz RMS rated power output. Frequency response: 20—20,000 Hz ± 1.5 dB at

normal listening level.

FM sensitivity: 2.0 $\mu V \pm 3 dB$ (IHFM).



Sole U.K. Distributors:

Technical Ceramics Limited

Cheney Manor, Swindon, Wiltshire. Telephone: Swindon 6251.

Accredited Midland & Northern Distributors to the retail trade

Audio Distributors Limited 4 Lion Street, Kidderminster, Worcestershire

Telephone: Kidderminster 3293



MODEL 250 AM/FM Multiplex Stereo Tuner Amplifier

A high-performance, tubed unit with many studio-equipment features. And at a modest price.

RMS power: 10/10 W.

Music power: 22 W (IHFM).

Harmonic distortion: 1.5% RMS rated power output.
Frequency response: 30—20,000 Hz ±2 dB at normal listening level.

FM sensitivity: 4.0 µV (IHFM).

AM sensitivity: 30 µV (IHFM).
MODEL 220 — AM/FM Stereo Tuner Amplifier

A similar model to the 250, but without multiplex.

Other equipment in the superbly styled Sansui range

MODEL 3000 A - Solid-state AM/FM Multiplex Stereo Tuner

Amplifier. RMS power: 48/48 W. ± 1 dB.

MODEL 2000 - Solid-state AM/FM Multiplex Stereo Tuner

Amplifier. RMS power: 32/32 W.

MODEL AU-777 — Solld-state Stereo Control Amplifier.

RMS power: 30/30 W.

MODEL AU-70 - Stereo Control Amplifier:

RMS power: 12/12 W.

MODEL TU-70 - AM/FM Multiplex Tuner. FM: 88 to 108 MHz.

AM: 535 to 1605 kHz.

Stereo Headphone SS-2-

Hi-Fi Speaker Systems -

SP-50 — 2-way, 2-speaker system, 25 W.

SP-100 - 3-way, 3-speaker system, 25 W.

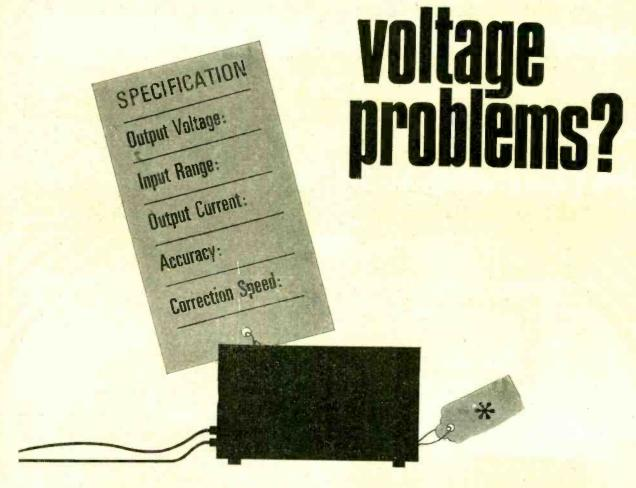
SP-200 - 3-way, 5-speaker system, 40 W.

SP-300 - 3-way, 4-speaker system, 50 W.

For complete details and fully illustrated colour leaflets, please send the coupon below, indicating the equipment in which you are interested, to:

Technical Ceramics Limited, Cheney Manor, Swindon, Wilts. Please send me fully illustrated leaflets, and advise me of the nearest Sansui HI-Fi dealer. Address. Model

WW-051 FOR FURTHER DETAILS



there is a standard Claude Lyons voltage stabiliser already built to your specification

* and that includes price

Claude Lyons make the most comprehensive range of voltage stabilisers available today. You will almost certainly find the stabiliser to suit your application in the Claude Lyons standard catalogue range. Distortionless servomechanical types from 1 to 120 kVA (and 360 kVA 3-phase). Solid-state types from 400 VA to 10 kVA. Simple tap-changing types from 600 VA to 2.4 kVA. All very high quality. All very reasonably priced. Full facts and figures from Publicity Department, Hoddesdon.

Claude Lyons Ltd 🔳 Valley Works, Hoddesdon, Herts. Hoddesdon 67161. Telex 22724. 🔳 76 Old Hall Street, Liverpool 3. MARitime 1761. Telex 62181


CLAUDE LYONS

LEADER IN VOLTAGE CONTROL


WW-052 FOR FURTHER DETAILS

NOW MADE BY RESLOSOUND

Chapman Stereo Tuners



VHF/FM TRANSISTORISED TUNER type FM.1000A/B FM. 80 - 108 Mc/s. only. **£28.** + P.T. £5.12.7.



AM/FM TRANSISTORISED TUNER type FM.1005A/B. Long, Medium and two Short wavebands. FM. 80-108 Mc/s. £48. + P.T. £9.13.0.

AM/FM VALVE TUNER type S6BS/FM MK.II. The finest Tuner in the Chapman range. Medium and two Short wavebands, also six bandspread ranges on 11, 13 16, 19, 25, 31 metres. FM. 80-108 Mc/s. FM. Stereo Decoder optional extra. Much in demand overseas for its exceptionally good short wave reception. £64. + P.T. £12.17.5.

The Chapman range of High Fidelity Tuner units can be optionally fitted with multiplex decoders for stereo broadcast reception. Models FM.1000A/B and FM.1005A/B are also available in chassis form for fitting in owner's cablnet.

For Sales or Service write or 'phone

RESLOSOUND LTD Chapman Division



RESLO WORKS · SPRING GARDENS ROMFORD · LONDON

Tel: ROMFORD 61926 (3 Lines)



RESLO also manufacture a complete range of public address equipment, including amplifiers; reflex horns, cabinet and line source loudspeakers; ribbon and dynamic microphones.


WW-053 FOR FURTHER DETAILS



SILICON TRANSISTOR AMPLIFIERS

MODEL

A 80 - 70 WATTS. A 25 - 30 WATTS.



Five channel inputs—two mic, aux., gram., tape, and tape record master gain control, low distortion, standard rack or cabinet mounting, modular construction.

MODEL A.80. A.C. Mains. Dimensions 22in. wide x 7¼in. high x 11¼in. deep. Weight 40 lbs.

MODEL A.25. A.C. Mains.

Dimensions 22in, wide \times 5in, high \times $8\frac{1}{2}$ in, deep. Weight 27 lbs.

WRITE FOR CATALOGUE AND PRICE LIST

Qudix SOUND SYSTEMS

STANSTED, ESSEX.

TELEPHONE:- STANSTED 3132/3437

WW-054 FOR FURTHER DETAILS

GALL UP

THE MOST ADAPTABLE TELESCOPIC MAST IN SERVICE

SCAM Telescopic Masts are the most versatile in the World, They come as complete kits ready for immediate erection in the field. They are freestanding with easily fitted guys for the worst winds. Alternatively they are easily fitted by simple brackets to any vehicle. There are 3 models, 30, 40 or 50 feet extended. Each has the same design features and the same well-tried system of extension—just air from the handpump in the kit.

If you are in military communications you should know more about SCAM. Write to us now.

SCAM 40 Mast in action. NATO Stock Ref. 5820-99-105-3397.



GLARK

A. N. CLARK (ENGINEERS) LIMITED


BINSTEAD - ISLE OF WIGHT


Telephone: RYDE 3691 Telegrams: TELEMAST RYDE

AN ASSOCIATE COMPANY OF COUBRO & SCRUTTON

WW-055 FOR FURTHER DETAILS




















The same safeguards in manufacture and control that have won government contracts for TEONEX in over forty different countries apply equally to ensure top quality for private users too. When you require valves to comply with E.V.S. or M.I.L. standards — choose TEONEX. The TEONEX range (for use outside the U.K. only) incorporates the entire series of British-produced valves or their Continental equivalents, including a wide range of colour T.V. valves. Price list and technical specifications may be obtained from:-

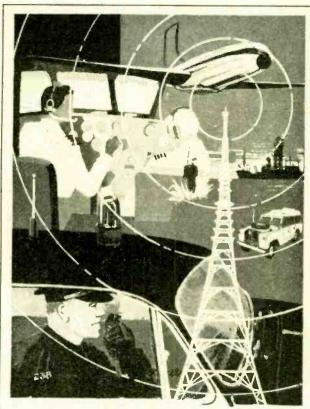
Export Enquiries Only Please!

TEONEX LIMITEL

TEONEX

2a, Westbourne Grove Mews, London, W.11 England.

WW-056 FOR FURTHER DETAILS



331.G FREQUENCY METER AND STANDARD SIGNAL GENERATOR



NATO STOCK NO. 6625-99-104-4293 (CT 551)

Combines the ease of operation and readout of a counter with the versatility and sensitivity of a heterodyne wavemeter.

- Wide range (DC-3000 Mc/s)
 Very high sensitivity
 Magic eye zero beat detection • Extremely stable reference standard (5 parts in 1010)
- Reading accuracy of ± 1 cycle 37000 Standard Frequencies available phase-locked to Crystal • Automatic Harmonic Identification • Many other built-in facilities • Environmentally tested to DEF 133

Write for further details to:

J.A.G. ELECTRONICS

BLACKWATER CAMBERLEY SURREY CAMBERLEY 5399 A MEMBER OF SOUTHERN INSTRUMENTS GROUP

WW-057 FOR FURTHER DETAILS

R. SUPPLIES. LTD .. (Established 1935)

Universally recognised as suppliers of UP-TO-DATE MATERIAL, which does the Job property. Instant delivery. Satisfaction saured. Prices nett.

FANFLOW EXTRACTOR FANS. Undoubtedly to-days greatest bargain for domestic or industrial use. For 200/250 volts A.C. 7,500 cm. ft. per hour. Easily installed. Ittels weatherproof louvres which open when motor is switched on and closed when off. Only \$1\text{in. da. Our nett price only \$6/15\text{if. despatch 4/6} clespatch 4/6 exceptional offer we have yet made, 200/250 v. A.C. Industion motor—select running. 2,800 7,p.m. duty 100 Ct.F.M. Only \$1\text{in. square and 2\text{lin. deep. Ideal for domestic or industrial use. Easy mounting. \$3/15\text{-deep. 3/6}.

SMALL GEARED MOTORS. In addition to our well-known range (List GM.564), we ofter small open type 8.P. Units, 299/250 v. A.C., I. 6, 12, 24, 60 r.p.m., approx. bin., long, with lin, shaft projection cach side and enclosed gearbox. Suitable for display work and many industrial uses. Only 69/6 (des. 3/-).

work and many industrial uses. Only 69/6 (des. 3/-).

SYNCHRONOUS TIME SWITCHES. Our very popular speciality), 200/250 v. 30 e. for accurate pre-set switching operations. Sangamo 8.254 providing up to 3 on-off operations per 24 hours at any chosen thee, with day-omitting device (use optional). Capacity 29 amps. Compactly lon-sed 4in, dia., 3/in, deep. 25/18/6 (des. 4/6). Also same excellent make new Domasta Model no wiring and easy setting and installation. Portable with lend and 13-ramp, plug, same duty as above (less Day-omitting). 24/9/6 (des. 4/6). Full instructions sent with each

instructions sent with each.

MIMIATURE COOLING FANS. 200/250 v. A.C. With open type induction motor (no interference). Overall 4in. × 3.1in. × 2.1in. Fitted 6-bladed metal impedier. Ideal for projection laung cooling, light duty extractors, etc., still only 28/8 (des 4/6).

MIMIATURE RUNNING TIME METERS (8anga, still only 28/8 (des 4/6).

MIMIATURE RUNNING TIME METERS (8anga, still only 28/8 (des 4/6).

MIMIATURE RUNNING TIME METERS (8anga, still only 28/8 (des 4/6).

MIMIATURE RUNNING TIME METERS (8anga, still only 28/8 (des 4/6).

MIMIATURE RUNNING TIME METERS (8anga, still only 28/8 (des 4/6).

MIMIATURE RUNNING TIME METERS (8anga, still only 28/8 (des 4/6).

MIMIATURE RUNNING TIME METERS (8anga, still only 28/8 (des 4/6).

MIMIATURE RUNNING TIME METERS (8anga, still only 28/8 (des 4/6).

MIMIATURE RUNNING TIME METERS (8anga, still only 28/8 (des 4/6).

MIMIATURE RUNNING TIME METERS (8anga, still only 28/8 (des 4/6).

MIMIATURE RUNNING TIME METERS (8anga, still only 28/8 (des 4/6).

MIMIATURE RUNNING TIME METERS (8anga, still only 28/8 (des 4/6).

MIMIATURE RUNNING TIME METERS (8anga, still only 28/8 (des 4/6).

MIMIATURE RUNNING TIME METERS (8anga, still only 28/8 (des 4/6).

MIMIATURE RUNNING TIME METERS (8anga, still only 28/8 (des 4/6).

MIMIATURE RUNNING TIME METERS (8anga, still only 28/8 (des 4/6).

MIMIATURE RUNNING TIME METERS (8anga, still only 28/8 (des 4/6).

MIMIATURE RUNNING TIME METERS (8anga, still only 28/8 (des 4/6).

MIMIATURE RUNNING TIME METERS (8anga, still only 28/8 (des 4/6).

MIMIATURE RUNNING TIME METERS (8anga, still only 28/8 (des 4/6).

MIMIATURE RUNNING TIME METERS (8anga, still only 28/8 (des 4/6).

MIMIATURE RUNNING TIME METERS (8anga, still only 28/8 (des 4/6).

MIMIATURE RUNNING TIME METERS (8anga, still only 28/8 (des 4/6).

MIMIATURE RUNNING TIME METERS (8anga, still only 28/8 (des 4/6).

MIMIATURE RUNNING TIME METERS (8anga, still only 28/8 (des 4/6).

MIMIATURE RUNNING TIME METERS (8anga, still only 28/8 (des 4/6).

MIMIATURE RUNNING TIME METERS (8anga, still only 28/8

AIR BLOWERS. Highly efficient mits ritted induction totally reclosed motor 23a/230 v. 50 c. 1 ph. Model 80.50. 60 CFM (free air) to 11.5 CFM at .15 WG (size approx.) 40 CFM (free air) 40 CFM (free a

U.K. 7/8).

SYNCHRONOUS ELECTRIC CLOCK MOVEMENTS (as mentioned and recommended in many mational journals). 200/250 v. 50 c. self-starting. Fitted spludles for hours, minutes and central sweep second imads. Central one-hole fixing. Dia. 24m. Depth behind dial only lia. With back dust cover. 35f. (des. 1/6). Set of three bruss hands in good pitaln skyle. For 5/71a, dia. 2/6. For 8/10 dial 5/6 set.

SYNCHRONOUS TIMER MOTORS (Sagarano). 200/250 v. 50 c/8. Self-starting 2in, dia. set 1/4 modern control of the contro

IMMEDIATE DELIVERY of Stuart Centrifugal Pumps, including stainless steel (most models). Philips Variable Transformers (all models).

M. R. SUPPLIES, Ltd., 68 New Oxford Street, London, W.C.1

(Telephone: 01-636 2958)





INTRODUCING THE VALRADIO "B" SERIES SINEWAYE output 200W (120W also available).

FREQUENCY: 50 c/s±± c/s (60 c/s to order).

OUTPUT V.: 115-230 v.± 10% (24-50 v. also available).

INPUT V: 12 v.—10%+25% (24-50 v. also available).

- * FREQUENCY REGULATION OF ± 005% WITH ADDITIONAL "RESONATOR".
- WILL OPERATE ALMOST ANY ELECTRONIC OR ELECTRICAL EQUIPMENT. EQUIPMENT.

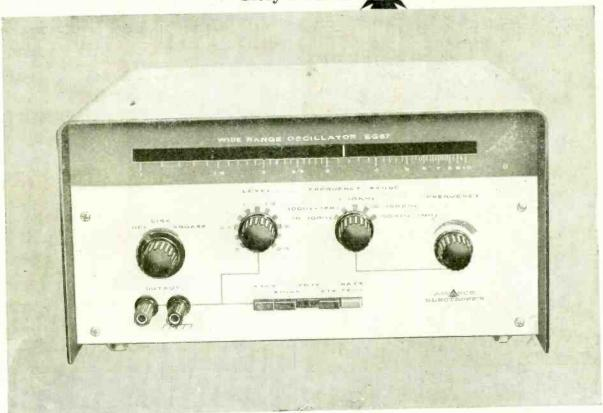
OTHER MODELS from £10 to £179/12/-. 12 v. to 110 v. D.C. up to 1kW

VALRADIO LTD., Dept. C10
BROWELLS LANE FELTHAM MIDDLESEX ENGLAND
Telephone: FELTHAM 4837-4242 01-890 4837/4242

VALRADIO and STEREOSONOS COPES are the registered trade marks of VALRADIO LTD.

WW-058 FOR FURTHER DETAILS

Rely on ADVANCE to do it better



Wide Range Oscillator SG67

10Hz-1MHz Frequency Range Sine wave or square wave Frequency is continuously variable in five switched ranges covering 10Hz to 1MHz. Sine wave or square wave output selected by a switch.

Amplitude is controlled by a variable level control in conjunction with a four-position push-button attenuator giving an output up to 2.5Vr.m.s.

The SG67 is compact and portable, can be run from internal batteries or mains. Send for full specification now.




Hainault Essex England. Telephone 01-500 1000. Telegrams Attenuate Ilford. Telex 263785

Division of ADVANCE ELECTRONICS LIMITED

WW—059 FOR FURTHER DETAILS

Pat. 110 mono-bloc connectors with closed entry contacts

FULLY APPROVED TO DEF 5325-5 STANDARD FOR 9, 15, 25, 37 AND 50 WAY CONNECTORS.



These connectors consist of one-piece Diallyl Phthalate moulding with hard gold plated plug pins, socket contacts, and beryllium copper contact clips. Closed entry contact design eliminates the risk of damage to the sockets by test probes. The shells are of passivated cadmium plated steel and the covers and cable clamps are of die-cast aluminium Grade LM6.

ELECTRICAL RATINGS Working voltage: 750 volts DC Current capacity: 5 amps max per contact

CARR FASTENER GO LVD the firm with the best connections

Stapleford, Nottingham. Telephone: Sandiacre 2661. Sales offices: Wembley, Birmingham, Sale, Glasgow.



WW-060 FOR FURTHER DETAILS

RADIO & ELECTRONIC CONSTRUCTION SYSTEM

For professional or private use: * INSTRUCTION

* EXPERIMENT * DEVELOPMENT

An absorbing and exciting medium



A No. 4 SET and 6-TRANSISTOR SUPERHET

Clear, simple versatile, this rugged system can build aimost any electronic circuit. It is used by hundreds of educational establishments throughout the U.K.—Universities, Technical Colleges, Schools, the Armed Forces and

Selected by the Council of Industrial Design for all British Design Centres. Featured in Sound and Television broadcasts.

The system is beautifully engineered from top quality British components. No soldering. No mains. No prior knowledge needed. Simply arrange components on perforated trans-parent panel, position brass connecting strip underneath, fix with 6BA

nuts and circuit works with full efficiency. You can then dismantle and build another circuit. Your results are guaranteed by our Technical Department and News Letter Service. All parts available separately for conversion or expansion of sets.


No. I Set £6 0 2d. £7 1 5d No. 2 Set


14 Circuits (Earphone) 20 Circuits (Earphone)

No. 3 Set £11 2 7d' No. 4 Set £15 3 8d.

22 Circuits (7 x 4in. Loudspeaker output) 26 Circuits (include 6 Transistor and reflex superhets)

Prices (Post Free)





Our 'E' Series of basic electronic circuits is available separately. (See Electronic Organ above)

SEND FOR DETAILS OF E/SO8-OUR DIGITAL COMPUTER

UNIQUE! Our "No soldering" printed circuit board for superhet portable. Simply insert components and tighten nuts.

Full details from:

RADIONIC PRODUCTS LIMITED STEPHENSON WAY, THREE BRIDGES CRAWLEY, SUSSEX

Tel. CRAWLEY 27028


Trade Enquiries invited

WW-061 FOR FURTHER DETAILS



RCA COLOUR TUBES

two totally unique advantages



New Rare Earth Red Phosphor

These new red phosphors—exclusive to RCA—combined with efficient sulphide blue and green phosphors produce pictures at their brightest and most dependable. They completely overcome the imbalance of the three guns which cause red blooming, colour fringing and failure of the red gun due to overwork. RCA's New Rare Earth Red Phosphor achieves UNITY CURRENT RATIOS—equal beam current from each electron gun; higher brightness, picture contrast and highlight; much longer tube life.

Perma-Chrome

This is a four-point, temperature-compensated shadow mask assembly which accurately adjusts and sets the shadow mask position relative to the screen. Shadow mask expansion limits the performance of a rectangular colour-tube—Perma-Chrome renders this problem negligible. Perma-Chrome produces full-colour fidelity and temperature equilibrium throughout normal operation. It maintains excellent field purity and uniformity.

RCA 'HI-LITE' COLOUR PICTURE TUBES ...

THE BRIGHTEST IN THE INDUSTRY


For full technical specification and application information, write to:

RCA COLOUR TUBES LTD · PINFOLD PLACE · PIMBO · SKELMERSDALE · LANCS · TEL: TAWD VALE 4951

WW—065 FOR FURTHER DETAILS

Belciere

SUB-MINIATURE AND MINIATURE TRANSFORMERS WINDINGS AND ASSEMBLIES TO YOUR SPECIFICATION — ALSO REED COILS



I. P. TFR.

COUPLING TER.

O.F. TER.

MAINS TER.

(ILLUSTRATIONS-ACTUAL S.ZE)

THE BELCLERE COMPANY LIMITED

COWLEY ROAD, OXFORD, ENGLAND.

Tel. Oxford 77266

WW-066 FOR FURTHER DETAILS

RE-CREATES THE FINER SHADES OF ORIGINAL SOUND

To re-create faithfully the finer shades of original sound, stored as complex mechanical patterns in the micro-grooves of modern records, calls for a cartridge in the precision instrument class. Goldring engineers have spent two years developing such a cartridge. . . the Goldring "800" Free Field Cartridge. At a comparatively modest cost this cartridge rivals the finest in the world, whilst at the same time guaranteeing the complete reliability for which the name "Goldring" has stood for sixty years in record reproduction

GOLDRING "800" FREE FIELD
STEREO CARTRIDGE £12.7.6

tax paid


SPECIFICATION

Type
Frequency Response
Sensitivity
Separation

Load 100kCompliance 20 x 1
Stylus 0,0005
EffectIve Tip Mass 1 mg.
Tracking Weight 1-3c
Head Weight 8 grm
Vertical Tracking Angle 15°
Mu Metal Shield for hum protection.

Magnetic—(Free Field)
20 Hz—20 kHz
1 mv. per cm/sec.
25dB at 1kHz and nowhere
Jess than 15dB
100K—47kJohms
20 x 10—6 cm/dyne
0.0005" diamond replaceable
1 mg.
1—3 grms.
8 grms.
15°

GOLDRING'800'
FREE FIELD
STEREO CARTRIDGE





GOLDRING MANUFACTURING CO. (GREAT BRITAIN) LIMITED 486-488 High Road, Leytonstone, London, E.11

STUMP a new connector for the weight-and-space race

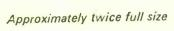
- a new connector specifically designed for a new Military project and for the race toward ever lighter, smaller equipment. It uses the very latest materials to achieve brand new standards in compact, efficient design. Just look at these features:

- 1. Glass filled Nylon housings and insulators for extreme light weight, high insulation properties and minimal
- 2. Compact design and positive coupling with the tip of one finger - low height feature making it ideal for use on portable equipment or as low voltage, medium power connectors.
- 3. "Split shell" construction of cable unit housing for ease of wiring. Elimination of strain on cable joint by means of right-angle contacts.

4. Crimp type contacts in cable unit, with full width cable clamp and sealing grommet.

The Stumpi range is a new conception in design, fully sealed, meeting the requirements of DEF.5325, and is initially available in three shell sizes with nominal contact ratings of 5, 20, 40 and 60 amps.

> THERE IS A THORN CONNECTOR FOR EVERY PURPOSE!



THORN SPECIAL PRODUCTS LTD, Great Cambridge Road, Enfjeld, Middlesex, Tel: 01-363 5353 Telex: 263201-2-3- A subsidiary company of THORN BENDIX LIMITED



MF1000





G18C

Celestion POWER



loudspeakers for the perfectionist

—for guitars and organs

Write for Catalogue No: RCS162

Rola Celestion Ltd.

Ferry Works, Thames Ditton, Surrey, England. Telephone: 01-398 3402 Telex: 266135

WW-069 FOR FURTHER DETAILS

VARIABLE-HIGH CURRENT SMOOTHED POWER SUPPLIES WITH ACCUMULATOR PERFORMANCE FROM A.C. MAINS



250VRU/30/20 250VRU/60/10 250VRU/120/5 250VRU/240/2.5

PRICE: £131:5.0

FEATURES. Type 250VRU 30/20. 0-30 v. Continuously Variable up to 20A. RIPPLE CONTENT. Negligible. IMPEDANCE and REGULATION equivalent to accumulator performance SILICON RECTIFIERS. Inadvertent "SHORT" protection.

OVERLOAD CAPACITY. 200% for short periods. Supplied to M.O.Tech for servicing 28 v. aircraft instrumentation within B.C.A.R.*s. Ref. 10K CA3035. Suitable for "19" RACKMOUNTING.

FIXED OUTPUTS ALSO AVAILABLE. Smoothed 12 or 24 v. up to 24A. APPLICATIONS OPERATING AND SERVICING. Transistorised equipment e.g. 12-24 v Mobile Radio Telephone. D.C. motors, etc., direct from AC—WITHOUT THE USE OF ACCUMULATORS. AVOID THE EXTRA EXPENSE OF SUPER REGULATION YOU MAY NEVER NEED.

PRICES:

£14.16.0 to £88.4.0.

Please writ = to Department C3b for current literature.



BROWELLS LANE FELTHAM MIDDLESE X ENGLAND

LIMITED

Tel.: FELTHAM 4837-4242. 01-890-4837 4242

VALRADIO and STEREOSONOSCOPE are the registered trade marks of VALRADIO LIMITED.

WW 070 FOR FURTHER DETAILS

TELEPRINTERS · PERFORATORS REPERFORATORS TAPERFADERS



2-5-6-7-8 TRACK AND MULTIWIRE EQUIPMENT



ACCESSORIES

AUTOMATION AND COMPUTER PERIPHERAL

Picture Telegraph, Desk-Fax, Morse Equipment; Pen Recorders; Switchboards; Converters and Stabilised Rectifiers; Tape Holders, Pullers and Fast winders; Constant Synchronous and Phonic Motors; Tele-Rectifiers; Tape Holders, Pullers and Fast winders; Governed, Synchronous and Phonic Motors; Teleprinter Tables and Cabinets; Silence Covers; Distortion and Relay Testers; Send/Receive Low and High



Pass filters; Teleprinter.
Morse, Teledeltos Paper,
Tape and Ribbons; Polarised and specialised relays
and Bases; Terminals V.F.
and F.M. Equipment;

Telephone, Repeaters; Terminals V.F. Equipment; Transporters and Suppressors; Racks and Consoles; Plugs, Sockets; Key, Push, Miniature and other Switches Cords, Wires, Cables and Switchboard Accessories; Teleprinter Tools; Stroboscopes and Electronic Forks; Cold Cathode Matrics; Test Equipment; Oscilloscopes; Miscellaneous Accessories and Spares.



Gaiety Works, Akeman Street, Tring, Herts. Tel.: Tring 3476 (3 lines) Cables: RAHNO TRING STD: 044-282 TELEX 82362

WW-071 FOR FURTHER DETAILS

HF1300 Mk. 2





Celestion



loudspeakers for the perfectionist

-for high fidelity

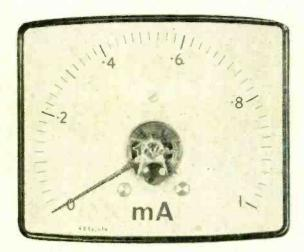
Write for Catalogue No: RCS 2002

Rola Celestion Ltd

Ferry Works, Thames Ditton, Surrey, England. Telephone: 01-398 3402

WW-072 FOR FURTHER DETAILS

GD974



240° and fyne

The outlook is always favourable when you specify panel meters from the 'Wide Angle' range of Taylor Fynelines. These new Fynelines feature clear visibility of a precisely-marked full 240° scale. You get shadowless readings and the proven Taylor moving-coil movement with a standard accuracy of $\pm 2\%$ f.s.d. ($\pm 1\%$ f.s.d. available). So set your course fair with 'Wide Angle' Fynelines.

Lance or 'knife edge' pointers are fitted and mounting arrangements are identical with existing Fyneline and Vista panel meters.

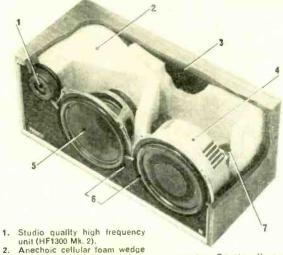
Complete technical and price details from Taylor Electrical Instruments Ltd, Montrose Avenue, Slough, Bucks. Telephone: Slough 21381. Telex 84429.



T5

WW-073 FOR FURTHER DETAILS

Just what is this ABR, that makes such a vital difference to the 'DITTON 15'?



and lining eliminates standing

High hysteresis panel loading material to eliminate structural resonances

Auxiliary Bass Radiator (ABR) -plastic foam diaphragm giving high rigidity and low mass; double roll suspension allowing excursions up to 1" with minimal distortion.

5. High compliance bass unit with

massive Ferroha II magnet structure for Optimum magnet damping and cone treated with damping layer viscous suppress resonances.

Units mounted flush to eliminate diffraction effects and tunnel resonances; covered by acoustically transparent grille cloth for maximum presence.

7. Full-L-C half-section Crossover network.

It's an interesting story and worth enquiring about. Fill in the coupon

Celestion

Studio Series

loudspeakers for the perfectionist

ROLA CELESTION LTD.

Ferry Works, Thames Ditton, Surrey

Tel: 01-398 3402

Please send me the full story on the Ditton 15'

NAME

ADDRESS_

GD 997

WW-074 FOR FURTHER DETAILS

Pinnacle the largest single valve independent

THIS IS WHAT

Make available the widest range of valves for commercial and industrial use. Give a personalised service based on

intelligence and speed.
Ensure that we only supply valves made by the world's foremost manufacturers.
Provide valves selected for your special needs.

Help out rapidly with that "awkward" valve that nobody

else seems to have heard of.
Specialise in European or
American types which are not
normally easily obtainable.
Rush you a small order, or
quote for a bulk requirement
—1's or 1,000's are all the same
to us.





IF I'D ONLY TRIED PINNACLE FIRST ...

Every valve in either widespread or specialised use in the fields of Entertainment, Industry, Education and Research will be found in our catalogue, together with its main equivalents, classification, and the Pinnacle "P" number under which it may be ordered.


Pinnacle

PINNACLE ELECTRONICS LIMITED ACHILLES STREET . NEW CROSS . LONDON S.E.14

Telephone: All Departments-01-692 7285 Direct orders-01-692 7714

WW-075 FOR FURTHER DETAILS







International jetliners have helped to close the supply line gap between the U.S.A. and users of American-made electronic components in most parts of the world. But it takes more than a fast airplane to achieve a high degree of speed and efficiency in international procurement and distribution of electronic components.

Milo International, with years of successful experience plus a full staff of highly trained specialists, is thoroughly skilled in the complex technology of world-wide distribution. From your first inquiry to accurate delivery and detailed follow-through, Milo is completely capable of handling the entire process. Import Certificates, Export Licenses, Customs Declarations, Certificates of Conformance, Export Packaging, Delivery Verifications—these and all other technical requirements of international commerce are coordinated to guarantee reliable performance in simplifying and expediting each of your orders.

For whatever you may need in electronic components from the U.S.A., Milo can satisfy your requirements with prompt delivery, at direct factory prices, from a huge stock of thousands of components made by the leading American manufacturers including this partial listing:

Amperex Amphenol Arrow-Hart & Hegeman Bourns Burgess Cannon Centralab Cinch-Jones Clarostat Cornell-Dubilier Corning Dale Electronics Delco Radio Eimac
Electrons, Inc.
Erie
General Electric
Hardwick Hindle
HIckok
I.T.T.
J.F.D.
Kings
Littelfuse
Mallory
Oak
Ohmite-Allen Bradley

R.C.A.
Raytheon
Simpson
Sola
Solitron
Sprague
Stancor
Superlor
Sylvania
Texas Instruments
Transitron
United Transformer
Vector
Xcelite

For immediate price and delivery quotations, contact Milo by mail, phone, cable or International Telex.



530 Canal Street, New York, N.Y. 10013 / Tel 212-233-2980 / Cable MILOLECTRO, N.Y. / Int'l. Telex 62528

germanium devices silicon devices packaged circuits film-attachment active devices custom-built microcircuits

INDUSTRIAL SEMICONDUCTOR **DEVICE MANUFACTURERS** AND SOLID STATE **ENGINEERS**

EXNING ROAD NEWMARKET SUFFOLK 'PHONE ONE 8 3381

Vewmarket TRANSISTORS LIMITED

Accurate and direct measurement of speed without coupling to moving parts

Resonant Reed

Ranges and combinations of ranges from 900 to 100,000 r.p.m.

Descriptive literature on FRAHM Tachometers and Frequency Meters is freely available from the Sole U.K. distributors:

ANDERS METER SERVICE

ANDERS ELECTRONICS LTD. 48/56 BAYHAM PLACE, BAYHAM STREET LONDON NW1 TEL: 01-387 9092. MINISTRY OF AVIATION APPROVED WW-078 FOR FURTHER DETAILS

TECHNICAL TRAINING by IN RADIO, TELEVISION AND ELECTRONIC ENGINEERING

First-class opportunities in Radio and Electronics await the I C S trained man. Let I C S train YOU for a well-paid post in this expanding field. ICS courses offer the keen, ambitious man the opportunity to acquire, quickly and easily, the specialized training so essential to success. Diploma courses in Radio/TV Engineering and Servicing, Electronics, Computers, etc. Expert coaching for:

- INSTITUTION OF ELECTRONIC AND RADIO ENGINEERS.
 C. & G. TELECOMMUNICATION TECHNICIANS CERTS.
 C. & G. ELECTRONIC SERVICING
- * R.T.E.B. RADIO AND TV SERVICING CERTIFICATE,
- RADIO AMATEURS EXAMINATION.
- P.M.G. CERTIFICATES IN RADIOTELEGRAPHY.

Examination Students Coached until Successful.

NEW SELF-BUILD RADIO COURSES Bulld your own 5-valve receiver, transistor por and multi-test meter—all under expert tuition. portable, signal generator

POST THIS COUPON TODAY and find out how ICS can help YOU in your career. Full details of ICS courses in Radio, Television and Electronics will be sent to you by return mail.


MEMBER OF THE ASSOCIATION

OF BRITISH CORRESPONDENCE COLLEGES.


INTERNATIONAL	International Correspondence Schools Dept. 222), Intertext House, Parkgate Road London, S.W.II.
CORRESPONDENCE	NAME
SCHOOLS	ADDRESS
WHOLE WORLD OF KNOWLEDGE	***************************************
AWAITS YOU!	2.68

WW 079 FOR FURTHER DETAILS

WW-077 FOR FURTHER DETAILS



a unique sound mixing system...





KONGSBERG VAPENFABRIKK KONGSBERG NORWAY

Head office and plant: Kongsberg, Norway

Tel.: Kongsberg 37, telex: 1491, cable: Våpenfabrikken, Kongsberg

57

Oslo office: Drammensveien 40, VII

Tel.: Oslo 56 67 70, telex: 1114, cable: Konsern, Oslo

Central European office: Kongsberg Våpenfabrikk, Bonn

Walter Flex Strasse 1, West Germany

Tel.: Bonn 27 422, telex: 88 65 05, cable: Korakontor, Bonn

WW-080 FOR FURTHER DETAILS

Take a leaf from our book



and send for your copy of the new REGAVOLT catalogue

36 pages packed with detailed information on the widest range of variable transformers made by a single manufacturer in Europe. All listed standard models are in stock for immediate delivery from our trade counter or by mail order, and are backed by a year's guarantee and a first class repair and replacement service.

Ask for list MT/625 (3rd Edition) NOW!



THE BRITISH ELECTRIC RESISTANCE COMPANY LTD. Queensway, Enfield, Middlesex. Tel: 01-804 2411 Telex: 263194

WW-081 FOR FURTHER DETAILS

LOUDSPEAKERS for every purpose



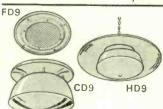


High Flux high quality, wide frequency, highly sensitive Cone units.

Cabinet speakers contemporary styling -painted and oak veneer types








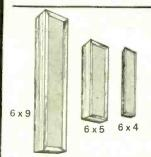
Circular Diffuser patterns

surface, flush and suspension types

Projector loudspeakers

Re-entrant and Exponential types for fixed and mobile use





Column loudspeakers

wood-cased and fibre glass types for indoor and outdoor use.



Grampian SOUND EQUIPMENT

-integrity that you hear

Send for leaflet giving full details-

GRAMPIAN REPRODUCERS LTD., Hanworth Trading Estate, Feltham, Middlesex. 01-894 9141

WW-082 FOR FURTHER DETAILS



CREI CAN BE YOUR EDUCATIONAL LADDER.

to an exacting, exciting and rewarding career. Why? Because CREI offer the most up-to-date home study programmes closely related to the problems of industry and including the latest technological developments and advanced ideas.

No standard text books are used—these are often 2 years out-of-date when printed.

CREI Lesson material contains certain information not published elsewhere-is kept up-to-date continuously. (Over £50,000 is spent annually in revising text material.)

Step-by-step progress is assured by the concise, simply written and easily understood lessons.

Each programme of study is based on the practical applications to and specific needs of the Electronics Industry.

CREI PROGRAMMES ARE AVAILABLE

Electronic Engineering Technology Industrial Electronics for Automation Computer Systems Technology Nuclear Engineering

Mathematics for Electronic Engineers Television Engineering Radar & Servo Engineering

City & Guilds of London Institute: Subject 49 and Advanced Studies Subject No. 300. Over 40 years of experience—20,000 students now taking CREI courses throughout the World

CREI THE EDUCATIONAL LADDER TO SUCCESS

C.R.E.I. (London) Walpole House, 173-176 Sloane Street, London, S.W.1.

WW-083 FOR FURTHER DETAILS

1	PO	ST	TI	HIS	CC	UP	ON	TO	DAY			
	WIT	HOU	T OF	LIGA	TION)	OR M FULL BY Y	DET	AILS	OF TH	AND E ED	ENTIRE	EY
ŀ	HAN	Œ										
	ADD	RES	S									
	ELE	CTR	ONIC	S EX	PERIE	NCE			******			
	***											/**
	C.R WA	.E.I.	(LO	NDON) (DE)	PT. W	W101 LOANI	E STRI	EET, S.	 .W.1.		



AUDIO LABORATORY INSTRUMENTS

LOW DISTORTION OSCILLATOR (Series 2)

An instrument of high stability providing very pure sine waves, and square waves, in the range of 5 Hz to 500 kHz. Hybrid design using valves and semiconductors.

Specification

Frequency coverage: Output Impedance:

5 Hz-500 kHz (5 ranges) 600 Ohms.

Output Voltage:

10 Volts r.m.s. max.

Output Attenuation: Sine Wave Distortion: 0-110 dB continuously variable. 0.005% from 200 Hz to 20 kHz increasing to 0.015% at 10 Hz and 100 kHz.

Square Wave Rise Time: Monitor Output Meter:

Less than 0.1 microseconds. Scaled 0-3, 0-10, and dBm. 100 V.-250 V. 50/60 Hz.

Mains Input: Size:

174×11×8in.

Weight: Price:

25 lb.

£125.

Rack mounting version available.

DISTORTION MEASURING SET (Series 2)

A sensitive instrument for the measurement of total harmonic distortion, designed for speedy and accurate use. Capable of measuring distortion products as low as 0.002%. Direct reading from calibrated meter scale.

Specification

Frequency Range: Distortion Range:

20 Hz-20 kHz (6 ranges) 0.01%-100% f.s.d. (9 ranges) 100 mV.-100 V. (3 ranges)

Sensitivity: Meter:

Square law r.m.s. reading.

Input Resistance: High Pass Filter:

100 kOhms. 3 dB down to 350 Hz.

3 dB down to 35 Hz.

Frequency Response:

±1 dB from second harmonic of rejection frequency to 250 kHz

Power Requirements:

Included battery. 171 × 11 × 8in.

Size:

Weight:

15 lb.

Price: £90. Rack mounting version available.

VOLTMETER (new item)

A transistor operated voltmeter satisfying the requirements for audio frequency measurement.

Specification

Sensitivity:

I mV.-300 V. f.s.d. (12 ranges)

Calibration Accuracy: Frequency Response: Input Impedance:

2% f.s.d. +1 dB. 10 Hz-500 kHz. I MOhm. I mV.-300 mV.

Meter Scaled:

10 MOhm. 1 V.-300 V. 0-3, 0-10, and dBm. Included battery.

Power Requirements: Size:

 $11\frac{1}{2} \times 6\frac{1}{2} \times 6$ in. 7 lb.

Weight: Price:

£35.

RADFORD LABORATORY INSTRUMENTS LTD

Ashton Vale Road Bristol 3


WW-084 FOR FURTHER DETAILS

Those transistors cost money! Protect them!!

36A SPACESAVER DRAWER UNIT 42" high, 241 migh, 241

wide, 12" deep. 36 drawers each 3" high, $5\frac{1}{4}$ wide, $10\frac{7}{8}$ deep, with identification cards.

(CARRIAGE FREE) £12.0.0 BRAND NEW



12A POPULAR DRAWER

UNIT 9" high, 35" wide, 12" deep. 12 drawers each 3" high, 5\frac{1}{4}" wide. 10% deep, with identification cards. Ideal for shelf or table-top.

£4.15.0 BRAND NEW



ORDER NOW

Send for FREE catalogue of our complete range of storage equip-

pacesetters in storage equipment

INDUSTRIAL SALES DIVISION



Eagle Steelworks, Heywood, Lancs. Tel: 69018 London: 25/27 Newton St. WC2. Tel: 01-405-7931

Please send 36A Spacesaver Drawer Unit

12A Popular Drawer Unit


Tick where applicable and send cash with orders under £5

ADDRESS

E29

WW-085 FOR FURTHER DETAILS

METER PROBLEMS?



A very wide range of modern design instruments is available for 10/14 days delivery.

Full information from:

HARRIS ELECTRONICS (London) LTD. 138 GRAYS INN ROAD, W.C.1 Phone: 01/837/7937

WW-086 FOR FURTHER DETAILS

The new JT makes ou wonder how small a connector can get



No connector could be more appropriate to modern space-saving requirements than the new JT. It's lighter, shorter and considerably more compact than anything of its type at present available. Simply designed (with fewer components) and precision made, the JT sets an entirely new standard in reliability for connectors. It is at home in conditions ranging from cryogenic to high temperature, offering much greater freedom to designers in many different fields.

AVAILABLE NOW – with up to 128 contacts in less than 1½" diameter.

Already in use on over 80 international projects.

JTA – general duty types. JTC – Pressurised styles.

JTG – for RFI protection. JTH – Hermetically sealed.

JTP – for potting. JTRE – Crimped contacts.

JTS – for high temperatures. JTL – 100% scoop proof.

There is a Thorn connector for every purpose!



THORN SPECIAL PRODUCTS LIMITED Great Cambridge Road, Enfield, Middlesex. 'Phone: 01-363 5353; Telex: 263201-2-3

APII




THE ANTEX CN 240 15 WATT FOR ABSOLUTE PRECISION

Designed as the ideal instrument for continuous production work on printed circuits, transistors, micro-miniature assemblies etc., the CN 240 is the most widely used iron in the Antex range. It's well-balanced yellow handle is to be seen in electronics factories and on production lines all over the world. Fitted with a 3/32" Ferraclad bit as standard, there is a range of 17 other interchangeable bits of differing shapes and sizes available to make the CN truly the most versatile iron of its type.

*The full Antex range of Precision Soldering equipment is detailed in the 16-page Antex catalogue - SEND TODAY FOR YOUR FREE COPY.



The CN is one of a range of Fine Precision Soldering tools and equipment by Antex



Model ESS
De-Soldering Tool
£4.4.0d.
(Complete with foot
pump £4.19.6d.)



ANTEX LTD., GROSVENOR HOUSE, CROYDON CR9 1QE
TELEPHONE: 01-686 2774
WW-088 FOR FURTHER DETAILS



Armstrong

high fidelity sound

series 27 TUNER-AMPLIFIERS for the BUDGET SYSTEM



127 STEREO TUNER-AMPLIFIER (illustrated) £40.1.6

127M MONO TUNER-AMPLIFIER £29.18.9

227M MONO TUNER-AMPLIFIER £40.1.6

OPTIONAL CASE, teak and vinyl hide £3.15.9

Three tuner-amplifiers, identical in size and similar in styling, each with the same high performance AM-FM Tuner incorporated. The 227M provides 10 watts power output whilst the 127M, with 5 watts output, is designed for those whose power requirements are more modest. The 127 is the stereo version of 127M, having two amplifiers, each of 5 watts output. All three have similar facilities; pick-up and tape inputs, tape recording output, bass and treble tone controls.

For full details and technical specifications of all models, including the new series 400, plus list of stockists, post coupon or write mentioning 2WW68.

ARMSTRONG AUDIO LTD., WARLTERS ROAD, N.7 Telephone 01-607 3213

Name	
Address	

2WW68

WW-089 FOR FURTHER DETAILS

This is an illustration of sixty-two different power units




.65


Concealed behind this $4\frac{3}{8}$ " x $5\frac{1}{8}$ " front panel is a standard range of parts manufactured in large quantities, resulting in low production costs. The saving is passed on to you without affecting the superior performance and high reliability. For example, you can have a pre-set unit in the range 11 to 28 volts at 4 amps for as little as £34.

The 62 units in the new Series 30 range cover voltages from 0 to 500 with output currents up to 10 amps, depending on the voltage. A choice of protection circuits is available including 'crowbar' for your integrated circuits.


For complete details of this new approach to power supply design send for Series 30 full-colour folder and price list.



A.P.T Electronic Industries Ltd. Chertsey Rd., Byfleet, Surrey. Tel: Byfleet 41131.



■ More scope—D.C. X-Amplifier standard ■ Only £55 in the U.K. ■ Large 5" screen—Bright trace ■ Small size—low weight ■ DC-3Mc/s—100mV cm sensitivity ■ Auto sync and trigger level control ■ Easy to use oscilloscope ■ Ideal for inspection, production control, transistor testing, training, monitoring etc. ■ Specification leaflet ready for you RIGHT NOW! *Serviscope is a registered trade mark of Telequipment Ltd.



by the proved performance of well over 15,000

S51A's in use throughout the world.

TELEQUIPMENT LIMITED · 313 CHASE ROAD · SOUTHGATE · LONDON N.14 · TELEPHONE: 01-882 1166

Editor-in-chief:

W. T. COCKING, F.I.E.E

Editor:

H. W. BARNARD

Technical Editor:

T. E. IVALI

Editorial Assistant

B. S. CRANK

Drawing Office:

H. J. COOKE

Production:

D. R. BRAY

Advertisements:

G. BENTON ROWELL

J. R. EYTON-JONES

Iliffe Technical Publications Ltd., Managing Director: Kenneth Tett Editorial Director: George H. Mansell Dorset House, Stamford Street, London, S.E.1

Subscribers are requested to notify a change of address four weeks in advance and to return wrapper bearing previous address.

© Iliffe Technical Publications Ltd., 1968. Permission in writing from the Editor must first be obtained before letterpress or illustrations are reproduced from this journal. Brief extracts or comments are allowed provided acknowledgement to the journal is given.

VOLUME 73 No. 14 PRICE: 3s.

FIFTY-SEVENTH YEAR OF PUBLICATION

Wireless World

ELECTRONICS TELEVISION, RADIO, AUDIO

FEBRUARY 1968

665	Technical Manpower	
666	Portable 1-MHz Frequency Standard	by L. Nelson-Jones
672	Distortions Inherent in P.W.M.	by K. C. Johnson
677	Log-Periodic Television Aerial	
678	Transistor Rationalization	by T. D. Towers
682	European Space Research	
684	GaAs Miniature Radar	
685	Acousto-electric V.H.F. Transmitter	
693	Emitter-coupled Emitter-timed	
	Multivibrators—2	by G. B. Clayton
696	The Simple Transistor Equivalent Circuit and the Impedance Transforming Node	by R. V. Leedham
699	Pin-board Construction	by G. W. Short
701	Ferrite Aerial Receivers	by R. S. Roberts
702	Miles-per-Gallon Meter	by D. J. Grover
705	Point-to-Point Review 1967	by D. Wilkinson
709	Demonstrating Rectifier Action in Slow Motion	by T. Palmer

SHORT ITEMS

671	Further Notes on "V.H.F. Signal Generator"
692	Computer-aided Circuit Construction
692	Monolithic F.M. Discriminator
692	Picosecond Pulses Observed in Q-switched Lasers
707	Advice on Materials Technology

REGULAR FEATURES

6 6 5	Editorial Comment	698	World of Amateur Radio
683	Books Received	700	H.F. Predictions
686	World of Wireless	706	Literature Received
688	Personalities	707	Literature Received News from Industry New Products
690	Letters to the Editor	710	New Products
692	Technical Notebook	718	February Meetings

PUBLISHED MONTHLY (3rd Monday of preceding month). Telephone: 01-928 3333 (70 lines). Telegrams/Telex Wiworld Hiffepres 25137 London. Cables: "Ethaworld, London, S.E.1." Annual Subscriptions: Home; £2 6s 0d. Overseas: £2 15s 0d. Cunada and U.S.A.; \$8.00. Second-Class mail privileges authorised at New York N.Y. BRANCH OFFICES BIRMINGHAM: 401. Lynton House, Walsall Road, 22b. Telephone: Birchfields 4838. BRISTOL: 11 Marsh Street, 1, Telephone: Bristol 21491/2. COVENTRY: 8-10, Corporation Street. Telephone: Coventry 25210. GLASGOW: 123, Hope Street, C.2. Telephone: Central 1265-6. MANCHESTER: 260, Deansgate, 3. Telephone: Blackfriars 4412. NEW YORK OFFICE U.S.A.: 300 East 42nd Street, New York 10017. Telephone: 867-3900

BRIMAR offers the most comprehensive range of monitor tubes in the country, together with the widest selection of phosphors.

The tubes range in size from 5" to 23". They can be used for television camera viewfinders, studio quality monitors, data displays and closed circuit television – twenty tubes in all I. They have been designed to give maximum resolution under high ambient lighting conditions.

A variety of mounting and implosion protection methods, including self protection bonded glass faces are available from BRIMAR who are Britain's leaders in implosion protection.

Common features include magnetic deflection, electrostatic focus and aluminised screens.

The phosphors. In addition to the standard type for television, a wide selection of others is available offering varying degrees of persistence and colour.

...OR A MORE PERSONALISED SERVICE!

Every BRIMAR tube is backed by a first-class technical service and assistance on any type of problem involving its use in monitors – from special characteristics to circuit design. BRIMAR engineers are always available – contact is on a personal basis. Please telephone or write for full details.



Thorn-A.E.I. Radio Valves & Tubes Ltd. 7 Soho Square, London W1. Telephone: 01-437 5233

WW-097 FOR FURTHER DETAILS

14 495

Wireless World

ELECTRONICS, TELEVISION, RADIO, AUDIO

Technical Manpower

THE present shortage of scientists and technologists in the electronics industry, and the increasing demand for them, are highlighted in a recently issued study* by the Manpower Research Unit of the Ministry of Labour. This fact is widely known, of course, and is borne out by the enticingly worded display advertisements in the technical and lay press; indeed one company has said that it can cost a year's

salary in advertisements to fill one vacancy!

This manpower study was conducted among 36 firms who, between them, have on their payrolls about 70% of the industry's 370,000 or more employees. The 72page report covers the whole occupational structure of the industry and it is significant that scientists and technologists account for 6%, and technicians 6% of the industry's employees. In the capital goods sector the two categories each account for some 11%. (These figures contradict the usually quoted ratio of four technicians to each technologist.) Moreover, although the estimated total increase in staff over the five years from 1965 to 1970 is expected to be 28% the increase in scientists and tech-

nologists in the capital goods sector is foreseen as 49%.

It is obvious therefore that the present situation is unlikely to change for some time to come unless something can be done to encourage young people of both sexes to see a future in engineering. This note was struck forcefully by Major General Sir Leonard Atkinson in his recent I.E.R.E. presidential address. He said "If we [as a nation] are to survive and prosper we must reverse the accent on classical education and turn more to science and engineering. . . . The excitement of creating new tools . . . can only be engendered by stimulating a love of mathematics and physicsnot by revering Latin and Greek, which, however commendable in humanistic studies, will never create . . . a transistor. . . . I believe that the newer places of learning should concentrate on courses and degrees in engineering and technology rather than trying to emulate the pattern of degrees in general science which suited the country's needs when older universities were established." This concern is also voiced in the Manpower report which records that several companies have expressed disquiet that some of the technological universities have been developing along more academic lines and losing, or loosening, their links with industry.

Little reference is made in the Manpower report to the question of the "brain drain" but Sir Leonard aphoristically sums up the present situation in the phrase

"brains are like hearts-they go where they are appreciated"!

One large organization is quoted in the Ministry's study as saying "We cannot make use of arts graduates as scientists and technologists." However, the report adds, "it seems possible that there is scope for some replacement of scientific and technological manpower by suitable arts graduates, at least in some areas that are not 'technical'". Having elected to take an arts degree, is one to be debarred from making a contribution in a technological industry? After all, the ability to think analytically is not confined to science graduates. The arts graduate would obviously not want to take an engineering degree course, but could not postgraduate reorientation or conversion courses be devised by the colleges of technology which would help to equip the arts man for an If this were done we might well find many of the long-standing engineering post? vacancies in engineering filled.

VOL 73 NO 14 FEBRUARY 1968

* "Manpower Studies No. 5: Electronics" H.M.S.O.

Portable 1-MHz Frequency Standard

By L. NELSON-JONES, A.M.I.E.R.E.

Uses crystal oscillator phase locked to 200 kHz B.B.C. Droitwich transmission

THE increasing accuracies being demanded in the generation and measurement of radio frequencies, together with the increasing use of digital frequency measuring instruments, make a frequency standard a necessary part of most laboratories today. The degree of accuracy required will naturally depend on the work in hand, and a number of types of standard are currently employed. These range from simple crystal or tuning fork oscillators to highly stable lenticular or Essen Ring crystal oscillators with elaborate temperature control, and for the very highest accuracies atomic standards are used. In addition, a number of transmitters radiate standard frequency transmissions throughout the radio spectrum, and for a very full treatment of this subject the author would refer readers to the excellent Wireless World article by J. McA. Steele*.

The l.f. and v.l.f. transmissions are most suitable for general use as frequency standards, and of these the 200 kHz transmission of the B.B.C. Radio 2 programme from the Droitwich transmitter is in many ways the most useful, since it is a continuous transmission and is not keyed or interrupted as many other transmissions are.

It is possible to use the 200 kHz transmission direct as a standard, with sufficient amplification and successive limiters to remove the amplitude modulation. The author has seen such a specially built receiver which

* "Standard Frequency Transmissions" by J. McA. Steele, Wireless World, Sept. 1967, p. 443.



Laurence Nelson-Jones, who is 38, is now a principal engineer with the Data Equipment Division of the Plessey Automation Group at Poole, Dorset, but he has spent the major part of his career (1953-65) with Kelvin Hughes which he joined after National Service in the R.A.F. At Plessey he is working on computer peripheral equipment, having previously spent a short time with S.T.C. at Basildon on p.c.m. repeater design.

successfully used this method and which "piped" a standard 100 kHz signal through a group of laboratories.

An alternative for removing the modulation from the generated standard frequency is to compare the phase of the standard frequency transmission with the phase of a local oscillator and use the output of the phase comparator to control the local oscillator frequency so that it is locked to the standard transmission. The phase-lock system may then have a sufficiently long response time that it does not respond to the instantaneous phase modulation caused by the amplitude modulation of the transmitted carrier, and so the local oscillator will be free from the effects of this modulation.

The type of local oscillator used is of little importance so far as long term accuracy is concerned since the oscillator is locked to the transmission, but so far as short term accuracy is concerned a crystal oscillator is much to be preferred, for the following reasons: First, because of the narrow resonance bandwidth of the crystal, it will not respond to any but the slowest changes in the frequency control circuit, and it thus assists materially in removing the effects of carrier modulation. Secondly, because of the narrow "pull-in" range of such an oscillator, quite a good frequency standard is still available even if the standard frequency transmission should fail.

The portable frequency standard described uses a 1 MHz crystal oscillator, together with a variable capacitance diode and a blocking-oscillator divider (÷5) in a phase-lock loop. A sampling technique is used rather than a phase sensitive detector. The frequency of the output is that of the crystal (1 MHz) but the output is provided by a non-saturating emitter coupled multivibrator locked to the crystal frequency. The output pulses are of 120 ns width, with fast rise and fall times. The instrument is battery operated. Fig. 1 is a block schematic showing the main functional units of the frequency standard. A complete circuit diagram is given in Fig. 2.

200 kHz receiver.—A ferrite rod aerial 8 inches long is contained in the paxolin tube forming the handle above the unit (see photo). This handle also contains the tuning capacitors for the ferrite rod, and the trimmer is accessible through a small hole in the rear of the tube.

The coupling coil of the aerial is connected to the receiver through a coaxial cable. The ferrite rod must, of course, be mounted clear of the case in this way in

666

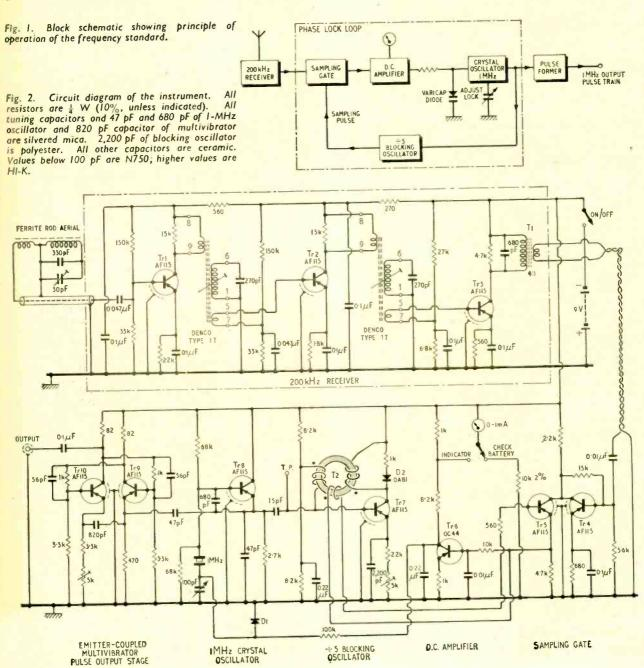
WIRELESS WORLD, FEBRUARY 1968

order to avoid screening from the case, and instability caused by pick-up from the internal circuitry. The aerial rod used is the type made for the "Contessa" portable receiver, with the medium wave and car coupling coils discarded. (This item together with the other tuning coils, the crystal, etc., may be obtained from Henry's Radio Ltd.) It is important to ensure that, as the tuning and the coupling coils of the ferrite rod are wound over one another, the earthy ends of the two windings are adjacent, or the losses and stray capacitances of the coils will be very serious.

The first two stages of the receiver are conventional grounded-emitter r.f. amplifiers. These stages are,

however, run at only about 600-700 µA of collector current, so that their gain is less than the maximum available from such a stage. This reduction of gain ensures a high margin of overall stability in the receiver, and avoids the necessity for neutralization. The 15kΩ damping resistors across the primary windings of both stages are required, not to damp the tuned windings themselves, but to prevent oscillation of the stages at the self-resonant frequency of the primary windings which are very loosely coupled to the main tuned winding. The damping resistors have little effect on the gain at 200kHz.

The third stage of the receiver (Tr3) is also of the



WIRELESS WORLD, FEBRUARY 1968

grounded-emitter type, but the load is a tightly coupled tuned transformer connected directly in the collector circuit. No adjustment of the tuning is provided as the working Q of the transformer is 3. The tolerances of the components therefore have little effect on the resonant impedance of the transformer. The secondary of the transformer is coupled by a twisted pair to the driver stage of the sampling gate.

The transformer (T1) is wound on a Denco iron-dust pot core assembly Type 10D. The primary winding,

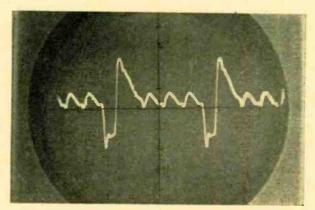


Fig. 3. Frequency divider waveform. $x = 1 \mu s/div.$ y = 1 V/div.

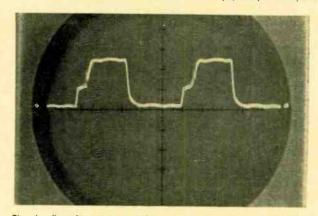


Fig. 4. Sampling gate waveform. $x = 1 \mu s/div.$ y = 2 V/div.

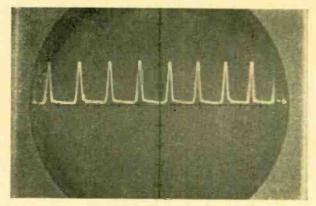


Fig. 5. Output palse waveform. $x = 0.6 \mu s/div$. y = 0.5 V/div.

(On above reproduced photos, div. = 0.5 cm approx.)

of 160 turns of 40 s.w.g. enamelled copper single silk covered wire, is wound with 100 turns in one of the outer slots and 60 turns in the centre slot of the bobbin. The secondary is wound with 40 turns of 34 s.w.g. enamelled copper wire in the other outer slot. These windings give a primary inductance of lmH. The iron dust adjusting core may be fitted if desired but, as has been said, it will have little or no effect on the gain due to the low working Q.

1 MHz crystal oscillator.—The circuit operates at the fundamental parallel resonance of the crystal, which is an S.T.C. Type 4044 (AT cut). An adjustable capacitor is included in series with the crystal so that the oscillation frequency may be pulled to exactly 1 MHz. The variable capacitance diode D1 is also connected at this point. The variable capacitance is mounted on the front panel so that the phase-lock may be adjusted.

A number of diode types were tried as reverse biased variable capacitance devices, since no diode specially selected for this purpose was available at the time. Standard diode types range in effective capacitance from the 200-500 pF of the 400 mW zener diodes to only 1-4 pF of such high speed diodes as 1N914 and 1N916. It was found that a diode with a suitable range of capacitance for this application could be found among the smaller rectifier diodes such as OA200, OA202, 1S120 series, and 1S130 series, CV7040, etc. An OA200 was used in the prototype. The electrical Q of such diodes is probably not high, but as the oscillator is fairly tightly coupled the effect of the diode being connected is negligible, nor is the amplitude greatly affected by the amount of reverse bias applied to the diode.

Blocking oscillator frequency divider.—A number of locked divider circuits were tried, but that used² was found most suitable on a number of counts: (1) It is very stable, and is relatively unaffected by temperature and voltage variations. (2) The variable resistor is at earth potential on one side, making it easier to bring this control out. (3) The use of a blocking oscillator enables a suitable sampling pulse to be generated directly.

The divider is coupled to the crystal oscillator through a small capacitor, and the waveform at the base is available on a socket on the rear panel for adjustment purposes together with the $5k\Omega$ variable resistor of the divider circuit. The waveform is shown in Fig. 3, as it appears when set to the correct division ratio.

The transformer T2 is wound on a Mullard ring core Type FX1593 (obtainable from Henry's Radio Ltd.) or FX308, nylon coated. If the uncoated core FX1593 is used, it should first be covered with a layer of insulation, as the abrasive nature of the ferrite quickly strips the enamel from the wire in winding. In the prototype the core was first wound toroidally with very narrow strips of paper "masking" tape.

The primary (collector) winding is of 25 turns of 34

The primary (collector) winding is of 25 turns of 34 s.w.g. enamelled copper wire and occupies about a third of the periphery of the core, wound as a single layer.

The secondary (base) winding is of 12 turns of 34 s.w.g. enamelled copper wire, also wound as a single layer adjacent to the primary.

The coupling winding to the sampling gate is of 6 turns of 34 s.w.g. enamelled copper wire, wound in a single layer in the remaining space.

In the prototype a 4 B.A. nylon screw was then passed through the centre aperture and secured in place by a nylon nut. The whole assembly, except for the remaining thread, was then dipped in cellulose enamel to lock

the wires in position. (An equally suitable coating would be obtained with one of the polyurethane varnishes.) The excess thread was then used to mount the toroidal transformer onto the chassis with a second nut.

The phasing of the windings, together with the relative position of the windings, is indicated on the circuit

diagram (Fig. 2).

Sampling gate and d.c. amplifier.—The driver stage of the sampling gate (Tr4) is a conventional grounded emitter stage, with a degree of d.c. feedback since the base bias potentiometer is connected to the collector. This configuration does not result in any great degree of a.c. feedback since the source impedance is low (around 300 \Omega). In normal operation in the Bournemouth area, where the 200 kHz signal is none too strong, this stage is driven fully into limiting; indeed full limiting takes place in this stage over nearly the whole of the 360° of rotation of the receiving aerial. Only near the two nulls in the response is there any appreciable reduction in the signal fed to the sampling switch (Tr5).

At full signal the collector potential of Tr4 swings between -2.4 V and -7.4 V. The waveform at this

point is shown in Fig. 4.

The notch in one side of the waveform is due to the loading effect of the sampling switch during the sampling period, and is typical of the waveform when phase-lock

is established.

The sampling switch Tr5 is brought into conduction for approximately 1 μs every 5 μs by the sampling pulse generated in the blocking oscillator divider. This pulse is applied through a limiting resistor between the base and emitter of Tr5. During the sampling period, there-fore, the emitter circuit of Tr5 is connected to the collector of Tr4. The average d.c. potential at the collector of Tr4. The average d.c. potential at the emitter of Tr5, after smoothing by the RC network feeding this level to Tr6, is approximately a fifth of the potential of the collector of Tr4, and will therefore vary between approximately -0.5 V and -1.5 V, depending on the relative phase of the sampling pulse and the 200 kHz signal at the collector of Tr4. The gain of the d.c. amplifier Tr6 is determined by the ratio of the collector load to the emitter resistor, and with the meter in circuit is approximately eight times. Thus the collector potential of Tr6 will vary from the "bottomed' state which is just reached when the collector is at -1 V up to about -6.5 V at minimum base input.

The potential at the collector of Tr6 is applied to the reverse biased diode D1 through a $100\,\mathrm{k}\Omega$ resistor to afford isolation between the d.c. amplifier and the crystal oscillator, and to minimize the loading on the

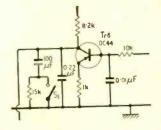
crystal oscillator.

Output pulse generator.—The output pulses are generated by a non-saturating emitter-coupled multivibrator locked to the crystal oscillator frequency through the small coupling capacitor between the emitters of Tr8 and Tr9. The lock-in of the stage is set by the variable

emitter resistor of Tr10.

The output pulse at the collector of Tr10 is of approximately 1 V amplitude and is positive-going. An almost identical negative-going pulse is available at the collector of Tr9 if required. The output waveform as viewed on the author's oscilloscope (of 4.5 MHz bandwidth and 80 ns risetime) is shown in Fig. 5. The pulse has, however, been examined on an oscilloscope of 4.5 ns risetime, when the pulse was seen to be rectangular in shape. The risetime (10-90%) was 20 ns, and the falltime 30 ns. There was a slight overshoot on leading and trailing edges. Unfortunately no camera was available at the

Fig. 6. Modification to d.c. amplifier output circuit for obtaining higher short-term accuracy.



time to record the waveform. If this pulse is to be conveyed over any distance it should be coupled via 75-80 Ω coaxial cable terminated at the receiving end, or the waveform will be hopelessly mutilated, and the

harmonic content greatly reduced.

An effect was observed on the wide-band oscilloscope which confirms the finding of appreciable though small harmonics in the output pulse waveform at 200 kHz intervals. It was observed that if the scope was triggered at a speed which was a multiple of $5\,\mu s$ then the trace was sharp, whereas if it was triggered at another speed the pulses were very slightly blurred due to a cyclical phase modulation of the 1 MHz crystal oscillator by the blocking oscillator divider operating at 200 kHz. Something of this effect is just about visible in Fig. 5 where the base of each fifth pulse is slightly different.

In practice the effect is of little consequence, the main effect being to give harmonics in the output at 200 kHz intervals in addition to the main ones at 1 MHz intervals. If, however, the effect were felt to be undesirable it could largely be eliminated by placing a buffer stage between the crystal oscillator and the blocking

oscillator divider.

The choice of a narrow pulse for the ouput was made in the interests of equality of harmonic levels at the even and odd harmonics. A blocking capacitor is included in the output lead to prevent damage to the 82 \Omega collector load from short circuiting of the output terminals.

Setting-up procedure.—As will be seen in the photograph on page 666, there are three controls on the front panel. An on/off switch is on the left. A meter switch adjacent to the meter permits a check of the battery voltage in the upper position and connects the meter as a phase-lock indicator in the lower position. (The meter used on the prototype had a right-hand zero.) The large dot on the meter scale merely indicates a suitable setting for the pointer when setting the phase-lock, it being the average of optimum settings at minimum (7 V) and maximum battery voltage. The third, rotary, control is the variable capacitor of the crystal oscillator used to set the phase-lock.

To set up the instrument correctly the knob is slowly turned from left to right when the beat seen on the meter wilf slowly drop in frequency until at about 1 Hz the beat will cease suddenly. Further movement of the knob moves the pointer of the meter over the scale until at the limit of the phase-lock range the meter suddenly starts beating again, the frequency rising as the knob is further turned. The correct setting is achieved by turning the knob to the position where the oscillations first cease, and then further adjusting the knob until the pointer of the meter is over the centre of the scale (at the dot mentioned above). Normally if this setting is not disturbed the unit can be switched off, and then on again, when it will drop back into correct lock within

about 1 second.

Accuracy.—The 0.22 µF capacitor at the collector of Tr6 provides additional smoothing of the voltage fed to variable capacitance diode D1, but it is of insufficient capacitance to eliminate any residual modulation present in the 200 kHz waveform of the collector of Tr4, and hence present in the voltage of the collector of Tr6. The effect of residual modulation is to cause short-term

Internal view of the frequency standard, showing 200 kHz receiver that also appears below (Fig. 8). Fig. 8. The 200-kHz receiver separated from the instrument.




Fig. 9. Circuit wiring in the 200-kHz receiver.

phase modulation of the 1 MHz output and hence to reduce the short-term accuracy. Since the total pull-in range of the phase-lock loop is only about 2Hz the effect of this residual modulation (usually less than 10 9 peak-peak) is only a fraction of a hertz at the 200 kHz rate, or less than one hertz at 1 MHz.

The accuracy is thus better than one part in 106 over a period of one second (or about three parts in 10° if the signal does not produce full limiting at the collector of Tr4). Over a period of 10 seconds it is one part in 107, over 100 seconds one in 108, and so on. The longterm accuracy is, of course, the accuracy of the transmitted carrier, i.e., five parts in 10¹⁰, with a drift rate of

less than one in 1010 per day3.

The size of the capacitor at the collector of Tro cannot be greatly increased, or it will be found that it is not possible to set the phase-lock loop up initially. However, the circuit of Fig. 6 is suggested for those applications where higher short-term accuracy is needed. The phase-lock is set up with S1 open, when the circuit is similar to that of Fig. 2. After a period of some 30 seconds, to allow for the 100 µF capacitor to charge up, S1 is closed, which may cause slight temporary disturbance of the phase lock. After a further 30 seconds or so the phase lock will be steady, and largely free from modulation effects, since the low frequency cut-off of the phase-lock loop is below the lowest modulation frequencies. Switch S1 must be opened again before switching on, or the phase-lock will not re-set. The 100 µF capacitor should preferably be of a low leakage type, such as a solid dielectric tantalum or wet tantalum electrolytic. The working voltage of the capacitor should be greater than the supply voltage, which can be up to 10 V with a fresh battery. The majority of users will find that this modification is not necessary.

Power supply.—A standard 9 V dry battery has been used in the prototype, and stabilization of this supply has not been found necessary. The main effect of reduced battery voltage is loss of output pulse amplitude.

If desired it would be a simple matter to build in a mains supply circuit with stabilization (perhaps by a zener diode only). Care should be taken, however, to provide adequate suppression of the mains supply lead, both to avoid the introduction of interference to the unit and to avoid the radiation of interference from the internal circuits, especially as the harmonic content of the output pulses covers a very wide frequency spectrum.

Constructional notes.—Figs. 7, 8 and 9 show the construction used in the prototype unit. The packing density is rather high, and if the author were to make a second unit it would be of larger size and use a larger battery than the PP7 shown. Despite its small size this battery gives about 40 hours of intermittent use at the normal load current of 28 mA at 9 V, and is quite adequate for the purpose for which the standard was built, namely as a reference for the calibration of signal generators, digital frequency meters, etc.

Figs. 8 and 9 show the construction of the 200 kHz receiver, which is built in a standard Eddystone die-cast box, Type 896. Screening of the receiver in this way is essential for stability. The screening cans of the coils are the cans in which the coils are supplied, as suggested in the leaflet accompanying them. The numbers on the coils in the circuit diagram are the pin numbers of the coils.

Those readers wishing to modify the circuit to allow

WIRELESS WORLD, FEBRUARY 1968

use of silicon n-p-n devices should find that the BC108 is suitable, but slight changes of value may be necessary, for instance a reduction in the value of the emitter resistors of transistors 1, 2 and 3 to maintain the value of the collector currents of those stages. It may also be necessary to alter the values of the 56 pF capacitors in the output pulse generator stage Tr9 and Tr10 to obtain a satisfactory pulse shape. If this change is made it will be necessary to reverse the two diodes, the meter and the battery connections. In addition, if the modification of Fig. 6 is incorporated, the electrolytic must be reversed. The output pulse will be negative, but can be made positive by connecting the output capacitor to the collector of Tr9. It should be added that the author has not tried these modifications, but that since the circuit is in no way critical, he sees no reason why the change to n-p-n silicon devices should not be successful.

Layout is not critical, but leads should be kept short. In the unit shown the circuits (other than the receiver) are constructed on small aluminium plates using A.E.I.

Polytags Type PT23, which are p.t.f.e. feed-through insulators. The progression of the circuit as shown in Fig. 2 should be followed in the physical layout to avoid unnecessary stray couplings between different parts. The output pulse generator was built on a separate plate and is coupled to the output socket through a coaxial cable.

REFERENCES

1. Motorola "Switching Transistor Handbook," 2nd edition. Section 8.4, page 276.

2. Mullard Reference Manual of Transistor Circuits, 1st

edition. Section 8.4, page 276.

3. The Radio & Electronic Engineer, the journal of the Institution of Electronic and Radio Engineers, publishes each month a record of the daily performance of the GBR (16 kHz) MSF (60 kHz), and Droitwich (200 kHz) standard frequency transmissions. (GBR is a standard time transmission and has at present the internationally agreed offset of -300 parts in 10¹⁰. The MSF and Droitwich transmissions have no offset as referred to the basic standard caesium F m (4-0)—F m (3-0) transition at zero field of 9, 192, 631, 770.0 Hz.)

Further Notes on "VHF Signal Generator"

By G. W. SUTTON, on his article in the December 1967 issue

Attenuator piston.—Since the attenuator drawings were made available Mr. V. J. Cox has pointed out that there is no advantage, and a definite disadvantage, in making the perspex piston as much as $\frac{7}{3}$ inch in axial length. It is suggested that this dimension should be reduced to $\frac{1}{4}$ inch, thus reducing the inductance of each turn of the piston coil to about one third of its previous value. The number of turns on the coil may therefore be almost doubled for the same total coil-inductance as before. The limit to the number of turns is set by the necessity to keep the inductive reactance of the coil well below 75 Ω at the highest frequency generated. As the maximum output voltage was already within the range of a valve-voltmeter there is no particular advantage in raising it by 6 dB or so, but the battery voltage can be reduced, for the same output, to 20 V or less.

Coaxial cable.—Good quality $75\,\Omega$ cable should be used for the coaxial output of the piston attenuator. A cheap open-mesh braiding is now in almost universal use, but some readers may not be aware of its shortcomings.

Battery voltage.—The battery voltage suggested is above the transistor manufacturer's maximum rating. The load current, on the other hand, is only about 1/20th of the rated maximum. The author has carried out tests at considerably more than 36 V, and has used BFY18s and BSY26s in signal generators at 36 V for protracted periods during the past 18 months. At no time has any instability been detected, nor has the output varied. However, if doubt is felt at this point, or more especially, if a germanium alternative is used, the piston turns may be increased to 4 or 6 on the shorter piston mentioned above, and the battery voltage correspondingly reduced. This will still provide a maximum output voltage readable on a valve-voltmeter.

Additional output.—For some tests on television sets an r.f. voltage of 1 V or more is needed. An additional, higher voltage, output from the signal generator has been provided by incorporating a pick-up coil coupled to the r.f. oscillator coil. A strip of perspex 4 mm thick was mounted on the rear face of the oscillator coil (see photo on p.575 December issue, and piston attenuator drawings). Four small holes were drilled laterally through the strip and 2 turns of 30 s.w.g. wire were threaded through these holes, fixed in place by squeezing a little cement into each hole, and terminated on a 75 Ω cable socket mounted on the top of the oscillator shield. Two to three volts r.f. are induced in this coil and, provided the leads to the receiver under test are short, can be applied undiminished to a valve grid. The lid of the outer shield has to be removed, but the resulting leakage is of no significance in tests at this level.

Better shielding.—The front end of the piston attenuator projects through a circular hole in the inner shield and is connected to it by phosphor-bronze springs. Somewhat better shielding is obtained if a slot of the same dimensions as that in the end of the attenuator is cut in the inner shield instead of a circular hole. The oscillator coil mounting should then be altered to bring the flat side of the coil to within 2 mm of this slot. The springs may be omitted and the attenuator face should be brought also to within 2 mm or so of the outer surface of the inner shield. The two slots should face one another accurately.

Corrections.—In the caption to Fig. 7 the reference to graph point 4/7 should read "e.g. 4/7 is the beat with the 7th harmonic of No. 4 crystal..."

In the last paragraph on p.573 the thickness of the coil turn spacing washers is incorrectly given as 0.400 in. This should be 0.040 in.

WIRELESS WORLD, FEBRUARY 1968

3: DISTORTIONS INHERENT IN P.W.M.

By K. C. JOHNSON, M.A.

THE two previous articles have described the possibility of making power amplifiers of high efficiency using components with wide tolerances by exploiting the class D principle. It has been pointed out that amplifiers of this type may suffer from serious distortion arising from two quite distinct causes. First there is the usual sort of trouble due to the non-linearity present in all electronic systems. This causes the amplitude of the final switching square-wave to have undesirable variations, and also degrades the precise timings of the edges as they pass through the several stages of amplification. These effects are analogous to those which are familiar in the more conventional types of amplifier and to a large extent they can be overcome in the same way—by the use of negative feedback. In a class D circuit this feedback has to be taken from the output of the switching stage and is used to modify the edge-timings at the square-wave generator, but the action is essentially the same as usual.

The second distortion effect is inherent in the class D principle itself. It comes from the fact that the output of a circuit of this type is taken from the powerful squarewave source to the loudspeaker through nothing more than a simple linear filter network. This means that the edge-timings of the square-wave should ideally possess the peculiar property that all its frequency components within the band to be amplified correspond exactly with those of the required signal; whilst the components at other frequencies must be such as to make the total form a square-wave. This very particular requirement is certainly not met by the square-wave from just any circuit that gives a variation of the mark-space ratio. It is true that moderately low levels of distortion can be obtained with a simple square-wave generator circuit if the average switching rate is made substantially higher than the highest output frequency required, and the maximum range of mark-space variation is severely restricted, as was the case in the circuit described last month, but the utilization of the output transistors in such an arrangement is very poor.

Alternatively we can consider more carefully what the exact mathematical requirements are and attempt to devise a generator principle that is nearer to the ideal but yet avoids being too complicated to be practical. This article is concerned with this approach, but, as the reader may suspect from the fact that it is appearing after the amplifier design, there is not going to be any clear conclusion and it seems that any real improvements in the performance of the square-wave generator are likely to be more trouble than they are worth. There is always the hope though, that this assertion will be proved false

by some new development.

In order that an amplifier of the class D type shall behave sensibly for input signals of any nature, the switching square-wave cannot be allowed to stop or change drastically in any way. In particular it must run steadily with a near 50:50 mark-space ratio when there is no input applied and change progressively in a smooth manner so as to give the required output when the input is varied. Clearly this is a process of modulation. The zero-input square-wave is an unmodulated carrier which must be generated within the circuit itself, whilst the change, when an input is applied, must follow some well defined modulation law.

Most readers will be familiar with the process of modulation as applied to sinusoidal carrier waveforms in radio practice, a.m., f.m., s.s.b. and so on. In every case appropriate demodulator circuits are necessarily incorporated in the receiver and it is normally possible so to design these that the original modulating waveform can be recovered without any distortion being introduced by the modulation process. The modulation technique that we require for the class D type of amplifier, on the other hand, must work without a demodulator of any sort. Thus if a distortionless output is to be obtained the modulation law must be such as to generate precisely that square-wave which contains the correct frequency com-

ponents, and no other.

Suppose that we have a carrier square-wave of repetition frequency f_c under our control throughout an interval of time t during which it makes some exact number, n=t, f_c of complete cycles. There will, of course, be 2n edges occurring during this time, since there are two per cycle, and in the modulation process each of these edges may be displaced independently by any required fraction of their separation. Thus the system has 2n-1 degrees of freedom, since one of the edge positions must effectively be used as a reference to measure the displacements of the remainder. But it is well known that in this kind of process the only distinguishable frequency components in the modulation are those which make an exact integral number of cycles during the interval of time t (it is as if this interval were necessarily joined round on itself head-to-tail). components have the frequencies 0, 1/t, 2/t, 3/t and so on. Now for the first of these, the d.c. term, there is an amplitude only, whilst the remainder have both amplitude and phase. Thus, provided that the amplitudes are not so excessive that the edges try to cross-over with their neighbours, we can use our 2n-1 degrees of freedom to determine the values of all the frequency components from 0 to (n-1)/t inclusive. But this upper frequency is $f_c - 1/t$ and, since the argument holds good as t increases to infinity, we therefore find that we can in principle so modulate the edge-timing of a square-wave as to make it have any frequency components of reasonable amplitude that we wish in the band between zero and just less than the carrier frequency itself.

Thus there is no theoretical objection to the use of a carrier which is only just above the highest frequency

that we wish to amplify. The edge-timings of such a carrier can be modulated so as to achieve the result we are seeking. In practice, though, there will have to be a decent margin left to allow for the attenuation change of the filter, which must pass the required signal whilst suppressing not only the carrier but also the mass of complicated components that will inevitably be present above it. So far then the prospect is quite encouraging and we have established that the modulation process we are seeking does at least exist. Let us next consider what the available modulation processes can in fact do.

Since a square-wave has both upward and downward edges there can be two distinct forms of modulation applied to it. The first is, of course, mark-space modulation, where the two types of edge are displaced in opposite directions in proportion to the magnitude of an applied signal. When the input signal changes, each displacement is proportional to the input at the instant that the edge is made, rather than to the value at the time from which the edge has been displaced. The magnitude of the modulation will be best measured in this case by the ratio of the displacement to the time of a quarter-cycle of the carrier and this will be called the modulation index, x. Clearly this index has strict limits and cannot go beyond the range from plus to minus unity without trouble due to the edges trying to cross over.

The second form of modulation is obtained by displacing all the edges in the same direction, regardless of type, by an amount which is again proportional to the input signal at the instant each edge is made. This is obviously a form of phase modulation and the magnitude can be measured in terms of the phase angle of the carrier that is equivalent to the displacement. This angle will be called θ and it will normally be convenient to measure it in radians. There is in principle no limit to the value that this angle can have, but as with sine-wave modulation, the value will not normally exceed a radian or so when the mechanism is of the nature of a "phase modulation," but can have vastly greater values when a "frequency modulation" is involved. The distinction between the two is not a rigid one but is convenient and we shall use it here in the usual way.

Now clearly it is possible to generate a square-wave which has either of these forms of modulation, or even both at the same time if required. An analogue computer type of circuit can determine when each edge ought to be formed and then some form of flip-flop can be triggered so as to produce the required square-wave. There is a slight oddity in that it is possible for a sufficiently rapid change of either kind of input to cause an edge to be first made, then reversed, and then made again within a single half-cycle of the carrier, so that a triplet results. But this is nothing to worry about because the input waveforms of practical amplifiers never change sharply enough for this effect to occur. In general these modulation processes work quite well and there is no ambiguity about the square-wave produced for given modulating waveforms.

This is not true in the reverse direction since, in contrast to a sine-wave, a square-wave carries modulation information only at the instants when edges occur rather than continuously. Thus it is not possible to say unambiguously what the modulating waveforms were from an examination of the square-wave produced, and, in particular the same resultant square-wave can be obtained from a variety of different modulating waveforms. But things are not as bad as they may seem, since the ambiguities all result from the effects of reflection of frequency components through the effective sampling frequency. They can thus be eliminated for practical purposes if we

consider modulating waveforms whose frequency components are strictly limited to values below the carrier and this limitation will be assumed for the remainder of this article.

It is not unduly difficult then to show that the amplitude A of a square-wave made from a carrier of angular frequency $\omega_c = 2\pi f_c$ by the application of both forms of modulation at the same time can be expressed as a mathematical series as follows:

$$A = x + \frac{4}{\pi} \cos\left(\frac{\pi x}{2}\right) \cos\left(\omega_c t - \theta\right)$$

$$= \frac{4}{2\pi} \sin\left(\frac{2\pi x}{2}\right) \cos\left(2(\omega_c t - \theta)\right)$$

$$= \frac{4}{3\pi} \cos\left(\frac{3\pi x}{2}\right) \cos\left(3(\omega_c t - \theta)\right)$$

$$+ \frac{4}{4\pi} \sin\left(\frac{4\pi x}{2}\right) \cos\left(4(\omega_c t - \theta)\right) + \dots$$

It will be seen that each term in this series consists of the product of an amplitude modulating factor, which is some function of the mark-space modulation index, and a cosine, which represents a sort of harmonic of the phase modulated carrier frequency. If both x and θ have steady values then the spectrum consists simply of a series of components on the harmonic frequencies. But if x and θ are made to vary in response to some applied input waveforms then each of these harmonic components becomes surrounded by a cluster of sidebands. Since the modulation laws involved are not simple even a single incoming tone will normally make each cluster an infinite series of sidebands spaced regularly at multiples of the modulation frequency with amplitudes which tend to decrease at greater distances from the harmonic, but which never actually become zero anywhere in the frequency range. When more than one input frequency is applied there will also be further sets of sidebands spaced from each harmonic by sum and difference frequencies, so that the pattern will be vastly more complicated.

IDEAL MODULATION SYSTEM

It will be noticed that the zero harmonic, or baseband, term at the start of this mathematical series is a plain unvarnished x. Thus if the index of the mark-space ratio modulation is made to follow the input waveform directly, this term alone will provide exactly the correct frequency components that we require for the proper reproduction of the signal. Since the later terms can only contribute components at frequencies which are of the nature of sidebands of the harmonics of the carrier frequency, it is inconceivable that these could also come at the wanted signal frequencies, since the carrier frequency is not in general related to the modulation in either its phase or its frequency. Thus we find that in the ideal system that we are seeking the mark-space modulation must have this simple proportionally to the input, and our problem is reduced to that of finding what function of the input voltage we must use for making phase modulation if we are to achieve the elimination of all the sidebands that fall within the band to be amplified as a result of this amount of modulation of the mark-space

Fig. 6 shows how this cancellation of the unwanted sidebands by the application of phase modulation can occur in a very simple case. The top diagram (a) shows a half-cycle of a low-frequency sine-wave applied to the amplifier input. Diagram (b) shows the square-wave

that corresponds to this if only the mark-space modulation is applied. The next diagram (c), indicates how we can extract an amplitude modulated fundamental component sine-wave from this square-wave, since a 50:50 square-wave plainly has a bigger fundamental component than one of the same amplitude but different mark-space ratio. It will be noticed that this modulated sine-wave is the second term of the mathematical series given pre-Diagram (d) illustrates how the amplitude modulation of this sine wave can be represented approximately by the addition of the two most important sidebands, which are at the frequencies f_c-2f_m and f_c+2f_m where f_m is, of course, the modulation repetition frequency and the usual "spinning vector" method of representation is used. But if we introduce also the amount of phase modulation of the square-wave represented by the "spinning vectors" shown in diagram (e), then the two sidebands at the lower frequency will cancel whilst the important modulation is almost unaffected and no serious extra sidebands are introduced.

It is not very difficult to show from these diagrams that if the original modulating waveform is a simple sinewave of such amplitude that the index for the mark-space ratio modulation is:

 $x = X \cos \omega_m t$ where ω_m is the angular modulation frequency, and X is the peak amplitude of sine-wave modulation as a fraction of the limit of the system, then the phase modulation required to eliminate the sideband at $f_c - 2f_m$ will be very close to:

$$\theta = \left(\frac{1-\cos (\pi x)/2}{1+\cos (\pi x)/2}\right) \sin 2\omega_m t$$

 $\theta = \left(\frac{1 - \cos(\pi x)/2}{1 + \cos(\pi x)/2}\right) \sin 2\omega_m t$ But this phase modulation only gives approximate cancellation of one only of the sidebands for the very simple case of a single sine-wave at the input, and it is already most unpleasantly complicated. It seems hard to believe that there is not some other better approach

(a) INPUT WAVEFORM MARK-SPACE MODULATED SQUARE-WAVE (C) 'FUNDAMENTAL COMPONENT' OF THE SQUARE-WAVE (d) SIDEBANDS DUE TO THE AMPLITUDE MODULATION

(e) PHASE MODULATION SIDEBANDS REQUIRED FOR CANCELLATION Fig. 6. Two forms of modulation combined to eliminate sidebands.

whereby the correct phase-modulation to eliminate all the unwanted sidebands for any modulation waveform can be derived, but the author has been unable to find it.

The problem is in many ways analogous to that of producing s.s.b. modulation of a sine-wave, and there are two respects in which the systems will certainly prove to be similar. The first of these is that the extra modulation that must be applied to give the elimination of the unwanted sidebands will be of the nature of a "phase" modulation rather than one of "frequency." Thus in an ideal system the average carrier frequency will be constant regardless of the modulation, and the phase displacements will, in fact, be limited to no more than 90° at the most. Secondly we must expect that in constructing an ideal system we shall have to use the quadrature function of the input waveform. This is a sort of half-way between the integral and the differential waveforms and is similar to them in that every frequency component is separately phase-shifted through a right-angle, but differs in that the amplitudes are left unchanged. It is well known in s.s.b. techniques that this waveform can be obtained only by the use of a filter network whose cost and complexity increases rapidly as the performance is made more accurate and maintained over a wider frequency range. To obtain an output with the phaseshift correct to within say ±10° throughout the audioband would require a network costing more than most amplifiers, so that our ideal system is hardly likely to be an economic one.

We must never forget that it is not really the ideal that we are seeking but merely some system which is an appreciable improvement over those already known, We have been considering the perfect solution only as a guide to indicate how such an improvement might be obtained. Let us now consider just how serious these distortion effects are in the modulation systems that have been used in published designs of amplifier.

PRACTICAL MODULATION SYSTEMS

All the practical designs of class D amplifier of which the author is aware employ one or other of two quite distinct systems for the generation of the modulated square-wave. The system 6 7 that we shall consider first uses a freerunning multivibrator arrangement to form a regular triangular waveform which is then compared with the input in a circuit that generates a switching-edge whenever the two voltage levels cross over. The alternative system, which was described with references in the first of these articles and used in the circuit of the second, is the one where a feedback network is used to give a continuous measure of the error of the output of the switching stage and the square-wave is obtained from a flip-flop circuit that is triggered whenever the time-integral of this error reaches either end of a prescribed range. We shall call these two the "pure mark-space" and the "simple feedback" systems respectively.

As the name of the first would suggest the essential action of a circuit of this type is to generate a square-wave which is correctly modulated in its mark-space ratio but has no phase variation at all. In practice amplifiers based on this system suffer from serious distortion due to the absence of negative feedback, but if we assume that the design is so generous that we can ignore the non-linearity effects, then there will still be distortion due to the presence of the sidebands, since no attempt has been made to obtain their cancellation. Notice that with this system there is a well-defined limit to the modulation value that can be obtained. In the theory this is reached when the displacement of the edges is so large that they

Frequency at which distortion term occurs	MODULA		
	Pure mark-space $f'_e = 1$	Simple feedback $f'_e = (1 - \frac{1}{2} X^2)$	Improved feedback $f'_e = 1$
$ \begin{array}{cccccccccccccccccccccccccccccccccccc$	100 0 0 38 X 2 X ³ 0.04 X ⁵	$\begin{array}{c} 100 + 86 f_m^2 \\ 78 X^2 f_m^2 \\ 70 X^4 f_m^2 \\ 36 X (2 f_m)^{\frac{1}{2}} (f'_c - 2 f_m) \\ 17.5 X^3 (4 f_m)^{\frac{3}{2}} (f'_c - 4 f_m) \\ 9.5 X^5 (6 f_m)^{\frac{3}{2}} (f'_c - 6 f_m) \\ 5.6 X^7 (8 f_m)^{-\frac{3}{2}} (f_n^i - 8 f_m) \\ 3.5 X^9 (10 f_m)^{\frac{3}{2}} (f'_c - 10 f_m) \end{array}$	$ \begin{array}{cccccccccccccccccccccccccccccccccccc$

Table shows the percentage magnitude of various distortion terms introduced by the modulation of square X Peak amplitude of sine-wave modulation as a fraction of the natural limit of the system. f_m Frequency of the modulation as a fraction of that of the unmodulated carrier. Frequency of the modulated carrier as a fraction of that of the unmodulated carrier.

meet and try to cross over, whilst in the actual circuit the corresponding limit is the point when the incoming voltage equals the peak value of the triangular wave. We shall as before refer to the depth of sine wave modulation by the symbol X, which is the ratio of the peak value of an applied sine-wave to this ultimate limiting value. With this system the carrier frequency is constant when modulation is applied, so that we need not worry about any change, but it will be convenient to measure the frequency of the applied modulation by the symbol f_m , which is the ratio of the value to that of the steady

The simple feedback system gives a more complicated action in which the amount of mark-space modulation produced is not, in fact, correct, whilst a degree of phase modulation is introduced. This is exactly right to cancel any sideband whose frequency happens to fall very close to zero, the negative feedback and integration ensure that such cancellation must be obtained, but unfortunately the phase modulation produced is incorrect at other frequencies and can even make the sidebands larger than they need have been. Again there is a well defined limit to the input voltage that can be accepted, when the error current from the feedback network falls to zero. In this form of modulator the carrier frequency does change when modulation is applied, so that we must define not only the modulation frequency, f_m , but also the actual carrier frequency, f'e, and we can conveniently measure both by their ratios to the unmodulated carrier. It is not difficult to show that the relationship:

 $f'_c \approx a1 - \frac{1}{2} X^2$ holds to sufficient accuracy for our purposes.

Naturally actual circuits working on either of these principles have their own peculiarities and only follow the modulation rules in an approximate manner. Nevertheless it is possible to formulate the rule which an ideal version of each circuit would follow in a purely mathematical form. From this it is possible, in principle, to calculate the exact times at which the switching-edges would be generated under any particular conditions and hence, by a process of Fourier transformation, to obtain the precise frequency spectrum of the square-wave and the magnitudes of all the sidebands.

CALCULATION OF THE DISTORTION TERMS

It seems that the actual calculation of the spectra by analytical methods, so as to obtain a generalized result, is impossibly difficult in the case of the simple feedback system, whilst it involves the Bessel Functions even in the more straightforward case of the pure mark-space system. Fortunately, though, there is an alternative

approach that holds good for any conceivable modulation process and allows different systems to be compared very conveniently. We can use a digital computer to produce both the timings of the edges and the spectrum of frequencies that they represent, The results obtained are necessarily only approximate and apply only to specific levels of modulation, however, it is possible to extract a useful general expression by the comparison of a sufficient number of individual cases. This is the method which has been employed in the production of the results shown in the Table.

There are restrictions in this method in that the modulation waveform used at each computation must not only be a single sine-wave but must also have a frequency related in some comparatively simple way to that of the carrier. This follows from the fact that the calculation must be performed over an interval which contains an exact whole number of cycles of each of the two frequencies, and the time required will become excessive if these numbers are made unduly large. The calculations from which the results given here are taken were made with an interval of 25 carrier cycles, so that modulation frequencies at multiples of 4 % of the carrier could be tested.

There is a further restriction when the action is of a type where the average square-wave frequency changes with modulation, as in the simple feedback system, since it is then only possible to make a fair test at those amplitudes which bring the carrier to a frequency which is again related to that of the unmodulated carrier in this same way. Here the allowable amplitudes were those which reduced the carrier to 96 %, 92 %, 88 % and so on of its initial frequency. This second restriction is much less serious than it might appear as these amplitudes are, in fact, reasonably convenient and the computer was able to work out the values to adequate accuracy very quickly. So far as it was possible to tell, these restrictions on the values that could be calculated have introduced no significant errors into the results. The errors arising in the computation itself were about one part in a million of the amplitude of the main carrier component.

The technique that was used to obtain the generalized form of the results shown in the Table consisted of finding the magnitude of a particular distortion term for a variety of values of modulation amplitude and frequency. These were so chosen that levels for the distortion in the range 0.1 % to 1 % were obtained at frequencies that would be likely to be important in actual use. An approximate expression was then derived for the term in question as a percentage of the modulation amplitude in the form of a constant factor and appropriate powers of the peak amplitude of the modulating sine-wave, the frequency of the modulation, and the frequency of the term itself.

At levels of distortion in the region of 1 % the error in assuming this simple sort of power relationship is not too serious, being perhaps \pm 10 % of the term magnitude, but these results must not be extrapolated to higher levels of distortion where more complicated formulae are needed. Remember also that these results apply only to the rather artificial situation of modulation by a single steady sine-wave, and no estimate of the numerous possible forms of cross-modulation that will arise with more complicated input waveforms has been attempted.

The systems that are being considered have the property of giving the correct components at the output when the amplitude and the frequency of the modulation are both very low. At higher levels of input distortions of various kinds are generated. Since the pure markspace system has errors only in its phase modulation, the distortion terms that it causes are just unwanted sidebands of which those at $(f_c - 2f_m)$, $(f_c - 4f_m)$ and $(f_c - 6f_m)$ will normally be the most important. Notice that the amplitude of these sidebands is not affected by the frequency at which they are made to occur. In contrast to this the simple feedback system not only generates these sidebands, but also has distortion of the fundamental and introduces harmonics, since its mark-space action is incorrect as well. These distortions rise with the square of the modulation frequency. Notice that the sidebands in this system change their amplitude in a relatively complicated manner with frequency falling to zero when their frequency is zero, and that they are centred on the modified carrier frequency, f , so that they will come into the band at lower modulation frequencies as the input amplitude increases.

Both the systems that we are considering have the property of being balanced, meaning that the treatment of positive and negative inputs and also of the upward and downward switching edges are symmetrical. This means that only the odd harmonics of the modulation will be generated, and also that only those sidebands at frequencies $(af'_c \pm bf_m)$ where (a + b) is odd will occur. Needless to say such systems are much to be preferred and unbalanced systems need not be seriously considered unless they have some quite exceptional advantage

in another respect.

It will be seen from the table that there is no clear advantage in either of these systems. The freedom from harmonic generation and lower average levels of the sidebands with the pure mark-space modulation compares with the cancellation of sidebands at low frequencies when the Simple Feedback system is used. The choice in practice depends on such factors as the benefits to be obtained from the action of the negative feedback and the fact that the feedback system requires appreciably fewer components.

POSSIBILITIES FOR IMPROVED SYSTEMS

We now naturally come back to the question of whether it is possible to devise a system which would be a useful improvement over these two, since we have shown that there is no fundamental reason why a vastly better system should not be made. Clearly the principle of feedback should be retained, since it reduces the effects of imperfections in the circuit and also ensures the elimination of any sidebands that come at very low frequencies, but what other features ought we to change? One of the more hopeful possibilities is to say that it is wrong for the carrier frequency to be made to vary, and this leads to the idea of the improved feedback system.

This is similar in most respects to the simple feedback arrangement, but differs in that the triggering limits of the flip-flop are brought closer together (in a symmetrical manner), in proportion to the quantity $(1-x^2)$, where x is the instantaneous value of the input waveform measured as a fraction of the natural limiting value. This quantity will have to be made by some circuit of the type used in analogue computers, but remember that it is only required to obtain a refinement of the action of a system which already works comparatively well, and so it will not matter too much if the value is not precisely correct. This reduction of the triggering range has been chosen so that the carrier frequency is maintained at a substantially constant value when modulation is applied and thus the excessive sideband amplitudes should be usefully reduced. The actual amplitudes to be expected from such a system have, in fact, been computed, since there is no problem in getting a digital machine to follow such a process with high accuracy, and the results are presented in the third column of the Table.

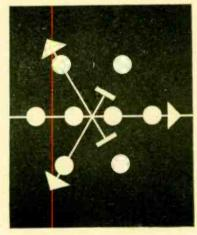
It will be seen that the effect obtained is more or less The amplitudes of the sidebands are as predicted. indeed a substantial improvement over the values obtained with the two previous systems. The third harmonic generation, however, is considerably worse, though the reason for this increase is not at all clear particularly as the fifth harmonic appears to be much reduced. overall impression seems to be that these improvements are not sufficient to justify the extra complexity of the circuitry and that if any real improvement is to be obtained some other type of modification to the circuit arrangement will be required to achieve it. They might, for example, be expected to include some rudimentary form of 'quadrature' generating network in addition to arrangements for keeping the carrier frequency at a constant value, since the theory suggested that both these features would be required. But the advantages of the class D system are so small already that any successful improved modulation generator would have to use almost no extra components if it were to remain economic and the chance of such an arrangement being devised seems, unfortunately, to be negligible.

REFERENCES

D. R. Birt, Wireless World, Feb., 1963, p. 76.
 C. Sinclair, X10 and X20 circuits as advertised 1965.

Physics Exhibition Symbol

The Institute of Physics and the Physical Society announces the adoption of this symbol for the annual Physics Exhibi-tion. "Based on the weight diagram for the irreducible representation D8 (1,1) that of the SU(3) symmetry which has been so strikingly successful in bringing order to the classification of sub-atomic particles." The exhibition takes place on 11-14 March at Alexandra Palace, London. Tickets are obtainable free from the I.P.P.S., 47 Belgrave Square, London, S.W.I.



WIRELESS WORLD, FEBRUARY 1968

Log-periodic TV Aerial

A New look in Band III Arrays

TUST over ten years ago the first frequency-independent were announced in America. bandwidth of these aerials, which are basically conical or spiral, is limited only by the smallest and largest dimensions of the structure. Change of frequency merely moves the resonant region of the aerial within the structure but does not affect the impedance or radiation pattern. The advantages of the frequencyindependent aerial have been combined with those of the Yagi in the logarithmic dipole. However, unlike the Yagi, which normally has only one driven element plus a number of parasitic elements, the log-periodic consists entirely of driven dipoles the lengths and spacings of which increase progressively.

Log-periodic aerials have, of course, been used for some time for h.f. communications and telemetry purposes. The principles were discussed and details given for a u.h.f. television aerial* in our September and October 1964 issues but log aerials for television have not been available commercially in the U.K. until now, although they were introduced in North America a year or more ago.

Antiference have now introduced a series of log-periodic dipole aerials for Band III, having in mind particularly those areas where both I.T.A. and BBC-1 transmissions are radiated on widely separated channels in this band.

To obtain a performance which is basically independent of frequency from a structure composed of a series of resonant dipoles, such resonances must "taper off" so that as the frequency is varied the function of the resonant dipole is smoothly transferred from one dipole to the next. This means that the physical dimensions of the dipoles must be scaled from one to the next in such a way that the desired frequency range is covered by a series of dipoles with

* "Logarithmic Aerials for Bands IV and V" by M. F. Radford.

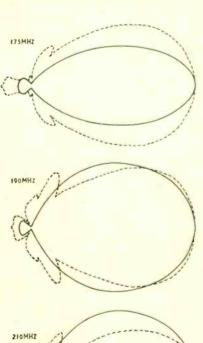
overlapping response characteristics. The degree of overlap of any one dipole to its immediate shorter neighbouring dipole must be constant throughout that part of the structure which is within the limits of the desired frequency range.

Since the characteristics of the elements are, to a certain degree also determined by their surroundings, such as relative spacing one to another, then these spacings must be scaled also.

The log-periodic dipole aerial is, then, an array of parallel linear dipoles arranged side by side, and both the "tapering off" of the element lengths and the spacing between them, form a geometric progression with a fixed ratio throughout.

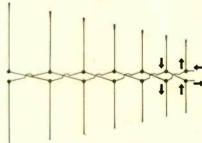
The elements are energized from a balanced, constant impedance transmission line. Adjacent elements are connected to this line in an alternate manner and the operation of the aerial is "end fire" in the direction of the shorter elements with the feeder connected at this end.

In the Antiference log-periodic arrays a double rectangular cross-section boom performs the function of transmission line as well as the support for the elements.

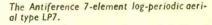





Polar diagrams for a 7-element log-periodic aerial compared with those for a 5-element double driven Yagi (broken lines).



Schematic diagram of log-periodic dipole aerial showing the phasing.





Transistor Rationalization

How to standardize on a few, easily-available "work-horse" devices

By T. D. TOWERS, * M.B.E., M.A., C.Eng.

AVING discussed last month semiconductor type numbering and how to find information on the many tens of thousands of device types on the market, we will now take a look at the rationalized selection of a few transistor families which many engineers have come to accept as standards for run-of-the-mill industrial circuit applications.

CHOOSING BETWEEN SILICON AND GERMANIUM

Every user of transistors is concerned with reliability, but the technique of transistor manufacture has reached a stage where there is little to choose on this score

between germanium and silicon.

Semiconductor manufacturers tend to divide their products into three classes: "entertainment," "industrial," and "professional." In the past, reputable manufacturers have produced essentially professional transistors, these are reliable and are guaranteed to meet an exacting specification for Services use. The need for this close tolerancing, multiple testing and quality documentation of professional devices has meant that they are expensive. Semiconductors from the same production line but to a less rigorous specification are fed into the industrial market (high-quality instrumentation and communications field) where reliability is still a prime requirement but the reduced test costs result in lower prices. Finally, the entertainment field (which prudently designs for wide spreads of parameters) gets even more economical devices because with them much of the procedural and testing costs involved in the other fields are avoided.

Over recent years a new situation has emerged. Manufacturers are setting about designing transistors primarily for the entertainment field (in which users cannot afford to pay for even the economical offshoots of the high-quality professional-industrial transistor lines). Thus we see large numbers of plastic-encapsulated transistors at low prices on the market. These are silicon devices, because plastic encapsulations do not suit germanium. Despite some unresolved doubts on the long-term reliability of plastic encapsulated transistors, their low price means that they are finding their way even into the industrial field for less exacting requirements. But as yet they have not been accepted in the professional field.

L.F. TRANSISTORS

Transistors for low-frequency and d.c. use fall into three distinct groups: low level, operating in the region of 1 mA; mid-level, around 50 mA; and high level, around 500 mA. Each area has its different features.

L.F. low-level amplifiers.—The principal requirements in the low-level stages of low-frequency circuits are the

obvious ones of low noise and high gain at low currents. In general, in these respects, silicon tends to be superior to germanium, and is largely replacing it. Even so, we still see many circuits using time-proved germanium p-n-p devices such as the AC107 and the NKT216. The OC71 and GET106 were progenitors of this breed. There are no germanium n-p-n transistors in common use in low-level circuits.

In silicon, on the other hand, low-noise low-level amplifier transistors tend to be n-p-n. The BC107/8/9 family has become almost a standard for this area. They are characterized by very low-noise levels and by high current-gain at collector currents of around 100 μ A. Many specialized devices in the same category, such as the 2N929/930 (for operation at high voltages and in the microamp current range), the 2N2483/4 and the

2N2604/5, are marketed.

As yet there is no widely accepted common device for p-n-p silicon low-level work. Users have not established any particular type as a standard. I myself design around the 2N3547/8/9/50, which is a good p-n-p complement to the BC107/8/9. Somewhat in the same category fall such devices as the increasingly used BCY70/1/2 and the 2N3250/1.

L.F. mid-level amplifiers.—In circuit stages operating from about 10-100 mA, the major requirement on the transistor is that it should have a fairly high and constant current gain over a wide range of current. In germanium, both n-p-n and p-n-p devices are common for mid-level amplifiers. Typical n-p-n units are the AC127 and NKT713 with voltage ratings around 30 V and current gains about 50. On the p-n-p side, there are many devices of which the OC75 and NKT213 are typical. These, too, are characterized by 30-V collector rating and current gains of around 100. Whatever the polarity, this style of transistor has an f_T of around 1 MHz.

When we turn to silicon, n-p-n mid-level amplifier transistors far outnumber p-n-p. Because so much American circuitry has been written around the 2N3053, it has become the best known device in this field. With a 60-V rating, a capability of handling up to 500 mA, and a current gain of around 75, this "maid of all work" still has many competitors such as the 2N696, 2N697, 2N718, 2N956, 2N1420, 2N1613, 2N1711 and 2N1893.

In mid-level n-p-n silicon transistors, the 2N1131/2 is fairly typical with characteristics not unlike the n-p-n 2N3053. It finds many alternatives in the market such as the BFX29/30 and BFX87/88.

L.F. high-level amplifiers.—When a stage is required to handle up to 1 A collector current, we have to turn to "beefier" larger-geometry devices. In germanium we find well-tried standards like the AC176 and NKT781 in

^{*} Newmarket Transistors Limited.

n-p-n and the ACY17/8/9/20/1/2 and NKT237/8/9/40/1/2 families in p-n-p. Whatever the polarity, these transistors are basically 30-V transistors (with higher voltage selections), characterized primarily by a

high current gain at currents up to 1 A.

In silicon for 1-A amplifications there is no widely used single device. However, the 2N2297 basic transistor, better known in this country under the family numbers BFY50/1/2, BFX84/5/6 and BSX60/1, is representative of n-p-n devices. It has an f_T around 100 MHz, is characterized by a voltage rating of around 60 V, low saturation voltage and a 1-A current gain of 15 minimum. There is as yet no universal 1-A p-n-p device available.

R.F. AND SWITCHING TRANSISTORS

R.F. amplifier transistors tend either to have a low Cob* for stable low-level amplifier operation or the high Cob which goes with the larger junction for high current carrying capacity in later circuit stages.

R.F. "low-Cob" amplifiers.—For many years now r.f. amplifier circuits requiring low feedback capacitance have standardized on the well-known germanium p-n-p AF114/5/6/7 (OC170/1) and NKT674/5/6/7 families of devices. These are a special type of post-alloy diffused transistor, which because of their high gain at low current, and low (2 pF) collector-base feedback capacitance permit gains of around 45 dB per stage in standard tuned 470 kHz i.f. amplifiers. There has been no germanium n-p-n equivalent device in common use.

By contrast, when we come to silicon, there has been no common low-Cob p-n-p transistor. The n-p-n BF115, which can be regarded as a silicon equivalent of the p-n-p germanium AF115, has found many applications. Such devices are all characterized by very small collector-base junctions, but further improvements have been made by what is known as the "Faraday-shield diode" technique. In this, a diode diffused underneath the base overlay bonding pad is connected to the emitter, which is operated at a.c. ground. This diode region is diffused simultaneously with the base during the diffusion cycle. By using this technique the intrinsic feedback capacity of the transistor can be reduced to around 0.1 pF. This, together with the typically 0.4 pF interlead capacitance gives a Cob of the order of 0.5 pF compared with the 2.0 pF of the AF114 family. Typical of this Faraday-shield type of transistor is the BF167.

R.F. "high-Cob" amplifier.—For higher level r.f. stages, where the feedback capacitance is not so critical, we find several widely used transistor types. In germanium the most common are p-n-p polarity, such as the 2N1303/5/7/9, the 2N404 and the NKT135. All of these have a Cob of the order of $20 \, \mathrm{pF}$, and typical f_T of the order of $5-15 \, \mathrm{MHz}$. Smaller geometry devices of the same character with Cob=10 pF are the well-known OC44/5 and NKT11/12.

The best known n-p-n germanium devices of the same sort are the 2N1302/4/6/8 family which are direct n-p-n equivalents of the p-n-p 2N1303/5/7/9. All these high-Cob germanium transistors are similar in other respects, with voltage ratings of around $20 \, \text{V}$, an f_T of typically 7.5 MHz and current gains of 50-100.

Silicon transistors for high-Cob r.f. applications are readily available in both n-p-n and p-n-p. The most commonly used device family is almost certainly the

n-p-n 2N2217/8/9/20/1/2 series. These have relatively flat current gain from a few mA to several hundred mA, with typical collector capacitances of 6 pF and f_T of around 350 MHz. Voltage ratings are typically 60 V, i.e., double the corresponding germanium devices mentioned above. Also 80-V versions are available, by contrast with germanium, for which even 30-V selections are rare.

In high-Cob r.f. transistors we also find a common p-n-p family, the 2N2904/5/6/7, which is a close equivalent to the 2N2217 family in its characteristics. Other common devices similar to the 2N2904 family are the 2N3133/4/5/6.

V.H.F. amplifiers.—Silicon diffusion techniques lend themselves particularly to u.h.f. transistors. Thus we find the n-p-n type 2N918 with a typical f_T of 900 MHz in everyday use. The 2N2475 and the BSY90, faster versions of the 2N918 with f_T of the order of 1.5 GHz, are tending to replace the 2N918. U.h.f. silicon transistors exhibit relatively low collector voltage ratings for silicon (around 30 V only) and low current gain (typically only 30). They do, however, have low collector capacity, typically 1.5 pF or less. U.h.f. germanium transistors, whether p-n-p or n-p-n, are not in common use industrially.

L.F. switches.—For low-frequency switching, manufacturers do not in general produce special families of devices, and we find slow-speed switching generally being done by transistors of the type described above under l.f. mid-level amplifiers or h.f. high-level amplifiers, depending on the current being switched. There is one exception in that the 2N2904 family described above under r.f. high-cob amplifiers is so widespread that it is often used for slow-speed switching in the absence of a common p-n-p equivalent to the BFY50-52 series.

R.F. switches.—For r.f. or medium-speed switching, the tendency in the past has been to use r.f. amplifier transistors. Thus with germanium we find the n-p-n 2N1302 family or the p-n-p 2N1303 family widely used, as also has been the OC42 (a selection of the OC44/45).

When we come to the new silicon r.f. switching transistors there is a vast array of transistors specially designed for switching rather than general purpose r.f. amplifier-cum-switching work. The commonest basic device is the famous 2N914, an n-p-n gold-doped switching transistor with a typical f_T of 300 MHz, a 500 mA current capability and a collector capacity of around 4 pF. Other well-known devices of a similar character are the 2N706, 2N708, 2N743/4, 2N753, 2N919/20, 2N2368/9/9A, BSY26/7, BSY38/9 and the ubiquitous BSY95A. Silicon p-n-p r.f. switching transistors are much less common, but the serviceable 2N2904 family again is often used.

V.H.F. switches.—For ultra-fast switching, there are no germanium devices in common use, but the last of the v.h.f. germanium switching transistors will still be found in equipment. Typical of these are the p-n-p 2N711B or NKT603F, with relatively low (20 V) collector voltage ratings, maximum currents of $100 \, \text{mA}$, current gains of around 50, typical f_T of $125 \, \text{MHz}$ and Cob of about $3 \, \text{pF}$. On the n-p-n side in germanium there never have been any common ultra-fast switches.

In silicon the "daddy of them all" in ultra fast switches is the n-p-n 2N709, with switching times of less than 10 ns. This device has a low collector voltage rating

^{*} Cob (Cob)—output capacity with base open to a.c.

(15 V) and will handle up to 200 mA only. On the other hand it has an f_T of 800 MHz typically and a 2-pF Cob. Its current gain is about 50. The 2N709 has proved a very difficult transistor to manufacture and is still quite expensive. There are no p-n-p silicon ultra-fast switches widely available.

POWER TRANSISTORS

When you want to dissipate more than about a watt in a transistor, you have to leave the small flexible-lead devices described so far. Two main styles of case have become widely used, at least for low-frequency operation. These are the well-known standard TO3 large "diamond-shaped" outline and a miniature version of it. The miniature medium power transistor comes in three different cases: (1) TO66 small diamond; (2) "Continental" small diamond (as Mullard AD161/162); and (3) TO8 (with clamp that makes it similar to small diamond).

L.F. medium-power transistors.—In germanium there are only a few medium-power devices on the British market, but these are widely used. For p-n-p requirements, the international standard germanium unit is the 2N1183/4 or NKT302 in TO8 outline with typical voltage ratings of 60 V, current gains of around 50, maximum current around 3A and f_T about 1 MHz. In the

TABLE I

A SELECTION OF WIDELY USED TRANSISTOR
TYPES AVAILABLE FROM MORE THAN ONE
MANUFACTURER

		0.70.0		
	Ge n-p-	n Si	Ge p-n-	-P Si
L.F. Low-level	*	BC109	AC107 NKT216	2N3548
L.F. Mid-level Amp.	AC127 NKT713	2N3053	OC75 NKT213	2N1132
L.F. High-level Amp.	ACI76 NKT781	BFY52	ACY20	*
R.F. Low-Cob Amp.	*	BF115	AFII7 NKT677F	*
R.F. High-Cob	2N1304	2N2221	OC45 NKT12	2N2906
V.H.F. Amp.	*	2N918	*	*
A.C./D.C. Switch	AC176 NKT781	BFY52	ACY20	
R.F. Switch	2N1304	2N914	OC45 NKTI2	2N2906
V.H.F. Switch	*	2N709	{2N711B NKT603F	*
A.C./D.C. Medium Power Amp.	AD161 NKT871	2N3054	{2N1183 NKT302	•
A.C./D.C. Power Amp.	*	2N3055	OC35 NKT404	•

*No "standard" device commonly available from several manufacturers.

n-p-n germanium category there is no corresponding TO8 standard, but the AD161 or NKT871 n-p-n small diamond power devices find wide use. These have a p-n-p exact counterpart in the AD162 or NKT371 (as an alternative in some applications to the 2N1183/4).

In silicon in the medium-power small diamond range there is no p-n-p commonly available, but in n-p-n the 2N3054 is a widely accepted standard device. This is in a TO66 encapsulation and features 90-V collector rating, 4-A maximum current, 25-W theoretical maximum dissipation, typical f_T of 1 MHz, and a current gain around 50.

L.F. power transistors.—When higher operating powers of the order of 10-25 W dissipation are called for, the larger TO3 outline is the common encapsulation. In germanium there is a family of TO3 p-n-p devices which has been virtually the standard power transistor for years now. These are the OC28/9/35/6 and NKT401/2/3/4. The most important features of these are current carrying capacities up to 10 A, typical voltage ratings of 60 V, typical current gains of 50 and f_T of around 300 kHz. In the main, germanium p-n-p power transistors of this type still carry the bulk of transistor power applications in this country. There are no n-p-n equivalent germanium power transistors commonly used.

In silicon the standard TO3 high-current power transistor is the n-p-n 2N3055. This features voltage ratings of 60-100 V, current ratings of 15 A, f_T of 1 MHz and theoretical maximum dissipation of 115 W, together with typical current gains of around 50 at 1 A. Whenever the standard p-n-p germanium power transistors described above are replaced by silicon in a redesign, the tendency is very largely to go over to the n-p-n 2N3055. The only major drawback in this silicon transistor is its 7-V emitter rating compared with the 20 V of the OC28 series.

Other special transistors.—So far, we have been dealing with "run-of-the-mill" devices. Limitations of space prevent any coverage of special devices such as r.f. power or field-effect transistors. Most semiconductor manufacturers have their own ranges of devices for these, but sufficient field experience has not yet accrued for any particular devices to become accepted as industry standards.

TABULAR INFORMATION SUMMARIES

To bring into focus all the information detailed above, Table I has been prepared setting out for each circuit function a typical device from the "standard" ranges discussed above, classified as germanium/silicon and n-p-n/p-n-p.

To give some idea of the special characteristic of the various families, Table II sets out critical information on the devices selected as examples in Table I. A study of Table II will reveal most of the differences between n-p-n and p-n-p and between germanium and silicon transistors. For example, you will note in the emitter voltage rating column (headed Veho) that silicon diffused devices have ratings always below 10 V and germanium alloy always above 10 V.

PLASTIC VS METAL CASE TRANSISTORS

You cannot help but be aware that over the last two years plastic encapsulated silicon transistors at low prices have had a great impact on the transistor market,

but there has been controversy about them. Designed primarily for the entertainment market, their most obvious advantage is low cost, but the absence of a metal case can also be an advantage in that they can have lower parasitic capacitances than corresponding metal case units. Also in most silicon hermetically sealed transistors the collector is connected internally to the metal case, so that precautions have to be taken to isolate the case in equipment. With plastic encapsulated devices, no special care is required for this.

Plastic case transistors do have disadvantages, how-Generally the same transistor chip will have lower permissible dissipation than in the corresponding metal-can version. Also there has been much discussion about their long-term reliability when compared with true hermetically sealed devices. As yet, no plastic device has received "CV approval" in this country, and the final verdict on the long-term reliability problem will be given only if and when such approval is obtained.

Typical plastic-encapsulated transistors.—Table III sets out for l.f. amplifier applications a selection of fairly common types of roughly equivalent specification, in two classes—n-p-n and p-n-p. The table cross-refers types from several manufacturers to common equivalent metal-case devices.

There is as yet no uniformity in the outlines used for the plastic encapsulations. Difficulties arise because, while some manufacturers supply devices physically interchangeable with standard TO18 or TO5 cans, others produce completely new lead configurations, which are sometimes difficult to fit to boards drilled for standard metal-case devices. However, some manufacturers do provide their devices with the leads pre-dressed

TARLE III REPRESENTATIVE COMPARATIVE SELECTION OF METAL-CASE AND RELATED PLASTIC ENCAPSU-LATED SILICON TRANSISTORS

Metal Case Device			Plastic Encapsulated					
		Texas	S.T.C.	Ferranti	Fairchild			
(L.F. Low	-level	n-p-n)						
BC107		BC182L	BC171	ZTX303	BC115			
BC108		BC183L	BC172	ZTX302	BC113			
BC109		BC184L	BC173	_	BC114			
(L.F. Low	-level	p-n-p)	1					
BCY71		2N3702	_	ZTX502	BC154			
BCY72		2N3703	-	ZTX503	BC153			

to the required TO18 spacing. Also, you can get small plastic mounting pads which do the pre-dressing for you as you draw the transistor down to the board.

It is hoped that the analysis of the various transistor types given above will be helpful to the reader in his assessment of what transistor to use for a specific circuit application. He can find fuller information on details of devices in one of the various sources of information outlined in last month's article.

TABLE II ICAL DATA ON TRANSISTORS IN TABLE I

TABLE II		CRITICAL DATA ON TRANSISTORS IN TABLE I							
	Polarity	Fabrication Case		V _{ebo}	le max (mA)	P _e max (mW)	hys	f _T (MHz)	(pF)
	& Material				2A	260	100	1	
ACY20	P-Ge	Alloy T05	40	-	10	80	50	1.5	12
AC107 (NKT216)	P-Ge	Alloy TOI	15	5	500	340	100	2.5	
AC127 (NKT713)	N-Ge	Alloy TOI	32	10	IA	700	200	1.5	_
ACIZY (NKT713)	N.C.	Alloy TOI	32	5		4·5W	100	4	
ACI76 (NKT781)	N-Ge	Alloy Spec	ial 32	10	2A	7311			
AD161 (NKT871)		Alloy			10	50	150	75	2 4
AF117 (NKT677F)	P-Ge	diffused T.07	32		10	300	400	250	4
	N-SI	Diffused TOIS	3 20	5	100		100	270	_
BC109	NICI	Diffused T07		5	30	160	125	100	
BF115	N-SI	Diffused T05		6	IA	800	100	1	
BFY52		Alloy T08	60	15	2.5A	13\	100		
NKT302	P-Ge	Alloy					100	120	3
NKT603F	P-Ge	Diffused T07	40	1	50	80	100	0.4	, 1
			- A-	20	10A	30W	50	5	10
OC35 (NKT404)	P-Ge			12	10	83	50	0.5	
OC45 (NKT12)	P-Ge		30	12	50	125	100		2
OC75 (NKT213)	P-Ge	7 1110/		4	200	300	50	800	2
2N709	N-Si	Diffused T01	0 13					150	3
2N711B	P-Ge	Alloy	8 18	2	100	150	50	150	4
2111111		diffused TOI		5	500	360	50	300	
2N914	N-Si	Diffused T01		3	50	200	25	900	1.5
2N918	N-Si	Diffused T07		5	600	600	50	200	30
2N1132	P-Si	Diffused T05		20	3A	7·5W	50	0.5	
2N1183	P-Ge	Alloy T08		25	300	150	100	8	20
	P-Ge	Alloy TOS		25	600	500	75	350	6
	NI.Si	Diffused TO		5	600	400	75	350	6
2N2221	D Ci	Diffused TO		5	700	IW	75	200	_
2N2906	NI CI	Diffused TOS		5		25₩	50	N .	_
2N3053 ··	NI C:	Diffused Too	66 90	7	4A	11500	50	1	· -
2N3054 · ·	NI Ci	Diffused TO	3 100	7	15A	400	200	200	6
2N3055 · ·	D C:	Diffused TO		6	100	400	200		
2N3548	, r-3i	Dinased				DATA BO	nt 10		

NOTE: Information generally extracted from "Transistor D.A.T.A. Book."

European Space Research


Setbacks encountered—current programme—satellite situation—uncertainty as to the future


Research Organisation (ESRO) has suffered two major setbacks since it was inaugurated in 1964, although the sounding rocket programme has proceeded very smoothly. The first of these occurred in October 1966 when the premises of the European Space Technology Centre (ESTEC) and the European Space Research Laboratory (ESLAB) situated at Noordwijk in Holland were destroyed by fire together with all equipment, test data and records. The second occurred last May when a failure of the third stage of the four-stage Scout launch vehicle resulted in the first flight model (F1) of the satellite ESRO 2 falling into the Pacific after failing to go into orbit. Telemetry data received from the satellite during the abortive launch showed that all the satellite systems functioned normally.

At the time of this launch the European satellite tracking and telemetry network (ESTRAC) was incomplete and full responsibility for tracking, attitude control, turnon of experiments, and data acquisition from ESRO 2 (F1) would have been with the American National Aero-

nautics and Space Administration (NASA). Now the ESTRAC facility is fully operational and the projected launch of F2, in April 1968, will result in a much larger ESRO participation. The design, integration, environmental and flight testing of the satellites is being carried by ESTEC and, apart from the early orbit determination that will be carried out by NASA as part of the launch service, full control of the satellite will be in the hands of ESTRAC.

Some uncertainty now exists as to the future programmes of ESRO following a meeting of member countries held in Rome last year. At this meeting no decision was taken as to the extent of future programmes on the grounds that insufficient information was available at that time. It was agreed, however, to form a programme advisory committee to look into the whole organization; their report is due to be presented shortly. It is envisaged that a further ministerial meeting will be held in late April or early May and a decision as to the magnitude of future programmes will be made, based on the Advisory Committee's Report.





The left hand photograph shows an experimental unit being installed in ESRO 2 and the right hand photograph shows the same satellite undergoing vibration tests. The main contractor for the project was Hawker Siddeley Dynamics Ltd. with Societé des Engins Matra (France) system on a frequency of 148.25 MHz.

The satellite will be controlled in flight by 36 commands using a tone-digital system.

As has already been mentioned the ESTRAC facility is now ready and in addition ESLAB and ESTEC have been rebuilt and re-equipped forming a sophisticated tool for research, design, environmental testing and tracking of satellites. This has been an expensive process involving the purchase of large amounts of capital equipment; the danger of too small a programme being granted is that these facilities will be only partly utilized. The net result would be a very high unit cost per project and a danger would exist in that scientists may tend to drift away from European Space Research. It is the hope of the organization that the programme will include communication and navigation satellites as well as those carrying scientific experiments currently planned.

The design and development of a satellite or sounding rocket payload is carried out in three definite stages: materials and components, sub-systems and the integrated system. At ESTEC the main task is concerned with environmental testing during the first and third of these stages, the second stage being left in the hands of contractors. The equipment at ESTEC includes comprehensive vibration facilities and large chambers capable of simulating the space environment as far as temperature, vacuum, solar radiation and "blackness" are concerned.

Work is at present proceeding on five projects with the prospect of a sixth "on the horizon." Out of 41 scientific experiments to be carried in these craft, 17 are British. As far as contracts received by British industry are concerned the story is rather different; only a small percentage of the equipment comes from British sources. However, this situation is likely to improve. In the past the organization discovered that in many cases, "space approved" electronic components were not available from European sources and increasing reliance was placed on components of American manufacture, although some were obtained as by-products of the French national space programme.

Briefly the satellites planned by the organization are: **ESRO 1**, a polar ionosphere satellite which will measure energies and fluxes of particles at high altitudes and the effects of particles as manifested by auroral events and the composition of the ionosphere. Studies will also be made of solar proton events which are responsible for polar cap absorption phenomena. To assist in making these measurements, the satellite will be stabilized along the earth's magnetic field lines by incorporating permanent magnets in the structure.

ESRO 2 is designed to study solar astronomy and cosmic rays and as such its orbit is planned to keep the satellite in direct sunlight for the majority of its design lifetime (1 year). The equipment on board will measure the corpuscular radiation from the sun during solar flares, protons trapped in the inner Van Allen Belt, the electron component of primary cosmic radiation and the modulation mechanism of cosmic rays in interplanetary space.

The highly eccentric orbit satellite **HEOS** A is designed to study interplanetary physics, particularly magnetic fields, cosmic radiation and the solar wind during a period of large solar activity. The orbit apogee will be about 250,000 km and the perigee about 300 km. This orbit, a narrow ellipse, allows telemetry transmissions to be wholly in real time eliminating the need for an internal tape recorder and enabling the satellite to be "seen" for nearly 100% of the time (above 30,000 km) using only two ground stations. These will be the ESTRAC installations at Redu (Belgium) and Fairbanks (Alaska).

The main purpose of the satellite TD1 will be to study stellar astronomy and cosmic rays and will to this end

carry seven experimental installations. It will have a circular orbit at an altitude of 500 km with an inclination of 97.4° to the equator.

TD2 will study solar-terrestrial relationships during a period of maximum solar activity. It is of similar construction to TD1 but will be on an elliptical orbit with an apogee of 1200 km and a perigee of 350 km inclined at 90°.

The previously mentioned sixth satellite "on the horizon" is the LAS (Large Astronomical Satellite) on which work, although not suspended, has been reduced to a minimum for financial reasons. This is the largest and most complex of the projected satellites and is expected to be of high optical resolution $10^{-9} \, \mu \text{m} \, (0.1 \,\text{Å})$. Design of a three-axis simulator for the satellite was completed and various parts constructed up till the time of the fire at ESTEC; fortunately, some parts had not been delivered and escaped destruction. It has been estimated that some 7.5 man years and 232,000 French francs had been spent on this machine before the fire.

BOOKS RECEIVED

The BEAMA Directory 1967/1968. Compiled by The British Electrical & Allied Manufacturers' Association Incorporated, this directory starts with a pictorial review of the achievement of the British Electrical Industry, the rest of the book being divided into four sections. Section 1—Directory of Manufacturers—gives the names and addresses of manufacturers, a summary of the products manufactured, overseas branches, representatives and agents. Section 2—Technical Information. Section 3—Buyers' Guide—an alphabetical list of products and who makes them. Section 4—Foreign Languages—equivalent expressions in German, Spanish, French, Portuguese and Russian for the English headings found in the Buyers' Guide section. Pp. 556. Price 60s. Pergamon Press Ltd., Headington Hill Hall, Oxford.

Telecommunications for Technicians, Vol. 1, by D. Coatesworth. From the Penguin Library of Technology this paper back is the first of three volumes to be published in this series. It introduces some of the basic principles of electricity, magnetism and electronics in a clear and well defined manner without short-circuiting the necessary mathematics. Unusually, in a book of this nature, the properties of semiconductor materials, diodes and transistors are discussed as well as the principles of thermionic emission. Although by no means a full treatment of the subjects it covers, this book provides an excellent introduction to electronics either as a hobby or as an intended career. Pp. 136. Price 10s 6d. Penguin Books Ltd., Harmondsworth, Middlesex.

Television in Education and Training by D. A. de Korte from the Philips Technical Library. The object of this book is to provide a general review of the development and scope of television as well as other audio-visual aids in education. Following a discussion of television and the audio-visual concept in general the history and the basic principles of television are broadly outlined together with details of equipment in use. Teaching projects that have been carried out in various countries using television are examined. Final chapters cover film projection and television, teaching machines and television and the production of closed circuit television broadcasts. Pp. 175. Price 41s. Macmillan & Co. Ltd., Little Essex Street, London, W.C.2.

GaAs Miniature Radar

CMALL, simple and cheap radar sets for burglar alarms, automobile speed measurement, ship docking and other domestic and professional uses have become a practical possibility as a result of a development programme at the Royal Radar Establishment, Great Malvern. They are all based on the gallium arsenide (GaAs) Gunn-effect diode. As is well known, this is a piece of bulk semi-conductor which only requires a low voltage battery to be connected across it to produce oscillations in the microwave region. The diodes are massproduced in a small plant at R.R.E. Their active part is a 10 µm epitaxial layer of pure GaAs deposited on a substrate of highly conducting GaAs. This conducting substrate acts as the anode, while a silver contact evaporated on to the epitaxial layer forms the cathode. The completed dice, which are 400 µm square, are mounted on molybdenum stubs and put into standard diode encapsulations.

R.R.E. were working on gallium arsenide in the early 1960s, before the Gunn effect was discovered. At that time it was thought that this material would be suitable for integrated circuits. A consortium of U.K. firms had been formed to explore the production possibilities of GaAs devices, and it was because of this early work, and successful co-operation between R.R.E. and the consortium, that the development of miniature radar went ahead so fast after the discovery of the Gunn effect. Incidentally the present leader of the R.R.E. team, Dr. Cyril Hilsum, is well known as the author of one of the first papers predicting the possibility of oscillations in GaAs and other bulk semiconductors*.

A further advantage of the Gunn oscillator over the klystrons and magnetrons normally used in radar trans* "Transferred Electron Amplifiers and Oscillators" by C. Hilsum. Proc. I.R.E., vol. 50, No. 2, February 1962, pp. 185-189.

mitters is that it can be turned on and off more rapidly, to give extremely narrow pulses. In fact pulses as short as 3ns at 10 GHz have been obtained, and this means that a distance resolution of 0.5 metre is possible at ranges down to 2 metres—a useful facility in, say, the docking of ships.


The two devices illustrated are both Doppler radar systems. One is intended for use as a burglar alarm. The 6in×4in×4in box holds a transmitter, receiver and dry batteries, and the radar has a range (on a man) of about 50 yards. When it is operating in a room, any disturbance of stationary conditions, such as the entry of an intruder, causes the lamp on top to light—and, of course, an external alarm could be actuated. The other device is a hand-held, battery-operated Doppler radar for vehicle speed measurement. Its range is 50 yards on a man and 200 yards on a large vehicle, and the speed is read directly on a meter.

A third set, not illustrated, is a high resolution pulsed radar suitable for marine application and has a distance resolution of better than 1 m at ranges down to 2 m. The 10-GHz Gunn-diode oscillator is mounted across a waveguide in a straightforward radar transmitter-receiver system using a circulator, the receiver being blanked by a germanium diode switch during transmission. Switching of the Gunn diode is performed by an avalanche transistor circuit built into a coaxial structure. The best transmitter performance obtained has been pulses of 5 ns (half height) duration and peak power of 1 watt—that is, an energy of about 5 nJ per pulse. The receiver is a crystal video detector followed by a pulse amplifier with 1.2 ns risetime, and a sampling oscilloscope is used to give an A-scope display. It seems likely that this particular set will become available in commercial form.



(left) Portable radar speedometer being used to measure the speed of a car. The batteryoperated microwave Doppler radar set has a range of about 200 yards on a large vehicle.

(below) Intruder alarm, showing warning lamp on top. The Doppler radar set inside uses a horn aerial glving a moderately wide beam, and has a range on a man of about 50 yards.



WIRELESS WORLD, FEBRUARY 1968

Marconi complete naval communications


A complete range of communications equipment using s.s.b, i.s.b and all other modes of h.f and m.f transmissions, designed specifically for naval communications systems.

- Simple, precise and highly accurate continuous decade selection of frequencies in 100 Hz steps.
- Rigid stability controlled by a single high accuracy frequency standard.
- Extreme simplicity of operation combined

with versatility of service and high quality performance.

- Synthesizers and wideband amplifiers employed in these systems, which make maximum use of semiconductors.
- NATO codified.
- Complete system planning and installation

This new range of Marconi equipment has already been used in the modernization of the communications of 10 Navies.



Marconi naval radio and radar systems

AN 'ENGLISH ELECTRIC' COMPANY

The Marconi Company Limited, Radio Communications Division, Chelmsford, Essex


WW—098 FOR FURTHER DETAILS

LTD/H661

More speed for 'Concorde'

Speed is as vital in the production of the Anglo-French 'Concorde' as in its performance. That's why magnetic tape systems are in use for the 'numerical control' of machine tools. 'Numerical control' makes it possible to machine complex parts without models or templates, thereby reducing production time and cutting down demands on skilled workers. All the movements of the machine slides, accurate to one five-thousandth of an inch, are produced by command

signals recorded on 'Scotch' Instrumentation Tape. Large quantities of tape are used for this purpose by Ferranti Ltd. while a considerable amount is also used by Bristol-Siddeley Engines Ltd. on their part of the 'Concorde' project, the development of the Olympus 593 engine. If 'Scotch' Instrumentation Tape can be of assistance to you, please complete and post the coupon below for TECHNICAL TALK publications and for 'Scotch' magnetic tape data sheets.



MINNESOTA MINING AND MANUFACTURING CO. LTD.

Manufacturers of 'Scotch' Instrumentation Tape, Professional Quality Magnetic Tape. Quadrature and Helical Scan Video Tape.

3M and 'SCOTCH' are trademarks of Minnesota Mining and Manufacturing Company

To:	Mr.	G.	C.	WRIDE,	3M	HOUSE,	WIGMORE	ST,	LONDON	W
-----	-----	----	----	--------	----	--------	---------	-----	--------	---

Please send me technical details and specifications on 'Scotch' Instrumentation Tape.

NAME

ADDRESS

WW-099 FOR FURTHER DETAILS

Acousto-electric V.H.F. Transmitter

THE simplest v.h.f./f.m. radio transmitter that one could hope to achieve was recently seen by Wireless World in operation at the Royal Radar Establishment, Malvern. Consisting of little more than a thin plate of cadmium sulphide with a voltage supply connected across it and an aerial attached, it was being used to transmit audio signals on a carrier frequency of 100 MHz across a room to an f.m. receiver. The power was only a few microwatts. This was in fact just a demonstration to illustrate some of the work of J. D. Maines and E. G. S. Paige at R.R.E. on acousto-electric oscillations in piezo-electric semiconductors, of which cadmium sulphide (CdS) is one. Nevertheless there are obvious practical uses for such a simple and cheap oscillator, which will operate between 30 MHz and 1 GHz, can be frequency modulated by a varying voltage and will generate oscillations in both electrical and mechanical form. In the transmitter, higher power could be obtained by more efficient crystal/aerial coupling.

Acousto-electric oscillations are the result of interaction between ultrasonic (mechanical pressure) waves set up spontaneously in the semiconductor by thermal effects, and the electrons which are caused to drift through the material by the voltage applied across it. Interaction occurs because the successive compressions and extensions of the ultrasonic waves, occurring as they do in a piezo-electric medium, produce electrical potentials within the material and these cause the drifting electrons to collect in bunches which travel with the waves (Fig. 1). If the electron stream is travelling in the same direction as the ultrasonic waves, and faster,

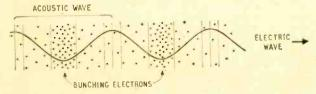


Fig. 1. Interaction of acoustic and electric waves.

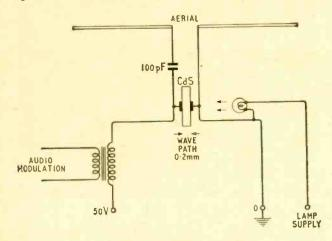



Fig. 2. Circuit of the v.h.f. transmitter, showing light control.



The transmitter, dipole aerial and light source assembly.

their interaction produces mechanical effects which augment the original waves—a phenomenon which has been used for acousto-electrical amplification in CdS. In the oscillator, however, when the ultrasonic waves strike an end face of the semiconductor they are reflected: the reflected waves are then travelling in the opposite direction to the electron stream and this causes them to be attenuated. After reflection at the opposite face the waves are once more travelling in the same direction as the electron stream, again being augmented by the effects of the electron-bunching, and by the time they have completed a "round trip" a net amplification has been obtained. Non-linear effects reduce the round-trip amplification to unity, and this, of course, is the condition necessary for self-sustaining oscillations.

After several hundred such round trips a steady-state acoustic oscillation on a single frequency is reached, and the electron bunching associated with this is sufficiently large to modulate the d.c. bias current. As a result electrical oscillations are produced in the supply circuit. The thickness of the CdS plate, t, determines which wavelengths can be supported $(2t=N\lambda)$, where N is an integer) and, through the velocity of sound, which oscillation frequencies are possible $(f=v/\lambda)$. If the piezoelectric plate were functioning as a crystal filter or transducer N=1, but in the demonstration transmitter N=21.

The velocity of the waves is determined by the applied voltage and the conductivity of the material. In CdS 0.2 mm thick, for example, frequencies between 20 and 500 MHz have been generated with applied voltages of 20 V to 100 V. For the 100 MHz demonstration transmitter a supply of 50 V is used. The conductivity of the CdS (typical resistivity ≈10° ohm cm) is controlled by directing a light source of adjustable intensity on to the plate so that the incident photons liberate electrons in the material. As shown in Fig. 2 a small lamp is included in the v.h.f. transmitter for this purpose.

Since the frequency of oscillation can be varied by altering the CdS supply voltage, it is a simple matter to frequency modulate the transmitter by superimposing a modulating signal on the d.c. bias as shown in Fig. 2. The frequency shift obtained varies with supply voltage and material conductivity but a typical value is 10 kHz per modulating volt and in the demonstration transmitter the modulating voltage range is about 0—2 V.

WORLD OF WIRELESS

Satellite vs Cable Communications

WHEN commercial telephone traffic via Early Bird commenced in 1965 the Scandinavian countries had three circuits with New York terminating in Oslo, Stockholm and Copenhagen, and routed via London. It was decided to make a subjective evaluation of whether calls via Early Bird were acceptable to the general public, the idea being to make as close a comparison as possible with existing cable circuits to New York. A total of 1,624 satellite calls were listened to by operators and notes made of the quality of the connections and subscribers' reactions and comments. The same process was repeated on 844 cable calls. In a second stage of these tests subscribers were interviewed immediately after calls, in accordance with an agreed questionnaire. Each of the three terminal stations in Scandinavia made interviews after 50 satellite calls and 50 cable calls, making a total of 300 calls in all. The subscribers had no idea which means of communication they had used and no

subscriber was interviewed more than once, and, in addition, no publicity was given to the tests.

It is obvious from what has been said that the statistical material obtained was very limited, nevertheless it was thought that investigations over a longer period or with a greater number of circuits would not have produced substantially different results. The main conclusion of the tests is that calls via Early Bird have been generally satisfactory to the Scandinavian public and the results of the objective evaluation of such calls are very much the same as for the cable calls. The tabulated result showed that, based on the operators' report, 84.1% of the satellite calls were found to be very good as against 76.1% of the cable calls. Observations of echo, crosstalk and signal level variation showed little difference between systems. Of the interviewed subscribers 46.7% found the satellite and 54% found the cable very good.

Television-telephone Trials in America

FIELD trials on a visual telephone equipment suitable for use in the office or home will commence next September. Known as the Picturephone and developed by Bell Telephone Laboratories of America, the equipment will be built and evaluated by Westinghouse Electric Corporation. For the trials some 40 sets will be manufactured, 28 will be installed in Pittsburgh and 12 in New York so that the usefulness of the system for both inter- and intra-city communications can be gauged. Providing the trials are a success, the American Telephone and Telegraph Company, Bells' parent organization, said that it hopes to introduce a limited number of the sets into customer service in the early 1970s.

A silicon target camera tube is employed utilizing an electronic zoom system, adjustable focus and an automatic iris resulting in the production of good pictures over a wide range of ambient lighting conditions. A screen measuring $5.5 \text{in} \times 5 \text{in}$ is incorporated and this, in conjunction with the

wide angle capability of the camera lens system, gives the user considerable latitude regarding side to side movement. To enable larger scenes to be transmitted the camera may be focused at 20ft. Printed matter may also be sent, and for this the camera is focused at 1ft. When this is done a built-in mirror swings to an angle of 45 degrees in front of the lens so that the material may be placed flat in front of the picturephone. When used for normal face-to-face conversation the depth of field is 16 inches centred on 32 inches. A typical installation comprises: dialling unit, control unit, display unit and a service unit. Four push buttons enable the user to initiate a video or voice-only call, to see the picture he is sending out, to prevent his picture from being transmitted—in this case a bar pattern is sent instead, and to select either a normal handset or a loudspeaker for the sound.

The camera tube employed is interesting in that the target consists of a small silicon slice containing over half a million photodiodes. An advantage of this tube is that its performance is not degraded or modified by exposure to bright light or by electron beam bombardment and is does not suffer from optical or raster "burn in."



Submarine Acoustics

ENGINEERS from Honeywell's Marine Systems Centre at Seattle have started a three-year research programme to study the underwater scattering of sound waves. The object of the programme is to discover whether any consistent patterns emerge so that future marine acoustics instruments may be programmed to take them into consideration. The scattering medium consists of micro-organisms and impurities suspended in the sea that distort the sound paths in such a way as to make signals unreliable or too weak to be detected at all; it is known that air bladders in fish are a real factor in sound deflection. It was formerly assumed that the scattering field could be modelled on the homogenous, densely populated impurities and could be averaged for practical purposes, but this approach is now considered to be insufficiently precise. A 1,600 pound acoustic sensing and transmitting instrument has been set up on the ocean bed in the Strait of Juan de Fuca, British Columbia, where

686

the Pacific Ocean penetrates a protected salt-water labyrinth. The eight-foot high unit will send signals from a depth of 325 ft to Honeywells' research vessel Neper and at the same time water current, salinity, dissolved oxygen and temperature will be measured. The experiment is claimed to be the largest company sponsored basic research programme on underwater acoustics ever carried out.

The formal opening of Heriot-Watt University's new Mountbatten Building by Earl Mountbatten of Burma took place on January 3rd. The opening ceremony followed a graduation ceremony at which Sir Alec Douglas-Home, Chancellor of the University, conferred honorary degrees upon a number of dignitaries including a doctorate of science on Earl Mountbatten. The new building was recently completed at a cost £650,000 and accommodates the Department of Electrical and Electronic Engineering and departments of the Faculty of Humanites. The building is T-shaped in plan and it includes a 250-seat conference theatre with adjacent conference rooms, a television suite (see "News from Industry," page 707), two main lecture theatres and a number of well-equipped laboratories—including a language laboratory. Every room is wired for closed circuit television and a comprehensive network connects the TV complex in the Mountbatten Building with the main University building providing direct two-way links.

To assist listeners in parts of Scotland who are having difficulty in receiving B.B.C. Radio 2 on 1,500 metres and who do not possess a v.h.f. receiver, low-power repeater stations have been installed in Glasgow and Edinburgh. These stations will provide local reinforcement of Radio 2 by making use of the international common wavelength of 202 metres. The range of stations using this wavelength is restricted by international regulations to only a few miles. In addition the useful range is further limited at night by interference from the other 150 European stations that share this wavelength. The possibility of operating additional transmitters on this wavelength in other parts of Scotland is being investigated.

The Eddystone Radio essay competition organized early in 1967 has been won by Bruce Taylor, a 25-year-old student who is engaged on Ph.D. work at Edinburgh University. For his essay describing a new approach to radio receiver design he wins an EA12 Eddystone communication receiver worth £185.

The Simon Memorial Prize for 1968 has been awarded by The Physical Society to Dr. K. A. G. Mendelssohn, F.R.S., Reader in Physics in the University of Oxford, in recognition of his distinguished work on superconductivity and the properties of liquid helium.

Professor J. Barraquer, an eminent Spanish eye surgeon, flew into London recently to see a demonstration of EMI's miniature television camera, type BC.930. Professor Barraquer, who specialises in anterior chamber surgery of the eye, required a high quality camera of small dimensions for use in the operating theatre at the Clinica Barraquer in Barcelona. The EML BC.930 is 1.7 inches in diameter and about the size of a small pocket torch. Using a ½-inch vidicon camera tube, the BC.930 gives high resolution pictures with a very low noise level. After a test of the camera's capabilities, Professor Barraquer returned to Spain the following day with the camera. The picture shows Professor Barraquer using the camera during his evaluation.

WIRELESS WORLD, FEBRUARY 1968

ANNOUNCEMENTS

The second International Broadcasting Convention is to be held in London from the 9th-13th September. Sponsored jointly by the Electronic Engineering Association, the I.E.E., I.E.E.E. and the Royal Television Society, it will include an exhibition and the television conference already announced by the learned Societies. Enquiries should be addressed to the International Broadcasting Convention, Savoy Place, Victoria Embankment, London, W.C.2.

A second conference on solid state devices is being arranged by the Institute of Physics and the Physical Society in collaboration with the I.E.E., I.E.R.E. and I.E.E.E. The conference will be held at the University of Manchester Institute of Science and Technology from 3rd to 6th September.

A 98-page prospectus giving details of full-time and sandwich courses to be held during 1968 and 1969 at the Borough Polytechnic, Borough Road, London, S.E.1, is now available.

A course on high-fidelity sound reproduction will be held each Wednesday evening during February and March at Hendon College of Technology, The Burroughs, London, N.W.4.

A course of three evening lectures on the science and engineering of elementary particle physics will be held at University College, Gower Street, London, W.C.1, on Mondays at 5.30 commencing February 26th.


Some 25 American manufacturers of miniature and microminiature components are collaborating with the U.S. Department of Commerce to stage an exhibition of the latest products at the United States Trade Center in London, between 14th and 22nd February.

Now available from G. A. Stanley Palmer Ltd. are Type KS 1 polystyrene film capacitors manufactured by the German company Ernst Roederstien. The capacitance values range from 5 pF to $0.022 \,\mu\text{F}$ with working voltages of 25, 63, 160 and 630 V and tolerances vary from $\pm 2.5\%$ to $\pm 20\%$. The temperature range is -10 to $+70^{\circ}\text{C}$.

The telemetry system for Britain's satellite launching vehicle Black Arrow is to be supplied by E.M.I.

For the sum of £150 per day, a complete closed circuit colour television system can be hired, with a cameraman and engineer, from Closed Circuit Television Hire, 93 Greenfield Road, London, E.1.

A new service for independent testing of audio equipment is available from H. F. Engineering, 3 Willowbank, Sunburyon-Thames, Middx.



PERSONALITIES

The B.B.C. has announced that James Redmond, F.I.E.E., assistant director of engineering for the past year, is to become director of engineering when Sir Francis McLean retires in May. Mr. Redmond, who is 49, served as a marine radio officer before joining



J. Redmond

the B.B.C. in 1937 and also during the war. In his early days with the Corporation he was in the Television Service at Alexandra Palace. He became asst. superintendent engineer (film) in 1956; supt. engr. (television recording) in 1960; supt. engr. television (regions and O.Bs) in 1962; for the past year he has been responsible for the operational work of the Engineering Division.

S. N. Watson, F.I.E.E., head of the B.B.C. Designs Department for the past four years, is to become chief engineer, television, when T. H. Bridgewater, O.B.E., F.I.E.E., retires in April. Mr. Watson joined the B.B.C. in 1933 and after serving at the Newcastle and Birmingham studios he became an engineer in the Lines Department in 1938. He transferred to the Designs Department in 1947 and became head of the television group in 1951.



S. N. Watson

L. A. A. Thomas, B.Sc., F.I.E.E., F.Inst.P., chief physicist at the G.E.C. Hirst Research Centre, Wembley, since 1961, has been appointed visiting professor in the School of Physics at Bath University of Technology. He will be lecturing to postgraduate students in solid-state physics and will advise the School of Physics on both undergraduate and postgraduate courses. Mr. Thomas joined the Research Laboratories of the G.E.C. in 1935, graduating at the University of London in 1938, and specializing later in the fields of crystallography and magnetism.

Gerald H. Askew, B.Sc., M.I.E.E., who has been with Peto Scott Ltd. for the past three years, has become chief engineer and will manage the development laboratory. After graduating at King's College, London University, he joined Kolster Brandes Ltd. in 1945 as a junior development engineer. Seven years later he went to Cinema Television (now Rank Cintel) where he



G. H. Askew

became section leader and was concerned mainly with the development of flying-spot telecine equipment. Mr. Askew, who is 42, left Rank Cintel in 1964 to join Peto Scott.

I. W. Dick, who resigned last October as managing director of the Marconi Marine Company's Norwegian associates, Norsk Marconikompani A/S, which he joined as general manager in 1962, has been appointed management executive with the parent company. Mr. Dick served as an instructor in air radio in the Royal Air Force during the war, and on leaving the Service in 1946 became an instructor at the Glasgow Wireless College. He later joined the seagoing radio officer staff of the Marconi Marine Company. In 1955 he was transferred to the company's technical shore staff.

G. C. Briggs, Grad.I.E.R.E., who joined Marconi Instruments in 1959 as a special trainee after 15 years' service in the Royal Navy from which he retired with the rank of lieutenant commander, has become manager, commercial administration. In 1960 he joined



G. C. Briggs

the company's technical sales department and has for some time been field sales manager. He is succeeded in this position by T. L. Clarke, B.Sc.(Eng.), M.I.E.E., who has been with Marconi Instruments as senior representative in the Midland Area since 1963. A graduate of King's College, London University, he served his graduate apprenticeship with B.T.H. During his National Service with the R.E.M.E., he served as a staff instructor on radar equipment at the Army School of Electronics at Arborfield, leaving the Service with the rank of captain. He then joined Iso-



T. L. Clarke

tope Developments Ltd., as a senior development engineer, and from 1957 to 1963 was technical sales manager of I.D.M. Electronics Ltd. Marconi Instruments also announce the appointment of J. H. Buying to the newly created post of manager, overseas projects. He will be responsible for the

smooth running of the Company's overseas manufacturing operations (at present in the U.S.A., Italy and India), whilst also retaining his duties as an export regional manager. Mr. Buying joined Marconi Instruments as an X-ray development engineer in 1948, following service with Philips Electrical Ltd. In 1950 he became a service engineer with General Radiological Ltd. but rejoined Marconi Instruments, as a sales engineer in the Export Department in 1954.

Leonard T. Perriam, M.A., who joined Daystrom Ltd., of Gloucester, six years ago as technical sales and service manager of the Industrial Products Division, has been appointed managing director. He has succeeded A. E. B. Perrigo, M.Sc., F.I.E.E., who has been managing director since the formation of the company in 1960, and recently took up the appointment of director of the Small Businesses Centre at the University of Aston, Birmingham. Mr. Perriam was for some fifteen years with I.C.I. Ltd., working on instrument development, before joining Daystrom.



L. T. Perriam

Kenneth L. Richardson, a technical systems supervisor at the London Air Traffic Control Centre, Heathrow Airport, has received a cheque for £500 in recognition of his suggestion which has led to improvements in the performance of radar displays used by air traffic controllers." The Committee on Awards to Inventors considered that Mr. Richardson had provided an elegant solution to a long-standing problem and had made a significant contribution to safety. Mr. Richardson, who is 43, joined the National Air Traffic Control Service in 1947 and at the time he made the suggestion was engaged on radar maintenance at the London A.T.C Centre. Now known as Selective Moving Target Indicator, the specification prepared by Mr. Richardson has been developed by Solartron Ltd. who have been asked by the Board of Trade to incorporate S.M.T.I. into five long-range radars at Ash (Kent), Ventnor (Isle of Wight), Clee Hill (Shropshire) and East and West Harrow on a trial basis and it will probably be incorporated in radars at ten civil airports.

WIRELESS WORLD, FEBRUARY 1968



J. Baldwin



A. Woods



P. Darby

John Baldwin, B.Sc., A.Inst.P., recently joined the I.T.A. as head of the video and colour section of the Experimental and Development Dept. Mr. Baldwin, who is 39, had been chief engineer and research and development manager of Peto Scott Ltd. since 1965. Prior to joining Peto Scott in 1964 he had been for 14 years with Rank

Alfred Woods, who has joined the I.T.A. as contracts engineer in the Station Design and Construction Dept., was with E.M.I. Electronics from 1958, latterly as commercial contracts officer. Prior to joining E.M.I. he served with R.E.M.E. on a shortservice commission.

Philip Darby, who joined the I.T.A. staff in 1955 as a senior shift engineer at the Caldbeck transmitting station, is appointed head of the technical quality control section of the Authority's Operations and Maintenance Dept. Mr. Darby, who is 42, became assistant engineer-in-charge at the Emley Moor transmitting station in 1956 and has been engineer-in-charge of the Dover transmitting station since

G. Kaye, M.I.E.E., recently joined ATV Network Ltd. (I.T.A. programme contractors for London and the Midlands) as head of engineering. For the past eleven years he has been with Alpha Television Studios latterly as engineerin-chief. Mr. Kaye was for two years with the B.B.C. before joining the R.A.F. as a radar mechanic in 1946. After the war he went to E.M.I. Research Laboratories and from 1954-6 was studio manager of High Definition Films Ltd.

NEW YEAR HONOURS

Among the recipients of awards in the New Year Honours list are the following:-

Oliver W. Humphreys, C.B.E., B.Sc., F.Inst.P., F.I.E.E., who was for many years director of the G.E.C. Hirst Research Centre, Wembley, and recently retired as vice-chairman of the General Electric Company and also as chairman of the Conference of the Electronics Industry, has been created a knight bachelor.

C.B.
Captain M. Hodges, O.B.E.,
M.I.E.R.E., Royal Navy (retired), lately
Under Secretary, Cabinet Office.

Ieuan Maddock, O.B.E., F.R.S., M.I.E.R.E., Controller of Industrial Technology, Ministry of Technology.

B. J. A. Bard, D.I.C., Ph.D., board member and chief executive (department of applied science), National Research Development Corporation.

E. L. T. Barton, O.B.E., M.I.R.E., chief of telecommunications (civil aviation) Board of Trade.

H. K. Robin, chief engineer, Diplomatic Wireless Service, Foreign Office.

E. R. T. Ponsford, chairman and managing director of Solartron Electronic Group Ltd., for services to export.

W. H. Storey, managing director of Unicam Instruments Ltd., for services to export.

M.B.E.

E. A. Beaumont, superintendent engineer, B.B.C. External Broadcasting.
G. A. C. R. Britton, M.I.E.E., lately senior executive engineer, G.P.O. Radio

Planning & Provision.

A. G. German, M.I.E.E., senior executive engineer, G.P.O.

C. E. Hutchings, assistant station radio officer, Government Communication of the state of t tions Headquarters, Foreign Office and Commonwealth Office.

B. B. Learoyd, co-ordinator, colour familiarisation, B.B.C.

B.E.M.

H. E. Wall, receiver technician, B.B.C.

LETTERS TO THE EDITOR

The Editor does not necessarily endorse the opinions expressed by his correspondents

"A Genuine Reject?"

PUTTING spurious type numbers on transistors amounts to giving a false description of goods offered for sale. This is an offence. Unfortunately, unscrupulous vendors are likely to get way with it, because the victims are invariably buyers of small quantities, who cannot afford to go to law.

A reasoned complaint is sometimes effective, but if no redress is obtained the buyer should complain to the magazine in which the goods were advertised. The advertisement managers of reputable magazines always pay attention to reasonable complaints

Magazine publishers do possess the ultimate sanction of refusing to accept further advertisements, thereby depriving a mail order firm of its "shop window", and while this sanction is seldom exercised (perhaps too seldom), a reminder that it exists can curb the excesses of some advertisers.

"Unmarked transistors are in quite a different category to "re-marks". The vendor does not often claim that they meet a standard specification, and in practice they range from straightforward factory rejects (including outand-out duds) to perfectly genuine transistors which conform exactly to a standard specification. The trouble is that there is no way of distinguishing the sheep from the goats. Unless the supplier is prepared to quote a definite specification the description of such goods as "tested' or "guaranteed" is almost meaningless. Even if a specification is forthcoming, the things it leaves unsaid may be more significant than the things it says. A transistor with $h_{te} = 200$ at $I_c = 1$ mA may appear to be suitable for use in low-level a.f. stages, but what about leakage and noise? It may have been rejected on these very counts. Testing transistors thoroughly calls for time and proper equipment, and as the specification of an unmarked transistor is made more rigid so the price rises towards that of the genuine article.

There is a third class of transistors: those marked with type numbers, but not type numbers which appear on any transistor maker's lists. They are sometimes peculiar to a large-scale user, such as a computer maker, who arranges with the manufacturer for a supply of transistors which are a variant on some standard type, but there are other possible explanations, less attractive to the buyer. To my knowledge at least one big manufacturer has been known to mark his own rejects with both non-standard type numbers and the name of an obscure subsidiary company as a 'front' for marketing them.

George Wareham

London, W.C.2

AS ONE of the "home constructors" referred to in your January Editorial, I welcomed your remarks about "reject" transistors. But what can be done about it? A glance through the smaller display advertisements in that issue reveals the following descriptions:

1. "Genuine brand new products."

2. "100% tested transistors."3. "Fully guaranteed devices."

4. "All guaranteed."

5. "Discount transistors."

6. "First grade, guaranteed."

7. "Transistors—not remakes."

8. "Best quality new semi-conductors."9. "Brand new, first grade and guaranteed."

10. "No duds: uncoded devices."

And many, many more variations, including those that claim "unmarked" as if it were an advantage.

Nor are these the only snags into which the "home constructor" can run, particularly if components for high-quality audio equipment are needed. Even a simple piece of equipment can involve six suppliers. My efforts to obtain a series of small non-electrolytic capacitors produced an incredible series of replies ranging from "6s each but out of stock" to "£3 each and 26 weeks delivery."

I hate to be able to paint the U.S.A. in a better light, but there one can obtain massive catalogues free and obtain ALL your parts, post free, from one supplier.

GORDON B. NESS

Altrincham, Ches.

The Future of British Electronics

I DISAGREE with your Editorial in the December issue on two counts. First, electronics is now growing from the black box to the systems phase. So long as one was concerned with the production of individual "black boxes", the design of the detailed circuits (i.e. the connecting together of selected discrete components) was the aspect on which the designer exercised his skill. But surely the main concern of the equipment designer now is with systems, and he is not interested in the contents of a package provided it gives him the specification he wants. If an equipment designer can call for an i.c. linear amplifier, in terms of gain, bandwidth, distortion and peak-to-peak output voltage, or a logic circuit in terms of fan-in, fan-out, 0 and 1 levels, propagation, time and noise immunity, is not this better than being

obliged himself to assign a value to every individual component in such a circuit? L.S.I. might be thought to be a move to extend integrated-circuit techniques from the black-box to the systems phase. But the l.s.i. manufacturer could not sell his wares unless either he had engaged in vertical integration, in the economic sense, so that he had changed from being an i.c. manufacturer to being an equipment manufacturer, or he was manufacturing to the requirements of equipment manufacturers. Presumably it is the former alternative which equipment makers fear.

Secondly, I do not like the protectionist idea of a "Buy British Act." Apart from military projects (to which special strategic considerations apply) products should be bought on the basis not of brand image but of specifica-

tion, price and delivery. If British made components cannot compete on this basis, there is no hope for them in the long run. But if British purchasing executives place orders irresponsibly (as suggested in your Editorial), it is the business of the managements who employ them to see that they mend their ways. It must be rare for the merits of rival suppliers to be so finely balanced that they cannot be differentiated until one finds a difference in nationality. If the British component manufacturer is consistently inferior to the foreigner, then the British equipment maker cannot afford to buy British; because if he buys his components for non-commercial reasons the equipment he wishes to sell will not remain commercially competitive.

D. A. BELL

University of Hull.

Identification of Electronic Parts

WE were, of course, extremely interested in Dr. Stanton's letter in the January issue concerning identification of electronic parts under the BS 9000 scheme run by the Institution.

You, sir, have partially given the answer to Dr. Stanton in your Editorial, but it is worth adding a few more facts. The committee co-ordinating the implementation of the Burghard recommendations considered very carefully the question of parts identification. They decided that first priority was to get the specification system going and that it would be better to consider an identification code after some viable specifications were in being. It was felt that, when this stage was reached, the practical implications to which you yourself refer on page 619 would be more easily assessed.

It may be of interest that this co-ordinating committee is comprised of organizations representing the manufacturers of active and passive electronic parts and in-

dustrial and Government.

ROHN HOPPER

British Standards Institution, London, W.1.

Semi-stabilized D.C. Supply

THE term "semi-stabilized" was used to describe my circuit (October 1967, p. 482) because the stabilization is obtained, not by comparing the output voltage with a reference voltage and then applying a correction, as in a conventional series stabilizer, but by recourse to a sort of "dead reckoning" process. With such a system, the degree of perfection attained in the stabilizing action cannot be made arbitrarily large as it can in theory in a series stabilizer by making the loop gain very high.

Nevertheless, the performance is quite good enough for many purposes. Even without load-current compensation the output voltage of my prototype stays within half a volt of 15 V over the range 0-150 mA. The variation can be reduced to less than 0-1 V by using load-current compensation, and improved still further by the methods kindly suggested by Mr. Peter Williams (November, p. 554). The only serious shortcoming is that if the circuit is set up to give optimum performance at one output voltage it does not necessarily provide optimum performance at other output voltages.

In the revised circuit shown here, Mr. Williams' method of compensating for input-voltage variations by means of resistance R, is incorporated. With careful adjustment perfect compensation can be achieved at any chosen output voltage. A current-limiting circuit (Tr4,

R Di 5k 4.7V ZENER Tot 2N3702 Tra BC107B 3305 Tr3 Tr4 BC168B B-5000 OUTPUT 0-15 V R:3 0-150mA CURRENT - SENSING RESISTANCE

 R_{10} , R_{11} , etc.) has been substituted for the lamp used in the original version. The output current can be limited to anything between about 3 mA and 0.25 A with the values of current-sensing resistance shown. Smoothing capacitor C_1 has been retained because the optimum setting of R_7 for supply voltage compensation turned out to be different from the optimum value for hum cancellation. This is presumably an indication that the a.c. impedance of the Zener diode differs from its d.c. incremental resistance. With some output transistors a leakage current of several milliamps flows, and for this reason R_4 has been reduced to $1 \, k\Omega$ so that the minimum output voltage off load is kept small.

G. W. SHORT

Croydon

Variants on the Ring-of-two Reference

FIRST may I apologize for a silly slip in my letter published in the November issue. The bridge action referred to for balancing out the effects of supply changes should not have included the combination $R_2 + R_3$, but rather

the added compensating resistor R₁.

The high performance of the single Zener diode form of the ring-of-two reference described by Mr. May (November "Letters") shows the flexibility of this circuit. I agree entirely with him on the self-starting problems that may exist, and in my original letter (September 1966) had described the circuit as "a complementary bistable with catching Zeners." The single diode circuit is a good example of how, even in these days of massively increasing publication, effort is duplicated. I, too, have used it for some time and referred to it in a letter published in June 1967 (p. 301) without knowing of Mr. May's design. Already I have come across half a dozen individuals who have devised variants on the ring-of-two reference quite independently.

It occurs to me that there may be other readers who have done so, or have seen some published information. Might I ask any such to get in touch with me, as it would help me considerably in a research project I have undertaken. In return I would gladly supply them with a complete list of information received should they wish it.

PETER WILLIAMS

Dept. of Elec. Engg., Paisley College of Technology, Paisley, Renfrew.

TECHNICAL NOTEBOOK

Computer Aided Circuit Construction

MUCH design effort in electronics can be saved by using computers to work out problems which are solvable by a systematic, logical routine. At the Royal Radar Establishment, Great Malvern, experiments are being conducted in using a computer to decide the optimum placing of components on printed-circuit boards-in particular the placing of dual-in-line integrated circuit packages on a rectangular matrix. Ultimately the computer programmes will be used in conjunction with a conductor route running programme to provide a complete placing and interconnection diagram. So far, three programmes, based on two algorithms, have been evolved.

To determine the optimum placing of a package any one of a number of criteria can be used. Two programmes prepared at R.R.E. have as their aims: (1) the minimum number of through connections from one side of the board to the other; and (2) the minimum length of leads between packages. The first programme helps to reduce the number of platedthrough holes required on doublesided boards. If two packages are electrically connected the programme will try to place them in either the same row or the same column of a matrix arrangement. The second programme will try to place packages which are electrically connected as close to each other as possible. An alternative version using a square law tries to reduce very long leads.

A random initial placing is assumed in each case, and then pairs of packages are exchanged in the matrix. At each stage all the possible exchanges are considered, then the

best one is selected. For practical boards the programmes take into account fixed devices such as plugs and sockets, and for a board containing twelve packages and an edge connector a layout can be produced, using about 3,000 words of computer storage, in approximately 15 seconds. Practical boards usually do not have very well defined "best arrangements," and it is sometimes difficult to decide which of two alternatives is really optimum.

R.R.E. are also using computers to design integrated circuits. In general, the computer does d.c. and transient analyses of a theoretical circuit design and from this produces information for the manufacture of the masks used in fabricating the i.cs. A circuit analysis programme for use in the design of m.o.s. integrated circuits has been written. This can analyse any circuit made up of resistors, m.o.s. transistors and their associated capacitances, and has a simple but flexible input code so that it can be used by a circuit engineer with no knowledge of computer programming. The programme has been applied to the design of a four-stage binary counter, containing 84 transistors on a 0.06-in square silicon chip. Sample devices have been made by using the resulting mask master drawings in Plessey's i.c. manufacturing process. Work has now started on a language for describing integrated circuit layouts to the computer. The stored information will then be used for mask checking, calculation of circuit parameters for use by analysis programmes, and for control of an automatic mask making machine

0.25in and a triple resonator array formed by depositing gold electrodes on the two major surfaces. The amount of gold deposited sets the frequency of each region; by this means the centre region is adjusted to resonate at the centre frequency and the outer regions above and below this to give the required passband. The resonant frequencies are determined partly by controlling the mass of the gold deposited and partly by the properties of the crystal. The device operates in a similar fashion to electric circuit discriminators except that the resonators and coupling are mechanical. Electro-mechanical conversion is carried out through the piezo-electric effect.

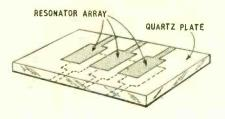
Picosecond Pulses Observed in Q-switched lasers

TRAINS of light pulses with individual pulse lengths in the picosecond region have been discovered in the outputs of ruby and neodymium: glass lasers Q-switched by a rotating mirror. These pulse trains were previously thought to be a single pulse due to the resolution, or lack of it at these speeds, of oscilloscopes. The discovery, made at Bell Telephone Laboratories, U.S.A., made use of a phenomenon known as two-photon fluorescence to display the pulses. Using this method, pulses of less than a fraction of a picosecond may be seen. The train of light pulses to be observed is directed on to a mirror immersed in a fluorescent liquid and the pulses are reflected back on themselves. Two-photon fluorescence occurs at the points where two pulses overlap, causing bright luminous spots to appear. These are photographed and measured to determine their duration. Using this technique, pulses with a duration of about ten picoseconds in ruby lasers and less than one picosecond in neodymium: glass lasers have been observed. Pulses from two to eight microseconds in duration had previously been produced in a neodymium: glass laser Q-switched with a special dye. At the time it was generally believed that the dye was the agent responsible for the appearance of the short pulses. However, the new observations show clearly that the mechanism for the generation of these pulses is inherent in the laser itself.

Monolithic F.M. Discriminator

A SMALL quartz plate carrying a simple electrode pattern that will detect narrow-band f.m. signals has been developed by Bell Telephone Laboratories, U.S.A. The device eliminates the need for the second stage converter used in many f.m. receivers and is superior to conventional crystal units with comparable bandpass limits. The discriminators can be produced to operate at frequencies in the range of 10 to 30 MHz with a passband ranging from 0.01%

to 0.02% of the desired midband frequency. The discriminator consists of an AT cut quartz plate 0.5in \times



Emitter-coupled, Emittertimed Multivibrators

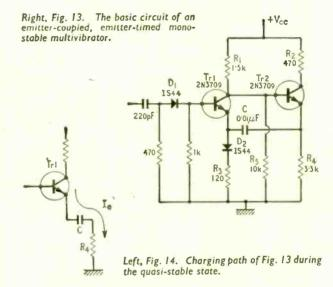
2: Monostable circuits

By G. B. CLAYTON, B.Sc., A.Inst. P.

AST month the advantages of emitter-coupled emitter-timed circuits were discussed and the astable multivibrator was looked at in detail. An example of a monostable multivibrator that forms the basis of this month's article is shown in Fig. 13. In the permanently stable state Tr2 is conducting and Tr1 is off. The circuit loop—emitter Tr1—collector Tr1—base Tr2—emitter Tr2—emitter Tr1—is regenerative and if Tr1 is brought into conduction, by a positive pulse applied to its base, a regenerative switching action takes place which switches Tr2 off. The negative step at the emitter of Tr2 is communicated to the emitter of Tr1 by capacitor C, diode D2 is reverse biased. The emitter current I_e is transferred to Tr1 and C charges (Fig. 14) causing the potential at the emitter of Tr2 to fall towards earth. After a period t_p , Tr2 goes into conduction again and a regenerative action returns the circuit to its permanently stable state.

The waveforms observed in the circuit are shown in Fig. 15. At the end of the timing period the emitter of Tr1 is driven positive and the capacitor C has then to discharge. The discharging current, in addition to the current through R_4 , passes through Tr2 and is responsible for the overshoot in the collector waveform of Tr2. The overshoot decay and recovery time are governed by a time constant $C(R_3 + R_d + R_t)$. Where R_d is the effective resistance of diods D2 and R_t is the input resistance at the emitter of Tr2. The run down in the emitter voltage of Tr2 during the timing period is non-linear accounting for the slope in the collector waveform of Tr1. The transistors do not saturate and the circuit is capable of producing narrow pulses, Fig. 15 (c) shows a 320 ns. pulse at the collector of Tr2.

A detailed design procedure will not be given since the circuit will operate satisfactorily with a fairly wide range of component values. Care must of course be taken to



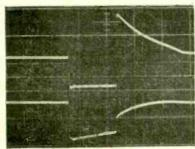
ensure that the transistor ratings are not exceeded. The following are some useful design equations; The pulse width is given by the approximate relationship

The pulse width is given by the approximate relationship $t_p = CR'(1 - R'/2R_4)$. Where $R' = R_1R_5/(R_1 + R_5)$. The emitter current of Tr2 in the permanently stable

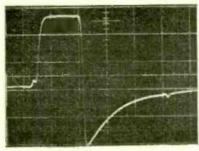
The emitter current of Tr2 in the permanently stable state is given approximately by: $I_e = V_e'/R_4$, where $V_e' = V_{ce}R_5/(R_1 + R_5)$ is the potential at the base of Tr2 in the permanently stable

The output pulse height at the collector of Tr2 is equal


Fig. 15. Waveforms of Fig. 13. (a) The upper trace shows the waveform of the emitter and the lower trace the waveform at the collector of Trl. (b) The collector (upper) and emitter (lower) waveforms of Tr2. (c) High speed performance of the monostable; a 320 ns pulse at the collector of Tr2 the timing capacitor reduced to 330 p.



(a) upper — I V/cm, lower — 5 V/cm. 5 µs/cm.



(b) 2 V/cm. 5 μs/cm.



(c) upper — 2 V/cm. 5 μs/cm. lower — 1 V/cm. 0.2 μs/cm.

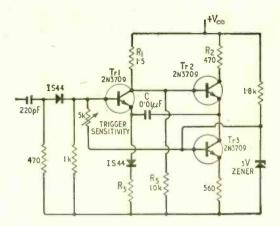


Fig. 16. An improved emitter timed monostable.

to (V_c'/R_4) . R_2 . The fastest switching is realised if the transistors are not allowed to saturate, in the case of Tr2 the output pulse height should be made less than $V_{cc} - V_c'$ and for Tr1 R' should be less than R_4 if saturation is to be avoided.

It is advantageous to make V_c as large as possible in order that the pulse width should be reasonably stable against changes in the supply voltage V_{cc} (See appendix). Using the component values shown in Fig. 13 a change in supply voltage from 20 to 30 V was found to change the pulse width by 10 %. The trigger sensitivity of the circuit is low. This is to be expected since the triggering pulse has to supply a forward bias to three silicon p.n. junctions (D1, D2 and the base emitter junction of Tr1) before any current can pass in Tr1. This situation can be improved by connecting a $5 \,\mathrm{k}\Omega$ variable resistor between the positive supply rail and the base of Tr1. When this resistance is reduced below a certain value the circuit free runs.

The performance of the circuit of Fig. 13, as far as the stability of the pulse width is concerned can be improved if the emitter resistance R_4 is replaced by a transistor acting as a constant current source. An example of a practical circuit using this modification is shown in Fig. 16. This circuit incorporates a trigger sensitivity control in the form of a variable resistor connected between the base of Tr1 and the stabilized zener voltage upply. The waveforms obtained with this circuit are shown in Fig. 17. The run down in Tr2 emitter voltage

is seen to be linear and the bottom of the collector waveform of Tr1 is flat. The steps in the emitter waveforms occurring at the start of the timing period are smaller than those in Figs. 28 and 29. This fact arises from the small forward biasing of Tr1 by the trigger sensitivity control.

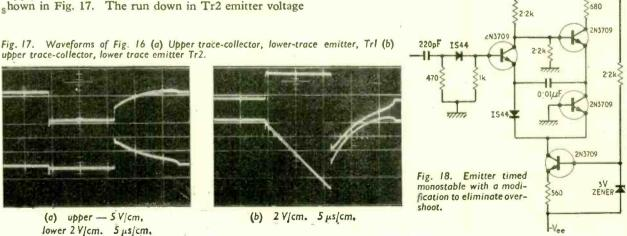
An expression for the pulse width may be readily obtained if it is assumed that transistor Tr3 takes a constant current I_c . The run down in Tr2 emitter voltage starts at a value $V_3' - V_{be2} - \delta V_{e2}$. $V_c' = V_{cc}R_b/(R_1 - R_5)$ is the voltage at the base of Tr2 in the permanently stable state, V_{be2} is the base emitter voltage of Tr2 in this state δV_{E2} is the step occurring in the emitter voltage of Tr2 as it switches off. The run down ends when Tr2 emitter voltage reaches a value $V_c' - I_c R' - V_{be'}$, $R' = R_1 R_5/(R_1 + R_5)$, is the effective collector load resistance of Tr1 and $V_{be'}$ is the base emitter voltage of Tr2 when regenerative switching occurs. Capacitor C thus charges through a voltage, $\Delta V = I_c R' - [\delta V_{c2} + (V_{be2} - V_{be'})]$.

The pulse width, $t_p = (4VC)/I_c = CR' - C/I_c \left[\delta V_{e2} + V_{be2} - (V_{be}) \right]$. If the bracketed terms, which are small, are neglected $t_p = CR'$. Note that the power supply voltage does not occur in this expression for pulse width. In the case of the circuit shown in Fig. 16 a change in supply voltage from 15 to 30 V was found to produce only a 2 % increase in pulse width.

A further modification to the basic circuit can be made in order to eliminate the overshoot in the pulse at the collector of Tr2. An example of a practical circuit in which this modification is incorporated, is shown in Fig. 18. The waveforms produced by the circuit are shown in Figs. 19 (a), (b) and (c).

SAWTOOTH GENERATOR


In the circuit of Fig. 16 the run down in the emitter voltage of transistor Tr2 is linear enabling the circuit to be used as the basis of a linear sawtooth generator. The collector load resistor of transistor Tr2 is not required and with it omitted from the circuit, the resistor R_5 is no longer needed to prevent Tr2 from saturating. A circuit for the saw tooth generator is shown in Fig. 20.

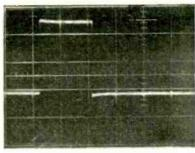


AND THE REAL PROPERTY.

WIRELESS WORLD, FEBRUARY 1968

+Vcc





(b) 1 V/cm. 5 μs/cm. (a) 1 V/cm. 5 µs/cm.

(c) 1 V/cm. 5 μs/cm.

Fig. 19. Waveforms encountered in the circuit of Fig. 18 (a) emitter Trl (b) collector Trl and (c) collector Tr2.

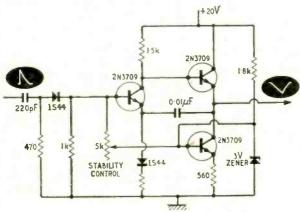


Fig. 20. A linear sawtooth generator circuit.

The measurements made on the practical circuits described would appear to confirm that emitter timed multivibrators possess the desirable features outlined in the introduction. Facilities were not available to test the stability of pulse widths against changes in temperature. The analyses given show that temperature changes may be expected to affect the timing periods because of the V_{be} terms that appear in the equations. These terms change by a few millivolts per °C change in temperature but the analysis shows that they only have a small effect on the timing periods. The astable circuits are useful as stable frequency pulse sources and the monostable circuits are suitable for use as high speed pulse generators. The circuits are not really suitable when long timing periods are required as the timing capacitor would need to be excessively large. Base timed circuits are more suitable for low frequencies and long timing periods.

APPENDIX

Derivation of an expression for the pulse width produced by the circuit of Fig. 13. During the quasi-stable

duced by the circuit of Fig. 13. During the quasi-stable period the charging current into C starts at a value $I_i = (V_c' - V_{be2} - \delta V_{e2})/R_4$ and decays exponentially to a value $I_f = (V'_c - I_c R' - V_{be'})/R_4$ in a time t_p . $V_c' = V_{cc} R_5/(R_1 + R_5)$ is the potential at the base of Tr2 in the permanently stable state. V_{be2} is the base emitter voltage of Tr2 in this state. $V_{be'}$ is the base emitter voltage of Tr2 when switching occurs. δV_{e2} is the step in the emitter voltage of Tr2 and $R' = R_1 R_5/(R_1 + R_5)$ is the effective collector load resistor of Trl. It is assumed that $\alpha_{cb1} + \alpha_{cb2}$.

Now $I_f = I_i \exp(-t_p)/CR_4$ so that $t_p = CR_4 \log_e I_i/I_f$.

Substitution for I_i and I_f gives:

$$t_p = CR_4 \log_e \frac{V_c' - V_{be} - 2\delta V_{e2}}{V_c' - V_{be'}} \frac{R_4 + R'}{R_4}$$

If V_c is considerably larger than the other voltage terms we may write an approximate expression for the pulse

$$t_p = CR_4 \log_e. \frac{R_4 + R'}{R_4}$$

Expanding the log term gives:

$$t_{p} = CR_{4} \cdot \left[\frac{R'}{R_{4}} - \frac{1}{2} \left(\frac{R'}{R_{4}} \right)^{2} + \frac{1}{3} \left(\frac{R'}{R_{4}} \right)^{3} \dots \right]$$

$$t_{p} = CR' \left[1 - \frac{1}{2} \left(\frac{R'}{R_{4}} \right) + \frac{1}{3} \left(\frac{R'}{R_{4}} \right)^{2} \dots \right]$$

provided that $R_4 > R'$. If $R_4 \gg R'$ then $t_p \approx CR'$.

Correction: Amend caption of Fig. 2 to read "below" and caption of Fig. 3 to read "above" (not right and left). The lower end of R_1 (Fig. 6) should be connected to the base of Tr2.

Do you want a job in electronics that is something out of the ordinary? Would you like to be in daily contact with, and extending your knowledge of, the whole field of electronics and communications? Do you want to travel and meet people? Would you like the opportunity to develop your own interests, theoretical or practical, in this field? Do you enjoy doing something creative and working on your own initiative?

If so, and you have a flair for writing, you may not realize it but you are a potential technical journalist. So why not consider joining the editorial staff of Wireless World

(see advertisement on p.114)

The Simple Transistor Equivalent Circuit and the Impedance Transforming Node

By R. V. LEEDHAM, * B.Sc. Tech., M.Sc., C.Eng.

THE idea that a transistor may be used in a similar way to a transformer for the conversion of impedance levels in problems of matching loads to generators, and devices to one another, is familiar to circuit designers. This property of impedance transformation is due to a particular arrangement of one of the nodes in the T equivalent circuit of the transistor, and it will be shown how the effect occurs, and how the simple T circuit may be used for approximate circuit analysis by inspection, without the tedious algebra of an exact analysis.

The simple T equivalent circuit for the transistor is shown in Fig. 1. The element r_c has been omitted from the exact circuit, removing the internal feedback, and leaving the transforming node b' in its pure form. The

 $\delta i = \delta i_e (1-\alpha)$ $\delta i = \frac{\delta i_e}{\alpha_{cb}}$ $\delta i = \frac{\delta i_e}{\alpha_{cb}}$ Fig. 2. Transforming node input on 'base' side Fig. 3. Transforming node input on 'emitter' side $\delta i = \frac{\delta i_e}{\alpha_{cb}}$ $\delta i = \frac{\delta i_e}{\alpha_{cb}}$

essential elements of the node are shown in Fig. 2 together with an impedance z which includes the emitter resistance r_e . The important property of this node is that one node current is a linear function of one of the other node currents. In this case, αi_e is directly proportional to i_e . In order to determine the apparent impedance between the terminals shown, assume an input step δv ,

then
$$\delta i = \delta i_e - \alpha \delta i_e = \delta i_e (1 - \alpha) = \frac{\delta i_e}{\alpha_{eb}}$$

where α_{eb} is the current gain between base and emitter, and is related to the current gain between base and collector by

The test potential step may be equated to the circuit

parameters $\delta v = \delta i_e z = \alpha_{eb} \delta i z$ and the apparent impedance is given by

$$\frac{\delta v}{s_i} = \alpha_{eb}.z$$

i.e. the impedance z appears to be increased by the factor α_{eb} when seen from the base connection. This impedance transformation works both ways, and Fig. 3 illustrates the effect of an impedance z in the base lead (including r_{bb}). In this case when we apply the test signal δv the current drawn from the generator is δi_e . The current through z however is

$$\delta i_e \left(1 - \alpha \right) = \frac{\delta i_e}{\alpha_{eb}}$$

and hence the potential difference produced across z is

$$\delta v = z \times \frac{\delta i_e}{\alpha_{eb}}$$

and the apparent impedance is

$$\frac{\delta v}{\delta i} = \frac{z}{\alpha_{eh}}$$

In this case the impedance z has been reduced by the factor α_{eb} . This impedance transformation effect is entirely due to the fact that two of the node currents are related by a constant factor. The effect is similar to that of the ideal transformer shown in Fig. 4, of ratio 1:n. The relationships in this case are well known to be

$$\frac{v_2}{v_1} = \frac{n}{1} \qquad \qquad \frac{i_2}{i_1} = \frac{1}{n}$$

and the apparent impedance

$$\frac{v_1}{i_1} = \frac{v_2}{n} \cdot \frac{1}{ni_2} = \frac{z}{n^2}$$

a transformation ratio of n^2 .

The transformer is a more versatile component than

* University of Bradford.

the transforming node, since both the current and voltage are transformed in the ratio n, whereas in the case of the node the current only is transformed. Using the idea of the transforming node, the input impedance and gain of a transistor circuit may be written by inspection. The method gives no indication of the output impedance of the transistor, but this is not very serious, since the output impedance is high, normally, compared with the load which shunts it. Examples of the method are given below.

COMMON COLLECTOR

The basic circuit is shown in Fig. 5. It may be seen that the input impedance is given by the sum of r_{bb} and the effect of the transforming node on r_e and R_L . $R_{in} = r_{bb}' + \alpha_{eb} (r_e + R_L)$ Fig. 6 shows the circuit for the calculation of output

impedance. The impedance is seen to be

$$R_{out} = r_e + \frac{(r_{bb}' + R_s)}{\alpha_{eb}}$$

The voltage gain is seen to be that of an attenuator, from Fig. 5, of

$$gain = \frac{\alpha_{eb} R_L}{r_{bb'} + \alpha_{cb} (r_e + R_L)}$$

COMMON EMITTER

The circuit is shown in Fig. 7 and the circuit parameters of interest may be written down as $R_{in} = r_{bb}' + \alpha_{eb} (r_e + z_e)$

The gain is obtained as follows.

Consider the attenuator giving the potential at b'. The attenuation factor is

$$\frac{\alpha_{eb} (r_e + z_e)}{r_{bb}' + \alpha_{eb} (r_e + z_e)}$$

the current i_e is given by the attenuated signal at b'divided by the impedance $r_e + z_e$, and the output signal

$$gain = \frac{\alpha_{eb} (r_e + z_e)}{r_{bb}' + \alpha_{eb} (r_e + z_e)} \cdot \frac{1}{(r_e + z_e)} \cdot \alpha.R_{\Delta}$$

$$= \frac{\alpha_{cb} R_L}{r_{bb}' + \alpha_{eb} (r_e + z_e)}$$

COMMON BASE

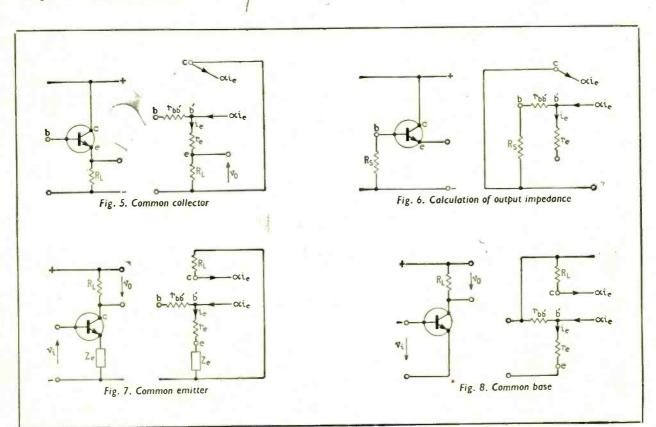
The circuit is shown in Fig. 8. The circuit parameters of interest are

$$R_{in} = r_{e} + \frac{r_{bb}'}{\alpha_{eb}}$$

and, by inspection, the voltage gain is

$$gain = \frac{\alpha. R_L}{r_e + \frac{r_{bb'}}{\alpha_{eb}}}$$

In some cases it is possible to include the effect of the component r_c , but the effect is often complex due to 'Miller effect' and other feedback aspects. The method is presented as a quick first approximation analysis to facilitate design synthesis, to be followed by exact analysis when the design is completed.



WORLD OF AMATEUR RADIO

Antique Wireless Association

MRS. MARION ARMSTRONG, widow of Edwin H. Armstrong, the f.m. pioneer, was guest of honour at the fifth annual convention of the Antique Wireless Association held recently in the Henry Ford Museum, Dearborn, Michigan, U.S.A. Among the historical radio items on display in the Museum are the original rotary gap and condenser used at station NAA (Arlington, Va), the McMurdo-Silver historical collection of valves, early de Forest equipment (including a Syntonizer and a 1907 U.S. Navy "singing arc" radiophone), as well as much early amateur equipment. During the convention Mr. Henry Houck (Major Armstrong's assistant) demonstrated one of the first superheterodyne receivers developed by Major Armstrong. The receiver was later donated to the Museum by Mrs. Armstrong. The call sign of the Antique Wireless Association, an amateur radio organization interested in the history of early wireless, is W2AN. The Association maintains a museum of historical equipment at Holcolmb, New York, the earliest example on display being a replica of the spark transmitter and coherer used by Marconi in his initial tests. Secretary of the A.W.A. is Mr. Bruce Kelley (W2ICE ex-8ACY) of Main Street, Holcomb, N.Y., who also edits The Old Timers' Bulletin, published quarterly. Is is not time a similar organization was established in the United Kingdom to document the history of wireless and the work of its pioneers?

Eye Bank Network.—Dr. Alson E. Braley (W0GET), Professor of Ophthalmology of the University of Iowa, received the first annual Achievement Award of the Medical Amateur Radio Council for founding the Eye Bank Network in December 1962. The purpose of the network, operated by radio amateurs, is to provide rapid, inexpensive and efficient communication once a day, to make known to participating eye banks throughout the United States of America any emergency requirements for eye tissue and where such tissue is available. The sight of scores of patients has been saved since the network was founded.

Australian Intruder Watch.—Nearly 20 years ago the R.S.G.B. set up an organization to report on the presence in "exclusive" amateur bands of broadcast and commercial stations. Known as an Intruder Watch the organization continues to submit regular reports to the G.P.O., who take action, when appropriate, to have the offending stations removed. Since that time Intruder Watch organizations have been established by national amateur radio societies in a number of countries including the U.S.A. Latest addition to the list is the Wireless Institute of Australia.

Belgium-Netherlands Amateur TV Contact.—Thanks to having been granted a temporary (three-day) licence by the Belgium authorities, Gaspard de Wilde (ON4ZK) in Dessel (Province of Antwerp) was able to achieve the first two-way amateur television contact on 70 cm between his country and the Netherlands when he worked A.H.M. Lambriex (PAOLAM) in Reethoven, on October 27th, at 19.30 G.M.T., over a distance of 24 km. M. de Wilde has also received amateur television from PAOCOB (The Hague) and from G3NOX (Saffron Walden, Essex).

Reports on Two-metre German Beacon.—First U.K. reception reports of signals from the German beacon station DL0PR at the Lindau Ionospheric Observatory operating on 145.97 MHz, have reached the R.S.G.B. from R. A. Ham, of Storrington, Sussex. Signals were first heard on November 21st, at readability 5 and signal strength varying from 2 to 5 from 08.30 to 09.30 G.M.T. Further reports will be welcomed by the Society's Scientific Studies Committee, 28 Little Russell Street, London, W.C.1.

International DX Competition.—Amateurs throughout the world are invited to participate in the 34th A.R.R.L. International DX Competition for which special certificates of performance will be issued to the top telephony and telegraphy scorers in each country. In addition, plaques will be awarded to continental high scorers—single-operator, telephony and telegraphy. The competition will take place during the weekends February 3/4 and March 2/3 (telephony) and February 17/18 and March 16/17 (telegraphy). The object of the contest is for stations outside the U.S. and Canada to work as many of the 48 United States and Canadian call areas as possible. Further details and log forms can be obtained from A.R.R.L., 225 Main Street, Newington, Conn., 06111, U.S.A.

A.R.R.L. 1967 DX Contest.—The leading U.K. station in the 1967 A.R.R.L. Telegraphy Contest was D. Gibson (GI3OQR), Co. Tyrone, N. Ireland, with a score of 1,886,304 points obtained from 2,807 transatlantic contacts made during an operating time of 70 hours. Leading English station was that of C. R. Perks (G4CP), Walsall, Staffs, whose score of 1,446,552 was obtained from 2,199 contacts in a 40-hour operating period. In the Telephony Section the leading U.K. entrant was L. F. Coursey (G4JZ), Birdlip, Glos, who had a score of 1,171,596, obtained from 2,194 contacts in an operating period of 53 hours.

Top European Memberships.—The German amateur radio society (D.A.R.C.) recently reported a total membership in excess of 18,000, of whom more than half hold a transmitting licence. As at June 30th, 1967, the total membership of the Radio Society of Great Britain stood at 13,400 (an increase of 115 since the same date in 1966) of whom 7,945 (including a large number of overseas members) held a transmitting licence. At the same date there were 12,308 Class A Sound Licences in force in the U.K. The rapid growth of the amateur radio movement in the Federal German Republic can be attributed, in full measure, to the efforts made by D.A.R.C. to cater for "Der Jungamateur," a section of each issue of DL-QTC—the society's journal—being devoted especially to their interests.

R.S.G.B. President.—John C. Graham (G3TR), of Crawley, Sussex, was installed as the 34th president of the Radio Society of Great Britain at a recent informal meeting of members at the Kinglsey Hotel, London, W.C.1. Mr. Graham has been a member of the Society for more than 30 years. Professionally he is senior air traffic controller at Gatwick Airport.


OSCAR News Bulletins about satellites designed to carry amateur radio equipment into orbit are transmitted by W6ASH on Fridays at 02.00 G.M.T. on 14.03 MHz and at 05.00 G.M.T. on 7.015 MHz. The European OSCAR constructed by the German amateur Karl Meinzer (DJ4ZC) and the Australian OSCAR, constructed by a team of radio amateurs associated with Melbourne University, are both in the U.S.A. waiting to be launched.

Change of Name.—The title of the R.S.G.B. Bulletin, known throughout the world of amateur radio as "The Bull," has been changed to Radio Communication. The official journal of the Radio Society of Great Britain first appeared in July 1925 as the T & R Bulletin. It remained the title until July 1942, although the Transmitter & Relay Section of the Society ceased in December 1926. The T & R Section came into being during September 1923 to safeguard the interests of the transmitting amateurs, many of whom considered too much attention was being given by the Society to breedcasting matters and to the interests of broadcast listeners; broadcasting having commenced in the United Kingdom in November 1922.

Wireless World, February 1968

—Vortexion quality equipment

TYPE C.B.L. TAPE RECORDER



Here is a versatile stereophonic recorder which has no equal in its price group.

IT CAN record monaurally or stereophonically with its own mixed inputs from Gram, Radio or other sources and from high grade low impedance balanced line microphones. With good microphones, etc., the result is a suitable master for disc manufacturers. "Before and After" monitoring is provided together with adjustable metered bias for perfection.

IT CAN also make a recording on one track and then transfer it to the other track while measuring and listening to it and adding one or two more signals also metered. A special PPM type meter is now used.

IT CAN repeat the process and transfer this combined signal to the first track with one or two more signals. Composers use it for this purpose. One track may have music or commentary and the other cueing signals or commentary and either may be altered without the other.

IT CAN play back stereophonically or monaurally with its own amplifiers of $3\frac{1}{2}$ watts each.

Speeds $1\frac{7}{8}/3\frac{1}{4}/7\frac{1}{2}$ i.p.s. Price £172 0s. 0d. Speeds $3\frac{3}{4}/7\frac{1}{2}/15$ i.p.s. Price £180 0s. 0d.

The Vortexion W.V.B. is a high quality monaural machine with "Before and After" monitoring. The recording inputs are a high sensitivity socket for moving coil or ribbon microphone and a high impedance socket for radio, etc., either of which can be selected by a switch. Superimposing and echo work can be done and the playback has reserve gain for abnormal requirements. This model cannot be converted for stereo playback, but it is a thoroughly reliable machine for the engineer specialising on monaural work.

Speeds $1\frac{7}{8}/3\frac{3}{4}/7\frac{1}{2}$ i.p.s. Price £115 10s. 0d. Speeds $3\frac{3}{4}/7\frac{1}{2}/15$ i.p.s. Price £128 0s. 0d.

The Vortexion W.V.A. is a monaural machine which has a performance equal in sound quality to the other models. It possesses all the features of the W.V.B. except for "Before and After" monitoring, Dubbing and Echoes. The recording being made can be heard on the internal loudspeaker as in the W.V.B. and C.B.L. The controls are uncomplicated.

Speeds $1\frac{7}{8}/3\frac{3}{4}/7\frac{1}{2}$ i.p.s. Price £96 7s. 0d.
Speeds $3\frac{3}{4}/7\frac{1}{2}/15$ i.p.s. Price £107 3s. 0d.

All tape recorders have adjustable bias controls, low impedance mic. inputs for unlimited lengths of cable, highly accurate position indicators and meters to measure recording level and bias.

VORTEXION LIMITED, 257-263 The Broadway, Wimbledon, S.W.19

Telephone: 01-542-2814 and 01-542-6242/3/4

Telegrams: "Vortexion London S.W.19"



440 volts a.c. 175 amps. down to the signal current levels associated with instrumentation and similar arrangements.

The basic design incorporates a patented principle referred to as "Watermate". Both plug and socket are moulded of a specially compounded neoprene rubber with unusually high insulation resistance and non-wetting surface. As mating occurs water, salt deposits, sand and other foreign matter are wiped from the sockets and ejected from a duct in the socket to form a leak-proof seal. The wiping action assures a dry connection at the moment of contact resulting in a leakage resistance of not less than 100 megohms WHEN MATED UNDER WATER.

They are pressure balanced and will not block up under high pressures. There are no glands or threads to seize up in water and the method of moulding to the associated neoprene jacketed cable provides an extremely robust and simple connector for both Military and Civil applications.

For full details of these Connectors and a new Underwater Reed Switch Assembly, please write or telephone to the Technical Sales Department.



MCMURDO INSTRUMENT CO. LTD.. RODNEY RD, FRATTON, PORTSMOUTH, Tel: Portsmouth 35361 Telex: 86112 LUGTON & CO. LTD., 209/210 Tottenham Court Road, London, W.I. Tel.: Museum 3261. SASCO. P.O. Box No. 20, Gatwick Road, Crawley, Sussex Telephone: Crawley 28703 (also: Chipping Sodbury 2641. Cumbernauld 25601. Hltchin 2242).

ARGENTINA: Corte & Mon S.R.L., Salta 1325, BUENOS AIRES. AUSTRALIA: McMurdo (Australia) Pty. Ltd., 15 Edinburgh St., Huntingdale, VICTORIA. AUSTRIA: Lipschitz & Co. Biberstrasse 22, VIENNA I.

WW-101 FOR FURTHER DETAILS

Pin-board Construction

A simple, beginners' circuit-building technique employing a circuit diagram as a guide to layout By G. W. SHORT*

T is very difficult for the beginner or young constructor to perform the mental contortions necessary to turn a theoretical circuit into a practical layout, and even if he manages this feat, or has it done for him, useful working concepts, such as the idea of signals flowing from left to right, or the positive line always being at the top, are destroyed, unless one uses an inordinate

quantity of terminal blocks.

The practical difficulties are manifold. First, screwdown terminal blocks are not very reliable as a means of making connections, at least not in the hands of a young constructor. The actual connection is hidden away inside the block, and so cannot be inspected. Dimensions of the blocks impose limitations on the components which can be used with them. encapsulated transistors with half-inch leads have to be mauled in order to make them span three adjacent terminals. Short-lead second-hand resistors and capacitors are likewise awkward, and the assembled circuit often looks clumsy. Certain educational circuit-construction techniques were considered, but were rejected because of their high cost. However, from these, and demonstration circuits seen at exhibitions, the simple constructional technique discussed here was developed. The main problem was the method of making joints. If the ends of leads can first be wrapped round a fixed, rigid post even an eleven-year-old can then solder them. Suitable posts can be provided by hammering ordinary domestic electro-plated pins (which solder well) into a piece of wood and then cutting off their heads with wire snippers, leaving about a quarter of an inch of stem showing.

Suitable materials for the baseboard are hardboard, soft wood, and the "sandwich board" which has an inner core of softwood and outer skins of veneer, even plywood can be used if not too hard. Whatever is used, it must be dry. If thin materials such as hardboard are used, the points of the pins come through, and should be filed off to avoid scratching surfaces on which they

are laid.

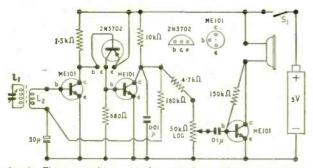


Fig. 1. The circuit diagram is drawn in the usual way, except that the transistor electrode connections are positioned so as to correspond with the transistor header. In this circuit the only transistor which requires special treatment is the 2N3702, which has its leads in a straight line with the collector in the middle.

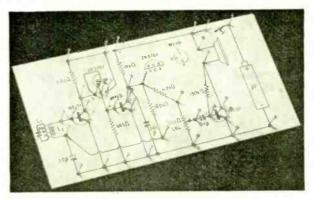


Fig. 2. Ordinary household pins are hammered in at every connecting point.

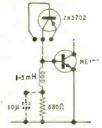


Fig. 3. Adding a choke increases r.f. gain. By-passing the 680-ohm resistor to a.f. reduces noise.

The layout problem is solved by working directly from a circuit diagram, drawn out large, so that the actual components can be laid over their symbols on the paper. Transistors are drawn both symbolically and physically, so that the connections are quite clear (Fig. 1). This circuit diagram is placed on the baseboard, and pins are knocked in at every junction point (Fig. 2). The lines and symbols then form a direct guide for wiring-up. Errors will be at a minimum, and are easily checked by inspection, and soldered joints can be inspected. Straight connections which do not cross other wires are first put in using bare wire, and soldered. Crossing-over wires are next put in, with insulated wire. The passive components come next, and finally the transistors. Variable capacitors, volume controls, and earphones are at first connected by long leads, then, when the equipment is working, they can be accommodated on a front panel.

Pinboard construction is very simple and adaptable. If for example, the leads of a resistor prove to be too short to span the gap between a pair of pins, it is a simple matter to drive in an extra pin and complete the connection with ordinary wire. Modifications are easily made, because the layout is necessarily open and accessible. Testing is likewise easy. Apart from its cheapness and simplicity, this method has the great advantage that the beginner is not tied to very elementary circuits. There is no reason, for example, why his first radio receiver should not be something more than a mere toy.

The accompanying diagrams show how the basic radio receiver of the pin-board (Fig. 1) can be gradually im-

^{*}Amatronix Ltd.

proved. Adding a choke (Fig. 3) increases the r.f. gain substantially. It then becomes apparent that the signal-to-noise ratio is poor (because the wide-band r.f. amplifier generates a.f. noise). Adding an a.f. bypass capacitor across the resistive part of the load of 2N3702 takes care of this, but if its capacitance is too large, l.f. relaxation oscillations may occur, because of the phase shifts round the d.c. feedback path over the first three stages. The easiest way to add reaction (improving selectivity) is to connect a wire to the live side of the aerial tuned circuit, and place the other end somewhere near the collector load (680 Ω) of the second transistor 2N3702 (Fig. 1). The audio output can be progressively increased by means of the amplifier circuits of Figs. 4 and 5.

Although the pin-board method was devised for the

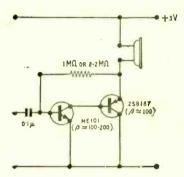


Fig. 4. Simple two-stage class A amplifier. The current drain is 8-35 mA, depending on the speaker impedance. A power output of about 10 mW is delivered to a load of $20\text{-}40\,\Omega$ and loads up to $200\,\Omega$ may be used without change of component ralues. For higher loads, or headphones, the bias resistor is 8.2 M Ω , and the current taken is 1.5 mA.

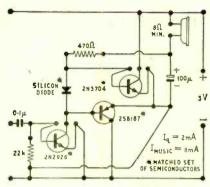
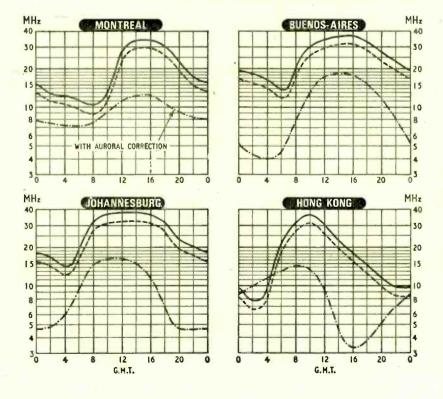
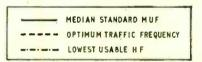


Fig. 5. Complementary a.f. amplifier. With sine-wave drive this delivers 60 mW to an 8Ω load. Speakers of any higher impedance may be connected.

beginner, it is also useful for experimental circuits, since it is very quick, and the chances of making a wiring error are small. Quite compact layouts are possible, and a number of circuit "cards" can be stacked in a complete equipment. The usual type of pin, known as a "standard short white," is one inch long, strong and easy to handle. The cut ends are rather sharp, however, and if this is considered a serious hazard it is better to use shorter pins and leave the heads on. The type known as "lills," which are half an inch long are suitable.

H. F. PREDICTIONS — FEBRUARY





Daytime maximum usable frequencies continue to peak around 35 MHz. Duration and timing of these peaks depends on relative longitudes of the stations; high MUFs occurring when both ends of a path are in daylight. On the South African route conditions on frequencies between 23 and 30 MHz should be excellent. The South American route will be similar.

Hong Kong being a long-distance east-west route will be difficult due to the almost continuous change of MUF and probably be unworkable from midnight to dawn G.M.T.

The great-circle path to Montreal crosses the North Auroral zone. To allow for expected periods of high attenuation the curve for the lowest usable frequency has been amended.

LUFs shown are for reception in the U.K. of automatic telegraphy but serve as a guide for all types of service.

Ferrite Aerial Receivers

Setting up known fields in a loop aerial for receiver alignment

DECEIVERS designed for use with outdoor aerials are, of course, tested or aligned by injecting a modulated signal into the aerial terminal from a signal generator, and a suitable indicating device is used to measure the a.f. output.

However, receivers that use a built-in ferrite aerial pose two problems. How should the signal-generator voltage be injected, and how can the final sensitivity

be assessed?

The first problem is usually overcome by using a little ingenuity in devising a loop of wire which, when connected to a signal-generator, can set up a field in the vicinity of the ferrite aerial. Such a field can be adjusted by varying the position of the loop with respect to the aerial rod, and alignment can be carried out quite satisfactorily using this method for injecting a test signal. But what of the final sensitivity? It is not possible to know whether the overall sensitivity of the aligned receiver is up to standard. The performance cannot be related in any way to the signal generator output setting.

Many transistor receivers that use a built-in ferrite aerial have provision for connecting an external aerial. It is a convenient way of using a portable receiver with, say, a car aerial. A signal generator test signal can be injected into the aerial socket of such a receiver, but the results will, generally, be meaningless in terms of receiver The coupling provided in the receiver sensitivity. between the ferrite tuned circuit and the aerial socket can be carried out in a number of possible ways, none of which provides a clear relationship between the signal generator output setting and the sensitivity of the receiver to a known field strength.

It is possible, however, to set up a known field by using a signal generator to drive a current round a suitable loop aerial. The resulting field in the vicinity of the loop can be determined, and the receiver aerial can be posi-

tioned in the field. By passing a current through a loop, a magnetic field, H, is produced. This field can be related to an equivalent electric field component, E, by the relationship E = ZH, where Z is the impedance of free space ($Z=377 \Omega$).

The magnitude of the field strength produced by a single-turn circular loop is given by

$$E = \frac{60 \pi r_1^2 I}{(d^2 + r_1^2 + r_2^2)^{3/2}} \sqrt{1 + \left(\frac{2 \pi d}{\lambda}\right)^2} \dots \dots (1)^{\frac{1}{7}}$$

where

E = equivalent free-space field strength (V/m)

 r_1 = radius of transmitting loop (m) r_2 = radius of receiving loop (m)


d = axial spacing between loops (m) = transmitting loop current (A)

 λ = wavelength (m).

The magnitude of the field is substantially independent of frequency up to about 10 MHz if the spacing, d, is kept low. Useful fields can be generated up to about 30 MHz.

By R. S. ROBERTS* M.I.E.R.E.

sign.



The stub indicates the centre of the loop from which the receiver coil should be spaced axially 24 in.

Examination of equation (1) suggests that a few simplifications and expedients can be adopted to assist in turning it into practical form:-

(a) Making the transmitting loop 10 in (0.254 m) dia.

(b) Determining d as 24 in (0.6 m). (c) Ignoring r_2 . The radius of most receiver aerial coils using ferrite rod cores is, generally, about 0.5 cm. (d) Ignoring the last part of the equation, under the root

> Re-writing equation (1) in these terms gives $E \approx 13.12 I \dots$

 $E \approx 13.12 \ I \dots$ (2) Using a three-turn loop, equation (2) becomes $E \approx 39.36 \ I \dots$ (3) If this loop is driven from a signal generator, the current I is conveniently determined by placing in series with the loop a resistance which is large in value compared with the loop reactance. This resistance value is particularly useful if it is about 390 ohms. If the loop is then driven by, say, 1 V from a low-impedance generator, the current through the loop is then ≈1/390 A and, from equation (3), the field E is 0.1 V/m. In other words, the generated field strength in V/m will be 20 dB on the signal-generator output voltage setting.

The loop requires screening in order to minimize "vertical effect" and is, preferably, driven from a balanced source. The device is easily constructed, and the photograph shows one version. The three turns of insulated wire are threaded into a loop which is made from 3/8 in diameter aluminium tube. The loop is split at the top by means of an insulating sleeve, and is secured in a suitable base that houses the 390- Ω series resistor and the end of the feeder cable.

The model shown is unbalanced, and the feed cable is a length of 75- Ω coaxial. The cable length is not very significant when the device is used in the m.f. and l.f. bands but, if it is to be used up to 30 MHz, the length should not be an appreciable fraction of a wavelength. Although the device is not a precision instrument the fields generated on the long- and medium-wave broadcast bands are surprisingly accurate, with increasing errors up to 30 MHz, where the error is about 2 dB.

The author thanks the directors of Antiference Ltd. for permission to publish this article.

[†] National Bureau of Standards Circular 517, December 1951.

Northern Polytechnic, London.

Miles-per-Gallon Meter

An electronic motoring aid

By D. J. GROVER, B.Sc.

THE meter described here indicates continuously miles per gallon when installed in a car; it makes use of facilities already available to obtain the necessary information, namely, distance and fuel flow. The rate of petrol flow is measured by using pulses obtained from an electric petrol pump. Unfortunately the quantity obtained at each stroke varies with the rate of pumping due to inertia of the liquid, distortion of the diaphragm and valve leakage. However, over the practical operating range this variation is nearly linear with speed and may easily be compensated for electronically. A measure of distance is obtained from the odometer which contains a mechanism which reciprocates at the rate of one cycle per 32.5 yds. It is a simple matter to mount an insulated contact which is shorted for approximately half the cycle of this lever. It would have been preferable to have a contact which was shorted to ground for a very small time compared with the cycle time, but this was difficult to achieve in practice so as near a 50: 50 ratio as possible was chosen.

The circuit generates a voltage which is proportional to the number of strokes of the petrol pump over the distance indicated by the odometer contactor. This voltage is stored and fed to a meter while the calculation for the next distance period is being carried out. The "working" stroke of the petrol pump generates a positive going 12 V pulse which is fed to a diode-transistor pump formed by C_1 , C_2 , Tr1, D2 via capacitor C_1 (Fig. 1). Capacitor C_2 therefore assumes a potential proportional to the number of pulses entering C_1 until it is reset to zero by switch P. Tr2 is an emitter-follower whose function is to buffer C_2 from the storage capacitors C_3 and C_4 . Assume that Q is in the position shown and that X is open and Y closed. The meter, M, will now be deflected if there is any charge in capacitor C_4 . C_3 will follow the potential on C_2 until a reset pulse is imminent. When this pulse arrives Q changes over and P momentarily shorts C_2 to earth. Y opens and X closes so that the voltage stored in C_3 now feeds the meter. C_2 again assumes a voltage proportional to the number of strokes of the petrol pump and Tr2 charges C_4 until a reset pulse is again imminent. When this occurs the

Fig. I Illustrating the computing method employed.

D. J. Grover graduated in physics and mathematics at University College, London, in 1953. After several years of circuit development work in this country he spent three years in the U.S.A. Returning to the U.K. in 1963 Mr. Grover joined Marconi Instruments and later went to Cossor Electronics as a senior systems engineer.

process repeats itself. It is evident that the meter deflection will be proportional to the number of strokes of the petrol pump between operations of the reset switch P. The current generator I compensates for leakage etc., in the petrol pump and capacitor C_5 smooths the drive to the meter.

Contact K of the petrol pump (Fig. 2) assumes earth potential during each activation stroke. A connection is easily made to this to provide the required 12 volt pulse. The quantity of petrol per stroke varies with the rate of pumping as shown in Fig. 3. At low pumping rates pump efficiency is poor due to leakage past the inlet valve. At higher rates of pumping the efficiency is increased due to the inertia of the liquid and the pump armature. The characteristic over the range of interest, between 0.4 sec./stroke and 4 sec./stroke, is sufficiently linear for a simple correction to be applied electronically. It is shown in the appendix that the characteristic of Fig. 4 is equivalent to a discharge of 3.23% per sec.

A four pole four way relay is controlled by the contact in the odometer so that it is energized and de-energized every 32.5 yds, with a ratio of approximately 50:50. The spacing of the contacts A-H is indicated diagrammatically in Fig. 4. The moving contacts B & C are connected together and adjusted to give a make before break action between A & D. A & D are therefore shorted momentarily each time the relay operates. F & G are connected together and adjusted to give a break before make changeover between E & H. The contacts were further adjusted so that the break of FG occurred before the make of BC in both directions. The effect is to short D momentarily to earth while FG is travelling between E & H.

CIRCUIT DESCRIPTION

The circuit diagram is shown in Fig. 2. The 12 V pulses from the petrol pump enter via diode D1, this eliminates the negative spike occurring when the pump coil is open-circuited. R_1 discharges C_1 to -12 V after each pulse. C_1 , C_2 , Tr1, D2 form the diode-transistor pump, a silicon diode D3 providing some compensation for the emitter-base voltage drops of Tr2 and Tr3 or Tr4. The current generator for compensating for petrol pump leakage is provided by R_2 . The switch J is the contact in the odometer; imagine that this contact is open (relay not energized) the contacts FG are switched on to E, and BC to A. C_3 assumes the voltage applied

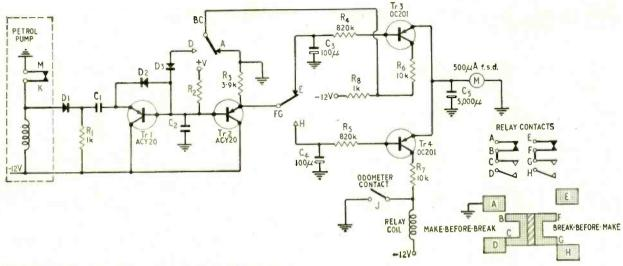


Fig. 2. Circuit diagram and the method of adjusting the relay contacts.

to C_2 via the emitter follower Tr2. The function of switch X (Fig. 1) is performed by grounding the collector of Tr3 via R_4 ; since BC is shorted to A which is at ground. Silicon transistors are used for Tr3 and Tr4 and since their emitters are limited to the order of 100 mV by the meter, the grounding of the collectors prohibits transistor action even in the inverted mode. The potential on C_4 feeds current to the base of Tr4 which amplifies it to drive the meter.

The closing switch J energizes the relay and BC switches to D and FG to H. D is grounded during this transition and discharges C_2 via D3 to ground. BC approaches -12 volts enabling Tr3 to amplify the current from C_3 and D3 is reverse biased. C_4 now assumes the charge across C_2 and Tr4 is immobilized by grounding its collector via R_7 to switch J. It is necessary that resistors R_4 and R_5 be sufficiently large to prevent appreciable discharge of C_3 and C_4 when feeding the meter. Tr3 and Tr4 must be matched, any slight variations in gain being compensated for by adjusting the value of R_4 and R_5 . The resistors R_6 and R_7 protect the meter in the event of one of the transistors going short circuit and also safeguard Tr4 from the inductive voltage spike generated by the collapsing field across the relay coil when J opens.

CALIBRATION

It is shown in the Appendix that the ratio of close/open periods of the relay has a secondary effect provided the periods are nearly equal. The ratio may be checked in a number of ways. A lamp or counter, switched by a relay contact, forming a suitable indicator, the number of counts being recorded over a known distance. Fig. 4 shows an alternative method for measuring the open/close distance ratio; it can also be used for measuring the relay shorting period. The capacitor C is alternatively charged and discharged between earth and -12 volts. Provided the time constant associated with R_2 and the meter resistance is sufficiently large, compared with the relay period, then the voltage across capacitor C remains essentially constant at V. Then:

$$\frac{T_{12}}{T_0} = \frac{V}{12 - V}$$

$$\left(\frac{T_{12} \text{ is time A is at } 12 \text{ V}}{T_0 \text{ is time A is at 0 V}}\right)$$

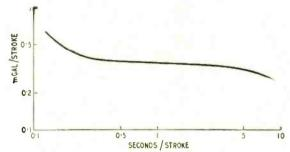


Fig. 3. The characteristic of the petrol pump in the writer's car.

Fig. 4. The circuit employed for period ratio measurement.

The close/open distances in the author's case were 11.5 millimiles and 7.3 mmls giving a ratio of 1.55:1.

The meter is calibrated by simulating normal operating conditions. The pulses from the pump are simulated by grounding the input diode D1 with a switch or bell-push (S1). The car is moved until contact J is open and a second switch (S2) wired in parallel. The quantity of petrol corresponding to a pulse at D1 is known and the average distance travelled, for J to be switched, is also known. Hence by switching S1 n times for every throw of S2 (at a rate which is within the normal operating range) until the meter reading is steady, the deflection for a known rate of consumption is obtained. The deflection for an integral number of m.p.g. is readily interpolated if a scale is retained on the meter for this purpose.

As explained in the appendix a correction is necessary if the relay does not operate on a 50:50 duty ratio. For the ratio quoted (1.55:1) the meter drive will be 5% higher when caused by the manual means described than when created by normal operating conditions.

The variation of battery voltage between charging and discharging is sufficient to give an unacceptable error. Accordingly the power supply to the circuit must either be stabilised with a zener diode or the calibra-

tion performed with the battery on charge.

The choice of the ratio of capacitors C_1 and C_2 is a compromise between generating a voltage step large enough to make semiconductor junction variations negligible and the probability of the voltage on C2 approaching the supply voltage thereby saturating transistors Trl and Tr2. A ratio of 1:5 was chosen to give steps of approximately 2 V. Six pump strokes in a distance of 11.5 mmls at 10 m.p.h. corresponds to 5.4 m.p.g. The heaviest consumption occurs at lowest speeds during acceleration where the decay of the capacitor voltage permits seven steps without saturation. The maximum time between resets will depend on the lowest speed at which a measurement is desired. At 10 m.p.h. the time to cover 11.5 mmls is approximately 4 seconds. The potential on C_2 will vary by 5 % of 2 V in this time if the leakage current is 2.5 μ A. Since this leakage may be compensated for in the value of R_2 (the system can be calibrated empirically) leakage can vary by this amount. The time constants $C_3 R_4$ and $C_4 R_5$ must also maintain the stored potential within acceptable limits. The decay will be less than 5 % in 4 seconds if the time constant exceeds 80 seconds. The value of C_5 will depend on the conditions of use and the response time required.

 R_3 must discharge C_3 or C_4 during the shortest summing time. 7 mmls at 70 m.p.h. corresponds to 0.36 seconds. It is unlikely that consecutive sums will differ substantially, however, for a time constant of 0.39 sec., C_3 or C_4 will discharge to 40 % of the initial value in 0.36 sec. The base current of Tr2 if significant, will cause a variable discharge of C_2 , however it may be used to supplement IR_2 , particularly if R_3 is taken to + V.

APPENDIX

Suppose the petrol pump to have a linear characteristic extending from a stroke of period 0 seconds to the range of interest. (In practice, only that portion of the characteristic which coincides with the actual pump characteristic between 0.4 seconds and 4 seconds will be used.)

Let Q_{γ} be the quantity of petrol pumped per stroke of period y, then for a linear characteristic:

$$Q\gamma = Q_0(1-k\gamma) \qquad \dots \qquad \dots \qquad \dots \qquad \dots$$

From Fig. 4. when $\gamma = 0.4$, $Q_{0.4} = 0.356$ mgals/stroke when $\gamma = 4.0$, $Q_4 = 0.315$ mgals/stroke

Then:
$$\frac{3.56}{3.15} \quad \frac{1 - 0.4k}{1 - 4.0k}$$
 .. (2)

$$k = 0.032$$

For each stroke of the petrol pump a pulse is applied to the diode transistor pump, which raises its potential by V volts. The voltage V_n after n strokes is therefore $V_n = nv$.

 $V_n = nv$. The leakage of the petrol pump may be simulated, over the working range, by a current generator which discharges the storage capacitor C_3 at a constant rate. Let this rate be K_v volts per second. If G_3 is partially discharged over the period $n\gamma$, then V_n reduces to V'_n where $V'_n = nV$ $(1 - K\gamma)$.

In order for the quantity of petrol pumped at a rate

 l/γ to be equivalent to the voltage of the diode pump: $V'_n = nQ\gamma$. i.e. nQ_0 $(l-k\gamma) = nv$ $(l-K\gamma)$ where $v \equiv Q_0$ and $K \equiv k$.

Let the minimum number of strokes that can occur in time T be n, then the number of strokes in a period Twill vary between n and (n + 1) depending on the random timing of the pump strokes and the reset mechanism. Let us suppose that the reset occurs just before the (n+1)th pulse, then $t=T-n\gamma$. Hence n pulses will be counted if $T-n\gamma < t < \gamma$ i.e. over a variation of t_1 of $[(n+1) \gamma - T] = \Delta t_1$. (n+1) pulses will be counted if $0 < t < T - n\gamma$.

i.e. over a variation of t of $[T + n\gamma] = \Delta t_0$.

The probabilities will be proportional to these times since the events are random with respect to each other.

i.e.
$$\frac{P(n)\alpha\Delta t_1}{P(n+1)\alpha\Delta t_2}$$

where P(n) + P(n + 1) = 1

$$\therefore \frac{1 - P(n)}{P(n)} = \frac{\Delta t_2}{\Delta t_1} = \frac{T - n\gamma}{(n - 1)\gamma - T}$$

whence
$$P(n) = \frac{(n+1)\gamma - T}{\gamma}$$

$$P(n)+1)=\frac{T-n\gamma}{\gamma}$$

The mean potential $\bar{V} = V_n P(n) + V(n+1) P(n+1)$

$$\therefore \overline{V} = \frac{nv\left[(n+1)\gamma - T\right]}{\gamma} + \frac{(n+1)v(T-n\gamma)}{\gamma} = \frac{Tv}{\gamma}$$

The mean potential, after discharge over the period T, will be $V' \frac{Tv}{\gamma} - TKv = \frac{v'T}{\gamma}$ where $v' = v(1 - K\gamma)$.

Suppose that alternate summing periods are of lengths T_1 and T_2 , where $T_1 \approx T_2$.

Then $Q_1 = (v'T_1)/\gamma$ and $Q_2 = (v'T_2)/\gamma$

The quantity Q over period $T_1 + T_2$ is

$$Q = Q_1 + Q_2 \frac{v'}{v} (T_1 + T_2)$$

difficult to ensure that it alternates with a 1:1 duty cycle. Suppose that the cycle time is T, where $T_1+T_2=T$ and $T_1=\alpha T$, so that $T_2=(1-\alpha)T$, then $V_1=\frac{\alpha T v'}{\gamma}$ and $V_2=\frac{(1-\alpha)T v'}{\gamma}$ The nature of the relay reset and storage system makes it

then
$$V_1 = \frac{\alpha T v'}{\gamma}$$
 and $V_2 = \frac{(1-\alpha)T v'}{\gamma}$

The voltage V_1 accumulated over period T_1 is applied to the meter circuit for period T_{2} , and the converse applies for V_{2} . The charge received by the meter over the period T is therefore proportional to

$$\frac{\alpha Tv'}{\gamma}(1-\alpha)+\frac{(1-\alpha)Tv'\alpha}{\gamma}$$

i.e. meter charge over period $T = q_T = 2\alpha(1 - \alpha)v'\frac{1}{v}$

The effect of a non 1:1 duty cycle for the relay is more apparent if we substitute $\epsilon = 0.5 - \alpha$ then $q_T = 2v'T(\frac{1}{4} - \epsilon^2) = v'T(0.5 - 2\epsilon^2)$. In the system described $\alpha = 0.41$, $\epsilon^2 = 0.012$.

The error which is readily compensated for reduces the meter reading by 4.8 % from that obtained with a 1:1 duty ratio. It is apparent that a need not be measured very accurately provided it is near to 0.5.

Point-to-Point Review, 1967

By DAVID WILKINSON,* B.Sc., M.I.E.E.

URING the year h.f. conditions continued to improve due largely to the increase in values of sunspet number and ionosphere index (IF2). The predicted value of the latter for December was 129, compared with 66 for the same month in 1966. The increase in solar activity, however, continued at a much slower rate than at the same phase of the previous sunspot cycle and there was little change in the monthly provisional number from and including September. Should the present trend continue, it would seem that the forecast of Professor Waldemeir, of Zurich, that the approaching maximum would be in the region of 100 may be fairly accurate.

The Greenwich provisional monthly mean sunspot number for the first eleven months of 1967 was 103.2 compared with 50.4 for the previous year. Forty-one sunspot groups of area equal to or greater than 500 millionths of the visible solar hemisphere were reported. Eight of these were of area of 1,000 millionths or greater, the largest (reaching 2,200 millionths — approximately million square miles in area) did not produce any significant ionospheric disturbances during its passage across the sun's disc from July 21st to August 4th.

Considering that the predicted sunspot maximum is only a few months distant, 1967 was notable for the remarkable inactivity of the sunspot groups reported on the disc. Only 45 sudden ionosphere disturbances were reported up to mid-December (46 during 1966). Many were of a minor nature and had little effect on h.f. operation. Most of the activity occurred during February, March and May with 10, 9 and 12 fades respectively. From the end of May only 9 were reported.

So far, during the present cycle, reports of complete "blackouts" associated with intense solar flares have been conspicuous by their absence.

There was a slight increase in the level of magnetic activity during the year, the monthly mean Hartland "C" value† for 1967 being 0.62 com-

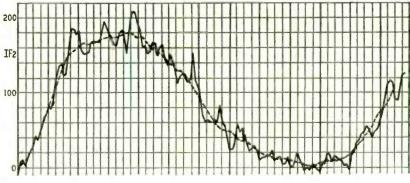
pared with 0.57 for 1966. Apart from a severe magnetic storm from May 25th-31st, during which a "C" value of 2.4 was attained on the 26th, there were few disturbances of note. On a number of occasions increased magnetic activity occurred during periods when there were no groups of notifiable size (500 millionths or greater) on the sun and there was some evidence that the disturbances were of the M region (27-day recurrence) type.

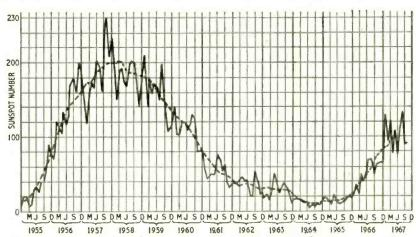
By the choice of suitably lower operating frequencies at critical times the effect of the disturbances was generally masked and h.f. communication was seldom seriously affected.

The increase in sunspot activity and values of IF2 (shown by the smoothed values in the graphs) resulted in higher maximum usable frequencies (MUFs) and the influence of sporadic E on circuit operation was less marked. On many long-distance point-to-point circuits opportunity was taken to move up in frequency to the 23-25 MHz band for daylight operation. It was noted that, on many occasions, v.h.f. reception was possible over long distances.

Most h.f. circuits showed an increase in efficiency compared with 1966 and the monthly average percentage efficiency on four representative circuits using ARQ (automatic error detection and correction) and received in this country was 94% as against 92.9% for the previous year. These are equivalent to efficiencies of 99.3% and 99.1%, respectively, without the use of ARQ.

There was considerable activity in the higher frequency bands, especi-





Monthly figures and smoothed values of the IF2 and of the sunspot numbers for the pas thirteen years.

^{*}Cable & Wireless Ltd. †The mean of the "K" values recorded every three hours at Hartland, Devon.

ally in the field of satellite communications. As reported last year, the first (F1) of the Intelsat II satellites suffered a failure of the apogee motor when launched in November 1966, and did not reach synchronous orbit. However, F2 and F3 were successfully launched in January and March 1967, and are now positioned respectively over the Pacific and Atlantic Oceans. In addition, because of the rapid growth of traffic, F4 in the Intelsat II series was also launched, in September, and is now in use in the Pacific Area. Intelsat I (Early Bird) continued to operate, having been in continuous use for 32 months by the end of the year.

The communication system in sup-‡ Wireless World, March 1966, p. 135.

port of the NASA Apollo project was set up. This involves, in addition to the two stations on the U.S. mainland at Andover (Maine) and Brewster Flats (Washington), stations at Ascension Island, Canary Isles, Carnarvon (Western Australia) and two shipborne. Additional temporary stations were set up to provide public service channels between Thailand and the Philippines, and the U.S. mainland. Stations were completed at Fucino (Italy) and Buitrago (Spain), and the station at Moree (Australia) was almost finished. Stations in Argentina, Bahrain, Brazil, Chile, Hong Kong, Mexico, Peru, Philippines, Thailand, and at a number of other locations were under active discussion or being constructed. All these will

employ 85-foot, or larger, paraboloids in order to meet the full requirements of the I.C.S.C. (Interim Communications Satellite Committee) for standard earth stations.

Work on the Intelstat III satel!ites continued. It is expected that the first of this new generation will be launched in the Summer or Autumn of 1968. These 1200-circuit satellites will considerably increase the capacity available in the Atlantic and Pacific Oceans and will also, for the first time, give Indian Ocean coverage, permitting U.K.-Australia and U.K.-Japan circuits to be set up. Also, a full-time television service should be possible without the need to cut off part of the telephone service, as is necessary at present.

Literature Received

Racal RA 217 series solid-state h.f. communications receivers are described in a four-page brochure received from Group Publicity, Racal Electronics Ltd., "The Elms," 26 Broad Street, Wokingham, Berks.

WW 332 for further details

The performance characteristics and the applications of dry reed switches are discussed in a 41-page booklet issued by the Publicity Department, The M-O Valve Company Ltd., Brook Green Works, Hammersmith, London, W.6.

WW 333 for further details

The results of a two-year reliability study on Motorola plastic encapsulated transistors are contained in report No. RD 104 published by Motorola Semiconductor Products Inc., York House, Empire Way, Wembley, Middlesex.

WW 334 for further details

We have received a set of pamphlets from Aero Electronics Ltd., Gatwick House, Horley, Surrey, that include details of a range of television signal generators, portable aerial masts for one- and two-man erection, quartz crystals, radiotelephones and educational equipment. Also included is a CV type valve equipment guide.

Lasky's Radio Ltd., who recently celebrated their 35th birthday, have sent us a copy of their 12-page colour pictorial catalogue. Their headquarters are at 3-15 Cavell Street, Tower Hamlets, London, E.1, and they have five branches in London.

WW 336 for further details

Semiconductor Polarizing Filter for Infra-Red is the title of a leaflet on Siemens semiconductor i.r. filters and polarizers available from Cole Electronics Ltd., 7-15 Lansdowne Road, Croydon, CR9 2HB.

WW 337 for further details

Facilities for all aspects of printed circuit design and production offered by S.C.E.E. Ltd., Reddicap Trading Estate, Sutton Coldfield, Warwicks, are described in the five-page leaflet PCB 10-1

WW 338 for further details

A multi-channel carrier frequency system, that can be used with wire or foil strain gauges (half or full bridge connected), rotary transformers and transducers for the measurement of torque, load, displacement, vibration, acceleration, and pressure, is described in a leaflet from the Vibro-meter Corp., Haletop Civic Centre, Wythenshawe, Manchester 22.

WW 339 for further details

Received from the British Industrial Measuring and Control Apparatus Manufacturers' Association the 1967/69 edition of its handbook which describes the association, what it does, its members and their products. This 112-page publication will be sent free to branches and subsidiaries of industrial organizations at home and abroad, to Government departments, public authorities, public technical reference libraries and technical college libraries. The address is 23/24 Margaret Street London, W.1.

Aim Electronics Ltd., have just published their first short-form catalogue, Advanced Instrumentation Modules. Within its 20 pages, modular units available in each of three spheres of waveform technology are described. The same units may also be obtained either ready-assembled into complete systems or for assembly by the user. The three divisions in which systems are available are signal recovery and analysis, pulse generation and waveform sampling. The booklet ends with basic explanations of phaselock techniques, waveform sampling techniques

and lock-in amplifiers. Copies are available from Aim Electronics Ltd., 71 Fitzroy Street, Cambridge.

WW 341 for further details


WW 342 for further details

A new comprehensive guide to five product ranges of particular interest to industrial electronics engineers and designers has been published by Newmarket Transistors Ltd. The 20-page guide described as a "Products Portfolio" gives in tabular form details of semiconductors, including industrial germanium and silicon devices, packaged circuits and film attachment devices. A special section is devoted to the company's customer-oriented microcircuit building service. Free copies for buyers, engineers and designers can be obtained from the Sales Office Manager, Newmarket Transistors Ltd., Exning Road, Newmarket, Suffolk.

Electro-magnetic pick-ups that convert mechanical motion into an a.c. voltage without physical contact or external power are described in the 6-page Bulletin F-8 available from Ampex Electronics, Seminole Division, P.O. Box 8488, Fort Lauderdale, Florida 33310. ww 343 for turther details

The latest position regarding the preparation of metric standards is given in the B.S.I. publication PD 6286, "Metric standards published and in progress." Section 1 lists more than 800 standards already written in metric units. Some 250 standards independent of any system of units such as glossaries and colour codes are listed in Section 2. Sections 3 & 4 give details, under industry headings, of the 500 or so standards now being revised or awaiting revision in metric terms. The information in this 82-page booklet is complete to 31st August, 1967. B.S.I. Sales Office, Newton House, 110 Pentonville Road, London, N.1. Price is 10s.

WIRELESS WORLD, FEBRUARY 1968



It's Ampex. It's 91 gns the U.K. send

The new Ampex 753 Tape Deck (complete with bre-amplifiers) gives you these important new features: off-tape monitoring sound-on-sound	For further information and list of dealers in the U.K. send coupon below, or write to: Ampex Great Britain Ltd., (Dept WW2Acre Road, Reading, Berkshire.
sound-with-sound cecho control The 753 is specially engineered for sound-on-sound recording and monitoring. You can mix narration with music tracks—add sound and music to your home-produced programmes. You get the famous Ampex stereo fidelity too. Precision engineering. And better performance than any price-range competitor. Plus rigid block construction—tapes align with heads to one thousandth of an inch, and the 753 finds every sound on the tape. deep-gap heads give three years' peak performance—few other makes give more than one year. stereo 4-track dual-capstan drive 3 speeds digital counter fast wind solid state throughout vertical or horizontal operation available in	Please send me 753 details and dealer list. Mame Address CA-9 WW2
teak case.	EUDTUED DETAILS




SALES NOW EXCEED £10,000,000

More and more countries are buying Marconi Self-Tuning h.f systems...

and one good reason is: INCREASED RELIABILITY

- Wideband and distributed amplifiers simplify and reduce the number of moving parts, which are to the highest engineering standard, thus minimising mechanical failure.
- Silicon diode rectifiers, vacuum variable capacitors and extensive use of solid-state techniques give optimum reliability.
- MST receivers are all solid-state eliminating mechanical variable capacitors and telegraph relays.



and other good reasons are:

Reduced capital outlay

MST designs reduce demands for space and need for standby equipment. Installation costs are decreased.

Economy of manpower

High equipment reliability together with full remote control facilities permit unmanned station working. Complete h.f systems can be controlled by one man.

Traffic interruption reduced

Frequency changes and retuning accomplished in less than one minute without loss of traffic.

World-wide acceptance

30 countries throughout the world have ordered more than £10,000,000 worth of MST equipment to improve their communications services.

Marconi telecommunications systems

WW-103 FOR FURTHER DETAILS

The Marconi Company Limited, Radio Communications Division, Chelmsford, Essex, England

LTD/H78

AN 'ENGLISH ELECTRIC' COMPANY

NEWS FROM INDUSTRY

ADVICE ON MATERIALS TECHNOLOGY

THE United Kingdom Atomic Energy Authority (U.K.A.E.A.) has set up a Materials Technology Bureau at the Atomic Energy Research Establishment at Harwell. The purpose of this bureau is to stimulate enquiries on materials from industry and research organizations and to share knowledge accumulated by scientific and technological staff in the Authority. It is also intended to provide an advice consultancy service and to encourage visits between Authority staff and industrial firms. This may lead to the use of Authority facilities on specific problems either by visiting technologists or U.K.A.E.A. staff. Information services of a general nature will be provided free although a charge will be made for consultancy work and for the use of experimental facilities. Most of the knowledge acquired by the

U.K.A.E.A. during the course of their work, relates to materials—particularly conventional materials for unconventional use. The experience includes the use of modern techniques for the fabrication and preparation of metals and ceramics, including high-frequency and electron beam melting and casting, hydrostatic extrusion, planetary swaging, hot pressing, isostatic pressing (hot and cold) and vibro-compaction of powders. Other examples are the ultrasonic machining of glass and ceramics, together with the various jointing processes including electron beam and friction welding, roll-bonding and the brazing of metals to ceramics. Interested readers should contact the head of the Burcau, Mr. H. Lloyd, M.B.E., Ceramics Division, Building 35, A.E.R.E., Harwell.



INITIALLY producing a range of three medium sized computers for the European market Philips Computer Industries are to be officially opened on June 14th at Apeldoorn in the Netherlands. The first production models of these general purpose machines will be absorbed by Philips for their own use, however, deliveries to outside customers are expected to start in the beginning of 1969. At present the staff at Apeldoorn numbers a thousand although throughout the Philips concern about 6,000 people are either directly or indirectly employed on computers. Philips started research into computers in 1950, which led to the construction of a number of machines, some for use within the company. Among these were PETER, PASCAL and STEVIN.

Later this research led to the production of machines for military applications, air traffic control, fire control and defence purposes.

In the Netherlands some 2,200 are employed on research whilst in other countries another 1,500 reinforce these activities. Work is proceeding on memories in the United Kingdom, peripheral equipment in Germany and multilayer circuit boards and software in Belgium.

The new range of machines will be called the P1000 series. They will use integrated circuits and will feature a fast memory. It will be a fairly simple matter to translate programmes written for other computers for use on these machines.

CAR DRIVING SIMULATOR

A NEW car driving simulator, the Drivotrainer, has been developed by the Raytheon Company, Massachusetts, U.S.A., which is capable of training up to 32 students simultaneously. In essence, it consists of 32 "cars," a large cinema screen, a control computer and an instructor's monitoring console. The student "drives" in response to the changing road conditions indicated by a colour film projected on the screen which includes the rear mirror view), he film having previously been taken hrough the windscreen of a camera-quipped car. The film carries a sound track and binary coded information indexing all the proper driving responses

that match the actions seen on the screen. The computer scans each car and in the event of a student acting incorrectly, lights a message indicator informing the student of what he should do to correct his action. The cars can even run out of petrol and will stall if the student allows the petrol gauge to indicate zero. Another task of the computer is to keep a score for each student and to print out a detailed account of the student's actions compared to what they should have been. Advanced films prepare the student for handling emergency situations and enable them to drive in rain, snow, fog and ice in complete safety



Drivers on the London Transport Victoria line and its Brixton extension will be able to communicate directly with other trains using a v.h.f. radio link. So far Nelson Tansley Ltd., 144 Holland Park Avenue, W.II, have received orders for about 170 communication systems as shown in the photograph. These, in addition to inter-train communications, offer passenger address and cab-to-cab intercom facilities.

ELECTRONIC CONTROL OF LOCOMOTIVES

THE combined use of a radio link and digital control equipment has allowed freight trains to be operated more economically in America by enabling more trucks to be incorporated in a train. For instance, using the system, a typical train would consist of three 3,600 horse-power diesel units followed by as many as 300 trucks and three slave diesel units of similar horse power. The system, designated Locotrol, translates commands of an engineer in the lead locomotive and transmits them to the slave locomotives. Each message comprises 50 bits, transmitted over a 200 ms period, and includes address code, control information and an error check code. Each command contains an algebraic problem which must be solved for zero by the addressed locomotive before the order is accepted. If the result is something other than zero the slave requests that the message be repeated thereby ensuring the fidelity of the radio link. The equipment is manufactured by Radiation Inc.

An advanced educational television studio has been opened at Herriot-Watt University, Edinburgh, which it is hoped will substantially increase the effectiveness of teaching and strengthen the university's ties with industry. Although equipped with black-and-white cameras (Marconi V322Bs) and ancillary equipment at the present time, the design of the studio renders it suitable for colour television use. Equipment includes a telecine system that will accept 16 or 35 mm film or slides and seven cameras with seven-inch electronic monitor/viewfinders. The studio is linked with lecture theatres, laboratories and staff rooms throughout the university. The studio control room design is in agreement with the latest in broadcasting philosophy, consisting of an array of four 14-in monitors, a nine-inch preview monitor and a comprehensive vision and sound control console.

Land reclaimed from the river Itchen. Southampton will be the site of a new colour television centre to be built for Southern Independent Television at a cost of £500,000. The prime contractor is the Marconi Company who will provide a substantial proportion of the equipment and will assist Southern Television with the planning and installation.

The equipment will include a comprehensive control switching system to allow television to be fed in and out of the I.T.A. broadcasting network. Some of the fifteen colour television cameras to be supplied are destined for outside broadcast units currently under con-struction. The cameras will be supplied complete with colour balance equipment correcting for variations in colour temperature. A large number of distribution amplifiers will be installed for routing signals to monitors throughout the centre. A Marconi designed switching system will carry signals from Video tape recorders and Rank Cintel telecine equipment to the studio control rooms for integration into the programme.

A new Product Division has been formed at Basildon, Essex, within the Marconi Company which is known as the Electro-Optical Systems Division. This new division will exploit the growing use of electro-optics to extend human capability. This can be achieved either directly by extending human operator faculties or indirectly by using the system to train him more effectively. The division has been formed by combining the activities of two groups, the Closed-Circuit Television Division and Project Martel—a team producing the television guidance system for the Anglo-French missile Martel. The two activities represent a turnover in excess of £3M.

Johnson Matthey Metals Ltd. have introduced a new line, gold inlaid beryllium-copper, that should be of interest to manufacturers of plug and socket components, particularly those for use with printed circuit boards. The minimum dimensions of the 5% nickel-gold inlay are 0.25 in wide by 0.0002 in thick; in all cases the thickness of the inlay must exceed 3% of the total thickness of the strip.

A new telecine system announced by Marconi is capable of making fast (50 ns) cuts between any of four programme sources. Two versions are available, one for black-andwhite reproduction only, using a Mk. VI camera, and one for colour or black-and-white built around the Mk. VII camera. Inputs can be from 35 mm or 16 mm cine projectors and/or a dual slide projector. A variable density filter in between the lamp-house and the film compensates for variations in



film density whilst electronic circuits compensate for film dye imperfections. The system has been designed by Marconi with the exception of the film projection mechanisms which are of well-established professional manufacture. A sync. interlock drive motor is employed which allows precise registration of separate magnetic sound followers. The equipment is intended for use with a Westrex sound follower unit, but other units may be employed providing minor modifications are made.

An exhibition of small American computers is to be held in various places throughout Britain early in the new year. The exhibition will open at the U.S. Trade Center and then go on tour in seven specially fitted British Rail display coaches. Places at which the exhibition will be held are:

London, U.S. Trade Centre, Jan. 16 to 19.
Birmingham, Moor St. Station, Jan. 25 to 27.
Manchester, Victoria Station, Jan. 29 to 31.
Newcastle, Central Station, Feb. 1 to 3.
Glasgow, Stobcross Freight
Dept. Feb. 5 to 7.

In all, 16 exhibitors will show machines ranging from simple electronic calculators to complex process control computers.

A Norwegian firm, Nera Bergen A/S, has been awarded a contract by the Norwegian Director-General of Telecommunications worth 21.6M Norwegian Crowns (just over £1M) for microwave equipment to be used internally. The contract is for 1800 channel broadband equipment for the routes between Tromsø and Hammerfest; Stifjell and Rassegalvarre, Oslo and Bergen, in addition to equipment for 27 300-channel local branch links from the main network. The equipment has been developed by Nera Bergen and production has already begun. The expansion is the foundation for further work that will lead to a fully automated telephone network and it is hoped to link the more northerly districts of the country to the national telephone network in 1969.

The Central Treaty Organization have ordered seven meteorological radar systems from Plessey Radar which will be installed in Iran, Turkey and Pakistan early in 1968. The equipment, which is worth £131,000, consists of four windfinding radars type WF2 and three type 42 weather radars.

After winning a colour television contract, the Marconi Company succeeded in delivering, installing and commissioning the equipment in Bangkok within six weeks. The contract, worth £160,000, was to supply and install, in an outside broadcast van supplied by the Bangkok Broadcasting and Television Corporation, two Mk. VII colour cameras, monitors, sound and vision mixing equipment and a video tape recorder. Thailand commenced live colour televison broadcasts last November.

B. H. Morris & Co. (Radio) Ltd., of 84/88 Nelson Street, London, E.1, have been appointed sole U.K. distributors for the Trio Corporation, of Japan. The Trio product range consists of audio equipment and communications receivers. Featured in the range is a double conversion superhet crystal controlled communications receiver (Model JR500SE) that has a recommended retail price of about £60. It incorporates a crystal controlled b.f.o. and an S meter and covers 3.5 to 29.7 MHz.

An American manufacturer of precision components for the focusing, deflection and control of electron beams in cathode-ray tubes has appointed Walmore Electronics, 11-15 Betterton Street, Drury Lane, London, W.C.2 as their U.K. Agents. The firm, Constantine Engineering Laboratories, of New Jersey, produce a short form catalogue illustrating specialized applications that is available from Walmore.

The contract to provide the solar cells for the ESRO satellites TD1 and TD2 (see page 683) has been won by Ferranti Ltd. The satellites will carry a sun-oriented array of 11,520 silicon solar cells worth over £300,000. Ferranti solar cells are also being used on ESRO 2 and Ariel 3.

DEMONSTRATING RECTIFIER ACTION IN SLOW MOTION

By T. PALMER,* B.A., Assoc.I.E.R.E.

TERY often it is useful to be able to clarify points of theory with a slow motion demonstration. writer has previously described methods for demonstrating series circuits in phase-shift oscillators and a.c. theory2 in slow motion. This third article applies similar techniques to rectifier action, in particular illustrating one aspect that is difficult to show on an oscilloscope.

The demonstration comprises three separate stages. In stage one the output of a v.l.f. signal generator operating at about seven cycles per minute is applied to three meters: A1 and A2 swing in step with V1. Adjust the output voltage of the signal generator to give a peak reading of, say, one volt on V1. Then set R1 to give a

peak reading of 100 µA on A2.

For stage two a diode is inserted (OA81) as shown. Now when meter V, gives a reading on the right of zero A₁ and A₂ follow, and when V₁ swings to the left A and A read zero. The peak forward current is now less than 100 µA because of the forward resistance of the diode; restore this current to 100µA by re-adjusting R₁ -note the amount by which R, is reduced. This reduction corresponds to the forward resistance of the diode (although it would be truer to say that it represents the forward resistance when a forward current of 100 µA is flowing).

Proceeding to stage three, capacity C, is added. This was originally made up of 20 separate $100\mu F$ tantalum capacitors but ordinary low voltage electrolytics should do. Eventually the circuit will reach a state of equilibrium where in each cycle the charge flowing into D1 is equal to that flowing out of C, through R. When this happens it can be clearly seen that the diode passes current for only a small fraction of the positive half cycle as indicated by the brief pulse of current shown on A, when V, has almost reached its maximum positive value. This is about the same as the peak current on A₃ and is around half a milliamp.

After the pulse C₁ discharges through R₁ and the read-

ings on A2 and A3 are equal (as C1 is discharging A3 reads to the left of zero). Until the equilibrium condition is reached more charge flows into C, through D1

V. L. F.

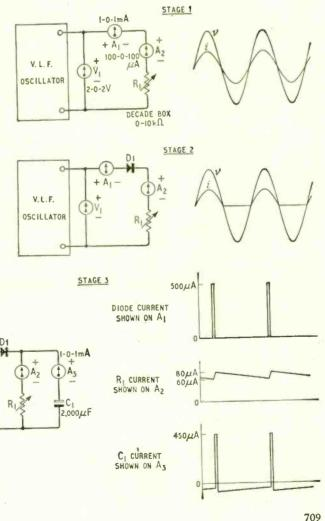
OSCILLATOR

0

than leaks out through R, in the intervals between pulses. The first pulses of current may have a peak value of 0.8mA. As C becomes more and more charged in successive cycles this diode current diminishes until it reaches a value 0.5mA and the duration of the pulse decreases correspondingly.

The peak value of the diode current should be the sum of the peak current on A3 and the current through the resistor. If the meters A2 and A3 are heavily damped this may not be suggested by the meter readings; but the meters used originally did support the equation.

It is easy to extend this technique to other rectifier circuits—a bridge, for instance. It is recommended in this case to have a meter in series with each of the four diodes and one for the a.c. current and one for the d.c. current; six meters in all. It is a good idea for provision to be made for shorting out individual meters as the sight of six pointers swinging simultaneously at early stages in the demonstration can be confusing, to say the least



WIRELESS WORLD, FEBRUARY 1968

^{*} Acton Technical College. Acton Technical College.
"Demonstrating a.c. theory," by T.
Palmer. Wireless World, October 1963.
"Demonstrations at v.l.f.," by T.
Palmer. Wireless World, June 1966.

NEW

PRODUCTS

Colour TV Pattern Generator

THE adjustment and servicing of colour television receivers is simplified by the Philips pattern generator, type PM5506. It will be available in Britain from the M.E.L. Equipment Company Ltd., and will cost £245. The instrument takes full advantage of the "self checking" properties of the PAL system which enable a receiver to be adjusted using the picture tube as the only indicator. This is said to almost eliminate the need for an oscilloscope, but if one is used it can be synchronised by line and field sync pulses from the generator. The generator delivers ten pattern signals which are selected by ten push-buttons arranged in logical sequence across the front panel as follows: (1) black and white checkerboard of 6 x 8 squares for checking tuning, scanning, amplitude and linearity, (2) blank raster with constant white content for purity check, (3) blank raster with constant red content for purity check, (4) eight-step staircase for grey-scale tracking, (5) dots, 11×15 , for adjustment of static and dynamic convergence, on 625 lines only, (6) crosshatch, 11×15 lines, for adjustment of static and dynamic convergence, on 625 lines only, (7) four colour bars for delay line phase and amplitude adjustment, using tube as indicator, (8) four colour bars for demodulator phasing, using tube as indicator, (9) four colour bars for matrix check, using an oscilloscope, and (10) eight colour bars similar




to the B.B.C. signal for general check. The standard is PAL 625 lines, and the range covered is 470 to 850 MHz, frequency being selected by push-buttons and continuous tuning. Outputs are 10 mV at u.h.f. (continuously variable) and 1 V at video, both into 75 ohms. Burst amplitude is variable for checking colour killer and a.g.c. The sound carrier can be modulated internally, unmodulated or switched off. Complete solid state construction has been used, and the generator measures $10\frac{3}{4} \times 8\frac{4}{4} \times 7\frac{4}{2}$ in. The weight is 10lb. M.E.L. Equipment Co. Ltd., Manor Royal, Crawley, Sussex.

WW 301 for further details

Solid Tantalum Capacitors

LOW COST, epoxy encapsulated, solid tantalum capacitors, designated Kemet "E" Series capacitors, are now available from Union Carbide U.K. Ltd.,



710

Electronics Division. capacitors have been designed for commercial and high quality electronics applications, e.g., in communication equipment, where high capacitance values are required in small space, for coupling, decoupling and timing cir-The devices have a high volumetric efficiency, low leakage current, and reverse voltage capability. The capacitance tolerance is ±20% and the capacitors are designed for continuous operation between -55°C and +85°C. Kemet "E" Series capacitors are available from 3 V to 35 V, at 0.1 to 100 μ F. Electronics Division, Union Carbide U.K. Ltd., 8 Grafton St., London, W.1. WW 302 for further details

Tape Recorders

TWO tape recorders have been added to the Truvox range of sound recording and reproducing equipment. The new models, the R52 (two-track) and R54 (four-track), have an entirely new threespeed $(7\frac{1}{2}, 3\frac{3}{4})$ and $1\frac{7}{8}$ in/sec) Truvox deck. Known as the Series 50 models, they incorporate many other significant departures from previous designs. The combination of twin acoustically matched 7×4-inch speakers mounted in a wood cabinet is said to result in exceptionally good sound quality. case, controls and mechanism have been designed for both flat and vertical operation of the unit. The Series 50 recorders have linear frequency characteristics from 30 Hz to 17 kHz at 7½ in/ sec, with wow and flutter of less than 0.14%. Oscillator frequency is 90 kHz. With calibrated VU meter, tone control, full monitoring facilities, mixing and (on R54 only) dual play provision, the new units come within the definition of hi-fi equipment. Total output is 6 W. The three-figure digital counter has a push-button reset. Unbreakable control keys and key switches themselves are also of a new type, ensuring light yet positive action. Controls are interlocked and there is pause control, automatic tape-end stop, push-on spool retainers and an accessory storage compartment. Truvox decks have a large robust motor mounted below a solid aluminium deck plate with anodised lettering to identify controls. Micro-gap recording heads are used, and the solidstate electronics include selected matched silicon transistors. Low-noise, moulded-track potentiometers are also employed. Both models take 7-inch spools, giving 8½ hours and 17 hours of play respectively on double-play tape. Both are supplied complete with a moving-coil microphone, one 7-inch reel and 1,200 ft of tape. They weigh 25 lb (11.5 kg) and measure $13\frac{1}{2} \times 15 \times 7$ in (34×38×18 cm). The price is 56 gns for both models. Truvox Ltd., Hythe, Southampton.

WW 303 for further details




Wireless World, February 1968

Modular Sound Systems

A1700 ASTRONIC THE Series of modular amplifying equipment has been designed to enable particular requirements to be met by building up a system using standard units, thereby keeping the cost of otherwise non-standard equipment down and reducing delivery delays. The 75 W power amplifier is intended for large p.a. installations, its output circuit incorporating current sensing diode networks which

render it short-circuit proof. amplifier can be racked up in multiples for parallel operation to give higher power outputs up to 750 W. Silicon transistors are used throughout all units and transformers are vacuum impregnated and dipped. either a 10 W, 25 W or 75 W power amplifier, up to seven input and control modules may be fitted to the main frame, any unwanted position being filled by a blank panel. Thus, a fiveway microphone mixer with a music input and master gain control, or a twoway microphone with tape, gram and radio input modules together with master gain, can be constructed. A variety of standard modules are available. All input and control modules are constructed on etched aluminium front panels with suitably marked controls and components are marked on printed circuit boards. The pre-stages amplifier of both the 25 W and 75 W power amplifier are also on printed circuits boards, the main chassis being equipped with edge connectors into which these boards are plugged, alignment being ensured by guides. The modules are retained in the main frame by captive screws. Input, output and mains connection are situated at the rear of the case. The amplifier is constructed on a rigid sheet plated steel chassis and provided with adequately ventilated removable steel covers when used as a free standing amplifier. For rack mounting these covers become optional and the case end plates are changed to provide standard 19 in G.P.O. rack fixing. The inputs are: microphone, low impedance 15-50 Ω balanced with a sensitivity of 50 μ V; tape, high impedance 270 Ω unbalanced, sensitivity 150 mV; gram, high impedance $2 M\Omega$ unbalanced, sensitivity 120 mV; radio, high impedance 270 kΩ unbalanced, sensitivity 150 mV. The controls consist of microphone module: bass filter, gain control, tape, gram, radio modules: treble control ±15 dB at 10 kHz, bass control




±12 dB at 100 Hz, gain control. Distortion is less than 1% for full output on 10 W, 25 W and 75 W models. Response for microphone is ±2 dB 50 Hz—10 kHz and music ±2 dB 40 Hz—12 kHz. Noise on microphone is better than 50 dB and on music it is better than 60 dB. The dimensions are standard free-standing unit 16½×7×10 in deep; rack mounting model 19×7×10 in deep. Associated Electronic Engineers Ltd., Dalston Gardens, Stanmore, Middlesex.

WW 304 for further details

LEGEND INDICATOR

USING a bright-glow neon lamp, the miniature Bulgin mains legend indicator is operated directly from 200-250 V. The power consumption is approximately 1 W, with negligible temperature rise. Connections are by 110 Series push-on tags equally suitable for direct soldering. The two styles of legend available are black characters on lit amber background, or lit amber characters on a black background. This component will fit into a panel cut out to 1.32 in×0.512 in. A F. Bulgin & Co. Ltd., Bye-Pass Road, Barking, Essex.

WW 305 for further details



Flat-Lens Photodevices

TWO MINIATURE silicon planar photodevices from SGS-Fairchild Ltd., the BPY66 and BPY67, are said to entirely eliminate cross-talk and crosslight problems in photoelectric reading systems for punched card and punched tape equipment. Contained in hermetically sealed cylindrical Kovar cases only 2 mm diameter by 4.5 mm long, they feature a coaxial flat-lens construction that enables them to be mounted absolutely flush in the reading head so that each device receives light only from its associated source. Mounting can be achieved without the need for critical alignment, thus simplifying manufacture and maintenance of the equipment. Both devices are manufactured from specially diffused silicon chips which, despite the unusually small device dimensions, have a very large base surface to trap the maximum number of photons. Their planar construction guarantees an inherently low dark current and a high light-to-dark current ratio, enabling them to be used at very low light levels. The BPY66 is a sensitive photo-transistor capable of providing a photocurrent of 0.3 mA minimum in a light level of only 10 mW/cm2. As it operates efficiently with tungsten lighting, it can be employed in optically coupled circuits, coding equipment, character recognition and process control. The BPY67 is a photo-diode which, in the reverse-bias mode, features good photocurrent linearity. In the photo-voltaic mode, its open-circuit voltage varies in a logarithmic manner suitable for servo-type applications such as horizon detectors and proportional followers. A prime attribute of the BPY67 is speed; it is at least 10 times faster than a phototransistor permitting detection of laser beam modulation up to several MHz.


WW 306 for further details

Feed-through Terminal

A MINIATURE feed-through terminal engineered for insertion into panels 0.320in thick is available from Seal-ectro. Designated press-fit part no. FT-160-TUR, the new feed-through has a 0.148in minor diameter measuring 0.500in long. When installed in a 0.125in or thicker panel, the insertion hole is 0.144in±0.002 diameter with a 60° countersink to a diameter of 0.174in+0.010-0.002. It features a gold over copper-plated brass lug, rated for 5.5 A continuously. Sealectro Ltd., Walton Road, Farlington, Portsmouth.

Micro-miniature Coaxial Connector

SUITABLE for matched impedance coupling of 50 Ω lines, an r.f. microminiature coaxial connector by Thorn Special Products Ltd. has overall dimensions of 0.625 in length and 0.103 in diameter. Its low-loss characteristics result in a voltage standingwave ratio of less than 1.16 at a frequency of 3.5 GHz. With simple push-pull coupling, the connector allows rapid assembly or servicing of miniaturised u.h.f. equipment. Contact resistance is less than $4 \text{ m}\Omega$ and the operating temperature range is -55°C to +200°C. Made of gold-plated copper alloy, with crimped connections. the connector is internally insulated with p.t.f.e. The disengaging force of a mated connector is in excess of 4.4 N (16 ozf), while cable retention in each



half of the connector is greater than 44 N (10 lbf). The micro-miniature connector is supplied as a completed cable assembly, the pin and socket each being assembled with a 12-in length of $50\,\Omega$ Teflon jacketed coaxial cable (RG.178BU). Alternative lengths are available to order. Thorn Electrical Industries Ltd., Thorn House, Upper Sairt Martin's Lane, London, W.C.2.

WW 108 for further details

I.C. Audio Amplifier

AUDIO amplifier type PA 222 is an encapsulated eight-lead dual-in-line integrated circuit by General Electric (U.S.A.). It is intended for consumer and light industrial applications with a 1-watt output rating. The supply voltage required is 25V, the power gain is said to be 72dB with a 22Ω load; with one watt output the noise figure is -55 dB. This unit has a frequency response of ±3 dB over the range 55 Hz to 15 kHz. Price is £1 16s 0d and data sheets are available. Jermyn Industries, Vestry Estate, Sevenoaks, Kent.

WW 309 for further details

H.F. Communications Receiver

communications receiver (RC410/R) with a built-in frequency synthesizer has been introduced by G.E.C. (Electronics), replacing their BRT 400 range which ran to eight marks over the course of 20 years. The receiver covers 2-30 MHz and has facilities for s.s.b. reception (upper or lower sideband) as well as c.w., m.c.w. and d.s.b. The signal frequency is displayed digitally on a bank of in-line cold cathode tubes, the display being locked to the frequency synthesizer. Unusually the receiver is single-knob-tuned in 1 kHz or 100 Hz steps and has the "feel" of a conventional free-tuning receiver; frequency stability is quoted as being 5 Hz at 30 MHz. A f.e.t. is employed in the front end to provide a

good cross- and inter-modulation performance. Crystal filters are incorporated for A1, A2 and A3 modulation and a sideband filter for A3a and A3j is included. Sensitivity for 12 dB (signalnoise)/noise at the output in the A2, A3 mode is 2.5 µV and in the A1, A3a. and A3j better than 0.5 µV. The audio stage provides 1 W into 3Ω or 10 mW into a 600 Ω balanced foad. Image response is greater than 60 dB below signal response and other spurious responses are at least 70 dB down on the signal. Second- and third-order intermodulation selectivity is better than 60 dB below signal response. A notch filter with a 6 dB bandwidth of 800 Hz tunable 4 kHz about a centre frequency of 100 kHz providing a rejec-

tion of at least 30 dB is incorporated. A three-position switch selects a.g.c. attack times of 10, 20 or 30 ms and a.g.c. performance is such that the audio output level will not vary more than 6 dB for an input level variation of 90 dB referred to 1 μ V. G.E.C. (Electronics) Ltd., Communications Division, Spon Street, Coventry CV1 3AZ.

ww 310 for further details

R.F. Bridge

AN IMPEDANCE bridge for accurate measurements in the 400 kHz to 60 MHz range is now available from General Radio Co. (U.K.) Ltd. The 1606-B radio frequency bridge is adaptable to coaxial connectors, and in particular the GR900 precision coaxial connector, for convenience in making highly repeatable measurements on devices fitted with such connectors. The GR900 coaxial connection also simplifies calibration of the bridge with precision resistance and capacitance standards. The screw-type terminals on the basic instrument can be adapted to GR900 coaxial connectors with the 1606-P2 adaptor kit, and to other coaxial systems with appropriate adaptors. The resistance range of the bridge is 0 to $1 k\Omega$, and the reactance range is $\pm 5 k\Omega$ at 1 MHz (at other frequencies the reactance reading must be divided by the frequency in megahertz). General Radio Company (U.K.) Ltd., Bourne End, Buckinghamshire.

WW 311 for further details



High Current Vacuum Variable Capacitor

A NEW high-current small-size ceramic vacuum variable capacitor, the CAQA-200, by ITT Jennings is available from S.T.C. This new variable capacitor utilizes high efficiency ceramic and copper materials with vacuum dielectric. The overall length is only 3.75in with a diameter of 1.31 in. The CAQA-200 is capable of handling 50 A r.m.s. at 16 MHz. The temperature rating is 120°C by actual current testing. Capacitance range is 10 to 200 pF. Peak voltage is 3 kV at 60 Hz. Design of compact transmitter tank circuits is possible with the CAQA-200. Typical uses are as tank capacitors on medium power fixed frequency and pre-selected frequency transmitters. STC Components Marketing Division, Edinburgh Way, Harlow, Essex.

WW 312 for further details

712

WIRELESS WORLD, FEBRUARY 1968



INSTRUMENT RECORDER

A 7-CHANNEL instrumentation tape recorder-reproducer, weight 30 lb, and small enough to be stowed under an aeroplane seat, is now being marketed in the U.K. by Consolidated Electrodynamics. The Model 417 recorder can, in laboratory applications, be operated from 110/220 V a.c. In the field it runs off its own built-in, rechargeable batteries. It is equipped with a low mass differential capstan drive which is said to ensure good performance under difficult operating conditions. Other features include dynamic braking, low power consumption (maximum 12 W), and a switchable re-produce channel for field monitoring of all record channels. Frequency response of the model 417 is 200 Hz to 100 kHz direct and d.c. to 10 kHz f. m. The 2-in head arrangement is IRIG (Inter Range Instrumentation Group, U.S.A.) compatible. A choice of four new speed combinations is offered within the range 18 in/s to 30 in/s. Optional facilities include remote control, voice track, continuous-loop adapter, end of tape sensor, and footage counter. Size of the Model 417 is only 14 in wide X 1518 in deep × 61 in high. Consolidated Electrodynamics, 14 Commercial Road, Woking, Surrey.

WW 313 for further details

Resistance Boxes

RESISTANCE box Series 1200 by D.S. Controls gives a selection of 72 values of resistance from $1\,\Omega$ to $8.2\,M\Omega$ in a $10\,\%$ tolerance preferred value range with two selector knobs. The ranges are $\times 10; \times 100; \times 1k; \times 10k \times 100k; \times 1M$, and resistance types are high stability carbon film. Ratings available are 1200, 0.5 W; and 1201, 0.25 W to 4.7 M Ω and 0.5 W from 5.6 M Ω up. The size is $8\times 5\times 5$ in and the weight is $3\frac{1}{2}$ lb. Prices are 1200, £15 10s 0d, and 1201, £19 10s 0d. D. S. Controls, 24 Broughton Road, Orpington, Kent.

WW 314 for further details

WIRELESS WORLD, FEBRUARY 1968

DC Servomotors

DIRECT current servomotors capable of reaching 1200 r.p.m. from zero in one millisecond are available from Honeywell. First model in the series, the HSM 30 servomotor, has very low armature inertia (0.00035 N cm s2), extremely acceleration characteristics, (278,000 rad/s2 initially at 24 V), a mechanical time constant (inertial) of 2.4 ms and a rated torque of 21 N cm (30 ozf in). Design of the servomotor represents a complete break from conventional motor design geometry in that all the rotating iron has been removed, leaving a moving coil, shell-type rotor configuration. Coils are encapsulated in a hollow, cylindrical shell of special high-temperature material, and a fourpole permanent magnet circuit is employed, using extremely high flux densities. In use the HSM 30 will start or stop in less than half the time of other motors of comparable frame size (4.0 in dia × 3.6 in long). It can be directly coupled to the load for inertia match, so that gearing and belts can be eliminated, and can replace motor-brake or motor-clutch combinations, with the added advantage, in many cases, of solid state control. The new servomotor is suitable for use with tape capstan drives, intermittent motions, machine tool drives, drafting machines, digital and analogue positioning, computer

printers, readers, memory disc packs, etc. Honeywell Controls, Ltd., Brentford, Middx.

WW 315 for further details


RESONANT GATE TRANSISTOR

A NEW solid-state device called a resonant gate transistor (r.g.t.) is now available in evaluation quantities from Westinghouse Electric Corporation. The r.g.t. is a frequency selective device capable of providing Qs from 20 to 200, and its availability offers a solution to the problem of building tuned circuits without inductors. The operation of the r.g.t. results from a mechanical resonating beam or "tuning fork" of minute proportions actuated by electrostatic forces. A signal voltage, when superimposed upon a larger constant polarization voltage, sets the resonating beam in motion. Vibration of the beam is sensed by a conventional m.o.s. field effect transistor for which the beam serves as the gate electrode. The frequency range of the r.g.t. is at present limited to about 3 kHz - 30 kHz but higher frequencies can be obtained by using an overtone mode of vibration. Westinghouse Electric International, 1-3 Lr. Regent St., London, S.W.1.

WW 316 for turther details

Biaxial Field Electromagnet

THE SCIENTIFICA 2 inch electromagnet has features that make it suitable for both research and advanced teaching. Either standard plane pole caps or ones with an axial bore hole through them can be used. The magnet is therefore supplied with two sets of pole caps, one being plane with optically polished faces, while the other pair are similar, but have in addition an axial hole of 1 in diameter. This enables additional experimental investigations to be carried out. In order to ensure maximum



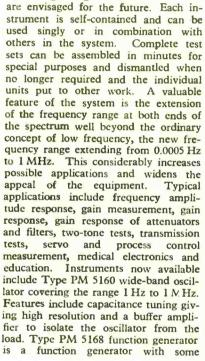
field homogeneity for all field settings, the pole ferrous caps are precision machined and the pole faces are greund and polished to a flatness of 0.901 inch. A typical value for field homogeneity with an air gap of \(\frac{1}{2}\) in and field strength of 2.4 \times 10^6 A/m (3,000 gauss) is 1 part in 10^6 over a volume of 0.1 ml. The magnet is therefore suitable for us; in a low resolution nuclear magnetic resonance spectrometer or an X-band electron spin resonance spectrometer. An all solid-state power supply has both


designed for the 2 inch magnet, the control circuitry of which takes the form of an error activated loop system. Feedback in this circuit compensates for variations in both load resistance and supply voltage such that a 100% change in load will result in only a small percentage change in magnet current. Scientifica & Cook Electronics Ltd., 148, St. Dunstan's Avenue, Acton, London, W.3.

WW 317 for further details

Low Frequency Measuring System

THE PHILIPS low frequency measurement system consists of a compatible family of solid state generators, amplifiers, attenuators and other equipment designed meet new needs of measurement. The first six instruments in the range are now in quantity production and a further six are already planned and in the design stage. Others






unique features. Simultaneous outputs give sine, triangular and square waveform signals at a fixed amplitude. One of these waveforms is also available simultaneously from a fourth output but with adjustable amplitude and d.c. shift. A "hold" facility enables all waveforms to be held static at will. A mark/space ratio switch effectively provides ramp facilities. Single shot and external trigger facilities add to the versatility of the instrument. Frequency coverage is from 0.0005 Hz to 5 Hz. Like the PM 5168 function generator, this instrument also has sine, triangular and square wave outputs but the PM 5162 has an internal oscillator which can be switched on to three different sweeping ratios. Both the sweep frequency and sweep width are adjustable up to a maximum of 1:10,000. Additional features are single cycle sweep, external frequency modulation, and a frequency analogue output. The latter facility provides an output voltage proportional to the logarithm of the frequency. M.E.L. Equipment Co. Ltd., Manor Royal, Crawley, Sussex.

WW 318 for further details

Paper Tape Reader

PAPER tape reader GNT 24, made in Denmark, is a motor-driven reader that



can accept 5, 6, 7 or 8 channel tape or edge punched cards. Tape/card transportation is accomplished with a feed rake rather than the conventional sprocket wheel, and the equipment will read at up to 50 characters/sec step-bystep or 70 characters/sec continuous running. Sensing is mechanical and the motion of sensing pins is transferred to set reed switches in a contact unit. The switches remain set until the next reading action takes place. The dimensions of the reader are 61 in × 61 in × 31 in and it is normally supplied as a free standing unit. A panel mounting version and spooling facilities will be available soon. Great Northern Telegraph Works, 5 St. Helen's Place, London, E.C.3.

WW 319 for further details

THYRISTOR-DIODE KIT

A THYRISTOR-diode kit has been introduced by International Rectifier, Hurst Green, Oxted, Surrey. The new kit is complementary to the IR zener "40 Plus" Semiconductor Kit which was designed for the circuit designer, development engineer and laboratory technician. The new kit provides all the semiconductor components required to set up single-phase and three-phase circuits for use in such applications as motor speed control, solid state switching, voltage control, temperature control, controlled battery chargers, light dimmers and flashers. The kit costs £12 and includes a design handbook, a thyristor slide-rule calculator, a selection of useful circuits, 15 thyristors and diodes with p.i.v. ratings from 50 V to 800 V and current ratings of 600 mA to 8 A, and a 2N2160 unijunction transistor. International Rectifier, Hurst Green, Oxted, Surrey.

WW 320 for further details

Optical Increment Encoder

OPTICAL increment encoders by Moore Reed Ltd., are housed in a 3.062in diameter frame. The electrical output consists of 1,000 on-off square waves for one shaft revolution. A second output, of the same resolution but displaced relative to the first by a quarter cycle, provides means of direction sensing. Complement signals of both outputs are also provided to facilitate doubling the number of cycles by means of an exclusive or gate. Thus 4,000 "edges" per shaft revolution can be realised. A fast rise time of under 2 µs can be obtained and thus the square wave can be maintained from effectively zero (shaft speed) up to 6,000 r.p.m. (100 kHz) with little change in mark/space ratio. A marker pulse occurring once per shaft revolution is also provided. Two additional outputs give "lamp healthy" or "lamp failed" signals. Long lamp life is achieved by a factory soak test to eliminate early mortalities, and under-running the lamp by 20% to 30% of its capacity. An additional feature is an easily interchangeable lamp and lens assembly. The amplification, squaring and buffer circuits are self-contained. Accurate control of shaft and spigot dimensions, shaft run-out and squareness, enables the encoder to be used where high precision is needed in the relationship between pulse output and shaft rotation. Moore Reed & Co. Ltd., Walworth, Andover, Hants.

WW 321 for further details

DOUBLE BALANCED MIXERS

BROADBAND double-balanced mixers from Hewlett-Packard are housed in a compact package (1.63 × 0.70 × 0.43 in) for mounting directly on printed circuit boards or in strip-line circuits. The 10514B, retains the characteristics of the 10514A but is in a more compact package, and is offered at a lower price. The frequency range of the 10514B is 0.2 to 5000 MHz at the local oscillator and signal ports; the third port is d.c. coupled. The frequency range of the 10534A, with BNC connectors, and the companion printed-circuit mounting Model 10534B, is 50 kHz to 150 MHz. As suppressed carrier modulators deriving sum and difference products of two input frequencies, the doublebalanced mixers serve either as up-converters or down-converters with appropriate band filtering at the output. D.C. coupling at the X port enables them to serve also as phase detectors. Conversely, the X-port can be used as the input for a signal that modulates a signal applied to either of the other ports. These broadband, untuned mixers are thus useful as pulse modulators, capable of high carrier suppression between pulses, as current-controlled attenuators, as a.m. modulators, and also as spectrum or comb generators. Of particular importance, the i.f. noise specified for all the HP mixers is claimed to be very low (less than 0.1 µV per root cycle at an output frequency of 10 Hz). Mixer conversion loss (single sideband) of the 0.2-500 MHz Model 10514B is less than 9 dB over the full input frequency range, and less than 7 dB, typically 6 dB, in a frequency range of 0.5 to 50 MHz. Mixer conversion loss of the 0.05-150 MHz Models 10534A and 10534B is less than 6.5 dB, between 0.2 and 35 MHz, and less than 8 dB throughout the rest of the range. Other performance data and comprehensive specifications for these mixers are given over a wide environmental range. By the use of hot-carrier diodes in the diode-bridge modulator circuit, these double-balanced mixers have high carrier suppression. Intermodulation products are also exceptionally low. All of the double-balanced mixers are designed for and specified in 50Ω systems. Prices of the double-balanced mixer family for single unit purchases are Model 10514B 0.2 to 500 MHz PC mixer £57; Model 10514A 0.2 to 500 MHz BNC mixer £69; Model 10534B 50 kHz to 150 MHz PC mixer £23; and Model 10534A 50 kHz to 150 MHz BNC mixer £29: Hewlett Packard Ltd., 224 Bath Road, Slough, Bucks.

WW 322 for further details

Bi-directional Counter

A BI-DIRECTIONAL solid-state pulse counter (by A & R Design Ltd.) has a six-digit wide-angle view neon indicator display and direction sign, and is available either enclosed (as illustrated in photograph) or in open form for standard 19in rack mounting. Designed primarily for use with optical gratings using the moiré fringe

effect for either linear or radial position indication, these counters can be driven by other transducers or signals. Driven by an optical grating transducer of sufficient accuracy, the counter can read position to within 1 mm (0.00004in) linear or within 30sec of arc radially. Alternatively, the counter can be driven by any sine or square wave or pulse input at speeds up to 100 kHz, and because of its bi-directional nature if 2 inputs are employed that are 90° out of phase the direction of the count can be reversed by changing the phasing of the inputs, giving true bi-directional counting. The standard counter is fitted with a sign change at zero and the direction of the count is also reversed at zero, giving a true zero with upward count in either direction with sign change clearly indicating direction of count. The counter can be supplied with transducers and can also be supplied with predetermining counters, for sequence operations; with print-out units recording individual and total counts, for measuring, inspection or statistical analysis; and with automatic zeroing and remote control and print-



out facilities. Power supply 200/250 V 50Hz, 110V, 60Hz, or 24V d.c. to special order. A & R Designs Ltd., 1 Vineyards, Bath, Somerset.


WW 323 for further details

Driver Transistor

A SILICON planar transistor, type BSW70, by Mullard, is primarily infor driving cold-cathode tended numerical indicator tubes. It has a V_{CEO} of 60 V and therefore adequately meets the "off" requirements of the number tube's cathodes—an essential condition for good visual performance. The BSW70 will become part of the company's "Practical Planar" range. Brief data is as follows:— V_{CRO}max. 100 V, V_{CEX} (at I_{B} 10µA, 25°C) 75 V, V_{CE} (at I_{C} 2mA) 0.5 V, h_{PE} (at I_{C} 2mA, V_{CE} 5 V) 50 min. P_{tot} continuous is 250 mW. Encapsulation TO-18. Mullard Ltd., Mullard House, Torrington Place, London, W.C.1. WW 324 for further details

White Noise Test Set

THE Marconi Instruments white noise test set is an equipment used in the measurement of noise interference in wideband telecommunications systems. The test set comprises a noise generator, with bandwidth extending from below 12 kHz to above 12.388 MHz, and the noise receiver. The latter, connected to the receiving end of the link system, is switch-tuned to the centre frequency of a quiet test channel, and the noise breakthrough into the quiet channel is measured in terms of relative or absolute power. It is fitted with



an internal standardising noise source, so that its sensitivity can be set up independently from the noise generator. This feature is necessary when the receiver is to be used for out-of-band testing, utilizing the traffic as the noise source. A pW scale has been added to the attenuator calibration to facilitate measurement in terms of absolute power per unit bandwith. Provision is made for adjusting the sensitivity on each reception channel independently, so that the sensitivity of the receiver can be equalised over its working range.

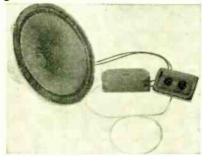
The price of the TF 2092A noise receiver is £415. The price of the OA 2090A white noise test set comprising the noise generator and receiver is £787. Marconi Instruments Ltd., St. Albans, Hertfordshire, England.

WW 325 for further details

715

Adjustable Loudspeaker

TO enable adjustments to be made for specific acoustic conditions desirable in recording, broadcasting and television studios, the Tannoy Monitor Gold speaker has a panel accommodating the treble roll-off and treble energy con-The roll-off control permits trols extreme treble response to be attenuated while the energy control reduces the treble response from the cross-over point upwards. Of interest to general users is that the impedance of 8 \O now available in this type of speaker (dual concentric) is held to within close limits making this unit particularly suitable for use with solid-state amplifiers. The mass of the l.f. diaphragm assembly has been increased in order that the bass response will be better maintained in smaller enclosures. The 15 in unit h.f. diaphragm has been modified to use a lighter voice coil yielding an improvement in high frequency response. The crossover has been modified on the three units in this range, the "15,"



"12" and "IIILZ," resulting in reduced intermodulation and smoother response. The frequency response, power handling capacity and cross-over frequencies for the "15," "12" and "IIILZ" are respectively, 23 Hz to 20 kHz; 25 Hz to 20 kHz; 27 Hz to 20 kHz; 50 W, 30 W, 15 W; 1 kHz; 1 kHz; 1.2 kHz. Tannoy Products Ltd., West Norwood, London, S.E.27.

WW 326 for further details

Variable Power Supply

VARIABLE power supply Type 300 incorporates regulation and control circuits. The unit has been evolved to cater for educational, laboratory, test, circuit development, production and component evaluation applications. Voltage and current output monitoring is effected by a 2% dual scale (volt/ ammeter) with a clearly calibrated continuously variable voltage control spanning from true zero to 25 V with a setting resolution of 0.2%. To ensure an interference-free supply of regulated power under the worst conditions of supply line or load change, spurious transients are held to less than 250 mV while transient recovery time does not exceed 10 µs. The unit is protected against possible semiconductor and capacitor breakdown should a reverse polarity voltage be applied. Further safety provisions include automatic current limiting and a "short-circuit proof" facility, with automatic "reset." As load and line regulation is typically

held to within 0.1% and ripple and noise do not exceed 1 mV peak to peak, the unit meets the requirements of most sophisticated applications. Because of its ambient temperature operating range (0-50°C), initial "turn on" drift is kept to a minimum and can be ignored for most practical purposes. This unit can be used singly or stacked in parallel or in series to meet higher voltage or multirail requirements. The output is 0 to 24 V d.c. 0.5 A from the following inputs: 105-125 V or 200-250 V a.c. 50/60 Hz. Weir Electronics Ltd., Durban Road, Bognor Regis, Sussex

WW 327 for further details

D.C. Transducer

SOMETIMES known as a "d.c. transformer," a direct current transducer is especially applicable to the measurement of d.c. in high voltage circuits. The device operates entirely from the magnetic field resulting from the d.c. The insulated current carrying conductor that passes through an Airpax d.c. transformer serves as a half-turn d.c. signal input winding to a toroidal magnetic core. This core is excited from an a.c. supply. Interaction of the two magnetic fields produces an output signal which, after rectification and filtering in a solid-state network, is linearly proportional to the measured current. The d.c. transformer produces no loading on the current carrying circuit because of loose coupling. An internal resistance limits the excitation current. Response time of the magnetic circuit is of the order of ten milli-seconds. The Airpax high sensitivity d.c. transducers produce full-scale outputs from as little as 1 mA d.c. signal levels. The transducer fully isolates the output (meter) circuit from the input (metered) circuit in a manner similar to the isolation provided by instrument transformers used in metering a.c. circuits. With the d.c. transducer, d.c. in high voltage circuits can be measured to an accuracy of ±1.0% of full-scale. The internal circuit is designed for continuous operation and long life. The instrument is claimed to retain its accuracy from 0°C to +50°C and with a ±5% variation in the 115 V a.c. supply. The excitation is 60 Hz (50 Hz available on special order). Overloads in the input current line do not damage the unit, nor do short circuits in its output circuit. Airpax Electronics, Seminole Division, P.O. Box 8488, Fort Lauderdale, Florida 33310, U.S.A.

WW 328 for further details

DIGITAL CLOCK

TIME indication by the Racal integrated circuit digital clock Type 812, is in hours, minutes and seconds. Display is through six in-line numerical indicator tubes. Timebase facilities offered include an internal standard derived from a 1 MHz crystal oscillator or 50 Hz mains power frequency. The crystal oscillator has a short-term stability of ±1 part in 10° because of cyclic oven control; long term stability is typically within three minutes of nominal setting over a period of a year. The 50 Hz stability is dependent on the mains supply. Also available are external standard frequencies of 1 MHz,

100 kHz, or 1 Hz, at a level of 1 V r.m.s. Other features of this clock include a timebase failure alarm and the following controls: (1) initial time setting, (2) clock start and synchronization, (3) time adjustments during operation, and (4) zero reset; and time interval measurements (stop watch application). The electrical output of information is 4 line b.c.d. weighted 1248 code per display unit, "0" state logic. Options available are higher stability timebases (two) and an alternative power supply. Racal Instruments Ltd., Dukes Ride, Crowthorne, Berkshire.

WW 329 for further details

WIRELESS WORLD, FEBRUARY 1968

R Trimmer

A MINIATURE rectangular trimmer by Reliance Controls Ltd., although a discrete component, is intended for use with integrated circuits or where space is at a premium. The trimmer, Type CW50, is 0.75 in long, 0.165 in wide, 0.28 in high, and has been designed for printed circuit applications with pins on the standard 0.1 in matrix. Operating torque is 2.1 N cm (3 ozf in). The resistance range is 100Ω to $20 k\Omega$. Temperature range is -65° to $+125^{\circ}$, and the power rating is 1 W at +40°C.


WW 330 for further details



4-channel f.e.ts

EIGHT new 4-channel f.e.t. switches, the G125F to 132F, are available in the Siliconix line of multi-channel f.e.t. switches and drivers, now available in this country from U.E.C.L. These nchannel junction devices, packaged four to a TO-84 can, are designed primarily for switching applications; however, they are also useful in amplifiers and voltage-controlled-resistor and constant current applications. The series offers a choice between separate or commondrain configurations, four rds, and two V_P ranges in each configuration. Maximum pinch-off voltages are 5 and 10; maximum "on" resistances are 500, 250, 90 and 45Ω . The f.e.ts have low IGSS, 0.1 and 0.2 nA max. depending on device type, and 0.05 and 0.1 nA max $I_{D(OFF)}$ and $I_{S(OFF)}$. N-channel junction f.e.ts provide several advantages; very low "on" resistance per unit capacitance, trade-off between VP and r_{ds(on)} to lessen the drive swing requirement and low leakage. On special order, Siliconix will package any of its junction f.e.ts in a flat package. Ultra Electronics (Components) Ltd., Microelectronics Division, 35-37 Park Royal Road, London, N.W.10.

WW 331 for further details



WIRELESS WORLD, FEBRUARY 1968



THE HOUSE OF BULGIN AT YOUR SERVICE

A SMALL SELECTION FROM OUR RANGE OF OVER 300 MOULDED INSULATION SWITCHES

An ever-increasing range of superior quality Miniature Switches, produced from the finest materials available, by fully automatic processes with constant testing to ensure the highest degree of reliability and finish. Fine Silver Contacts.

Single Pole models are available either Change-Over rated 250V, 2A∼ or Make-Break rated 250V. 3A.~. Double Pole models are basically Change-Over, rated 250V. 2A.~ and easily wired to give Make-Break contacting.

SINGLE POLE RANGE








List No. S.M.265/PD Toggle Operated

List No. S.R.M.259/TERM Successional Push Action

List No. S.M.357 Biased Push Action








List No. S.M.319 Key Operated



List No. S.M.254 Semi-Rotary Shaft

DOUBLE POLE RANGE



List No. S.M.270/PD Toggle Operated

List No. S.R.M.270 Successional Push Action

List No. S.M.446 Push Pull Operated

For full details send for leaflet 1509/C free on request.

A. F. BULGIN & CO. LTD., Bye Pass Rd., Barking, Essex. Tel: RIPpleway 5588 (12 lines)

	ERS AND SUPPLIERS OF CTRONIC COMPONENTS 1	
ADMIRALTY WAR OFFICE AIR MINISTRY HOME OFFICE CROWN AGENTS	MINISTRY OF WORKS MINISTRY OF AVIATION MINISTRY OF SUPPLY RESEARCH ESTABLISHMENTS U.K.A.	B.B.C. G.P.O. I.T.A. N.P.L. D.S.I.R.

FEBRUARY MEETINGS

Tickets are required for some meetings: readers are advised, therefore, to communicate with the society concerned

LONDON

1st. I.E.R.E.—" Satellite communication 1st. 1.E.R.E.— Satellite communication systems and the diverse engineering techniques which they require "by C. F. Davidson at 6.0 at 8-9 Bedford Sq., W.C.I. 2nd. I.E.E.—Colloquium on "MOSTs for analogue switching" at 2.30 at Savoy

2nd. I.E.E.—Colloquium on "MOSTs for analogue switching" at 2.30 at Savoy Pl., W.C.2.
5th. I.E.E.—"Future trends in the design of subscribers' telephone instruments" by F. E. Williams, F. A. Wilson and K. A. T. Knox at 5.30 at Savoy Pl.,

6th. I.E.E. & R.Ae.S.—"Automatic landing of aircraft—control techniques in

landing of aircraft—control techniques in all-weather aircraft operations" by K. Smith at 5.30 at Savoy Pl., W.C.2.
7th. I.E.E.—"A new electrostatically focused and deflected vidicon" by Dr. H. G. Lubszynski, N. Barford, Dr. B. Mayo and J. Wardley and "Beam separation and ley with a separation and sep Mayo and J. Wardley and "Beam separation and low-noise read-out in isocons" by P. C. Ruggles, Dr. N. A. Slark, D. P. Mouser and P. H. Batev at 5.30 at Savoy Pl., W.C.2.

7th. I.E.R.E. & I.E.E.—Colloquium on "Fluid logic in peripheral equipment for computers" at 6.0 at the London School of Hygiene and Tropical Medicine, Keppel St., W.C.1.

8th. I.E.E.—"A system for transmission and display of weather information" by

and display of weather information" by R. H. D. Hardy at 5.30 at Savoy Pl., W.C.2. 8th. Inst. Electronics.—"Measurement and control in the wire and cable industry" by P. Baxter at 6.45 at the School of

by P. Baxter at 6.45 at the School of Hygiene & Tropical Medicine, Keppel St., W.C.1.

9th. I.E.E.—"Evanescent mode filters"
by G. F. Craven at 5.30 at Savoy Pl., W.C.2.
9th. R.T.S.—"A comparison of wired and wireless broadcasting for the future"
by R. P. Gabriel at 7.0 at I.T.A., 70 Brompton Rd. S.W.3.

13th. I.E.R.E.—"The MOST integrated circuit" by P. Cooke at 6.0 at 8-9 Bedford

Sq., W.C.1.
14th. I.E.E.—"Stimulus or constraint? The interplay of computer design and use" by F. J. M. Laver at 5.30 at Savoy Pl., W.C.2.

15th. I.E.E.—Colloquium on "Direct

15th. I.E.E.—Colloquium on "Direct digital control of systems and processes" at 2.0 at Savoy Pl., W.C.2.

16th. I.E.E.—"A position fixing aid to marine surveying" by J. K. V. Lee at 5.30 at Savoy Pl., W.C.2.

21st. I.E.R.E.—Symposium on "Integrated harbour radar systems" at 6.0 at 8-9 Bedford Sq., W.C.1.

23rd. R.T.S.—"Data presentation by visual displays" by R. A. Ward and M. H. Cufflin at 7.0 at I.T.A., 70 Brompton Rd., S.W.3.

27th. I.E.E.—Colloquium on "Developments towards a computer-based information service in physics, electrotechnology and control" at 2.30 at Savoy Pl., W.C.2.

28th. I.E.E.—"Measurement as an aid

Z8th. I.E.E.—"Measurement as an aid to archaeological research" by Dr. E. T. Hall at 5.30 at Savoy Pl., W.C.2.

28th. I.E.R.E.—"Ultrasonic delay lines and their uses in television" by R. Gibson and S. M. Edwardson at 6.0 at 8-9 Bedford Sq., W.C.1.

BASINGSTOKE

8th. I.E.R.E.—"High voltage pulse techniques in fusion research" by Dr. N. R. McCormick at 7.30 at the Technical College.

BIRMINGHAM

20th. R.T.S. & I.E.R.E.—"Colour is our future" by Bill Ward at 7.0 at A.T.V.

BRIGHTON

13th. I.E.R.E.—"Radio astronomy" by J. M. H. Hill at 6.30 at College of Technology.

Sth. I.E.R.E. & I.E.E.—"Computer control systems for materials handling plans" by J. P. Coley and W. J. Castens at 6.0 at the University, Queens Building. 13th. R.T.S.—"Colour TV receivers—general design problems" by B. J. Rogers at 7.30 at B.B.C., Whiteladies Rd.

CAMBRIDGE

1st. I.E.R.E. & I.E.E.—"Recent developments in wideband aerials" by M. F. opments in wideband aerials" by M. F. Radford at 8.0 at the University Engineering Laboratories, Trumpington St. 29th. I.E.R.E. & I.E.E.—"The theory of oscillators" by P. J. Baxandall at 8.0 at the University Engineering Laboratories, Trumpington St.

CARDIFF

CARDIFF
9th. S.E.R.T.—"Field effect transistors" by E. F. Munroe at 7.30 at Llandaff Technical College, Western Ave.
14th. I.E.R.E.—"Electronic techniques ir electro-physiology" by D. P. Nelligan at 6.30 at University of Wales Institute of

at 6.30 at University of wates insulute of Science and Technology.

14th. R.T.S.—"Techniques for 'pop' music recording" by D. Heelis at 7.30 at Broadcasting House, Llandaff.

14th. I.E.E.T.E.—"The laser" by Dr. P. T. Andrews at 7.0 at College of Further Education, Eaton Rd.

CHESTERFIELD

5th. S.E.R.T.—"U.H.F. reception" by B. M. Goodwin at 6.30 at College of Technology, Infirmary Rd.

COVENTRY

5th. I.E.R.E.—"Post Office towers and trunks" by J. C. Billen at 7.15 at Lanchester College of Technology, Priory St.

I.Prod.E.—"An introduction to integrated circuits and methods of manufacture" by J. T. Brown and C. Turner at 7.30 at Queen's Hotel, Nethergate.

13th. I.E.R.E. & I.E.E.—"The use of satellites for long-distance telecommunications" by H. Stanesby at 6.0 at Contractions Hotel, North Bridge.

23rd. S.E.R.T.—"Colour television" by J. C. Allen at 7.30 at Napier Technical College, Colinton Rd.

EVESHAM
27th. I.E.R.E.—"Slow motion video disc recording" by C. R. Webster at 7.0 at B.B.C. Club.

22nd. I.E.R.E.—" Electrical interference in electronic systems" by D. Harrison at 7.0 at Technical College.

GLASGOW

12th. I.E.R.E. & I.E.E.—"The use of satellites for long-distance telecommunica-

tions" by H. Stanesby at 6.0 at University

of Strathclyde.

21st. I.E.E.T.E.—"Cybernetics in management" by W. A. Gay at 7.0 at University of Strathclyde, Montrose St.

GRANGEMOUTH

22nd. S.Inst.Tech.—"Gas lasers and their applications" by H. Foster at 7.0 at Leapark Hotel, Bo'ness Head.

GREENOCK

2nd. S.E.R.T.—"Colour television" by McMaster at 7.30 at Watt Memorial

HALIFAX

8th. I.E.R.E.—"Machine tool control transducers" by D. Mather at 7.0 at Percival Whitley College of Further Education, Department of Engineering, Francis

HORNCHURCH
20th. S.E.R.T.—"Automatic landing systems" by F. J. Sullings at 7.0 at Havering Technical College, 42 Ardleigh Green Road.

LINCOLN

6th. S.E.R.T. "U.H.F. reception" by B. M. Goodwin at 7.30 at Technical College, Cathedral St.

LIVERPOOL

21st. I.E.R.E.—"Electronic standards conversion" by D. Stebbings at 7.0 at Regional College of Technology, Byrom

LOUGHBOROUGH

20th. I.E.R.E. & I.E.E. "The 57 effects of electric current" by Dr. G. S. Brosan at 6.30 at University of Technology.

MANCHESTER
22nd. C.E.I.—"Our present knowledge
of the universe" by Sir Bernard Lovell at
6.30 at Renold Building, Manchester College of Science and Technology, Altrin-

NEWCASTLE-UPON-TYNE
7th. S.E.R.T.—"Interference" by T.
Boast at 7.15 at Charles Trevelyan Technical College, Maple Terrace.
14th. I.E.R.E.—"Automatic landing—some design aspects of high integrity autopilots" by R. Bishop at 6.0 at Institute of Mining and Mechanical Engineers, Neville Hall. Westpate Rd.

Hall, Westgate Rd.

22nd. S.Inst.Tech. — "Integrated circuits" by W. L. Clough at 7.0 at the Rutherford College of Technology.

OLDHAM

8th, S.E.R.T.—"Stereo broadcasting" at 8.0 at The Technical College.

20th. I.E.E., I.E.R.E. & R.T.S.—"Concorde electronics" by H. Hill at 7.0 at College of Technology.

READING

13th. I.E.R.E.—"On-line control" by Dr. R. C. Butchart at 7.30 at J. J. Thomson Physical Laboratory, The University.

STOKE-ON-TRENT

16th. S.E.R.T.—"Sony video tape recorders" at 7.30 at North Staffs College of Technology, College Road.

WAKEFIELD

29th. I.E.E.T.E.—"The application of thyristors in industry" by E. J. Pepper at 7.0 at Adult Education Centre, Queen Street.

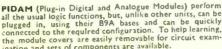
WIRELESS WORLD, FEBRUARY 1968



ACCESSORIES

ACCESSORIES

A full range of accessories are available for PIDAM. Shown are the meter, scaled 0-9, at 35/6. Test prods insulated and flexible with fine steel clips at the tip, red or black at 13/e. the tip, red or black at 13/-High speed resetting counter
Including bezel and socket,
with speed of over 40 operations per sec. 165/-- Plug-in
Octal relay 24v. with two
changeover at 17/6. Not
shown: 8 range test meter,
42/-- Oscilloscope made for us
by Advance, £25.



PIDAM (Plug-in Digital and Analogue Modules) perform all the usual logic functions, but, unlike other units, can be plugged in, using their B9A bases and can be quickly connected to the required configuration. To help learning, the module covers are easily removable for circuit examination and sets of components are available. The 16 modules have an enormous range of use, from a single MONO for a tachometer, to over 300 units in a computer Interface; nevertheless, their greatest asset is extreme simplicity. Design time is cut and elaborate breadboards superseded and any reader of "Wireless World" could, with PIDAM, build up a low cost system for his own needs.



per module range from 9/6 to 28/- and all necessary accessories are supplied. A complete starting kit is only £19/19/-. (normally £22/16/-).



B) (Bistable) module shows B9A base for ease of connection, Pins 7, 8, 9 are always power connections.



PRINTED CIRCUIT

mounted on an aluminium chassis. Both types take up to 20 boards and connectors on 1" centres. Prices from 45/6 down 0 37/- for quantities.

quantities.

PIDAM

Send for this com-piete explanatory booklet showing de-tailed examples of use and circuit dia-grams of all mod-ules. Examples and circuits given in-clude voice-operated switch alarms. flashers, incho-meter, timers, leated counters, etc. meter. timers, batch counters, etc. 3/6 post free.

CONTIL

Range of chromium-plated and Del-rin handles avail-

able with match-


spare panels, etc.

chassis.

CASES


is 7" ×5" ×5". Individually packed, inc. feet and screws.

1277 16127 191010



PIDEC

(Plug-in Digital Educational Cle-cuit.) This Pidec unit allows seven modules to be interconnected for demonstration or mock-up without soldering. Including internal power supplies, 370/-.



board shown plugged into "M" 20-way connector with "S" board supports. Note:
Power supply rails
at right angles to signal rails "A" boards,
8/6 each. 20-way
"M" connector 9/"S" supports 3/-"S" supports 3/-



TRANSFORMERS Two West Hyde transformers available for transistorised equip-ment one at 2 ment one at 2 amps, giving 6, 10, 15, 18 and 30v, i.e., 3, 4, 5, 6, 8, 9, 10, 12, 15, 18, 24 and 30 with 12-0-12 and 15-0-15. The second at i amp. 6, 10, 18v, taps. Price 34/. and 25/-.



DIVIDE BOARD

The Contil divide board can be used for decoding from 9 bistables giving a count up to 512. Includes resetting and decoding diodes



switches. Ty
" at 78/- each.

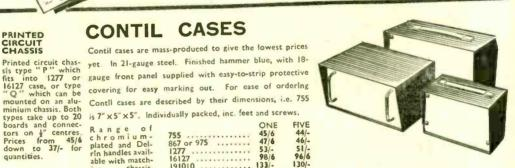




"BRIGHTLIFE" SUBNEONS
25,000 hr, average
life with high intensity and resistor Type "O" overall
in housing; either
d' or 1" dia. Stanfor and units 160.
Myth resistor
for malns, 3/9 each,
250v. with 6" lead Minimum quantity
variants. 10 at 10. Down to 2/6 each.
2/6 each with 10
different caps. In
quantity down to
1/7 each. Neon
only, down to 6½d
each.




REED SWITCH
The West Hyde Reed Switch works at up to 2,000 times a second for more than fifty thousand million operations. Ideal for: over and under speed monitors, courselections. operations. Ideal for: over and under speed monitors, counting, timing, switching, rev. counting, etc. Hermetically scaled and moulded. Prices from 14/- each to 7/6 each per thousand.



Kit £11/19/- (normally £14/12/).

DIGITAL COMPUTER MODULES



ONE

45/6

53/-98/6

133/

Digital computer Digital computer modules are available Including bistables, flip flops, comparators (coincidence gate), neon driver, 5NOR, 2NOR×2, 5NAND, and RESET. Also available are neons for drivy by transistors, display boards, divide boards, together with escutcheons that only results round holes escutcheons that quire round holes



LOW COST PRINTED CIRCUIT CONTIL ONE

Standard transistor board Half board B9A B7G or B9A boards inc. their 8/6 8/6 For or by doubt site. 9/6 8/6 8/Connectors, 20 way 9/- 8/6 8/10-way 5/- 4/6 4/Printed circuit kit: including case, normally £14/8/6
for only £11/19/6.

All products ex-stock for normal quantities. Renormal quantities. No turn of post service. No S.A.E. Minimum order £1. Fully detailed leaflets avail-able. All prices include postage and packing.

PLEASE NOTE


EWEST HYD

WEST HYDE DEVELOPMENTS LTD.

30 HIGH STREET, NORTHWOOD, MIDDLESEX

Tel: Northwood 24941

WW-105 FOR FURTHER DETAILS



SINCLAIR Q.14

- ACOUSTICALLY
 CONTOURED SOUND CHAMBER
- MAXIMUM LOADING IN EXCESS OF 14 WATTS
- BRILLIANT TRANSIENT RESPONSE
- 15 OHMS IMPEDANCE
- OF COMPACT AND ORIGINAL DESIGN
- AN ALL-BRITISH PRODUCT

a truly superb loudspeaker

Price need no longer stop you enjoying first - class high - fidelity loudspeaker reproduction nor is size any longer a problem. (These considerations are of utmost importance to every enthusiast for stereo.) In the Sinclair Q.14 you will find a loudspeaker of such remarkable quality and so compactly and attractively styled that you will want to change over to Sinclair as soon as you hear it. This is no ordinary loudspeaker. Indeed, at a recent trade demonstration experts were greatly impressed on hearing the Q.14 against speakers costing many times as much. It proves beyond question that good reproduction need not be expensive.

When tested in an independent laboratory a Q.14 from stock showed exceptionally smooth response between 60 and 16,000 c/s with well sustained output both below and above these readings. Its remarkable transient response ensures clean-cut separation between instruments, voices, etc. Much

SENT POST FREE TO ANY PART OF U.K.

of its success results from the use of materials different from those found in conventional speaker manufacture. The unusual shape of the sealed, seamless pressure chamber allows the Q.14 to be conveniently positioned on shelves, in wall corners, or flush mounted in assemblies of one or more units.

"More than delighted"

"I have tested them (two Q.14's) side by side with two first class speakers in large reflex cabinets coupled to a very good Hi-Fi stereo set up and can honestly say the Q.14 is superior to the speakers I have been using. Every note came through perfectly. I am more than delighted. I would like to congratulate you on producing such a fine unit."—J.R.H., Blackpool.


Try the Q.14 in your own home by sending the order form off today. If you are not satisfied your money plus the cost of returning the Q.14 to us will be refunded in full.

£6.19.6



SINCLAIR RADIONICS LTD. 22 NEWMARKET ROAD,
CAMBRIDGE. Phone: OCA3-52996

WW-106 FOR FURTHER DETAILS



Fantastic power & versatility

- ▶ 12 Watts R.M.S. continuous sine wave. (24 w. peak.)
- 15 watts music power (30 w. peak.)

 Ultralinear class B
- output
 Input —2mV into
 2 K/ohm
- Output suitable for 15, 7.5 and 3 ohm speakers. Two 3 ohm speakers may be
- used in parallel

 15-50,000 c/s ±1dB
- Ideal for battery oper-
- 3" x 12" x 12" BUILT, TESTED AND GUARANTEED

89/6

A NEW SINCLAIR POWER UNIT

PZ.4. Heavy duty, stabilized power pack to meet requirements of Z.12 assemblies in stereo, etc. Output 18 V.D.C. at 1.5A

GUARANTEE

Should you not be completely satisfied with your purchase when you receive it from us, your money will be refunded in full and at once without question.

If you prefer not to cut page please quote WW 268 when ordering.

The Z.12 proves beyond all question that high-fidelity can be combined with very low price. No other integrated amplifier system so successfully meets such a wide range of requirements. The Z.12 will operate from any power supply between 6 and 20 v. D.C. The output is suitable for any impedance between 1.5 and 15 ohms, and consequently for any loud-speaker including, of course, the Sinclair Q.14. This remarkable amplifier has facilitles for matching to any types of conventional inputs, details of which are given in the Z.12 manual supplied.

Included amongst popular applications for the Z.12 are mono and stereo high fidelity systems (two are needed for stereo), guitars, electric organs, car radios and P.A. and intercom systems, etc. It is also of great value in experimental work where dependable standards are required.

"The Sinclair Z.12 is all and more that you claim for it. Its performance is outstanding. Thank you for your prompt service."—\$/\$gt. R. . . . , B.A.O.R.

Thank you for your prompt service. —3/5gt. K..., B.A.C.D.

"Performance excels that of many systems"
"I have built a stereogram employing 2.7.12 amplifiers and a PZ.3. I am delighted with the reproduction which is better than some I have heard costing over double the price. It has also silenced some of the old brigade who stubbornly believe that nothing can beat valves."

—R.H., Argyll.

SINCLAIR STEREO 25 PRE-AMP/CONTROL UNIT

For use with two Z.12s or any hi-fi stereo system. Frequency response 25 c/s to 30 kc/s±1dB. Switched inputs for P.U., Radio, Microphone, etc. Equalisation correct to within ±1 dB on RIAA curve from 50 to 20,000 c/s. 64 in. x2 in. x2 in. plus knobs. \$9.19.6 BUILT, TESTED AND GUARANTEED



SINCLAIR MICROMATIC

The world's smallest radio now includes magnetic earpiece, yet costs less.

Prices of the Micromatic have been substantially reduced. Performance has been improved by the inclusion of a new magnetic type earpiece. These two facts mean that still more enthusiasts can enjoy even better performance from this fabulous little set—and let's all British, too. Keep a Micromatic to hand always—it plays anywhere. Size \$\frac{1}{2}\text{in. N.} \frac{1}{2}\text{ps.} \frac{1}{2}\text{in. M.} \frac{1}{2}\text{ps.} \frac{1}{2}\text{N.} \frac{1}{2}\text{Now} \frac{1}{2}\text{for merly 59} \frac{6}{6}\text{ tested} \frac{1}{2}\text{log little and 59} \frac{6}{6}\text{Two mercury cells for Micromatic—each \$1/11\$.}

MICRO FM




Less than 3in. X låin. X läin. X läin.

£5.19.6

NEWMARKET ROAD, CAMBRIDGE
NAME
ADDRESS
WW263

WW-107 FOR FURTHER DETAILS

AT LAST a small capacity CORE STORE 1024, 4 bit words at 1/4^{d.} a BIT



MEASURING II" \times 10 $\frac{1}{4}$ " \times 1 $\frac{1}{8}$ "

This model is one of a range of Core Stores offering a variety of word/bit combinations.

Type CS550.
Type CS442.
Type CS552.
Type CS444.
Type CS444.
Type CS453.
Type CS453.
Type CS455.
Type CS453.
Type CS450.
Type C

These stores comprise a core matrix, address selection, control circuitry and output staticisors mounted on a single unit.

We also undertake the complete design and manufacture of special purpose digital systems.

If you require a reliable low cost core store, contact




TREND ELECTRONICS LTD

St. John's Works, Tylers Green Nr. High Wycomb, Bucks. Telephone: TYLERS GREEN 322

WW-108 FOR FURTHER DETAILS



Vero are electronic packaging specialists. A wide range of standard Veroboards, Card Frames, Module Racks and Cases are available from stock. In addition we are always prepared to discuss special designs and requirements, but prefer to be consulted early so that our designers can work closely wish yours. Our design experience and know-how is invaluable in electronic problems where maximum space utilisation is Important.



Send now for full details to:-


VERO ELECTRONICS LTD

INDUSTRIAL ESTATE, CHANDLERS FORD, EASTLEIGH, HANTS, SO5 3ZR Tele: Chandlers Ford 2921/4. Telex 47551

BRANCHES AND AGENTS THROUGHOUT THE WORLD

WW-109 FOR FURTHER DETAILS






(0.1 to 400 volts); Fast, slow, and A.C. versions; I to 16 contact units (36 springs max.); Standard contacts 0.3 to 1 amp; Alternatives for switching Dry-state, Inductive, and 10 amp circuits. Insulation from 100 to 4,000 volts; Life up to 100 million operations; Plain or tropical finishes; Approx. dimen" sions 1 31" × 31" × 21" max. An A.D.S. 3000 Type to meet all specifications-G.P.O., E.I.D. C.E.G.B., ADMIRALTY, U.K.A.E.A., ALL COMMERCIAL, ETC.

A.D.S. P.I. PLUG-IN 3000 TYPE

Plug-in version, enabling relays to be changed in seconds. Fully approved.



A.D.S. MINI G.P.

Special ADS miniaturised 600 Type: Single or double windings; 1 to 8 contact units (24 springs max.); Ideally suited to printed circuit and general purpose uses; A sensitive miniature Relay built to suit each specific requirement; Minimum operation below 50 milliwatts (3 mA in 5,000Ω coil). A C. coils available. Approximate dimensions: fin. x I fin. x 2 fin. (plus cags).

A.D.S. P.O. 600 SERIES

Miniaturised 3000 with similar, but restricted, specification; only \$\frac{1}{2}\text{in.}\$ chassis space (twelve = nlne 3000 Type): I or 2 coils: I to 6 contact units (14 springs max.). Approx. \$\frac{1}{2}\text{in.}\$ x \$3\frac{1}{6}\text{in.}\$ x \$1\frac{1}{6}\text{in.}\$ x \$\frac{1}{6}\text{in.}\$ x \$\f

A.D.S. LITTE KING (at right)

A.D.3. LITTE KING (at right)


Screw-Fix type 2, 3 and 4 pole. QuickChange (Plug-in Type) 2 and 3 pole 12 and
24 v. D.C., 100 and 240 v. A.C. Ex-stock.

Little space required: Screw-Fix 1.7 sq. in.,
Quick-Change 2.0 sq. in. King size switching: Screw-Fix 2 kVA, Quick change 1.5kVA, 10 million operations (proof tested to 27 million). Power transfer=1,500. Max.

current gain=1,400 (coil to all contacts).

LK2C (2 pole screw-fix type)—10 amps./400

volts (1,000 VA max.) per pole.




A.D.S. RELAYS

97 ST. JOHN STREET, LONDON, E.C.1. Telephone: 01-253 3393

WW-110 FOR FURTHER DETAILS

SWITCHED ATTENUATOR



*600 ohms impedance


The new Hatfield type 687E Switched Attenuator extends the present range of 50 and 75 Ω impedance models (Types 687A and B), features 600Ω input and output impedance and frequency range D.C. to over I MHz. All three models provide precise switched attenuation from I-100 dB in I dB steps and are housed in die-cast aluminium boxes only $5\frac{1}{2} \times 1\frac{5}{8} \times 2\frac{1}{2}$ in., fitted with two B.N.C. coaxial sockets.

Type Q



Impedance levels 50 or 75 ohms. Available for the ranges 0-1.1dB up to 50 MHz, 0-11dB in 1dB steps or 0-110dB in 10dB steps, frequency range D.C. to 500 MHz.

Type 708



reliable operation up to 100 MHz yet is low in cost, and can be used equally well in equipment or inserted in lines out mismatch.

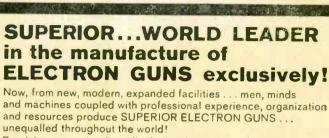
Write for fully illustrated literature on the complete range of Hatfield Attenuators and for a copy of the new edition the SHORT FORM CATALOGUE.

HATFIELD INTSRUMENTS LTD.Dept. WW., Burrington Way, Plymouth, Devon.

Telephone: Plymouth (0752) 72773/S. Telegrams: Sigien, Plymouth.

BALUN HATFIELD

WW-111 FOR FURTHER DETAILS



Precision guaranteed, quality built, with optimum functional reliability, SUPERIOR ELECTRON GUNS give you the widest range of electrostatic and magnetic focus types available . . . for color and black and white application in commercial, industrial, special purpose, military and European tube types.

Write today for further information and catalog of facilities and types.

(Division of AIKEN INDUSTRIES, Inc.) CLIFTON, N.J., U.S.A. / CABLE ADDRESS: "SECO" CLIFTON, N.J., U.S.A.

LONDON STOCKISTS: ELECTRODE WELDING CO., LTD. Jubilee Works Cobbold Road, Willesden, London N.W. 10, England Telephones: Willesden 5050 / Willesden 6655-6 Telegrams: Elecwhyb Norphone London Cables: Elecwhyb, London, N.W. 10

1967 Superior Electronics Co.

WW-112 FOR FURTHER DETAILS



- Model CN240 15W Precision Iron with 16 bit,
- Two spare Interchangeable Bits (5 and 1/32) Reel of Solder • Heat Sink • Cleaning Pad PLUS 36-page booklet on "How-to-Solder"

British made. From The Army & Navy Stores, Harrods, and Radio Shops, or if unobtainable locally, direct from.

GROSVENOR HSE CROYDON CRITCE

Telephone: 01-686 2774

WW-113 FOR FURTHER DETAILS









MULTIMINOR MK. 1V

REPAIR SERVICE 7-14 DAYS

We specialise in repair, calibration and conversion of all types of instruments. industrial and precision grade to BSS, 89.

Release notes and certificates of accuracy on request,

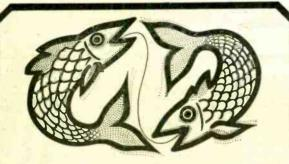
Suppliers of Elliott, Cambridge and Pye instruments

LEDON INSTRUMENTS LTD

76-78 DEPTFORD HIGH STREET, LONDON, S.E.8

Tel.: TIDeway 2689

E.T.D. & G.P.O. APPROVED CONTRACTOR TO H M. GOVT WW-114 FOR FURTHER DETAILS



If you were born under PISCES

remember there's an RTS in the month!

A period in which you can beat all targets. Aim high, but avoid placing undue reliance on jaded sources of supply. Temporary setbacks brilliantly overcome by resorting to RTS 'by-return' service on electronic components. Lucky numbers: Cambridge (OCA3) 51471-for orders

Cambridge (OCA3) 59101 -other business

Send for comprehensive catalogue today to see what RTS holds in store for you. RTS for all your components, by return, even overseas!



RADIO AND TELEVISION SERVICES LIMITED P.O. Box 11 Gloucester Street, Cambridge

A MEMBER OF THE DE GROUP OF COMPANIES

WW-115 FOR FURTHER DETAILS




6mm tubular midget flange \$6/8 cap over-all length 14.5 mm.

It is one of the many Vitality Instrument and Indicator Lamps that are made in an unusually large number of types, ratings and sizes. It may be just what you need for an existing or new project. If not, another from the hundreds of Vitality types and ratings may well be. Catalogue 66, free and post-free, details them all.

*Many a product owes its success to the intelligent addition of an indicator light.

VITALITY BULBS

VITALITY BULBS LTD MINIATURE AND SUB-MINIATURE LAMP SPECIALISTS BEETONS WAY, BURY ST. EDMUNDS, SUFFOLK, TEL. BURY 2071, S.T.D. 0284 2071 WW-116 FOR FURTHER DETAILS





Recent additions to the Hatfield range of Attenuators, Hybrids, and Modulators include: TYPE MD4, a compact V.H.F. Double Balanced

Modulator using " Hot Carrier " Diodes, capable of very good performance as an amplitude modulator, mixer, phase detector or current controlled V.H.F. Attenuator. Input and output frequency range is 0.5-300 MHz:

TYPE MDS, the newest development, with similar features to Type MD4, but fully encapsulated and suitable for direct mounting on printed circuit boards.

Large scale production of this type makes possible an extremely competitive price.

Deliveries of both these types can be made from stock. Write now for fully detailed literature of the complete range, and for your copy of the new edition of the HATFIELD SHORT FORM CATALOGUE.

HATFIELD INSTRUMENTS LTD. Dept. WW., Burrington Way, Plymouth, Devon. Telephone: Plymouth (0752) 72773/5

Telegrams: SIGJEN, Plymouth.

BALUN

WW-117 FOR FURTHER DETAILS

WHITELEY for acoustic hoods

All noisy environments such as factories, workshops, department stores and hotels require the facility of an acoustic hood which permits telephone conversations to be held without the interference of annoying background noises. Whiteley acoustic hoods are strongly made from resin bonded ply and finished in a cellulose enamel which makes these suitable for indoor or outdoor use.





Fitted with loudspeakers Fitted with doors for outdoor use

Also available with internal light and or a storage shelf below hood

& directory holders



These attractive, and extremely functional directory holders will hold five directories neatly and securely, in individual swivel holders permitting easy identification and reference. The lower shelf provides additional storage space. The units are of cast alloy and are finished in an attractive grey epoxy resin enamel and constructed to strict G.P.O. design specifications.

Directory Holder Dimensions 17¼" high x 13½" wide x 13¾" deep

For further details please write or telephone

WHITELEY ELECTRICAL RADIO CO. LTD

MANSFIELD · NOTTS · ENGLAND Tel: Mansfield 24762
London Office: 109 KINGSWAY, W.C.2 Tel: HOLborn 3074

WW-118 FOR FURTHER DETAILS

Soldet with the NEWE IMPROVED PRIMAX OR PRIMAXA SPOTLIGHT SOLDERING GUN

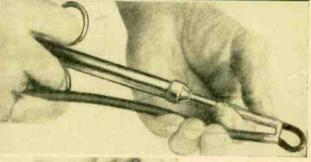


S. KEMPNER LIMITED

384A Finchley Road · LONDON · N.W.2. Tel : 01-794 2371—01-435 6365

WW-119 FOR FURTHER DETAILS

WELWYN TOOLS





167 - KIT - CN




STONEHILLS HOUSE - WELWYN GARDEN CITY

For Inner Core
Ejection and Heated
Wirestripping
Miniature Soldering
and Electronic
Instrument Work

USE W.T.C. Wire Ejectors, LUCO Electrically Heated Wire Strippers (see illustration), Finest Soldering Needles, Box Joint Miniature Cutters and Pliers including Tip Cutting Pliers, Printed Circuit Crimping and Cutting Pliers, Torque Wrenches and Piercing Punches. If you require quality tools ask for Catalogue WW/68.

WELWYN GARDEN 25403

WW-120 FOR FURTHER DETAILS



0-9 with decimals, lit by 6.3v bulb.

- * Assemble units into groups to give countless permutations of numbers.
- * Maximum legibility from a wide angle through uniform intense characters.
- Applications in every industry, for instantaneous readout of anything numerical.
- * Price of £4/5/- includes post and packing.

Automatic Machine

ACE HOUSE, FERRY, ROAD, CARDIFF. TEL. 41456

WW-121 FOR FURTHER DETAILS

® III STATIC INVERTER or NO-BREAK POWER SUPPLY to suit you-



ii

iil

DESIGN

SEPERFORMANCE

ME DELIVERY

SINE AND SQUARE WAVE -UP TO 80 K.V.A.--

INDUSTRIAL INSTRUMENTS

LIMITED STANLEY RD. BROMLEY, KENT Tel. 01-450 9212. Telegrams: Transipack, Bromley

WW-122 FOR FURTHER DETAILS

The new V51 helical range of MEC miniature wirewound potentiometers offers high resolution in very small size. 3.5 & 10-turn units are available. Resistance values range from 22002 3-turn, resolution 0.262%, to 220K 10-turn, resolution 0.017%. 3-turn units have continuous power rating 0.25W, 5-turn 0.5W and 10-turn 1W at 70°C.

Sealed construction, proof against humidity, vibration, shock, altitude and acceleration to meet Def 5011 severities. Prices from 28/- depending on quantity.


Miniature Electronic Components Ltd., St. Johns Woking Surrey Telephone Woking 63621

The smallest helical potentiometer available in UK.

111-9-C

Trimmer Potentiometers Wire-wound Resistors Miniature Switches Elapsed Time Meters

WW-123 FOR FURTHER DETAILS



Trainfortomorrow's world in Radio and Television at The Pembridge College of Flectronics

The next full time 16 month College Diploma Course which gives a thorough fundamental training for radio and television engineers, starts on 24th April 1968.

The Course includes theoretical and practical instruction on Colour Television receivers and is recognised by the Radio Trades Examination Board for the Radio and Television Servicing Certificate examinations. College Diplomas are awarded to successful students.


The way to get ahead in this fast growing industry -an industry that gives you many far-reaching opportunities-is to enrol now with the world famous Pembridge College. Minimum entrance requirements: 'D Level Senior Cambridge or equivalent in Mathematics and English.

			College eford Roa				
Please	send,	without	obligation	n, c	etails	of	the
Full-tin	ne Cou	rse in Ra	dio and Te	elev	ision.		

NAME

ADDRESS

WW-124 FOR FURTHER DETAILS



WINGROVE & ROGERS LTD DOMVILLE ROAD LIVERPOOL

Telephone: Stoneycrof: 2265

LONDON OFFICE: 75 Uxbridge Road : Ealing W.5. Tel: 01-567 7046

WW-125 FOR FURTHER DETAILS

Second Edition PUBLICATION DATE 26th JAN. 1968

176 Pages, Fine Art Paper. 144 Illustrations (including 50 new to this Edition and

176 Pages, Fine Art Paper. 144 Illustrations (including 50 new to this Edition and 14 Cartoons).

Price 15]- (16]- post free), Semi-Stiff cover.

22/6 (24]- post free), Cloth bound Library Edition.

The first edition of Aerial Handbook was published in Oct. 1964 and the 5,000 copies were sold out in just over a year.

This second edition has been delayed until the plans for Colour Television & Multiplex Stereo had matured and could be dealt with from the angles of Transmission and Reception. mission and Reception.

The activities of the B.B.C. and I.T.A. are well covered. Relay Systems, Eurovision, World Satellites and Colour Conversion, Post Office Tower, etc., also receive attention in non-technical terms.

COMIEMIA		
Chapter	No. of	Chapter No. of
	Pages	Pages
1. General Principles	16	7. Indoor Aerials 9
2. Medium and Long Waves	7	8. Diplexers, Multiplexers and
3. Short Waves	3	Splitters
		. boosters and Attendators 10
4. VHF and Band II (FM & Stere	15	10. Transmitters (including Colour
5. Television, Bands I and		11. Relay and Communal Systems 20
(UHF)		12. Questions and Answers 7
6. Television, Bands IV and		Sold by Radio Dealers and Book Shops or in
(UHF)	14	case of difficulty direct from the Publishers:



RANK WHARFEDALE LIMITED. IDLE, BRADFORD, YORKSHIRE. Tel.: Bradford 612552.

WW-126 FOR FURTHER DETAILS

WEYRAD

COILS AND I.F. TRANSFORMERS IN LARGE-SCALE PRODUCTION FOR RECEIVER MANUFACTURERS

P.9 SERIES 10 mm. × 10 mm. × 14 mm. Ferrite cores 6 mm. 472 kc/s operation, Single-tuned I.F.s and Oscillator Coils.

P.55 SERIES 12 mm. × 12 mm. × 20 mm. Ferrite cores 4 mm. 472 kc/s operation. Single-tuned I.F.s and Oscillator Coils.

T.41 SERIES 25 mm. × 12 mm. × 20 mm. Ferrite cores 4 mm. 472 kc/s operation. Double-tuned 1st and 2nd I.F.s and Single-tuned 3rd I.F. complete with diode and by-pass capacitor.

These ranges are available to manufacturers in versions suitable for most of the popular types of Transistors. The Oscillator coils can be modified to enable specific tuning capacitors to be used provided that bulk quantities are required.

OUR WINDING CAPACITY NOW EXCEEDS 50,000 ITEMS PER WEEK

On the most up-to-date and efficient machines backed by a skilled assembly labour force for all types of coils and assemblies.

WEYRAD (ELECTRONICS) LIMITED, SCHOOL ST., WEYMOUTH, DORSET

WW-127 FOR FURTHER DETAILS



It's easier...

to find small components in a transparent raco drawer cabinet

It keeps all your transistors, bulbs, screws, bolts, nuts, etc. VISUAL, ASSORTED AND ALWAYS AVAILABLE



- see at a glance avoids searching
- heavy gauge reinforced steel frames
- transparent, dividable plastic drawers
- self-supporting, standardized units
- stackable or suspendable for speedy erection or alteration into larger sec-
- more than 20 different models
 FOR MODERN AND EFFICIENT STORAGE OF ALL SMALL COMPONENTS
 INSIST ON

raaco

MODEL 36 A £ 4.10.0 For detailed information and Illustrated brochure write to

RAACO (London) Ltd., 52/54 High Holborn, London W. C. 1:

WW-128 FOR FURTHER DETAILS


Bullers CERAMICS

for the ELECTRONIC INDUSTRY


(and Electrical Appliance Manufacture)



Frequelex—for high-frequency insulation.



Refractories for high-temperature insulation



Bullers porcelain for general insulation purposes,

Meticulous care in manufacture, high quality material, with particular attention applied to dimensional precision and accuracy, explain the efficiency and ease of assembly when using Bullers die pressed products. Write today for detailed particulars.

BULLERS LIMITED

Milton, Stoke-on-Trent, Staffs.

Phone: Stoke-on-Trent 54321 (5 lines) Telegrams & Cables: Bullers, Stoke-on-Trent London Office: 6 Laurence Pountney Hill, E.C.4 Phone: MANsion House 9971

WW-129 FOR FURTHER DETAILS

TELETON COMES TO THE U.K.

Already highly successful in Belgium, Germany, Switzerland, Holland, France, and Italy, we now proudly present the finest integrated Solid-State Hi-Fidelity Equipment for your approval. Ultra-modern designs have been created according to European technical standards and popular reexclusively to us by MITSUBISHI Shoji Kaisha of Japan.

Superbly styled in oiled walnut, TELETON Tuner/
Amplifiers include AM/FM Multiplex facilities, comprehensitis floors for the state of the state

sive filters, four inputs and up to fifty watts RMS output, at prices to suit even the most modest pocket.

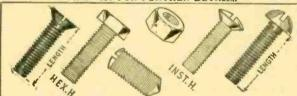
As an example of unsurpassed value, the TELETON SRQ 302X Solid-State AM/FM Multiplex Stereo Tuner with integrated Amplifier (20 watts RMS) is available

There are over fifty TELETON products from which to choose, and these include Stereo Tape Recorders, Radios, Cassette Recorders, Transceivers, Memopacks and Stereo Loudspeaker Systems. Centralised bulk purchasing power enables us to compete most favourably with any Company in the U.K. and our home-based Service Department implements a full 12 months Warranty.

TELETON home-entertainment units are obtainable from most high-class specialist dealers, or from selected wholesalers. Representative brochures and price lists are available to bona-fide trade enquirers, and a comprehensive display of the products may be seen in our Showroom by arrangement.

Telephone or write for further details to:-TELETON ELEKTRO (U.K.) CO., LTD., 66-68 Margaret Street, London, W.1. Telephone: 01-636 6491

WW-130 FOR FURTHER DETAILS



We supply B.A. Screws, etc. in brass, steel, stainless, phosphor bronze and nylon to laboratories throughout the Common-

We can also offer early delivery for many sizes of screws, etc. with Metric Threads.

Please send for List W9/65 (WW)

WALKER-SPENCER COMPONENTS LTD.

5, High Street, Kings Heath, Birmingham, 14.

Telephone: (021 for STD) HIGHBURY 3155 (Sales)

WW-131 FOR FURTHER DETAILS

Your choice of **Live Sockets-**Instantly!

A Lexor DIS-BOARD gives you up to 6 sockets from one power outlet. Portable or permanent fixing, compact units, with safety neon. Over 1,000 socket combinations available from stock. All types of fittings and finishes.

brochure from LEXOR DIS-BOARDS LIMITED, Allesley Old Road, Coventry. Telephone 72614 or 72207



WW-132 FOR FURTHER DETAILS

RECEPTION SETS R220/R220

RECEPTION SETS R220/R220
These comprise two crystal controlled AM receivers and can be operated independent of each other on one spot frequency in the band 60-100 Mc/s.. with built in monitor speaker. They are housed in one metal cabinet, size 21½ x 12½ x 18¾ in, and ready for Immediate mains operation (200-250 x 50 (5.s.). Supplied BRAND NEW in original crate, complete with spares and manual. £20. Carr. 50/-

POWER UNIT TYPE 24 FOR R.216 RE-CEIVER. A.C. operated 100-125 or 200-250 volts 50 c/s. BRAND NEW AND BOXED. £9/19/6. Carr. 10/6

£9/19/6. Carr. 10/6.

FILTER VARIABLE BAND PASS No. 1.

Dual channel unit. each channel has variable slot frequency of 500-900 c/s., 1,200-1,600 c/s., and band pass facility. 600 ohms input and output, monitor input and high impedance output jacks. Standard rack mounting 34in. deep panel. Mains operation 200/250 v. 50 c/s. BRAND NEW. £5/19/6. Carr. 10/-.

HRO TUNING METER. 0-1 ma. New and boxed 25/-. Post 2/-.

BC221

FREQUENCY METER 125 Kc/s. to 20 Mc/s.

This crystal controlled heterodyne fre-This crystal controlled neteroayne lie-quency meter is too well-known to need further description. Those we offer are complete with correct individual calibration book and are carefully tested and guar-£30 anteed. New condition.

Laboratory Standard

Also some less calibration book, in working order. £9/19/6. Carr. 10/-.

V.H.F. SIGNAL GENERATOR
MARCONI TF-801A/1. Covers 10 to 310
Mc/s. (4 bands). DIRECTLY calibrated. Int.
Mod. at 400, 1,000 and 5,000 c/s. Attenuated
or force output. Guaranteed overhauled,
accurate and in perfect working order.
£35. Carr. £1.

BEAT FREQUENCY OSCILLATORS MARCONI TF-19SM. Covers 10 cps. to 40 kc/s. in two sweeps. 0 to 20 kc/s. and 20 to 40 kc/s. Output 2 watts into 600 or 2,500 ohms. Panel meter indicates output voltage. A.C. mains operation 100 to 250 volts. First class condition. Fully tested. £20. Carr. 30/-.

AMERICAN HEADSET TYPE HS-30-U 15/-, postage 2/6.

DISTORTION FACTOR METER MARCONI TF-142E. This instrument measures the percentage of total harmonic measures the percentage of total harmonic distortion in the fundamental frequency range 100 to 8,000 c/s. The lowest scale engraving is 0.05%. Will handle 2 watts (continuous) and will give satisfactory readings with only 1 mW input. Mains operated. Output impedance 600 ohms. Very good condition. £20. Carr. 20/-.

MICROAMMETERS

R.C.A. 0-500 microamps. 2½in. circular
flush panel mounting. Dials are engraved
0-15, 0-600 volts. As used in the American
version of the No. 19 set. BRAND NEW
and boxed 15/n. P. & P. 1/6.

Knobs, Large size 5/ Condenser (3 x 4 mfd.). Post 4/6 12/	AR-88 SPARES	
Condenser (3 x 4 mfd.). Post 4/6 12/	Knobs, Medium size, Set of 8	10/-
	Knobs, Large size	5/6
Major Trans (I.F.) (postage 9/-) 42/-	Condenser (3 x 4 mfd.). Post 4/6	
i idilis i i unis (miri) (parado i)	Mains Trans. (L.F.) (postage 9/-)	42/6

MINIATURE RELAYS 40 v. A.C. coils. Contact assembly 2 makes " and I C.O. 5 amps. Size 2 x 1 ½ x Unused and removed from brand new

MOVING COIL PHONES. Finest quality Canadian with chamols ear-muffs and leather-covered headband. With lead and jack plug. Noise excluding and supremely comfortable. 22/6. As above but supremery commortance. Ze/o. As above but complete with moving coil microphones 25;— DLR-5 Low impedance headphones with attached throat microphone. 12/6. All these items BRAND NEW. Postage extra 2/6.

CINTEL NUCLEONIC SCALERS Nos. 36402 and 36411. Unused with hand-book. List Price £300/£320. Our Price £65.

CRT Type 89D as used in the Cossor 1035 Oscilloscope. Brand New 59/6. P. & P. 4/6.

ADVANCE TEST EQUIPMENT

H1B Audio Signal Generator	£30	0
J1B Audio Signal Generator	£30	0
J2B Audio Signal Generator	£35	0
TT1S Transistor Tester	£37	10
VM76 AC/DC Valve Voltmeter	£72	0
VM78 AC Millivoltmeter (transistorised)	£55	0
VM79 UHF Millivoltmeter (transistorised)	£125	0
These are current production, manufactured	In U	.K.
by Advance Electronics Ltd. (not disco	ntint	req
models). Showing a saving of approximatel	y 33:	1%
on nett trade price. BRAND NEW, all in	origi	nal
sealed carton. Carr. 10/- extra per item.	Spec	ial
offer of 10% discount for schools and to	echni	cal
colleges, etc.		

OSCILLOSCOPE TYPE 13A

Double beam. Time base 2 c/s. to 750 kc/s. Band width up to 5 Mc/s. Calibration markers at 100 kc/s. and 1 Mc/s. Operates from A.C. mains 100 to 250 volts. A completely reliable quality instrument. Supplied fully checked with circuit quality instrument. £22/10/-. Carr. 30/-.

HRO MODEL 5T £30

The octal valve version. In mint condition. Complete with all nine general coverage coil sets covering 50 kc/s. to 30 Mc/s. Instruction Booklet and circuit, but less external power supply. Carriage 30/-. Complete manual available at 30/- extra.

PRICES NOW REDUCED CINTEL EQUIPMENT.
ELECTROLYTIC CAPACITANCE AND INCREMENTAL INDUCTANCE BRIDGE No. 36601
A modern Instrument, all solid state, which accurately measures the capacity of electrolytic condensers from 0.1µF to 1,000µF under operating conditions. Leakage current and polarizing voltage are separately metered. Inductances from 100 mH to 100 H can also be measured with current up to 100 mA. A.C. mains operation. Unused with handbook. List Price 1220. Our Price £70.
WIDE RANGE CAPACITANCE BRIDGE. No. 1864. A matching instrument to the above. All solid state. Mains

WIDE RANGE CAPACITANCE BRIDE. No. 1004.

A matching instrument to the above. All solid state. Mains operation. Measures from 0.002pF to 100µF. Unused with handbook. List Price £250. Our Price £75.

MARCONI TEST EQUIPMENT

PORTABLE FREQUENCY METER TYPE TF.1026
TF.1026/4 2,000/4,000 Mc/s., TF.1026/5 1,800/2,200 Mc/s.,
TF.1026/9 2,425/2,525 Mc/s. £40 each.

WIDE BAND MILLIVOLTMETER TYPE TF.1371

VIDE BAND MILLIOSTI METER TYPE TENDS 30 my in five ranges. 30 c/s. to 30 mc/s. £45. VACUUM TUBE VOLTMETER TYPE TF.1300 A.C. measurement 0.05 to 100 v., 20 c/s. to 300 mc/s. D.C. measurement 0.1 to 300 v. Each over 5 ranges. Will also measure ohms, 50Ω to $5\text{m}\Omega$ in 2 ranges. £45.

measure onms, 50%2 to 5m%2 in 2 ranges. £45.

SENSITIVE VALVE VOLTMETER TYPE TF.1100

100µx to 300 v. A.C. in 12 ranges. 10 c/s to 10 Mc/s. Can also be used as a wide-band amplifier. £50.

DELAY GENERATOR TYPE TF.1415.

Provides sweep-delaying facilities when used in conjunction with the TF. 1330 (series) or similar oscilloscope. Alternatively, it may be used independently as a general purpose delay generator. £35.

delay generator.	
TF.867.A Standard Signal Generator	£200
TF.890.A/1 R.F. Test Set	£150
TF.1020.A/2 R.F. Power Meter	£50
T.F.1066.B/2 U.H.F. F.M. Signal Generator	£200
TF.1067 Hetrodyne Frequency Meter	£65
TF.1102 Amplitude Modulator	€40
TF.1221 Hetrodyne Unit	£125
TF.1274 V.H.F. Bridge Oscillator	£40
TF.1275 V.H.F. Bridge Detector	€40
TF.1350/1 Power Unit for TF.1346/1	€40
TF.1400 Double Pulse Generator	£100
Detailed technical specifications supplied upon requ	
Offered BRAND NEW at fraction of original c	.320

CHARLES BRITAIN (Radio) LTD.

II UPPER SAINT MARTIN'S LANE 01-836 0545 LONDON, W.C.2. Near Leicester Sq. Station. Shop hours 9-6 p.m. (9-1 Thursdays). (Opposite Thorn House) Open all day Saturday.



PORTABLE OSCILLOSCOPE CT.52. PORTABLE OSCILLOSCOPE CT.52.
A compact general purpose instrument with many unusual features. Size 9in. high. 8ln. wide, 6\frac{1}{2}in. deep. Time base 10 c/s. to 40 kc/s. 7 plate sensitivity 40 v. per m. Tube 2\frac{1}{2}in. Frequency compensated amplifier up to 38 dB gain. Bandwidth up to 1 Mc/s. Single sweep facilities. Operates from A.C. mains 100-250 volts, 50 c/s. Complete with all test leads, metal transit case, instruction book and circuit diagram. BRAND NEW. Tested and guaranteed. £22/10/-. Carr. 10/-.

SIGNAL GENERATOR CT-218 (FM/

SIGNAL GENERATOR CT-218 (FM/AM). MARCONI TF 937. Covers 85 Kc/s. to 30 Mc/s. in 8 switched ranges. Effective length of film scale is 50ft. Output level variable in 1 dB steps from 1 μ/V to 100mV (75Ω). Also IV Outputs down to 0.1 μ/V from an outlet at 7.5Ω. Int. mod. at 400 c/s., 1 Kc/s., 1.6 Kc/s. and 3 Kc/s. FM at frequencies above 394 Kc/s. Variable mod. depth and deviation. Crystal calibrator 200 Kc/s and 2 Mc/s. Monitor speaker for beat detection. Fully metered, blower cooled, Panclimatic. A.C. mains 100 to 150 and 200 to 250 volts, 45 to 100 c/s. 17 × 20½ x 17½ in. Weight 117 lbs. Fully tested and guaranteed. Fraction of original cost. £65. Carr. 50/-.

T.C.C. METALPACK CONDENSERS.
0.1 mfd. 500 v. D.C. wkg, at 70°C. Brand new, polythene wrapped, 7/6 doz., or £2 per 100.
T.C.C. METALMITE 350 v. D.C. wkg.
0.1 mfd. (CP37N); 0.05 mfd. (CP35N); 0.91 mfd. (CP32N) all at 5/6 doz. or 32/6 per 100.
SPRAGUE METAL CASED CONDENSERS 0.01 mfd. 1,000 v. D.C. wkg., 5/6 doz., or 32/6 per 100.

T.C.C. VISCONAL CONDENSERS. 8 mid. 800 v. D.C. wkg. at 71°C. CP 152 v. Size 3×13×5in. high. BRAND NEW (boxed), 8/6 each. DUBLIER. 4 mid. 600 v. wkg. CP 130T or similar. 13 x 13 x 42in. high. BRAND NEW (boxed), 4/6 each. All post paid.

STANDARD TRANSFORMERS

Vacuum Impregnated, interleaved, E.S. screen, universal mounting. Size 4×3½ x 2½in. ALL BRAND NEW. 24/- each. 23in. ALL BRAND NEW. 24/- each. Post 4/6. Type I. 250-0-250 v. 80 mA. 6.3 v. 3.5 a., 6.3 v. I a., tapped at 2 a. Type 2. As above but 350-0-350 v.

Type 3. 30 v. 2 a., tapped at 12, 15, 20 and 24 v. to give 3-4-5-6-8-9-10 v., etc. Type 5. 0-6-9-15 v. 4 a. Ideal for chargers.

80 mA.



LOW CAPACITANCE BRIDGE MARCONI TF. 1342. Range 0.002 pF. to 1,111 pF. Accuracy 0.2%. Three terminal transformer ratio arm bridge allows "in situ" measurements. Internal oscillator frequency 1,000 c/s. 12 x 17 x 84jm. Weight 15½ lbs. A.C. mains 200 to 250 and 100 to 150 v. 40-100 c/s. With leads and handbook. ABSOLUTELY BRAND NEW. List Price £120. Our Price £45.

BENTLEY ACOUSTIC

38 CHALCOT ROAD, CHALK FARM, LONDON, N.W.1 THE VALVE SPECIALISTS Telephone PRIMROSE 9090 47 NORFOLK ROAD, LITTLEHAMPTON, SUSSEX. Littlehampton 2043 Please forward all mail orders to Littlehampton

ALL GOODS LISTED BELOW IN STOCK

	ALL GO	JODS LISTEL	D BELOVY IN	STOCK	
OA2 5/-	12BAG 5/-	FOU34 29/6	N78 38 4	UF42 9/-	GET102 4/9 GET103 4/-
OB2 6/-	12BE6 5/3	ECC40 9/6	N339 25/-	UF80 6/9	GET103 4/-
1A70T 7 8	128117 6/-	ECCH1 4	PABC80 7/8	UP85 7/3	GET113 4/-
1C5 4/9 1115GT 7/-	128H7 6/- 1281 17/8 12J7GT 6/6	ECC82 4/6 ECC83 4/6	PC86 9,9 PC88 8/6	UP86 9/- UP89 5/6	GET116 7/6
11.4 9/6	12K5 8/-	ECC84 6'-	PC93 6/9	UF89 5/6 UL41 9/-	GET118 4/6
1L4 2/6 1N5GT 7/9	12K7GT 3/6	FOCHS 5/-	PC97 5/9	UL46 9/6	GET573 8/6
1L4 2/6 1N5GT 7/9 184 4/9	12K8GT 7/9	ECU88 7/-	FC900 9/-	U1.84 6/-	GET587 8/6
1T4 2/6	12Q7GT 3/8	ECC189 9/-	PUC84 6/~	UM80 5/-	GET873 4/-
1U4 5/6	128Q7GT8/-	ECC807 19/9	! L'OCH5 6/9	URIC 6/6	GET887 4/6 GET889 4/6
1U5 5/3 2D21 5/6	19AQ5 5/~ 20D1 13/~	ECF80 7/- ECF82 6/9	PCC89 11/-	UUN 16/6 UVIN 103	
3A4 3/6	20D1 20/5	ECP96 8/6	POU189 8/3	UY21 9/-	GET890 4/8 GET896 4/8
3A5 8/-	20 F2 11/6	Editions 94/	PCF80 7/~	UY41 6/6	GET897 4/6
3Q1 5/3	2014 15/6 20P1 17/6	BUF80512/8	PUFB2 6/-	UY85 5/6	GET898 4/6
3Q5GT 6/6	20Pl 17/6	ECH21 9/6	PCF84 8/- PCF86 8/-	VP4 14/6	MAT100 7/9
384 4/9 5R4GY 8/9	20P3 17/- 20P4 17/8	ECH35 6/-	PCP86 8/- PCP801 8/6	VR105 5/- VR150 5/-	MAT101 8/6
5U4G 4/9	20P5 17/-	ECH42 8/9	PUF802 9/6	WR150 5/- W76 3/6	MAT120 7/9 MAT121 8/6
5V40 8/-	25%60 8/6	ECH183 7/-	L'CF805 9/8	W81M 6/-	MAT121 8/6 OA5 1/9
5 YEGT 5/-	\$0C15 12-	DOMA 6/6	PCF80611/6	W107 10/6	OA5 1/9 OA10 6/6
5%3 7/6 5%40 7/6	30C18 9/8	ECL80 66	PCL81 9/-	W729 10/-	UA47 2/-
	30C18 9/6 30F5 11/6	FA31.82 6/6	PCL92 6/9	X61 6/-	OA47 2/- OA70 3/- OA73 3/-
6AG7 5/9 6AK5 4/9	30 P5 11/6 30 FL 15/-	PULNS 9/-	PCL83 10/3		O 473 3/-
6.4314 16/6	30FL12 15/-	ECL84 12/~ FATL85 11/~	PCL84 8/3 PCL85 8/3	X65 5.6 X66 7/6	OA79 1/9 OA81 1/9
6.4Q5 4/9	301/113 6/-	ECLAS 7/9	1203.80 8/3	X76M 7/9	OA85 1/6
6AT6 3/9	30FL14 12/6 30L15 14/-	EULL800	PEN45 7/- PEN45DD	Y63 5/-	OA86 4/-
6AU6 5/6 6AV6 5/-	30L15 14/-	23/9		mm 4 M	OA90 2/6
GBAB 4/6	30P4 11/6	EF22 6/6 EF36 3/- EF37A 7/-	PEN383 946	TRAN- SISTORS	OA91 1/9 OA95 1/9
6BE6 4/3	30 P4 M R	EF37A 7/-	PEL90013/8	& DIODES	OA182 2/-
68166 6/6	13/-	EF39 5/-	PL33 9/-	201225 10/6	OA200 1/-
6BJ6 7/-	30P12 11/-	EF40 8/9	PL36 9/9	AA129 3/-	OA202 2/-
6BQ7 \ 7/- 6BR7 9/-	30P19 11/- 30PLI 15/-	EF41 9/- EF42 3/6	PLSS 19/9 PLSI 7/6	2N404 6/-	O 1210 9/6
6BR8 8/-	20PT.13 15/-	EF42 3/6 EF50 2/6	PL81 7/6 PL82 5/9	AA120 3/- AC107 3/6	OAZ20012/-
6 BB7 16/8	30PL14 15/-	EF54 6/-	PL83 6/-	AC113 5/-	OAZ20110/6
68W6 7/-	30121.15 15/-	EF80 4/9	PLH4 6/3	AC126 2/-	OAZ202 9/-
6BW7 5-	35L6GT 6/3	EF83 9/9	PL500 13/6	AC127 2/-	OAZ203 9/6
6 BZ6 6/-	35 W4 4/6 35 Z3 10/-	EF86 4 6	PL504 15/- PM84 9/3	AC128 2/- AC154 5/-	OAZ204 9/-
6CINGG 19/6	35Z4GT 4/6	EP89 4/9	PX4 14/-	AC154 5/- AC156 4/-	OAZ205 9/-
6CH8 6/-	35Z5GT 5/6	101791 3/3	PY31 6/8	AC157 5/-	OAZ20710/6 OAZ210 7/-
61°W4 12/-	50B5 63	EF92 2/6	P V 32 10/-	ACIGS 5/- 1	OAZ22413/-
GF1 9/6 GF8G 4/-	50U5 5/9 50L6GT 6/-	EF97 8/-	PY33 10/- PY80 5/-	AC166 5/-	OC19 25/-
6F13 3/6	50L60T 6/- 72 6/6	EF98 9/- NF188 6/8		AC168 7/8	OC22 5/-
(F18 8/6	R5 4 2 R G	EF184 63	EP \$19243 5/_	AC177 5/6 AD140 8/-	OC23 7/- OC24 14/6
6F23 11/6	150 32 14/6	EF801 20/5	PY83 5/8	1 D149 8/-	OC25 5/-
6F24 10/-	H07 11/9	KH90 7/8	PY88 7/3	AF102 18/-	OC26 5 -
6F20 10/-	5763 10/- ACVVP211/-	EL32 3/- EL33 12 -	PY800 8/-	AF102 18/- AF114 4/- AF115 3/-	OC28 5/-
6J5G 3/9	AC/TH110/-	EL33 12 -	PY801 6/- QQV03/10		OC29 16/6 OC30 7/-
636 3/-	AZ31 7/9	101,36 8/9	20/	AF117 3/4	OC35 10/-
6.170 4/9	AZ41 6/6	E1.41 8/-	QV04/7 7/-	AF118 3/-	OC36 7/6
6K7G 1/3 6K8G 3/-	UY31 6/6 DAF91 3/3	E1.42 7/6	R 10 15/-	AP119 3/-	OC38 11/6
6K8GT 7/8	DAF91 3/3 DAF96 6/-	ELSI 8/- ELSI 6/9	R16 34/11 R18 9/6	AF124 7/8 AF125 3/6	OC41 10/- OC42 6/9
GL7GTM 5/6	DD4 10/6	EL84 4/6	R18 9/6 R19 6/9	AF126 7/-	OC43 12/6
6L18 7/6	DF96 6/-	EL85 7/6	TY86F11/10	AF125 3/6 AF126 7/- AF127 3/6	OC44 2/-
6L19 19/-	DH76 3/6	EL86 8/-	U112/14 7/8	AF139 11/-	OC44PM 8/8
6LD20 6/6 6P1 12/-	DK40 10/6 DK91 4 9	EL91 2/6	U16 15/-	AFE78 10/-	OC45 1/9
6P28 25/-	DK92 7/6	ELL80 13/-	U18/20 6/6 U19 40/-	AF180 9/6 AF186 10/-	OC45M 8/- OC46 3/-
6070 5/-	DK96 6/6	EM71 14/-	1122 5/9	AFZ12 5/-	OUS5 22/6
6Q7GT 8/9	DL94 5/8	EM80 5/9	U25 12/6	BA115 2/8	OC66 25/-
6R7G 5/6 68L7GT 4 9	DL96 6/-	EM81 6/9	U26 11/-	BA129 2/8	OC70 2/3
68N7GT 4/6	DM70 6/- DM71 9/9	EM84 6/- EM85 11/-	U31 6/3 U33 13/6	BA130 2 - BC107 4/-	OC71 2/-
6U4GT 9/6	DY86 5/9	EM87 6/6	U33 18/8 U35 16/8	BC108 3/9	OC72 2/- OC73 16/-
6U5G 5/-	DY87 5/9	EY51 6/6	U37 34/11 1145 15/6	BC109 4 6	OC74 8/-
6 VAG 3/6	E80F 24/-	EY81 7/-	1145 15/6	BC113 5/-	OC75 2/-
6X4 3/6 6X5GT 5/3	E80CC 33/- E83F 24/-	EY83 9/- EY84 9/6	1776 4/6	BC115 3/-	OC76 3/-
EVEG 1018	E88OC 12/-	EY86 6/-	1/191 12/- 1/281 8/9	BC116 5/- BC118 4/6	OC77 3/4 OC78 3/-
6/30L2 12/6	E180CC 8/-	EY87 6'-	17282 12 3	BCY 10 5/-	OC78 3/- OC78D 3/-
7B6 10/9	E180F 17/6	EY88 7/6	1301 12/6	BCY10 5/- BCY12 5/-	OC79 8/-
737 7/-	EA50 1/6	EY91 3/-	U329 12 6	BCY33 5/-	OC81 2/-
7O8 6/- 7H7 5/-	EABCH0 5/9	EZ40 6/- EZ41 6/6	17403 6/6	BCY34 5/- BCY38 5/-	OC81D 2/-
7R7 12/6	EAC91 3/3	EZ80 3 9	1'801 18/-	BCY38 5/-	OC81M 5/- OC82 2/3
7 Y4 6/6	EAF42 7/6	EZ81 43	1'4020 6/-	BCZ11 3/6	OC82D 2/6
9BW6 9/6 9D7 7/6	EB34 7/6	GZ33 12 6	UA BC80 5/6	BD119 9/-	OC83 2/-
9D7 7/6 10C1 9/-	EB91 4/9 EB91 2/3	GZ34 10/- GZ37 14/6	UAF42 9/6	BFY50 5/-	OC84 3/- 1
1002 12/-	EBC33 8/-	HABCH0 9/3	1 B41 10 6	REVAS 5/_	OC123 4/6 OC139 12/-
10D2 11/8	EBC41 7/3	HL41DD	1118081 6/6	BF115 2/6	OC139 12/- OC140 19/-
10F1 15/-	EBC81 6/3	19/6	UBF80 5/6	BF154 5/-	OC169 3/9
10F3 8/-	EBF83 7/-	11 L421) D8/-	ITBF89 5 9	BF159 5/-	OC170 2/6
10F9 9/-	EBF83 7/- : EBF89 5/9	HN309 26/6 KT36 29/1	UBL21 9/- UC92 5/6	BF163 4/- BF167 2/6	OC171 3/4
10P13 14/6		KT41 19/6	UCC84 8/-	BF167 2/8 BF173 2/8	OC172 4/- OC200 5/-
10P14 15/6	EC52 43	KT61 12/-	UCC85 6/6	RFIRA 9/-	OC200 5/-
12 Ad 5/-	EC54 6/-	KT63 4/-	UCF80 8/3 1	BY100 3/6	OC202 5/6
12AO8 8 - 12AD6 9/-	ECN6 11/8	KT88 27/6 KTW61 5/9	UCH21 9 -	HY234 4/-	OC208 5/6
12AD6 9/- 12AE6 7/6	EC88 10/6 EC91 4/-	KTW61 5/9 KTW6212/6	UCH42 8/6 UCH81 6/-	HY236 4/- HY238 4/-	OC205 7/6
12AT6 4/8	EC92 6/6	KTW63 5/-	UCL82 7/-	BYZ12 5/-	OCP71 27/6 ORP12 15/-
12AUG 4/9	ECC32 4/6	MILL.D612/8	UCL83 9/6	BYZ13 5/-	P346A 2/-
12AV6 5/9		MU14 4/-	UCL83 9/6 UP41 7/9	BYZ13 5/- CG12E 4/-	

ATCHED TRANSISTOR PACKS:

OCS110/2-0031, 7/16, 1-00-22/0/2-0032, 8/6; 1-00-44/2-00-45, 8/6. Set of 3-00-83, 8/6.
yes LT15 (A013, A0134, A0137, A0120). 13/66. Post 6d.

Il gools are new, first quality brands only, and subject to maker's full guarantee. We do not andle manufacturers' seconds nor rejects, which are often described as "new and tested" at have a limited and unreliable life.

erras of business: Cash with order only. Post/packing file, per fieth. Orders over \$5 post/packing free. All orders cleared ou day of receipt. Any parcel insured sgalinst damage in anadt for only 6d, extra. Callers welcome flue-file, 5-530 p.m. 8at 9 a.m.-1-p.m. Complete standard or only standard and components with conditions of sale, price 6d.



We are the TOWER PEOPLE

Floodlights, aerial arrays, flue stacks:

we support them all cheaply, handsomely and efficiently.

We are accredited manufacturers of the 'Tubewrights' range of tubular steel tripoles, towers and headframes. Heights from 20ft. to 155ft. Alternatively we will design towers for any special requirement. Warning! We are habit-forming. Customers tend to standardise on our towers.

Unifab Structures - the Tower People - provide uplift, easy on £. s. d.

Unifab Structures Ltd

Gale Road, Kirkby Industrial Estate. Liverpool. Phone: 051-546 3401.

WW-137 FOR FURTHER DETAILS

TRANSFORMERS COILS CHOKES

LARGE OR SMALL QUANTITIES TRADE ENQUIRIES WELCOMED

SPECIALISTS IN

FINE WIRE WINDINGS

MINIATURE TRANSFORMERS
RELAY AND INSTRUMENT COILS, ETC.
VACUUM IMPREGNATION TO APPROVED STANDARDS

ELECTRO-WINDS LTD.

CONTRACTORS TO G.P.O., A.W.R.E. L.E.B., B.B.C., ETC.

123 PARCHMORE ROAD, THORNTON HEATH, SURREY
01.653.2261 CR4.8LZ EST. 1933

WW-138 FOR FURTHER DETAILS

DUAL-IN-LINE SOCKETS

- NEW CHEAPER VERSION AVAILABLE -

In addition to the well known 314-AG 3A and 316-AG 3A

Rastra can now offer the cheaper

314-AG 6 D-2

316-AG 6 D-2

ASK US FOR PRICES AND OUR NEW CATALOGUE

BODY: Black Phenolic

CONTACTS: Spring Temper Beryllium Copper, Tin Plated

Electronics Ltd., 275/281 King Street, London, W.6. Tel: RIV 2960

WW-130 FOR FURTHER DETAILS

(ELECTRONICS) LEADING LONDON'S COMPONENT SHOPS

Tel: 01-580 4534/7679 & 53 TOTTENHAM COURT ROAD, LONDON, W.1

Open 9-6 p.m. Monday to Saturday inclusive.

Open Thursday until 7 p.m.

ALL POST ORDERS TO DEPT. WW 268, 25 TOTTENHAM CT. ROAD, LONDON, W.I



SPECIAL OFFER
OF GARRARD
DECKS

Modernise your old radiogram with one of these latest

Model 3000 with Sonotone 9TAHC Stereo Cartridge AT60 Mk. I less cartridge AT60 Mk. II less cartridge SP25 Mk. II less cartridge LAB80 Mk. II less cartridge Mono Cartridge 12.6 extra. Stereo Cartridge 12.6 extra.

TEAK FINISH PLINTES with perspex cover 6 gns. (For LABSO 8 gns.). P. & P. 5/-. Agents for Thorens, Dual, Coldring. Prices on request.





LINEAR AMPLIFIERS

Latest A.C. Mains Models offering highest quality at modest cost.

nignest quality at modest cost.

LT86. All Transistor 12 watts Stereo. Inputs for Tuner, Gran., allke. Separate Bass, Treble, Balance and Volume Controls. £15/15/r. Carr. 7/6. Teak case £3/10/- extra.


PTA15. All Transistor. 15 watts Mono. Inputs for Tuner, Grane, Mike, Guitar Bass, Treble and two yourse controls. £15/15/r. Carr. 7/6. Teak case.

£3/10/- extra.

a for Tuner, Grane, Bass. Treble and Volume controls.

LT45. 2 VALVE 5 watta Mono. Inputs for Tuner. Gram., Bass, Troble and Volume controls: £6/19/6. Carr. 5/6. Metal cover 15/- extra. Full details sent on request.

mA. dia.



EAGLE SUBSTITUTION BOXES

2 27

22, nml. With lea and chips. 21/-. 1 & P. 2/-. OM.G. Two Resistance

ranges.
Low: 15 ohm
to 10 Kohm (1
watt resistors).
High: 15 K ohm to 10 meg. ohm
resistors). Selects 24 separate r
With leads and elips, 29/6. P.

AERIALS. TV/UHF/VHF/STEREO CRESTA Room Aerial Band 1/11/111. Cream or black. 25/-.

CRESTA ROOM over a series of the control of the con

MULTIMETERS



TMK 500 30.000 opv. £9/19/6. TTC Model 1030 50,000 opv £9/19/8 TTC Model 1031 100,000 opv £9/19/8 Also stockists of Avo, Nombrex. Eagle etc. Test equipment, P. P. 3/6.

SELECTOR DRIVE



ceistro-for continue.

tdeat window displays,
ing lamps, models, etc.
12 v. or 24 v. D.C. Brand
new and boxed, 12/6.
P. & P. 216. Many more



For the Stereo enthusiast Multiplex Adaptor for Stereo Radio reception, £5/19/6 extra.

ONLY FROM LIND-AIR



SINCLAIR PRODUCTS

MICROMATIC RADIO, KIT ONLY 49/6, P. s. P. 2/6. MICROMATIC RADIO BUILT. ONLY 55/6. P. s. P. 2/6. MICRO FM. KIT—£5/19/6 complete. P. s. c. 2/6. Z.12 III-P.1 AMP and PRE-AMP £4/9/6. P. s. P. 2/6. STERRO 26 Control Unit. £9/19/6. P. s. P. 2/6. P. 23. Mains Power Bupply Unit. £3/19/6. P. s. P. 2/6. P. 23. Mains Power Bupply Unit. £3/19/6. P. s. P. 2/6.

MAGNAVOX-COLLARO 363 TAPE DECKS

The very latest 3-speed model—11, 31, 71 l.p.s. available with either 2 track or 4 track lead. Peatures include: Pause control: digital counter: fast forward and rewind; new 4 pole fully screened induction motor; interlocking keys. 33rc of top plate 131 x 11 x 35m. deep below unit plate. For 200/250 v. A.C. mains 50 c.p.s. operation. New unset and fully guaranteed.

2 track model.

£13/9/6

MARTIN TAPE PREAMPLIFIERS

FOR USE WITH ABOVE TAPE DECKS. 2 track model 214/19/6; 4 track model, 215/19/6. Carriage and packing 7/6

2-3 WATT AMPLIFIER

£10/10/0 Carriage and Packing 7/6.

An ideal basis for building your own portable record player. Just add speaker and turntable and you will have an above-average model for a mere fraction of the cost. 2-3 wat printed circuit, with control panel on ilying lead. On, OFF, TONE CONTROL AND VOLUTIE, colourful executeeon. British valves: EZ80, EGL82 and composite installation boulded. Fries. 2-17.1/4.

booklet. Price £3/17/6 P. & P. 3/6.



	, ,	
TRANSIS-	OCP71 10/8	AF127 9/6
TORS	NT721 15/-	AF139 10/-
OC3 6/-	ST723 10/-	AF186 17/6
OC16 20/-	ST140 4/-	AFZ11 17/-
OC23 15/-	8T141 6/-	AFZ12 12/6
OC28 12/8	V62R 6/-	ASY26 6/6
OC22 10/-	V64R 6/6	MAT100 7/9
OC24 17/6	V68R 7/-	MAT101 8/6
OC25 9/6	V1050A 6/-	MAT120 7/9
OC29 15/-	VI520P 10/-	MAT121 5/6
OC35 12/6	V1530P 10/-	Valves
OC36 12/6	V13020P 8/-	EL84 6/6
OC41 6/-	V6020 LP 8/~	EF86 9/6
OC42 5/-	V6030 10/-	EY86 9/6
OC44 5/-	BFY50 8/6	DY87 9/6
OC45 2/6	BFY51 7/-	ECC83 6/6
QC/6 19/6	BFY52 6/-	ECC81 5/6
OC70 4/-	BYZ12 10/-	EABC80 8/6
OC71 4/-	BYZ13 10/- BCY33 7/6	UL84 8/6
OC72 5/-		UF41 10/6
OC73 8/6		UY41 7/8
OC75 6/-		EZ80 8/6
OC76 5/-	BCY38 .9/6 BCY39 12/6	EZ81 6/6
OC77 7/-	BCY12 7/8	PCC84 7/6
OC78 5/-	AC107 14/6	PCL85 9/6
UC78D 5/-	AC127 9/-	PCL82 8/6
OC81 5/-	ACY17 8/6	PCL86 9/6
OC81D 5/-	ACY 19 6/6	KT66 25/- KT88 27/6
OC82 6/-	ACY20 5/6	D V86 9/6
OC123 11/6	ACY21 6/-	EBC33 8/6
OC139 8/-	ACY22 4/6	DE96 6/6
OC140 10/-	AP102 18/-	DAF96 6/6
OC170 6/-	AF114 7/-	DAP96 0/6
OC171 7/-	AF115 6/8	DF96 7/6
OU200 7/8	AF116 7/-	PY81 6/6
OC201 12/6	API17 5/-	PL81 10/6
OC202 18/o	AF118 17/6	PY33 13/6
OC203 10/6	AF124 10/-	PL36 11/6
OC204 15/-	AF125 10/-	
OC2205 15/-		Diodes
OC:106 19/6	AF126 10/-	OA5 4/6

PROFESSIONAL ELECTRIC INSTANT

Ideal for model makers, home repairs, electronics, radio, TV, etc. Unique features include interchangeable tips, extension barrels, confortable grip with trigger control. "U" shaped 3jin, but to minimise wear, light beam is automatically directed on tend of bit when ON/OFF friger is in use, 85 watt element with special ventilation. Complete with 2-pin, 5 amp, plug 320-250 volta. Spares available. 49/6 plus 2/6 P.P.

AUTO	TRAN	SF	ORMER	S		
Input 0-	200. 2	20.	600 w.	26	9	6
240 v. Out			1,000 w.	£9		0
240 V. Out	put ago		1,500 w.	£15	15	0
50w.	£1 7	6	2,000 w.	£18	10	0
75 w.	£1 17	0	3.000 w.		10	0
100 w.	£2 5	0	4,000 w.		18	0
150 w.	£2 15	0	0.30 v. 1			
200 w.	£3 5	0	0.30 v. 1	2011031		
300 w.	£4 5	0	0.30 v. 2	amp.		
400 w.	£4 19	6	0.30 v. 3	amp.	42	1-
500 w.	£5 9	6	Pos	t Ext	PR.	

	KANSFORMERS	
Input 200-25		
24 v. 3 amp.		€2 12 6
24 v. 5 amp.		£3 15 0
24 v. 8 amp.		£5 5 0
24 v. 12 amp		£6 15 0
Post extra.		

Mains and Output Transformer Lists available We have a complete range of new and old types of Valves, Transistors and Diodes. Lists available on anniles for.

www.americanradiohistory.com



ADMIRALTY B.40 RECEIVERS

Just released by the Mifristry. High quality 10 valve receiver manufactured by Murphy. Coverage in 5 bands 650 Kela. 30 Mels. 1/E. 300 Kels. [neorporates 2 B.F. and 3 J.F. stages, bombpass tilter, moise limiter, crystal controlled B.F.O. calibrator, 1.F. output, etc. Built-in speaker, output for phones, Operation 150/230 volt A.C. Size 184 in, x 164, New Light 114 lbs. Offered, in good working condition, 222/10/e-carr. 30/. With cheqit daymans. Also available B41 L.F. version of above. 15 Kels-700 Kels. £17/10/e, carr. 30/-.

COLLINS TCS **TRANSMITTERS**

Prequency range 1.5-12 Mc/s. in 3 bands. Employ 7 valves, or 1625 PA. 1625 Buffer, 1625 Mc/s. is 3-12 A 6 Osc. R.T. or C.V. F. O. or provipion for Xtalg, incorporates plate and aerial-correct screes. Require ext. P.S.1. Offered in excellent condition, 8/19/6. carr. 1b/-. £8/19/6. carr



TWO-WAY RADIOS

SUPERB QUALITY, BRAND NEW & GUARANTEED

3 TRANSISTORS £6/15/- PAIR. 10 TRANSISTOR £22/10/- PAIR. 4 TRANSISTORS £6/19/6 PAIR 13 TRANSISTOR 500 MW 2-channel 5 TRANSISTORS £7/10/- PAIR 30 Gas. PAIR.

TRANSISTOR 28 12/6 IS TRANSISTOR I WATE 2-channel £35
TRANSISTOR DELUXE PAIR.

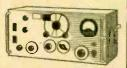
LAFAVETTE £12 10/- PAIR. POST EXTRA.



MARCONI TEST EQUIPMENT

EX-MILITARY ERCONDITIONED TF 1446 STANDARD SHINAL GENERATORS, 35 ke/s-25 Me/s-£25, cart. 30/s. TE-250. "Q" BETER. BRAND NEW, COMPLETE WITH ALL ACCESSORIES. £75.

arr. 304-. L. F. 195M. BEAT FREQUENCY OSCILLA-FOIL. 0-40 ke/s, 200/250v. A.O. £20. Carr. 30/-. All above offered in excellent condition fully ested and checked.



POWER RHEOSTATS

xing, 1in, dia, shafts. Bulk quantities available. 10/25/50/100/250/500/1000/1500/1500/2500 or 5000 ohms, 14/8. 25 WATT

10/25/50/100/250/500/1000/2500 or 5000 olims, **21**/-. P. & P. 1/6, 1/5/10/25/50/100/250/500/1000 or 2500 olims, **27**/6, P. & P. 1/6,



SOLARTRON CD7115.2. BEAM OSCIL-LOSCOPE

SOLARTRON MONITOR OSCILOSCOPE TYPE 101.

An extremely high quality oscilloscope with time base of 10 µ/sec. to 20 m/sec. Internal 7 amplifier. Separate mains power supply 200/250V. Supplied in excellent condition with cables, probe, etc., as received from Ministry £8/19/6. Carriage 30/.



PRINTED

Five assorted printed circuit boards with transistors, diodes, resistors, condensers, etc. Guaranteed minimum 20 transistors. Ideal for experimenters. 5 Boards for 10/+.
P. & P. 2/+.

MODEL ZOM CHECKER

It has the fullest cap-icity for checking on A B and Ico. Equally idjustable for check-Ing diodes, etc. Spec.: A: 0.7-099.67. 0-50 microamps.

0.5mA. Resistance for diode 200 Ω —1 MEO. Supplied complete with instructions, battery and leads, \$5/19/6. P. & P. 2/8.

TE-65 VALVE VOLTMETER



High quality instrument with 28 ranges.
D.C. volts 1.5-1,500 v.
A.C. volts 1.5-1,500 v.
Resistance up to 1,000 megolims.
220/240 v. A.C. opera-

Complete with probe and instructions £15. P. & P. Additional Probes available; R.F. 35/-; H.V. 42/6.

T.E. 40 HIGH SENSITIVITY A.C. VOLTMETER

10 meg. input 10 ranges; .01/.033/.1/.3/10/30 0. R.M.S. 4cps..1.2 Mc/s. Decibels—40 to +50 dB. Supplied brand new complete with leads and intructions. Operation 230v. A.C. £17/10/-. Carr. 5/-



UNR-30 4 BAND COMMUNICATION RECEIVER

Covering 550 Ke/s-30 Me/s. Incorporates variable BFO for CW/88B reception. Built in speaker and phone jack. Metai cabinet. Operation 220/240v. A.C. Supplied brand new, guaranteed with instructions. £12/10/-, Carr. 7/6,



LAFAYETTE LA-224T TRANSISTOR STEREO AMPLIFIER



19 transisors, 8 diodes, IHF inusic power 30 watts at 8 ohms. Response 30-20,000 ±2. dB at 1 w. Detortion 1% or less. Inputs 3 n.V and 250 mV. Output 3-16 ohms. Separate L. and R. volume controls, Treble and bass controls, Stereo phone jack, Brushed administration, gold anodized extraded front panel with complementary, metal case. Size 10 lin. v3 fg. n. v. 7 gl. n. Operation 116/230 volt A.C. 225. Carr. 7/6.

GARRARD DECKS

8RP12 player, mono or stereo	£4 4	0
1000 changer, mono or stereo		Ř
2000 changer, mono or stereo	£6 19	6
A50 Mono or stereo	£7 17	6
3000 changer, mono or stereo	£7 19	6
3000 Sonotone stereo	£8 19	6
AT6 Mk. II mono or stereo	68 10	6
A70 Mk. II less cartridge	£12 12	Ö
A70 Mk. 11 Sonotone stereo	£14 14	Ō
LABSO II, changer, less cart	£24 0	0
401 Transcription Deck	£27 0	0
All plus 5 + P. & P.		



AVOMETER

Supplied in excelfully tested and checked. Complete with prods, leads and instructions, ladds 47A £9/19/6
Model 7 £13/10 0
liodel 8 £18/0/0
Model 9 £20 0 0
P. & P. 7/6 each.

SINCLAIR EQUIPMENT Z12. 12 watt amplifier 89/6

PZ4.



Unit Power 8: STEREO 25. Preamplifier £9/19/8
Q.14 Speakers £6/19/8
Milcromatic Hadio
Kit. 49/8
Hulit 59/8 Biero Fbi Ra £5 19/6

SPECIAL OFFER Supply, Stereo 25

Variable Voltage TRANSFORMERS

Brand new, guaranteed and carriage paid. High quality construction. Input 230 v. 50-60 cycles. Output full variable from 0-260 volts. Bulk quantities available 1 amp. $-24\cdot10^{j-1}$: \$5 amp. $-25\cdot17/6$: \$ amp. $-29\cdot10^{j-1}$: \$5 amp. $-29\cdot10^{j-1}$: \$10 amp. $-29\cdot10^{j-1}$: \$20 amp. $-29\cdot10^{j-1}$: \$10 amp. $-29\cdot10^{j-1}$:

	SILICON RECTIFIERS	
	200 v. P.f.V. 200mA	2/6
	200 v. P.I.V. 6 anip	5/6
- 1	400 v. P.I.V. 3 amp	7/6
	1,000 v. P.I.V. 5 amp	7/6
0	400 v. P.1.V. 6 amp	5/6
44.	400 v. P.I.V. 8 amp	7/6
	1,000 v. P.L.V. 650 mA	6/6
(E.)	800 v. P.I.V. 500mA	5/8
	800 v. P.I.V. 5 amp	7/6
	400 v. P.I.V. 500m.K	3/6
- 1	70 v. P.I.V. k amp	3/6
	150 v. P.I.V. 165ntA	1/-
	150 v. P.I.V. 25 umps	
	700 v. P.I.V. 100 amp	
	Discount for quantities. Post	extra.

THRYSISTORS SILICON CONTROL RECTIFIERS


400	P.I.V.			7/6
200	P.1.V.	ō amp.		 15/6
400	P.1.V.	5 amp.	 	 17/6

S.T.C. I WATT ZENER DIODES

BRAND NEW, LIST 17/6 cach. Available 2.4/2.7/3/3.9/4.3/13/16/18/20/30/33 v. 5/- each type. P. & P. extra.

AMERICAN RECORDING TAPES

AMERICAN RECORDING
First grade quality American
tapes. Brand new and goaranteed. Discounts for quantities.
3ln. 225tt. L.F. Acetate 4/31ln. 800ft. L.F. Acetate 4/31ln. 800ft. Std. plastle 8/6
6ln. 900ft. L.P. Asylar 15/5lin. 1,800ft. D.P. Mylar 15/5lin. 1,800ft. L.F. Acetate 12/6
6-1. 1,800ft. L.F. Acetate 12/6
6-1. 1,800ft. Std. plastle 8/6
7ln. 1,800ft. L.F. Acetate 12/6
7ln. 1,800ft. L.F. Acetate
7ln. 1,800ft. L.F. Mylar
7ln. 3,600ft. L.F. Mylar
7ln. 3,600ft. L.F. Mylar
7ln. 3,600ft. T.F. Mylar
7ln. 3,200ft. T.F. Mylar Postage 2/-. Over £3 post paid



Reufer j.-track. As fitted to Collaro Mk. IV and Studio Decks. High imp. record play back, low imp. crase. Brand new. 19/6 pair. MINIFLUX j.-track set of 3, 29/8. Post extra.

MAGNAVOX 363 TAPE DECKS 3 speed. 17-37-71 ipt. Carr. paid. 2-track £10/10/-: 4-track £13/10/-; 2-track Btereo £13/10/-.

R.C.A. AR88 SPEAKERS

8in., 3 ohm speakers in metal case. Black crackle finish to match our 88 Receivers. Available Brand New and Boxed with leads. 59/6, carr. 7/6.

* TRANSISTORISED FM TUNER *



TRANSISTOR
HIGH QUALITY
TUNER SIZE
ONLY 6in. x 4in. x
21in. 3 1.F. stages.
Double tuned discriminator, ample
output to feed most

amplifiers. Operates

buttery. Coverage 68-108 Mc/s. Ready
dy for use. Fautastic value for money.
P. & P. 2/6.

STEREO MULTIPLEX ADAPTORS 5 Gns.



F.M. WIRELESS MICROPHONE

94-104 Mc/s. Transistorised Operates from 9 v, battery, Complete with additional secret tie-clip microphone List £12/10/-. ONLY £6/15/-. P. & P. 2/6.

TRANSISTORISED TWO-WAY TECEPHONE INTERCOM

Operative over amazingly long distances. Beparate call and press to talk buttons. 2-wire connection. 100% of applications. Beautifully finished in chory. Supplied complete with batteries and wall brackets. £5/19/6 pair. P. & P. 3/6.



G. W. SMITH & Co. (Radio) Ltd.
3-34, Lisle St., W.C.2.
ALSO SEE OPPOSITE PAGE

Send S.A.E. for full lists. Other ranges available. Please include postage.

Special quotations for quantities.

CLEAR PLASTIC METERS



Type MR.38P. 1 21/32m. square fronts.								
$\begin{array}{cccccccccccccccccccccccccccccccccccc$	b amp 22/6 3V. D.C. 22/6 10V. D.C. 22/6 20V. D.C. 22/6 20V. D.C. 22/6 180V. D.C. 22/6 180V. D.C. 22/6 180V. A.C. 22/6							
500mA 22/6 1 amp 22/6	VU meter 35!-							
50μA 39/6 50-0-50μA 35/-	20n. square fronts. 20V. D.C							

Type MR.45P.	2in. square fro
50μA 39/6	1 20V. D.C.
50-0-50µA 35/-	50V. D.C
100μΑ 35/	300V. D.C.
100-0-100µA 32/6	15V. A.C
500μA 27/6	300V. A.C.
lmA 25/-	8 meter 1n
5mA 25/-	VU meter
10mA 25/-	l amp. A.C
50mA 25/-	5 amp. A.C
100mA 25/-	10 amp. A.C

Type Bib. ozi.	Titte nde	ale Hones.	
50μA		10♥. D.C	
50-0-50µA	57/6	20 V. D.C	
100µA		50 V. D.C	
100-0-100µA	47/6	300 V. D.C	
500µA	37/6	15V. A.C	32/6
1 mA	32 6	300 V. A.C	32/6
5mA	32/6	B Meter 1mA	
10mA	32/6	VU Meter	55/-
59mA	32/6	l amp. A.C.°	32/6
100mA	32/6	5 amp. A.C.	32/6
500mA	32/6	10 amp. A.C.*	32/6
1 amp	32/6	20 amp. A.C.*	32/6
5 amp	32/6	30 amp. A.C.°	32/6

Twne MR S5P. 41in. v 41in fronts.

white present our stames	Admir money.
50µA 69/6	15 amp 45/-
50-0-50µA 69/6	30 amp 45/-
100µ/ 59/6	10V D.C 45/-
100-0-100µA 59/8	20V. D.C 45/-
200µА 55/-	50 V. D.C 45/-
	150V. D.C 45/-
500μΑ 49/6	
500-0-500μA 49/6	300 V. D.C 45/-
1mA 45/-	15V. A.C 45/-
1.01 mA 45/-	300V. A.C 45/-
5mA 45/-	VU meter 69/6
10mA 45/-	1 amp. A.C. 45/-
50mA 45/-	
100mA 45/-	5 amp. A.C. 45/-
	10 amp. A.C. 454-
500mA 45/-	20 amp. A.C. 45/-
1 amp 45/-	
5 amp 45/-	30 amp. A.C. 45/-
Type MR.65P. 3lin. x 3	sin, irones.

Type MR.65P.	. 3lin. × 3lin. fronts.					
50µA		20 V. D.C 3				
50-0-50µA		50V. D.C 3.				
100μΑ		150V. D.C 3				
100-0-100μΑ		300V. D.C 3. 15V. A.C 3				
500μA 1mA		50V. A.C 3				
5m A		150V. A.C. 3				

300V. A.C. 500V. A.C. VU meter 1 amp. A.C.* 35/-5 amp. A.C. 35/-10 amp. A.C. 35/-20 amp. A.C. 35/-30 amp. A.C. 35/-

BAKELITE PANEL METERS

25/-

25/-

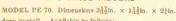
20 amp. A.C. 25/-



Moving Iron, all other moving coil.

Type MR.65.	3 in. squa	re fronts.
25µA	65/- 1	50 amp 29/6
50µA	42/6	5V. D.C 29/6
50-0-50µA	42/6	10V. D.C 29/6
1004A	39/6	20V. D.C 29/6
100-0-100µA	39/6	50V. D.C 29/6
500µА	35/-	150V. D.C 29/6
500-0-500µA	35/-	300V. D.C 29/6
1mA		30V. A.C 29/6
1.0.1mA	29/6	50V. A.C 29/6
5mA		150 V. A.C 29/6
10mA	29/6	300V. A.C.* 29/6
50mA	29/6	1 amp. A.C. 29/6
100mA	29/6	5 amp. A.C. 29/6
500mA	29/6	10 amp. A.C. 29/6
lamp	29/6	20 amp. A.C. 29/6
5 amp	29/6	30 amp. A.C. 29/6
15 amp		50 amp. A.C. 29/6
30 amp	29/6	VU meter 49/6

NEW RANGE OF "SEW"



50-0-50 microamp 49/6 1 100 microamp 49/6 3 100-0-100 microamp45/-	0 mlcroamp 42/6 milliamp 39/6 00 volt A.C. 39/6 U meter 55/-

AFAYETTE HI-FI STEREO HEAD TE-20RF SIGNAL GENERATOR PHONES



Air Cushioned headband \$ 501 rubber ear pads \$ Frequency response. 25 to 15,000 cycles. \$\text{High}\$ High sensitivity. Impedance \$\text{somplete}\$ with all cables, wires, overhead junction box and 3-connection plug. 79/6. P. & P. 2/6.



Accurate wide range signal generator cover-ing 120 ke/s-260 Mc/s. on 6 bands. Directly calibrated. Variable R.F. attenuator R.F. attenuator Operation 200/240 v. A.C. Brand new with instructions £12/10/-



CATALOGU

- * ELECTRONIC COMPONENTS
- * TEST EQUIPMENT
- * COMMUNICATION EQUIPMENT
- * HI-FI EQUIPMENT

We are proud to introduce our first com-prehensive catalogue of Electronic Components and Equipment. Over 150 pages, fully illustrated, listing thousands of items, many at bargain prices. Free discount coupons with every catalogue. Everyone in electronics should have a CODY.

AVO CT.38 ELECTRONIC MULTIMETERS



0/110/200/250 v. A.C. Brand new £7/10/-.

High quality 97 range instrument which measures A.C. and D.C. Voltage Current, Resistance and D.C. Current Dish. D.C. current 194.6-25 amps. Ohms: 0-1,000 meg.D. A.C. volts 100 mV. 250 v. (with R.F. measuring head up to 260 Me/s.). A.C. current 194.6-25 amps. Power output 65 microwatts-6 watts. Operation 0/110/200/250 v. C. Supplied in perfect condition complete with circuit, lead and R.F. probe \$2.5. Carr. 15/-AVO CALIBRATION TEST UNIT TYPE CT.155. For use with CT.38 Multimeter. Gives 7 standard voltages 250 mV./1 v/ 2.5 v./10/25/100 v. A.C. and 250 mV./1 v/ 2.5 v./10/25/100 v. A.C. and 250 millivolta D.C. from internal standard cell. Operation P. & P. 10/6.

MULTIMETERS for EVERY purposes



NEW MODEL 500, 30,000 O.P.V. with overload protection, mirror scale. 0 / .5 / 2.5 / 10 / 25 / 100 / 250/3000/1000 v. D.C. 0/25 / 100 / 25 / 10

TE-900 20,000Ω/VOLT GIANT MULTIMETER Gin. full view meter. ULTANT MULTIMETER
film, full view meter,
2 colour seale, 0/2.5/10/
250/1,000/5,000 v. A.C.
0/2.5 | 12.5 | 10 | 50
250/1,000/5,000 v. D.C.
0/50µA | 1 | 10 | 100
0 mA | 10 amp. D.C.
02K/200K/20. MEG.
0HM g19/10/6 P. 02K/200K/20. MEG. OHM. £12/19/6. P. & P. 5/-.



| MODEL | TE.80. | 20,000 | O.P.V. | 0/10/50/100/500/1.000 | v. | A.C. | 0/5/25/50/250/500/ | 1.000 | v. | D.C. | 0-50μA | 5/50/5000M | A. | 0/6/60K/650 | K/6 meg. £4/17/6. P.P. 3/-

MODEL TE-70. MODEL TE-70. 30,000 O.P.V. 0/3/18/560/300/ 600/1.200 v. D.C. 0/6/30/ 120/600/1.200 v. A.C. 0/30μA/3/30/300 mA. 0/16Κ/160Κ/1.6M/16 Meg. Ω. £5/10/~. P. & P. 3/~.



to

MANY OTHER MODELS AVAIL ABLE FROM AS LOW AS 39/6.

NEW LAFA TETTE HA700 AM/CW/SSB AMATEUR

8 valves, 5 bands incorporating 2 MECHANICAL F1LTERS for exceptional selectivity and sensitivity. Frequency coverage on 5 bands 150-400 Kc/s., 550-1.600 Kc/s., 1.6-4.0 Mc/s. 4.8-14.5 Mc/s., 10.5-30 Mc/s. Circuit incorporates R.F. stage, aerial trimmer, noise limiter, B.F.O. product detector, electrical bandspread, 8 meter, slide rule dial. Output for phones, low to 28 Ω or apeaker 4 or 8 ohms. Operation 220/240 volt A.C. Size 73 in. x 15 in. x 10 in. Supplied brand new and guaranteed with bandbook. 36 GNS. Carr. 10/-. 8.A.E. for leader.



LAFAYETTE MODEL HA-500 SSB/AM/CW 80 THROUGH 6 METRE RECEIVER



New outstanding Ham Bands only receiver covering the 80/40/20/15/10/6 metre bands. Incorporates 10 valves, product detector, two mechanical filters, 8 Meter, dual conversion on all bands, drystal calibrator. B.F.O. noise limiter, acrial trimmer, 1.F.s., 2:08 Me/s. and 455 Ke/s. Output 8 ohms and 500 ohms. Operations 220/240 volt A.O. Supplied brand new and guaranteed with handbook 42 Gns. Carr. 10/-, 100 Ke/s. ervstal. 357. with handbook crystal, 35/--

(RADIO) OPEN a.m. 6 p.m. every day Monday to Saturday. Trade sup-Prione: GERRARD 8204/9155 Cables: SMITHEX LESQUARE 3-34 LISLE STREET, LONDON, W.C.2 plied.

TRANSISTOR STEREO 8 +



A really fird-class Hi-Fi Stereo Amplifter Kit. Uses 14 transistors giving 8 watts push pull output per channel (16W. mono). Integrated pre-amp. with Bass, Trebe and Volume controls. Buttable for use with Ceranic or Crystal cartridges. Output stage for any speakers from 3 to 15 ohms. Compact design, all parts supplied including drilled metal work, Chr-Kit board, attractive front panel, knobs, whre, solder, nuts, bolts—no extras to buy. Simple step by step instructions enable any constructor to build an amplifier to be proud of. Brief Specification: Freq. response ±34IB, 29-29,000 c/s. Bass boost approx. to +142IB. Treble cut approx to +146B. Negative feedback 18dB, over main amp. Power requirements at 26V. at .0 amp.

Amplifier Kit £
Power Pack Kit £
Cabinet (as 'Illus.)
Located Offer—£14/10/0, post free if all £9/10 0. P. & P. 4/6 £2 10/0. P. & P. 4/-£2/10/0. P. & P. 5/6

cult diagram, construction details and parts list (free with 1/8 (8.A.E.).

kit) 1/6 (8.A.E.).

3-VALVE 4 WATT USING ECCAS, EL84, E239 VALVES for A.C. mains 200/240 v. # Heavy duty double-wound mains transformer with electricated screen. A Separate base, treble and volume controls, giving fully variable boost and cut with minimum insertion loss. # Heavy negative feedback loop over 2 stages ensure high output at excellent quality with very low distortion factor. # Suitable for use with guidar, microphone distortion factor. # Suitable for use with guidar, microphone distortion factor. # Suitable for use with guidar, microphone and valves are brand new. # Very clear and catched and complete and valves are brand new. # Very clear and catched and valves are brand new. # Very clear and catched and valves are brand new. # Very clear and catched and valves are brand new. # Very clear and valves with 100 %, success. # Supplied complete with valves, output transformer (3 ofms only), secrenced lead, when outs, bolts, solder, etc. (No extras to buy). PRICE 79/6. P. & P. 6/-. Comprehensive circuit diagram, practical layout and parts list 2/6 (free with kit).

ATORS. Large selection of 2, 4, 6, 12, and 32 volt. Nor 8/6: Sync. 10 -, P. & P. 1/6 per vibrator, S.A.E. with al

S.T.C. SILICON AVALANCHE HALF-WAVE | RECTIFIERS AS, 508 AF, 6 amps. 960 P.I.V. 10s. List 50/s. OUR PRICE 8/6. Post free

10/14 WATT HI-FI AMPLIFIER KIT

stylishly finished mon-A stylishly finished mon-aural amplifier with an output of 14 watts from 2 EL84s in push-pull Super reproduction of both music and speech, with negligible hum. Separate imputs for mike and gram allow records and announcements to follow each other. Emily output frausformer, to transformer 3-15Ω spea



match 3-15Ω m. and 2 independent vol-and 2 independent vol-sum controls, and separate bases controls, and cut. Valve 2 EL84s. parts). All parts sold separately ONLY £7/9/8 Also available ready built and tested complete nput sockets. £9/5/-, F. & P. 8/6.

3-VALVE AUDIO AMPLIFIER MODEL HA34



3-VALVE AUDIO AMPLIFIER MODEL HA34

Designed for Hi-Fi reproduction of records. A.C. mains operation. Itealy built on plated heavy gauge metal clusses, size 72in. w. x 4in. d. x 4jin. h. Incorporates ECC83, EL54, E280 valves. Reavy duty, double wound mains transformer and output transformer natched for 3 ohm speaker, separate bass, treble and volume controls. Negative feedback line. Output 4½ watts. Front panel can be detached and leads extended for remote mounting of controls. The HA34 has been specially designed for us and our quantity order cuables us to offer them complete with knobs, valves, etc., wired and tested for only £4/5/-, P. & P. 6/5.

BRAND NEW 8 OHM LOUDSPEAKERS 88. 64in. 15/-; 8in. 22/6; 10in. 27/6; 7×4in. 16/-; 27/6; E.M.I. 8×5in. with high flux magnet 21/-; 31×8in. with high flux ceramic magnet 42/- (15 olim

19×6in. 27/6; E.M.I. 8×5in. F. 19 and the sense of the se E.M.), 34in. HEAVY DUTY TWEETERS. Powerful ceramic magnet. Available in 3, 8 or 15 ohns. 15/-, P. & P. 2/s.

HIGH GAIN 4-TRANSISTOR PRINTED CIRCUIT

AMPLIPIER KIT Type TA1

Peak output in excess of 1½ watts. • All standard British
components. • Built on printed circuit panel, size 6×3in.

Generous size driver and output transformers. • Output
transformer tapped for 3 ohm and 15 ohm speakers. • Transistors (GET 114 or 81 Mullard OC81D and matched pair of OC81

o/p). • 9 voit operation. • Everything supplied, where, battery
clips, solder, etc. • Comprehensive easy to follow instructions and circuit diagram 2/6 (Free with Kit). All parts sold
separately. SPECIAL PRICE 45/c. P. & P. 3/-. Also ready
built and tested 52/6. P. & P. 3/-.

FM/AM TUNER HEAD

FM/AM TUNER HEAD

Reautifully designed and precision engineered by Dormer and Wadsworth Ltd. Supplied ready fitted with twin .0005 tuning condenser for AM connection. Presigned FM section covers 85-102 Me/s. 1.F. output 10.7 Me/s. Complete with ECCSS (61.12) valve and full circuit diagram of tuner head. Another special bulk purchase enables us to offer those at 27/6 cach. P. & P. 3/-. Order quickly? Limited number also available with P. & P. 3/-. Order quickly? Limited number also available with MATCHED FAIR AM/FM IF. 2. Compressing 1st 1.F. and 2nd L.F. discriminator. (466-5c/s/10.1 Me/s). Size 1in. x 1lin. x 2/lin. H. Will match above tuner head. 11/- pair. P. & P. 3/-.

4-SPEED PLAYER UNIT BARGAINS

QUALITY RECORD PLAYER AMPLIFIER MK. II A top-quality record player amplifier employing heavy duty double wound mains transformer. ECNS3, ELS4, EZS0 valves, Esparate bass, treble and volume controls. Complete with output transformer matched for 3 ohm speaker. Size 7in, w. x 3in, d. x 6in, h. Ready built and tested. PRIOE 696. F. & F. A. A. C. ALSO AVALLABLE mounted on board with output transformer and speaker ready to it into cabinet on rights. PRICE 69/6.

HARVERSON SURPLUS CO. LTD. 170 HIGH ST., MERTON, LONDON, S.W.19 Tel: 01-540 3985

S.A.E. all enquiries. Open all day Saturday (Wednesday I p.m.)

PLEASE NOTE: P. & P. CHARGES QUOTED AP-PLY TO U.K. ONLY. P. & P. OVERSEAS ORDERS CHARGED EXTRA

likinsons FOR RELAYS



P.O. TYPE 3000 AND 600

BUILT TO YOUR REQUIREMENTS-OUICK DELIVERY COMPETITIVE PRICES—VARIOUS CONTACTS DUST COVERS—QUOTATION BY RETURN

ARGE STOCKS OF MINIATURE SEALED RELAYS, DETAILED LIST ON REQUEST

KEY SWITCHES (3 position)
4 C Non Lock/4 C Non Lock, 16/6.
4 C Non Lock/6 C Lock, 20/-.
2 C Lock/2 C Lock, 12/6.
4 C Lock/1 C Lock, 17/6.
Stop/4 C Lock, 12/6.

Many office types Low Capacitance 8 C Muirhead, 17/6. Stop/2 C Lock, 7/6. All Stop/4 C Non Lock, 10/6. Post 2 C Lock/6 C Lock, 17/6. 1/6 All

2 C Lock/0 C Lock, 17/6. 1/6 MAINS TRANSFORMERS. Output 300 0-330 volts, 250 mA, 6.3 volts, 9 amp., 25/- Post 6/AUTO TRANSFORMERS by S.T.C. Totally enclosed C-core type. 110/250 volts. 8 tappings. 50 cycles. 1,000 watts. Size $6\frac{1}{2} \times 5\frac{3}{6} \times 5\frac{1}{6}$ in, £4. P. 10/6.



MAGNETIC COUNTERS, with zero reset 230 v. A.C. or 110 v. Vecder Root 6 fig. 65/- ea. Counting Insts. flush type 48 v. D.C. 90/- ea., post 3/-.
P.O. STANDARD RAGKS 6ft. U channel sides drilled

P.O. STANDARD RACKS 6ft. U channel sides drilled for 19in. panels, heavy angle base 130/- cge. 20/-. LIGHT TYPE 5ft. high £5.

JACK PLUGS. 2 Points, with screw-on cover, 2/6, post 9d.
PO.201 with cord, 3/-, post 1/6;
P.O. 310, 3 Point, 4/6, post 9d.

PLUG-1N RELAYS, Londex 4 change-over HD contacts 28 v. D.C. or 240 v. A.C. with base and cover,

RELAYS. 24 volt D.C.

944 with Dust Cover, 12/6 each TRANSISTORS ASZ 20 7/6 ea. GET 875 special low gain selection 6/- ea. 28002 15/- ca. V30-30P 15/-ea. Diode 8X645 15/-ea.



METERS GUARANTEEO. Complete list available Microamps 0/100 2 jm. MC 40,-Microamps 0/100 2 jm. MC 25/-Microamps 0/500 2 im. MC 35/-Militamps 0/500 2 jm. MC 37/6 Milliamps 0/500 2 jm. MC 35/-Milliamps 0/500 3 jm. MC 54/-Amps 0 5 2 jm. MC 33/6 Milliamps 0/500 3 jm. MC 34/-Amps 0 5 2 jm. MC 37/6 Volts 0/20 2 jm. MC 37/6 Volts 0/20 2 jm. MC 37/6 Volts 0/20 2 jm. MC 35/-Williamps 0/50 3 jm. MC 35/-Williamps 0/500 3 jm. MC 35/-Williamps

With tone adjuster, 7/6.

With tone adjuster, 22 in. dia. Bakelite case, 10/6. Post 2/-.

case, 10/6. Post 2/-.
SUBMINIATURE MICRO SWITCHES
HONEYWELL 11SM1-TN13. S.P.D.T.
Size; .781in. × .250in. × .356in., 6/6 cach. MICRO SWITCH. Burgess MK4BR, robust die cast casing 8/6 each. Post od.

casing 8/6 each.

WILKINSON (CROYDON) LTD. LONGLEY HOUSE LONGLEY RD. CROYDON SURREY

VAN	L	A				-	-	TIER	KDAM	i, HO	LLAN	
					TRANS			LIP.	F _I	I _{ab} O	Noise	Price
oe number	PNP/ NPN	Vole	V _{cb} Volt	Veb	mA	mA	mW	H/e H213	Mhz	nA 10µA	dB J2	5
1613	2 2	50	75 75	7	500	15	3 W 10	0-120	75 100	IOHA	18	£1 1
1893	N N	100 65	120	7		00	5 W 4	10-120 10-120	75 120	10μA 2μA	8	13
2102 2926-or	N	- 18	18	5	100			0-180 15-470	200	500 500	2, 8	5
2926-gr 3053	N	40	60	5	700	00	5 W 5	0-250	100	250	-	£1 0
3054	N	55	90	7	4 A 15 A	2 A 7 A		25-100 20- 70			-	£1 9
3055 3702	N P	60 25	40	5	200	5	300	50-300 00-300	100	100		6
3704 3707	2 2	30 30	50 30	6	30	5	310 10	00-400	20	100	5	8
3866	N	55(28)	55	3,5	400 200	20	5 W	50-150	800 250	5mA	6	£3 13 8
3903 3904	N	40	60	5	200	5	310 10	00-300	300 200	-	5	8 9
3905	P	40 40	40 40	5	200	5		50-150 00-300	250		4	9
3906 14124	N	25	30	5	200 200	5		20-360 20-360	300 250	50 50	5 4	8
14126 14284	P	25 25 25 25 25	25 25	5	100	5	250	35-150	10	100 50	_	5
14286	N P	25 25	30 30	6	100	5		50-600 50-600	20	50	mare.	5
14288 14292	N	12	30	2	50 5 A	5 3 A	200 100 W	12dB 20- 70	800	500 2mA	6	£2 0
14347 15034	N	120	140 55	5	6 A	6 A	83 W	20- 70	2,8	6000°		18
15036	N	50 15	70 40	5	8 A 200	6 A		20- 70 30	400	_		18
C100 C183	N	5	5	5	50	Charles .	100	75-150 25-500	150 300	-		8 5
С107Ь	2 2	45 20	45 20	5	100	5	300	25-500	300	_ i _	2	4
0108b 0109c	N	20	20	5	100	5		25 -5 00	300 150		- 3	4
2147b 2148b	N	45 20	45 20	5	100	5	200	25-500	150	1	- 1	3
C149c	2 2	20 45	20 45	5	100	5		40-900 40-500	150 300	0.2	2	2
C1716 C172c	N	20	20	5	100	5	200	150-900 150-900	300 150	0.2	2	2 6
C184c	2 2	30 140	45 140	5	100	5	1270	25-120	80	10	_	11
SY79	N	120	120	5	30 I _c	T _b	300 P.	30-150 Hfe	100 Ft.	F _{cb} O	Noise	Price
ype number	PNP/ NPN	Vee	V _{eb} Volt	V _{eb} Volt	mA	mA	mW	H213	Mhz 200	nA 100	dB	£1 12
D7011 dual JE340	N/P	30 300	50 300	5	300 500	15	2 × 1 W 20 W	30-240	10	Au ₀ 001	=	17 £1 6
JE370	P	30 40	30 40	1	3 A 3 A	2 A 2 A	25 W	25- 40 25- 40	4	Αμ001 Αμ001	= = :	£1 16
JE371 JE520	N	30	30	4	3 A	2 A .	25 W 25 W	4 0 - 60	4 4	100µA	=	£1 11
IJE521 IP53394	N	40 25	40 25	5	3 A	5	310	35-170	300	100	- 3	5 8
IP56517	P	40 60	40 60	4 5	100 6 0 0	5	310	90-180 90-270	200 390	50 50	. 3	9
IPS6531 IPS6534	P	40	40	5	600	5 2 A	310 10 W	90-270 30-150	260 40	50 50μA	3	10
IP14 IP24	N	60 70	80 70	7 9	4 A 2 A	500	10 W	19-136	5	250µA	-	17
1818	Ñ	13	25	3	30	4	200	20dB/ 1000Mhz		500		
\$2219	N	30	30	5	800	100	3 W	40- 75 40- 75	100	500 500	= =	6
52905 0233	PN	30 18	30 18	5	100	25	IW	90-300	60	250 10µA	- 2	13
0310	N	35 40	35 40	2, 5 2, 5	4 A 700	2 A 200	29 W	70 -350	100	250	=	10
0314	N	40	40	1, 4	4 A	2 A	29 W 5 W	20-120 40-200	1	10μA 250	= = :	13
0317 0319	N P	40	40	2, 5 2, 5	700 700	200	5 W	35-200	100	250	-	18
0360	N	70	70	4	700 700	200 200	5 W	40-200 70-350	100	500 500	_	13
10361 10362	N P	70 70	70	4	700	200	5 W	35-200 20- 70	100	500	_	£1 11
103 63	7 7	70 60	70 60	4	15 A 7 A	7 A 5 A	35 W	35-175	15	-	_	€3 (
10406	P	50	50 50	4	700 700	200 200	I W	20-200 70-350	100	250	=	11
104 07 10408	N	90	90	-4	700	200	1 W	40-200 50-250	001	250 250	=	1!
40409 40410	N P	90 90	90 90	4	700 700	200	3 W	50-250	100	250	_	£1 :
40411	N	90	90	-peak	30 A	15 A	150 W	35-100 R _{bb}		1.02-0	vOb ₁	Pric
Uni-Junction Transistors	Volt.	mA	ont.	Amp.	μA 25	mA 8	m₩ 450	K-oh 4.0-	ım	nA 12μA	Volt 3	£1
2N2160 2N2646	30 30	70 50		2	25 25 5	6	300 300	4.7-9	9.1	50	6,5	11
2N4870 TI543	30 30	50 50		2	5	2	300	4.0-		10	3	1:
			SILI	CON S	EMICO	NDUC	TORS					4
Field Effect Transistors Type Number n/p	Vdg nel Volt	Vds	Vgs	lg ,	ldss	lgss	Pc mV	v	Yfs umhos	Ft Mhz	Cap.	Pr
Chan	nel Volt 25	Volt 25	7.5	mA IO	mA 2-20	nA 2	200	2,	000- 6,500	100	8/4	1
2N3820 P	20	20	7.9	10	0.3-15 3-30	20	200 500	2,	800-5,000	10	32/16 20/5	£1 1
2N4360 P MPF102 N	20 25	20 25	8.0	. 10	2-20	2	200	2,	000- 7,500	100	7/3 7/3	
MPF103 N	25 25	25 25	2.5 3.5	10	1-5		200	0	1,500-5,500	20	7/3	- 1
MFP104 N MPF105 N	25	25	4.5	10	4-16	- 6	20		,000- 6,000 ,300- 6,500		7/3 6/2	

Lask Radio

CONSTRUCTORS BARGAINS



THE SKYROVER DE LUXE

7 transistor plus 2 dione supernet, 6 wavebana portable receiver covering the 10th Medium Waveband and Short Waveband 31-94M and airo 4 separate switched bundspread ranges, 13M., 16M., 19M., and 25M., with Band Spread Tuning for accurate Station Selection. The coll pack and tuning heart is factory assembled, wired and tested. Superhet, 470 keys Muliard Transistors. Uses 4 U2 batteries. 6in. Ceramic Magnet P.M. Speaker, 500 MW Output. Telescopic Aerias and Ferrite Rod. Acriai. Tone Circuit. In wood cabinet, size 11½ x 6½ x 3m., covered with wealballe material, plastic trim and handle. Car aerial socket fitted.

Can now be built tor £8.19.6 Post b/- extra.

H.P. Terms: (6f.-deposit and 11 monthly payments of 12/9
Total H.P.P. 110/0/3.

Data 2/6. Refunded it you purchase parcel. Four U.J. batts. 3/4 extra. All components avail, sep. A simple additional circuit provides coverage of the 1100/18060M. Long Waveband. All necessary components with construction data. Only 10/- extra. Post Free. This conversion is suitable for receivers already constructed.

TRANSISTOR FM TUNER CHASSIS

Fully tunable—range 88 to 108 Mc/s. Completely when on printed circuit. 10.3 Mc/s. IF. 6 transistors and 3 diodes. 80s motion tuning drive. 82s $6\frac{3}{7} \times 4 \times 2\frac{3}{2} m$. Operates from any 5 v. D.C. source. Full data and circuit.

LASKY'S PRICE £6.10.0 Post 5/- extra.



μA

MULTIPLEX ADAPTOR

Now you can enjoy stereo sound with the FM Tuner above. Brief spec.: MPX input sensitivity 100mV. Output 150 mV. Self powered by a 9 x.battery. 4 transistor and 6 diode circuit. Mize 5 lin. x 2 lin. x lin. Also suitable for use with other FM tuners with MPX input.

LASKY'S PRICE 99/6 Post 5/6.

PACKAGE PRICE IF BOUGHT TOGETHER £11.11.0. Post 5/-.

LASKY'S PANEL METERS

Precision made in clear plastic HIOKI of Japan. Each meter boxed and fully guaranteed with all fixing nuis and washers. Sizes are of front panel. Spec. quotes for quantities. Add 1/6 post on each.

stone bances above dunte	is for quantities,	Add 1/0 post	on each.
TYPE KR-5. 3 x 21 in. (illus.) 100uA		47/6
	32/6 500µA		37/6
	32/6 1 mA 8	3 Meter	39/9
TVDE MY 994 MI			



OW/ U	
TYPE MK-38A lin. square	
1 mA DC	22/6
5 mA DO	
loo w per	22/6
100 V. DO	22/6
500µA	29/6
100μ λ	27/8
3 mA S Meter	29/6
	10010
TYPE KR-65 32 x 3in.	2010
TYPE KR-65 32 x 3in.	
TYPE KR-65 32 x 3in.	36/-
TYPE KR-65 32 × 3in. 2 mA DC	36/- 35/-
TYPE KR-65 32 × 3in. 1 mA DC 5 mA DC 300 V DC	36/- 35/- 35/-
TYPE KR-65 32 × 3in. 2 mA DC 5 mA DC 300 V DC 100 µA	36/- 35/- 35/- 49 6
TYPE KR-65 32 × 3in. a mA DC 5 mA DC 300 V DC 100 µA 500µA	36/- 35/- 35/-
TYPE KR-65 32 × 3in. 2 mA DC 5 mA DC 300 V DC 100 µA	36/- 35/- 35/- 49 6

TYPE MK-45A 2in. square	
1 mA DC	25/-
5 in A DC	951-
300 V DC	25/-
DU0/LA	05/-
1 mA 8 Meter	35/-
TYPE MK-65A, 3in, square	00
TYPE MK-65A, 3in. square	
TYPE MK-65A, 3in. square 1 mA DC 5 mA DC	36/-
TYPE MK-65A, 3in. square 1 mA DC 5 mA DC 300 V DC	36/- 35/-
TYPE MK-65A, 3in. square 1 mA DC 5 mA DC 300 V DC 500μA	36/- 35/- 35/- 39/6
TYPE MK-65A, 3in. square 1 mA DC 5 mA DC 300 V DC	36/- 35/-

STUDIO DECKS

MAGNAVOX 363 TAPE DECKS

The very latest 3 speed model—1‡, 3‡, 7‡, i.p.s. available with either ‡ track or ‡ track head. Features include: pause control: digital counter; knowed and rewind; new 4 pole fully screened induction motor; interlocking keys. 8½ of top platic particles and the second particles and the second particles are second particles. For 200, 250 v. A.C. mains 30 c.p.s. operation. New unused and fully guaranteed.

LASKY'S PRICE & track £10.10.0 Carriage and

LASKY'S PRICE track \$13.9.6 Packing 7/6 extra

SPECIAL FOR OVERSEAS CUSTOMERS—the new Magnavox-Cellaro 363 Deck for I 56 or 00 e.p.s. mains now available, prices as above. Post to any part of the world. 35.

NEW MARTIN TAPE RECORD REPLAY AMPS.

fow available from stock—for use with the Magna track model. LASKY'S PRICE £14/19/6 Carriage & LASKY'S PRICE £15/19/6 Packing 4/6 extra

207 EDGWARE ROAD, LONDON, W.2 Tel.: 01-723 3271 Open all day Saturday, early closing 1 p.m. Thursday

33 TOTTENHAM CT. RD., LONDON, W.1 Tel.: 01-636 2605 Open all day, 9 a.m.—6 p.m. Monday to Saturday

152/3 FLEET STREET, LONDON, E.C.4 Tel.: FLEet St. 2833 Open all day Thursday, early closing 1 p.m. Saturday

ALL MAIL ORDERS AND CORRESPONDENCE TO: 3-15 CAVELL ST., TOWER HAMLETS, LONDON, E.1 Tel.: 01-790 4821

SPECIAL INTEREST ITEMS!

TWO BAND TRANSISTOR CAR RADIO BARGAIN! MODEL CR-62

A new high-quality imported all-transistor superied car radio that really breaks the quality price barrier. Unique features of this set are the four M/W band station are of this set are the four M/W band station which you yourself set to your overiet builtons which you yourself set to your overiet builtons—this is in addition to full M/W conver over 100-300 kefs. (If frequency 455 km) Externally adjustable aerial trimmers ensure maximum output. Bix transistor (including one drift type) and one diode circuit provides powerful 2 W. nutput. The set is adjustable for use on either pos. or neg. ground 13 v. systems (external line tuse fitted). Standard mounting size 6[x 6]x 25[x 25]x 25[x 25]

LASKY'S PRICE £9.19.6 Post 5/-.

6 x 4in. elliptical 8Ω dynamic speaker, 17/6 extra—Post FREE.

SPECIAL OFFER-LOCKING CAR AERIAL

Model 83003 five section 40in, extension heavy chrome telescopic wing mounting type with unique locking device to protect the antenna when closed. Complete with mounting bracket, lead and plug and two "keys."

LASKY'S SPECIAL PRICE 39/6 Post free with the Royal CR-62. Sep. Post 2/d-

FOR THE RECORDING ENTHUSIAST VOICE ACTUATED MICROPHONE

MODEL B 5001

MODEL B 5001
This new voice actuated microphone is designed for use with tape recorders with tacillities for remote control. The microphone is fitted with a three position switch allowing normal hand remote control, voice sensitivity action and or. The degree of voice or sound level required to operate the recorder can be adjusted. The microphone is self powered by one 9V (PP3 type) battery giving 6 to 10 hrs. operating time. Super sensitive 6 transitor circuit. Strong black plastic case. Length 7j ins. Designed for hand-held use or lying flat. Fitted with 2.5 and 3.6 mm, piugs for fitting polarised models.

LASKY'S PRICE £6.19.6 Post 3/6.

EXPORT TTC B4002 FM WIRELESS MIC.

Highly sensitive—suitable for either static or mobile use. Signal can be picked up by any FM radio or tuner which receives frequencies between 90-104 Mc/s. over several hundred yards. Size only $3\times2\pm1$ Hi. du leather case). Operates on one FP3 type battery. Complete with neck cord, elip-on dynamic extension mike $(1\times2\times2)$ Hin) and battery,

LASKY'S EXPORT PRICE £6.19.6 Post Free. Anywhere in the World. TTC 13/500. More powerful version of above—size $71 \times 12 \times 2$ in. Operates on the PP3 type battery. LASKY'S PRICE 12 Gns. Post Free, Anywhere in the World.

MICROPHONE BARGAIN STC MODEL 414

A high quality omni-directional moving coil microphone—suitable for use with sound reinforcement and P.A. systems: tape recorders, transistor amplifiers, etc. Attractive grey moulded case for free standing or hand-held use—size 21×21×21m. Complete with 6ft. screened cable. New and unused in maker's cartons—fully guaranteed.

Type A. Low, Imp. 200Ω . LASKY'S PRICE 21/19/6 Post 2/: Type B. High imp. $50 \text{ K}\,\Omega$. LASKY'S PRICE 22/5/-.

MUSICASSETTES

There are now over 200 Musicasette titles available—Jazz-Pop-Shows-Classics-on Philips, Mercury, Pontana, C.B.S., Pye, Reprise, Chess, W.B., Kama Sutra, Page 1. Send S.A.E. for full

NEW INTERNATIONAL TAPE

0.	FAMOUS AMERICAN MADE	BRAND	TAPE AT RECORD LOW PRICES	
3in.	microsage taipe, Librit.	20/16	5fin. Long play. 1,200ft. Acetate	
3ln.	Message tape, 225ft.		57in. Standard play, 850ft. P.V.C.	12/6
Sin.	Message tape, 300ft.			11/6
3lin.	Triple play, 600ft. Mylar		5% in. Triple play, 2,400ft. Mylar	45/-
4in.	Triple play, 900ft. Mylar		5 in. Long play, 1,200ft. Mylar	15/-
	Dauble play, Poole, Mylar		7ln. Standard play, 1,200ft. Acetate	12/6
5ln.	Double play, 1,200ft. Mylar	15/-		12/6
ola.	Long play 900ft. Acetate	TO/a		19/6
5in.	Standard Play, 600ft. P.V.C	8/6		
5in.	Triple play, 1.800ft. Mylar			25/-
53 in	Double play, 1.800ft. Mylar		7in. Long play. 1.800ft. Acetate	15/-
o tim.			7in. Triple play, 3.600ft. Mylar	50/-
	1/- Post extra pe	reel; 4 re	els and over Post Free.	001

High Fidelity Audio Centres

42 TOTTENHAM CT. RD., LONDON, W.1 Tel.: 01-580 2573 Open all day Thursday, early closing 1 p.m. Saturday

118 EDGWARE ROAD, LONDON, W.2 Tel.: 01-723 9789 Open all day Saturday, early closing 1 p.m. Thursday

WW-140 FOR FURTHER DETAILS

www.americanradiohistory.com





Radio askv

DON'T MISS THIS!

HAVE YOU GOT YOUR COPY OF OUR GREAT "35th Birthday" CATALOGUE - FREE WITH OUR COMPLIMENTS

Printed in large 16 × 11 in. modern magazine format the "Birthday Pictorial" contains thousands of different items from our vast stocks of Radio, Hi-Fi, TV, Test Gear, Components, Communications and other equipment.

PLUS many bargain offers and prices exclusive to Lasky's

AND in addition every copy of the "Birthday Pictorial" is numbered and automatically enters you in our great "Birthday Draw" with over \$100 in Gift Vouchers to be

All goods shown in the "Birthday Pictorial" are All goods shown in the Bitthday Pictorial are available over the counter from any of our branches—or by post to any address in the U.K. or overseas—bringing the benefits of shopping at Lasky's to you in

SECOND REPRINT ISSUE NOW AVAILABLE

-just send your name, address and 6d stamp for postage only.

A MUST FOR EVERY ELECTRONICS & HI-FI ENTHUSIAST!

RECORD PLAYERS



B.S.R.

AUTOCHANGERS NEW LOW PRICES

Laskys Radio

1933-1968

STATE OF SERVICE TO VI

Fully guaranteed complete with cartridge and stylus

NEW-B.S.R. UA70 (Illustrated 4 speed mains autochanger superb modern styling at unazingly low price.

LASKY'S PRICE £9/19 6 (ex cartridge)

GARRARD AUTOCHANGERS

AT60 Mk. 1 AT60 Mk. 11 3000 LM with stereo eartridge A70. Lab. A 35010/Stereo Lab. A on plinth	£12 £8 £17 £14 £15	19 19 17 19	6 6 0 6 6	A1000 A2000 GARRARD BASES WB1 £3 16 3 WB2 CLEARVIEW PERSPEX COVERS WB1 £3 17 0 WB2		5	0 0 11
TRANSCRIPTION MOTORS		-		SINGLE PLAYERS			
WARRARD 401	£27	19	0	Auto, start and stop. Complete w	its la	pick-	up
GARRARD Lab. 80, Mk. H			0	and crystal cartridge.			
CONNOISSEUR				EMI with Stereo cartraige	£3	19	6
Craftsman II				COLLARO Junior 4-speed	£3	9	6
Craftsman III	222	4	6	GARRARD SRP12	€4		6
1.ENOO GL68		i	9	GARRARD SRP10 mains model			6
LENCO GL68			7			19	
LENCO G88			Ó	GARITARD SEP10 tatt. model		19	6
LENCO GL70			8	GARRARD SP25 Light Utable	£9	19	6
LENCO (199	£21		5	GARRARD SP25 Heavy t/table	210	19	6
THORENS TD135 I	£26	5	0	(Garrard SP25's are ex-cartridge)			
THORENS TD135 II	£40	5	8	PHILIPS AG/1016	£12	12	0
THORENS TD194 II		5	8	BRAUN PC4L Stereo	£8		6
THORENS TO150	£20		-			10	0
All other current me	dole 1	D M G	ilable	Postage on all above 5/2 extra	a		

DEMONSTRATION STUDIOS

Lasky's High Fidelity Sound Centres

24 Tottenham Court Road, W.1 and 118 Edgware Road, W.2 are London's most comprehensive High l'skleilty Bound Centres, designed to provide a real "Home-from-Home" for the discerning Hi-Fi Enthusian. There you can see, hear and compare any combination of the finest quality equipment; our experienced staff are on hand to help you plan a complete system and to select the equipment most suitable to your requirements. In addition we are often able to offer considerable cash savings when you choose a complete system.

PACKAGE DEALS

A Latky's "Package Deal" allows you to purchase the complete Audio System of your choice at a worthwhile cash saving. We shall be pleased to quote our "Package Deal" price for any selection of equipment of your own choice. Send us details of your requirements. H.P. and Easy Credit Terms can be arranged on "Package Deals."

COMMUNICATION RECEIVERS

NOW AVAILABLE FOR THE FIRST TIME IN GREAT TWO NEW TRIO RECEIVERS BRITAIN. MODEL JR-500SE

MODEL JK-3005E is made especially to cover the amateur lands and utilises a crystal controlled double heterodyne circuit for extra sentility and stability. Brief speci, Covers all the amateur bands in 7 separate ranges between 3.5 and 29.7 Me/s. Circuit uses 7 ralves, 2 transistors and 5 diodes plus 8 crystals; output 8 and 500 ohm and 500 ohm planes jack. Special doubles: Chystal controlled oscillator • Varlable BFO • VFO • AVC • AVL • 8 meter • 88B+W • 8 stand-by switch • special double gear disid drive with direct reading down to 1 kH • 0. Reuton control socket for collection.

nnection to a transmitter. Audio output I wait. For use on styling and outrol layout—incided in dark grey. Unbined guaranteed, comp. with instruction numbed and service data.

LASKY'S PRICE £61.19.0

Carriage and Packing 12/6.

MODEL 9R-59DE

Brief spec.: 4 band receiver covering 560 Ke/s to '30 Me/s continuous and electrical band sprend on 16, 16, 20, 40 and 80 metres. 8 valve plics 7 shode circuit. 4/8 ohm output and phone lack. Special leadures; 8815-CW

ANL

Variable BFO

Brequency 465 Ke/s

audia output 1.0 W


Variable RF and AF gain controls. For use on 115/201

V A.C. Mains. Beautifully designed control tayout fluished in light grey with dark grey case, 1981: 7.716

Which dark grey case, 1981: 7.716

With dark grey case, 1981: 7.716

Weight and the special controls. with dark grey case, size: 7×15× 10in. Weight 19 lbs. Fully guaran-teed, comp. with instruction manual



LASKY'S PRICE £36.15.0

TAPE RECORDERS

JUST ARRIVED - FANTAVOX TAPE CASSETTE PLAYER

This machine is the first of its type and is designed specimently to replay pre-recorded tape cassettes made for the PILLLIPS and other cassette systems. The cassette is simply slipped into the machine and is immediately ready to play—each cassette alvesover 40 minutes: play—(twin track), no loss of time in rewinding simply turn cassette over. Constant tape speed 1½ lea. Only two controls off/play and vol. Pully transistoried, powerful vol., built-in speaker, socket for personal earpiece. Operates on 6 peninght batts. Very attractively styled shockproof plastic cabinet size 61×4½ 2lms, with wrist strap. Compiler with carpiece and latteries. There are now over 200 misskassette titles available. JAZZ. POP. 81G OWS and CLASSIGS—this machine silows you to play the masic of your choice anywhere—anytime.

LASKY'S PRICE £9.19.6 Post 5/-.



OUTSTANDING VALUE-THE 'TELETON' 701

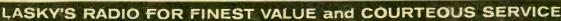
7-TRANSISTOR TWO-SPEED CAPSTAN DRIVE MAINS BATTERY RECORDER

on outstandingly high quality machine that is inparalleled for value. Performance is equal on such mains and battery, excellent music and speech haracteristics make this the ideal home, or office

Look at these outstanding features:

Look at these outsianding features:

• 7 transistor and 3 diode circuit—800mW intput. • Two speed, 1/2 and 3/2 l.p.s. capstan drive system (wow and flutter better than 3.3% at 3/2 l.p.s.) • Bullt-in 10/240 v. A.C. convertor for mains operation or uses 4 x l.4 v. instacries. • Takes 5 in. spools giving 3 hrs. twin track recording at 1/2 l.p.s. and 1/2 hrs. 4/3 l.p.s. • Psat forward and rewind.
• Twin track A.C. hins recording system—frequency response 100 to 7.000 c/s. • Record level meter (acts as battery check on replay).
• Plano key function controls, plus vol. and tone controls. • Continental type 5 pin inputs for microphone, telephone adaptor pick-up and direct recording from radio or other recorder; switched input for earphone. • 2/2 x 4/2 P.M. Dynamic speaker. • Plastic cabinety into the recy with chrome netal trim and carrying bandle. • Accessories: Dynamic silke introduce with dip-on-stand, telephone pick-up, 5in. spool of tape and comply spool, earphone, direct recording lead mains level with plug, batteries and Instruction book with eigenit comp. with all accessories. Fully cuaranteed.



WW-141 FOR FURTHER DETAILS

*

SEMICONDUCTORS

93 97 Regent Street London, W.1

**. **.	DIGITAL	DIODES		STORS and
Trans	2G-371/D	1476		0.1
Trans	Sil 25301	C		
Diodes	531 15130			2/- each 4d. each
Prices	for all o	All All	de de la constante	will meet
WW	specificati	ons read.	DRAND	will meet
	Specificati	ous reda.	BKAND	NEW.

ORP12 ORP06 8/6 BC107 BC108 BC109 5/-

UNIJUNCTION

UT46, Eqvt. 2N2646, 7/6 SIL. RECTS TESTED PIV 750mA 3A 50 2/- 3/- 4/6 9/6 100 2/3 3/6 6/- 15/-200 2/6 4/6 6/6 20/-300 3/- 4/9 8/- 22/-

300 3/- 4/9 8/- 22/-400 3/6 6/- 9/- 25/-500 4/- 6/6 9/6 30/-600 4/3 7/- 10/- 37/-800 4/9 8/- 15/- 40/-1000 6/- 10/- 17/6 50/-

\$CR's LOWEST PRICE LARGEST RANGE PIV 1AMIP 7A 16A 30A 25 - 7/6 - 30/-50 7/6 E/6 10/6 35/-

50 7/6 E/8 10/8 30/100 8/6 10/- 15/- 45/200 12/6 15/- 20/- 55/300 15/- 20/- 25/400 17/6 25/- 35/- 80/500 30/- 40/- 45/- 95/600 - 40/- 50/-

NEW UNTESTED SUPER-PAKS **Uncoded Devices**

40 SIL PLANAR TRANS NPN. Shii 2N700/8. BSV26/27, 28103/4	10 -
30 MADT Metal Alloy Diffused Trans. Sim. MATTOU/2, MASSO, MASSO, PNP.	10 -
50 861. Plattar Diodes 250mA. Sim. 18124/130	
30 AF Oerm. Alloy Trans. PNP. 8ha. 20300 Series. OC71/75, AC125/8	
12 Epoxy Case 500πA Sil. Rect. 100-600 β.l.v. BY101, BY130.	
30 Past Switching Sil. Diodes. Sim. 18414/916. TS12/16, Micro-Min	
10 h vmp. Glass Sil. Rect. 200-800 p.i.v. Sim. BYX 22/200-800	10/-

VALUE PACKS for 68

NEW UNTES	TED	不
120 Glass Sub-Min.	GERM. DIODES	10/-
50 Mixed Germ.	TRANSISTORS	10/-
20 Mixed Volts	ZENERS	10/-
30 NPN,PNP, MIXED	SIL. TRANS.	10/-
60 200mA Sub-Min.	SIL. DIODES	10/-
20 Germ. I Amp.	RECTIFIERS	10/-
40 Like OC81, AC128	TRANSISTORS	10/-
10 2 Amp. Stud	SIL. RECT.	10/-
25 Sit. NPN, 200 Mc/s.	TRANSISTORS	10/-
16 Top-Hat 750mA	SIL. RECT.	10/-
75 GERM. DIODES	GOLD BONDED	10/-
20 Like BAY 50 charge scorag	e DIODES	10/-
10 50-400 PIV I Amp.	SCR's	20/-

★ OUALITY-TESTED VALUE PAKS ★ BARGAINS ★

Y GOVERNILLER	AMP
2 Drift Trans, 2N 1225 Germ, PN P 100 Mc	/+ 10/-
6 Matched Trans. OCM4/45/N1/N115	10/-
16 Red Spot AF Trans PWP	10/-
16 White Shot RF Trans PNP	10 -
5 Billiem Racts, S A 100-400 PIV	10/-
	10/-
2 OC1 140 Trans. NPN Switching	10/-
1 12 A SCR 100 PIV	10/-
3 Nii. Trans. 28303 PNP.	10/-
4 Zener Diodes 250 mW 3-12 V 3 200 Ale/s Sol. Trans. VPN Bstvot/97	10/-
	10/-
4 High Current Trans. OC42 Eqvt. 2 Power Transistors OC26 OC35	10 -
5 Silipon Rects. 400 PIV 250 mA	
4 OC75 Transistors Mullard Type	10/-
1 Power Trans 6000 too V	10/-
1 Power Trans. 0C20 100 V 4 OA202 Sil. Diodes Sub-min.	10/-
2 Low Noise Trans. NPN 2N929/30	10/-
1 80. Trans. NPN VCB 100 ZT86	10/-
8 OARL Dinley (CV44R)	10
4 OC72-Translators Muilard Tyne	10/-
4 OC77 Transistors Studiard Type	10/-
o dictal Alloy Transistors Mat. Type	10/-
4 Bil. Rects, 400 PtV 500 mA	10/-
5 OET884 Trans. Eqvt. OC44	10 -
5 GET983 Trans. Eqvi. 0C45	10/-
3 VHF Sil. Epoxy Trans. NPN 100 Mc/s 2 2N708 Sil. Trans. 300 Mc/s NPN	10/-
	10/-
5 GT41/45 Germ. Trans. PNP Eqvt. OC71 3 GT31 LF Low Noise Germ. Trans. PNP	10 -
6 IN914 Sil. Diodes 75 PIV 75 mA	10/-
8 OA95 Germ. Diodes Sub-min. IN69	10/-
3 NPN Germ. Trans. NKT773 Eqvt. AC130	10/-
2 OC22 Power Trans. Germ.	10/-
2 OC25 Power Trans, tlerm.	10/-
2 OC73 Mullard Trans.	10/-
ACIDS Trans. PNP High Cain	10/-
2 AC127/128 Comp. pair PNP/NPN	10/-
Assisted Cold Handral Diodou	10/-
2N1307 PNP Switching Trans. Germ. Diodes General Purpose	10/-
CO3211 Germ, Diodes Sagt. 0471	10/-
Coldell Germ. Diodes Eqvt. 0A71	10/-
2 Assorted Germ. Diodes Marked	10/-
AC126 Germ, PNP Trans.	10/-
	10,-
DEF One 10/- Pack of your own of	noice

FREE free with orders valued £4 or over

NO EXCUSES! NO DELAYS!

6 BY 100 Type Sii. Rects. 3 Sil and Cerm. Trans. Mixed, all marked New Power Trans. GEC replaces OC16/ 28/28 ... 28/24 Sll. Power Trans. NPN 100 V 100

I Sil. Potted Bridge Rect. 800 PIV 2 A

Our vast stocks change daily with hundreds of Semi-conductor bargains becoming available. Just send 2/6 to cover 3 months mailing of our latest stock lists. eqvt. charts, circuits, 20/-30/-

Minimum Orde: 10/--CASH WITH ORDER PLEASE. Add 1/- postage and packing per Order. GUARANTEED by relum postal service. Cerseas add extra for Air Mail.

PORTABLE

Input 230 v. A.C. Out-put variable 0-260 v. A.C. at 1.5 amp. Fitted in beautifully finished steel case. Complete with voltmeter, pilot lamp, fuse, switch, carrying handle.

£8/10/-. P. & C. 10/-. Also 2.5 amp. as above. 49/17/6. P. & C. 10/-.

OPEN TYPES

Designed for Paner Mounting Input 230 v, A.C. 50/60 Output variable. 0-260 v. £3 3 0 amp. ..

£4 10 0 £5 12 6 24 amp. P. & P. 7/6 AMP. LAMP





50 AMPS

I AMP.

CONSTANT

input 185-250 v. A.C. Output constant at 230 v. A.C. Capacity 250watt. Attractive metal case. Fitted red signal lamp. Rubber feet. Weight 17lbs. Price £11/10/-. P. & P. 10/-.

INPUT 230 v. A.C. 50/60

BRAND NEW. Kaenest prices country. All Types (and Sp. 50 amp. available from stock. All Types (and Spares) from | to

0-260	v. at I	amp.	 	€4	10	0
0-260	v. at 2	5 amps	 			6
0-260 v	v. at 4	amps.				6
0-260	v. at 5	amps.		19		0
0-260	v. at 8	amps.			-	0
0-260	v. at 10	amps.		£17		0
0-260 v				£19		0
0-260 v				€22		0
0 260 .			 	420		-

0-260 v. at 50 amps. £85 0 20 DIFFERENT TYPES AVAILABLE FOR IMMEDIATE DELIVERY P. & C. EXTRA

0-260 v. at 20 amps. £32 10 0 0-260 v. at 37.5 amps. £65 0 0

5 Amp. AC/DC VARIABLE VOLTAGE

OUTPUT UNIT

FROM

output 0-260 v. A.C. Output 0-260 v. A.C. Output 0-240 v. D.C. Fitted large scale ammeter and voltmeter. Neon indicator, fully fused. Strong attractive metal c.se 15in. x 8 in. x 6in. Weight 24 lb. Infinitely variable, smooth stepless voltage variation over range

Price 7 Am). A.C./D.C. Mk. II Variable Output Power Unit



£30 P. & C. (2.

nput 230 v. A.C. Output continuously VARIABLE from 0 to 250 v. A.C. OR 0 to 230 v. D.C. at 7 a. Robustly constructed in metal case, complete with safety fuse, neon indicator, voltmeter and ammeter Size 17in. x 12in. x 7in. Weight 36 lb. Frice £39/10/-. Carriage 40/-.

Double Wound Variable Transformers

Fully Isolated, low consion Secondary winding. Input 230 v. A.C. OUTPUT CONTINUOUSLY VARIABLE 0-36 v. A.C.

0-36 v. at 5 amp. £8.10.0-p. & p. 8/6 0-36 v. at 20 amp. £19.10.0-15/-p. &c. These fully shrouded Transformers, designed to our specifications, are ideally suited for Educational, Industrial and Laboratory use.

36 volt 30 amp. A.C. or D.C. Variable L.T. Supply Unit

INPUT 220/240 v. A.C. OUTPUT CONTINUOUSLY VARIABLE 0-36 V.

Fully isolated. Fitted in robust metal case with Voltmeter. Ammeter. case with Voltmeter, Ammeter, Panel Indicator and chroms handles. Input and Output fully fused, Ideally suited for Lab. or Industrial use. £55 plus 40/. p. & c. Similar in appearance to above illustration.

SERVICE TRADING COMPANY

SERVICE TRADING CO

LIGHT SENSITIVE SWITCHES
Kit and parts including ORP.12 Cadmlum Sulphide Photocell. Relay
Transistor and Circuit. Now supplied with new Siemens High Speed
Relay for 6 or 12 volt operations.
Price 25/., plus 2/6 P. & P.
ORP.12 and Circuit 10/- post paid.



A.C. MAINS MODEL incorporates mains transformer rectifier and special relay with 3×5 amp. mains c/o contacts. Price Inc. circuit 47/6, plus 2/6 P. & P.

LIGHT SOURCE AND PHOTO CELL CE E

Precision engineered light source with adjustable lens assembly and ventilated lamp housing to take MBC bulb. Separate photo cell mounting assembly for ORP.12 or similar cell with optic window. Both units are single hole fixing. Price per pair £2/15/0, plus 3/6 P. & P.

UNIVERSAL DEMONSTRATION TRANSFORMERS



A complete composite apparatus, comprising a ro-bustly built Transformer and elec-tro-magnet with removable coils removable colls and pole pieces, coll tapped for 230 v., 220 v., 110 v., 115 v. 6, 12, 36, 110 v.

A.C. These coils are also used for D.C. experiments.
Complete with all accessories as shown. £19 plus Leaflet on request.

PHOTO MULTIPLIER

Type CV337, this supersedes type 931A, complete with special P.T.F.E. base and divider network 57/6 incl. P. & P.

RESETTABLE HIGH SPEED COUNTERS figure, 24 v. D.C. opertion (illustrated).

similar to above, but may be pre-set to any number up to 999 reducing to zero. Either type 32/6, P. & P. 0 0



4 figure, 1,000 ohm coil, 36-48 v. D.C. operation. 63/10/-. P. & P. 1/6.

PHOTO ELECTRONIC COUNTER

Can be set for counts of up to 500 per minute. 210-250 v. A.C. powered. Kit of Components, including photo cell, high speed non-resettable counter, transformer, relay, etc., together with clear circuit diagram, £3/2/6, plus 3/6 P. & P. With resettable counter, £4/2/6, P. & P. 3/6.

LATEST HIGH SPEED MAGNETIC COUNTERS (NON-RESETTABLE)
4 figure, 10 impulses per second. Type 100A, 500 ohm coil. Type 100B, 2,300 ohm coil. Either 15/each, plus 1/6 P. & P.

230 VOLT A.C., GEARED MOTORS
Type DISG 5 r.p.m. 1.7lb. Inch, £2/9/6, P. & P. 3/-,
Type BI6G 80 r.p.m. 26lb. inch, £2/2/-, P. & P. 3/Type DI6G 13 r.p.m. 1.45lb. inch, £2/17/6. Type DI6

PRECISION FLATPOT

Manufactured by M.E.C. 50 k., 45 turn. Fly leads all metal sealed construction. 10/6d. Plus 1/6 P. & P



INSULATED TERMINALS

Avaitable in black, red, white, yellow, blue and green. New 15/- per doz. P. & P. 2/-.

TRANSISTORISED MORSE OSCILLATOR Fitted 2½in. Moving Coil Speaker. Uses type PP3 or equiv. 9 v. battery. Complete with latest design Morse Key. 22/6, plus 1/6 P. & P.

Postage and Carriage shown below are inland only. For Overseas please ask quotation. We do not NICKEL CADMIUM BATTERY

Sintered Cadmium Type 1.2 v. 7AH. Size: height 3½in., width 2½in. X 1½in. Weight: approx. 13 ozs. Ex-R.A.F., Tested, 12/6. P. & P.

GENUINE NEW MULLARD 6 AMP. SILICON DIODES **NOT Rejects or Seconds**

BYZ12 400 PIV 8/-BYZ13 200 PIV 7/-BYZ11 600 PIV 9/-

100 WATT POWER RHEOSTATS

NEW) Ceramic construction, winding embedded in Vitreous Enamel, heavy duty brush assembly designed for continuous duty.

AVAILABLE FROM STOCK IN THE FOLLOWING II VALUES:

John 10a., 5 ohm 4.7a., 10 ohm 3a;

25 ohm 2a; 50 ohm 1.4a; 100 ohm 1a; 250 ohm 7a; 500 ohm 45 a; 1,000 ohm 280 mA; 1,500 ohm 230 mA; 2,500 ohm 2. a. Diameter 3½in.

Shaft length §in. dia. §§in., 27/6. P. & P. 1/6.

50 WATT POWER RHEOSTATS

l ohm 7a; 5 ohm 3a; 10 ohm 2.25a; 25 ohm 1.4a; 50 ohm 1a; 100 ohm .7a; 250 ohm .45a; 500 ohm .3a; 1,000 ohm .22a; 2,500 ohm .14a. All at 21!- each. P. & P. 1/6.

25 WATT POWER RHEOSTATS

10 ohm 1.5a; 25 ohm la; 50 ohm .75a.; 100 ohm .5a; 250 ohm .3a.; 500 ohm .2a; 1,000 ohm .15a.; 1,500 ohm .12a.; 2,500 ohm .la.; all at 14/6, each. P. & P

each, P. & P. 1/6.

SWING ARM RHEOSTAT

Especially designed for educational use. 0-10 ohm in precision 1 ohm steps. Max. current 5 amp. Size: Height 191n. Width 11½in. Depth 6½in. Price 44/19/6, P. & P. 7/6.

DRY REED SWITCHES

New special offer of Dry Reed Switches, ½ amp. contact, 1½ x ¼ in., 4 for 10/-, post paid.

VENNER ELECTRIC TIME SWITCH

200-250 v. A.C. 20 amp. contacts twice on, twice off, at any manually pre-set time. Spring reserve (in Case of power cut) fully tested £3/9/6, P. & P. 4/6d. Or complete in weather-proof metal case (Illustrated) £3/19/6, blus 4/6 P. & P. Can be supplied with solar dial, on at dusk—off at dawn. Prices as above.



RADIO ALTIMETER

This precision Instru-ment, built to highest Ministry specification, is based on a 24V. D.C. based on a 24V. D.C. LOW INERTIA (Inte-



SANWA Multi Range Meters



Acknowledged throughout the world as Acknowledged throughout the world as the ultimate in test meters.
NEW MODEL U-50D MULTI-TESTER, 20,000 O.P.V. MIRROR SCALED WITH OVERLOAD PROTECTION. Ranges: D.C. volts: 100mV, 0.5 v., 5 v., 250 v., 1,000 v. D.C. current: 5µA. 0.5 mA., 5 mA., 50mA., 250 mA. Slze-5 ½ × 3½ × 1½ in Complete with batteries of the complete with batteries of the

Complete with batteries £5.15.0 Post paid.

and test prods. 20.10.0 Three other models available from-stock.

SLIDER RESISTANCE 200 ohm 1.25 amp. 37/6. P. & P. 5 ohm 10 amp. 37/6. P. & P. 3/6.

230 v. A.C. RELAY. 2 c/o 2 amp. contacts. 9/6 ex new equip. P. & P. 1/6.

THYRISTOR 400 piv, 5 amp., 14/6 post paid. THYRISTOR 400 piv, 8 amp., 28/6 post paid.

Condenser 5,000 m/d 50 v. 12 x 41 in. 12/6. New.

LATEST TYPE SELENIUM BRIDGE RECTIFIERS 30 volt 3 amp., 11/- plus 2/6 P. & P. 30 volt 5 amp., 16/-, plus 2/6 P. & P.

MOVING COIL HEADPHONE AND MIKE Soft rubber ear-pieces with M/C Mike fitted 5-way plug as on No. 19 set. New, in maker's packing, 16/6 plus 3/6 C. & P.



Latest type VARLEY MINI-ATURE RELAY in Trans-parent Case. 4 c/o 700 ohm 14/6. Base 4/-, 2 c/o 700 ohm coil, Size ½x½x1¾in. 15/- inc. base. VARLEY TYPE VP4 (similar to illus.), 5,800 ohm. 4 c/o. New 12/6, less base.

Similar to above. Mid. by GRUNER 4 c/o, 2,400 ohm coil. New, 10/-, less base.

UNISELECTORS SWITCHES

4-BANK 25-WAY UNISELECTOR

25 ohm coit, 24 v. D.C. operation. 64/17/6 plus 2/6. operation. P. & P.



8-BANK 25-WAY FULL WIPER 24 v. D.C. operation, £6/10/-, plus 4/- P. & P.

STANDARD SIZE UNISELECTOR SWITCHES USED 75 ohm coil, 24 v.

D.C., 6 bank 25 position, 5 non-bridging, 1 bridging

6 bank arranged to give 3 bank, 50 positions ex-equipment. 35/- each. P. & P. 2/6.

MINIATURE UNISELECTOR SWITCH



3 banks of 11 positions plus homing bank. 40 ohm coil. 24-36 v. D.C. operation. Care-fully removed from equipment and tested. 22/6, plus 2/6 P. &P

AIR BLOWER

Highly efficient blower unit fitted with totally enclosed 200/250 v. A.C. 50 cycles. 30 h.p. motor, producing 2,800 r.p.m. outlet 2½ x ½, used, but in first class condition and in first class condition and tested. Price £3/15/-. P. & P. 7/6d.



AUTO TRANSFORMERS. Step up, step down. 110-200-220-240 v. Fully shrouded. New. 300 watt type £3 each. P. & P. 4/6. 500 watt type £4/2/6 each. P. & P. 6/6. 1,000 watt type £5/5/- each.

T TRANSFORMERS

L.I. INAMSFORMERS	
All primaries 220-240 volts	_
Type No. Sec. Taps Price	Carr.
1 30, 32, 34, 36 v. at 5 amps £4/5/-	6/-
2 30, 40, 50 v. at 5 amps £6/5/-	6/6
3 10, 17, 18 v. at 10 amps £4'10 -	4/6
4 6, 12, v, at 20 amps	6/6
5 17, 18, 20 v. at 20 amps £6/12/6	6/6
6 6, 12, 20 v, at 20 amps £6/5/-	7/6
7 24 v. at 10 amps £4/15/-	5/6

ALL MAIL ORDERS. ALSO CALLERS AT:

S7 BRIDGMAN ROAD, LONDON, W.4. Phone: 995 1560 Clased Saturdays.

SERVICE TRADING CO. SHOWROOMS NOW OPEN

Many Bargains for the caller.

AMPLE PARKING

PERSONAL CALLERS ONLY

9 LITTLE NEWPORT STREET, LONDON, W.C.2. Tel.: GER 0576



TAPE

acteristics as top grade hapes, lty control manufacture. They truly worth a few more coppers acetate, sub-standard, jointed or b imports. TRY ONE AND

than acctate, sub-standard, jointen or cheap imports. Tity ONE AND PROVE IT YOURSELF.

Standard

3in. 150ft. 2/3 3in. 225ft. 2/9
4in. 30oft. 4/6 4in. 45oft. 5/6
5in. 60oft. 7/6 5in. 90oft. 10/6
5jin. 90oft. 10/6
5jin. 100ft. 10/6
7in. 1.20oft. 12/6
7in. 1.20oft. 12/6 Triple
4in. 900ft. 13/5in. 1.800ft. 25/57in. 2.400ft.34/7in. 3.600ft.44/-

Double 3m. 300ft. 4/-4m. 600ft. 8/-5m. 1,200ft. 15/-5/m. 1,800ft. 19/-7ln. 2,400ft. 27/-

Quadruple
3in, 600ft, 8/6
on three reels,
enquiries invited, Postage 1/- reel.
Post Pree less 5% of Quality and Trade
NOTE. Large tape st 8/6

UNREPEATABLE * SNIPS * RRARD

9 Gns. 59/-COLLARO 9 VOLT 4 SPD. HEAVY T/T. LICHT AIM (Het 27) (pap 5)-) ABOYE LESS CARTRIDGES Mono. Cart. add 12/6 Stereo Cerande Cart. add 19/-

AUTOCHANGE PORTABLE CABINETS. As used on 18 gns. record player. Due to fortunate purchase we offer complete with motor 49/= PLEASE NOTE. A wide range of cavinets to calters at all branches.

CO-AX low loss, 8d. yd. 25/4: BBC2 H/D trings 1/6 yd. 25/4: 30/8. 13/8. 50 yds. 25/4: BBC2 H/D trings 1/6 yd. 25 yds. 30/8.

100 RESISTORS 81/ES 1-3 watt. MICROPHONE CABLE. Highest ins. black, grey, white, 1/- YD. 100 RESISTORS 100 CONDENSERS 9/6 ture Cerande, Silver, Mica, 3pF to 5µF. LIST VALUE OVER 64.

SILICON H.T. RECTIFIERS

Guaranteed per-formance. Top makes. Tested 250 v. working. 120 mA 2/9 500 mA 7/6

LONDON—10 Tottenham Court Rd. Tel: MUS 2639
PORTSMOUTH—350-352 Fratton Rd. Tel: 22034
SOUTHAMPTON—72 East St. Tel: 25851
WORTHING—132 Montague St. Tel: 25851
BRIGHTON—Oevonian Court, Park Crescent Place
Mail Order (24-hour Robophone) Brighton 680722

LATEST GARRARD

(POSTAGE 5/-)

3P25 (De Luxe Die Cast, ... Model 1,000 Model 2,000 Todel 3,000 T60 Mk, II A70 LAB 80 Mk. II..... ER60 Stereo Ceramie Cartridge

PLINTHS

Teak de luxe finsis cut out for SF25.

Model 50, 1,000, 2,000, 3,000

59/
Ditto, super Perspex clear

cover. complete £5.15. (
Lab 80, 401, A70, Superb new hinged lid, teak and Perspex plinth (List £12,10.0)

BARGAIN PARCELS

BARGAIN PARCELS
Including variable condensers, i.i. coils,
loud-speaker plugs/sockets, knobs, pots,
oundensers, resistors, nuts, bolts,
oundensers, resistors, nuts, bolts,
cabinet fittings, switches, transformer
choke, rectlifer, transistors at a smail
fraction of list value. Due to heavy
derhand se are now packing them in
several sizes—TRY ON:
3 ibs. (post 6/-)
7 ibs. (post 6/-)
17/6
14 ibs. (post 6/-)
18 ibs. (post 6/-)
19 ibs. (post 6/-)
19 ibs. (post 6/-)
19 ibs. (post 6/-)
11 ibs. (post 6/-)
11 ibs. (post 6/-)
11 ibs. (post 6/-)
12 ibs. (post 6/-)
11 ibs. (post 6/-)
12 ibs. (post 6/-)
12 ibs. (post 6/-)
14 ibs. (post 6/-)
15 ibs. (post 6/-)
16 ibs. (post 6/-)
17 ibs. (post 6/-)
17 ibs. (post 6/-)
18 ibs. (post 6/-)
19 ibs. (post 6/-)
19 ibs. (post 6/-)
19 ibs. (post 6/-)
19 ibs. (post 6/-)
10 ibs. (post 6/-)
11 ibs. (post 6/-)
11 ibs. (post 6/-)
12 ibs. (post 6/-)
12 ibs. (post 6/-)
13 ibs. (post 6/-)
14 ibs. (post 6/-)
15 ibs. (post 6/-)
16 ibs. (post 6/-)
17 ibs. (post 6/-)

HEAVY DUTY 14/20 watt AMPLIFIER KITS

amous make consisting integrates outside, highly was in preamy stages outside EL.34 Push Pull Output, core transfermers, complete with structions down to the last boilt, urrent model at fraction list price.

82 Gns.

Transistorised

Postage Demonstration without obligation branches This beautitum; compact 6 transiton machine (size 6 × 4 × 24 m., will give quieter, more interference free reception. Months of use from a standard 9 voll battery or its small power requirements can be drawn from any amplifier. Low noise frequency changer with amooth 2 gang tuning leeding no less than three LF, stage. compled to a double-tuned discriminator terminating in an L.P. stage giving ample output for all quality amplifiers. This beautitute QUANTITY

Order now!

Scores

Special **Bargains**

CALLERS A very wide range of electronic contractes

FLOG LIST No 2 SEND S.A.E.OR CALL AT ANY BRANCH FOR YOURS

HUGE DEMAND ENABLES PRICE REDUCTION



NEW FROM ILIFFE

"Unitech Outlines"

the highly successful American series of paperback technical titles are now available from ILIFFE

First 8 titles

OUTLINE OF ELECTROMAGNETIC THEORY M. Zaret, Ph.D. OUTLINE OF ELECTRONIC CIRCUIT ANALYSIS OUTLINE OF LINEAR CIRCUITS AND SYSTEMS—Part I A. R. Cohen, Ph.D. A. R. Cohen, Ph.D. OUTLINE OF PULSE CIRCUITS C. H. Houpis, M.S. and J. Lubelfeld, Dipl.Engr.(Telecomm.)

OUTLINE OF SERVOMECHANISMS OUTLINE OF TRANSISTOR CIRCUIT ANALYSIS OUTLINE OF ATOMIC PHYSICS

OUTLINE OF FOURIER ANALYSIS

S. A. Davis, M.E.E. A. Gronner, M.E.E. S. E. Liverhant, Ph.D.

Hwei T. Hsu

STAMFORD STREET LONDON, S.E.I Each volume 35s. net

> from leading booksellers Postage Is. 4d.

> > WW-142 FOR FURTHER DETAILS

ILIFFE

BOOKS LTD.

DORSET HOUSE



CONVECTOR HEATER

Just serve it together.
Uses 1,250 watt copper clad
element which gives off
black heat, Will last a lifetime. Jelasi for bedroons,
it is so safe. Complete is
crackle finished case. 29/6.
casily worth double. Car-

MINIATURE WAFER SWITCHES



4 pcle, 2 way—3 pole, 3 way—4 pole, 3 way—2 pole, 4 way—3 pole, 4 way —2 pole, 6 way—1 pole, 12 way. All at 3/6 cach, 36'- dozen, your assort-

WATERPROOF HEATING ELEMENT

6 yards length 70W. Self-regulating emperature control, 10/- post free.



G.E.C. 13 amp SWITCHEO SOCKET

An excellent opportunity to re-equipy your house or workshop, or if you are a contractor to restock for future ring main jobs. We offer 12 GBC switch sockets, Brown Bakelite surface mount-tast ring main type listed at 6/8 each. You are a box of 12 for 30/- only—thus showing you ing of 22/8/-. Postage and insurance 4/8 extra. ean have a box of 1 saving of 22/8/-.

FLUORESCENT CONTROL KITS

ELUORESCENT CONTROL KITS
Each kit comprises seven items—Choke, 2 tube
ends, starter, starter holder and 2 tube clips,
vith wiring instructions. Buttable for normal
fluorescent tubes or the new "Grolux" tubes for
fish tanks and indoor plants. Chokes are super
silent, mostly resh filled. Kit A—15-20 w. 19/6.
Kit B—30-40 w. 17/6. Kit C—80 w. 17/6.
Kit B—30-40 w. 22/-. Kit E—65 w. 19/6. Kit
MF1 is for 6lm., 9lm. and 12lm. miniature tubes
19/6. Postage on Kits A and B 4/6 for one or two
kits then 4/6 for each two kits ordered. Kit C,
D and E 4/6 on first kit then 3/6 on cash kit ordered.
Kit MF1 3/6 on first kit then 3/6 on each two kits
ordered.

GANGED POTS

Standard type and size with good length of spindle—made by Morganite. List price is 10/- each but if you act quickly you ean have them at 12/- doz. (or 1/6 each if less than doz.). Following valves in stock all "'lin"—100K—500K—100K all new and unused. Foot 2/1 on 1st doz. then 1/- per doz, 6 doz. or more post free.

HURSEAL AUTOMATIC TIME

32 hour, 15A to control heating, lighting, radio, immersion heaters, etc. Regular price £4/4/-. Limited quantity 39/6. P. & P. 3/-,

HI-FI SPEAKER BARGAIN

HI-FI SPEAKE

12in. High fluidlifty loudspeaker. High flux permignet type
with either 3 or 15
ohm speech coil. Will
handle up to 10 watts.
Brand new by famous
maker. Price 29/6.
With built-in Tweeter
35/s. plus 3/6 post and
insurance.



MAINS RELAYS

Type A. 210/250V. A.C. coil, 2 types, one for single hole chassis mounting, has 3 pairs heavy duty changeover contacts, 8/6 each.

Type B. In clear plastic case on tin base, plugs into octal valve holder. 2 pairs changeover contacts, 12/6 each.

COPPER CLAD ELEMENT

1,250 watts—4ft. long but bent to U shape, ideal for overhead heater—just mount reflector above. 12/6 each plus 4/6 post. £6 doz., post paid.

MAINS TRANSFORMER. Upright mounting with primary tapped 200, 220, 240 v. H.T. secondary is 250-0-250 v. at 80 mA. and it has two L.T. secondaries of 6.3 v. 14 anp.—unused (removed from equipment), 15/- plus 3/6 post and insurance.



radio from the mains! Save &s. Complete component kit comprises 4 rectifiersmains dropper resistances, smoothing con-denser and instructions. Only 6/6 plus

Where postage is not definitely stated as an extra then orders over £3 are post free. Below £3 add 2/9. Bemi-conductors add 1/- post. Over £1 post tree. 8.A.E. with enquiries please.

INFRA-RED HEATERS

Make up one of these latest type heaters. Ideal for bathroom, etc. They are simple to make from our case-to-follow instructions—uses silica enclosed elements designed for the correct infra-red wave length (3 microns). Price for 750 watta element, all parts inetal cashing as illustrated, 19/8, plus 3/6 post and ins. Pull switch 3/- extra.



DRILL CONTROLLER



THIS MONTH'S SNIP INTERCOM BARGAIN

MANAGING DIRECTOR OFFICE STORE

Will save time and improve efficiency. Ideal in home—office—shop—surgery, etc. Complete outfit comprises Master unit and three substations each of which can call the master and have full two-way working. No wiring problems as substitted with 60ft, twin flex and they plug into sockets. Also included is packet of staples—and battery. Nothing else to buy. £4/19/6 plus 4/6 post and insurance.

GARRARD AUTO RECORD PLAYER Model 2000

This is one of the latest products of the World's most experienced maker of fine record reproducers. Its superior features include—automatic playing of up to 8 mixed size records—stopping and starting without rejecting low stylus pressure—large diameter turutable for max, stability adjustments include pick-up height—pick-up dropping position and stylus pressure. Size is 13½ Il lift, clearance 4lin, above 2lin, below—fitted with latest bi-compliance cartridge for sterco—and mono. L.F. and 78. Supplied/complet/with mounting template and service sheet. Offered this month at the Special 8nip price of 26/19/6 plus 7/6 carriage and insurance.

THE VECTRONOME CAPSTAN DRIVEN TAPE RECORDER



This is a truly portable, self-contained instrument with bullt-in microphone and loudspeaker using a 5-translator amplifier with P.P. output and suitable for operation from mains or by chargeable batterles. Tape capacity is 35 minutes on cassily changed spools. A tape position indicator gives quick reference to any part of dictation. Recording level is automatically preset during dictation and can be adjusted to suit operator. Interlock prevents unintentional erasures. Tape speed controlled by fly wheel driven capatan. Very portable in neat case with carrying handle, overall size of which is approximately 6½ x7½ x1n. Price with tape, nickel cadmium rechargeable batterles and mains battery charge x90/19/6 (rather less than one-third original price). Postage and insurance 7/8. Unused and in perfect specific corrections or the survey of the survey

RADIO STETHOSCOPE

Easiest way to fault find—traces signal from aerial to apeaker—when signal stops you've found the fault. Use it on Radio, TV, amplifier, anything—complete kit comprises two special transistors and all parts including probe tube and crystal carpiece 29/6—twn setoset instead of carpiece 7/6 extra—post and ins. 2/9.

THE "TECHNICAL"

4 speed, grain, motor with lightweight 4 speed, grain, motor with light-speed pick-up, motor electronically balanced and free from wow and flutter. Speed change by push button—16, 33, 45, 78 r.p.m. Price 39/6, 2 valve amplifier 32/6. Elliptical Speaker 9/6. Cartridge extra mono 10/6, stereo 15/6.



TUBULAR HEATERS

New and unused made by G.E.C.—rated at 60 wats per ft.—these are ideal in airing eupboards, bedrooms, offices, stores, greenhouses, etc., curtains or papers can touch them without fear of scorching or fire. Supplied complete with fixing brackets and available in the following sizes. Prices which are about § of list price include carriage by B.R.S. 8tt. 30/-; 10ft. 36/-; 12ft. 42/-; Also in twin assemblies (one pipe above the other), 4ft. 40/-; 6ft. 46/-; 6ft. 52/-.

FLOOD LAMP CONTROL

Our dim and full switch is ideal for controlling photo flood lamps: It gives two lamps in series, two lamps full hrilliance and lamps off. Slimlar control of other appliances can be arranged where used in pair or where circuit can be split exactly in half. Technically the switch is known as a change over with off.



MAINS TRANSISTOR POWER PACK

PIAINS IRANSISION FOWER FACK.

Designed to operate transistor acts and amplifers.
Adjustable output 6w., 9v., 12 voits for up to 500mA(class B working). Takes the place of any of the
following batteries: PPI, PP3, PP4, PPj, PP7, PP7,
and others. Kit comprises: mains transformer rectifier,
smoothing and load resistor, 5.000 and 500 mid.
condensers, Zener diode and Instructions. Iteal anip
at only 16/6, plus 3/6 postage.

DOOR INTERCOM

know who is calling and speak to them without leaving bed, or chair. Outfit comprises microphone with call push button, connectors and master inter-con-Simply plugs together. Originally sold at £10. Special snip price 79/6, plus 3/6 postage.



GEARED MOTOR

HALF REV. PER MINUTE
Made by famous 8mith
Electric, mains operated and
quite powerful. Size 31 ×
21 × 11in. deep. Secondary use as process timer. Inter-nal switch can be made to break circuit within a period up to 2 mins. 17/6. P. & P. 2/6 uuless ordered with other goods.



MAINS MOTOR

made-as record decks and tape recorders-ideal also for ex-tractor fan-blower, heater, etc. New and perfect.
Snip at 9/6. Postage
3/- for first one then 1/- for each one ordered. 12 and over post free.

RELAY SWITCHES. These enable micro switches, delicate thermostats or other low current devices to control up to 30 amps.—steal to switch thermal storage heaters—motors, etc., made by the famous A.E. group these are listed at £25 each—you can buy if you hurry at a very keen price of 39/6 each and we will include diagramia and data. Mounted on panel size approximately 6×7×2in, deep.

THERMOSTATS
Type "A" lò amp. for controlling room heaters, greenhouse, airing bupboard. Has spindle for pointer knob. Quickly adjustable from 30-80 P. 9/6 plus 1/port. Sultable box for wall mounting 5/-. P. & P. 1/-

Type "B" 15 amp. This is a 17in. long rod type made by the famous Sunvic Co. Spindle adjusts this from 50-550°F. Internal screw alters the setting so this could be adjustable over 30° to 1000°F. Suitable

for controlling furnace, oven kiln, immersion heater or to make flame-start or fire alarm. 8/6 nlus 2/6 post and insurance.

Type "D". We call this the loc-stat as it cuts in and out at around freezing point, 2/3 amps. Has many uses, one of which would be to keep the loft pipes from freezing. If a length of our blanket wire (16 yds, 10/-) is wound round the pipes, 7/6, P. & F.

1/r.

Type "E.". This is standard refrigerator thermostat. Spindle adjustments cover normal refrigerator temperatures, 7/6, plus 1/r post.

Type "F.". Glass encased for controlling the temport liquid—particularly those in class tanks, vats or sinks—therm such is held thatf submerged) by rubber where the controlling the temporal by rubber and chemical baths of all types. Adjustable over range 50° to 150°F. Price 18/r., plus 2/r post and insurance.

LIMITED

ELECTRONICS (CROYDON)
(Dept. W.W.), 102/3 TAMWORTH RD., CROYDON, SURREY (Opp. W. Croydon Stn.) S.A.E. WITH ENQUIRIES PLEASE also at 266 LONDON ROAD, CROYDON, SURREY.

AUDIOTRINE HIGH FIDELITY Beary cast con- LOUDSPEAKERS

atraction. Latent LOUDD'S CAREIN attraction. Latent Compared to the High efficiency octamic magnets. Treated concentration of thing low fundamental resonance. "B" indicated Tractic Compared to the Compared Compared to the Compared Compared to the Compared Compared to the Compared C

HF510 Sin. 8 watt. 22 9 9 HF120 12in. 15 watt 23 HF810 Bin. 10 watt 24 19 9 HF120 12in. 15 watt 24 HF8110 Bin. 10 watt 24 19 9 HF126 12in. 15 watt 24 HF101D 10in. 15 watt 25 19 9 HF126D 12in. 15 watt 25

RECORD PLAYING UNITS All types available Ready for plugging in to Affiplifer or Tape Recorder.

RP2 Convisting of Garrard 8F95 Mk. II with heavy cast turn-to-the analysis and fitted Goldring C899 high compliance ceranic Merco/Mono cartridge with dismond stylus, plinth 22 Gns.

RP3 As above but with Goldring Lenco (L68 Transand cover, Normally apps. 286. Cart. 16/- ONLY 27½ Gns.

Normally apps. 32 gns. Cart. 16/- ONLY 27½ Gns.

RP3M with Pickering Magnetic Cartidge.

RP3M Normally approx. 39 gns. 35½ Gns.



AUDIOTRINE PLINTHS

AUDIOTRINA for Record Phaying units. Teak for ish, cut for Garrard. 1,090, 2,000 3,000 AT6 Mk. 2 AT90, 8P25 or Goldring Ols8, Available with clear Perspex cover as illustrated. 25/10/11 complete. Carr. 8/6 or 15/10/11 complete. Carr. 8/6 or

sultable for Super lb and 30. Carriage 8/6. g6/19/11)
Perspex cover sold separately at 3 Gns. Limited number damaged but repaired by manufacturer. 39/9 to clear.

LINEAR TAPE PRE-AMPLIFIER Type LP/I Switched Equalisation. Positions for Recording at 11in. 31in., 71in. per sec. and Playback. EM84 Recording Level Indicator. Designed primarily as the link between a Magnavox Tape Deck and HeF1 amplifier suitable most 10½ Gns. Tape Decks. Terms available.

HIGH FIDELITY LOUDSPEAKER UNITS

Cabinets of latest styling Satin Teak or Walnut, acoustically lined (and ported where appropriate). Credit Terms available DORSET Size 16 x 11 x 9in. Response 45-18,000 c.p.s. Rating 8-10 watts. Fitted Audiotrine HF810D speaker, \$8.19.9 3 or 15 ohus

DORCHESTER Size 24×15×10ia, Audiotrine HF101D Speaker, Rating 15 watts. Impedance 3 or 15 ohns. Prequency response 30-20,000 c.p.s. 124 Gns.

GLOUCESTER Bize 25 x 16 x 10 in. 12 in. High flux, 12,000 line speaker, Cross-over unit and Tweeter, Rating 10 water, Signature, 12 to High flux, 12,000 line speaker, Cross-over unit and Tweeter, Bating 10 water, 15 to High flux 12 to High flux 10 water, 15 to High flux 12 water, 15 water, 15 to High flux 12 water, 15 water,



SOLID STATE AMPLIFIER

Employing latest type Transistors. 200-250 v. A.C. mains operated.

Larmonic Distortion 0.3% at 1.000 c.p.s. Separate Bass and Trebie 151 for Separate 152 for Separate 153 for Separate 154 for

VALUE IN HIGH FIDELITY STEREO

Extremely attractive cabinets fin-Veneer, Tinted Perspex "hinged" Tinted lid Special Inclu-sive Price 69 Gns. Carr.



Fully wired con-electing of (1) The very latest Garrapi SP25 Mk. II PLAYER UNIT 4-speed with theavy turntable. HYDRAULIC LOWERING device, etc., etc. Fitted CS 90 P.U. Cartridge. Ready wired on Plinth (baseboard)

ted plugs for instant use.
SUPER 30 AMPLIFIER fully wired and

R-S-C-TAI2 IS WATT STEREO AMPLIFIER
(3) PAIR OF STANTON MK. II LOUD.

R-S-C-TAI2 IS WATT STEREO AMPLIFIER
With equipment at twice the cost and saving
over £15 on above units. H.P. Terms availsible. Send S.A.E. for leastet.

OUTPUT OF 6.5 WATTS PER CHANNEL. Designed for optimum performance
with any crystal or cerunic fram. Performance
with any crystal or cerunic fram.

HI-FI LOUDSPEAKER ENCLOSURES All lypes of pleasing modern design, acoustically lined and ported and beautifully finished in

tined and ported and beaulifully untined in light Teak or Walnut veneer.

JEB, Size 20 x 11 x 8in. Gives

pleasing results with any 8in. Hi-Fi speaker.

SEB. For optimum performance with any Hi-Fi 8in.

speaker, Size 22 x 5 Gns. 15 x 9in. SE10. For 10in. HI-Fi Speaker. Size 24 x 15 x 10in. 6 Gns.

SE12. For outstanding performance with any 12ln, Hi-Fi speaker 7 Gns. Cut for tweeter. Size 25 x 16 x 10 lin. 7 Gns.

ALL LEADING MAKES HI-FI EQUIPMENT AND FURNITURE IN STOCK

VERDIK High Fidelity Amplifiers Mullard 510 circuit. Separate Pre-amp and Power amp. List 18 Gns. Limited number at only

MAGNAVOX 3-SPEED

TAPEDECKS WITH MATCH ING 5 WATT HIGH QUALITY A.C. MAINS RECORD/PLAY BACK AMPLIFIER for 3 ohm speaker. Switched equalisation for each speed. Magic Eye Recording evel indicator.

2 TRACK 24 GNS, 4 TRACK 27 GNS



Inc. Garrard 8P25 Mk. II 4-speed Player Unit (with heavy cast turn-table mounted on with lends and plugs and fitted Goldring C890 high

mond stylus. Assembled TA12 Stereo Amplifier in cabinet and pair of Dorset Speaker Units. Total if purchased individually £57. Special inclusive price for above 46 Gns. above only. Or pp. 26(3)3 and 9 mitis. payments £515.2 (Total £53.14(9))

FULLY TRANSISTORISED, SOLID STATE COASTRUCTION, RIGH FIDELITY, OUTPUT OF 6.5 WATES PER GHANKEL, Designed for optimum performance with any crystal or ceramic Grain P.U. cavirdige, Radio, Tuner, Tape Recorder, "Mike," etc. \$\frac{1}{3}\$ separate switched input sockets on each channel, \$\frac{1}{3}\$ separate switched Switch for mono use. \$\frac{1}{3}\$ Belate Switch for mono use. \$\frac{1}{3}\$ Belate Switch for mono use. \$\frac{1}{3}\$ Belate The Switch for the Swi



R.S.C. HIGH FIDELITY SPEAKER SYSTEMS

Consisting of matched 12in. 12,000 line, 15 ohm high quality speaker, cross-over unit and Tweeter. Smooth response and extended frequency range ensure surprising realistic reproduction. Standard 10 watte rating. Or Senior 15 wat 5 Gns. inc. Audiotrine EP 126 speaker. 6 Gns. Carr. 6/8.

unit, with ... 16,000 line magnet, sin. 10 watt 11,000 line mid-range speaker HF 510M, High Flux 4in. Tweeter, Cross-over units for mid- and high-frequencies and circuit. Housed in suitable cabinet will provide quality comparable with very expensive units. Bating 15 watts. Impedance 15 ohms. 9 Gns. Carr. 7/6
AUDIOTRINE HIGH FIDELITY MODULES
Consisting of HP stown.

AUDIOTRINE HIGH FIDELITY MODULES

Model MT 54

Consisting of ITF 510M Mid-range speaker. Tweeter and Cross-overs used in FR3

3 Speaker system above mounted on baffle board 10½ × 51m. whred and ready for connecting across a 12m. 15 ohms speaker.

£5.15.0

Carr. 6/6

MODEL FR 12/54 This is the FR 3.3 speaker system fully wired and mounted on haffle board 124 × 17 in. 10 Gns. Carr. 10/6.

LINEAR SOLID STATE HI-FI AMPLIFIERS IN STOCK

TRANSISTORISED VHF/FM RADIO TUNER

Or factory built

15½ Gns.

Or lactory built

15½ Gns.

Or in Teak
finished cabinet
fillustrated 19 GNS.

Terms: Deposit
and 9 months



High Sensitivity. # 200-250 v. A.C. Mains operation ★ Sharp A.M. Rejection.. ★ Drift free reception. ★ Output ample for any amplifier (approx. 500 mav.). ★ Simple alignment instructions. A Output available for feeding tuning meter. A Output for feeding Stereo Multiplexer.

Tuner head using Silicon Planar Transistors. A De-

608.

Est matching our Super 15 and 39 amplifiers and of the same high standard of performance pays ability. The pre-wired tuning head facilitates speed and simplicity of construction. Print circuitry. Only first grade components used. A quality product at half the cost of companion units. Stereo version available. All parts [19] Graz. Assembled 255 Graz. In Cabhet 29 Graz. Carr. 10

R.S.C. SUPER IS HI-FI AMPLIFIER R.S.C. SUPER 30 STEREO A

PULLY TRANSISTORISED 200/260 v. A.C. Mains-OUTPUT 10 WATTS R.M.S. cont. into 15 clima. IN WATTS R.M.S. cont. into 3-4 clima. LATEST MULLARD TRANSISTORS. AD149. AD149. QCI2TZ, OCSIZ, OC44, QC312, OC44, AC107. 5 POSITION INPUT SELECTOR SWITCH

SOLID STATE and C.C.E.R. CIRCUITRY Characteristics for Gram and Tape Heads, FULL TAPE MONITORING FACILITIES

FULL TAPE MONITORING FACILITIES
SENSITIVITIES: Magnetic P.U. 4 nV. Crystal or Ceramic P.U. 400 mV.
Microphone 4.5 mV. Tape Head 2.5mV. Radio/Aux. or Ceramic P.U. 110mV.
FREQUENCY RESPONSE: ± 2 dB 20-20,000 e.p.s.
TREBLE CONTROL: +15dB to -14dB at 10 Ke/s. NEG. FEEDBACK: 52dB.
BASS CONTROL: +12dB to -15dB at 50 e/s. HUM LEVEL: -75dB.
ARRMONIC DISTORTION at 10 WATES 8.34.8. 1,000 e.p.s. 0.25%. Carr. 12/6.
Complete Kit of parts with full constructional details and point 11 dg GnS.
Carr. 12/6. Terms: Deposit 4 Gns. and 9 monthly payments 31/1 (Total \$18/3/9).
Carr. 12/6. Terms: Deposit 4 Gns. and 9 monthly payments 31/1 (Total \$18/3/9).
Or fitted in beautiful watuut or Tesk veneered cabinet as filterated 4 Gns. extra-Or fitted in beautiful walnut or Teak veneered cabinet as illustrated 4 Gns. extra.

30 Gns. C
ALL COMPONENTS, ETC. ARE OF A HIGH STANDARD AND SUPPLIED BY LEADING BRITISH MANUFACTURERS. £34/18/6).

0000

THESE UNITS ARE EMIMENTLY SUIT-ABLE FOR USE WITH ANY MAKE OF PIOK-UP OR MICROPHONE (Crystal, Ceramic, Magnetic, Dynamic or Ribbon CURRENTLY AVAILABLE - SPECIFICA-TIONS COMPARABLE WITH UNITS AT ALMOST TWICE THE COST

A BUAL CHANAEL VEKSION OF THE SUPEK 15. Employing Twin Printed Circuits. Close tolerance Ganged Pots. Matched Components. CROSS TALK. - 924B at 1,000 c.p.s. CONTROLS: 5 position input Selector, Bass Control, Treble Control, Volume Control, Baines Control, Stepecy Mono Switch, Tape Monotor Volume Control, Baines Control, Stepecy Mono Switch, Tape Monotor Control Stepecy Monotor Control Stepech Control Stepech Control Stepech Control Stepech Control Stepech Control Stepech Control Co

Switch, Mains Switch, Tape Monitor Switch, Tape Monitor INPUT SOCKETS (Matched Pairs). (1) Magnetic P.U. (2) Ceranic or Crystal P.U. (3) Radio/aux. (4) Tape Head/Micropinone. Operation of the Input Selector Switch assures appropriate equalisation. 18 e.w.g. Chassis. Size approx. 12in. x8in. x8in. Neon Panel In. Attractive Facin Plate and Span Silver Matching Knobs. Above. except for Ganging and Balancé Control, anniv size to the control span size to the control span

dicator. Attractive Facia Plate and Spun Bilver Matching Knobs. Above facilities, except for Gangling and Balancé Control, apply also to Super 15. SUPERB SOUND OUTPUT CAN BE OBTAINED BY USING THESE UNITS WITH FIRST RATE ANGILLARY EQUIPMENT. All required parts, point to point wiring diagrams and detailed instructions.

Sand S.A.B., for leaflet.

Unit factory built with 12 months full guarantee 281 Gns. or deposit 28/2/-and 9 monthly payments 50/- (Total 25/01/7/-). Fitted cabinet as Super 15 30 Gns. Carr. 15/- or Deposit 28/2/6 and 9 monthly payments 64/- (Total

BRADFORD 10 North Parade (Half-day Wed.) Tel. 25349 BRISTOL 14 Lower Castle St. (Half-day Wed.) Tel. 22904

BIRMINGHAM^{30/31} Gt. Western Arcade opp. Snow Hill Station 021-236 1279. No half-day
DERBY 26 Osmaston Rd., The Spot (Half-day Wed.) Tel. 41361

DARLINGTON 13 Post House Wynd (Half-day Wed.)
Tel. 680-43
EDINBURGH 133 Leith Street (Half-day Wed.) Tel. Waverley
5766

GLASGOW 326 Argyle St. (No half-day) Tel. CITy 4158 403 Sauchiehall St. (Opp. Locarno) Tel. 332 1572 HULL 91 Paragon Street (Half-day Thursday) Tel. 20505



MAIL ONDERS TO: 102
Henconner Lane, Bramley,
Leeds 13. No C.O.D. under £1.
Terms C.W.O. or C.O.D. PosCage 4/6 extra under £2, 5/9 ex-

32 High Street (Half-day Thurs.) Tel. 56420

LFICESTER 5-7 County (Mecca) Arcade Briggate (No half-day) Tel. 28252 LEEDS

73 Dale St. (No half-day) Tel. CENtral 3573 LIVERPOOL 238 Edgware Rd., W2 (Half-day Thurs.) Tel. PAD 1629 LONDON 96 High Holborn, WCI Tel. HOL 9874 (Half-day Sat.) 60A-60B Oldham St. (No half-day) Tel. CENtral MANCHESTER

1,06 Newport Rd (Half-day Wed) Tel. 47096 MIDDLESBROUGH

tra under £5. Trade supplied.

S.A.E. with enquiries please, HI-FI OATALOQUE 4/6
Open all day Sats. except High Holborn branch.

(Half-day Wed.) Tel. 21469
13 Exchange Street, Castle Market Bldgs.

(Half-day Thursday) Tel. 20716

SHEFFIELD

WW-143 FOR FURTHER DETAILS

£ s. d.



R.S.C. STEREO TEN HIGH GLASGOW - LONDON **OUALITY AMPLIFIER**

5 watts high quality output on each channelSenativity 50 millivoits. Suitable all crystal or
ceramic sereo heads. Ganged Bass and Trebic
Controls. Valve line-up ECC83, ECC93, ELE4t,
ESS1. For 2-3 ohm speakers.

ESS1.

LOUDSPEAKER CORNER CONSOLE CABINETS. with pollshed walnut finish. Model 59/11 Model 8 for 12° speaker and 5 GAS. M for 10° speaker. Size 28x19x12in. 59/11 tweeter. Size 31\x22\x14in. 5 GAS.

BASS REFLEX CABINETS FITTED HI-FI 8in. LOUDSPEAKER inited number. Finish imitation wainut. Provides excellent reproduction. Peak kting 10 watts. Response 45-15,000 c.p.s. Optional 7 Gns. Carr. 8/6. ohm or 15 ohm impesione. Size approx. 17 x 12 x 9 ins.

R.S.C.STEREO 20 HIGH FIDELITY AMPLIFIER

R.S.C.STEREO/20 HIGH FIDELIPROVIDING 10/14 WATT ULTRA LINEAR PUSH-PULL OUTPUT ON EAGN GHANEL. SUITABLE FOR "MIKE" GRAM. RADIO OR TAPE Valves ECS38 (2). ECLB6 (4). E231. Frequency Response: ±24B 30-20.000 c.p.s. Hum Level; 156B down. Sensitivity: 20 millivotta max. Harmonic Distortion: (each channel): 0.2%. Four-position tone compensation and Input Selector Switch. \$6exec(Mono switch. \$4 Noon panel indicator. \$4 Sandsone Perspect Frontplate. \$5 Separate corr. \$4 Separate corr. \$4

outputs for 3 and 15 olum sphrs.

Or factory assembled, with our usual 12 months' guarantee 18 gns, Carr. 12/6, Or sen
Dep. 24/10/0 and 9 mith; p'rients, of £2 (Total £222,10/0). Send S.A.E. for leaflet



R.S.C. A10 HIGH FIDELITY 30 WATT AMPLIFIER

30 WATE AMPLIFER

amp./Tone Control Stages. Performance figures
equal to most expensive amplifiers available. Hum
level - 70dB. Frequency response ± 3dB 30-20,000
c/s. Specially designed sectionally wound ultra
EP88, EP88, EO283, 807, 807, 6234. Separate Bass and Treble Controls. Sensitivity
22 millivoits so that any kind of Microphone or Pick-up is suitable. Designed for
Glubs, Schools, Theatres, Dance Halls or Outdoor Functions, etc. For use with Electronic Organ, Guitar, String Bass, etc., Gram., Raible or Tape. Recerce L.T. and H.T.
for Radio Tuner. Two inputs with associated volume controls so that two separate
laptes such as Gram. and "Mike" can be mixed. 200-250 v.
200-250 v.
Supplied factory built with EL3d output valves. 12 months guarantee for 15 cms.
Terms: Deposit \$4/13/0 and 9 monthly payments of 28/9 (Total £27/1119).
Twin-bandled perforated cover can be supplied for 251-. Send s.a.c. tot leader.



R.S.C. A11 HIGH FIDELITY 12-14 WATT AMPLIFIER

PUSH-PULL ULTRA LINEAR OUTPUT "BUILT-IN" TONE CONTROL PRE-AMP. Two input sockets with associated controls allow mixing of

speckets with associated controls allow mixing of mixing m

R.S.C. AIIT TRANSISTORISED VERSION of above Complete Kit 9 Carr. 9/6

TWO-WAY TELEPHONE AMPLIFIERS only £3.19.9 Dry batt, operated. Listen and talk back with both hands fre A handsome, highly efficient Japanese product.

CHARGES

REFUNDED

Complete set of parts to build a good quality compact unit suitable for use with any record pia, ing unit. Mains isolated cheases. Separate Bass and Treble controls. Output for 2-8 ohm speaker. For 200-250 v. A.C. 59/11

SELENIUM RECTIFIERS F.W. (Bridged) M 6/12 v. D.C. output. Max. A.C. mput 18 v. la. 3/11. 2a 6/11-la. 9/9. 4a. 12/9. 6a. 15/9. 10a. 25/9. 24v. 15a. 35/9.

R.S.C. 4 watt GRAM AMPLIFIER KIT

POWER PACK KIT Consisting of mains transformer. Metal Rectifit ties, smoothing choke, chassis and circuit, 200/250 v. A.C. mains. Output m.A. 6.3 v. 2a. Supplied with case in fleu of chassis 26/11. Or 22/11embled 39/11.

R.S.C. BATTERY/MAINS CONVERSION UNITS



Type BM1. An all-dry battery eliminator. Size $5\frac{1}{2} \times 4\frac{1}{4} \times 2\ln$ approx. Completely replaces hatteries supplying 1.5 v. and 90 v. where A.C. mains 200/250 v. 50 c/s is available. Complete kit with diagram 47/9 or ready for use 59/11.

R.S.C. 6/12v CAR BATTERY CHARGER KITS For 200-250 v. A.C. mains with variable charge rate selector Complete kit with Ammeter and circuit.

4 amp 49/9. 6 amp Heavy Duty 69/9



New branches open. See opposite page

R.S.C. COLUMN SPEAKERS Covered in two-tone Rexine/Vyna Ideal for vocalists and Publ Address. 15 ohm matching. four 8in, high flux 7 watt speakers. Overall size approx, 42 × 10 × 5in or Deposit 44/- and 9 nonthly payments 34/9. (Total £18/1/6). Cart. 10, Type C412. 40 WATTS. Fitted for Type C412. 40 WATTS. Fitted four 12:in. 12:000 line 10 watt speakers. 56 x 14 x 9:in. Carr. 15/-. 22 Gns. 67 Peposit £3/13/- and 9 monthly payments of 50/- (Total £28/3/-).

12in. HIGH QUALITY

L'SPEAKERS La teak veneere cabinets. 10 Watt Model. Gauss 12,000 lines. 3 or 15 ohms. 5 Gns. 20 Watt Model. 15 ohm. Size 18x18x10in, Gauss 12,000 lines 8 Gns.

Terms available
Rexine covered 10/- extra.

30 Watt Model. Rexine covered 10 gns.

12in. 20 WATT DUAL CONE £5.11.9

12in. 30 WATT DUAL CONE £6. 19.9 Normally £13 approx. Carr. 10/-. 20.17.7

15in. 40 WATT Carr. 10/-. Carr. 10/-. L2 Gns.

FANE 18in. 100 WATT SPEAKER
Specially constructed for tremendous power andling. Peak 900 watts.
Guarantees 2 years.

TRANSISTOR SALE Mullard 0071, 0072, 007-2/11, 0044, 0045, 3/1/

FM DIAL & DRIVE ASSEMBLIES 13/5

T.V. ELECTROLYTICS 200 mfd., 150 -150 mfd.

90 mfd. 100-100 mfd. 350v. 100-200-60-25 30/- doz. mized. Mail order only. STAAR 9v. GRAM TURNTABLES 3 GN

HEAVY DUTY SELENIUM RECTIFIERS 12v. 15 amps., F.W. (Bridged) Only 19/5

R.S.C. MAINS TRANSFORMERS FULLY GUARANTEED. Interleaved and Imprenated. Primaries 200-250v. 50c/s. Screene MIDGET CLAMPED TYPE 2 × 24 × 24 in.

FULLY SHROUDED UPRIGHT MOUNTING 33 : TOP SHROUDED DROP-THROUGH TYPE

350-0-350v, 150mA, 8.3v 4a, 0-5-6.3v. 3a, 39/1. FILAMENT or TRANSISTOR POWER PACK Type on H.P. and Credit Sale FILMMENT OF IMMESTS OF FOWER FACE 1796 6.3v. 1.5a. (59. 6.3v. 2a. 7/9. 6.3v. 8a. 9/8. 6.3v. 6a. 19.9v. 19. 19.9v. 12v. 1a. 8/9. 12v. 3a. or 22v. 16a. 19.9v. 0-18v. 14. 15/9. 0-12v.16b.42v. 2a. 27/9. CHARGER TRANSFORMERS 0.9-18v. 17a. 13/11. 13/11. 13/11. 13/11. 5a. 21/11. 6a. 25/11. 6a. settled in

31/11. AUTO (Step UP/Step DOWN) TRANSFORMERS u-110/1209 -200-230-250v. 50-80 watts . . 14.9 150 watts, 29/11. 250 watts, 49/9, 500 watts 99 9 OUTPUT TRANSFORMERS

UTPUT TRANSFORMERS taudard Pentode 5.000 Ω or 7,000 Ω to 3Ω high-Pull 8 watts EL84 to 3Ω or 15Ω ... high-Pull 10 watts 6V6 EUL*6 to 3, 5, 8 or

Phish-Pull 10 wasts 5.

15 \(\Omega \).

Push-Pull EL84 to 3 or 15 \(\Omega \) 10-12 wats Push-Pull Ultra Linear for Mullard 510, etc. Push-Pull 15-18 watts, sectionally wound 61.6, K766, etc., for 3 or 15 \(\Omega \).

Push-Pull 20 watt high quality sectionally wound, EL34, 61.6, K764, etc., to 3 or 15 \(\Omega \), and the shroulded 21 9 19/9 35/9 29 9

SMOOTHING CHOKES SMOOTHING CHUKES
150ml 7-10H, 250n 12/9
100mlA, 10H, 2000 9/11
80mlA, 10H, 3500 7/9
60mlA, 10H, 4000 4/11
RISCONTRES LTD.

55/9

WW-144 FOR FURTHER DETAILS

SWANCO PRODUCTS LTD.

GINAP AMATEUR RADIO SPECIALISTS GIPGO

NEW EQUIPMENT

Sommerkamp F-Series Equipment:
FR-100B double conversion superheterodyne with
crystal controlled first mixer, 80-10 metres
FL-200B SSB/AM/CW transmitter, 240-watts FEP,
complete with built-in power supply and antenna

140 0 0 100 0 0 220 0 0 relay
FL-1000 linear amplifier, 960 watta PEF
Sommerkamp FT-150 transceiver, 80-10 metres
Swan Line Equipment:
Swan 500 88B Transceiver, 80-10 metres
Swan 350 88B Transceiver, 80-10 metres
Swan 350 88B Transceiver, 80-10 metres
Swan 140 VFO and shapter
Hallieratter Equipment:
SX-120 Communications receiver
SX-122 Communications receiver
SX-122 Communications receiver
SX-146 88B Receiver, 80-10 metres
HT-46 88B Receiver, 80-10 metres
HT-46 88B Reado Ldd.:
Eddystone Radio Ldd.:
Eddystone EA12 Amateur Banda Receiver, 160-10 netres 250 0 216 0 49 0 61 15 0000 86 15 148 5 137 5 192 5 42 15

185 0 133 0 66 0 53 0 60 6 54 5 nietres
Eddystone 940 Communications receiver
Eddystone 840C Communications receiver
Eddystone EG10 receiver
Eddystone EB35 receiver
Eddystone EB36 receiver

Eddystone EB36 receiver
Trio Trio Communications Receivers:
Trio JR-60 14 tubes annateur communications receiver, 540 kc/s-30 Mc/s, plus 142-148 Mc/s...
Trio 9R59 tube communications receiver
Trio 9R59DE 8 tube communications receiver
Trio 9R59DE 8 tube communications receiver
Trio JR500SE Annateur bands receiver 80-10 m.
Lafayette Communications Receivers. 80-6 metres
HA-700 Communications receiver (with product detector). 61 19 34 13 36 15 61 19 44 2 0

37 16 0 67 10 0

K.W. 2000A 88B Transcelver, 100 m. 10 m. (with P8U)

Mosley Electronics (Beams):
TA-334r. Triband three-element beam
TA-324r. Triband two-element beam
TA-31f. Triband two-element beam
TA-31f. Triband vertical
TD-31r. Wire Trap Dipole
Channelmaster rotators
Ohannelmaster rotators (automatic)
Park-Air Electronics Ltd.:
2-Metre Transmitter (complete with mic., etc.)
Jet Set Aircraft receiver
Sky Bandit Aircraft receiver
Kurer Aircraft, short, medium, and long wave receiver 220 0 0 27 5 19 5 11 11 8 5 6 15 13 13 18 18

90 0 12 0 23 10 41 9 6

receiver Light Aircraft Transmitting and Receiving Equip-Swanco/CSE Equipment: Swanco/CSE 2AL solid state transmitter Swanco/CSE 2AE solid state receiver Swanco/CSE Type II A.T.M.A. mobile/fixed/portable action

system
Extra cole (when more than one tand is required)
Swanco Quad Spiders (pr pair)
Echellord Communications Equipment:
Echellord B1/4 transmitter for a metre
Echellord M1/4 transmitter (mails or mobile)

Echelford C1/4 4-metre converter
Full range of Drake Equipment available to order.
Full range of Henthelt Equipment available to order.

Codar Radio Company

CR.45RB 11 7 0
AT5 transmitter 16 10 0
250 volt PSU 8 0
12 RC control 2 7 6
T28 residue 15 10 0
Mini-Clipper 1 19 6 Fartridge Electronics:

5 0 0

SECOND-HAND EQUIPMENT

Many Items in stock including: 14:300, K.W. "Viceroy'a."
K.W. "Vanguard" Gelso 21:27R, 14:50, Tiger TR100,
Viking "Valient", Dx-100, 810, K.W. "Vallent," K.W., 76.
K.W.77, R.A.! Mohkun, B-44MKII's, ££10°a, 840A, 640Cs, etc.

Full Service Facilities - receivers re-aligned, transmitters serviced,

Illustrated Catalogue 7/6 post paid.

SWANCO PRODUCTS LTD.

Dept. W 247 Humber Avenue

COVENTRY

Telephone: Coventry 22714 Hours: Mon.-Sat. 9a.m.-6p.m.

USED SCIENTIFIC EQUIPMENT

The second of th	
High Vacuum Pumps from 1 to 120 c.f.m., diffusion pumps from lin9in., gauges and accessories, etc.	P.O.A.
Air Liquefier. Philips PW 2000/25. 4 litres/hour. As new	
Induction Heater from I kW at £180 to 6 kW, and higher, from	
Dielectric Heater. Pye 12 kW, 27 Mc/s., £450. Redifon 4 kW.	
10 Mc/s.	€300
Inspection Enlarger. Hilger X50	£120
PH Meter. ElL continuous reading, as new, 0-14 PH	£120
Recording Polarograph. Cambridge	£250
Sedimentation Balance. Gallenkamp PC650	£100
Centrifugal Sediometer. Gallenkamp PC700	£125
End Runner. Pascal IOin., little used	£80
Tube Furnace. 2in. x 12in., controlled atmosphere 1,000°C.	£250
Chart Recorders, Pyrometers and Controllers. All types and sizes, from £2	5-£200
High Precision Potentiometer. Cambridge Standard Instru-	
ment, measures up to 48 v. X 0.0001 volts	£450
High Voltage Pulse Generator. 10 kV. 600 m.a. DC supply with delaylines, chokes, etc., 2 Micro sec., 6 microsec., 10 microsec.	€400
Thermocouple Amplifier. Barr & Stroud with PSU	£120
Radio Isotope Container. Pantatron CR2	€240
Geiger Muller Tubes. BF3 tubes, etc	O.A.
Spot Welder. Bench Mounted, £75, and others for mounting.	
Variable Transformer. Motor driven, 3 phase 10 kW., Berco	€45
Various chassis, cabinets, laboratory equipment, etc., etc.	

ASK FOR CATALOGUE

V. N. Barrett & Co. Ltd.,

286a, Lower Addiscombe Road, Croydon CRD 7AB 01-654-6470

WW-145 FOR FURTHER DETAILS

SUPER QUALITY NEW RESISTORS

High Stability

Garbon Film

Low Noise

ivy 5% E24 series, 5.1Ω to 330kΩ, 1/10 doz. mixed; 14/6 100 mixed;

13/- 100 in 100's of one ohmic value.

10 to 4.7Ω available, id. extra per resistor.

which is 12/- 100 in 100's of one ohmic value.

12/- 100 in 100's of one ohmic value.

12/- 100 in 100's of one ohmic value.

15/6 100 in 100's of one ohmic value.

Which is 100 in 100's of one ohmic value.

All mixtures to your specification. Large quantities stocked.

All mixtures to your specification. Large quantities stocked.

Quality carbon skeleton pre-sets: 100, 250, 500, 1k, 2k, 2.5k, 5k, 10k, 20k, 25k, 50k, 10k, 250k, 500k, 1M, 2M, 2.5M, 5M, 10MD.

All available in horizontal or vertical mounting, 1/- each.

yolume controls: 100, 250, 500Ω series to 10MD linear, 2/3 each.

5k, 10k, 25kΩ and series to 5MΩ log. 2/3 each.

Electrolytics, low cost: 5, 10, 25, 50μ 10V, 5, 10μ 25V 9d. each. 100, 200μ 10V, 25, 50μ 50V 1/-d. each.

Mullard electrolytics, sub-min C426, whole series stocked.

Ceramic discs: 0.01μ 50V 5d., 0.02, 0.05μ 50V 6d.

SEMICONDUCTORS

SEMICONDUCTORS

SILICON Low noise, high gain: BC169 2/9; BC109 4/-; 2N3707 5/-; 2N4058 5/6. High gain: BC168 2/6; BC108 3/11; 2N2926/yellow 3/6; 2N4062 5/6. High power: 2N3055 16/6; 40465 16/3; MIES21 21/3; MIE371 PNP 24/6. Field effect: MPF105 10/-; 2N3819 14/9; 2N3820 24/6. Many others: BC167 3/-; BC107 4/-; 2N3702 4/-; 2N3703 4/-; 2N3704 4/-; 2N3705 4/-; CS2925 5/-; CS2926/red 3/9; C407 6/-, etc. GERMANIUM

GERMANIUM
Many types including: ACY22 3/6; 2G308 6/9; 2G309 7/9; 2N1304 4/-;
2N1305 4/-; NKT274 3/8; NKT403 16/3; 2N2147 16/9; 2N2148 13/6;
ADI61 9/-; ADI62 9/-; 2G371 2/9; MAT101 8/6; MAT120 7/9.
MINIATURE SILICON DIODES: 30V 75mA 1/3 each; OA202 2/-.
Other diodes: OA47, OA70, OA81 1/9 each; OA90 OA91, OA95 1/3 each.

PEAK SOUND PRODUCTS

CIR-KIT No. 3 Pack 12/6; adhesive copper strip 5ft. × ½ or ½ ln. 2/-.

Perforated board 0.1 ln. matrix, 5in. × 3½ in. 4/-; 2½ in. × 3½ in. 2/6.

Transistorised Stereo Amplfier kit type SA8-8 £10/10/-.

Cabinet £3; Power supply kit £3. Post free and 15% discount! ALL GOODS BRAND NEW. NO SURPLUS. FAST DELIVERY. DISCOUNTS: 10% over £3; 15% over £10. P. & P. 1/-, free over £1

ELECTROVALUE 6 MANSFIELD PLACE, ASCOT, BERKSHIRE

ADVANCE TEST EQUIPMENT

VM76

R.F. Measurements in excess of 100 mHz and d.c. measurements up to 1,000V with accuracy of ±2%. D.c. range—300 mV-1 kV f.s.d. A.c. range—300 mV-300 V r.m.s. Resistance in 8 ranges, 0.02-500 Megohms.

Manufacturer's price £90: Our price £72

VM77C: A.C. Millivoltmeter

1 mV-300 V full scale in 12 ranges. Freq. range 15 c/s-4.5 Me/s. Input impedance 10 Megohms 20 pf. Calibrated in r.m.s. volts for sine wave input and dB. 100-250 V a.c. input.

Manufacturer's price £55: Our price £40

VM78: A.C. Millivoltmeter

Transistorised. 1 mV-300 V in 12 ranges. Freq. 1 c/s-1 Mc/s. Input impedance 2 Megohms 60 pf. Calibrated in r.m.s. for sine wave and input

Manufacturer's price £70: Our price £55

TT1S: Transistor Tester (CT472)

Suitable for measuring medium and low powered transistors. Current gain (B) can be measured in range 10 to 500 for p.n.p. and n.p.n. types, either in circuit using the clip on probes provided. Small compact instrument

Manufacturer's price £57: Our price £37/10/-

VM79. **UHF** Millivoltmeter

Transistorised. A.c. range 10 mV-3 V f.s.d., 10 ranges. D.c. current range 0.01 μ A-0.3 mA f.s.d., 10 ranges. Resistance 1 Ohm-10 Megohms in 7 decade ranges. Complete with probe.

Manufacturer's price £180: Our price £125

IIB: Audio Signal Generator

15 c/s-50 kc/s in 3 ranges. Output 600 Ohms, 0.1 mW-1 W (0.25-24 V), variable. Attenuation 20 dB-600 Ohms (Attenuator is incorporated), output 10 mW (2.5 V). 100-250 V a.c. Manufacturer's price £46: Our price £30

J2B: Audio Signal Generator

Same specification as for the J1B except that this model has an additional 2 in meter calibrated 0-40 V a.c.

Manufacturer's price £50: Our price £35

H1B: Audio Signal Generator

15 c/s-50 kc/s in 3 ranges. Sine wave 200 μV-20 V r.m.s. Square wave 1.4 mV-140 V peak to peak (approx.). 100-250 V a.c.

Manufacturer's price £42: Our price £30

Special offer of 10% discount for schools and Technical Colleges, etc. These were manufactured in U.K. by Advance Electronics Ltd. NEW, all in original sealed carton. Carr. 10/- extra per item.

S.A.E. for all enquiries. If wishing to call at Stores, please telephone for appointment.

W. MILLS

3-B TRULOCK ROAD, TOTTENHAM, N.17

Phone: Tottenham 9213

CONDENSERS. 10 mfd. 1,000 y., 12/6, post 2/6. 8 mfd., 1,200 volts, 12/6, post 3/-. 8 mfd. 600 volts, 8/6, post 2/6. 0.25 mfd., 2 kv., 4/-, post

AUTOMATIC PILOT UNIT Mk. 2. This complex unit of diodes and valves, relays, magnetic clutches, motors and plug-in amplifiers, with many other items, price £7/10/-. £1 carriage.

APNI ALTIMETER TRANS, REC., suitable for conversion 420 mc/s. complete with all valves 28 v. D.C. Dynamotor and 3 relays, 11 valves, price £3 each, carr. 10/-.

ROTARY TRANSFORMERS. 24 v. input, 175 v. at 40mA output, 25/-, plus 2/- post. 12 v. input, 225 v. at 100 mA. output, 25/-, plus 3/-post. (All the above are D.C. only.)

AVO MULTIRANGE No. I ELECTRONIC TEST SET: £25 each,



HRO RECEIVER. Model 5T. This is a famous American High Frequency superhet, suitable for CW, and MCW., reception crystal filter, with phasing control. AVC and signal strength meter. Freq. range 50 kc/s. to 30 mc/s., with set of nine coils. Receiver only in working order, £18/10/-, carr. 15/- cach. Set of nine coils. 212/10/-, available only with set. Power unit for HRO 190/240 w AC \$2/15/-, carr. 10/with set. Power unit for HRC 100/240 v. A.C., £2/15/-, carr. 10/-

SPECIAL OFFER: Complete HRO SET (Receiver, Coils & Power Unit) for £30, plus 30/- carr.

HRO-M-SETS available with UX type valves; secondhand cond., with 5 coil and power unit, £20 each, carr. 30/-.

CONVERTERS. Type 8a, 24 v. D.C., 115 v. A.C. at 1.8 amps 400 cycles, 3-phase, £6/10/- each, post 8/-.

MARCONI DEVIATION TEST SET, TF934: freq. 2.5-100 Mc/s. Can be extended to 500 Mc/s. Deviation range 0-5, 0-25 and 0-75 Kc/s.

MARCONI IMPEDANCE BRIDGE, TF-373: inductance 5μ h-100H in 5 ranges, capacity 5pF-100 μ F in 5 ranges, resistance .05 mcg.-1 mcg., power supply 250 v. A.C. £37/10/- cach, carr. 15/-.

CT.49 ABSORPTION AUDIO FREQUENCY METER: freq. range 450 c/s-22 Kc/s., directly calibrated. Power supply 1.5 v.-22 v. D.C. 450 c/s-22 Kc/s., directly calibrated. £12/10/- each, carr. 15/-.

TACAN. Trans./Receiver, same as ARN21, British made, STC, TR9171 complete with five 2C39As with associated valve-holders. As new price £25. Used condition, £15, carriage £1.

RELAY UNITS. 2 high speed relays H96E, 1700+1700 ohms, 1 change-over relay 14,000 ohms, 1 CV 455, 100 ohms and 1 meg. pot., etc. Mounted in box, 4in. $\times 6$ in. $\times 30$ in., 30/- cach, 4/- post.

RECEIVERS. Type AR88D: freq. 540 Kc/s-32 Mc/s. £45 each, carr. £2, AR88 SPEAKERS. New in cartons, metal case with black crackle finish

AR88 SPARES. Antenna Coils L5 and 6 and L7 and 8. Oscillator coil L.55. Price 10/- each, post 2/6. By-pass Capacitor K.98034-1, 3 × 0.05 mfd. and M.98034-4, 3 × 0.01 mfd., 3 for 10/-, post 2/6. Trimmers, 95534-502, 2-20 p.f. Box of 3, 10/-, post 2/6. Block Condenser, 3 × 4 mfd., 600 v., £2 each, 4/- post. Filter Choke, L45 and 50, K901433-501, 25/- each,

AIRCRAFT RECEIVER ARR2. 235-258 Mc/s. tunable, 24 v. D.C. input, \$3 ca. 7/6 carr.

HEWLETT PACKARD TYPE 400C: 115 v./230 v., input 50/60 c/s. Freq. range 20 c/s-2 Mc/s. Voltage range: 1 mV-300 v. in 12 ranges. Input impedance 10 megohms. Designed for rack mounting, £30 each,

COMMAND RECEIVERS: Model 3-6 Mc/s. and 6-9 Mc/s., as new, price £5/10 - each, post 5/-

SIGNAL GENERATORS:

MARCONI TF-144G: freq. 85 Kc/s-25 Mc/s, internal and external modulation, power supplies 200/250 v. A.C. (secondhand cond.), price £25 ca.; or available in transit case, complete with spares, in first class condition £30 ca., carr. on both 30/- ca.

TS155e/UP (as new): price £75 each, carr. £1.

CT53. Freq. range 8.9-300 Mc/s. with Calibration chart. Output 1µV-100 mV. internal square wave and sinewave modulation at 100 c/s., external modulation 50 c/s-10 Kc/s, 230 v. A.C. Complete with chart, etc., price £27/10/- ea., carr. £1.

MARCONI TF801A/1 Freq. 10-300 Mc/s, 4 bands, output 200mV, Attenuator 0-110dB. Input 75 ohms. £65 each, carr. £1.

MARCONI TF516-F/1: Covering 10-18 Mc/s, 33-58 Mc/s., 150-300 Mc/s. £12/10/- each, carr. £1.

MARCONI CT218: price £65 each, carr. 30/-.

CT.480 and 478: 1.3-4.2 Mc/s, F.M. or A.M., price £75 each, carr. 30/-.

TELEPHONE EQUIPMENT:

GPO 'CANDLESTICK' TYPE TELEPHONE. Upright model with receiver, ideal novelty for converting to lampshade. Available any colour, £5/10/- ca., post 7/6.

TELEPHONE WIRE: 220 yds., £1 a roll, post 6/-

GPO TERMINAL BLOCKS, 7/6 each, FUSE AND PROTECTOR, 7/6 each Post on both 2/6.

TELEPHONES (PORTABLE) TYPE F." Suitable for all outdoor activities up to a range of 5 miles. Price \$7/10/- each, as new, complete with carrying case. Price, \$5/10/- each, secondhand. Carr. 10/-.

TELEPHONE EXTENSION CORD. Brown, 3-way; come in lengths of 6ft. and 14ft., 7/6 and 15/- respectively. Post 2,6.

BC-433-G COMPASS RECEIVER: Freq. 200-1,750 kc/s. in 3 bands, suitable for aircraft, boats, etc. Complete with 15 valves, power supply input 24 v. D.C. at 2 amps. Receiver only £5 each. Carr. 15/-.

TCS MODULATION TRANSFORMERS, 20 watts, pr. 6,000 C.T., sec. 6,000 ohms. Price 25/-, post 5/-

NIFE BATTERIES: 6 v. 75 amps., new, in cases, £15 each, £1 carr.; 6 v. 160 amps., new in cases, £25 each, £1/10/- carr.; 4 v. 160 amps., new, in cases, £20 each, £1/10/- carr.

L.R.7 Cells, only 1.5 v. 75 amps., new, £3 each, 12/- carr.

The above batteries are low resistance designed to give heavy surge for starting and can be stored for long periods without any effect to their

WAVE GUIDES FLEXIBLE CG-182/APM40. Length 18 inches. Price £2 each, post 4/-.

MACHMETERS: Range 0:1 and 0:1.2, 6A/3384 & 5325 respectively, price 30/- each, postage 5

FUEL INDICATOR Type 113R: 24 v. complete with 2 magnetic counters 0-9999, with locking and reset controls mounted in a 3in. diameter case. Price 30/- each, postage 5/-.

DRY BATTERIES, NO. 1. HT 90 v. and $7\frac{1}{2}$ v., size $2\frac{1}{2}$ in. \times $3\frac{1}{4}$ in. \times 5in., 5/- each, or 5 for £1, post 4/- and 7/6 respectively.

BATTERY NO. 4 (suitable for bells, etc.). 41V., size 41in. x6in. x21in. 5/- cach. Post 3/-

UNISELECTORS (ex equipment): 10 Bank, 50 Way, alternate wipe, \$2,55-ea. 6 Bank, 25 Way, alternate wipe, \$2/2,6 ea. 8 Bank, 25 Way, \$2/2/5/-ea. 6 Bank, 25 Way, \$2 ea. 4 Bank, 25 Way, \$35/-ea. All the above are 75 ohm coil. Postage 4/- per uniselector.

FREQUENCY METERS: IM-13 or BC-221; 125-20,000 Kc/s., £25 each, carr. 15/-. T\$174/U; 20-250 Mc/s. modulated, £45 each, carr. 15/-. T\$323/UR; 20-450 Mc/s., £75 each, carr. 15/-. FR-67/U: This instrument is direct reading and the results are presented directly in digital form. Counting rate: 20-100,000 events per sec. Time Base Crystal Freq.: 100 Kc/s. per sec. Power Supply: 115 v., 50/60 c/s., £100 each, carr. £1.

AMERICAN EQUIPMENT: Power supply, PP893/GRC 32A; Filter D.C. Power Supply F-170/GRC 32A; Cabinet Electrical CY 1288/GRC 32A; Antenna Box Base & Cables CY 728/GRC; M1st Erection Kits, 1186/GRC; Receiver type 278B; Directional Antenna CRD.6: Comparator Unit, CM.23; Directional Control CRD.6, 567/CRD and 568/CRD; Azimuth Control Units, 260/CRD.

GEARED MOTORS: 24 v. D.C., current 150 Ma, Output 1 r.p.m. 301- cach, 4/- post. Assembly unit with Letcherbar Tuning Mechanism and potentiometer, 3 r.p.m., £2 cach, 5/- post.

MOTORISED ACTUATOR: 115 v. A.C. 400 c/s. single phase, reversible, thrust approx. 3 inches complete with limit switches, etc. Price £2/101- cach, postage 5/- (ex equipment).

D.C. MOTOR: 27 v. D.C. with gear box, 4 r.p.m. Price 25/-, postage 3/- (ex equipment

Actuator Type SR-43: 28 v. D.C. 2.000 r.p.m., output 26 watts, 5 inch screw thrust, reversible, torque approx. 25 lbs., rating intermittent, price \$3 each, post. 5/-. 28 v. D.C. 200 r.p.m. current consumption approximately 6 amps. Price \$3/10/-, post 7/6.

FRACTIONAL MOTORS & FANS: Low Inertia Motor 5UD/5361, Type 903, 24 v. input D.C., \$2/10/- each, 5/- post.

Model PM84: 28 v. D.C. @ 2 amps., 4,500 r.p.m., output 40 watts continuous duty complete with magnetic brake. Price £2 each, postage

Model SR-2: 28 v. D.C. 7,000 r.p.m., duty intermittent, output 75 watts, price 25/- each, postage 4/~
A.C. Motor 115 v. 50 c/s. 1/300 H.P., 3,000 r.p.m. Capacitor 1mfd, 25/-post 3/-. Dalmotor SC5, 28 v. D.C. at 45 amps; 12,000 r.p.m. output 750 W. (approx. 1 h.p.), brand new, £2/10/- each, post 7/6.

CATHODE RAY TUBE UNIT: With 3in. tube, colour green, persistence complete with nu-metal screen, £3/10/- each, post 7/6.

TRANSMITTER/RECEIVER TCS-12: Freq. 1.5 Mc/s-12 Mc/s, output 25 W., complete stations available with antenna equipment, mast, and petrol generator. Trans-receiver, complete with 12 v. D.C. Power Unit and A.T.U. \$25 each, carr. \$2/10]-. Petrol Generator Unit for the above \$20 each, carr. \$3. Complete aerial system \$10 each, carr. \$2.

S.A.E. for all enquiries. List available 6d. If wishing to call at Stores, please telephone for appointment.

W. MILLS

3-B TRULOCK ROAD, TOTTENHAM, N.17

Phone: Tottenham 9213

004, 0								
0071 0	TRANSISTOR BARGAIN SALE! NEW STOCK AT UNBEATABLE PRICES!							
0C4. 0C45 0C81D now only 1/6 each! \$6(0) - per 100. 1C71, 0C73 equivalent 1/2 - each! \$2(0) - per 100. 2N73 N, P. Milleon Planar, 300 nW 2-20 Mefs. High speed aw itching 2N73 N, P. Nilleon Planar, 200 mW 2-20 Mefs. High speed aw itching 2N73 N, P. Nilleon Planar, Epitazial, 300 nW, 300 Mefs. 22/6 each! B8 V38 N, P. N. Silcon, Planar, Epitazial, 300 nW, 300 Mefs. 22/6 each! AF212 P.N.P. Germanium 3licon Dill. low noise V.H. P. amplifiler 2/6 each! Committee 1/2 N, P. Germanium 3 Merchanium 3 M								
2N753 N	.P.N an	Transist	Oth 2/	6 cach!	Link mark	0/0/- per 100.		010 - 11
B8 Y 28	N.P.N. Bil	icon Plai	nar, Epitaxia	1, 300m	W. 300 Mc/s	witching	- 11	2/6 each! 2/6 each!
B8Y65 1	N.P.N. Sil	icon Plas	nar, Epitaxia	l, 800m	W. 100 Me/o	160		2/B each!
Complet	e sets of to	ransiston	s for radio:	OM DODA	e v.11.12. am	pluter		2/6 eacht
2G344A/ OC44/Oc	2G345A/2	G345B/2	G371A/2G37	8A/2G3	78A+diode	as large alargement		15/- only!
Light ser	naitive tra	nsistors	similar to OC	2P71	***			2/- eacht
Billicon d	KED. UI	TESTE	D TRANSIS	STORS	TO CLEAR	y lng electronic	7	/6 for 50!
20 for 10	0/				artening my Ki	y mig electronia	COLEGUE	. The concili
BA 100	type rect					! ONLY 2/6	each.	24/- doz.
ELECTR	OLYTIC C	CONDEN	SERS! FAN	TASTIC				
50µF	450 volt	а.,	1/3		20 + 4 39 + 39	275 vol	La .	10d- 1/6
64µF 500µF	275 volt	8	1/3 1/2		8+ 8	450 vol	Le .	1/9
800µF	15 volt	S	1/2		8+16 50+50	450 volt	.s .	1/9
800µF 500µP	275 volt 30 volt 15 volt 25 volt	8	10d.		40 + 40	275 volt 450 volt 450 volt 275 volt 275 volt 275 volt	8 .	1/6 1/9 1/9 2/- 2/1
50/50/50.	350v	2/2	100/100	F. 12v	3/2	250µF.	50 v	10d.
1.000µF,	70v 1.	3/2	1,250µ	P, 50v	4/-	30,000	F. 30v	25/-
1,500µF.	50v	4/-	250/250	0. 325v	41-	1,000µ1	7. 15V	1/6
			2000/20	000, 25	4/6	275 volt 20 275 volt 250µF, 12,500µ 30,000µ 1,000µl 500µF,	15v.	10d.
10.25µF		3 volt	July 1	2.0	50 rolt	30µF	4.1	10 volt
	: 1	0 voit	GuF		3 volt	40uF		3 volt
luF luF	1. 1	5 Volt	641	11	12 volt	40µF		6.4 volt
Links	5	0 volt	6µF		150 voit	50µF		9 volt
1.25µF 2µF	1	S volt	But P		3 volt	50µF		12 volt
2μF 2μF		9 volt	8µF		25 voit	64µF		9 volt
24F	5	0 volt	Su F		350 volt	100µF		3 volt
241P 241F	70	volt volt	8µF		275 volt	100µF		9 volt
24F	350	volt	10µF		6 volt	150µF		12 volt
The Branch	350	volt	10µF		12 volt	200µF		3 volt
2.5µF 2.5µF 3µF 3µF	20	volt	10µF	* *	25 volt	200µF		4 volt
3µF	15	rolt.	12µP		20 volt	200µF		16 volt
3µF	20	volt	1644		40 volt	250µF 250µF		2.5 volt
8µF 3.9µF	450	volt	16µF		150 volt	250µF		9 volt
3.2µF	6.4	volt	20µF		6 volt	250µF	4.4	25 volt
8µF 3.2µF 3.2µF 3.2µF 4µF 4µF	64	volt	20µF		9 volt	350µF		9 volt
4µ¥	12	volt	25µF		6 volt	350µP 400µF	**	2.5 volt
4μF 4μF 4μF	64	volt	250/256 2600/22 250F 250F 250F 250F 250F 250F 250F 25		12 volt	1.000µF. 30µF 30µF 40µF 40µF 40µF 40µF 50µF 50µF 64µF 100µF 100µF 100µF 200µF 200µF 200µF 200µF 200µF 250µF 250µF 250µF 250µF 250µF 640µF 500µF 640µF 500µF 640µF 640µF 640µF		15 volt
4µF	100	volt	25μF	**	15 volt	500µF		6 volt
5μF 5μF	25	volt	25µF	**	25 volt	640µF		2.5 volt
	240	All at	9/- per doze	n. 20 p	er 10/- four	selection)	**	12 volt
PAPER C						acreculous.		
0.001µF	500	volt	0.02µF 0.02µF 0.1µF 0.1µF	*11	600 A.C.	0.25µF	4.5	350 volt
0.001μF 0.002μF	. 1000	volt	0.02µF		600 A.C. 350 volt 350 volt	0.25μF 0.5μF 0.5μF		350 volt 500 volt
0.002µF 0.003µF	750	volt	0.1µF		750 volt		**	JOU VOIL
MILLABA	nor ermo	mmb as	All at 15/- p	er 100:	3/- per doze	en.		
MULLARI	400 voits	TER CA	PACITORS.		HALF PRIC	E		-
0.0022aF			4d.		0.1344	160 volta	**	7d.
0.0022µF	400 volta				0.000			8d.
0.0022µF 0.0018µF 0.0015µF 0.001µF	400 volta 400 volta 400 volta	11	4d.		0.244	160 volts	**	
0.0022µF 0.0018µF 0.0015µF 0.001µF	400 volta 400 volta 400 volta 400 volta	7	4d.		0.0ötiµF	125 volta 125 volta 125 volta		7d.
0.0022µP 0.0018µP 0.0015µF 0.001µP 0.01µP 68pF Tubu 120pP Disc	400 volts 400 volts 400 volts 400 volts dar pulse or pulse cer	ceramic	4d. 4d. 6d. each 6d. each		0.056µF	400 volta 160 volta 160 volta 125 volta 125 volta	••	7d. 1/6
120pP Disc	CIAL V	amie	6d. each	Ceramic	0.1			7d. 1/6
VERY SPI Well assort	ECIAL VA	amic LUE! I types a	6d. each Silver Mica, (and values.]	ros- ber	Polystyren 100.	e Condensers.		7d. 1/6
VERY 8P Well assort RESISTOR	ECIAL VA	amic LUE! I types a	6d. each Sliver Mica, (and values.]	es and v	Polystyren 100.	e Condensers.		
VERY 8P Well assort RESISTOR	ECIAL VA	amic LUE! I types a	6d. each Sliver Mica, (and values.]	es and v	Polystyren 100.	e Condensers.		
VERY SPI Well assort RESISTOR 6/6 per 100 Also 1 to 3 WIRE-WO	ECIAL VA Led. Mixed S. Give-and D or 55/-1 watt close UND RES	ALUE! I I types a way offer per 1,000 toleran ISTORS.	6d. each Silver Mica, (and values.] rl Mixed typ	es and v	Polystyren 100.	e Condensers.		
120pP Disc VERY 8Pl Well assort RESISTOR 6/6 per 10 Also 1 to 3 WIRE-WO CONNECTI	ECIAL VA Led. Mixed S. Give-and O or 55/-1 watt close UND RES NG WIRE	amic LLUE! 1 types a way offer per 1,000 toleran ISTORS.	6d. each Bilver Miea, (and values.] I Mixed typ ce. Mixed v. 1 watt, 3 w.	es and values. 7; att, 6 wi	Polystyren 100. alues. 4 to 6 per 100. att, 6d. each	e Condensers. watt. 55/- per 1,000 7 watt and 1		
120pP Disc VERY 8PI Well assort RESISTOR 6/6 per 10 Also 1 to 3 WIRE-WO CONNECTI 10yds 1/-;	c pulse cer ECIAL VA Led. Mixed S. Give-au D or 55/- 1 watt close UND RES NG WIRE 100yds. 7	amic LUE! 1 types a way offer per 1,000 toleran ISTORS. THIN, 6: 500	6d. each 6d. each 8liver Miea, (and values.] 1 Mixed typ 1	es and values. 7; atl, 6 w: LATED st 4/6):	Polystyren 100. alues. 4 to 6 per 100. att, 6d. each	e Condensers. 1 watt. 55/- per 1,000 7 watt and 1 0 - (post 6/-).		
VERY 8PI Well assort RESISTOR 6/6 per 10/ Also i to 3 WIRE-WO CONNECTI 10 yets 1/-; VALVES. DY87	c pulse cer ECIAL VA Led. Mixed S. Give-a: D or 55/- p watt close UND RES NG WIRE 100yds. 7 BRAND-N	ALUE! I types a way offer per 1,000 toleran ISTORS. THIN, 76: 800	od. each 6d. each Silver Mica, (and values.] I Mixed typ, ce. Mixed v. 1 watt, 3 w P.V.C. INSU byds 25 - (po D BOXED, 1 EY86	es and values. 7; atl, 6 w: LATED st 4/6):	Polystyren 100. alues. 4 to 6 per 100. att. 6d. each 1.000yds 4	e Condensers. 1 watt. 55/- per 1,000 7 watt and 1 0 - (post 6/-). ICES!	0_watt	9d, each.
120pP Disc VERY 8PI Well assort RESISTOR G/6 per 10d Afso 1 to 3 WIRE-WO CONNECTI Ibyds 1/-; VALVES, DY87 EARC80 ECC83	c pulse cer ECIAL VA Led. Mixes S. Give-a: O or 55/- 1 watt close UND RES NG WIRE 100yds. 7 BRAND-N	ALUE! I 1 types a way offer 1,000 toleran ISTORS. THIN, 76: 500	Gd. each Biliver Mica, (and values.] I Mixed typ. c. Mixed v. I watt, 3 w. P.V.C. INSU D BOXED, 1 EY86 EY87 PA HOSO	es and values. 7: att, 6 with LATED out 4/6):	Polystyren 100. Talues. 1 to 6 per 100. att, 6d. each 1.000yds 4 30TTOM PR 5/10 5/10	e Condensers. 3 watt. 55/- per 1,000 7 watt and 1 0 - (post 6/-). ICES! PCL86 PFL200	0 watt	9d. each.
120pP Disc VERY 8PI Well assort RESISTOR 6/6 per 10d Also 1 to 3 WIRE-WOOD CONNECTI 10yds 1/-; VALVES, DY87 EA10:80 ECC83	c pulse cer ECIAL VA Lect. Mixes S. Give-ar O or 55/- p watt close UND RES NG WIRE 100yds. 7 BRAND-N	amic ALUE! 1 1 types a way offer role toleran ISTORS. THIN, 16: 500 EW AN. 10 6/1 6/5 6/5	od. each 6d. each 8liver Mica, (and values.) 1 Mixed typ ce. Mixed v. 1 watt, 3 w P.V.C. INSU byds 25 - (po D BOXED, 1 EY86 EY86 EY86 P.97	es and values. 7; att, 6 with LATED set 4/6):	Polystyren 100. calues. 4 to (6 per 100. att, 6d. each 1.000yds 4 30TTOM PR 5/10 6/2 5/10	e Condensers. § watt. 55/- per 1.000 7 watt and 1 0 - (poet 6/-). ICES! PCL86 PFL200 PL36 PL91	0 watt	9d. each. 7/4 10/2 8/9 7/4
120pP Disc VERY 8PI Well assort RESISTOR 6/6 per 10d Also 1 to 3 WIRE-WOOD CONNECTI 10yds 1/-; VALVES, DY87 EA10:30 ECC83 ECC83 ECC83 ECC83 ECC83	c pulse cer ECIAL VA Lect. Mixes S. Give-ar O or 55/- p watt close UND RES NG WIRE 100yds. 7 BRAND-N	amic ALUE! 1 1 types a way offer role toleran ISTORS. THIN, 16: 500 EW AN. 10 6/1 6/5 6/5	od. each 6d. each 8liver Mica, (and values.] I Mixed typ, ce. Mixed v: I watt, 3 w Ey86 Ey86 Ey86 PC97 PA 8C80 PC97 PC084	es and values. 7; att, 6 with LATED st 4/6):	Polystyren 100. calues. 4 to (6 per 100. att, 6d. each 1.000yds 4 30TTOM PR 5/10 6/2 5/10	e Condensers. 1 watt. 55/- per 1,000 7 watt and 1 0 - (post 6/-). ICES! PCL88 PFL200 PL36 PL81 PL81 PL81	0 watt	9d. each. 7/4 10/2 8/9 7/4 7/4
120pP Disc VERY 8PI Well assort RESISTOR 6/6 per 100 Also 1 to 3 WIRE-WO CONNECTI Ibyds 1/-; VALVES, DY87 EA10280 ECC83 ECC83 ECC88 ECC88 ECC88 ECC88	E pulse cer ECIAL V A Mixed Mixed S. Give-a 0 or 55/- 1 watt close UND RES NG WIRE 1009ds. 7 BRAND-N 5	amic aLUEI if types a way offerer 1,000 r 1,00	Gd. each Gd. each Gd. each sid values.] I Mixed typ Ce. Mixed v I watt, 3 w P.V.C. INSU lyds 25 - (po D BOXED,] EV86 E V87 PA BOS0 PC97 PC084 PCF86	es and values. 7/1 att, 6 with LATED set 4/d):	Polystyren 100. Falues. 1 to (6 per 100. att., 6d. each 1.000yds 4 30TTOM PR 5/10 6/2 5/10 6/5 7/4	e Condensers. i watt. 55/- per 1,000 7 watt and 1 0 - (poet 6/-). ICES! PCL88 PFL200 PL81 PL81 PL83 PL84 PL80 PL84	0 watt	9d. each. 7/4 10/2 8/9 7/4 7/4 5/- 10/7
120pP Disc VERY 8PI Well assorting G/6 per 100 Also 1 to 3 WIRE-WO CONNECTI Ibyds 1/-; VALVES. DY87 EA10280 ECC83 ECC83 ECC83 ECC80	E pulse cer ECIAL V A cet. Mirec S. Give-a D or 55/-1 watt close UND RES NG WIRE 100yds. 7 BRAND-N 5	amic LUE1 1 types 1 types 1 types 1 types 1 types 1 types 1 toleran 1 tol	Gd. each Gd. each Gd. each and values.] I Mixed typ Ce. Mixed v I watt, 3 w P.V.C. INSU tyds 251- (po D BOXED,] EV96 EV96 PA 8090 PC97 PC084 PCF86 PCL82 PCL82 PCL82	es and values. 7: ath, 6 with LATED st 4/6):	Polystyren 100. Falues. 1 to (6 per 100. att., 6d. each 1.000yds 4 30TTOM PR 5/10 6/2 5/10 6/5 7/4	e Condensers. i watt. 55/- per 1.000 7 watt and 1 0 - (post 6/-). ICES! PCL88 PFL200 PL84 PL83 PL84 PL600 PY33	O watt	9d. each. 7/4 10/2 8/9 7/4 7/4 5/- 10/7
120pP Disc VERY 8PI Well assorting G/6 per 100 Also 1 to 3 WIRE-WO CONNECTI Ibyds 1/-; VALVES. DY87 EA10280 ECC83 ECC83 ECC83 ECC80	E pulse cer ECIAL V A Lect. Mirec S. Give-a D or 55/-1 watt close UND RES NG WIRE 100yds. 7 BRAND-N 5	amic LUE! 1 types a way offered er 1,000 - toleran ISTORS. THIN, 76: 500 6/1 6/5 6/2 7/4 6/2 6/2 8/2 8/2 8/2	Gd. each Gd. each Gd. each Bliver Mica, (and values.] rI Mixed typ, ce, Mixed v. I watt, 3 w P.V.C. INSU DBOXED, 1 EY86 EY86 EY87 PA 8C80 PC97 PC084 PCF86 PCL82 PCL83 PCL83 PCL83	es and values. 7; att, 6 with LATED set 4/d):	Polystyren 100. alues. 1 to (6 per 100. att, 6d. each 1.000yds 4 30TTOM PR 5/10 5/10 6/2 5/10 6/5 7/4 8/9 7/4 8/6	e Condensers.) watt. 55/- per 1.000. 7 watt and 1 0'- (post 6/-). ICES! PCL86 PFL200 PL81 PL83 PL84 PL600 PY83 PY81 PY82 PY82	0 watt !	9d. each. 7/4 10/2 8/9 7/4 7/4 5/- 10/7 7/10 5/10 4/1
120pP Disc VERY SPJ Well assort RESISTOR 6/6, per 100 Atou 1 to 3 WIRE-WO CONNECTI 10yds 1/-; VALVES, DY87 EA1020 ECC83 ECC83 ECC83 ECL80 ECT80 EF180 EF183 EF184 EY51	e pulse cer BCIAL V A cet. Mixes S. Give-a 0 or 55/-) watt close UND RES NG WIRE 100yds. 7 BRAND-N	amic LUE1 1 types way offered way offered way offered for 1,000 toleran ISTORS. THIN, 6: 500 EW AN 10 6/1 6/5 6/5 6/5 6/2 8/2 8/2 8/2 8/2 8/2 8/2 8/2 8/2 8/2 8/2	Gd. each Gd. each Gd. each Bliver Mica, (and values, (and values, (and values) F1 Mixed vy. 1 watt, 3 w P. V.C. INSU byds 251- (po D BOXED, 1) EY96 EY97 PA BC90 PC97 PC984 PCF86 PCL82 PCL82 PCL82 PCL84 PCL84 PCL84	es and walues. 7, att, 6 walues. 4/6):	Polystyren 100. 3 alues. 4 to 6 per 100. 3tt, 6d. each 1.000yds 4 90TTOM PR 5/10 6/2 5/10 6/2 7/4 8/6 7/4	e Condensers. } watt. 55/- per 1.000. 7 watt and 1 0'- (port 6/-). ICES! PCL88 PL81 PL81 PL81 PL81 PL81 PL81 PL84 PL89 PY89 PY89 PY89 PY89	0 watt :	9d. each. 7/4 10/2 8/9 7/4 5/- 10/7 7/10 5/10
120pF Disc VERY 8PI Well Based To RESISTOR G/6 per 10d Atou 1 to 3 WIRE-WO CONNECTI 10yds 1/-; VALVES. DY87 EARCSO ECC83 ECC83 ECC83 ECL80 ECL80 EF86 EF86 EF184 EY61	ECIAL VA ced. Mixes S. Give-a. D or 55/-1 want close UND RES NG WIRE 100yds. 7 BRAND-N A further	amic LUE1 1 types 1 types way offered way offered 10 ft 15 ft 16 16 16 16 16 16 16 16	Gd. each Gd. each Gd. each Bliver Mica, (and values, (and values, (and values) F1 Mixed vy. 1 watt, 3 w P. V.C. INSU byds 251- (po D BOXED, 1) EY96 EY97 PA BC90 PC97 PC984 PCF86 PCL82 PCL82 PCL82 PCL84 PCL84 PCL84	es and walles. 7, att, 6 walles. 4/6): ROCK-F	Polystyren 100. alues. 1 to (6 per 100. att, 6d. each 1.000yds 4 30TTOM PR 5/10 6/10 5/10 8/10 7/4 8/10 7/4 8/10 7/4 8/10 100 lots of 50 lots o	e Condensers.) watt. 55/- per 1.000. 7 watt and 1 0'- (post 6/-). ICES! PCL86 PFL200 PL81 PL83 PL84 PL600 PY83 PY81 PY82 PY82	0 watt :	9d. each. 7/4 10/2 8/9 7/4 7/4 5/- 10/7 7/10 5/10 4/1
120pF Disc VERY 8PI Well assort Griff per lot 3 Will select Griff per lot 3 Walves Lot 3 VALVES. DV87 EARCASS EARCAS EARCASS EARCASS EARCASS EARCASS EARCAS EARCAS EARCAS EARCAS EARCASS EARCAS EARCAS EARCAS	ECIAL VA ced. Mixes S. Give-a:	ALUE! I types a way offer ever 1,000 a toleran ISTORS. THIN, 76: 800 6/1 66/2 8/2 7/4 6/2 8/2 8/2 10% dl 10% dl 00/ Signor D PI	od. each od.	e given	Polystyren 100. alues. ‡ to (6 per 100. att, 6d each 1.000yds 4 807TOM PR 5/10 5/10 6/5 7/4 7/4 on lota of 56 7/4	e Condensers. } watt. 55/- per 1.000. 7 watt and 1 0'- (port 6/-). ICES! PCL88 PL81 PL81 PL81 PL81 PL81 PL81 PL84 PL89 PY89 PY89 PY89 PY89	0 watt :	9d. each. 7/4 10/2 8/9 7/4 7/4 5/- 10/7 7/10 5/10 4/1
120p P Disc VRRY 8Pi VRRY 8Pi VRRY 8Pi VRR 8Pi	ECIAL VACCIONICIONICIONICIONICIONICIONICIONICIO	amic LUE! I types a way offered liver liv	od. each od. each od. each od. each od. each od. each od values. It I mixed typ. ec. Mixed v. I watt, 3 w P.V.C. INSU DB OXED. I EY88 EV87 PA BC90 PC97 PA COSA PCP80 PC97 PC EAST PCF80 PC97 PC980 PC980 PC97 PC980 PC9	e given	Polystyren 100. alues. i to (6 per 100. att, 6d. esch 1.000yds 4 807TOM PR 5/10 6/2 5/10 6/2 7/4 7/4 on lots-of 50 RCE:	e Condensers. 3 watt. 55/- per 1.000. 7 watt and 1 0 - (post 6/-). ICES! PCL88 PFL200 PL81 PL83 PL84 PL800 PY32 PY80 PY80 of any one ty	0 watt	7/4 10/2 8/9 7/4 5/- 10/7 7/10 4/1 5/10
120pF Disc VERY SPI Well assort RESISTOR 6/6 per 10c Afen 1 to 3 WRE-WO CONNECTI Invits 1/-; VALVES. DV87 CONNECTI Invits 1/-; VALVES. DV87 EAGC89 EA	ECIAL VACCOMENTATION OF THE PROPERTY OF THE PR	amic LUE! if itypes a way offees a way offees be toleran ISTORS. THIN, '16: 500 EW AN. '10 6/5 6/5 6/2 6/2 6/2 6/2 8/2 8/2 10 % di 0/ Sig ORD PI B cachi	od, each od, each od, each od, each od, each od values. It I mixed typ. ce. Mixed v. I watt, 3 w P.V.C. INSU I watter of the property of the p	e given alte 10- alte 10	Polystyren 100. alues. i to (6 per 100. att, 6d. esch 1.000yds 4 807TOM PR 5/10 6/2 5/10 6/2 5/10 6/2 7/4 on lote-of of RICE:	e Condensers. 3 watt. 55/- per 1.000. 7 watt and 1 0 - (post 6/-). ICES! PCL88 PFL200 PL36 PL81 PL81 PL81 PL80 PY32 PY32 PY32 PY32 PY30 O of any one ty	0 watt	7/4 10/2 8/9 7/4 5/- 10/7 7/10 4/1 5/10
120pF Disc VERY SPI Well assort Ato 1 to 3 Grapher Holes Grapher Holes Grapher Holes Error	ECIAL VACCOMENTAL PROPERTY OF STATE OF	amic LUE1 i 1 types a types	od, each od, each od, each od, each od, each od values. It I mixed typ. ce. Mixed v. I watt, 3 w P.V.C. INSU I watter of the property of the p	e given alte 10- alte 10	Polystyren 100. alues. i to (6 per 100. att, 6d. esch 1.000yds 4 807TOM PR 5/10 6/2 5/10 6/2 5/10 6/2 7/4 on lote-of of RICE:	e Condensers. 3 watt. 55/- per 1.000. 7 watt and 1 0 - (post 6/-). ICES! PCL88 PFL200 PL81 PL83 PL84 PL800 PY32 PY80 PY80 of any one ty	0 watt	7/4 10/2 8/9 7/4 5/- 10/7 7/10 4/1 5/10
120pF Disc VERY 8PI Well assort 646 per 16 0 450 pt 16	E pulse cer ECIAL VA Ced. Mize S. Give-a: D or 55/-; Vast clima UND RES NOW WIRE 100yds. 5 A further Stor KR, 1 FOR REC ES ES E MONO. c with nee	amic ALUEI i I types i I types i types i rolerani STORS. THIN, 6: 800 EW AN. /10 6/5 6/2 6/2 8/2 /10 OH- Sig ORD PI B cachi LP. B6- dleni	od. each od. each od. each od. each od. each od. each of values. It is mixed typ. ce. Mixed v. L. watt, 3 w. P.V.C. INSU! by 48 25 - (per od. each	e given e given LLF PF LP. GP:	Polystyren 100. alues. 1 to 6 per 100. att, 6d. each 1.000yds 4 300TOM PR 5/10 5/10 6/2 5/10 6/5 7/4 8/6 7/4 7/4 on lots-of 5/10 clues 5/10 clues 6/5 7/4 7/4 Clues 6/5 7/5 7/5 7/5 7/5 7/5 7/5 7/5 7/5 7/5 7	e Condensers. § watt. 55/- per 1.000. 7 watt and 1 0'- (port 6/-). ICES! PCL88 PFL200 PL81 PL81 PL81 PL83 PL84 PL600 PY32 PY82 PY82 PY82 PY82 PY80 Of any one ty CCS Stereo LP. BLIRE 20/ I	o watt :	7/4 10/2 8/9 7/4 7/4 7/10 5/10 5/10 5/10 5/10 5/10 5/10
120pF Disc VERY 8PI Well assort 646 per 16 0 450 pt 16	E pulse cer ECIAL VA Ced. Mize S. Give-a: D or 55/-; Vast clima UND RES NOW WIRE 100yds. 5 A further Stor KR, 1 FOR REC ES ES E MONO. c with nee	amic ALUEI i I types i I types i types i rolerani STORS. THIN, 6: 800 EW AN. /10 6/5 6/2 6/2 8/2 /10 OH- Sig ORD PI B cachi LP. B6- dleni	od. each od. each od. each od. each od. each od. each of values. It is mixed typ. ce. Mixed v. L. watt, 3 w. P.V.C. INSU! by 48 25 - (per od. each	e given e given LLF PF LP. GP:	Polystyren 100. alues. 1 to 6 per 100. att, 6d. each 1.000yds 4 300TOM PR 5/10 5/10 6/2 5/10 6/5 7/4 8/6 7/4 7/4 on lots-of 5/10 clues 5/10 clues 6/5 7/4 7/4 Clues 6/5 7/5 7/5 7/5 7/5 7/5 7/5 7/5 7/5 7/5 7	e Condensers. § watt. 55/- per 1.000. 7 watt and 1 0'- (port 6/-). ICES! PCL88 PFL200 PL81 PL81 PL81 PL83 PL84 PL600 PY32 PY82 PY82 PY82 PY82 PY80 Of any one ty CCS Stereo LP. BLIRE 20/ I	o watt :	7/4 10/2 8/9 7/4 7/4 7/10 5/10 5/10 5/10 5/10 5/10 5/10
120pP Disc VERY 8PI VERY 8PI VERY 8PI VERY 8PI VERY 8PI VERY 8PI RESISTOR 6/6 per 10c A150 1 to 3 VIRE-WO CONNECTI IDIVIS 1/-; VALVES. DY87 EA 10:30 ECC83 ECC83 ECL80 ECC83 ECL80 ECC83 ECL80 ECC83 ECF86 EF86 EF86 EF86 EF88 EF184 EY51 Signal Injec NEEDLES All types 6 CARTRIDG SONOTON. All complete VEROBOAE Ilin. x 2 in Terminal Pi Special Office. Terminal Pi Special Office.	E pulse cer ECIAL VI ECIAL ECIAL VI ECIAL	amic ALUEI i I types i I types i types i rolerani STORS. THIN, 6: 800 EW AN. /10 6/5 6/2 6/2 8/2 /10 OH- Sig ORD PI B cachi LP. B6- dleni	od. each od. each od. each od. each od. each od. each of values. It is mixed typ. ce. Mixed v. L. watt, 3 w. P.V.C. INSU! by 48 25 - (per od. each	e given e given LLF PF LP. GP:	Polystyren 100. alues. 1 to 6 per 100. att, 6d. each 1.000yds 4 300TOM PR 5/10 5/10 6/2 5/10 6/5 7/4 8/6 7/4 7/4 on lots-of 5/10 clues 5/10 clues 6/5 7/4 7/4 Clues 6/5 7/5 7/5 7/5 7/5 7/5 7/5 7/5 7/5 7/5 7	e Condensers. § watt. 55/- per 1.000. 7 watt and 1 0'- (port 6/-). ICES! PCL88 PFL200 PL81 PL81 PL81 PL83 PL84 PL600 PY32 PY82 PY82 PY82 PY82 PY80 Of any one ty CCS Stereo LP. BLIRE 20/ I	o watt :	7/4 10/2 8/9 7/4 7/4 7/10 5/10 5/10 5/10 5/10 5/10 5/10
120pF Disc VERY 8PI Well assort 646 per 16 0 450 pt 16	E pulse cer ECIAL VI ECIAL ECIAL VI ECIAL	amic ALUEI i I types i I types i types i rolerani STORS. THIN, 6: 800 EW AN. /10 6/5 6/2 6/2 8/2 /10 OH- Sig ORD PI B cachi LP. B6- dleni	od. each od. each od. each od. each od. each od. each of values. It is mixed typ. ce. Mixed v. L. watt, 3 w. P.V.C. INSU! by 48 25 - (per od. each	e given e given LLF PF LP. GP:	Polystyren 100. alues. 1 to 6 per 100. att, 6d. each 1.000yds 4 300TOM PR 5/10 5/10 6/2 5/10 6/5 7/4 8/6 7/4 7/4 on lots-of 5/10 clues 5/10 clues 6/5 7/4 7/4 Clues 6/5 7/5 7/5 7/5 7/5 7/5 7/5 7/5 7/5 7/5 7	e Condensers. 3 watt. 55/- per 1.000. 7 watt and 1 0 - (post 6/-). ICES! PCL88 PFL200 PL36 PL81 PL81 PL81 PL80 PY32 PY32 PY32 PY32 PY30 O of any one ty	o watt :	7/4 10/2 8/9 7/4 7/4 7/10 5/10 5/10 5/10 5/10 5/10 5/10
120pP Disc VERY 8P! Well Based VERY 8P! Well Based VERY 8P! Well Based VIRE-WO CONNECTI IDEAS IT: VALVES. DY87 EARCH 8P SECOSS ECL80 ECC85 ECC85 ECL80 ECL80 ECL80 ECC85 EF86 EF184 EY51 All types Boundary 8P SECOSS EP80 ECL80 ECC85 EF184 EY51 All types Boundary 8P SECOSS EF184 EY51 All types Boundary 9P SECOSS EF184 EY51 EF184 EF185 EF184 EY51 EF185 EF184 EY51 EF185 EF184 EY51 EF185 EF184 EY51 EF185 EF	E pulse cer ECIAL VI ECIAL ECIAL VI ECIAL	LUEL! I types as a constant of the constant of	od. each od.	LP per se and v at the se and	Polystyren 100. alues. i to (6 per 100. att, 64. esch 1.000yds 4 50.100 per 5/10 6.0	e Condensers. 3 watt. 55/- per 1.000. 7 watt and 1 0- (post 6/-). ICES! PCL88 PFL200 PL81 PL81 PL83 PL84 PL80 PY32 PY81 PY80 of any one ty CCS Stereo LP. CHURE 20/ I	0 watt :	7/4 10/2 8/9 7/4 5/10 7/10 7/10 4/1 5/10 9 0 LP. ND 25/.
120pF Disc VERY 8PI Well associated of the pilot 3 Wire-wo Connectifity is 1/-; VALVES. DY87 EAUC30	E pulse cer ECIAL VA ECIA	ALUEL I Upper as ALUEL	od. each od. each od. each od. each od. each od. each od values. It is mixed typ. cc. Mixed typ. typ. typ. typ. typ. typ. typ. typ.	LATED at 16 kg. 2	Polystyren 100. alues. 4 to 66 per 100. att. 6d. each 1.000yds 4 807TOM PR 5/10. 612 615 7/4 8/9 7/4 8/9 7/4 8/9 7/4 8/9 7/4 8/9 7/4 8/9 7/4 8/9 7/4 8/9 7/4 8/9 7/4 8/9 8/6 7/4 8/9 7/4 8/9 8/9 7/4 8/9 8/9 8/9 8/9 8/9 8/9 8/9 8/9 8/9 8/9	e Condensers. 1 watt. 55/- per 1.000 7 watt and 1 0- (post 6/-). ICES! PCL86 PFL200 PL81 PL81 PL83 PL84 PL000 PY32 PY81 PY82 PY81 PY80 Of any one by CS Stereo LP. CHURE 20/ I	0 watt :	7/4 10/2 8/9 7/4 5/10 7/10 7/10 4/1 5/10 9 0 LP. ND 25/.
120pP Disc VERY 8PI VERY 8PI VERY 8PI VERY 8PI VERY 8PI VERY 8PI RESISTOR 6/6 per 10c A150 1 to 3 WIRE-WO CONNECTI IDIVIS 1/-; VALVES. DY87 EA10:38 ECC283 E	E pulse cer ECIAL VI ECIAL ECIAL VI ECIAL ECI	LUEL I types a way offer to the total state of the	od. each od.	e given e give	Polystyren 100. alues. 4 to 66 per 100. alues. 4 to 70 per 100. alues. 4 to 70 per 100. alues. 4 to 80 per 100. alue	e Condensers. § watt. 55/- per 1,000 7 watt and 1 0 - (post 6/-). ICES! PCL88 PFL200 PL83 PL83 PL83 PL83 PL84 PL84 PY81 PY82 PY83 PY80 Of any one ty	0 watt :	7/4 10/2 8/9 7/4 5/10 7/10 7/10 4/1 5/10 4/1 5/10 4/1 5/10 4/1 5/10 4/1 5/10 4/1 5/10 5/10 5/10 5/10 5/10 5/10 5/10 5/
120pF Disc VRRY 8Pi Well associated with the second of the	ECIAL VACCOMENTATION OF THE PROPERTY OF THE PR	LUEL! I types as a constant of the constant of	od. each od. each od. each od. each od. each od. each of view	e given e given e given fix. 10: ALF PF COS ST:: SASSET	Polystyren 100. alues. i to (6 per 100. att, 68. esch 1.000yds 4 80700 per 5/10 6/2	e Condensers. 3 watt. 55/- per 1.000. 7 watt and 1 0- (post 6/-). ICES! PTL80 PTL80 PTL81 PL81 PL81 PY82 PY82 PY82 PY80 of any one ty CS Stereo LP. HURE 20/ I	0 watt :	7/4 10/2 8/9 7/4 5/- 10/- 10/- 10/- 10/- 10/- 10/- 10/- 10
120pF Disc VRRY 8Pi Well associated with the second of the	ECIAL VACCOMENTATION OF THE PROPERTY OF THE PR	LUEL! I types as a constant of the constant of	od. each od. each od. each od. each od. each od. each of view	e given e given e given fix. 10: ALF PF COS ST:: SASSET	Polystyren 100. alues. i to (6 per 100. att, 68. esch 1.000yds 4 80700 per 5/10 6/2	e Condensers. § watt. 55/- per 1,000 7 watt and 1 0 - (post 6/-). ICES! PCL88 PFL200 PL83 PL83 PL83 PL83 PL84 PL84 PY81 PY82 PY83 PY80 Of any one ty	0 watt :	7/4 10/2 8/9 7/4 5/- 10/- 10/- 10/- 10/- 10/- 10/- 10/- 10

All overseas enquiries & orders please address to

COLOMOR (ELECTRONICS) LTD.

170 Goldhawk Rd., London, W.12. Tel. (01) 743 0899

MARCONI SIGNAL GENERATOR TYPE TERUBAS



PR TYPE TF801B/3/S
Frequency range 12-485 Mc/s
in five ranges. Directly
calibrated frequency dial.
Output waveform: C.W.
sinewave A.M., pulse A.M.
(from ext. source only).
Internal modulation frequency
1,000c/s. Output: a, normal
—continuously variable directly calibrated from 0.1µx
0.5 v. b, high; up to 1 v.
modulated for 2

rectly calibrated from 0.1µv-0.5 v. b, high; up to 1 v. modulated for 2 v. unmodulated, output impedance 50 ohms. Fine frequency tuning control, carrier on/off switch, In excellent "as new" condition. Laboratory checked and guaranteed 2115. Carr. 30/-. Including necessary connectors, plugs and instruction manual.

manual.

MARCONI SIGNAL GENERATOR TF 801/A/I. 10-300 Mc/s.

in 4 bands. Internal at 400 c/s, this specially built PSU for mains.

In 4 kc/s. External 50 c/s to 10 kc/s.

I kc/s. External 50 c/s to 10 kc/s.

Output 0-100 db below 200 m/
from 75 ohms source. Completely new with accessories and instruction book, £85. P. & P. 20/-.

LABORATORY TYPE VOLTMETERS. 160 v. A.C./D.C. 8in.

mirror scale in wooden boxes, mirror scale in wooden boxes, scale in with carrying 94in. ×8½in. ×3½in. with carrying

BC 221 FREQUENCY METERS. 125-20,000 kc/s. Accuracy 0.01%. Complete with individual Catibration book. In brand new condition with headphones and instruction book. 445. P. 8 P. 20/-. Mains P.S.U. for above, £11/10/-. Carriage 5/-.

above, £11/10/-. Carriage 5/-.
SIGNAL GENERATOR PORTABLE TS 13/AP, with self-contained
wavemeter and power monitor.
Freq. 9305-9445 Mc/s. Peak power
output, C W pulsed 50µW per ‡
F.S.D. Pulsing 1-2½sec. wide, delay
\$5,200µsec. PRR 350-4,000 c/s. £50.
P. & P. 20/-.

TEST SET TS 12AP STANDING WAVE INDICATOR EQUIP-MENT. Used for testing 3 cm

Housed in portable wooden cases. Excellent for communication in- and out-doors for up to 10 miles. For pair including batteries and 1/6th mile field cable on drum. £5/10/-.. Carriage 10/-.

FIELD TELEPHONES TYPE "L" As above but in portable metal cases. Per pair including batteries and 1/6th mile field cable on drum. £3/15/-. Carriage 10/-.

FIELD 10 LINE MAGNETO TELEPHONE SWITCHBOARD (YA6733). Withstanding all climatic conditions. Price on application. HARNESS "A" & "B" control units, junction boxes, headphones, microphones, etc.

SUB - MINIATURE "PENNY SIZE" METERS. Iin. round, flush, ring nut mounted 500µA FSD, calibrated 0-1 mA. 20/-. P. & P. 3/-.

END OF RANGE ITEMS Offered at special low prices as only a few left, all are in fully tested guaranteed condition.

VALVE VOLTMETER TS 428B/I. £10/10/-

METERS. 160 v. A.C./D.C. 8in.
mirror scale in wooden boxes,
9\foatin. x 9\foatin. with carrying
handle, brand new, 32/-. P. & P. 3/-.
SPARES FOR A.R.88D. RECEIVERS. Ask for your needs
from our huge selection.
VARIOMETER for No. 19 sets,
17/4. P. & P. 3/-.

TELEPHONE HANDSETS. Standard G.P.O. type; new 12/-. P. & P.

2/-.
INSET MICROPHONE for telephone handset, 2/6. P. & P. 2/-.
LIGHTWEIGHT, LOW RESIST-ANCE, HEADPHONES, Type
H.S. 33. Largely used by pilots.
Brand new. 27/6. P. & P. 3/-.
MINIATIBE METERS. General

TEST SET TS 12AP STANDING WAVE INDICATOR EQUIP.

MENT. Used for testing 3 cm circuit components. Should be used with a suitable signal source such as above described TS 13 Signal Generator. £25. P. & P. 10/-.

MARCONI VIDEO OSCILLATOR TF 885A. Sine wave output 25 c/s to 5 Mc/s in 2 bands, Square-wave output 50 c/s to 150 c/s in 2 bands. Freq. accur. ± 20/-.

2 c/s. Power supply 100/125/200/250 v. A.C. £75. Carriage 40/-.

DEVIATION TEST SET TF934.
Can be extended to 500 Mc/s. on harmonics. A.C. mains operation, £55. Carriage 30/-.

FIELD TELEPHONES TYPE "F" Housed in portable wooden cases. Excellent for communication in and excellent for communication in the formation for the formation f

FOR EXPORT ONLY 53 TRANSMITTER made up to "as new" standard. All spares available

COLLINS TCS. Complete installations and spare

FIELD TELEPHONE SETS TYPE "J" YA 7815. Portable. Ideal for tropical climates.

R.C.A. TRANSMITTER TYPE ET 4336. 2-20 Mc/s., complete with M.O., Cryst. mult. and speech ampl. Fully tested and guaranteed. All spares available.

BC 610 E TRANSMITTER. Complete with appears and sparent and spa

plete with speech amplifier BC 614E. Aerial tuning unit BC 939A, exciter units, tank coils, etc. Fully tested and guaranteed. All spares available.

No. 19 SETS. HP output increased to 25 watts. Complete installations supplied.

RONTGENS/HOUR MICRO-AMMETERS. FSD 100µamp. 3in. × 3in. × 1in. width with switching dials. 32/6. P. & P. 3/-.

P. C. RADIO LTD.

170 GOLDHAWK ROAD, W.12 SHEpherd's Bush 4946

AC/HL 6/- 6/C/36 A60 5/- 6/C/36 ARS 5/- 6/C/36 ARP3 3/- 6/C/38 ARP1 3/6 6/C/38 ARP1 6/- 6/C/38 ARP1 6/- 6/C/38 ARP1 6/- 6/C/38 ARP1 6/- 6/C/38 ARP1 6/- 6/C/38	G50/20 S - G120/18 G120/18 G784 45/- GTE175M 12/- 6/8 G78:2 11/6 6/3 G78:2 11/6 6/3 G78:1 11/6 6/	PY33 9/3 PY80 6/3 PY81 6/3 PY82 5/9 PY82 6/9 PY800 16/3 PY801 10/3 QV O3-10 QV O4-40 QV O6-40A 100/- Q8150-15	U12/14 8/- U18 6/- U26 16/- U26 16/- U27 C/- U52 4/6 U81 8/- U191 16/- U404 17/3 U801 6/- UABC80 5/3 UAF42 9/9 UBC41 8/- UBP80 7/6	VR99 7/6 VR105 t30 6/- VR150/30 6/- VU39 8/- W119 9/- X65 5/- X66 7/6 X76M 7/- X118 8/- X145 8/- Y63 5/-	3A 167 M55/- 3B7 5/- 3B24 14/- 3D6 3/- 3E29 50/- 3Q4 8/- 3Q5GT 6/- 384 5/9 3V4 6/6 4D1 4/- 5A174(1 5/- 5B251M40/- 5B252M35/- 5B254M40/-	6AL5 8/- 6AM5 7/- 6AM5 2/6 6AM6 4/- 6AY5 5/6 6AQ5W 9/- 6ASB 5/- 6AT6 4/6 6AU6 5/9 6AU8 8/- 6BU6 5/9 6AU8 15/- 6BU6 2/6 6BU6 2/6 6BU6 4/6	6F23 13/- 16F60T 8- 6F60T 8- 6F60T 8- 6F7 6- 6F12 4/- 6F13 5/- 6F13 15/- 6F32 3/- 6F33 15/- 6F33 15/- 6F34 12/- 6J44VA 10/- 6J44VA 10/- 6J45VA 10/- 6J45VA 10/- 6J5 6/-	68.17 5/6 68.17 6/6 68.17 6/6 68.17 6/6 68.17 6/6 68.17 6/6 68.17 6/6 68.27 6/6 68.27 6/6 68.27 1/6 68.27 6/6 68.27 6/6	THE VALV GUAR/ 25Z607T 9/8 28.197 6/- 30C15 15/8 30C17 14/6 30C18 10/- 30F5 18/- 30FL1 17/3	
BL63 10/- BCH35 BT35 15/- BCH42 BT45 150/- ECB81 BT83 35/- BCH83 CV102 1/- ECL80	10/6 KT8C 22/- 5/9 KT63 4/- 8/6 KT66 18/6 6/9 KT67 45/-	10/- Q895/10 5/6 Q81200 10/- Q81202 8/-	UCF80 11/- UCH42 9/3 UCH81 6/9 UCL82 8/3	Z800U 23/- Z801U 17/8 Z900T 12/- 1B22 30/-	5B/255M35/- 5R4GY 9/- 5T4 7/- 5U4G 5/-	6BA7 12/6 6BE6 5/3 6BJ6 8/6 6BJ7 7/-	6.15G 2/- 6J6 3/6 6J6W 6/- 6.17c1 5/-	6Z4 5/- 7B7 7/- 7C3 12/6 7C7 6/	30FL12 19/6 20FL13 9 3 30FL11 18/- 30L15 17/3 30L17 17/3	2051 5/- 4043C 35/- 4313C 20/- 5676 10/- 5678 10/-
(matched pairs) 1209 ECL86 pairs) 1209 E73 E73 E74 E74	6/9 K 771 76 11/- K 776 76 9/3 K 788 27/- 2/6 K 7283 77- 7/- L/3 6/7 7/- L/3 6	OA5 3/- OA10 3/- OA47 2/6 OA47 2/6 OA59 2/6 OA590 2/6 OA290 2/6 OA290 2/6 OA290 1/- OA290 2/6 OA291 0/6 OA291 0/6 OA291 0/6 OA293 16/-	TRANSIST OC41 6/- OC70 4/- OC70 3/- OC71 3/- OC72 3/- OC73 5/- OC73 5/- OC81 D 3/- OC82 5/- OC170 5/- OC170 5/- OC200 7/6 OC200 10/- OC202 12/6 OC201 10/- OC202 12/6 OC201 12/6 OC2	2N 1000 7/8 2N 1001 9/8 2N 1001 9/8 2N 1001 9/8 2N 1007 7/6 2N 100	NER DIOD AFIEM 7(6 AFIEM 7(6) AFIEM 8(4) AFIEM 8(4) AFIEM 8(4) AFIEM 8(4) AFIEM 8(4) AFIEM 9(4) AFIEM 10/- BEN 131-6 BEN 131-7 BEN 131-	CRS1/20 9/6 CRS1/20 9/6 CRS1/20 9/6 CRS1/35 10/- CRS1/40 11/6 CRS1/40 12/8 CRS3/00 8/- CRS3/20 10/- CRS3/30 11/9 CRS3/40 12/8 CSSS 40 12/6 CET108 4/6 GET108 4/6 GET108 4/6 GET110 9/- CET111 9/- CET111 9/- CET115 9/- CET115 9/- CET115 9/- CET15 4/6 GET15 8/6 GET3 8/6	6743 5 JK 20. 22/6 JK 10. 12/6 JK 10. 12/6 JK 11. 12/6 JK 11. 12/6 JK 21. 12/6	7 F8W 12/6 747 7/17 7117 5/7 747 9/3 724 4/6 9D6 2/ 10FP 9/ 10FH 18/6 112AG 3/1 12ATT 4/6 12AUT 6/6 12AUT 6/6 12AUT 6/6 12AUT 6/6 12AUT 6/6 12BH7 3/3 12EH8 3/3	101 14 16 16 16 16 16 16 1	0099 0/- 5794 9/- 5794 7/- 6060 5/6 6004 7/- 6060 5/6 6004 7/- 6065 8/- 6080 22/- 6146 28/- 6013 A 25/- 8020 15/- 9001 3/- 9004 2/6 9004 2/6 9004 2/6 09. Tubes E4004/B/16 09.J 70/- VCR07 32/6 VCR139A VCR01776 VCR01778 VCR01776 S60 38(31 40/- 2FF7 25/-
E9202 5/- EL91 E18002 7/- EL95 E1820218/- EL360 E1148 2/6 EM31 E2134 8/- EM80 EA50 1/- EM81 EABC90 6/6 EM81 EAC91 3/6 EM92	2/6 PGF87 16.6 PGF801 9.6 PGF801 9.6 PGF801 9.6 PGF802 10.3 PGF802 10.3 PGF802 10.3 PGF802 10.3 PGF802 10.3 PGF802	QV04/7 8/- QQZ04-15 R10 17/8 RG1-240A 8P61 4/- 8TV280/40 8U2150 A10/ M11E12 10/- TD04-20 70/- TP25 5/- TTH1 3/- TTH5 35/- TTR31 45/- TZ0092 4/- TZ20 10/-	Ray Ta	103GT 6;- 108GT 6;- 108GT 6;- 116G0T 6;- 114 2/6 11A8 6;- 11A9 7;- 11A9 7;- 11A9 4;- 184 5;- 2N3 5;- 2D21 5;- 2D21 5;- 0 THERS IN thes and Special 1;- 1;- 1;- 1;- 1;- 1;- 1;- 1;- 1;- 1;-	Paires. U.K. P. oyer £1 2/- in £,	& P. up	61741 8 61877 8/- 61877 8/- 61877 8/- 61877 8/- 61877 3/- 61864 7/3 61864 7/3 61864 8/- 61864 8/- 61864 8/- 61864 8/- 61864 8/- 61864 8/- 61864 7/- 68677 7/- 68677 7/-	128GZ 4 128GZ 4 128GZ 4 128GZ 4 128GZ 5 128GZ 7 128GZ 6 128GZ 6 128GZ 6 128GZ 6 129GZ 6 180GZ 6 180	282.4 55 317.4 516 319.7 29.7 387.4 79.5 387.4 79.5 388.48 30.7 389.3 27.9 444 84.7 703.4 30.7 703.4 30.7 703.4 30.7 703.5 30.7 80.7 3.7 80.8 3.7 8	5011 20, 88 1 80, 31417 28,7 816 80, 31417 28,7 816 18,76 88, 40, 40, 40, 40, 40, 40, 40, 40, 40, 40


RADIO	FREQ. THERMO-COUPLE	METER
	Zin. round plug-in	
lamp. 2	in. sq. panel	22/6
5 amp. 2i	P. & P. 3/- each	17/6.

5 amp. 2in. round panel
P. & P. 3J. each
D.C MOVING COIL METERS
50µA. 2in. round proj.
200µA. 2in. round panel, sealed callbre-30
750-0-750 µA. 2in. round panel, sealed callbre-30
1 mA. 2jin. square panel
1 mA. 2in. round panel sealed
5 mA. 2in. round panel sealed
5 mA. 2in. round panel sealed
10-0-10 mA. 2jin. round panel
10-0-30 mA. 2jin. round panel
10 mA. 2jin. sq. panel
25 mA. 2jin. sq. panel
25 mA. 2jin. sq. panel
50 mA. 2jin. sq. panel
10 mA. 2jin. sq. panel
25 mA. 2jin. sq. panel
25 mA. 2jin. plug in
100 mA. 1jin. round panel
100 mA. 2jin. round panel
2 amp. 2jin. round panel
2 amp. 2jin. round panel
3 amp. 2jin. round panel
5-0-5 amp. 2jin. round panel
8 amp. 2jin. round panel
150 VDC 2in. square panel
150 VDC 2in. square panel
150 VDC 2in. square panel
150 VDC 2in. round panel 20/-20/-25/-22/6

> P. C. RADIO LTD. 170. GOLDHAWK RD., W.12 01-743 4946

MOVING IRON METERS 15 VAC 2½in, round panel ... 500 VAC 2½in, round clip fix .

ALL TEST & COMMUNICATION EQUIP-MENT has been thoroughly prepared in our Laboratories by fully qualified Electronic



BOONTON STANDARD SIGNAL GENERATOR MODEL 80. Frequency 2-400 Mc/s. in 6 ranges. AM., 400 and 1,000 c/s. and external modulation. Provision for pulse modulation. Piston type attenuator 0,1μ-100 mV. Separate meter for modulation level and carrier level. Precision flywheel tuning. 117 v. A.C. input. With instruction manual. £95. Carriage 30/-.

MARCON! SIGNAL GENERATOR TYPE TF 144G. 85 kc/s.-25 Mc/s. Excellent laboratory tested condition, with all necessary accessories with instruction manual. £45. P. & P. 15/-.

UHF FREQUENCY METERS TS 178/J. 85-1,000 mc/s. Accuracy 0.05% other details and appearance as BC 221, together with power pack for 230 v.mains. £95. P. & P. 20/-.

COMPLETE V.F.O. UNIT from TX53. Freq. range in 4 switched bands from 1.2-17.5 Mc/s. Two V.T. 501s as oscillator and buffer. 807 as driver, two 5130s as voltage stabilizers. Output sufficient to drive two 813s in parallel. Slow motion drive directly calibrated in Mc/s. Provision for crystal control, metering of buffer and driver stage. Power requirements 400 v. and 6.3 v. D.C. Can also be used as low power transmitter. In excellent condition with valves and circuit diagram. £5/19/6. P. & P. 15/-.

29/41FT. AERIALS each consisting of ten 3ft., Jin. dia. tubular screw-in sections. 11ft. (6-section) whip aerial with adaptor to fit the 7in. rod, insulated base, stay plate and stay assemblies, pegs, reamer, hammer, etc. Absolutely brand new and complete ready to erect, in canvas bag, £3/9/6. P. & P. 10/6.

SIGNAL GENERATOR TYPE TS 418. Signal frequency 400-1,000 Mc/s. direct calibration. Pulse rate 40-400 c (XI or XI0), pulse delay variable, less than 3µsec. to more than 300µsec. Pulse width variable less than 1µsec. to more than 10µsec. Polarity—internal or external sources, positive or negative pulses. AM & CW. Output attenuator 0.2µV to 200mV continuously variable. In fully tested condition, £150. Carriage paid.

UHF OSCILLATOR TF 924/1 TOGETHER WITH P.S.U. TM 4230. 2,100-3,750 mc/s. (14.28-8.00 c/ms.) Klystron Oscillator with automatic tracking. Output power 10-50 mw Reflector modulation can be applied, £210, carriage paid.

MULLARD VALVE TESTER TYPE CTA 20. Complete with charts (CT 80/3/3), £35. Carriage 30/-

All overseas enquiries & orders please address to:

COLOMOR (ELECTRONICS) 170 Goldhawk Rd., London, W.12 Tel. (01) 743 0899

CALLERS WELCOME

Open 9-12.30, 1.30-5.30 p.m. except Thursday 9-1 p.m.

PERSONAL

LOOK - TRANSISTORS 1/- EACH BILICON * PLANAR * N.P.N. * P.N.P

The state of the s						
2N929	28131	2N696	2N2906			
28501	28512	2N697	2N2904			
2N2411	28102	2N1507	28731			
2N726	28103	2N1613	28732			
2N706	28104	2N1711	28733			
2N706A	2N2220	2N1893	1			
2N3011						

ALL TESTED AND GUARANTEED TRANSISTORS-UNMARKED. Manufacturers over-runs for the new PRE PAK range.

	PRE-PACKS	
No.		PRIC
Al.	6-Silicon rectifiers BY100 type	. 20
A3.	20-Mixed marked and tested trans	. 20
A15.	2-Power Comp. Pair, AD161/2	. 20
A19.	5-Zener diodes inc. Book of Instructions	
B1.	50-Unmarked untested, trans., new	
B2.	4-Solar cells, inc. Book of Instructions	
B3.	4-OA5 gold bonded, diodes Mullard	
B5.	7-Matched set. OC44, 45/81D/81+diode	
B6.	15-Red spot AF. trans. or white spot RF	. 10/
B8.	2-Power trans. OC26/35 type	
B9.	1-Light sensitive cell. ORP12 type	
B10.	10-60V trans. germ. PNP latest type	. 10/
B44.	1-Tunnel diode, AEY11, 1050 Mc/s	
B21.	2-8ii. recs. 10 amp., 50-100 PIV	
B42.	5-Switching trans, TK22C STC	
C2.	1-Unl junction. 2N2160 or 2N2646	
C4.	2-RF power trans., OC22 and BUY11	
C31	4-Sii. recs. 800 PIV } amp. top hat	
C32.	2-Power trans. TK 400A/NKT404 VCB64 IC	
	8 amp	
D18.	1-ORP60 type light sensitive cell	5/-

FIRST EVER LOGIC KITS. Learn for yourself how computers work, even make one for yourself. Full instructions for nonethal and crosses machine, binary counters, timers, etc. puters work, even make one for yourself. Full instructions for noughts and crosses machine, binary counters, timers, etc. L1 5 gns., L2 10 gns. No need to purchase both kits. you astart with L.2 which incorporates L.1. DETAILS FREE

DISTRIBUTED **SEMICONDUCTORS** EXCLUSIVELY BY

BI-PRE-PAK LTD. DEPT. B. 222-224 WEST ROAD, WESTCLIFF-ON-SEA, ESSEX PHONE: SOUTHEND (0S02) 46344

BRAND NEW WE TELL YOU SAVE £'s DON'T TAKE WHAT TYPES * UNTESTED * TEST THEM * CHANCES ON **TRANSISTORS** YOURSELF THEY ARE UNKNOWN LOTS

2,5	BBY 95 A NPN BILICON	TRANSISTORS	10/-
10	1000 PIV. 1 AMP. MIN. SILICON.	DIODES	10/-
25	B8Y 26-27 NPN SILICON	TRANSISTORS	10/-

10 WATT SILICON ALL VOLTAGES 10 ZENERS 10/-

25 BFY50-51-52 NPN BILICON TRANSISTORS 10/-

			- 4	
1	10	4 AMP. STUD REC	TIFIERS	10/
	25	BC107-8-9 NPN 8ILICON TRANS	ISTORS	10/
	40	IN914-6 8UB. MIN. SILICON	DIODES	10/
	50	MIN. GERMANIUM HIGH QUALITY	DIODES	10/-
	25	2N706-A NPN SILICON TRANS	ISTORS	10/-
i				

TRANSISTORS PRICE AGLIGT 6/- AGLIGT 2/6 AGLIGT 2/6 AGLIGT 2/6 AGLIGT 5/6 AGLIGT 4/6 AFILE 3/6 AF	B8Y25 10 - B8Y26 5 - B8Y27 5 - B8Y27 5 - B8Y28 5 - B8Y29 5 - B8Y29 5 - CC11 2 6 CC71 2 6 CC71 2 6 CC73 5 - CC31 2 6 CC31D 2 6 CC33 4 - CC139 2 6 CC140 5 - CC170 2 6 CC170 2 6 CC170 2 6 CC170 2 6 CC170 2 6	OCI71 4/- OC200 5/- OC201 8/- OC201 8/- OC44 1/11 OC45 1/9 2N711 10/- 2N1302 4/- 2N1303 4/- 2N1305 5/- 2N1306 6/- 2N1307 6/- 2N1307 6/- 2N1308 8/- 2N1309 7/6 2N1309 7/6 2N1309 7/6 2N1309 7/6	POWER TRANSISTORS OC20
--	--	--	--------------------------

'FREE' * * Packs of your own choice to the value of 10/- with all orders over £4.

LARGE RANGE

LOW PRICE SILICON CONTROLLED RECTIFIERS. SEND FOR FULL RANGE AND CIRCUIT DIAGRAMS. FREE OF CHARGE.

GREAT NEWS * We now give a written guarantee with all our semi-conductors.

MAKE A REV. COUNTER FOR YOUR CAR. THE 'TACHO. BLOCK.' This encapsulated block will turn any 0-1mA meter into a perfectly linear and accurate 20/- each rev counter for any car. 8tate 4 or 6-cylinder.

NO CONNECTION WITH ANY OTHER FIRM. MINIMUM ORDER 10/-. CASH WITH ORDER PLEASE. Add 1/post and packing per order. OVERSEAS ADD EXTRA FOR AIRMAIL

MULLARD

Į			MOLLA	IND		
ľ	AAY11	2/-	BFYD0	6/-	OC82	4/6
ı	AC107	14/6	BFY51	5/-	OC82D	4/3
ı	AC127	6/-	BFY52	6/-	OC83	3/6
í	AC128	4/-	BF184	8/-	OC84	4/-
ı	A0176	6/-	B8X79	3/-	OC123	7/-
ı	AD149	11/-	BTY79-400R	27/6	OC139	12/-
ı	AD161	7/8	BTY87-150R	23/-	OC140	12/-
ı	AD162	7/6	BTY91-150R	35/-	OC169	6/-
ı	ACY17	5/-	B8X36-100	3/-	OC170	4/-
ı	ACY20	3/6	BTY87-500R	47/-	OC171	6/-
ŀ	ACY21	4/-	BYZ10	11/-	OC200	6/-
ı	ACY22	2/6	BYZ12	7/6	OC201	10/-
U	AFZ11	10/-	BYZ13	5/-	OC202	13/-
ı	AFZ12	11/9	BZY93 C24	12/-	OC203	8/-
ı	AF114	4/9	BY100	5/-	OC204	11/-
ı	AF115	4/9	BYX20-200	8/-	OC205	10/6
ı	AF116	4/9	GET102	5/4	OCP71	19/6
	AF117	4/9	GET103	4/4	ORP12	9/-
	AF118	9/-	GETIII	10/-	ORP60	8/-
	AF186	12/-	GET573	10/-	ORP63	9/-
	AF239	12/-	OC19	5/-	ORP93	18/-
	A8 Y26	5/-	OC20	33/-	ORP90	19/6
	A8 Y28	5/-	OC22	13/-	OA5	3/-
	ASZ21	4/-	OC23	25/-	OA10	41-
	ASY29	6/6	OC24	19/-	OA47	1/6
	ATZ10	38/6	OC25	7/-	OA70K	1/6
	BA115	2/6	OC26	12/-	OA79K	1/6
	BC107	5/-	OC28	12/-	OA81K	1/6
	BC108	5/-	OC29	15/-	OA85K	1/6
	BC109	5/-	OC35	9/6	OA90K	1/6
	BCY10	20/-	QC36	13/-	OA91K	1/6
	BCY12	22/-	OC41	3/6	OA95K	1/6
	BCY30	7/-	OC42	4/-	OA200	2/-
	BCY31	13/-	OC44	3/-	OA202	2/-
	BCY32	8/-	OC45	3/-	OA210	7/6
	BCY33	6/-	0071	3/-	8X631	7/-
	BCY34	8/-	OC72	4/8	8X636	10/-
	BCY38	19/-	0073	3/-	8X638	12/-
	BCY39	10/-	OC75	5/-	SZ20C	13/-
	BCY40	16/-	OC76	3/-	618V	95/-



2N3819FET 1B40K10 1B100-MO5 SINCLAIR ADT140 BT141 8T140

CIRCUITS ERCUITS

Epoxy TO5 10 lead
μL 900 Buffer @ 9/μL 914 Dual Gate
μL923 J-K Flip
Flop @ 12/8
4-page reprint on
IC usage circuits
data. etc. 2/6

INTEGRATED

2N385A/ 2N388A .. 15/-2N696 9/-2N706A ... 6/6 7/6 2N711 2N1132 ... 2N1302 2N1303 2N1304 6/-2N1305 6/-2N1307 2N1308 2N1309 10/9 2N2147 2N2160 2N2646 10/-2N3436

PLANAR BARGAIN

2N2926Y .. 3/-or 4 for .. 10/-

Over 2,000 transis-tor and dlode types ex stock.

Resistors: ‡ Watt 5% Miniature type, low noise—high stability. 10, 12, 15, 18, 22, 27, 33, 39, 47, 56, 68, 82 decades to 620 K. 1-25 pieces 4d. 26-99 3d. 100 pieces or over, 2a. exch. 10% tolerance, ‡ Watt, 1 Meg-8.2 Meg., same price.

ect potentiometers. Standard or Sub-iature types, 20% tolerance. Lin. ver-l or horizontal.

miniature types, 20% tolerance. Lin. ver-tical or horizontal. 100, 250, 500 ohm. 1k, 2.5k, 5k, 10k, 26k, 50k, 100k, 250k, 500k, 1 Meg. 2.5 Meg. 5 Meg. All at 1/6d, each. Discounts for quantities over 12 of 1 value.

GUARANTEE: All the above-listed semi-conductor devices are Brand New, First Grade, and guaranteed. We will replace at no charge any device found to be faulty. Further: all devices carry the Manulacturer's name or Trade Mark, type number and batch number. We do not offer for sale devices often described as "new and tested" or bearing re-marked type numbers, these often have a short and unreliable life. L.S.T. COMPONENTS.

19/9

J.E.D.E.C.



BRENTWOOD 7904

24 HOUR POSTAL SERVICE

WIRELESS WORLD DIGITAL COMPUTER

Send for our complete part list. Competitive prices for all components. Transistors, Diodes, Resistors, Capacitors, Neons, Veroboard, etc.

FAIRCHILD AF 11 20W SOLID STATE AMPLIFIER KIT £8.8.0d Complete

Includes Printed circuits Semiconductors, Resistors, Capacitors, Heat sink and short circuit protection components. S.A.E. for details

1968 CATALOGUE over 40 pages AVAILABLE SHORTLY

POST & PACKING 9d. per order EXPORT ENQUIRIES WELCOME

TRANSISTOR MANUALS B.C.A. 27/6d. 29/9d.

RETAIL AND WHOLESALE SUPPLIED.

FULL SPARES AND SERVICE AVAILABLE



20 Amp. LT. SUPPLY UNIT

As supplied to Min. of Defence and Crown Agents for overseas Govt. LATEST DESIGN HEAVY DUTY 12/24 VOLT D.C.

Output: Adjustable up to **20** AMPS. CONTINUOUS at 12/24 volts. FULLY FUSED, Neon Indicator, 0-20 amp. meter. Size 16 x 12 x 20in high, in heavy gauge steel cabinet. Grey Hammer finish-Weight 50 lbs. Input: 220/230/240 v. A.C. 50 cycles. ONLY £32.10.0 Plus 40/- C. & P. G.B. (Inland)

30 Amp. LT. SUPPLY UNIT

UP TO 18 V. D.C. WITH SMOOTH STEPLESS VARIATION Designed for CONTINUOUS use at max. loading

★ Fitted voltmeter and ammeter. ★ Instantaneous overload cut-out. Input: Mains A.C. Robust construction, 2 tone finish, steel case. C. & P. 40/-, G.B. (Inland).

£55.0.0

Entirely suitable for plating plants, Laboratory supplies, etc

5 AMP. A.C. & D.C. VARIABLE SUPPLY UNIT

Specification: Output: 0-260 v. A.C. 0-240 v. D.C Smooth stepless voltage variation from 0-Max.

Current consistent throughout the controlled range.

* Ammeter and voltmeter fitted, and neon indicator.

Fully fused input and output.

Strong steel case, with carrying handle and rubber feet. 11 × 7 × 14in. high. Made in England.

£30 . 0 . 0 C. & P. 40/-. Gt. Britain (Inland)

CURRENT PRODUCTION - BUY DIRECT FROM MANUFACTURER

VARIABLE VOLTAGE TRANSFORMERS



Modern styling for modern equipment

'SLIDE-TRANS' & 'SLIDUP' MODELS

Fully rated current consistent at all points along the winding

AVAILABLE ONLY FROM I.M.O.

* SMOOTH CONTINUOUS ADJUSTMENT

ALL MODELS SHROUDED FOR SAFETY (IDEAL FOR EDUCATIONAL AUTHORITIES)

* BENCH OR PANEL MOUNTING

★ UP TO 260v. AVAILABLE FROM ALL MODELS All models 230v. A.C. 50/60 c.p.s. input

I Amp. £4.10.0

£5 . 17 . 6 2.5 Amp.

£9.0.0 5 Amp.

£13 . 10 . 0 8 Amp.

£18 . 5 . 0 10 Amp.

12 Amp. £19.10.0 £32 . 10 . 0

20 Amp. C. & P. EXTRA



TRANSISTORISED MEGOHMMETER

* Made from 6 x 12 in. Sheradized steel sections,

for durability and strength.

Extra strong locating base.

Top cap fitted with pulley and halyard.

2 sets (8) Rotproof Guys.

Rustproofed Steel Picketing Stakes.

Returnable wood case

PORTABLE VARIABLE A.C. POWER

* PUSH BUTTON TO READ

500 v. - 1,000 Megohms. Superb, portable instrument. Supplied c/w batteries, probes and carrying

ONLY £25.0.0 C. & P. 7/6.

36 FT. AERIAL MAST

NEW LATEST PATTERN TUBULAR MAST

£15.0.0

whose requirements call for a visual indication of volts applied.

OUTPUT:

0.260 Designed for engineers

INPUT: 230 v. A.C. 50/60 c.p.s. Fitted with fuse, volt-meter, safety indicator on-off switch and lead. Size 8 x 5 x Sin. high.

ONLY



works

SUPPLY UNIT

TRANSFORMERS

BEAT WINTER!

AUTOMATIC MAINS STABILISER



ONCE AGAIN WE CAN EXPECT THE USUAL VOLTAGE DROPS DUE TO THE COLD WEATHER

- * No attention
- No Maintenance
- * No Moving Parts
- * Corrected Wave

Input: 190-250 v. A.C. Output: 240 v. A.C. Accuracy: ±1%. Capacity: 250 watts. Maintain "spot-on" test-gear readings at all times Weight: 21 lb. Fitted signal lamp and switch. Size: 11 × 6½ × 6in. high.

£12 . 10 . 0

20/-

LATEST SOLID STATE VARIABLE VOLTAGE CONTROLS

- * COMPLETELY SEALED
- * COMPACT AND COM-PLETE

* PANEL MOUNTING

230 A.C. Input 25-230 volts output 5 amp, model £8

10 amp model £13/5/-

PORTABLE TRANSISTOR TESTER SUITABLE FOR PRODUCTION & LABORATORY USE

SPECIFICATION:

Alpha 0.7 to 0.997

Beta 5-300

ICO 0-50µA. 5mA.

Capable of measuring GER-MANIUM AND SILICON DIODES.

DESIGNED WITH RESISTANCE SCALE 200 ohms to I Megohm as an ADDED FEATURE. Housed in heavy duty plastic case, c/w Internal battery.



£6.19.6 Plus 7/6 C. & P

MO (ELECTRONICS) LTD.


£8.17.6 C. & P. 12/6

(Dept. W.W.7), 313 Edgware Road, London, W.2.

01-723 2233/4

1968 April 27 – May 5

Electrical Engineering at the Hanover Fair



Hanover Fair - the words stand for a concentrated display of everything used in your particular field, opportunity for full quality and price comparison, priceless business information. Make your buying decisions in Hanover, where you can check many competitive offers simply by walking a few paces.

If you're interested in studying economic developments within the larger framework, Hanover is the ideal location. In just two decades Hanover has become one of the world's major market places, an assembly of more than 5,500 firms from thirty countries.

Make sure you see all this in 1968.

Today's Market for Tomorrow's Needs



Schenkers Limited, Royal London House, 13, Finsbury Square, London, E.C.2 Telex: 22625

WW-136 FOR FURTHER DETAILS

SAME DAY SERVICE NEW! TESTED! GUARANTEED!

	SET	S 185, 18	6, 1T4, 384, 31 for 16/9, DAF	96, DF96, DK96	791. DK91, DI 5, DL96, 4 for 2	92. DL94. 5/ ·
	1A7GT 7/8 1H5GT 7/3	7Y4 6/6 10F1 9/9	DF91 2/9 DF96 6/-	EF91 3/6 EF97 7/6	PCL84 7/- PCL85 8/3	UCC85 6/8 UCF80 8/8
	1N5GT 7/9	10P13 10/6	DH77 4/-	EF183 6/9	PCL86 8/-	UCH42 9/9
	1R5 5/6	12AT7 3/9	DH81 12/6	EF184 5/9	PENA4 6/9	UCH81 6/-
	184 4/9	12AU6 4/9	DK32 7/9	EH90 6/6	PEN36C15/-	UCL82 7/-
	185 3/9	12AU7 4/9	DK91 5/6	EL33 8/9	PFL200 13/-	UCL83 8/9
	1T4 2/9	12AX7 4/9	DK92 9/3	EL34 9/6	PL36 9/-	UF41 10/6
	3A5 8/6	12K8GT 7/8	DK96 7/-	EL41 9/6	PL81 6/9	UF80 7/-
	384 4/9 3 V4 5/9	20F2 10/6 20L1 14/6	DL33 6/9	EL84 4/9	PL82 6/6	UF89 5/9
	5U4G 4/6	20P1 9/-	DL35 5/- DL93 4/9	EL90 5/-	PL83 7/-	UL41 8/9
	5V4G 8/-	20P3 14/9	DL92 4/9 DL94 5/9	EL95 5/- EM34 13/9	PL84 6/3 PL500 12/-	UL44 20/-
Н	5Y3GT 5/-	20P4 17/-	DL96 6/-	EM80 5/9	PL500 18/- PX25 10/6	UL84 6/-
П	5Z4G 7/6	25U4GT11/6	DY86 5/9	EM81 6/9	PY32 8/8	UY41 5/6 UY85 5/9
	6/30L2 11/9	30C1 6/6	DY87 5/9	EM84 6/3	PY33 8/6	UY85 5/9 VP4B 10/8
	6AL5 2/3	30C15 11/6	EABC80 6/6	EM87 7/6	PY80 5/3	VP1321 21/-
1	6AM6 3/6	30C17 12/6	EAF42 8/6	EY51 7/-	PY81 5/3	Z77 8/6
	6AQ5 4/9	30C18 11/9	EB91 2/3	EY86 6/8	PY82 5/-	Transistors
	6AT6 4/-	30F5 12/-	EBC33 7/-	EZ40 6/9	PY83 5/9	AC107 10/-
-1	6AU6 5/6	30FL1 12/6	ERC41 8/-	EZ41 6/9	PY88 7/3	AC127 6/-
1	6BA6 4/6	30FL14 12/6	EBF80 6/-	EZ80 4/6	PY800 6/-	AD140 15/6
н	6BE6 4/3	30L1 5/6	EBF89 5/9	EZ81 4/9	PY801 6/-	AF102 18/-
-	6BG6G 15/- 6BJ6 6/9	30L15 14/-	ECC81 3/9	KT61 8/9	R19 6/6	AF115 6/-
1	6BJ6 6/9 6BR7 7/9	30L17 13/- 30P4 12/-	ECC82 4/9	KT81 15/-	R20 12/9	AF116 6/6
- 1	6C86 8/6	30P12 11/-	ECC83 7/- ECC84 6/3	N78 14/9 PC86 9/8	TH21C 9/6	AF117 5/-
4	6F1 7/9	30P19 12/-	ECC85 4/9	PC86 9/8 PC88 9/6	U25 11/6 U26 11/6	AF118 8/8
1	6F13 3/6	30PL1 12/6	ECF80 7/-	PC97 5/6	U26 11/6 U47 13/6	AF124 7/6 AF125 7/6
-	6F14 9/-	30PL13 14/6	ECF82 6/9	PC900 7/9	U49 18/6	AF125 7/6 AF126 7/-
	6F23 12/6	30PL14 14/8	ECF86 9/-	PCC84 5/6	U52 4/6	AF127 7/-
-1	6 K7G 1/6	35L6GT 8/-	ECH35 6/-	PCC89 11/-	U78 3/8	OC22 9/9
1	6K8G 4/3	35 W4 4/6	ECH42 10/-	PCC189 9/9	U191 11/-	OC25 9/6
-1	8K8GT 7/8	35Z4GT 4/6	ECH81 5/3	PCF80 8/6	U301 13/6	OC26 5/-
4	6L18, 6/-	6063 12/6	ECH84 6/6	PCF82 6/-	U801 18/-	OC44 3/9
-1	6V6G 3/6	AZ31 9/-	ECL80 6/-	PCF86 9/9	UABC80 6/3	OC45 3/3
1	6V6GT 6/6 6X4 3/6	B36 4/9	ECL82 6/3	PCF800 11/6	UAF42 7/9	OC71 3/6
1	6X5GT 5/9	B729 12/6 CCH35 9/-	ECL86 7/9	PCF801 7/9	UB41 6/6	OC72 4/9
1	7B6 10/9	DAC32 7/8	EF39 3/9 EF41 9/6	PCF802 9/6 PCF805 11/9	UBC41 6/9	OC75 - 5/9
1	7B7 7/-	DAF91 8/9	EF80 4/9	PCF805 11/9 PCF806 11/6	UBF89 6/9	OC81 3/6 OC81D 3/6
1	7C6 15/-	DAF96 6/-	EF85 6/-	PCF808 12/8	UBF89 6/9 UBL21 9/-	OC81D 3/6 OC82 5/9
	7C6 6/9	DCC90 8/6	EF86 6/3	PCL82 6/9	UC92 5/-	OC82D 5/-
1	7H7 5/6	DF33 7/9	EF89 5/-	PCL83 8/6	UCC84 7/9	OC170 5/-
		.,-		- 0200 0/0	90004 8/B	00110 010

READERS RADIO

85 Torquay Gardens, Redbridge, Ilford, Essex. 01-550

Postage on 1 valve 9d. extra. On 2 valves or more, postage 6d. per valve extra.

Any Parcel Insured against Damage in Transit 6d. extra.

transistor television receivers

T. D. Towers, M.B.E., M.A., B.Sc., M.I.E.E. A.M.I.E.R.E.

This book covers virtually every aspect of transistors in television receivers, with examples drawn from the United Kingdom, U.S.A., France, Germany, Russia and Japan. Although transistor sets may never entirely displace valve operated, mains-driven, large screen sets, for personalportable sets the transistor has no rival.

194 pp. 188 illustrations. 55s net 56s 3d by post.

For the designer, and the interested serviceman, this is a book packed with information. RADIO AND ELECTRICAL RETAILING

' He (the author) has done the job so thoroughly that his book—the first in the field—is likely to remain first in the field for quite a while," MUSIC TRADES REVIEW

an important chapter on servicing methods.'

ELECTRICAL AND RADIO TRADING

available from leading booksellers

ILIFFE BOOKS LTD

Dorset House, Stamford St., London, S.E.I.

VIKING AMPLIFIER

50 WATT AMPLIFIER

An extremely reliable general pur pose valve amplifier. Its rugged construction yet space age styling and design makes it by far the best value for money.
TECHNICAL SPECIFICATIONS

4 electronically mixed channels, with 2 inputs per channel, enables the use of 8 separate instruments at the same time. The volume controls

the same time. The volume controls for each channel are located directly above the corresponding input sockets.

SENSITIVITIES AND INPUT IMPEDENCES

CHANNEL 1 4MV. AT 470K. These 2 Channels (4 inputs) are suitable for CHANNEL 2 4MV. AT 470K. Suitable for most high output instruments

CHANNEL 4 200MV. AT IM. Suitable for most high output instruments

CHANNEL 4 200MV. AT IM. (gram. tuner. organ etc).

INPUT SENSITIVITY RELATIVE TO 10W OUTPUT.

0

TONE CONTROLS ARE COMMON TO ALL INPUTS.

BASS BOOST +12 db AT 60 Hz/s. BASS CUT - 13 db AT 60 Hz/s. TREBLE
BOOST +11 db AT 15 KHz/s.

WITH BASS AND TREBLE CONTROLS CENTRAL -3 db POINTS ARE 30 Hz/s.

BOOST + 11 C.

WITH BASS AND TRANS
AND 20 KHz/s.

POWER OUTPUT
FOR SPEECH AND MUSIC
FOR SUSTAINED MUSIC
FOR SINE WAVE
TOTAL DISTORTION AT RATED OUTPUT 3.2% AT 1 KHz/s.

OUTPUT TO MATCH INTO 8 OR 15 OHMS SPEAKER SYSTEM.

NEGATIVE FEED BACK 20 db AT 1 KHz/s.

SIGNAL TO NOISE RATIO 60 db.

MAINS YOLTAGES. Adjustable from 200-250 V A.C.
50-60 Hz/s. A protective fuse is located at the rear of unit.

WE LINE UP: Double purpose ECC83 x 3, EL34 x 2

Frequency range: 535 kc/s-30 Mc/s. 4 wave bands. 5 valve superhet. Incorporates BFO, bandspread tuning, "S" meter, external telescopic aerial and ferrice aerial. Built-in 4in. speaker. Easy-to-read dial. For 240 v. A.C operation. Complete, brand new, with full instruction manual. 15 gns. P. & P. 10/-.





£5.5.0 Plus 7/6

NEW! The DORSET TRANSISTOR PORTABLE RADIO

with BABY ALARM Facilities

600 milli-watt solld state 7 transistor plus diode

and thermistor.

Completely modulised high quality portable radio featuring complementary N.P.N. and P.N.P. out-

put stage. The comprehensive easy-to-follow drawings supplied make this the easiest-ever transistor radio set of parts, with the following features:

Circult and parts list 2/6, free with parts. * Simple connections to only 6 tags on the R.F./I.F. module, 31.F stages, osc. coil and 3 transistors which, with their associated components are completely wired.
Only 4 connections on the A.F. module to complete the 4 transistor

600 milli-watt solid state amplifier.

* Pre-aligned R.F./I.F. module built

and tested.

A.F. module built and tested.

★ Fully tunable over M.W. and L.W. bands. M.W. 540-1,640 Ke/s. (557-183 metres). L.W. 150-275 Kc/s. (2,000-1,100 metres).

Intermediate Frequency 470 Kc/s.

★ Sensitivity: M.W. at I Mc/s IO microvolts plus or minus 3 dB. L.W. at 200 Kc/s. 40 microvolt plus or minus 4 dB.

with the following features:

★ High Q internal ferrite rod aerial on both wavebands.

★ Class "B" modulised output stage with thermistor controlled heat stabilization. Class "B" output stage ensures long battery life. Current drain is proportional to the output level. Total current drain of the receiver under no signal conditions is 10-12 mA. At reasonable listening level 20-30 mA.

★ Extension sockets for car aerial input, tape recorder output (Independent of volume control) and Ext. Speaker.

Ext. Speaker.

All components (except speaker) mount on the printed circuit board. Easy to follow instructions. Size of cabinet | 2in. long, 8in. high and 3in. deep.

Fingertip controls.

BRESGES Geared Motor
240 V. A.C. Mains 50 Hz. 0.49 amp (65 watt). Ungeared speed 2,750 R.P.M.
Geared speed 80 R.P.M. Constant Gear ratio 35: 1. Reversible. Spindle dia. 12
mm. (0.473in.). Spindle length 1\frac{1}{2}in. 7\frac{1}{2}in. long \times 4\frac{1}{2}in. wide \times 4\frac{1}{2}in. deep. Cost £20, our price £7/19/6. 7/6 P. & P.

RADIO AND T.V. COMPONENTS (ACTON) LTD

21A HIGH STREET, ACTON, LONDON, W.3.

SHOP HOURS 9 a.m. to 6 p.m. EARLY CLOSING WEDNESDAY.

Terms C.W.O. Goods not despatched outside U.K. All enquirles stamped add, envelope

323 EDGWARE ROAD, LONDON, W.2. Early closing Thursday.
PERSONAL SHOPPERS ONLY. All orders by post must be sent to our Acton address.

'ELEGANT SEVEN' MK IIIA

Power supply kit to purchasers of "Elegant Seven" parts, incorporating mains transformer, rectifier and smoothing condenser. A.C. mains 200/250 volts. Output 9 v. 100 mA. 9/6 extra.

★ De luxe wooden cabinet size 12½×8½×3½in. ★ Horizontal easy to read tuning scale printed grey with black letters, size 11½×21n.
 ★ High "Q" ferrite rod aerial.

★ I.F. neutralization on each separate stage.
★ D.C. coupled out out

D.C. coupled push pull output stage with separate A.C negative feedback

Room filling output 350 mW.

Ready etched and drilled printed circuit board back printed for foolproof construction.

Fully comprehensive instructions and point-topoint wiring diagram.


Car aerial socket.

Fully tunable over medium and long wave. 168-535 metres and 1,250-2000 metres.

All components, ferrite rod and tuning assembly mount on printed board.

5in. P.M. Speaker.

Parts list and circuit diagrams 2/6 free with parts.



ONLY 7/6 P. & P: £4.4.0

Buy yourself an easy to build 7 transistor radio and save at least £10. Now you can build this suprb 7 transistor superhet radio for under £4107. No one else can offer such a fantastic radio with so many de luxe star features.

MARCONI INDUSTRIAL TELEVISION CAMERA CHANNEL TYPE BD 871

Comprises a small Vidicon Camera type 4339C and Its camera control unit type Comprises a small vidicon Camera type 4339C and its camera control unit type 4340G together with a suitable monitor or receiver these two units form a closed circuit camera channel. Suitable monitors type BD 879 are also available. Technical manuals with instructions and circuits are available. ONE ONLY. Complete with 3 monitors. £250.



1		FIRS	ST QL	ALI	TY	PVC	TAPE		POST	& PKG
Mercina	5∄in.	Std.	850ft.	9/-	Sin.	L.P.	850ft.		ON	EACH
Accessor to	7in.	Std.	1,200ft.	11/6	3in.	T.P.	600ft.	75/6	- 1	/6.
die	5#in.	L.P.	1,200ft.	1.1/6	5#in.	T.P.	2,400ft.	32/6	4 OR	MORE
	5#in.	D.P.	1,800ft.	18/6	7in.	T.P.	3,600fc.	42/6	POST	
	7in.	L.P.	1,800ft.	18/0	4in.	I.P.	900ft.	15/-		

FOUR PLUS FOUR Stereo Amplifler

A superb High Quality, yet inexpensive stereo amplifier. Due to great demand we are now able to offer this precision made instrument at a fantastically low price. Its quality, reliability and styling has In no way been marred by its low

SPECIFICATIONS Elegant styled cabinet (sizes 16in. wide 5in. high, 8\frac{1}{2}in. deep) in black rexine and woodgrained sides. Brushed aluminium front panel with contrasting black/silver knobs.

Stereo/Mono switch. Gram/Aux. switch. Volume left. Volume right. Treble (cut and lift). Bass (cut and lift). Separate on/off switch. Neon pilot indicator.

INPUTS AND OUTPUTS (per

channel)
Gram, Aux., Tape out and Speaker out.
A switched mains socket Is also pro-

ECC83 and 2xECL 86. With a metal bridge rectification.

vided at the rear of unit.

Gram sensitivity 40 mv. at 1 KHz. Aux. sensitivity 50 mv. at 1 KHz. (sensitivities are given for rated output). 4 watts R.M.S. per channel (8 watts R.M.S. in monorall position). Output matches into standard 3 ohms speaker system. Suitable 10in. X6in. speakers are available at 29/6 each+5/- P. & P. Bass control at 100 Hz lift+9dB, cut — 10 dB.

Treble control at 10 KHz. Lift +8db,

Treble Collection Co.35% at Total harmonic distortion 0.35% at 3 watts and 2% for rated output at

3 watts and A/6 I KHz: Negative feedback 13db at 1 KHz: Negative feedback 13db at 1 KHz: Mains supply 220-250 v. A.C. 50-60 Hz. PRICE 13 gns. P. & P. 15/-

Features NPN and PNP Com-4-TRANSISTOR AMPLIFIER

Speaker output impedance 12 ohms.

Frequency response — 3dB points 90 c/s. and 12 kc/s. Price 15/- plus 1/- P. & P. 7 × 4 speaker to suit, 13/6, plus 2/- P. & P.

BSR TAPE DECKS 200/250 v. A.C. mains

Type TD2. Tape speed 32 twin track, £6/19/6.

Type TD10, 2-track, 3 speed, plus rev. counter, £7/19/6.

Type TD10, 4-track, 3 speed, plus rev. counter, £9/5/-.

P. & P. on each 7/6.

3 TO 4 WATT AMPLIFIER

3-4 watt Amplifier, built and tested. Chassis size 7×3½×1in.
Separate bass, treble and volume control. Double wound mains transformer, metal rectifier and output transformer for 3 ohms speaker. Valves ECC81 and 6V6, £2/5/- plus 5/6 P. & P.




Temperature Range 50°F - 230°F and 10°C - 110°C Builtin a robust case, (53 in. x 4in. x 17 in.) Complete with probe and batteries. Only £5.0.0. Plus 5/- P. & P.

M.I.P. PYROMETER

A very useful instrument, directly calibrated in centigrade and Fahrenheit on an easy to read

moving coil meter.

Particularly suitable where heatrise plays an important part in the functions of:— Instruments, Cars, Cooling or Heating Systems, etc.



TRANS RECEIVER TWO-TWO

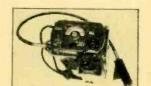
This is one of the Latest Releases by the Govt. of an extremely recent R/T set covering 2-8 Mc/s. In two switched Bands, containing 13 Valves (3 EL32s in TX Output) which can be used for Morse CW or R/T. Also has Netting Trimmer, BFO, RF & EF Controls, Switched of

used for Morse CW or R/T. Als:
Meter for checking all parts of
set, Size 17in. × 8in. × 12in.
Power required LT 12 volts DC,
HT 325 Volts D.C. Supplied
Brand New and Boxed with
Headphones & Mike, also
Two Spare Valves and Circuit
of set. Few only at £5/10/of set. Few only at £5/10/-, Carr. 50/-. New Plug in Power Supply made by us for either 12 volts D.C. Input £5/10/- or 200/250 Volts A.C. £3/17/6.



LARGE QUANTITY OF SARAH V.H.F. TRANS/RECEIVERS AVAILABLE FOR IMMEDIATE EXPORT.

General Information. This set is normally carried in the life jacket of Airmen, it is a complete miniature lightweight radio Trans/Receiver, which is used to give a Beacon plus two way speech communication in the event of finding themselves in the sea. It comprises a Transmitter-Receiver, a speech unit, a coding unit and a power supply either Battery OR Transistor. These three items are permanently interconnected and all units are completely sealed and watertight using a combined speaker/Mike, Press to talk or listen buttons, Fold up Aerial, a total of three Valves are used, power required 6.3 Volts LT 90 Volts and 435 Volts DC RT. Frequency 243Mc/s. Transmitter output pulse power—Beacon 15 Watts, Talk 3 Watts. Supplied in maker's boxes in Grade I condition singly at 45/-, post 5/- with circuit. New batteries If available 7/6 each,




FEW ONLY LEFT!

WALKIE-TALKIE MK111 AND CRYSTAL CALIBRATOR NO.9

We have a few of these V.H.F. 12 Valve Transreceivers operating on 3 switched channels between 60 Mc/s-95 Mc/s, complete with all 6 Crystals, Headphones, Mike, Mobile Aerial and Dipole Aerial, all Connectors plus Alloy Tripod for mounting the set on. Power Input 12 volts D.C., TX output 3 Watts, Internal Speaker (All Valves BG7). All Air Tested O.K., Supplied in good Grade 2 Condition at £10/-/- each, Carr. 30/-. Also available in Matched Pairs £25 per pair, Carr. 30/- Tested.

JOHN'S RADIO

OLD CO-OP, WHITEHALL ROAD, DRIGHLINGTON, BRADFORD. TEL.: DRIGHLINGTON 732



TITANIUM CONE LOUDSPEAKERS

TITANIUM CONE—provides the highest standard of definition ever achieved.

BERYLLIUM COPPER SUSPENSIONprovides powerful low-distortion bass.


MASSIVE CERAMIC MAGNET—for large and easy power handling.

HIGH "PERFORMANCE TO SIZE" RATIO-securing deep fundamental from small systems.

MODULAR APPROACH—allows flexibility of system design.

VERSATILE-the ideal driver for the home

HIGH DEFINITION PRODUCT



The "Titan-Mini" is a no compromise bookshelf system employing a Titanium Cone Loudspeaker module. The remarkable characteristic of the hyperbolic citanium cone lies in its ability to reproduce detail in complex sound with hitherto unheard of accuracy. Due to the beryllium copper suspension stabilising the free air resonance the cabinet is designed as a low friction phase inverter and provides the perfect load to the driver.

For further details on this unique product please request



AUDIO & DESIGN LIMITED

40, QUEEN STREET MAIDENHEAD BERKS, TEL. 25204

WW-146 FOR FURTHER DETAILS

BARGAIN OPPORTUNITIES FROM

Amplifiers

IN KIT FORM AND COMPLETE



valve amplifier to exact Mullard spec. With pre-amp, tapped o/p transformer 3 and and 15Ω all controls, H.T. and L.T. outlet, mono, sterco and speaker phase switching. Complete with escutcheon, knobs, plugs, etc. Ready built £20 . 0 . 0 (p. & p. 12/6). In kit form with chassis, knobs, plugs, etc. (p. & p. 12/6) £17.10.0

MULLARD 5-10 MONO valve 10 watt basic amplifier, complete with valves and instructions. £9.19.6

(p. & p. 7/6)
With passive network and control panel

£11.19.6 (p. & p. 7/6)

2 valve pre-amp and control assembly, complete kit with valves and instructions.

SPECIAL MULLARD 2+2 PRE-AMP Stereo pre-amp and control unit. Complete kit with valves and instructions. S.A.E. brings details. BUILT—13 gns. Kit, complete 10 gns. (P. & P. details.) either 7/6)

PEAK SOUND SA 8-8

PEAK SOUND SA 8-8
14 Transistor Kit builds Into superb hi-fi amp.
8W per channel (16W mono) with integrated pre-amp to take high quality ceramic p.u. Unusually easy to build by following the Instructions (1/6 purchased separately and refunded when kit is bought). This makes one of the best and most economical stereo transistor amps., we have ever offered. All purchases backed by TRS service facilities. When built and fitted in its special cabinet the SA 8-8 equals the best in modern styling.

€9.10.0 POWER PACK KIT £2.10.0 (p, & p. 4/-)
MODERN SLIMLINE WOOD
CABINET (p. & p. 5/-)
COMPLETE ASSEMBLY £2.10.0 £14.10.0 post free if ordered at same time.

7 VALVE AM/FM RG CHASSIS

7 VALVE AM/FM RG CHASSIS
A superbly powerful high performance instrument for the keenest enthusiasts. Provides tuning on long, medium and F.M. wavebands. Excellent sensitivity. Permeability tuning on F.M. Large clear dial, A.V.C. good neg. feedback. Magic eye 3W output. A.C. 220/250V. Circuit diagrams avallable. Aligned, tested and ready for use (Carr. and ins. 7/6). S.A.E. brings £13.19.6 full details.

SINCLAIR Z.12 AMPLIFIER

This famous amplifier operates from 6 to 20V D.C. and is adaptable to a wide range of applications because of its very small size. Supplied ready built with comprehensive instructions 89/6

SINCLAIR STEREO 25

De luxe pre-amp control unit for two Z.12s. Smart front panel and knobs. Ready bullt. Post free. SINCLAIR PZ.3 Power supply unit for two Z12s and stereo 25. Post free

JUST INSTALLED—A new arrangement enabling you to hear in our shop any combination of our advertised amplifiers, speakers, tuners, etc. Personal shoppers are particularly invited to come along and hear this for themselves.

SHOPPING BY POST

Please send cash with Order or pay C.O.D. Please mention "Wireless World".

POSTAGE. Unless stated add 1/- on \$1b. orders, 1/9 on 11b., 3/6 on 21b., 5/- on 61b., 6/6 on 101b... 8/- on 141b. Over, 10/6.

GARRARD UNITS AND PLINTHS

FOR IMMEDIATE DELIVERY

LM3000 Record Player with 9T.A. Stereo Brand new as from £8.15.0

AT.60 Mk. II De-luxe Auto-changer, diecast turntable. Less cartridge £11.19.6

SP.25 De luxe single record player, diecast turntable Less cartridge. 9½ gns.

Packing and carriage on any one of above 7/6

Garrard Plinth, Ideal mounting for the Garrard Units offered here. Will readily suit any hi-fi set-up. In fine Teak Complete with useful soft plastic dust cover. 75/-Carriage and pack 5/-

Garrard clear-view rigid perspex cover 57/6 (carriage 3/6)



CARTRIDGE OFFER The following are agreed to all purchasers of GAR-RARD UNITS AND PLINTHS:
MONO
5NBD Turnover crystal

17/6 TC8/M crystal 25/-Acos GP 91-1 19/6 STEREO Ronette 1058, 32/6 Sonotone 9TA/HC, 37/6 Ditto with diamond 47/-DECCA DERAM — diamond stylus. List 94/6. our price 79/6.

6 VALVE AM/FM TUNER



Med. and V H.F.—6 valves metal rectifier, Self-contained power unit. Magic-eye, 3 push-button controls. Diode and high output sockets. Illuminated 2-colour dial. classis Illiam. X 4in. X 5\frac{2}{2}in. A.C. 200/250 v. Unbeatable A.C. 200/250 v. Unbeatable value. Complete kit, inc. Power Pack as Illustrated, 11 gns. Carr. 7/6. Ditto less Power Pack, 10 gns. Carr. 7/6. Circuit and Const. details 4/6. Free with

TRS

SINCLAIR MICROMATIC AT NEW REDUCED PRICES The world's smallest radio now includes hi-fi magnetic earpiece, yet costs even less. Complete kit formerly 49/6

59/6, now

59/6, now Ready built and tested formerly 79/6, now SINCLAIR MICRO FM Complete kit for building 7-transistor cigarette packet size tuner/receiver unit. For use with amplifier, etc. or pocket receiver.
With earpiece and £5.19.6

TRS FM DECODER

Rased on Mullard design and produced by T.R.B. Built-in Indicator. 6-transitor model, readily adaptable for use with valve tuners as well. For 9-15 v. operation. Complete kit Mullard Specified Inductors already aligned. 45.5.0

SAVE ON SPEAKERS

TRS TEAK ENCLOSURES, size 21in. × 15in. wide × 7½in. Cut to take tweeter and 8in. or 10in. unit to order. Acoustically loaded for finest quality FANTASTIC 44.15.6 £4.15.6

VALUE at (Add 7/6 for part cost of packing and forwarding)
15 OHM UNITS

8in., 15,000 lines, ceramic magnet 10 watts. Foam sus-pended cone 10in. Goodman Axiom 10in. 6 to 10 t

Type 10 £5.15.0 Sin. FRS

£4.10.0 W B 8in, HFI2 Goodman's 8in, Axiette £6.0.0

The above units are particularly recommended for use with the TRS Teak Acoustic Enclosure and wherever high-fidelity standards are required at modest outlay. EMI. 3-ohm Elliptical speaker 13½ × 8in. heavy duty 55/-

SINCLAIR Q.14 A remarkable new reproducer from a famous house, 9\frac{1}{4}in. sq. 15 ohms. Truly superb quality obtainable in stereo, £6.19.6

5jin. reel. 1200ts. 17/6 5jin. reel. 900tt. 12/6 with wallet.

7in. reel 1800tt. 22/6 TAPE REELIS—7in., 2/3; 5jin.—2/-; with wallet. p. & p. 1/6 per reel

With each reel of this fine tape by an internationally famous manufacturer we give you a beautifully made writer strongly made in simulated leather with space for a reel of tape each side. This is professional quality full frequency tape with metallised leater/ stop foils. These library wallets solve once and for all the problems of storing tapes efficiently and tidily.

FOR ONLY 6d.

EXCLUSIVE

You can start to enjoy not only the bargains to be found in TRS latest 8-page printed list, but the personal service TRS give with every transaction however large or small. SEND 6d. FOR LATEST TRS LIST TODAY.

TAPE WALLET

LARGE STOCKS OF TRANSISTORS.
TRANSISTOR COMPONENTS. COILS.
SWITCHES. VALVES. SPEAKERS.
ETC., ALWAYS AVAILABLE AT KEENEST PRICES.

EST PRICES.

VEROBOARD—All standard sizes.

including 2\(\frac{1}{1}\)in...\(\frac{5}{1}\)in...\(\frac{3}{2}\)in...\(\frac{3}\)in...\(\frac{3}{2}\)in...\(\frac{3}{2}\)in...\(\frac{3}\)in...\(\frac{3}\)in...

STEREO BALANCE CONTROLS. Log/ STEREO BRIANCE CONTROLS. Log/
Anti-Log 5K. †, 1 or 2 Meg. 9/- ea.
RESISTORS—Modern ratings, full range
10 ohms to 10 mesobins. 10%; †- w.,
4d. each; 20%; 1W. 6d each; 2W. 6d each;
5%; Hi-stab †W. 5d. each. †W. 6d each;
1.2-10 meg. 10%; †- W. 4d each; 1W. 5d
5d each. 1%; Hi-stab. †W. 1/6 each
telow 100; 2/- each;
WIREWOUND RESISTORS—250
WIREWOUND RESISTORS—250
ONDENSERS—Silver Mica. All values
2pf to 1,000pf; 6d each. Ditto ceramics.
0d. Tub. 450V T.C.O., etc. 0.001-0.01
mFd, 10d each: 0.1-350V, 10d each;
0.02-0.1mF, 500V, 1/- each. TCC 350V
0.25, 1/9 each; 0.5. 2/- each.

CLOSE TOL.S/MICAS—10 % 5-500pF, 9d; 600-5,000pF, 1/2-, 1 %, 2-100pF, 1/1 100-250pF, 1/2: 270-800pF, 1/2: 800-5,000pF, 2/2-, ALUMIN, CHASSIS—18g. Plain un-

5.000pF, 9.—
ALUMIN. CEASSIS—18g. Plain undrilled, folded four sides, 2in. deep. 6in. × 4in. 4.6; 8in. × 6in. 5/9; 10in. × 7in., 6/9; 12in. × 6in., 7/9; 12in. × 8in., 8/- etc.

TYGAN FRET Or Vynafr speaker fabric, 12in. × 12in. 2/+ 12in. × 18in. 3/+; 12in. × 2/+ 12in. × 18in. 3/+; 12in. × 2/+ 12in. × 18in. 3/+; 18in. 4/-, max. width 48in. BONDACOUST Speaker Cabinet Acoustic Wadding, approx. 1in. thick 18in.

606. NEON MAINS INDICATOR LAMP. Wire ends. 3/6. ENAMELLED COPPER WIRE. 2 os. rech-14; 200; 33: 42:2-28g., 3/6; 30-34g. 4/3; 38-38g., 4/9; 38-40g. 5/4. TINNED COPPER WIRE. 10g: 22g., 2 oz. 4/3; 38-38g., 4/9; 38-40g. 5/4.

NEW IMPROVED "CIR-KIT" Now incorporates 0.1in, matrix board in convenient sizes, together with limingroved "Cir-Kt" makerial. Easier than ever to use. No drilling necessary. See Hi-Fi NEWS, Nov. issue. 5ft. spool of "Cir-Kti." 2/-, "Cir-Kti." Matrix Bosard, 5in. ×3jin. 4j-; 3j×2jin., 2/6; 3jin. × 2in., 1/9.

B.B.C. 2-U.H.F. Low Los Cable, per

B.B.C. 2—U.H.F. Low Loss Cable, per yard 1/3.

80 OEM CO-AX CABLE—Famous make—lat Grade Quality. Semi-sir-spaced, low-loss, high quality 80 ohm Acraxian Cable. Stranded Conductor, standard im. dm. approx. 6d per yard. Special Discount for Quantity Lengths. 20 yds., 9/-, carr. 2/- 40 yds., 17/6. carr. 3/- 60 yds., 25/-, carr. 3/6. Super Acraxia (Fringe quality), 1/044, 1/3 per yard. COAN CABLE ACCESSORIES

Coax Pug (Aerhalite) etc. cach. 1/3
Car Radio Type. EKCO. etc. 1/6
Coax Sockets, Chassis, Mounting
Helling Lee, etc., cach. 1/6
Coax Sockets (cable end type) each
Cable Couplers—back-to-back
sockets

sockets
Outlet Boxes—1 in 1—out, each
Ditto 1 in—2 out compensated. each 10/Attenuators Plug in type Acrialite
Adjustable 6dB-36dB, each 7/8
Band 1-Rend 2.

Band 1-Band 2- Band 3 Cross over Unit (Splitter Box) Band 1, Band 3

13/6 COMPONENT

SPECIALISTS

TRS SPECIAL SERVICE IN TRANSFORMERS

All types, and chokes available in singles or small production runs to specification at competitive prices. Enquiries invited. Private enquiries,

70 BRIGSTOCK RD., THORNTON HEATH, SURREY. Established 1946

Telephone: THO 2188

Hours 9 a.m.-6 p.m. (I p.m. Wednesday)

Few doors from Thornton Heath Stn. (Southern, Victoria Section)

www.americanradiohistory.com

BUILD YOURSELF A QUALITY TRANSISTOR RADIO!



TRANSONA FIVE MED, LONG & TRAWLER BAND, 5 transistors and 2 diodes, ferrite rod aerial, tuning conspeaker, 64 × 44 × 14 in. Total Building Costs 42/6. P. & P. 3/6. Plans and Parts list 1/6 (free with parts).

MELODY SIX. MED & LONG WAVES, 6 translators and 2 diodes. Push-pull output, tuning condenser, ferrite rod again 21. rod aerial. 3in. speaker, ferrite rod aerial. 3in. speaker, etc., 6½×3½×1½in. Total Building Costs 59/6. P. a. P. 3/6. Plans and parts list 2/- (free with parts).



POCKET FIVE. MED. & LONG WAVES & EXTENDED MED. WAVE BAND. 5 transistors and 2 diodes. ferrite rod aerial, tuning condenser, 3 in. Total Building Costa39/8. ist 1/6 (free with parts). Also available POCKET FIVE MEDIUM AND LONG WAVE VERSION with miniature speaker 29/6. P. & P. 3/6.

SUPER SEVEN, MED, LONG & TRAWLER BAND 7 transistors and 2 diodes. 3in. speaker, 2 R.F. stages. push-pull output. etc. 7½ x 5½ x 1½in. Total Building Costs 69/6. P. & P. 3/6. Plane and parts list 2/- (free with parts).

'Phone: 52367

ROAMER SEVEN Mk. 4. 7 wave-bands—MW1, MW2, LW, SW1, SW2, SW3 and Trawler Band, 7 transistors and 2 diodes, Per-rite rod aerial and telescopic aerial, Socket for car aerial, 7 x 4m, steaker, Airspaced ganged turning condenser, etc. Size 9 x 7 x tuning condenser, etc. Size B * 1 > 4in, Total Building Costs 25/19/6. P. & P. 6/5, Plans & parts list 3/-, those with parts).



ROAMER SIX. 6 wavelsands—MWI, MW2, 8W1, 8W2, LW and Trawler Band. 6 translators and 2 dlodes. Ferrite rod, and telescopic aerials. 3in, speaker. Top grade components. 8ize 74×54×14im. Total Building Cost 79/6. P. A. P. 3m9. Plans and parts list 2/- (free with parts).

Callers side entrance Barratts Shoe Shop. Open 9-5 p.m. (Sat. 9-12.30 p.m.)

RADIO EXCHANGE. 61 High Street, Bedford.

MARCONI AUDIO TESTER, TYPE TF89
This directly calibrated AF oscillator from 50c/s to 12kc/s has a maximum output of 300mW into 600 ohm and is fitted with an output level meter and 600 ohm ladder attenuator of 0-50dB. An alternative 5,000 ohm outlet is provided and the level in each case is continuously variable. AF measurements; the voltmeter may be used for AF inputs (external) over the ranges of 0 to 80V in 4 ranges, providing a very useful facility. Supplied in excellent condition and working order for only £18.10.0. Power supply 240V a.c. (internal).

COSSOR DOUBLE BEAM
OSCILLOSCOPES TYPE 1035

An attractive end of contract run enables us to offer these fine professional scopes in perfect working order at only £25 each plus 25/-P. & P. Brief technical spec.: 4in. flat face C.R.T.; bandwldth 20c/s to 10Mc/s; timebase repetitive, triggered or single stroke 15µsec to 150msec; size 16in. X11in. X. 19in. Also Cossor 1049 DC Coupled DB Scope same size and appearance as 1035. Price £30 plus 25/-P. & P.

DIGITAL VOLTMETER
For the first time ever, we proudly present a three digit a.c./d.c. voltmeter for less than £100!
Manufactured by the world-famous Hawker Siddeley Group at its Gloucester Works, the Digimeter Type B.I.E. 2123 is a fully translstorized multi-range instrument possessing the following distinctive

strument possessing the following distinctive features: Electrical Characteristics: D.C. ranges: 10mV to 400V in four ranges (1,000V for positive voltages). Accuracy: the greater of $\pm 0.1\%$ of ± 1 digit. A.C. ranges: 100mV to 250V r.m.s. in three ranges. Accuracy: the greater of $\pm 0.5\%$ or ± 1 digit over the frequency range 30c/s to 10kc/s. Range change is manual. Input impedance: D.C.-15M Ω on two lower ranges. IM Ω on two higher ranges. Ac.-a.c. coupled, approximately equivalent to a shunt impedance of θ K Ω in series with the parallel impedances $180K\Omega$ and 550pF. Input characteristics: Single ended, floating. The potential between terminal connected to OV and earth should not exceed 400V d.c. or 250V a.c. Input filter: 55dB attenuation at 50c/s. Conversion time: 300msec.

Sampling rate: I reading per 2sec. or manually controlled.

controlled.
Power Supply: 100/120V; 200/250V 50 c/s.
Mechanical Characteristics:
Dimensions: 10§in. high ×7in. wide ×13in. deep.
Weight: 15lbs.
Display details: Three digit with decimal point indication. Character height lin.
At the price we can offer these instruments no labortory can afford to be without one! They are ideally suited to production and inspection application.
Brand new in manufacsuited to production and insulted to production and insultant and new in manufacturer's packing. With Handbook. £92.10.0

Carriage extra at cost

SOLARTRON LABORATORY OSCILLOSCOPE TYPE 711/52
This magnificent scope will take pride 6f place in any service dept., college or university, offered at one-fifth of manufacturer's price, in perfect working order and excellent condition, £80 plus carriage. Brief specification: bandwidth DC-7Mc/s; sensitivity 3mV/cm to 100V/cm; sweep velocity 0:33cm/sec to 3-3cm//sec; X expansion variable up to X 10; size 16in.×13in.×27in. deep.

MARCONI AF ABSORPTION WATTMETER TYPE TF938/CT44
Designed to measure the power output of all audio equipment in the range of 10 micro watts to 6 watts in 3 ranges. Impedance 2.5 to 20Ω switched in 11 ranges. Indication to large 5in. meter, a small portable modern instrument. Price £25 plus P. & P. 12/6.

SOLARTRON CALIBRATING UNIT AT203 SOLARTRON CALIBRATING UNIT AT203 Providing an output range 10µV to 10V, in the frequency range of DC to 300kc/s. An extremely useful instrument of high accuracy for calibrating meters, and research work where the voltage output must be easily selected and of high standard. Offered in first class condition, fully tested, for 240V a.c. supply at £50.

. F. RALFE

Radio & Electrical Supplies
423 GREEN LANES, HARRINGAY,
LONDON, N.4. MOUNTVIEW 6939

SPECIAL OFFER OF COLVERN 10 TURN HELIPOTS TYPES CLR26/1001/9

Values: $1,000\Omega$ and $100k\Omega$. Brand new stock. Price 30/-. P. & P. 1/6.

POWER RHEOSTATS

3 ohms 8·5A, 35/-, P. & P. 3/6. 7·5 ohms 5·5A, 35/-, P. & P. 3/6. 50 ohms 1·5A, 12/6, P. & P. 1/6. 3kΩ 75W, 12/6, P. & P. 1/6. All heavy duty types Torodial wound on ceramic

COMMUNICATIONS RECEIVERS

COMMUNICATIONS RECEIVERS

Marconi CR150/3. 2-60Mc/s Double-conversion, crystal calibrator, etc. C/w case, in as new condition. Only 435. Mains P.S.U. £5,

AR88D, like new, 540kc/s-32Mc/s, £55.

Murphy 840 640kc/s-30-5Mc/s. Recond. to maker's specification, £37.

Redifon R50M 94Kc/s-32Mc/s in 8 bands, perfect condition, £75.

condition, £75.

INDUSTRIAL POWER AMPLIFIERS

Output 175 watts can be supplied with variable frequency oscillator 10c/s to 14kc/s. C/w with all usual facilities for, 19in. rack mounting supply volts 250V a.c. Price £75+carriage.

CAPACITANCE BRIDGE ELECTROLYTIC

B.P.L. Cat. No. ZD00506. Measures capacitance under full working loads (variable voltage selection). easy to operate. C/W voltmeter, leakage current meter, balance indicator, discharge switch, etc. Range 2 mfd. to 2,200 mfd. A modern instrument in new condition, and guaranteed accurate. Price £35, P. & P. 20/-.

STC MOVING COIL STUDIO MICROPHONES TYPE 4035A

A limited quantty of these superb low impedance microphones for sale at approx. one-third of maker's price. C/w type 4069A jack plug in as new little used condition. Price £7/10/. P. & P. 3/6.

WESTON RF AMP METERS 0-3A

Two inch flush round panel mounting, black scale, white pointer. These first grade meters are offered new at 25/-. P. & P. 2/6.



POWER SUPPLY 22 £14.0.0 TRANSISTORISED

NOMBREX

NEW STYLE IMPROVED INSTRUMENTS OTHER MODELS AVAILABLE-

- R.F. GENERATOR 31 £12.10.0
- C.R. BRIDGE 32 £10,10,0
- INDUCT. BRIDGE 33 ... €20.0.0

SEE PREVIOUS ISSUES FOR DETAILS

ALL IN FULL PRODUCTION

POST & PKG. 6/6 EACH EXTRA



A. F. GENERATOR 30 £19.10.0 TRANSISTORISED

6d. STAMP FOR ALL LEAFLETS

NOMBREX LIMITED - EXMOUTH - DEVON

TRADE AND EXPORT ENQUIRIES INVITED


NEW SOLID STATE HIGH FIDELITY EQUIPMENT POWER AMPLIFIERS - PRE-AMPLIFIERS POWER SUPPLIES—BRITISH MADE







COMPLETE FULLY ILLUSTRATED BROCHURE FREE ON REQUEST.



87/105 Mc/s Transistor Superhet. Geared tuning. Terrific quality and sensitivity. For valve or transistor amplifiers. 4 x 3 x 2 in. Complete with dial plate. 5 Mullard Transistors, Plus 4 Diodes. (Cablnet Assembly 20/- extra). TOTAL COST £6.19.6 P.P. 2/6

STEREO DECODER



7 Mullard Transistors. Printed Circuit Design with Stereo Indicator. For use with any valve or transistor FM. Uses pot cores to Mullard design and ger. and silicon transistors. As used by B.B.C. and G.P.O. Complete Kit Price £5.19.6 P.P. 2/6

BUILD A QUALITY TAPE RECORDER



MARTIN RECORDAKITS

TWO-TRACK. Deck £10/10/0.
Martin Amplifier, £14/19/6. Cabinet
and speaker 7 gns. Complete kits with
FREE 7in. 1,200ft. tape, spare spool.
Today's Value £45. 27 gns. P.P. 15/-

★ FOUR-TRACK. Deck £13/10/0. Martin Amplifier £15/19/6. Cabinet and speaker 7 gns. Complete kits with FREE 7in. 1,200ft. tape, spare spool. Today's Value £50. 30 gns. P.P. 15/-



MW/LW QUALITY
TRANSISTOR RADIO TUNER with excellent sensitivity
and selectivity. Complete with front panel, 9 volt operated. For use with any amplifier or tape recorder.

TO BUILD £3.19.6

MANUFACTURERS We wish to Purchase large quantities of NEW TRANSISTORS & DEVICES - Please write or phone (01) 723-1008/9, EXTN. 4.

TOTAL COST

99 gns

Deferred

terms

available

QUANTL CHYSTALS Mc/s. HC6U sub-min. 20/-12 volt 80C oven Cathodeon 22/6 I Mc/s, plus 100 kc/s, 3 pin ... 22/6 Send for list of 500 types. I/- post paid

NUMICATORS Mullard Z520M with base Hivac YN3 wire leads 931A photo mult. with base ... 60/-Z801u Tube 15/-

MAYFAIR PORTABLE ORGAN BELGRAVIA CONCERT

ORGAN

details on



request

★ Fully TRANSISTORISED POLYPHONIC British design.
★ Build this superb Instrument STAGE BY STAGE in your own home.
★ A Truly portable instrument for all enthusiasts.
★ Call in for a DEMONSTRATION

ORGAN COMPONENTS

We carry a comprehensive stock of organ components for TRANSISTOR AND VALVE FREE PHASE designs: complete details on request.

We PROUDLY PRESENT THIS RANGE OF AUDIO EQUIPMENT developed from DINSDALE Mk. II—each unit or system will compare favourably with other professional equipment selling at much higher prices.

Brief details are below:-

>	SYSTEM	COMPRISING	SYSTEM
*	A	5 watt mono for 3 to 5 ohm speakers	£10.3.0
1	۲ ا	12 watt mono for 3 to 5 ohm speakers.	£13.17.6
1		12 watt mono for 12 to 16 ohm speakers.	£14.12.6
4	_ 1	24 watt mono two channel for 12 to 16 ohm speakers.	£20.15.0
125	8	20 watt mono/stereo for 12 to 16 ohm speakers.	£24.0.0
7	9	24 watt mono/stereo for 3 to 5 ohm speakers.	£26.15.0
12	k 14	40 watt mono/stereo for 7½ to 16 ohm speakers.	£29.10.0

AUTO-BAN TRANSISTOR CAR RADIO British Made

BUY NOW!



6-Transistor MW/LW Car Radio. 12 volt operated. 3 watt output. Push-button wavechaige. Supplied built, boxed, ready to use with Speaker and Baffle. Car fixing kit and manufacturers' current guarantee. Special Bargain Offer. Positive or Negative Earth. LIST PRICE 12 GNS. our range of Radios.

Push-button version £9.9.0

PORTABLE GEIGER COUNTERS FOR MEASUREMENT OF RADIO-ACTIVITY

Supplied complete with instructions, haversack, cables List price £70. BRAND NEW and probe.



GARRARD RECORD DECKS



COMPLETE RANGE FROM

£5.19.6

SEND FOR
ILLUSTRATED
BROCHURE

Full details on advertised products free on request.

SALFORD 193A XTAL CHECKER

110/250v A.C. In new condition. £12.10.0 plus carriage 10/-

TRANSISTORS SEMICONDUCTORS

SEND FOR NEW 1968 PREE LIST . 36 OF 1000 TRANSISTOR DEVICES.

LARGEST RANGE—OVER 1000 TYPES
COMPETITIVE PRICES ★ LARGEST RANGE—OV ★ COMPETITIVE PRICES ★ 1st GRADE STOCKS ★ FULLY GUARANTEED

24-PAGE ILLUSTRATED BROCHURE LIST-ING 2,000 DEVICES. Data and circuits including Valve and Quartz Crystal lists. 1/- post paid.

BUILD THESE PW/PE DESIGNS

I.C. F.M. TUNER (with CA3014) ... 99/6 ANTI-DAZZLE MIRROR 79/6 £4/5/-STABILISED POWER SUPPLY. PHOTO FLASH SLAVE UNIT ... 42/6 SOLID STATE IGNITION £6/19/6 THYRISTOR POWER CONTROLLER *

Parts LIST and PRICES ON REQUEST.

LATEST EDITION 225 PAGES. 6,000 ITEMS. 1,000 ILLUSTRATIONS.

- 20 pages of transistors and semi-conductors devices, Valves and Crystals.
- * 150 pages of components and equipment.
- * 50 pages of microphones, decks and Hi-Fi



The most COMPREHENSIVE—CONCISE—CLEAR COMPONENTS CATALOGUE in GT. BRITAIN. Complete with 10/- worth DISCOUNT VOUCHERS.

FREE WITH EVERY COPY.


Send today 8/6 PAID

HENRY'S RADIO LTD.



303 EDGWARE ROAD LONDON. W.2

WE CAN SUPPLY FROM STOCK MOST OF THE PARTS SPECIFIED ON CIRCUITS IN THIS MAGAZINE. SEND LIST FOR QUOTATION. PHONE 01-723 1008/9
OPEN MON.-5AT. 9 s.m.-6 p.m, THURS.
9 a-m.-1 p.m.



Linstead Instruments are designed for accurate yet continuous hard work. Here are shown just three In the range which are receiving such glowing comments as "... does everything that instruments costing several times its price can do " (letter available for inspection). These are products which can be relied upon time and time again. Below we give a brief specification of three.

S.I. Twin stabilised Power Supply
Controlled by silicon transistors. Two supplies each. 0 to 20V, 0 to 0.5A. Full overload and short circuit protection. £45 nett U.K.

G.2. L.F. Signal Generator

10 Hz to 100 kHz±2% ±1 c/s. Sine wave. 0-6V low distortion. Square wave.
0-9V. No droop H.F. rise time IuS. | Watt into 3 ohms. 624 nett U.K.

M.I. Electronic Voltmeter
15 A.C. ranges. 1 mV to 500V. 10 Hz to 100 kHz. 3 D.C. ranges. 0-400V. Input Impedance. 10 Mohms on A.C. and D.C. £26 nett U.K.

LINSTEAD ELECTRONICS
35 NEWINGTON GREEN, LONDON. N.18 Tel CLI 4825

R.S.T. VALVE MAIL ORDER CO. 146 WELLFIELD ROAD, STREATHAM, S.W.16

1.000 01					
	1 EY51 7/-	1 4141154120	1 2 4 6 2	1 00 100	
AZ31 9/-		Q8150/30	6AQ5 5/6	85A2 7/3	OC24 15/=
C1C 12/-	EY81 7/-	5/-	6A86 6/-	90AG 45/-	OC25 11/-
CBL31 15/-	EY83 8/6	QS150/36	6A87 15/-	90AV 45/-	OC26 7/6
CCH35 21/-	EY84 7/6	20/-	.dAT6 4/-		
					OC28 16/-
DAF91 4/-	EY86 6/6	Q8150/45	6B4G 16/-	90Cti 25/-	
DAF96 6/3	EZ41 8/-	20/-	6BA6 4/6	90CV 25/-	OC35 11/6
DCC90 7/-	EZ80 5/-	Q8150/80	6BE6 4/6	15032 9/6	OC44 4/6
DF91 3/-	EZ81 5/-	20/6	6BH6 7/-		OC45 4/-
DF96 6/3	GTIC 17/6				
				801 6/-	OC71 4/6
DH3/91 80/-	GZ30 10/-	QV03-12	6BK4 27/6	803 35/-	OC72 8/-
DK91 5/-	GZ32 9/6	10/-	6BN6 7/6	807 7/-	OC74 6/-
DK92 8/-	GZ34 10/-	QV04-7 12/8	6BQ7A 7/-	811 30,	OC75 6/-
DK96 7/-	GZ37 12/6	Q V05-25 7/-	6BR7 8/6	813 75/-	0070 0/-
DL66 15/-	17/00 EC/0	Q V00-20 71-			OC76 6/-
	1163 8/-	Q V06-20	6 B87 16/9	866A 13/6	OC77 8/-
DL92 4/9	HLAIDD	25/-	6BW6 7/-	872A 57/6	OC78 6/-
DL94 5/9	13/6	R10 15/-	6BW7 9/6	5651 7/6	OC81 4/-
DL96 7/-	KT61 12/6	R17 8/-	6C4 2/9		
DLS10 12/6				3654 8/-	OC81D 4/-
	KT66 16/-	R18 7/6	6CB6 5/-	5672 7/-	OC81M 5/6
DL816 30/-	KT67 45/-	R10 7/-	6CD60 20/-	5687 10/-	OC81DM
DLS19 30/-	KT81 (7C5)	HG5/500	6CH6 5/9	5691 25/-	6/-
DM70 5/-	15/	80/-	6CL6 8/6	5749 10/-	OC82 6/-
DY86 6/-	KT81(GEC)	B130 25/-			0000
DY87 6/-		61000 20/-		5763 10/-	OC82D 6/-
	35/-	8130P 25/-	6D4 15/-	5842 65/-	OC83 6/-
E880C 12/-	KT88 27/8	BP41 3/6	6DK6 9/-	5963 10/-	OC169 5/-
E180F 17/6	KTW61 10/-	8P61 3/6	6F23 13/6	6057 10/-	OC170 7/-
E182CC 22/6	KTW62 10/-	STV280/40	6.150 2/6	6058 10/-	00171
EABC80 6/8			111000 2/8		OC171 8/-
		25/-	6J6 3/-	6059 18/-	OO200 7/6
EB91 3/-	N78 15/-	STV280/80	6J7G 4/9	6060 6/-	8X642 3/6
EBC33 7/-	PC86 8/6	90/-	6K7G 1/9	6061 12/-	XA101 2/6
EBF80 6/6	PC88 8/6	8172150 12/6	6K8G 3/-	6062 14/-	
EBF89 6/6					XA111 3/6
		8U2150A	6L6G 7/-	6063 7/-	-XA112 4/6
EBL31 27/8	PC900 9/6	12/6	6Q7G 6/-	6064 7/-	XA125 5/-
ECLL800	PCC84 5/6	U19 35/-	68G7 5/-	6065 9/-	XA141 7/-
30/-	PCC89 10/-	U24 24/-	68J7M 7/-	6067 10/-	XA142 8/-
ECC33 15/-	PCF80 6/3	U25 13/6	68L7GT 4/9		AA142 8/-
ECC40 9/6			00L/GT 4/9	6080 25/-	XA143 8/-
		U26 13/6	68N7GT 4/6	6146 25/-	
ECC81 3/9	PCL82 7/-	17191 18 6	6V6G 4/8	9003 9/-	TUBES
ECC89 4/9	PCL83 8/6	U404 11/9	#X4 3/6	01	1CP31 80/-
ECCN3 5/9	PCL94 7/-	U801 23/6	0X5Q 4/8	Silicon	
ECC85 5/-	I'CL85 8/6	ELVISOR EN	7.87		
EOC88 7/-	DOLES 8/6	UABCRO 5/8	7B7 7/-	Rectifiers	3BP1 50/-
	PCL86 8/6	UAF42 8/9	7C0 15/~	BY100 5/6	3DP1 40/-
ECF80 6/6	PENB4 20/-	FCH42 8/6	7O6 6/-	Diodes	3EG1 50/-
ECF82 7/-	PEN45DU	UCH81 6/3	7H7 6/-	Transistors	3FP7 19/-
ECH35 11/-	12/-	UCL82 7/-	787 17/9		3GP1 40/-
1011100 EX/-	161-	1 C 1000 61 m			
			100 2010	18131 4/3	
ECH42 9/-	PFL200	UCLAS 8/9	774 7/6	2162 4/3	5BP1 80/-
ECH81 5/3	14/-	17L41 8/9	7Y4 7/6 11E3 42/-	2152 4/3 20210 12/6	5BP1 80/- 5CP1 35/-
ECH81 5/3 ECH83 7/-	14/-	17L41 8/9	7Y4 7/6 11E3 42/-	2162 4/3 20210 12/6	5BP1 80/- 5CP1 35/-
ECH81 5/3 ECH83 7/-	PL36 9/-	UL84 - 6/-	7Y4 7/6 11E3 42/- 12AC6 10/-	2162 4/3 20210 12/8 20381 5/-	5BP1 80/- 5CP1 35/- 5FP7 35/-
ECH81 5/3 ECH83 7/- ECL80 6/6	PL36 9/- PL81 7/6	UL84 6/- UY41 6/3	7Y4 7/6 11E3 42/- 12AC6 10/- 12AD6 11/-	2162 4/3 20210 12/8 20381 5/- 20382 6/-	5BP1 80/- 5CP1 35/- 5FP7 35/- 88L 80/-
ECH81 5/3 ECH83 7/- ECL80 6/6 ECL82 6/3	PL36 9/- PL81 7/6 PL84 6/6	UL84 · 6/- UY41 6/3 UY85 5/-	7Y4 7/6 11E3 42/- 12AC6 10/- 12AD6 11/- 12AE6 9/6	2162 4/3 20210 12/8 20381 5/- 20382 6/- 20401 5/-	5BP1 80/- 5CP1 35/- 5FP7 35/- 88L 80/- 88D 80/-
ECH81 5/3 ECH83 7/- ECL80 6/6 ECL82 6/3 ECL83 9/6	PL36 9/- PL81 7/6 PL84 6/6 PL500 13/6	UL41 8/9 UL84 6/- UY41 6/3 UY85 5/- VP4B 25/-	7Y4 7/6 11E3 42/- 12AC6 10/- 12AD6 11/- 12AE6 9/6 12AH8 30/-	2162 4/3 20210 12/8 20381 5/- 20382 6/- 20401 5/- 20402 6/-	5BP1 80/- 5CP1 35/- 5FP7 35/- 88L 80/- 88D 80/- ACR22 80/-
ECH81 5/3 ECH83 7/- ECL80 6/6 ECL82 6/3 ECL83 9/6 ECL86 8/9	PL36 9/- PL81 7/6 PL84 6/6 PL500 13/8 PX4 14/-	UL41 8/9 UL84 6/- UY41 6/3 UY85 5/- VP4B 25/-	7Y4 7/6 11E3 42/- 12AC6 10/- 12AD6 11/- 12AE6 9/6 12AH8 30/- 12AT6 4/6	2162 4/3 20210 12/6 20381 5/- 20382 6/- 20401 5/- 20402 6/- 20414 6/-	5BP1 80/- 5CP1 35/- 5FP7 35/- 88L 80/- 88D 80/- ACR22 80/- C27A 160/-
ECH81 5/3 ECH83 7/- ECL80 6/6 ECL82 6/3 ECL83 9/6 ECL86 8/9 EP9 20/-	PL36 9/- PL81 7/6 PL84 6/6 PL500 13/8 PX4 14/-	UL41 8/9 UL84 6/- UY41 6/3 UY85 5/- VP4B 25/- VR105/30	7Y4 7/6 11E3 42/- 12AC6 10/- 12AD6 11/- 12AE6 9/6 12AH8 30/- 12AT6 4/6	2162 4/3 20210 12/6 20381 5/- 20382 6/- 20401 5/- 20402 6/- 20414 6/-	5BP1 80/- 5CP1 35/- 5FP7 35/- 88L 80/- 88D 80/- ACR22 80/- C27A 160/-
ECH81 5/3 ECH83 7/- ECL80 6/6 ECL82 6/3 ECL83 9/6 ECL86 8/9 EP9 20/-	PL36 9/- PL81 7/6 PL84 6/6 PL500 13/8 PX4 14/- PX25 12/8	UL41 8/9 UL84 6/- UY41 6/3 UY85 5/- VP4B 25/- VR105/30 5/-	7Y4 7/6 11E3 42/- 12AC6 10/- 12AD6 11/- 12AE8 9/6 12AH8 30/- 12AT6 4/6 12AT7 3/9	2162 4/3 20210 12/8 20381 5/- 20382 6/- 20401 5/- 20402 6/- 20414 6/- 20415 6/-	5BP1 80/- 5CP1 35/- 5FP7 35/- 88L 80/- 88D 80/- ACR22 80/- C27A 160/- CV960 76/-
ECH81 5/3 ECH83 7/- ECL80 6/6 ECL82 6/3 ECL83 9/6 ECL86 8/9 EF9 20/- EF37 7/-	PL36 9/- PL81 7/6 PL81 6/6 PL500 13/6 PX4 14/- PX25 12/8 PY32 8/6	UL41 8/9 UL84 6/- UY41 6/3 UY85 5/- VP4B 25/- VR105/30 5/- VR150/30	7Y4 7/6 11E3 42/- 12AD6 11/- 12AB6 11/- 12AE6 9/6 12AH8 30/- 12AT6 4/6 12AT7 4/9	2162 4/3 20210 12/6 20381 5/- 20382 6/- 20401 5/- 20402 6/- 20414 6/- 20415 6/6	5BP1 80/- 5CP1 35/- 5FP7 35/- 88L 80/- 88D 80/- ACR22 80/- C27A 180/- CV960 78/- CV960 35/-
ECH81 5/3 ECH83 7/- ECL80 6/3 ECL82 6/3 ECL83 9/8 ECL86 8/9 EF9 20/- EF37 \ 7/- EF379 6/-	PL36 9/- PL81 9/- PL81 6/6 PL500 13/6 PX4 14/- PX25 12/6 PY32 8/6	UL41 8/9 UL84 6/- UY41 6/3 UY85 5/- VP4B 25/- VR105/30 5/-	7Y4 7/6 11E3 42/- 12AC6 10/- 12AD6 11/- 12AE6 9/6 12AH8 30/- 12AT6 4/6 12AT7 4/9 12AX7 5/9	2162 4/3 20210 12/6 20381 5/- 20382 6/- 20402 6/- 20414 6/- 20416 6/6 20417 6/-	5BP1 80/- 5CP1 35/- 5FP7 35/- 88L 80/- 88D 80/- ACR22 80/- C27A 180/- C2960 76/- CY966 35/- CY1687 50/-
ECH81 5/3 ECH83 7/- ECL80 6/6 ECL82 6/3 ECL83 9/8 ECL83 9/6 ECL98 8/9 EF97 20/- EF37 7/- EF39 6/- EF80 5/-	PL36 9/- PL81 7/8 PL84 6/6 PL500 13/8 PL500 12/8 PX25 12/8 PY32 8/6 PY33 8/6 PY31 6/-	17 L41 8/9 17 L44 8/9 17 L44 6/3 17 L44 6/3 17 L44 6/3 17 L44 6/3 17 L44 6/3 17 L44 8/9 17 L44	7Y4 7/6 11E3 42/- 12AO6 10/- 12AD6 11/- 12AE6 9/6 12AH8 30/- 12AT7 3/9 12AU7 4/9 12AU7 4/9 12AU7 5/9 12HA6 5/6	2162 4/3 20210 12/6 20381 5/- 20382 6/- 20402 6/- 20414 6/- 20416 6/6 20417 6/-	5BP1 80/- 5CP1 35/- 5FP7 35/- 88L 80/- 88D 80/- ACR22 80/- C27A 180/- C2960 76/- CY966 35/- CY1687 50/-
ECH81 5/3 ECH83 7/- ECL80 6/6 ECL82 6/3 ECL83 9/6 ECL86 8/9 E/F9 20/- EF37 A 7/- EF39 6/- E/F90 5/- E/F90 6/3	PL36 9/- PL81 7/6 PL84 6/6 PL500 13/6 PX4 14/- PX25 12/6 PY32 8/6 PY33 8/6 PY33 8/6 PY31 6/- PY82 5/6	17 L41 8/9 17 L44 8/9 17 L44 6/3 17 L44 6/3 17 L44 6/3 17 L44 6/3 17 L44 6/3 17 L44 8/9 17 L44	7Y4 7/6 11E3 42/- 12AC6 10/- 12AD6 11/- 12AE6 9/6 12AH8 30/- 12AT6 4/6 12AT7 3/9 12AU7 4/9 12AU7 5/9 12BA6 5/8	2162 4/3 201210 12/8 201381 5/- 201382 6/- 204401 5/- 204402 6/- 20445 6/- 20446 6/8 20446 6/8 20447 6/- 20847 9/6	5BP1 80/- 5CP1 35/- 5FP7 35/- 88L 80/- 88D 80/- ACR22 80/- C27A 180/- CV966 35/- CV1587 50/- CV1588 35/-
ECH81 5/3 ECH83 7/- ECL80 6/6 ECL82 6/3 ECL83 9/6 ECL86 8/9 E/F9 20/- EF37 A 7/- EF39 6/- E/F90 5/- E/F90 6/3	PL36 9/- PL84 9/6 PL84 9/6 PL8500 13/8 PX4 14/- PX25 12/8 PY32 8/6 PY33 8/6 PY81 6/- PY82 5/6 PY82 5/6	UL41 8/9 UL44 6/- UY41 6/3 UY85 5/- VR105/30 VR150/30 5/- VR150/30 5/- VR150/30 5/- VR150/30	774 7/8 11E3 42/- 12AC6 10/- 12AD6 11/- 12AE6 9/6 12AH8 30/- 12AH7 4/6 12AH7 5/9 12AX7 5/9 12BA6 5/8	2182 4/3 201210 12/8 201381 5/- 201382 6/- 204401 5/- 204402 6/- 20415 6/- 20415 6/- 20417 6/- 20417 6/- 20418 8/8 20417 8/8	SBP1 80 - SCP1 35 - SFP7 35 - SFP7 35 - 88L 80 - 88D 80 - ACR22 80 - C27A 180 - CV966 76 - CV966 35 - CV1588 35 - CV1588 35 - DG7/22
ECH81 5/3 ECH83 7/- ECL80 6/6 ECL82 6/3 ECL83 8/9 ECF9 20/- EF37 X/- EF39 6/- EF80 5/- EK86 6/3 ECH89 5/-	14/- PL36 9/- PL84 9/- PL84 9/6 PL500 13/6 PX4 14/- PX25 12/6 PY32 8/6 PY33 8/6 PY81 6/- PY82 5/6 PY81 6/-	UL41 8/9 UL44 6/- UY41 6/3 UY45 5/- VR105/30 5/- VR150/30 5/- VR150/30 6/- VR150/30 15/- WR1 6/- Z319 25/-	774 7/6 11E3 42/- 12AO6 10/- 12AD6 11/- 12AE6 9/6 12AH8 30/- 12AT7 4/9 12AU7 4/9 12AX7 5/9 12BA6 5/8 12BE6 5/8 12EE1 17/6	2182 4/3 20210 12/8 20381 5/- 20381 5/- 20382 6/- 20480 5/- 20414 6/- 20415 6/- 20417 6/- 20347 9/6 2N255 12/8 AC107 9/-	5BP1 80/- 5CP1 35/- 5CP1 35/- 5FP7 35/- 88L 80/- 88D 80/- ACR22 80/- C27A 180/- C2980 76/- C2980 76/- C2986 35/- C21588 35/- DG7/32 90/-
ECH81 5/3 ECH83 7/- ECL80 6/6 ECL82 6/6 ECL82 9/8 ECL86 8/9 EF9 20/- EF37 7/- EF39 6/- EF89 5/- EF80 5/- EF80 5/- EF81 3/6	PL36 9/- PL81 7/8 PL84 6/6 PL500 13/8 PX4 14/- PX25 12/8 PY33 8/6 PY33 8/6 PY81 6/- PY82 5/6 PY85 6/- PY867 7/-	UL41 8/9 UL84 6/- UY41 6/3 UY45 5/- VR105/30 5/- VR150/30 5/- VR150/30 5/- W81 8/- Z66 15/- Z319 25/- Z759 23/-	774 7/8 11E3 42/- 12AO6 10/- 12AD6 11/- 12AE8 9/8 12AH8 30/- 12AT6 4/6 12AT7 3/9 12AU7 4/9 12AU7 4/9 12AU7 12BE6 5/8 12BE6 5/8 12E1 17/6	2182 4/3 201210 1 201210 1 201381 5/- 201382 6/- 204402 6/- 20441 6/- 20416 6/6 20417 6/- 20247 9/6 20556 12/6 AC107 9/- AC127 7/6	5BP1 80/- 5CP1 35/- 5CP7 35/- 88L 80/- 88D 80/- ACR22 80/- C27A 180/- C2966 35/- CV1587 50/- CV1588 35/- D077/32 90/- DH3/01
ECH81 5/3 ECH83 7/- ECL80 6/6 ECL82 6/6 ECL83 9/8 ECL86 8/9 EF9 20/- EF37A 7/- EF39 6/- EF39 5/- EF39 5/- EF39 5/- EF39 2/6	PL36 9/- PL81 7/6 PL84 6/6 PL500 13/6 PX4 14/- PX25 12/6 PY33 8/6 PY38 8/6 PY81 6/- PY83 0/- PY800 7/- PY800 7/- PY800 7/-	UL41 8/9 UL44 6/- UY41 6/3 UY45 5/- VP4B 25/- VR150/30 5/- VR150/30 5/- W81 8/- Z66 15/- Z319 25/- Z750 23/- Z803U 15/-	774 7/6 11 E3 42/- 12 AC6 10/- 12 AD6 11/- 12 A E8 9/6 12 A H8 30/- 12 A T7 3/9 12 A T7 4/9 12 A T7 5/9 12 B E6 5/3 12 E1 17/6 12 K T0 T 8/-	2182 4/3 201210 12/8 201381 5/- 201382 6/- 201480 5/- 201402 6/- 201415 6/- 201415 6/- 201417 6/- 201417 6/- 201417 6/- 20127 7/8 AC127 7/8 AC128 6/6	5BP1 80/- 5CP1 35/- 5CP1 35/- 5EP7 35/- 88L 80/- 88L 80/- C74 180/- C75A 180/- C75A 180/- C75BS 55/- C715BS 55/- C715BS 55/- DG7/32 DH3/01 80/-
ECH81 5/3 7/- ECL80 8/6 ECL82 6/3 ECL83 9/6 ECL83 9/6 ECL86 8/9 EF9 20/- EF37 7/- EF80 5/- EF80 5/- EF91 3/6 EF92 2/6 EF92 2/6	PL36 9/- PL81 7/8 PL84 6/6 PL500 13/6 PX4 14/- PX25 12/6 PY33 8/6 PY33 8/6 PY81 6/- PY80 0/- PY801 7/- PY801 7/- PY301 10/-	UL41 8/9 UL64 6/- UY41 6/3 UY45 5/- VR48 25/- VR105/30 5/- VR150/30 5/- W81 6/- 256 15/- Z319 25/- Z39 23/- Z803U 15/- OA2 5/9	774 7/6 11.63 42/- 12.4.06 10/- 12.4.06 11/- 12.4.08 9/6 12.4.18 30/- 12.4.77 3/9 12.4.77 4/9 12.4.77 5/9 12.8.65 5/6 12.8.65	21622 4/3 201210 12/6 201381 5/- 201382 6/- 201381 5/- 201382 6/- 201481 6/- 20414 6/- 20415 6/- 20417 6/- 20417 6/- 201382 6/6 20177 7/6 AC127 7/6 AC128 6/6 ACY19 4/9	5BP1 80/- 5CP1 35/- 5CP1 35/- 5EP7 35/- 88L 80/- 88L 80/- C74 180/- C75A 180/- C75A 180/- C75BS 55/- C715BS 55/- C715BS 55/- DG7/32 DH3/01 80/-
ECH81 5/3 ECH83 7/- ECL80 6/6 ECL82 9/6 ECL83 9/6 ECL86 8/9 EF9 20/- EF37 7/- EF39 6/- EF90 5/- EF90 5	PL36 9/- PL81 7/6 PL81 7/6 PL80 13/6 PL500 13/6 PX4 14/- PX25 12/6 PY32 8/6 PY81 6/- PY80 7/- PY800 7/- PY800 1/- PY83 0/- PY800 1/- PY83 0/- PY800 1/- PX83 0/- PY800 1/- PX80 10/- PX80 10/- PZ90 QV02/6	UL41 8/9 UL84 6/- UY41 6/3 UY45 5/- VR 105/30 VR 150/30 VR 150/30 W81 8/- Z66 15/- Z319 25/- Z750 23/- Z803U 15/- OA2 5/9 OB2 6/-	7 Y4 7/6 11E3 42/2 12AO6 10/- 12AD6 11/- 12AD6 11/- 12AE8 9/6 12AH8 30/- 12AT7 3/9 12AT7 3/9 12AT7 5/9 12BA6 5/8 12EBE6 5/8 12EK30T 8/- 12K30T 8/- 12CK30T 8/-	21622 4/3 201210 12/6 201381 5/- 201382 6/- 201381 5/- 201382 6/- 201481 6/- 20414 6/- 20415 6/- 20417 6/- 20417 6/- 201382 6/6 20177 7/6 AC127 7/6 AC128 6/6 ACY19 4/9	5BP1 80/- 5CP1 35/- 5CP7 35/- 88L 80/- 88D 80/- ACR22 80/- C27A 180/- C2966 35/- CV1587 50/- CV1588 35/- D077/32 90/- DH3/01
ECH81 5/3 7/- ECL80 8/6 ECL82 6/3 ECL83 9/6 ECL83 9/6 ECL86 8/9 EF9 20/- EF37 7/- EF80 5/- EF80 5/- EF91 3/6 EF92 2/6 EF92 2/6	PL36 9/- PL81 7/8 PL84 6/6 PL500 13/6 PX4 14/- PX25 12/6 PY33 8/6 PY33 8/6 PY81 6/- PY80 0/- PY801 7/- PY801 7/- PY301 10/-	UL41 8/9 UL84 6/- UY41 6/3 UY45 5/- VR 105/30 VR 150/30 VR 150/30 W81 8/- Z66 15/- Z319 25/- Z750 23/- Z803U 15/- OA2 5/9 OB2 6/-	7 Y4 7/6 11E3 42/2 12AO6 10/- 12AD6 11/- 12AD6 11/- 12AE8 9/6 12AH8 30/- 12AT7 3/9 12AT7 3/9 12AT7 5/9 12BA6 5/8 12EBE6 5/8 12EK30T 8/- 12K30T 8/- 12CK30T 8/-	2162 4/3 20210 12/8 20381 5/- 20382 6/- 20400 5/- 20415 6/- 20415 6/- 20416 6/8 20417 6/- 2017 9/- AC127 7/6 AC129 6/8 AC129 6/8 ACY20 4/8	5BP1 80/- 5CP1 35/- 5CP1 35/- 5EP7 35/- 8BL 80/- 8BL 80/- C75A 180/- C7966 76/- C71687 50/- CV1588 35/- DG7/32 90/- DH3/91 80/- E4504/B/16
ECH81 5/3 7/- ECL80 6/6 ECL82 6/3 ECL83 9/6 ECL86 8/9 EF9 20/- EF80 5/- EF80 5/- EF80 5/- EF80 5/- EF80 5/- EF81 3/6 EF92 2/6 EF98 9/- EF183 6/-	14/- PL36 9/- PL81 7/6 PL94 6/6 PL500 13/8 PX4 14/- PX25 12/8 PY32 3/6 PY33 8/6 PY33 8/6 PY33 8/6 PY33 6/- PY80 7/- PY80 7/- PY80 7/- PY80 10/- QQV02/6 45/-	11L-11 8/9 17L-84 6/- 17L-84 6/- 174-11 0/3 174-15 5/- 174-15 5/- 174-15 18/- 174-15 18/-	7744 7/6 11E3 48/2- 12AC6 10/- 12AD6 11/- 12AD8 9/6 12AH8 30/- 12AT7 3/9 12AT7 3/9 12AT7 5/9 12AU7 6/- 12BAS 5/3 12BES 5/3 12E1 17/6 12K70T 8/- 12K70T 8/- 12K70T 8/- 12K70T 8/- 12CQTGT 4/6 20F4 19/- 20F4 6/3	2162 4/3 20210 12/6 20381 15/6 20382 6/7 20481 5/7 20411 6/7 20411 6/7 20411 6/7 20417 6/7 20417 6/7 20217 9/6 20217 9/6 20217 9/6 20217 9/7 2021 4/9 2020 4/8	5BP1 80/- 5CP1 35/- 5CP1 35/- 5BL 80/- 8BL 80/- 8BL 80/- 8BL 80/- C27A 180/- C27A 180/- C2986 35/- C21688 35/- D43/91 80/- E4504/15/16 ECR30 35/-
ECH81 5/3 ECH83 7/- ECL80 6/6 ECL82 6/3 ECL83 6/6 ECL86 8/9 EFF9 20/- EFF3 6/- EFF9 3/6 EFF9 4/6 EFF98 4/6 EFF98 4/6 EFF98 4/6 EFF98 4/6 EFF98 4/6 EFF98 4/6	14/- PL36 9/- PL81 7/6 PL84 6/6 PL500 13/6 PX4 14/- PX25 12/6 PY32 8/6 PY83 8/6 PY81 6/- PY80 7/- PY80 7/- PZ30 10/- QV02/10	11L-11 8/9 11L-94 6/- UY-94 6/- UY-95 5/- VR-150/30 VR-150/30 VR-150/30 VR-150/30 VR-150/30 23/- 27/59 23/- 28/3U 15/- 0A2 5/9 0B2 6/- 0Z4 4/6 18/30T 8/-	7744 7/6 11E3 42/- 12AD6 10/- 12AD6 11/- 12AD8 9/6 12AH8 30/- 12AH8 30/- 12AH7 3/9 12AU7 3/9 12AU7 3/9 12AU7 1/9 12A	2162 4/3 20210 12/6 20381 5/- 20382 6/- 20382 6/- 20401 5/- 20414 6/- 20415 6/- 20417 6/- 20417 6/- 20427 9/6 20555 12/6 AC107 9/6 ACY19 4/9 ACY20 4/6 ACY21 4/9 ACY21 4/9	5BP1 80/- 5CP1 35/- 5CP1 35/- 6BL 80/- 8BL 80/- 8BL 80/- C37A 180/- C27A 180/- CY980 75/- CY980 35/- CY1688 35/- D43/91 90/- E4504/B/16 ECR30 35/- ECR30 35/-
ECH81 5/3 ECH83 7/- ECL80 6/6 ECL82 6/3 ECL83 9/6 ECL83 9/6 ECL83 9/6 EF92 20/- EF93 6/- EF93 6/- EF93 6/- EF93 6/- EF93 6/- EF93 6/- EF94 6/- EF96 9/- EF98 6/- EF98 9/- EF98 10/-	PL36 9/- PL81 7/6 PL84 6/6 PL500 13/8 PX4 14/- PX25 12/8 PY32 8/6 PY33 8/6 PY33 8/6 PY38 0/- PY80 7/- PY801 7/- PY801 7/- PY230 10/- QQV02/6 QQV03/10 30/-	11Li-1 8/9 11Li-4 6/9 11Li-4 6/9 11Li-4 6/9 11Li-4 6/9 11Li-4 8/9 11Li-4	7744 7/6 11E3 42/ 12AO5 10/ 12AD5 11/- 12AD5 11/- 12AD5 11/- 12AD5 9/6 12AT1 30/- 12AT1 4/6 12AT1 3/6 12AT1 3/6 12AT1 3/6 12AT1 3/6 12BE5 5/3 12E1 17/6 12KGTT 8/6 12KGTT 4/6 20F4 6/3 22526GTT 7/- 25266GTT 8/6	2162 4/3 20210 12/2 20210 12/2 20381 6/- 20388 6/- 20382 6/- 20401 5/- 20414 6/- 20414 6/- 20417 6/- 20417 6/- 20120 12/6 AC107 9/- AC127 7/6 AC128 6/6 AC107 9/- AC128 6/6 AC101 9/- AC140 13/6 AC140 13/6 AC140 13/6 AC140 13/6 AC140 13/6 AC141 13/6	5BP1 80/- 5CP1 35/- 5EP7 35/- 8BL 80/- 8BL 80/- 8BL 80/- 8BL 80/- C27A 180/- C27A 180/- C2986 35/- C21688 35/- D07/32 90/- DH3/91 80/- E4504/11/16 ECR30 35/- ECR35 50/- MWG-2 60/-
ECH81 5/3 RCH83 7/- ECL80 6/6 ECL82 6/3 ECL83 9/6 ECL86 8/9 EFF9 20/- EFF9 7/- EFF9 5/- EFF9 3/6 EFF9 3/6 EFF9 3/6 EFF9 3/6 EFF9 3/6 EFF9 4/6 EFF9 4/6 EFF9 4/6 EFF9 4/6 EFF9 5/- EFF9 9/- EFF98 9/- EFF98 9/- EFF98 9/- EFF98 9/- EFF98 10/- EFF99 10/- EFF99 10/- EFF99 7/8	14/	11Li-1 8/9 UL84 6/- UY41 6/3 UY85 5/- VR105/30 VR105/30 VR150/30 VR150/30 VR150/30 VR150/30 VR1 6/- Z66 15/- Z769 23/- Z769 23/- Z803U 15/- OA2 5/9 OB2 6/- OZ4 4/6 18.347 8/- 2D31 5/- 2E21 2/- 2E21 5/- 2E21 5/-	7744 7/6 11E3 42/- 12AD6 10/- 12AD6 11/- 12AD6 11/- 12AD8 9/6 12AH8 30/- 12AT8 4/6 12AT7 4/9 12AU7 4/9 12AU7 4/9 12AU7 17/6 12BE6 5/3 12BE6 5/3 12BE7 17/6 12CATT 6/-	2162 4/3 20210 12/6 20381 5/- 20382 6/- 20382 6/- 20401 5/- 20414 6/- 20414 6/- 20417 6/- 20417 6/- 20555 12/6 AC107 9/- AC127 7/6 AC129 6/6 ACY19 4/9 ACY20 4/6 ACY21 4/6 AP114 7/- AP115 7/-	5BP1 80/- 5CP1 35/- 5CP1 35/- 6BL 80/- 8BL 80/- 8BL 80/- CB7A 180/- CZ7A 180/- CY980 75/- CY980 35/- CY1688 35/- DU77/32 DH3/01 90/- E4504/13/16 ECR30 35/- ECR30 35/- ECR30 35/- MWG-2 60/- OPD 80/-
ECH81 5/3 ECH83 7/- ECL80 6/6 ECL82 6/3 ECL83 9/6 ECL83 9/6 ECL83 9/6 EF92 20/- EF93 6/- EF93 6/- EF93 6/- EF98 8/- EF98 8/- EF98 8/- EF98 8/- EF98 10/- EF90 10/- EF904 21/- EF904 17/- EF	PL36 9/- PL81 7/6 PL81 7/6 PL84 6/6 PL500 13/6 PX4 14/- PX25 12/6 PY33 8/6 PY33 8/6 PY81 6/- PY82 5/6 PY83 0/- PY80 7/- PY801 7/- PY801 7/- PY301 10/- QQV03/10 QQV03/10 QQV03/20 105/-	11Li-1 8/9 11Li-4 8/9 11Li-4 6/1 11Li-4 (3) 11V45 5/- VR105/20 VR105/20 VR105/20 VR105/20 VR105/20 VR105/20 VR105/20 VR105/20 15/- 2319 25/- 2709 25/- 2709 25/- 2709 25/- 2803U 15/- 082 6/- 082 6/- 082 6/- 082 6/- 082 6/- 082 6/- 082 6/- 082 6/- 082 6/- 082 6/- 084 18/-	7744 7/6 11E3 42/ 12A05 10/ 12AD5 11/- 12AD5 11/- 12AD5 11/- 12AD5 11/- 12AD5 9/6 12AT1 30/- 12AT1 4/6 12AT1 3/6 12AT1 3/6 12AT7 4/6 12BAS 5/3 12E1 17/6 12KWIT 8/- 12KWIT 8/- 12CGTT 4/6 20F4 6/3 20E5 T7/- 20F4 6/3 30CL5 13/6	2162 4/3 20210 12/2 20210 12/2 20381 6/- 20388 6/- 20382 6/- 20382 6/- 20410 6/- 20414 6/- 20414 6/- 20417 6/- 20417 6/- 2012 6/-	5BP1 80/- 5CP1 35/- 5CP1 35/- 6BL 80/- 8BL 80/- 8BL 80/- CB7A 180/- CZ7A 180/- CY980 75/- CY980 35/- CY1688 35/- DU77/32 DH3/01 90/- E4504/13/16 ECR30 35/- ECR30 35/- ECR30 35/- MWG-2 60/- OPD 80/-
ECH81 5/3	14/	11Li1 8/9 UL84 6/1 UY41 0/3 UY48 5/1 VR105/30 VR105/30 VR150/30 VR150/30 W81 6/7 Z66 15/7 Z750 23/7 Z750 23/7 Z803U 15/7 OA2 5/9 OB2 6/7 OZ4 4/6 18.347 8/7 2D21 5/7 2D21 5/7 2D2	7744 7/6 11E3 42/ 12A05 10/ 12AD5 11/- 12AD5 11/- 12AD5 11/- 12AD5 11/- 12AD5 9/6 12AT1 30/- 12AT1 4/6 12AT1 3/6 12AT1 3/6 12AT7 4/6 12BAS 5/3 12E1 17/6 12KWIT 8/- 12KWIT 8/- 12CGTT 4/6 20F4 6/3 20E5 T7/- 20F4 6/3 30CL5 13/6	2162 4/3 20210 12/2 20210 12/2 20381 6/- 20388 6/- 20382 6/- 20382 6/- 20410 6/- 20414 6/- 20414 6/- 20417 6/- 20417 6/- 2012 6/-	\$BP1 80/- \$O(P1 35/- \$FP7 35/- \$BL 80/- \$CY880 76/- \$CY880 35/- \$DH3/91 \$DH
ECH81 57 ECH83 77 ECL80 67 ECL82 6/3 ECL83 8/9 EF19 20/- EF37 7/- EF39 6/- EF39 6/- EF39 6/- EF91 3/6 EF92 20/- EF91 3/6 EF91 3/6 EF92 2/6 EF98 9/- EF918 6/- EF918 1/- EF90 1/- EL13 9/6 EL144 9/6	14/	11Li1 8/9 UL84 6/1 UY41 0/3 UY48 5/1 VR105/30 VR105/30 VR150/30 VR150/30 W81 6/7 Z66 15/7 Z750 23/7 Z750 23/7 Z803U 15/7 OA2 5/9 OB2 6/7 OZ4 4/6 18.347 8/7 2D21 5/7 2D21 5/7 2D2	7744 7/8 11E3 42/- 12AD6 10/- 12AD6 11/- 12AD6 11/- 12AD8 11/- 12AD8 11/- 12AD8 11/- 12AD8 30/- 12AT7 3/9 12AU7 4/9	2162 4/3 20210 12/6 20381 6/- 20382 6/- 20382 6/- 20401 6/- 20414 6/- 20414 6/- 20417 6/- 20417 9/6 AC107	5BP1 80/- 5CP1 35/- 5CP1 35/- 5EP7 35/- 8BL 80/- 8BL 80/- 8BD 80/- ACR22 80/- C27A 180/- CV986 35/- CV1585 35/- D47/32 DH3/B1 80/- E4504/B/16 ECR30 35/- ECR30 35/- ECR30 35/- DECR35 50/- MWG-2 60/- O9D 80/- O9D 80/- O9D 80/-
ECH81 57 ECH83 77 ECL80 67 ECL82 6/3 ECL83 8/9 EF19 20/- EF37 7/- EF39 6/- EF39 6/- EF39 6/- EF91 3/6 EF92 20/- EF91 3/6 EF91 3/6 EF92 2/6 EF98 9/- EF918 6/- EF918 1/- EF90 1/- EL13 9/6 EL144 9/6	PL36 9/- PL31 7/6 PL31 7/6 PL31 7/6 PL500 13/8 PX4 14/- PX25 12/8 PY32 8/6 PY33 8/6 PY33 8/6 PY33 8/6 PY33 8/6 PY38 6/- PY80 7/-	11Li-1 8/9 UL94 6/1 UY41 0/3 UY48 5/1 VR105/30 VR150/30 VR150/30 W81 8/- Z519 25/- Z739 23/- Z66 16/- Z739 23/- Z67 4/- Z739 23/- Z739 24/- Z739 24/-	7744 7/6 11E3 42/ 12AO5 10/ 12AD5 11/ 12AD5 11/ 12AD5 11/ 12AD5 12AD5 11/ 12AD5 9/6 12AT18 4/6 12AT18 30/ 12AT7 4/9 12AU7 4/9 12AU7 4/9 12BU7 4/9 12BU7 17/6 12BU7 17	2162 4/3 20210 12/2 20210 12/2 20382 6/- 20382 6/- 20382 6/- 20410 6/- 20414 6/- 20414 6/- 20417 6/- 20417 6/- 20427 9/6 AC107 9/- AC127 7/6 AC128 6/6 AC107 9/- AC140 13/6 AC14	5BP1 80/- 5CP1 35/- 5FP7 35/- 8BL 80/- 8BL 80/- 8BL 80/- 8BL 80/- C27A 180/- C27A 180/- C2986 35/- C41687 50/- C41687 50/- C41688 35/- D43/91 D43/91 E4504/1/16 ECR30 35/- ECR35 50/- MWG-2 60/- O9D 80/- O9D 80/- O9D 80/- O9D 80/- O9D 80/-
ECH81 5/3 ECH83 7/- ECL80 6/6 ECL82 6/3 ECL83 6/6 ECL86 8/9 EFF3 6/- EFF3 6/- EFF3 6/- EFF3 6/- EFF9 20/- EFF3 6/- EFF9 20/- EFF9 20/- EFF9 3/6 EFF9 20/- EFF9 3/6 EFF9 13/6 EFF9 2/- EFF9 9/- EFF9 9/- EFF9 10/- EFF9 21/- EFF9 10/- EFF9 21/- EFF9 2	PL36 9/- PL81 7/6 PL81 7/6 PL81 7/6 PL84 6/6 PL500 13/6 PX4 14/- PX25 12/6 PY33 8/6 PY33 8/6 PY33 8/6 PY81 6/- PY80 7/- PZ30 10/- PZ30 10/- QV03/10 QV03/10 QV03/20 QV04/15 QQV04/40	11Li1 8/9 UL84 6/1 UY41 0/3 UY85 5/1 VR105/30 VR150/30 VR150/30 VR150/30 VR150/30 VR150/30 VR150/30 VR150/30 UR150	7744 7/8 11E3 42/- 12AD6 10/- 12AD6 11/- 12AD6 11/- 12AD8 11/- 12AD8 11/- 12AD8 11/- 12AD8 30/- 12AT8 4/6 12AT8 30/- 12AT8 4/6 12AT8 4/6 12BAS 5/8 12B1 17/6 12BAS 5/8 12B1 18/6 12B1 18/6 12B1 18/6 130E1 18/6 130E1 18/6 130E1 18/6	2162 4/3 20210 12/8 20381 5/- 20382 6/- 20382 6/- 20401 5/- 20414 6/- 20414 6/- 20414 6/- 20417 6/- 20417 9/6 AC127 7/- AC128 6/9 2052 12/8 AC127 7/- AC128 6/- 20541 6/- 20541 7/- AC128 6/- AC128 6/-	5BP1 80/- 5CP1 35/- 5CP1 35/- 5EP7 35/- 8BL 80/- 8BL 80/- 8BD 80/- ACR22 80/- C27A 180/- CV986 35/- CV1587 50/- CV1588 35/- DH3/D1 80/- E4504/11/16 ECR35 50/- MWG-2 60/- O9D 80/- O9D 80/- O9D 80/- O9L 80/- CVERT3 80/-
ECH81 57 ECH83 77 ECL80 67 ECL82 6/3 ECL83 8/9 EF12 77 EF50 57 EF50 57 EF50 57 EF50 46 EF51 36 EF51 37 EF50 47	PL36 9/- PL81 7/6 PL81 7/6 PL84 6/6 PL500 13/8 PX4 14/- PX25 12/8 PY32 8/6 PY33 8/6 PY34 8/6 PY35 8/6 PY36 9/6 PY37 9/6	11Li-1 8/9 UL94 6/1 UY41 0/3 UY48 5/1 VR105/30 VR150/30 VR150/30 W81 8/- Z519 25/- Z739 23/- Z739 23/- Z803U 15/- OA2 5/9 OA2	7744 7/6 11E3 42/ 12AO5 10/ 12AD5 11/ 12AD5 11/ 12AD5 11/ 12AD5 12AD5 12AD5 12AT5 30/ 12AT5 30/ 12AT5 4/6 12AT7 3/9 12AU7 4/9 12AU7 4/9 12BU7 4/9 12BU7 17/6 12BU7 17/6 12KUT 8/6 20F4 6/3 20E5 15/6 30C15 15/6 30C15 15/6 30C17 15/6 30C15 15/6 30C17 15/6 30C15 15/6 30C17 15/6	2162 4/3 20210 12/2 20382 6/2 20382 6/2 20382 6/2 20402 6/2 20415 6/2 20417 6/2 20417 6/2 20417 6/2 20427 9/6 AC107 9/2 AC127 7/6 AC128 6/6 AC107 9/2 ACY19 4/9 ACY20 4/9 ACY20 4/9 ACY21 4/9	5BP1 80/- 5CP1 35/- 5FP7 35/- 8BL 80/- 8BL 80/- 8BL 80/- 8BL 80/- CZTA 180/- CZTA 180/- CZY586 35/- CZY586 35/- CZY587 50/- CZY587 50/- CZY588 35/- DG7/32 90/- DH3/91 80/- ECR35 50/- MWG-2 60/- O9D 80/- O9L 80/- O9L 80/- CZTS8
ECH81 5/3 ECH83 7/- ECL80 6/6 ECL82 6/3 ECL83 9/6 ECL86 8/9 EFF3 6/- EFF3 6/- EFF3 6/- EFF3 6/- EFF9 20/- EFF3 6/- EFF9 20/- EFF9 20/- EFF9 3/6 EFF9 20/- EFF9 3/6 EFF9 13/6 EFF9 2/- EFF9 9/- EFF9 9/- EFF9 10/- EFF96 21/- EFF96 10/- EFF96 21/- EFF96 10/- EFF96 21/- EFF96 21/- EFF96 21/- EFF96 10/- EHB9 7/9 EL33 12/6 EL42 8/6 EL42 8/6 EL44 4/3	PL36 9/- PL81 7/6 PL81 7/6 PL81 7/6 PL84 6/6 PL500 13/6 PX4 14/- PX25 12/6 PY33 8/6 PY33 8/6 PY33 8/6 PY33 8/6 PY81 6/- PY80 7/- PZ30 10/- PZ30 10/- QV02/10 QV03/10 QV03/20 QV04/15 QQV04/10 QV04/10 QV04/10	11	7744 7/8 11E3 42/- 12AD6 10/- 12AD6 11/- 12AD6 11/- 12AD8 11/- 12AD8 11/- 12AD8 11/- 12AD8 9/8 12AT7 3/9 12AU7 4/9 12AU7 4/9 12AU8 5/8 12B14 7/8 12B16 5/3 12B17 8/- 12K3UT 8/- 13C11 16/3 30C15 15/6 30C15 15/6 30C15 15/6	2162 4/3 20210 12/8 20381 5/- 20382 6/- 20382 6/- 20382 6/- 20401 5/- 20414 6/- 20414 6/- 20414 6/- 20417 6/- 20417 9/6 AC127 7/6 AC128 6/6 AC107 9/- AC120 4/9 ACY10 4/9 ACY20 4/9 ACY10 4/9 ACY10 4/9 ACY10 4/9 ACY10 4/9 ACY11 7/- AF116 7/-	5BP1 80/- 5CP1 35/- 5CP1 35/- 5EP7 35/- 8BL 80/- 8BL 80/- 8BD 80/- ACR22 80/- C27A 180/- CV986 35/- CV1587 50/- CV1588 35/- DH3/D1 80/- E4504/11/16 ECR35 50/- MWG-2 60/- O9D 80/- O9D 80/- O9D 80/- O9L 80/- CVERT3 80/-
ECH81 57 ECH83 77 ECL80 6/3 ECL82 6/3 ECL82 6/3 ECL88 8/9 EF9 20/- EF97 7/- EF90 5/- EF91 3/6 EF91 3/6 EF92 2/6 EF91 3/6	PL36 9/- PL81 7/8 PL81 7/8 PL81 7/8 PL84 6/6 PL500 13/8 PX4 14/- PX25 12/8 PY32 8/6 PY33 8/6 PY34 8/6 PY36 PY36 PY36 PY36 PY36 PY36 PY36 PY36	11Li-1 8/9 UL94 6/1 UY41 0/3 UY48 5/1 VR105/30 VR150/30 VR150/30 W81 8/- Z519 25/- Z739 23/- Z739 23/- Z803U 15/- OA2 5/9 OA2	7744 7/8 11E3 42/- 12AD6 10/- 12AD6 11/- 12AD6 11/- 12AD8 11/- 12AD8 11/- 12AD8 11/- 12AD8 9/8 12AT7 3/9 12AU7 4/9 12AU7 4/9 12AU8 5/8 12B14 7/8 12B16 5/3 12B17 8/- 12K3UT 8/- 13C11 16/3 30C15 15/6 30C15 15/6 30C15 15/6	2162 4/3 20210 12/8 20381 5/- 20382 6/- 20382 6/- 20382 6/- 20401 5/- 20414 6/- 20414 6/- 20414 6/- 20417 6/- 20417 9/6 AC127 7/6 AC128 6/6 AC107 9/- AC120 4/9 ACY10 4/9 ACY20 4/9 ACY10 4/9 ACY10 4/9 ACY10 4/9 ACY10 4/9 ACY11 7/- AF116 7/-	5BP1 80/- 5CP1 35/- 5CP1 35/- 5BL 80/- 8BL 80/- 8BL 80/- 8BL 80/- CR 28 80/- CR 28 80/- CR 38/- CR 38/- CR 38/- CR 38/- DH 3/D1 E4504/H/16 ECR 30 36/- ECR 30 36/- ECR 30 36/- DW 30/- DW 30/- DW 30/- DW 30/- DW CR 138 50/- VCR 138
ECH81 57 ECH83 77 ECL80 6/3 ECL82 6/3 ECL82 6/3 ECL88 8/9 EF9 20/- EF97 7/- EF90 5/- EF91 3/6 EF91 3/6 EF92 2/6 EF91 3/6	PL36 9/- PL81 7/8 PL81 7/8 PL81 7/8 PL84 6/6 PL500 13/8 PX4 14/- PX25 12/8 PY32 8/6 PY33 8/6 PY33 8/6 PY33 8/6 PY33 8/6 PY33 8/6 PY33 8/6 PY38 6/- PY80 7/- PY80 9/- QV04/15 105/- QV04/15 90/- QV04/10 70/-	11Li-1 8/9 UL94 6/1 UY41 0/3 UY48 5/1 VR105/30 VR150/30 VR150/30 W81 8/2 Z66 15/1 Z759 23/1 Z709 23/1 Z70 23/1 Z803U 15/1 OB2 6/1 OB2 6/1 OB2 6/1 OB3 4/1 SB28 40/1 SB28	7744 7/6 11E3 42/ 12AO5 10/ 12AD5 11/ 12AD5 11/ 12AD5 12AD5 12AD5 12AT5 3/6 12AT5 3/6 12AT5 3/6 12AT7 3/9 12AU7 4/9 12AU7 4/9 12AU7 4/9 12BU7 17/6 12KWIT 8/- 12KWIT 8/- 20F4 6/3 30C15 13/6 30C17 15/6	2162 4/3 20210 12/6 20381 6/- 20382 6/- 20382 6/- 20382 6/- 20401 5/- 20414 6/- 20414 6/- 20414 6/- 20417 6/- 20417 9/- AC127 7/- AC127 7/- AC127 7/- AC110 7/- AF110 7/- AF110 7/- AF110 7/- AF110 7/- AF110 7/- AF111 7/- BETS77 6/- NK T211 5/- NK T211 4/- NK T212 4/9 NK T211 4/- NK T211 7/-	5BP1 80/- 5CP1 35/- 5FP7 35/- 8BL 80/- 8BL 80/- 8BL 80/- 8BL 80/- CZ7A 180/- CZ7A 180/- CZ986 75/- CY1687 50/- CY1688 35/- DG7/32 90/- DH3/91 E4504/1/16 ECR30 35/- ECR35 50/- MWG-2 60/- O9D 80/- O9D 80
ECH81 57 ECH83 77 ECL80 6/3 ECL82 6/3 ECL82 6/3 ECL88 8/9 EF9 20/- EF97 7/- EF90 5/- EF91 3/6 EF91 3/6 EF92 2/6 EF91 3/6	PL36 9/- PL81 7/8 PL94 6/6 PL500 13/8 PL500 13/8 PX4 14/- PX25 12/8 PX3 8/6 PY83 8/6 PY83 0/- PY80 7/- PY801 7/- PY802 7/- PY802 7/- PY802 7/- PY803 7/- PY803 7/- PY804 7/- PY804 7/- PY805 7/- PY806 7/- PY807 7/- PY8	11	7744 7/8 11E3 42/- 12AD6 10/- 12AD6 11/- 12AD6 11/- 12AD8 11/- 12AD8 11/- 12AD8 9/8 12AT7 3/9 12AU7 4/9 12AU7 4/9 12AU8 5/8 12B1 17/8 12B16 5/3 12B1 17/8 12CGTT 4/6 20C4 19/- 2	2162 4/3 20210 12/8 20388 6/- 20389 6/- 20389 6/- 20401 5/- 20414 6/- 20414 6/- 20414 6/- 20417 6/- 20417 8/- 20417 9/- AC127 7/6 AC127 7/6 AC127 4/9 ACY20 4/9 ACY20 4/9 ACY21 4/9	5BP1 80/- 5CP1 35/- 5CP1 35/- 5BL 80/- 8BL 80/- 8BL 80/- 8BL 80/- 8BL 80/- CR 188 35/- CV986 35/- CV1587 50/- CV1588 35/- DH3/91 E4504/H/16 ECR30 35/- ECR35 50/- ECR35 50/- ECR35 50/- ECR35 50/- ECR35 50/- CV1587 35/- CV1588 30/- CV1587 35/- CV1587 35/- CV1587 35/- CV1588 30/-
ECH81 5/7 ECL80 6/3 ECL82 6/3 ECL82 6/3 ECL88 8/9 EF9 20/- EF37 6/- EF80 5/- EF80 5/- EF81 3/6 EF92 2.6 EF91 3/6 EF91 3/6 EF92 2.6 EF91 3/6 EF91 3/	PL36 9/- PL81 7/8 PL81 7/8 PL81 7/8 PL84 6/6 PL500 13/8 PX4 14/- PX25 12/8 PY32 8/6 PY33 8/6 PY34 8/6 PY35 8/6 PY36 PY36 PY36 PY36 PY36 PY36 PY36 PY36	11Li1 8/9 UL94 6/1 UY41 0/3 UY48 5/1 VY41 0/3 UY48 5/1 VY41 0/3 UY48 5/1 5/1 266 15/1 27/6 23/1 27/6 23/1 27/6 23/1 28/8 24/1 0A2 5/9	7744 7/8 11E3 42/- 112ADd 10/- 12ADd 11/- 12ADd 11/- 12ADd 11/- 12ADd 11/- 12ADd 9/8 12ATG 9/8 12ATG 9/8 12ATG 4/8 12BES 5/3 12BES 5/3 12ES 5/3 12ES 5/3 12ES 5/3 12ES 17/8 12ES 18/1 12ES	2162 4/3 20210 12/8 20388 6/- 20389 6/- 20389 6/- 20401 5/- 20414 6/- 20414 6/- 20414 6/- 20417 6/- 20417 8/- 20417 9/- AC127 7/6 AC127 7/6 AC127 4/9 ACY20 4/9 ACY20 4/9 ACY21 4/9	5BP1 80/- 5CP1 35/- 5CP1 35/- 6BL 80/- 8BL 80/- 8BL 80/- 8BL 80/- 8BL 80/- CB7 A 180/- CZ7A 180/- CY960 35/- CY960 35/- CY1688 35/- D47/39 90/- E4504/18/16 ECR30 35/- ECR30 35/- ECR35 50/- MWG-2 60/- O90 80/- O91 80/- O91 80/- VCR138 A VCR138A VCR138A
ECH81 5/3	PL36 9/- PL81 7/6 PL94 6/6 PL500 13/6 PL500 13/6 PX4 14/- PX25 12/6 PX3 8/6 PY83 8/6 PY83 0/- PY80 7/- PY801 7/- PY802 7/- PY802 7/- PY802 7/- PY802 7/- PY802 7/- PY803 7/- PY802 7/- PY803 7/- PY803 7/- PY804 7/- PY804 7/- PY805 7/- PY805 7/- PY806 7/- PY806 7/- PY806 7/- PY806 7/- PY806 7/- PY806 7/- PY807 7/- PY808 7/- PY8	11Li1 8/9 11Li4 8/9 11Li4 (7) 11Li4 (7) 11Li4 (7) 11V45	7744 7/6 11E3 42/- 12AD6 10/- 12AD6 11/- 12AD6 11/- 12AD8 11/- 12AD8 11/- 12AD8 9/6 12AT8 30/- 12AT8 4/6 12AT8 30/- 12AT8 4/6 12AT7 3/9 12AX7 5/9 121AAS 5/6 12BES 5/3 12BE 17/6 12EXGTT 8/- 12GTT 16/3 30CID 13/6 30CID 13/6 30CID 15/3	2162 4/3 20210 12/8 20381 5/- 20382 6/- 20382 6/- 203401 5/- 20441 6/- 20441 6/- 20441 6/- 20441 6/- 20447 9/6 AC127 7/6 AC128 6/6 AC107 9/- AC128 6/6 AC107 9/- AC120 4/9 ACY20 4/9 ACY20 4/9 ACY20 4/9 ACY20 4/9 ACY20 4/9 ACY20 4/9 ACY21 4/9 ACY22	5BP1 80/- 5CP1 35/- 5CP1 35/- 5BL 80/- 8BL 80/- 8BL 80/- 8BL 80/- 8BL 80/- CR 188 35/- CV986 35/- CV1587 50/- CV1588 35/- DH3/91 E4504/H/16 ECR35 50/- ECR35 50/- ECR35 50/- ECR35 50/- CV1587 35/- CV1588 35/- CV1587 35/-
ECH81 5/7 ECL80 6/6 ECL82 6/6 ECL82 6/6 ECL88 8/9 EF9 20/- EF33 6/- EF9 20/- EF9 20/- EF9 20/- EF9 20/- EF9 20/- EF9 3/6 EF9 3/6 EF9 4/6 EF9 3/6 EF9 13/6 EF9 10/- EF	PL36 9/- PL31 7/8 PL31 7/8 PL31 7/8 PL31 7/8 PL32 7/8 PL32 7/8 PL32 7/8 PX 13/8 PY32 3/8 PY33 8/8 PY34 PY38 PY38 PY38 PY38 PY38 PY38 PY38 PY38	11Li-1 8/9 UL94 6/1 UY41 0/3 UY48 5/1 VR100/30 VR150/30 VR150/30 W81 6/2 Z66 15/2 Z759 23/2 Z769 23/2 Z70 23/2 Z803U 15/2 OZ2 5/9 OZ2	7744 7/8 11F3 42/- 112ADd 10/- 12ADd 11/- 12ADd 11/- 12ADd 11/- 12ADd 11/- 12ADd 9/8 12ATG 9/8 12ATG 9/8 12ATG 4/8 12ATG 4/8 12BES 5/8 1	2162 4/3 20210 12 20388 5 6- 20388 6 6- 20389 6 6- 20490 6 6- 20490 6 6- 20414 6- 20414 6- 20417 6- 20417 6- 20417 6- 20417 6- 20417 6- 20417 6- 40217 7- 40217 7- 4021 4- 4021 4- 402	5BP1 80/- 5CP1 35/- 5CP1 35/- 6BL 80/- 8BL 80/- 8BL 80/- 8BL 80/- 8BL 80/- CB7 A 180/- CZ7A 180/- CY960 35/- CY960 35/- CY1688 35/- D47/39 90/- E4504/18/16 ECR30 35/- ECR30 35/- ECR35 50/- MWG-2 60/- O90 80/- O91 80/- O91 80/- VCR138 A VCR138A VCR138A
ECH81 5/3	PL36 9/- PL31 7/8 PL31 7/8 PL31 7/8 PL31 7/8 PL32 7/8 PL32 7/8 PL32 7/8 PX 13/8 PY32 3/8 PY33 8/8 PY34 PY38 PY38 PY38 PY38 PY38 PY38 PY38 PY38	11Li-1 8/9 UL94 6/1 UY41 0/3 UY48 5/1 VR100/30 VR150/30 VR150/30 W81 6/2 Z66 15/2 Z759 23/2 Z769 23/2 Z70 23/2 Z803U 15/2 OZ2 5/9 OZ2	7744 7/8 11E3 42/- 112ADd 10/- 12ADd 11/- 12ADd 11/- 12ADd 11/- 12ADd 11/- 12ADd 9/8 12ATG 9/8 12ATG 9/8 12ATG 4/8 12BES 5/3 12BES 5/3 12BES 5/3 12EST 17/8 12ET 17/8 12ET 17/8 12ET 17/8 12ET 18/- 12GTT 4/6 20F4 19/- 25Z61T 8/6 30C17 15.6 30C15 13/6 30C15 15/6 30C1	2162 4/3 20210 12 20388 5 6- 20388 6 6- 20389 6 6- 20490 6 6- 20490 6 6- 20414 6- 20414 6- 20417 6- 20417 6- 20417 6- 20417 6- 20417 6- 20417 6- 40217 7- 40217 7- 4021 4- 4021 4- 402	5BP1 80/- 5CP1 35/- 5CP1 35/- 6BL 80/- 8BL 80/- 8BL 80/- 8BL 80/- CB7A 180/- CY980 76/- CY980 35/- CY980 35/- CY1688 35/- DH3/P1 90/- E4504/18/16 ECR30 35/- ECR30 35/- ECR30 35/- CY080 80/- 090 80/- 090 80/- 091 80/- VCR138A VCR138A VCR138A VCR138A
ECH81 5/3 ECH83 7/- ECL80 6/6 ECL82 6/3 ECL83 9/6 ECL83 9/6 ECL83 9/6 ECL83 9/6 EF99 20/- EF97 7/- EF98 6/- EF91 3/6 EF98 9/- EF91 3/6 EF98 9/- EF91 4 6/- EF98 4 6/- EF98 12/6 EF98 12/6 EL81 8/6 EL81 8/6 EL81 8/6 EL81 7/6 EL821 6/- EL821 6/- EL821 6/- EL821 6/- EL821 6/-	PL36 9/- PL31 7/6 PL31 7/6 PL51 7/6 PL50 13/8 PL50 13/8 PX4 14/- PX25 12/6 PX3 8/6 PY33 8/6 PY33 8/6 PY33 8/6 PY33 8/6 PY33 10/- QY02/6 QY03/10 QQV03/10 QQV03/10 QQV03/20 QQV04/15 QQV03/20 QQV04/15 QQV03/20 QQV04/15 QQV03/20 QQV04/15 QQV03/20 QQV04/15 QQV05/20 QQV	11Li1 8/9 11Li4 8/9 11Li4 (7) 11Li4 (7) 11Li4 (7) 11V4 (7	7744 7/6 11E3 42/- 12AD5 10/- 12AD5 11/- 12AD7 4/6 12AT7 3/9 12AD7 5/9 121AB 5/6 12BE 5/3 12BE 17/6 12BE 5/3 12BE 7/6 13BE 7	2162 4/3 20210 12/8 20381 6/- 20382 6/- 20382 6/- 20340 5/- 20440 6/- 20414 6/- 20414 6/- 20414 6/- 20417 9/- 20418 6/- 20417 9/- ACY19 4/9 ACY20 4/9 ACY20 4/9 ACY21 4/9 AD140 13/6 ACY21 4/9 ACY21 4/9 AD140 13/6 ACY21 4/9 ACY21 4/9 AD140 13/6 ACY21 4/9 ACY22 4/9 ACY21 4	5BP1 80/- 5CP1 35/- 5CP1 35/- 5BL 80/- 8BL 80/- 8BL 80/- 8BL 80/- 8BL 80/- CT 188 35/- CY986 35/- CY1587 50/- CY1588 35/- DH3/D1 E4504/H/16 ECR30 35/- ECR35 50/- WG-138 80/- VCR138 40/- VCR138 A VCR138 A VCR138 A VCR138 A
ECH81 5/7 ECL80 6/6 ECL82 6/6 ECL82 6/6 ECL88 8/9 EF9 20/- EF37 7/- EF39 6/- EF91 3/6 EF91 3/6 EF92 2/6 EF91 3/6 EF91 3/6 EF92 2/6 EF91 3/6 EF91 3/	PL36 9/- PL81 7/6 PL81 7/6 PL81 7/6 PL94 6/6 PL500 13/6 PX4 14/- PX25 12/6 PY32 8/6 PY33 8/6 PY34 8/6 PY35 9/6 PY35 9/6 PY35 9/6 PY35 9/6 PY35 9/6 PY36 9/6 PY36 9/6 PY36 9/6 PY37 9/6	11Li1 8/9 UL94 6/1 UY41 6/3 UY48 5/1 VY48 6/3 UY48 5/5 VR150/30 WR1 6/- Z66 15/- Z759 23/- Z759 23/- Z769	7744 7/8 11E3 42/- 112AD9 10/- 12AD9 11/- 12AD8 11/- 12AD8 11/- 12AD8 19/8 12AT7 4/9 12AT7 5/9 13AT7 5/9 1	2162 4/3 20210 12/6 20381 5/- 203881 6/- 203892 6/- 203901 6/- 204901 6/- 20414 6/- 20414 6/- 20414 6/- 20417 6/- 20	5BP1 80/- 5CP1 35/- 5CP1 35/- 6BL 80/- 8BL 80/- 8BL 80/- 8BL 80/- 8BL 80/- CB7A 180/- CV980 76/- CV980 35/- CV1688 35/- DH3/91 90/- E4504/18/16 ECR30 35/- ECR30 35/- ECR35 50/- MWG-2 60/- O9D 80/- O9D 80/- O9L 80/- VCR138A VCR18A VCR18A VCR516 80/- VCR516 80/- VCR517A 46/-
ECH81 5/7 ECL80 6/6 ECL82 6/3 ECL83 9/6 ECL82 6/3 ECL83 9/6 ECL83 9/6 ECL83 9/6 EF92 20/ EF93 6/- EF93 6/- EF93 6/- EF93 12/6 EF98 20/- EF91 3/6 EF98 8/- EF98 12/- EF98 12/- EF98 12/- EF88 21/- EF88 21/- EL82 8/6 EL81 6/- EL82 8/6 EL82 6/- EL821 6/- EL821 6/- EL823 16/- EL823 16/- EL823 16/- EL823 16/- EL823 16/-	PL36 9/- PL81 7/6 PL81 7/6 PL94 6/6 PL500 13/8 PX4 14/- PX25 12/6 PY32 8/6 PY33 8/6 PY33 8/6 PY33 8/6 PY33 10/- QY02/6 QY03/10 QQV03/10 QQV03/20 QQV04/15 QQV03/20 QQV04/15 QQV03/20 QQV04/15 QQV03/20 QQV04/15 QQV03/20 QQV04/15 QQV03/20 QQV04/15 QQV05/20 QQV04/15 QQV05/20 QQS0/20 QS95/20 QS95/2	11Li1 8/9 11Li4 8/9 11Li4 (7) 11Li4 (7) 11Li4 (7) 11V45	7744 7/8 11E3 42/- 12AD5 10/- 12AD5 11/- 12AD7 4/9 12AU7 4/9 12AU7 4/9 12BE5 5/3 12BE1 17/5 13BE5 5/3 12BE1 18/5 13BE5 5/3 13BE5 5/5 13BE5 5/	2162 4/3 20210 12/8 20381 6/- 20382 6/- 20382 6/- 20401 5/- 20412 6/- 20414 6/- 20414 6/- 20414 6/- 20417 9/- 20418 6/- 20417 9/- ACY19 4/9 ACY20 4/9 ACY21	\$BP1 80/- 5CP1 35/- 5CP1 35/- 5BL 80/- 8BL 80/- 8BL 80/- 8BL 80/- 8BL 80/- CTA 180/- CY986 35/- CY1687 50/- CY1688 35/- DH3/91 E4504/H/16 ECR30 35/- ECR35 50/- ECR35 50/- WCR138 40/- VCR138 4 VCR138 4 VCR138 4 VCR158 46/- VCR517B
ECH81 5/7 ECL80 6/6 ECL82 6/6 ECL82 6/6 ECL88 8/9 EF97 20/- EF93 6/- EF99 20/- EF91 3/6 EF91 3/6 EF92 2/6 EF91 3/6 EF91 3/6 EF92 2/6 EF91 3/6 EF91	PL36 9/- PL31 7/6 PL31 7/6 PL31 7/6 PL50 13/8 PX4 14/- PX25 12/6 PY32 8/6 PY33 8/6 PY30 10/- PX50	11Li	7744 7/8 11E3 42/- 12AD6 10/- 12AD6 11/- 12AD8 11/- 12AD8 11/- 12AD8 11/- 12AD8 9/8 12AT7 3/9 12AT7 4/9 12AT7 4/9 12AT7 4/9 12AT7 4/9 12AT7 4/9 12AT7 4/9 12AT7 5/9 12AT7 4/9 12AT7 5/9 13/- 13/- 13/- 13/- 13/- 13/- 13/- 13/-	2162 4/3 20210 12/6 20381 5/- 20382 6/- 20389 6/- 203401 5/- 20414 6/- 20414 6/- 20414 6/- 20414 6/- 20417	5BP1 80/- 5CP1 35/- 5CP1 35/- 6EP7 35/- 6BL 80/- 6BL 80/- 6BD 80/- ACR22 80/- C27A 180/- CV986 35/- CV1688 35/- DH3/91 90/- E4504/18/16 ECR30 35/- ECR30 35/- ECR35 50/- MWG-2 60/- OPD 80/- OPD 80/- OPD 80/- OPD 80/- CVISTS 50/- VCR138A VCR18A VCR18A VCR517A VCR517B
ECH81 5/7 ECL80 6/6 ECL82 6/6 ECL82 6/6 ECL83 8/9 EF9 20/- EF98 6/- EF98 5/- EF98 6/- EF98 8/9 EF98 8/9 EF98 8/9 EF98 12/6 EF98 8/- EF98 12/6 EF98 12/6 EF88 12/6 EL81 8/6 EL81 7/9 EL82 16/-	PL36 9/- PL31 7/6 PL31 7/6 PL31 7/6 PL51 7/6 PL50 13/8 P150 13/8 P14 14/- PX25 12/6 PY32 8/6 PY33 PY34 PY34 PY34 PY34 PY34 PY34 PY34	11Li1 8/9 11Li4 8/9 11Li4 (7) 11Li4 (7) 11Li4 (7) 11V45	7744 7/8 11E3 42/- 12AD5 10/- 12AD5 11/- 12AD7 4/9 12AU7 4/9 12AU7 4/9 12BE5 5/3 12BE1 17/5 13BE5 5/3 12BE1 18/5 13BE5 5/3 13BE5 5/5 13BE5 5/	2162 4/3 20210 12/6 20381 5/- 20382 6/- 20389 6/- 203401 5/- 20414 6/- 20414 6/- 20414 6/- 20414 6/- 20417	5BP1 80/- 5CP1 35/- 5CP1 35/- 6EP7 35/- 6BL 80/- 6BL 80/- 6BD 80/- ACR22 80/- C27A 180/- CV986 35/- CV1688 35/- DH3/91 90/- E4504/18/16 ECR30 35/- ECR30 35/- ECR35 50/- MWG-2 60/- OPD 80/- OPD 80/- OPD 80/- OPD 80/- CVISTS 50/- VCR138A VCR18A VCR18A VCR517A VCR517B
ECH81 5/7 ECL80 6/6 ECL82 6/3 ECL83 6/6 ECL82 6/6 ECL83 8/9 EF92 20/- EF93 6/- EF93 6/- EF93 6/- EF93 6/- EF94 6/- EF94 21/- EF964 21/- EF964 12/- EF964 12/- EF964 21/- EF964 11/- EF964 11/- EF964 21/- EF964 11/- EF964 1	PL36 9/- PL31 7/6 PL31 7/6 PL31 7/6 PL50 13/8 PX4 14/- PX25 12/6 PY32 8/6 PY33 8/6 PY30 10/- PX50	11Li	7744 7/8 11E3 42/- 12AD6 10/- 12AD6 11/- 12AD8 11/- 12AD8 11/- 12AD8 11/- 12AD8 9/8 12AT7 3/9 12AT7 4/9 12AT7 4/9 12AT7 4/9 12AT7 4/9 12AT7 4/9 12AT7 4/9 12AT7 5/9 12AT7 4/9 12AT7 5/9 13/- 13/- 13/- 13/- 13/- 13/- 13/- 13/-	2162 4/3 20210 12/6 20381 5/- 20382 6/- 20389 6/- 203401 5/- 20414 6/- 20414 6/- 20414 6/- 20414 6/- 20417	\$BP1 80/- 5CP1 35/- 5CP1 35/- 5BL 80/- 8BL 80/- 8BL 80/- 8BL 80/- 8BL 80/- CTA 180/- CY986 35/- CY1687 50/- CY1688 35/- DH3/91 E4504/H/16 ECR30 35/- ECR35 50/- ECR35 50/- WCR138 40/- VCR138 4 VCR138 4 VCR138 4 VCR158 46/- VCR517B

All valves brand new and boxed
Special 24 Hour Express Mail
Order Service
Postage 6d. per Valve

Mon.—Sat. 9 a.m.—5.45 p.m. Closed Sat. 1.30—2.30 p.m. Open Daily to Callers Tel. 01-769 0199/1649 SEND S.A.E. FOR LIST of 2,000 TYPES

Another member is needed for the editorial team of

WIRELESS WORLD

Readers (25/35) with a flair for writing and an interest in the presentation of technical information are invited to send details of education and experience to the:

Editor-in-Chief, Wireless World, Dorset House, Stamford Street, London, S.E.1. DUE TO THE RISING COST OF COPPER WE ARE COMPELLED TO INCREASE OUR PRICES OF THE ABOVE LISTED TRANSFORMERS BY 10%, PLEASE ADD THIS AMOUNT WHEN ORDERING. MULTI-TAPPED TRANSFORMERS MOST TYPES, FULLY SHROUDED AND TERMINAL BLOCK CONNEC-TIONS. ALL PRIMARIES 220-240 VOLTS E CARR. *Denotes Unshrouded Types SEC. TAPS AMPS. PRICE 25-33-40-50... 15 67 19 25-33-40-50... 10 65 19 25-33-40-50. 25-33-40-50. 66666006 ICID 6/-7/6 7/6 25-33-40-50 4-16-24-32. 4-16-24-32. 4-16-24-32. 2A 2B 6/-5/-15/-9/6 7/6 6/-4/6 10/-8/6 7/6 6/-7/6 7/6 6/-5/-4-16-24-32. 25-30-35 3B° 3C 3D 25-30-35 25-30-35 25-30-35 25-30-35 69 15 65 19 63 19 63 15 67 5 63 5 63 5 63 17 12-20-24 4B 4C 4D 20 12-20-24 12-20-24 3-12-18 10 30 3-12-18 5D 6A 6B 3-12-18 660 4/6 48-56-60 48-56-60 £1 19 £7 15 9/6 7/6 6/6 6-12 ... 50 £4 10 £2 19 £2 2 20 06666 6-12 6-12 12-24 15-30 70 5 14 19 4/6 9-15 15 Note: By using the Intermediate Taps many other voltages can be obtained. Example: Range One: 7-8-10-15-17-25-33-40-50 v. Range Two: 4-8-12-16-20-24-32 v. Range Five: 3-6-9-12-15-18 v.

Samson's Electronics Ltd. 9 & 10 CHAPEL STREET, LONDON, N.W.1 01-723 7851 01-262 5125

- BRAND NEW SURPLUS L.T. TRANS-FORMERS. ALL BY FAMOUS MAKERS LATEST ARRIVALS 3 1. PRI 240 v. Sec. 6:5 v. 46 amps. conservatively rated. Table top connections. Open type construction. 75/-. Carr. 7/6. 2. PRI 240 v. Sec. 24 v. 12.5 amps. As above 75/-. Carr. 7/6.

- PRI 240 v. Sec. 24 v. 12.5 amps. As above 75/-. Carr. 7/6.
 PRI 200-250 v. Sec. tapped 13-13½ 14 CT. 13-13½-14 v. 2 amps. and 8 v. ½ amp. 27/6, open type table top connections. 27/6. P.P. 5/-.
 PRI 200-240 v. Sec. 6.2 v. 12.5 amps. Open type terminal block connections. 25/-. P.P. 6/6.
 PRI 200-240 v. Sec. (1) tapped 38-40 v. 10 amps. Sec. (2) 6.2, 6.8, 7.3, 7.9, 8.5, 9, 9.5, 10, 10.6 v. 18 amps., open type T.B. connections. £7/10/-. Carr. 10/-. Carr. 10/-
- Carr. 10/-, 6. PRI 240 v. Sec. tapped 53.6 55.2 v. 10 amps. "C" core T.B. connections. 75/-, Carr. 7/6. 7. PRI 220-240 v. Sec. tapped 75, 80 v., 2.4 amps. and 6 v. 1A. "C" core table top connections. 75/-, Carr. 7/6.
- 75/-, Carr. 7/6.

 8. PRI 230-240 v. Sec. (1) 4.5 v. 30A. Sec. 8 v. IA. Sec. (3) 4.5 v. IA table top connections. Fully shrouded. 75/-. Carr. 7/6.

 9. PRI 240 v. Sec. (1) 45 v. 25 mA. Sec. (2) I v. ½ A. "C" core. 15/-. P. 3/6.

 10. PRI 240 v. Sec. (1) 22.3 v. 0.9A. Sec. (2) 21 v. 60mA "C" core. 15/-. P. P. 3/6.

BLOCK CAPACITORS						
	uaranteed. Se		ist, over	2.000 in	stock	
at a fraction	of maker's pri	ice.				
	LATES	T ARRI	VALS			
Maker	- Mfd.	D.C.V.	Temp.	Price	Carr.	
		wkg.				
T.C.C	10	750	60°C	10/6	2/6	
T.C.C		350	60°C	6/6	2/-	
T.C.C		1,500	60°C	17/6	3/-	
T.C.C		1.000	60°C	10/6	2/6	
T.C.C		750	60°C	8/6	2/-	
T.C.C.		600	60°C	7/6	2/-	
		400	71°C	6/6	2/-	
T.C.C.		2.000	60°C			
T.C.C		600	60°C	12/6	2/-	
Dubllier				7/6	2/-	
Dubllier		800	71°C	5/6	2/-	
Dubilier		3,000	100°C	17/6	2/-	
Dubilier	0.5	5.000	60°C	17/6	2/-	
Dubilier	0.1+0.1	6.000	71°0	8/6	2/-	
					_	

SPECIAL OFFER OF BRAND NEW H.T. TRANSFORMERS

Fraction of maker's price: All tapped primaries 200-250 v. Table top connections. Enclosed type. GARDNERS GARDNERS
No. 1. Sec. 500-0-500 v. 200 mA. 6.3 v. 4 A. 6.3 v. 3 A. 6.3 v. 2 A. 5 v. 2 A. 85/-. P.P. 7/6.
No. 2. Sec. 450-0-450 v. 180 mA. 6.3 v. 3 A. 6.3 v. 3 A. 6.3 v. 3 A. 5 v. 3 A. 75/-. P.P. 7/6.
No. 3. Sec. 350-0-350 v. 180 mA. 6.3 v. 3 A. 6.3 v. 2.5 A. 6.3 v. 2.5 A. 6.3 v. 2.5 A. 6.3 v. 2.5 A. 6.3 v. 2 A. 6.3 v. 0.5 A. 5 v. 2.8 A. 75/-. P.P. 7/6.
No. 4. Sec. 450-0-450 v. 95 mA. 6.3 v. 3 A. 6.3 v. 2 A. 5 v. 9.5 mA. 6.3 v. 3 A. 6.3 v. 0.5 A. 6.3 v. 5 v. 2.8 A. 6.3 v. 5 v. 50 mA. 6.3 v. 50 No. 1. Sec. 500-0-500 v. 200 mA. 6.3 v. 4 A. 3 A. 6.3 v. 2 A. 5 v. 2 A. 85/-. P.

SPECIAL OFFER OF WODEN TRANSFORMERS BRAND NEW

BRAND NEW

No. 1. PRI tapped 200-250 v. F.5. Sec. Tapped 8-15-25-28-30-33-35 v. 15 amps. Tropically finished table top connects. £5/17/6. Carr. 10/
No. 2. PRI 240 v. E.5. Sec. No. I. 50 v. 4 A. Sec. No. 2. 18-0-18 v. 1 A. 55/-. P.P. 7/6.

No. 3. PRI tapped 200-250 v. E.5. Sec. I. 315-0-315 v. 110 mA. Sec. 2. 175-0-175 25 mA. Sec. 3 5 v. 1.9 A. Sec. 4. 6.3 v. 3.1 A. Sec. 5. 6.3 v. CT4A. Sec. 6.3 v. CT12A. Sec. 6.3 v. 1 A. "C." Core table top connections. 50/-. P.P. 7/6.

ADVANCE COMPONENTS, LTD Stabilised low voltage power supply units, Type DC3. Input 200-215-230-245 v. Output 12 v. 1.25 A. at 55°C. stabilised within ± 1% at full load with supply voltage variation up to ±15% Ripple less than 1.5% R.M.S. of total output Supplied brand new.

Microwave Valves

C. H. Dix, B.Sc., F.I.E.E. and W. H. Aldous, B.Sc., A.R.C.S., D.I.C., F.I.E.E.

This book is for the technically educated reader (graduate or H.N.C. level) who wants to understand the physical processes and operation of microwave valves. These processes are described from a fundamental viewpoint with some appropriate mathematical treatment. The treatment is based on the motion of electrons in electric and magnetic fields and the properties of the various types of r.f. circuits and transmission lines that are used in the devices. Microwave triodes are discussed, but the emphasis is on beam devices, both linear and crossed field, and in describing these the space charge wave approach is used consistently. Further chapters cover the formation and focusing of electron beams, the noise properties of devices, construction and applications. 275 pp. 185 illustrations incl. 8 plates. 55s net, 56s ld by post.

Short-Wave Listening

J. Vastenhoud

This easily understood book is intended as a guide for the benefit of the increasingly large numbers of regular listeners to short-wave transmitting stations and also for radio amateurs who are interested in short-wave listening, and fully covers the many problems and possibilities of the subject, ranging from interference to DX clubs. 112 pp. 33 illustrations and 4 plates. 12s 6d net, 13s 5d by post.

Foundations of Wireless

M. G. Scroggie, B.Sc., F.I.E.E.

Seventh Edition

This standard work covers the whole basic theory and, starting from the most elementary principles and assuming no previous knowledge on the reader's part, deals with receivers, transmitters, amplification, valves, transistors, aerials, power supplies and transmission lines. The treatment of frequency changers has been brought into line with modern practice, while common-grid and cascode v.h.f. amplifiers, e.h.t. generators and transistor d.c. voltage raisers are also covered. 388 pp. 278 diagrams. 21s net, 22s 5d by post.

obtainable from all booksellers

ILIFFE BOOKS LTD

DORSET HOUSE

STAMFORD STREET

S.E.I



AERO SERVICES LTDI



Elliot portable recording milliam-

Elliot portable recording milliammeters.

As D.C. recorder: 1 m.A. FSD.

Movement resistance 1200 \(\text{\Omega} \).

As A.C. current or voltage recorder:

Movement resistance at 00 c/s.

1800 \(\text{\Omega} \). Sensitivity \(1 \) m.A.C.

Resistance at 00 c/s.

As heelbel meter: source impedance.

800 \(\text{\Omega} \). Range \(+ \) 0 to \(-1 \) d. B.

As heelbel meter: source impedance.

800 \(\text{\Omega} \). Range \(+ \) 0 to \(-1 \) d. B.

Clart drive: 230 v. A.C. at lin. and sin. er hour. Movement is fitted with '' high'' and '' low'' alarm contacts which may be set for any value of the current.

Strip clart 3 lin. wide. Curvilines.

Strip clart 3 lin. wide. Curvilines.

Facking and carriage \(16 \).

RECORD PORTABLE RECORDING MILLIAMMETERS

These are similar to the above but are somewhat smaller and lighter, and D.C. resistance of the movement is 400 \(\Omega\$. Other details as above. PRICE \(\frac{22}{20} \) 0 Packing and carriage 15/-. These are also available as decibel meters. Type 19 A/C.T.A. Range +3/0 / - 3 dB 6 + with current of 500 \(\triangle A \) at 0 dB. Movement resistance 1900 \(\triangle A \). of the movement is 400Ω. Other

THYRISTORS

Type 3/40, 400 p.l.v., 3 amps., stud mounted; Ga	te
voltage 3.0 v. at 20 mA	7/6
Blue Spot. 200 p.l.v., 5 amps., stud mounted: Ga- voltage 3.25 v. at 120 mA.	· 12/6
Green spot, 400 p.i.v., otherwise as above	17/6

TEXAS SILICON FULL-WAVE BRIDGE RECTIFIERS

1B20K10 100 p.i.v. 2 amps., dimensions 1.4 x 1.4 x.6in. 1B40K10 100 p.i.v. 4 amps., dimensions 1.4 x 1.4 x.6in. 1B100K10 100 p.i.v. 10 amps., dimensions $21 \times 24 \times 1$ in. Postage 4/8 per rectifier.

24-WATTS 210-240V. SOLDERING IRONS

Recently imported extremely attractive and sturdily built soldering irons, with angle bits. Chromium plated steel body and polished wooden handle. No Bakelite or breakable plastics

HEADPHONES No. 10 ASSY. (OR CANADIAN No. I ASSY)

Moving Coll Headphones with moving coll Hand Microphone ntted with press-to-talk switch. Bubber carpads. Cord terminated with army type 5-point moulded connector. Law impedance. Brand new, 20/- ea. P. & P. 3/6 per set.

SLIDEWIRE WHEATSTONE BRIDGE



CURRENT PRODUCTION FIRST QUALITY





1.5% Accuracy
Type 70DA and 70DY. 80 mm. square flange. Flush mounted.
38 mm. dia. body. 40 mm. depth from the panel.
Type 85DA and 85DY. 85 mm. dia. flange. Flush mounted.
37 mm. dia. body. 48 mm. depth from the panel.
Type 120DA and 120DV. 120 mm. square flange. Flush
mounted. 68 mm. dia. body. 40 mm. depth from the panel.

RANGE	70DA	85DA	120DA
40µA 60µA 100µA	66/- 62/-	58/- 53/- 49/-	82/- 78/- 74/-
150µA	54/-	44/-	65/-
400µA 600µA 1mA	52/- 49/- 48/-	36/-	60/-
2.5mA 25mA 40mA	46/-	34/-	58/- 58/-
60mA	46/-	34/-	58/-
250mA	46/-	34/-	Ξ
1A	46/-	34/-	58/- 58/-
2.5A 4A 10A	46/-	35/-	58/~ 60/-
40A	=	39/-	64/-

RANGE	70DV	85DV	120DV
6V 10V 15V 2V 40V 60V 100V 150V 250V 400V 400V	82/- 82/- 82/- 82/- 53/- 58/-	40/- 40/- 40/- 46/- 46/- 47/8 50/-	62/- 62/- 62/- 65/- 69/- 77/-

ZENER DIODES

5% 260 mW
OAZ200 4.7v10/-
OAZ201 5.1v 9/6
OAZ202 5.6V 7/-
OAZ203 6.2v 7/-
OAZ204 6.8v 7/-
OAZ205 7.5v 7/-
OAZ206 8.2v 7/-
D 17907 9 1v 0/8

15% 260mW OAZ208 4.3v 6/6 OAZ209 4.7v 6/6 OAZ210 6.2v 6/-OAZ211 7.5v 6/-OAZ212 11.0v6/6

5% 1 Watt Z2A24CF 2.4v Z2A27CF 2.7v Z2A30CF 3.0v Z2A36CF 3.6v Z2A160CF 16.0v Z2A300CF 30.0v

5% 10-WATT STUD MOUNTED

Z4.7v.; 25.1v.; Z5.6v.; Z6.2v.; Z6.8v.; Z7.5v.; Z8.2v.; Z9.1v.; Z11.0v.; Z12v.; Z14v.; Z15v.; Z16v.; Z18v.; Z20v.; Z24v.; Z27v.; Z30v.; Z33v.; Z36v.; Z43v.; Z47v.—all at 7/6.

DRY REED INSERTS

Glass dry reed inserts approx. In. dla. x lin. long with axial leads. One "make" contact of 100mA capacity at 50V. Can be operated by permanent magnet or 30-50 Amp-turns relay cods. PRICE 18/- per doz. post free.

BEEHIVE TRIMMERS

30pF and 50pF, 15/- per dozen, in any combination. 2/- P.P.

MICROWAVE DIODES

Cartridge Type

Gatridge Type

3000 mc/s.; 1N21, 4/-; 1N21B, 6/-; 1N28, 2Q/-,
6,000 mc/s.; C82A, 5/-; CV101, 5/-; CV102, 5/-; CV201,
12/-,
9,375 mc/s.; 1N23, 4/-; 1N23A, 4/-; 1N23B, 8/-; 1N23C, 8/-;
1N23CR, 2Q/-; 1N23WE, 1Q0/-; C810B, 7Q/-,
1Q,000 mc/s.; C83A (CV253), 2Q/-,
12,000 mc/s.; C83A B, 17/6; C84B, 37/6; C39B, 3Q/-; C810BR,
70/-; CV11, 8/-; CV12, 8/-; CV2228, 7Q/-; CV2268,
85/-; CV2356, 2Q0/-; 81M2 (CV2164), 37/6; 81M5 (CV2165),
37/6. 70/-; CV111, 8/-; CV112, 8/-; U 85/-; CV2355, 200/-; 81M2 (CV2154) 37/6. 34,860 mc/s.: VX3136 (CV2391). 65/-.

AVALANCHE SILICON RECTIFIERS

Type RAS508AF, 960 p.i.v. at 6 amps. max., stud

CATHODE RAY TUBES

2AP1—2ln. screen, Green Trace Medium Persistence Oscillo-scope Tube. EHT required 500 to 1000v. Sensitivity approx. 100v. DC/in c 200v. DC/in. 6.3v. heaters. USM11 Basc. Overall length 71in. PRICE...

3APP31 = Diff-01--2\(\frac{1}{2}\)in, screen Fiat *Face Green Trace Medium Persistence Oscilloscope Tube. EHT required 700-1000v. Suitable for symmetrical and asymmetrical operation. Sensitivity Y = 30v. DC/m; X = 50v. DC/m. 6.3v. heaters. B9G Base. Overall length 10in. PRICE.

3BP1—3in, acreen Green Trace Medium Persistence Oscilloscope Tube. EHT required 1500 to 2000v. Bensitivity approx. 100-150v. DC/in at 1500v. and 150-200v. DC/in at 2000v. 6.3v. heaters. B14A base. Overall length 1041v. PRICE.

48P31—4in, screen Flat Face Green Trace Medium Persistence TWIN GUY, Oscilloscope Tube, EHT required 1000 to 1800v. Scheidtrij y y = 26v. DC/in; X = 40v. DC/in, 6.3v. heaters. B12F Base. Overall length 12in. PRICE. 206/-

Please consult our Catalogue for full range of Cathode Ray

VALVES FOR EXPORT

liere are a few examples from our stock of over 2,500 items

OA2 3/-	2D21 3/11	6B4G 12/6	68N7GT 3/2
OA3 5/9	2E26 18/4	6CY5 [3/11	6V6GT 3/2
OB2 3/6	3C45 48/-	6CW4 9/9	310A 20/8
OC2 14/4	3V4 3/2	6D84 9/2	311A 28/8
OC3 4/7	5U4GB 3/11	6J4 6/1	328A 23/-
OD3 4/4	5Y3GT 3/6	6J5GT 3/8	329 A 23/-
1B3GT 3/6	524GT 4/4	6J7 5/2	807 6/4
1U4 2/6	6AK5 3/6	6L6GC 4/11	811A 34/6
1V2 3/9	6AL5 1/9	6N7GT 4/4	813A 70/-
122 20/2	6AQ5 2/8	· 68L7GT 3/9	829B 59/-

THE ABOVE PRICES ARE FOR DIRECT EXPORT, I.E. FOR DELIVERY TO OVERSEAS ADDRESS, OR TO THE SUPPLIERS, FOR VALVES TYPE MARKED AND BULK PACKED, IN LOTS OF 100 PER TYPE.

FULL EXPORT PRICE LIST AVAILABLE ON REQUEST

OUR NEW 1967/68 VALVE CATALOGUE AND PRICE LIST IS NOW READY. IT CONTAINS FULL REFERENCE DATA ON SEMI-CONDUCTORS, CATHODE RAY TUBES,

WW-147 FOR FURTHER DETAILS



Head Office:

44a WESTBOURNE GROVE, LONDON, W.2.

Tel: PARK 5641/2/3 Cables: ZAERO LONDON

A R B. Approved for inspection and release of electronic valves, tubes, klystrons, etc.

Retail branch (personal callers only) 85 TOTTENHAM COURT RD. LONDON W.2. Tel: LANgham 8403 BRAND

QQV02-6

XC12 XC13 XC23 XC25 Y63

6/6

Please send all enquiries, correspondence and Mail orders to Head Office

FULLY GUARANTEED



VALVES FIRST QUALITY

OA2 6/- 6AJA 9/- OA3 9/- 6AK5 5/-			VALVEC	QQV02-6 40/- QQV03-10	XC12 6/6 XC13 14/- XC23 15/-			
OB2 6/- 6AK5W 9/- OB3 8/- 6AK6 10/- OC2 15 6AL6 3/-	FULLY	Jaer X	VALVES	QQV04-15	XC25 7/- Y63 8/-			
OC3 61- 6AM6 4/- OD3 61- 6AN8 10/- OZ4 6/- 6AQ5 5/6	JARANTEED	Tue w	FIRST QUAL	I 40V TOD/•	Z700U 8/- Z759 24/-			
1A3 4/- 6AQ6 10/- 1A5GT 5/- 6AR6 6/- 1A7GT 7/- 6A86 6/-		BRAND		QY3-125 160/- QY4-250A	Z800U 20/- Z801U 30/- Z803U 15/-			
1A7GT 7/- 6A86 8/- 1AX2 10/- 6A87G 15/- 6J4 9/- 1B3GT 8/- 6AT6 -4/6 6J4WA 12/-	12AT6 4/6 25Z4O 8/- 95A1 12AT7 4/- 25Z5 8/- 117L7C	T 5678 8/- AZ41 7/- E180	CC23/- EF41 8/6 EY87 8/- F 22/- EF42 11/- EY88 8/6	ML6 6/- 074-400	Z900T 13/-			
1859 100/- 6AU4GT 9/- 6J5 7/6	12AU7 5/6 11/- 117N70	22/- 5686 25/- B36 7/6 E280 DT 5696 6/- B65 5/6 E810	F 35/- EF50 4/- EY91 3/-	MT57 80/- N78 18/- R10 300/- R10 15/- R17 8/-	CV74 80/- CV82 50/- CV100 20/-			
1D6 8/- 20/- 6J6 3/6 1G4GT 8/- 6AU6 5/- 6J7 8/- 1G6GT 7/- 6AU8 9/- 6J7O 5/-	12AV6 5/8 26A7OT 12AV7 8/- 12AW6 20/- 27M1 65/-	10/- 5749 10/- C1108 160/- EAF	91 4/- EF83 9/6 EZ41 8/- 42 8/6 EF85 6/6 EZ80 5/-	NR88 10/- R1130B NT2 3/- 100/-	CV115 30/- CV117 20/-			
1H5GT 6/6 6AV5GA 6K8G 4/-	12AX7 5/6 30A5 7/- 150B2 12AY7 10/- 30AE3 7/3 150B3	11/- 5751 10/- C1112 230/- EB41 8/- 5763 12/- CBL31 15/- EB91	1 7/- EF86 6/- EZ81 5/- 1 3/- EF89 5/6 EZ90 4/-	ORP12 8/6 RG1-240A ORP60 8/- ORP61 5/- RG3-250	CV121 20/- CV128 45/- CV265 12/6			
1N5GT 8/- 6AV6 5/- 6L6WGB 1P39 11/- AW8A 17/6 1Q5GT 8/- 12/6 6L7 5/8	12B4A 9/- 30C1 6/3 150C4 12BA6 6/- 30C15 13/6 188BT 12BE6 5/6 30C17 14/6 312E 1 12BH7A 6/- 30C18 14/- 250TH	15/- 5823 13/- CCH35 9/- EBC	33 7/- EF12 4/- FG67 60/- 41 8/6 BF93 4/- FW4/500	ORP90 22/6 20/- PABC80 7/6 RG3-1260	CV276 20/- CV284 5/6			
184 5/- 6AA401 6LD20 5/-	12BY7A 30F5 14/-	5847 60/- CY31 7/- EBC 250/- 5881 17/6 DA100 EBC 35/- 5947 40/- 120/- EBC		PC86 10/6 PC88 10/6 PC97 7/6 RG3-1250 A PC97 7/6	CV287 8/-			
185 4/6 12/6 6P1 11/-	12C8 4/6 30FL12 17/- 301A 12E1 20/- 30FL13 8/- 504TH	25/- 5963 10/- DAF91 4/6 EBF 5965 5/- DAF92 6/- EBF	2 12/- EF97 10/- GO10/4B 80 7/8 EF98 10/- 45/-	PC900 8/6 8D6 12/-	CV315 85/- CV338 12/6			
1U4 5/- 6B8 7/- 6P28 12/-	12E14 50/- 30FL14 14/- 12F5GT 7/- 30L1 5/6 307A 12J5GT 3/- 30L15 15/- 310A	280/- 5998 15/- DAF96 6/6 EBF 10/- 6005 7/6 DCC90 10/- EBF 25/- 6021 12/- DCG4/1000 EBL	89 8/8 EF184 6/- GC10B 35/-	POC88 11/- 8U45 15/- POC80 10/6 SU2150A	CV354 110/- CV371 15/-			
1V2 10/- 6BA6 4/- 6B7 6/- 1X2B 7/- 6BE6 4/6 682 6/8	12J7GT - 7/- 30L17 15/- 313C 12J8 10/- 30P12 13/- 367	25/- 6064 8/- 20/- EBL 35/- 6072 12/- DCX 4/5000 EC86	31 22/6 EF804 21/- GC12/4B 11/6 EF811 14/- 52/-	POC189 11/- POC805 15/- POC806 15/- TH233 7/- TH2331 7/-	CV397 50/- CV406 15/- CV428 45/-			
2A7 8/- 6BG6G 12/- 687 10/- 2C40 65/- 6BH6 7/6 68A7 7/- 2C42 25/- 6BJ6 7/6 68G7 6/-	12K5 10/- 30P13 10/- 393A 12K7GT 7/- 30P16 7/- 394A 12K8 8/- 30P18 6/- 705A	30/- 5073 9/- 35/- 6074 9/6 DET24 EC90 20/- 6080 27/6 50/- EC92	4/- EFP60 10/- 12/-	PCE80015/- TT21 35/- PCF80 6/3 U18/20 10/-	CV434 20/- CV1029 20/-			
2C43 60/- 4BK4 20/- 68H7 4/- 9C46 30/- 6BK7A 9/- 68J7 7/-	12Q7GT 5/6 30P1P 14/- 715A	30/- 6111 12/6 DF91 3/- EC93	9/- EK90 4/6 URIOA 45/-	PCF82 6/- U19 40/- PCF84 8/- U25 15/- PCF86 8/- U26 15/-	CV 2000 9/-			
2C50 30/- 2C51 8/- 2C52 12/- 6BN6 7/6 68N7GT 5/6		EVALUATION AND C CHASE PRICE WE REGE		PCF87 14/6 U33 30/- PCF800 U76 4/-	CV2103 8/- CV2107 7/-			
2C63 65/- 6BQ6G 11/- 68Q7 7/- 2CW4 12/- 6BQ7A 7/- 6887 3/-	INTRODUCE A S	URCHARGE OF 15% (13/6 U81 10/- PCF801 9/- U191 14/- PCF802 9/- U281 8/-	CV2235 20/- CV2236 20/- CV2255 30/-			
2D21 5/6 6B87 15/- 6T8 6/6 2E22 30/- 6B87 25/- 6T8A 8/6 2E24 42/6 6BW6 9/- 6U4G T12/-		ALL PRICES ON THIS		PCF80514/- U282 8/- PCF80613/- U301 11/-	CV2257			
2E26 22/6 8BW7 10/- 6U5G 8/- 2X2 4/- 6BX7GT 6U8 6/6	SOME HARD-TO	172 25/- 816 25/-	6197 20/- DH81 12/6	12/- U404 5/-	CV2269 20/- CV2288 20/- CV2293			
3A3 11/- 68Y6 10/- 6V4 5/-		3A3 11/- 811A 30/- 3C45 60/- 812A 57/6 83 15/- 866E 20/-	5881 17/6 EF9 8/- 7360 30/- GU50 35/- 8005 110/- KT8 35/-	PCL81 9/- U801 17/- PCL82 7/- U4020 7/6	12/6 CV2299 12/- CV2943 90/-			
3A5 10/- 6827 10/- 684 4/- 3B7 5/- 6C4 4/- 685GT 5/- 3B22 45/- 6C5GT 6/6 6Y6G 11/-		50CD6G 4212E 300/- 27/6 5686 25/-	C1K 70/- PZ30 7/- CCH35 9/-	PCL84 7/6 UAF42 9/- PCL85 8/6 UB41 10/-	CV4003 10/- CV4006 18/-			
3B28 40/- 6C8G 8/- 7A4 8/- 3C46 60/- 6C9 7A8 5/-		60/- 6135 10/- DF92 2/6 ECC	33 10/- EL34 9/6 GRD7100/-	PCL86 8/- UBC41 7/- PCL88 16/- UBC81 8/- PCL80016/- UBF80 6/6	CV4007 7/- CV4014 8/- CV4015 10/-			
3D6 3/- (Sylvania) 7AG7 7/- 3D21A 35/- 15/- 7B5 10/-	128F5 9/- 30PL13 16/- 715C 128G7 5/- 30PL14 16/- 801A	70/- 6136 9/- DF96 6/6 ECC 7/6 6141 30/- DH81 12/6 ECC	84 8/- EL35 5/- G810C 45/- 35 17/- EL36 8/6 G810H 40/-	PCL80116/- UBF89 7/- PEN45 6/6 UBL21 10/-	CV4031 7/-			
304 7/- 6CA4 5/- 7B7 7/-	128J7 4/- 10/- 807 128K7 6/- 35A5 9/- 811A	9/- 6159 32/- DK32 7/- ECC 30/- 6197 20/- DK40 10/- ECC	70 20/- EL41 8/6 GTE175M 81 4/- EL42 9/6 12/-	PEN46 6/- UCC84 9/-	CV4035 7/- CV4036 7/6			
384 5/- 6CB6 5/- 7C6 6/6 3V4 6/- 6CD6GA 7C7 5/-	35A5 10/- 812A 7/6 35B5 12/- 813 128N7GT 35C5 6/6 815	57/6 4205 10/- DK91 6/- ECC 80/- 4293 60/- DK92 7/6 ECC 35/- 6360 25/- DK96 7/6 ECC	83 5/6 EL81 9/- GU20/21 84 5/6 EL82 8/- 95/-	7/- UCH21 9/6 PEN383 9/- UCH42 9/-	CV4038 5/6 CV4044 12/-			
4D1 4/- 6CH6 8/- 7E7 10/- 4X250B 6CL6 9/- 7H7 6/-	7/6 36D5 12/- 816 128Q7 7/6 35L6GT 8/- 828	25/- 6463 7/- DL63 8/- ECC 80/- 6807 150/- DL66 20/- ECC	85 J- EL83 8/6 GU50 35/- 86 7/- EL84 4/6 GZ30 7/-	PEN384 7/- UCH81 6/3 PEN453DD UCL81 9/-				
200/- 6C86 7/- 7K7 10/- 5B/254M 6CW4 12/- 7Q7 9/- 45/- 6CY5 7/- 7R7 12/-	- 128 47 6/- 30 W4 4/6 829 B - 12 4 2/6 35 Z3 10/- 832 A - 12 D3 5/- 35 Z4G 4/- 837	45/- 6939 40/- DL69 12 6 ECC	91 3/6 EL86 8/- GZ32 10/- 180 7/- EL90 5/6 GZ33 12/6	PENA4 7/6 UCL83 9/- PENDD- UF41 9/-	CV4049 71-			
5B/255M 6CY7 11/- 7Y4 8/6 40/- 6D3 7/6 7Z4 6/-	3 13E1 190/- 35Z4GT 8/6 866A 14A7 10/- 35Z5GT 6/- 866JE	14/- 7360 30/- DL92 5/- ECC 25/- 7586 22/6 DL93 4/- ECC		4020 10/- UF42 9/- PF818 14/- UF43 8/- PFL200 UF80 6/6	CV4051 5/- CV4052 8/6 CV4053 8/6			
5D21 70/- 6D4 17/6 9BW6 7/- 5R4GY 9/- 6D6 3/- 9D7 7/- 5T4 8/- 6DK6 8/- 9JW8 9/-	16A5 7/- 38 5/- 884	10/- 7895 22/6 DL95 6/6 ECF 12/6 8005 105/- DL96 7/- ECF	80 6/6 EL803 9/- HL2 4/- 82 6/6 EL821 8/- HL2K 4/-	PL36 9/- UF86 9/-	CV4054 12/- OV4058 10/-			
5T8 10/- 6DQ6: 11/- 9U8 6/- 5U4GB 6/6 6D84 15/- 10C2 15/-	- 16¥9 13/6 45IU 7/- 930 - 17Z3 5/6 50A5 12/- 931A - 18GV8 8/6 50B5 6/3 954	32/- 8013 25/- DL810 12/C ECF 65/- 8020 20/- DL816 20/- ECF	83 12/- EL822 17/- HL23DD6/- 86 9/6 ELL80 13/- HL41 4/- 20113/- EM34 13/- HL42DD8/-	PL81 7/- UL41 8/8	CV4062 17/6 CV4064 30/-			
5Y3GT 5/- 6EH7 6/- 10F3 8/- 5Z4G 7/- 6EJ7 6/- 10F18 7/6	- 19AQ5 5/- 50BM8 7/3 955 3 19G6 15/- 50C5 6/- 956	3/- 9001 4/- DM70 5/6 ECH	121 9/6 EM71 12/6 HL94 7/- 13: 11/- EM80 7/- KT2 7/-	PL83 6/6 UM4 10/- PL84 6/- UM80 5/-	CV4065			
5Z4GT 7/6 6F1 14/- 10L1 7/6 6/30L2 12/6 6F6G 5/- 10P13 15/-	3 19H4 70/- 50CD6G 957	4/- 9004 2/6 DY30 S/- ECH		PL504 14/- UU8 7/-	CV4066 5/6 CV4067 10/- CV4069 6/-			
6AB4 6/6 6R12 4/- 11D3 7/-	- 20L1 13/- 75C1 13/- 1163	7/- 9006 2/6 DY86 6/- ECL 35/- A30D 7/- DY87 6/- ECL	184 9/- EM87 10/- KT63 6/- 80 7/- EMM803 KT66 19/-	PX4 20/- UU10 8/-	CV4076 6/- CV4082 70/-			
6AB7 4/- 6F13 6/6 11D5 7/- 6ACSGT 6F15 11/- 11E3 55/-	- 20P4 19/- 80 7/- 2050	20/- A1834 15/- DY802 9/- ECI 17/6 A2134 8/- E80CC 20/- ECI 15/- A2293 19/- E80CF 27/E ECI	82 6/- EN31 25/- KT76 8/- 83 9/6 EN32 30 - KT88 27/6	PY32 8/6 UY85 6/- PY80 5/6 VP41 5/-	CV4104 15/- CV4501 5/6			
6AC7 4/- 6F17 6/- 1A26 3/- 6AD4 15/- 6F23 14/- 12AD6 9/-	- 20P5 19/- 83 15/- 4212F - 24B1 110/- 85A2 7/6 5545 - 25A6G 5/- 85A3 5/6 55014	150/- AC/HL/DD E80L 15/- ECL	.84 11/- EN91 5/6 L63 6/- .85 10/- EN92 6/- L77 4/-	PY81 5/6 VP210 7/- PY82 5/- VU39 8/- PY83 5/6 VU111 7/6	CV4503 5/6			
6AF4A 9/- 6F25 14/- 12AE6 7/6 6AF6G 11/- 6F28 13/- 12AH7GT	8 25BQ6U 89 10/- 5552A 12/- 90AQ 48/- 5642	11/- AC/VP2 E88CC 12/6	180 EY51 7/- ME1400 17/6 EY80 8/- 15/-	PY88 7/8 VU120 12/- PY301 14/- W61 15/- W107 7/-	CV4505 15/-			
6AG5 2/6 6F33 15/- 12AJ6 10/-	- 25C5 10/- 90AV 46/- 5643 - 25E5 9/- 90C1 12/- 5651	7/6 ACT9 460/- E92CC 7/- EF3 9/- ARP38 12/- E180CC 8/- EF3	7A 8/- EY83 9/- 20/- 9 6/- EY84 9/6 MH41 9/-	PY800 9/- W729 10/- PY801 9/- X66 7/-	CV4520 5/- CV4523 15/-			
6AG7 6/- 6GV8 10/6 12AL5 7/- 6AH6 10/- 6H6 3/- 12AQ5 7/-	- 25Y5 10/- 90CV 25/- 5670	10/- AZ11 7/6 E1-0F 17/6 EF4		PZ30 7/- XC11 12/6	CV5225 60/-			
WHEN ORDERING BY POST PLEASE ADD 2/6 IN & FOR HANDLING AND POSTAGE. NO C.O.D. ORDERS ACCEPTED. IN ORDER TO								

WHEN ORDERING BY POST PLEASE ADD 2/6 IN & FOR HANDLING AND POSTAGE. NO C.O.D. ORDER'S ACCEPTED. IN ORDER TO AVOID DELAYS PLEASE SEND ALL MAIL ORDERS AND CORRESPONDENCE TO OUR HEAD OFFICE AT 44A WESTBOURNE GROVE, W.2, AND NOT TO THE RETAIL SHOP

WE REQUIRE URGENTLY: KLYSTRONS 2K25 and 723A/B; VALVES 4C35, 5C22, 845, 810, 30/- EACH PAID SUBJECT TO TEST.

ELECTRONIC BROKERS LIMITED

PRECISION HELICAL POTENTIOMETERS



BECKMAN MODEL J. Continuous Instrument Potentiometer, 2in. dia., 10 k., 35/-, Brand new. Res. tol. +5%. Lin. tol. +0.15%. Also Colvern type, 100 k. 1 k+1 k dual. BECKMAN MODEL A. 10 turn Precision Wirewound Potentiometers, available in the following values: 100 ohms, 10 k, 100 k. Offered at 50/-. Well below list price. Also Colvern, types 50 k, 30 k, 3 k, and 1.5 k, at 5 turn.

ECKMAN MODEL 7216. 10 turn Precision Potentiometer, # dia., 2 k., 60/s. Brand new. Miniature Beckman ulti-turn Continuous Dial, adjustable up to 15 turn, with separate brakelocking lever, # dial. Will fit most pots., 7. Half list price.

SINE/COSINE POTENTIOMETER. By Kelvin & Hughes, SCP4 33 k. Offered at a sixth of manufacturer's price, £12/10/-

PLUG-IN PRECISION DUAL SPEED DRIVE D.S.D.7.

PLUG-IN PRECISION DUAL SPEED DRIVE D.S.D.T.

0.1° accuracy (dlal calibration). Readings one from 0° to 360° on two concentric dials, coarse increments of 10° and fine increments of 0.1°. Miniature coupling provided to transmit rotation to a synchro. This precision drive permits rapid positioning and extremely accurate repositioning of rotational components such as synchros and resolvers, which can be mounted directly to the frame of the drive [10].

of the drive, £19/10/-.

SPERRY PRECISION D.C. TACHOGENERATOR Type L526. Brand new, in manufacturer's original packing. 5V/1,000 R.P.M. Size 11, Model 2, £12/10/-.

"MINICUBE" BLOWER. Sub-miniature, only I in. square. Operates on 26 V-400 c.p.s. input power, I or 2 pH. Output 2.2 c.f.m. at free air wt. 1½ oz. Brand new. Made by Saunders Associates. Offered at third of manufacturer's price, £19/10/-.

GEAR BOXES. By Vactric. Size 11, 149.1: 2 and 300.2: 1, £4/10/-.

INSTRUMENTS FOR DYNAMIC ANALYSIS



LOW FREQUENCY RESOLVED COMPONENT INDICATOR BY SOLAR-TRON—Type VP 253.2A for the analysis of Dynamic Response of systems and components to the highest accuracy with rejection of harmonics and noise over the frequency range. Used for the measurement of transformer magnetising and core loss. Performance of synchros and fractional motors and other electro mechanical units. Also design and transformer large of facely hash Amplifer. Filters are:

of synchros and fractional motors and other electro mechanical units. Also design and testing of Feedback Amplifier, Filters, etc.

This instrument will indicate by means of two centre zero 6 in. scale meters the resolved components of a signal voltage with respect to the applied reference energlasation. Frequency Ranges: 0.5 c/s-1 KC/s.

Signal Voltage Ranges: 50 MV, 150 MV, 500 MV, 1.5 V, 5 V, 15 V, 50 V and 150 V with either balanced or unbalanced

input. Signal Input Resistance: 10 M Ω unbalanced. 20 M Ω balanced.

our-phase reference energisation is required, each phase having a level of 10 V r.m.s. with respect to virtual earth.

Four-phase reference energisation is required, each phase having a level of 10 V r.m.s. with respect to virtual earth. Reference Input Resistance: 6.2 MΩ per Phase. Harmonic and Unrelated Frequency Discrimination better than 40 dB. Mains voltage 90/130 or 230/240 V. Standard Rack Panel, 19 in. × 12½ in. high, £175, new condition, complete with manual. T.F.A. A.C. CARRIER CONVERTOR JY 641A by SOLARTRON—For direct use with resolved component indicator VP 253.2 for the testing of A.C. servo systems, demodulation of the output from Synchros and other forms

of pick-off.

Modulation of Carrier to provide signals for Magnetic Amplifier, Synchros, etc.

Carrier Input Frequency: 50 c/s, 60 c/s, 200 c/s, 400 c/s.

Carrier Input Level: 20, 26, 90, 115, 200 or 230 r.m.s.

Size 22 in. x 12 in. x 12

MINIATURE PRECISION SAMPLING SWITCHES, 100-CHANNEL MINIATURE PRECISION SAMPLING SWITCHES, 100-CHANNEL. Consisting of 4 tracks of 25 contacts, each running at 80.2 r.p.m. Driven by a Vactric P.238 6.3 V. D.C. (a 5,000-r.p.m. through a Vactric gearbox 11 H7-J. Gear ratio 80.2: 1. Max. torque 2 lb. inch, £18/10.

48-CHANNEL. Consisting of 2 tracks of 24 contacts driven by E:M.I. precision motor and gear-box, 6.3 V D.C. through a E.M.I. S.31 gearbox, £12/10/-.



HIGH TEMPERATURE PRESSURE TRANSDUCER—Type NT4-317, by Solartron. Highly accurate and stable performance. Suitable for uses in explosives and mining, research, moulding, pressing and extrusion research. High temperature environmental instrumentation, etc. Available in the following pressures only:
0.75 p.s.l., 100, 150, 160, 250, 500 absolute. 1,000, 150, 0.500 p.s.i. Gauge 0±150 p.s.i. differential, £19/10/-. STANTALUM CAPACITORS. From 0·15-5,000 p.s.i. Gauge 0±150 p.s.i. differential, £19/10/-. SCOOP INDUSTRIAL MUYERS OC25, £17/10/-. SCOOP INDUSTRIAL BUYERS OC25, £17/10/- per 100. Mullard OC81D £7/10 per 100.

ARTRON PRESSURE SCANNING VALVE

SOLARTRON PRESSURE SCANNING VALVE NT.992.3—This unit enables a single pressure transducer to be used to measure up to 24 separate pressure; in one second. For inlet pressure range of 0.1 p.s.i. to 40 p.s.i. depending on which transducer is used. The transducer is housed inside the valve and is exposed to the unknown pressures in order. This unit is offered with Vactric synchronous motor, 400 cycle 30/60 V, 8 000 r.p.m., with gearbox ratio of 149.06:1. New condition, in manufacturer's original posting. Offsend exposed.

8 000 r.p.m., with gearbox ratio of 149.06.11. New condition, in manufacturer's original packing. Offered at a fraction of the original cost, £49/10/-.

A varlety of Size II motors and gear heads can be fitted instead but we regret this will have to be undertaken by the intended purchaser.

500 WATT CONSTANT VOLTAGE TRANSFORMER. By advance MT.262+A-190-260 V, 50 cycle, 500 watts, 230 V, £12/10/-.

A.R.L. HIGH-SPEED GALVANOMETER FILM RECORDER. 10 mirror Galvos. at I Kc. Just like a camera.

camera.

EVERSHED '& VIGNOLE. 2 pen Recorder with

Amplifier. 3. 14, 3 and 6 in. per sec., £25

SOLARTRON PLATINUM RESISTANCE THER-MOMETER PROBES. NT4-1039/1 Probes in a stain-less steel case < in. dia. Resistance at 0 C. is 130.0+0.3

SCOOP INDUSTRIAL BUYERS OC25, £17/10/. per 100. Mullard OC81D £7/10 per 100. Mullard OC81D £7/10 per 100. SUDECO PRECISION FOUR DIGIT IMPULSE COUNTER, with pre-selection for counting back to zero as soon as the pre-set number of impulses have been received, 24 V. DC., 185 m/A, £3/19/6. Black finish. RELAYS

G-V controls. Hermetically-sealed thermal timing relays available in the following: 7.5 seconds at 28 V., 20 sec. at 6.3 V., 30 sec. at 28 V., 120 sec. at 28 V., 180 sec. at 28 V. All £1 each.

LEACH. Balanced Armature Relays, 3 pole. D.T.—10 amp, 24/28 V. D. C., 25/-.

CHOPPERS. S.P.D.T. 6 volt, 400 cycles, octal base, 7/6. DELAY RELAY. Hermetically Sealed Thermostatic Delay. Impervious to atmospheric conditions and altitudes S.P.S.T. Normally opens with a 30 second delay, 7/6.


WE PURCHASE

PLUGS AND SOCKETS, MOTORS, TRANSISTORS, VALVES AND KLYSTRONS, RESISTORS, CAPACITORS, POTENTIOMETERS, TEST EQUIPMENT, RELAYS TRANSFORMERS, METERS. CABLES, ETC.

PROMPT PAYMENT AND COLLECTION TURN YOUR CAPITAL INTO CASH

ELECTRONIC BROKERS LIMITED 8, BROADFIELDS AVENUE, EDGWARE, MIDDX. TEL. 01-958 9842

WW-149 FOR FURTHER DETAILS



Mathematical Techniques in **Electronics and Engineering** Analysis

Students' Editio.

J. W. Head, M.A. (Cantab.), F.Inst.P., M.I.E.E., F.I.M.A.

Divided into two parts, the first part consists of general mathematical techniques—the solution of equations; series and partial fractions; differentiation and integration; versors, vectors and trigonometry; and various labour saving devices. The second part deals with more specialised applications of mathematics to problems in electrical and electronic engineering. 224pp. 67 illustrations. 18s net limp, Is Id postage.

Unified Circuit Theory in **Electronics and Engineering** Analysis

Students' Edition.

A new approach to solving non-steady state problems. J. W. Head, M.A. (Cantab.), F.Inst.P., M.I.E.E., F.I.M.A., and C. G. Mayo, M.A., B.Sc., F.I.E.E.

Steady-state conditions present no mathematical difficulties, but more advanced techniques are required when dealing with the non-steady state. The authors of the present book prefer, and advocate, the use of operational calculus, which they maintain has the outstanding advantage of directness and simplicity of working that makes it easy for practising engineers and students alike to appreciate the significance of each necessary process. The early part of the book is concerned with electrical circuits; the latter part is more theoretical. 174pp. 20 diagrams. Limp 18s. Postage 10d.

obtainable from all booksellers

ILIFFE BOOKS LTD DORSET HOUSE STAMFORD STREET S.E.I.

VERTISEMENTS LASSIFIED

DISPLAYED SITUATIONS VACANT AND WANTED: £6 per single col. inch.

LINE advertisements (run-on): 7/- per line (approx. 7 words), minimum two lines.

Where an advertisement includes a box number (count as 2 words) there is an additional charge of 1/-. SERIES DISCOUNT: 15% is allowed on orders for twelve monthly insertions provided a contract is placed in advance.

BOX NUMBERS: Replies should be addressed to the Box number in the advertisement, c/o Wireless World, Dorset House, Stamford Street, London, S.E.1.

No responsibility accepted for errors.

Advertisements accepted up to FEBRUARY 6 for the MARCH issue, subject to space being available.

SITUATIONS VACANT

AN OVERSEAS CAREER with International Aeradio Limited.

To meet the requirements of constant growth and expansion, we invite applications from technicians and engineers for an over-seas career in North, West and East Africa, the Mediterranean area and the Afabian Guif. If you have recently completed service in a trade such as Ground Wireless Fitter in the R.A.F., Radio Electrical Artificers in the Royal Navy or R.E.M.E., Army, or have other experience in the maintenance of H.F. and V.H.F. communications, R.T.T. and navigation aids, we should be interested to hear from you. Successful candidates would normally spend six weeks at our Rad.o Engineering School, Southall, Middlesex, before proceeding overseas, but in some cases staff with suitable qualifications and experience may be offered immediate posting. Overseas staff receive a tax-free salary with married and child allowances if appropriate and accommodation, bachelos or married is provided free; other benefits include generous U.K. leave and membership of an excellent pension and lite assurance schemes.

WRITTEN applications please, to Personnel Manager, International Aeradio Limited, Aeradio House, Hayes Rd., Southall, Middlesex. [19]

TRAINED engineers required for interesting work on radio/radar equipments at a flying unit in North wass.—Apply: Short Bros. & Harland, Ltd., R.A.E. Llambedr, Merloneth, N. Wales.

RADIO Engineer/Mechanic, first-class communica-tions work, required by large company engineers, 12 ms. service overseas, excellent opportunity—write age, experience box w w 1909, "Wireless World."

EXPERIENCED enthusiasts required, London, W.1 for tape editing, disc cutting, mobile work, evenings, weekends, state experience and salary expected.—
Box W.W. 1951. Wireless World."

To tape editing, disc cutting, mobile work, evenings, weekends, state experience and salary expected—Box W.W. 1951. "Wireless World."

SENIOR EXECUTIVE ENGINEERS, POST OFFICE, Four posts in London for men and women normally aged 35 or over (well-qualified younger candidates considered). The accessful candidates will be concerned with: (a) Leadership of a team engaged on the design and development of large vehicular and non-vehicular equipment for the mechanisation of the provision of telecommunications services; (c) Leadership of a team engaged on the design and development of specialised mail handing and the postal services; (c) Leadership of a small group of engineers making theoretical studies of transmission techniques to be used for the small group of engineers making theoretical studies of transmission techniques to be used for the provision of radio and other services by decritical development, and standardisation of, relays and telephone exchange switching mechanical senting the cuttical development, and standardisation of the Institution of Mechanical Engineers or an equivalent or higher qualification. For post (a) knowledge of the design and operation of mechanical adds together with experience of hydraulic and/or menufacturing techniques desirable. For post (b) experience in the design of manipulative machinery or mechanised handling plant essential; a flair for invention in this field and the ability to design experimental rigs desirable. Posss (c) and (d), degree in engineering, or an equivalent or higher qualifications from openimatic ounternations essential; ageneral knowledge of satellite technology and related machines and paratus, preferably in the telecommunications desirable. For post (d) experience in the development and large scale production of light electromechanical apparatus, preferably in the telecommunications field essential; appreciation of cost and te

FOR SALE AND WANTED ADVERTISEMENT FORM TURN TO PAGE No. 139

ELECTRONIC DESIGN & DEVELOPMENT ENGINEERS (ALL GRADES) SALARIES UP TO £2,800 P.A.
ELECTRONIC TEST & SERVICE ENGINEERS (ALL GRADES) SALARIES UP TO £1,600 p.a.
TECHNICAL SALES ENGINEERS (EXPERIENCED) SALARIES UP TO £2,500 p.a.
TECHNICAL AUTHORS (ALL GRADES) SALARIES UP TO £1,800 p.a.

ALSO

DRAUGHTSMEN, PRODUCTION ENGINEERS


We have over 500 registered vacancies for above types of engineers in the Home Counties and South England areas. If you have had at least 2 years' experience in British Industry and require a job which offers first class prospects, top salaries and interesting work.

Phone (any time day or night) or write to:-



ELECTRONICS APPOINTMENTS LTD.,

Norman House, 105-109, Strand, W.C.2 **TEMple Bar 5557-8.**



ELECTRONIC TEST TECHNICIANS

this big 'if' is worth up to £1,500 a year to you

We need really experienced Electronic Test Technicians who can tackle fault-finding, test and calibration problems in complex electronic equipment with confidence and flair.

If you think you can meet our spec, there are vacancies waiting at our new plant in the Herts/Beds area offering the following benefits-and more:

- Up to £1,500 basic salary.
- Up to £200 re-location expenses (plus help with house purchase).
 - Full staff conditions, plus superannuation, plus free life assurance.
- Stable, permanent employment, plus the chance to advance in a vigorous, expanding company.
- 5-day week, plus generous, progressive holiday scheme.

Please quote reference No. WW 164



TAYLOR RECRUITMENT 85 GLOUCESTER PLACE, LONDON W.1

Strict confidence will be observed. Just state separately the npanies to whom you do not wish your application forwarded



The Civil Service

Professional and Technical appointments

RADIO AND ELECTRONIC ENGINEERS
BOARD OF TRADE (CIVIL AVIATION)
Qualified engineers required as Assistant Signals Officers in the field of Civil Aviation for the provision and installation of advanced electronic equipment—including the latest type of radar,

telecommunications, navigational aids, etc.

QUALIFICATIONS: Degree or Dip.Tech. with 1st or 2nd class honours in Electrical
Engineering or Physics, or have passed all examinations for M.I.E.E., A.M.I.E.R.E. or A.F.R.Ac.S

AGE: 23 and normally under 35 on 31st December, 1968 (extension for Forces and Overseas Civil Service).

SALARY (Inner London): On the scale £1,160-£2,092 depending on age and qualifications.

Good prospects of promotion.

Pensionable appointments. (Reference: \$/85/A\$O).

EXECUTIVE ENGINEERS AND ASSISTANT EXECUTIVE ENGINEERS POST OFFICE

EXECUTIVE ENGINEERS are required for research, development and design work for electronic telephone exchages, satellite communications, submarine telephony, novel line and radio transmission systems, electro-acoustics, mechanical aids and postal mechanisation. Most of these posts are in London.

There are also posts in engineering management to direct and control the provision and maintenance of communications installations and plant. These posts are available in London and tenance of communications installations and plant.

tenance of communications installations and plant. These posts are available in London and in a number of provincial centres.

ASSISTANT EXECUTIVE ENGINEERS are required in London and provinces for work on the development and design of communications systems and postal service equipment. QUALIFICATIONS: Executive Engineers: Degree or Dip. Tech. in Mechanical or Electrical Engineering, or Physics or Applied Physics, or have achieved Corporate Membership of the I.E.E., I.Mech.E., or I.E.R.E. Final year students may apply. Assistant Executive Engineers: G.C.E. (or equivalent) pass in English language, and one of the following: H.N.D., in Electrical or Mechanical Engineering or Applied Physics; a pass in (or exemption from) Parts 1, 2 and 3 of the examinations of I.E.E., or I.Mech.E.; a pass in (or exemption from) Sections A and B of the I.E.R.E. examinations; a pass in (or exemption from) Parts 1 and 2 of the examination of the Council of Engineering Institutions, in subjects acceptable to one of the Institutions named above.

Institutions named above.

SALARIES (national): Executive Engineer: £906 (at 21)-£1,677 (at 34 or over)-£1,884.

Assistant Executive Engineers: £734 (at 18 or under)-£1,097 (at 25 or over)-£1,631.

Salaries increased for officers serving in London, £125 Inner London, £75 Outer London non-contributory pension, Promotion prospects to higher grades with maxima of £2,484 and

AGE: Executive Engineer: At least 21 and under 35 on 31st December, 1968. (Some extensions for service in H.M. Forces or Overseas Civil Service.)

Assistant Executive Engineer: At least 17½ and under 27 on 31st December, 1968. Applications for both posts from well qualified older candidates will be considered. (Reference: S/353)

APPLICATION FORMS are obtainable from the Secretary, Civil Service Commission, Savile Row, London, W.1. Please quote appropriate reference.



required for test and repair work on a variety of equipment including:—

Television transmission equipment Audio amplifiers and control equipment Electronics instruments

Preference is given to applicants with City & Guilds or equivalent qualifications. Juniors taking day-release courses will be enabled to continue their training. There are good opportunities for promotion to laboratory and other specialised work. Apply giving full details to

Personnel Manager, British Relay (Electronics) Ltd., 1-7 Croft Street, Deptford, London, S.E.8.

World wide News and News Picture Agency requires competent versatile

TELECOMMUNICATIONS **ENGINEERS**

for extremely interesting work in London, Europe, Middle East and Africa.

Applicants must have a sound knowledge of Radio/ Electronics and general principles of Line/Radio Telegraphy/Telephony.

Apply in writing giving all details of past ex-perience, present salary, languages spoken, etc., to:

Mr. D. Till, Director of Communications, UNITED PRESS INTERNATIONAL, 8 Bouverie Street, E.C.4.



ELECTRONICS ENGINEER

An Electronics Engineer, preferably with H.N.C. is required to assist with the development of experimental computer control systems in our laboratories at Battersea.

A salary will be commensurate with age and previous experience. Conditions of employment are attractive

Applications stating age and experience should be sent to:

Personnel Officer.

BISRA - The Inter-Group Laboratories of the British Steel Corporation, 24 Buckingham Gate, London, S.W.I.

Please quote reference number PE/28 in your reply.

RADIO AND TELEVISION ENGINEER

A Radio/Television Engineer is required for the Industrial unit of the Decca Radio and Television Company at Battersea.

He should have experience in Bench installation work, Radio Amplifiers, S.R.E., Television off air and closed circuit Television.

Salary will be commensurate with experience and conditions are good.

Apply to the Personnel Officer (Ref. R'I') 74), Decca Radio and Television, Ingate Place, Queenstown Rd., Battersea, S.W.11. Telephone: MACaulay 6677, Ext. 31.

A CAREER IN THE SUNSHINE



RADIO **TECHNICIAN** TRAINING



IN THE

Vacancies exist in the Royal Australian Air Force for men who are interested in being trained in the Technical Radio fields. Applicants should be United Kingdom citizens residing in the U.K. and aged between 18 and 33 years. Qualified personnel up to the age of 43 years are also invited to apply.

Free passage to Australia is provided for families and pay commences from date of enlistment in London.

Further information can be provided by writing or phoning:-RAAF CAREERS OFFICER (Dept. WWI) AUSTRALIA HOUSE Telephone No: 01-836 2435 STRAND, LONDON W.C.2.



THE EUROPEAN SPACE RESEARCH ORGANISATION

ESRO

wish to recruit for its

LAUNCHING RANGE IN KIRUNA (Sweden)

OF RADAR SECTION HEAD

to be responsible for:

1. Maintenance and operation during campaigns of: radar (C Band-SELENIA -tracking type RIS 4C) —the radar data transmission system digital computer-punched paper tape target acquisition system).

2. Possible development and extension of the system, with the assistance of six senior

technicians.

University degree or equivalent in electronic engineering and minimum of three years' experience in tracking radar equipment and data transmission equipment is required. Experience as group leader desirable.

Preference will be given to candidates below 35 years of age, although applications from older candidates will be considered.

Applications for this post should be sent to the Assistant Director for Personnel, ESRO, 114 Avenue de Neuilly, 92-Neuilly, France, quoting reference TR-7-add. 63.

How to switch

from a good career in engineering to a better one servicing computers

To become a successful IBM Data Processing Customer Engineer, you need more than engineering qualifications. You need to be able to talk confidently and well to any level of customer management, and to have a pleasing personality in your work. As a D P C E, you work in direct contact with your customers, on some of the world's most advanced data processing equipment.

You must have a sound electronic and electromechanical background, such as ONC/HNC Electronic or Electrical, or Radar/Radio/Instrument Fitters course in the armed services.

You will get thorough training on data processing equipment throughout your career. Starting salaries depend on experience and aptitude, but will not be less than £1,100 a year. Salary increases are on merit-within 3 years you could be earning £1,750. Drive and initiative are always well rewarded at IBM; promotions are made on merit and from within the company.

If you are between 21 and 31, and would like this chance to become part of a rapidly expanding and exciting computer industry, write to IBM.

Send details of training, experience and age to Mr. D. Dennis, IBM United Kingdom Limited, 389 Chiswick High Road, London, W4, quoting reference DP/WW/229.

IMPERIAL CHEMICAL INDUSTRIES LIMITED
HEAVY ORGANIC CHEMICALS DIVISION

TELECOMMUNICATIONS MANAGER

For this senior vacancy candidates, who technically must be abreast of the latest developments in the communications field, should be capable of planning the future development of the various installations servicing the Tees-side sites of I.C.I., including the data transmission needs of computers.

Managerially he will be responsible for the installations and for the staff who operate them and will liaise with telecommunication and computer specialists in other Divisions and areas of the Company. Requests for application forms should be addressed to



Mr. R. B. Poots,
Personnel Officer,
Imperial Chemical Industries Limited,
Heavy Organic Chemicals Division.
Organic House,
BILLINGHAM,
Co. Durham.

RADIO TELEFIS EIREANN

The Irish national broadcasting organisation invites applications for posts as:—

TECHNICIAN

Applications are invited from Technicians for employment in operations, maintenance and installation areas of Radio and Television Broadcasting.

Applicants should be of a high technical standard. Minimum qualifications would include City & Guilds Intermediate Telecommunication Technicians Certificate, Ordinary National Certificate in Radio, or equivalent. Post training experience in Radio or Telecommunications would be an advantage.

The age limit is 35 years.

Application Forms may be obtained by writing, enclosing an addressed envelope

Manager, Personnel Administration,
Radio Telefis Eireann,
Donnybrook,
Dublin, 4,
Ireland

Closing date for receipt of completed Application Forms 26th January, 1968. Envelopes should be marked "Technician" W.W.

FED UP WITH YOUR PRESENT JOB?

We require a number of Junior engineers with drive and initiative for:—

Circuit design—development and prototype construction, etc.; Electro-mechanical drafting—printed circuit/chassis layouts, etc.; Production line test and inspection engineers; Production line fault finders.

Excellent prospects and full training given, day release considered. Salary up to £1,000 depending on experience and qualifications.

ence and qualifications.

Send full details in writing of experience to date and present salary to:—

Solid State Controls Limited 30/40 Dalling Road, London, W.6

ARE YOU AN ENGINEER—OR HOPING TO BE ONE?

A missile systems expert is just one of the things you could become, in today's Royal

Are you a professional engineer with a degree or Dip Tech? You can enter the Navy as an acting Sub-Licutenant. If you don't have a degree but have been accepted for a university place, you may qualify for an allowance of about £770 p.a. while you study—and get naval training too. If you have 'A' levels in pure and applied maths and physics, but no university place, we'll give you full engineering training with a degree at the end.

The ships and aircraft of today—and tomorrow—call for top engineers. We make sure they get the best training. As an Engineer Officer you will be encouraged to keep abreast of the latest developments, and will be given opportunity for post-graduate studies. You could also have direct responsibility for equipment design.

Your naval training—like that of all our officers—will begin at The Naval Training College, Dartmouth. You learn to take responsibility, both for your men and for complex equipment.

You'll see the world. Your ship might go anywhere: on important naval trials, or on special operations, when the Navy is asked to bring aid, rescue or relief to civilians. You'll have a highly professional status and the salary to match. For the right man, the way to the top lies clear ahead—ability and intelligence are the qualifications for promotion.

For details write to: Capt. J. H. F. Eberle, RN, Officer Entry Section (WW/F), Old Admiralty Buildings, London, S.W.1.

COMMUNICATIONS ENGINEERS

Engineers with U.K or overseas field experience of the maintenance of radar broadcasting or communications equipment are required by the Marconi Company at Chelmsford. They will be engaged in the preparation of the technical handbooks produced by the Company on all the latest equipment. While previous writing experience is desirable it is not essential. There are no age limits.

An attractive salary will be paid and there are excellent conditions of employment.

Marconi



Applications quoting reference WW/TEC/15 should be sent to Mr N. Finegan, Central Personnel Services, The Marconi Company Limited, English Electric House, Strand, London WC2.

AN 'ENGLISH ELECTRIC' COMPANY

Government of ZAMBIA REQUIRES TELECOMMUNICATIONS TECHNICIANS

for the General Post Office, on contract for one tour of 36 months in the first instance. Commencing

salary according to age and experience in scales (including overseas addition) indicated below. A supplement of not less than £200 a year is also payable direct to an officer's home bank account. Gratuity 25% of total salary drawn. Both gratuity and supplement are normally TAX FREE. Liberal leave on full salary or terminal payment in lieu. Free passages. Quarters at low rental. Children's education allowances. Contributory pension scheme available in certain circumstances. Special terms of service apply to serving civil servants including employees of the General Post Office. Applications must be submitted through their own Establishment Division/Head of Department.

Candidates for appointment as Equipment Technicians (salary scale rising from £1,460 to £1,855 a year) must possess at least the Intermediate City and Guilds Group Course Certificate and have had ten years or more training and practical experience in one or more of the following branches: (i) Carrier Systems: (ii) H.F. and V.H.F. Radio: (iii) Telegraph Machines: (iv) Automatic Exchanges: (v) Mixed duties covering categories (i)-(iv).

Candidates for appointment as Line Technicians (Salary scale rising to £1,580 a year) must possess at least two appropriate City and Guilds Certificates and have had ten years or more training and practical experience in one or both of the following branches: (i) Underground and Overhead Cable Distribution: (ii) Subscribers Installations.

(Reference M3D/62959)w F).

Apply to CROWN AGENTS, M. Dept., 4 Millbank, London, S.W.t. for application form and further particulars, stating name, age, and brief details of qualifications and experience, and quoting the relevant reference.



EUROPEAN SPACE RESEARCH ORGANISATION ESRO

offer interesting positions in their Establishments

THE CONTROL CENTRE Darmstadt (West Germany)

THE TRACKING STATION Redu (Belgium)

THE LAUNCHING RANGE Kiruna (Sweden)

Candidates are required for the following positions

TF1: ELECTRONICS SENIOR ENGINEER

TF2: ELECTRONIC ENGINEER

TF3: ELECTRONIC TECHNICIANS
for Technical Facilities Section

SCA: SPACECRAFT CONTROLLERS (Senior and Junior)

ET1: ELECTRONIC ENGINEER

ET2: ELECTRONIC TECHNICIANS
for Telemetry Data processing

EN1: ELECTRONIC ENGINEERS

for Network and Communications of
Operation Group

ETC: ELECTRONIC TECHNICIANS
in Communications

HRS: ELECTRONIC ENGINEER
for Head of Radar Section of ESTRANGE,
Kiruna, Sweden

SCP: SENIOR COMPUTER PROGRAMMER

For further details please write to the

PERSONNEL OFFICE, ESTEC

Domeinweg, Noordwijk, Holland Stating for which post you wish to apply and quoting reference CC/SG-12-67

transistor television receivers

T. D. Towers, M.B.E., M.A., B.Sc., M.I.E.E., A.M.I.E.R.E.

This book covers virtually every aspect of transistors in television receivers, with examples drawn from the United Kingdom, U.S.A., France, Germany, Russia and Japan.

Although transistor sets may never entirely displace valve operated, mains-driven, large screen sets, for personal-portable sets the transistor has no rival.

194 pp. 188 illustrations.

55s net 56s 3d by post.

RADIO AND ELECTRICAL RETAILING

MUSIC TRADES REVIEW

. . . gives the reader a clear perspective of the subject and provides an important chapter on servicing methods."

ELECTRICAL AND RADIO TRADING

available from leading booksellers

ILLIFE BOOKS LTD

Dorset House, Stamford St., London, S.E.I.

^{*} For the designer, and the interested serviceman, this is a book packed with information.'

[&]quot;He (the author) has done the job so thoroughly that his book—the first in the field—is likely to remain first in the field for quite a while."

Clty and County of Bristol BRISTOL TECHNICAL COLLEGE DEPARTMENT OF NAVIGATION, MARINE RADIO AND RADAR

Applications invited for post of ASSISTANT LECTURER GRADE B IN RADIO AND RADAR Ref. No. T67/74/1

Duties to commence 1st May, 1968. Applicants should hold a First Class P.M.G. Certificate in Radio Telegraphy. Additional qualification such as B.O.T. Radar Maintenance Certificate, H.N.C. in Electronics or Electrical Engineering, Aircraft Radio Maintenance Engineer's Licence (Categories A & B) or similar an advantage.

Salary Scale: £955-£1,625 with additions for approved qualifications. Starting salary dependent upon approved experience and qualifications.

Further particulars and application forms (returnable by 29th January), from Registrar, Bristol Technical College, Ashley Down, Bristol, 7. Quoting ref.

UNIVERSITY OF NOTTINGHAM

DEPÁRTMENT OF ELECTRICAL AND ELECTRONIC ENGINEERING

EXPERIMENTAL OFFICER

Applications are invited for the above appointment to commence as soon as possible. Candidates should have a good knowledge and practical experience of basic electronic circuit techniques using both vacuum-tube and solid-state devices; they will normally be expected to have H.N.C. or equivalent qualification. Salary will be within the range of £915 to £1,525 per annum. Forms of application and further particulars, returnable not later than 29th January, 1968, from the Registrar.



We are expanding our activities In the field of television-by-wire, and need an experienced development engineer who can undertake important work on both immediate and long-term projects, involving both transmitting and receiving systems and equipment.

Good Laboratory experience and proven ability are the main requirements for the appointment, which offers very good security and opportunities for promotion to an engineer of the right calibre. All enquiries will be treated in strict confidence, and should be addressed to

The General Manager, British Relay (Electronics) Ltd.,

1-7 Croft Street, Deptford, London, S.E.8.

ELECTRONIC MAINTENANCE ENGINEERS

There are excellent opportunities in the Installation and Maintenance Division of E.M.I. Electronics Ltd., for engineers to carry out maintenance work on a wide variety of electronic equipment, including laboratory test gear, tape recorders, broadcast and studio T.V. equipment, and electronic automation equipment.

Candidates should be between 21 and 45, have had at least three years' experience of this type of work, and be willing to

Good commencing salaries will be paid, and staff conditions include a contributory pension scheme and free life assurance. Grants towards re-location expenses will be made in suitable cases.

EMUCAREERS



Applications, giving concise personal/career details to:
P. JONES - GROUP PERSONNEL DEPARTMENT - E.M.I. LTD
BLYTH RD - HAYES - MIDDLESEX - TEL: 01-573-3888 - EXT: 411

TECHNICAL/COMMERCIAL ASSISTANTS

RADIOS AND TAPE RECORDERS

A vacancy exists in the technical-commercial department of both the Radio and Tape Recorder Divisions of Philips Electrical Limited, for an assistant to the Manager.

Applicants for both these positions should be between 25 and 35 years of age and be qualified to H.N.C. or City and Guilds final standard. Membership of an appropriate professional institution would be an added advantage.

The job is basically one of liaison and communication between the commercial, financial, production and design functions. A knowledge of the Radio and Tape Recorder market, with regard to appearance, price and performance is desirable. Experience in methods of measuring expressing performance and field test reporting is essential. If you would like to know more about these positions, please write to:

E. G. Johnson,
PHILIPS ELECTRICAL LTD.,
Century House, Shaftesbury Avenue,
London, W.C.2

ELECTRONIC ORGANBUILDERS REQUIRE

TEST & INSPECTION ENGINEERS; men with sound Electro-mechanical background, valve and transistor amplifier experience, some musical knowledge an advantage. DRAUGHTSMEN with at least 5 years' Electro-mechanical and Electronic experience, minimum qualification ONC or equivalent.

These positions carry good salaries and prospects.

Applications, giving age & career details to Mr. J. Meredith, COMPTON ORGANS LIMITED, CHASE ROAD, London, N.W.10.

RADIO TECHNICIANS

A number of sultably qualified candidates are required for unestablished posts, leading to permanent and pensionable employment (in Cheltenham and other parts of the U.K. including London). There are also opportunities for service alroad.

London). There are also opportunities for service amount. Applicants must be 19 or over and be familiar with the use of Test Gears and have had practical Radisy/Electronic workshop experience. Preference will be given to cardidates who can offer "O" level and GCE passes in English language, Matha and/or Physics, or hold the City and Guilda Telecontuninations Technical Intermediate Certificate or equivalent technical qualifications.

Pay according to age, e.g. at 19—2812 at 25—21046 (highest age pay on entry) rising on 1.1.68 to at 19—2823, at 25—21,076.

Prospects of promotion to grades in salary range 21,159-21,941. There are a few posts carrying higher salaries.

Annual leave allowance of 3 weeks 3 days rising to 4 weeks 2 days. Normal Civil Service sick leave regulations apply.

Application forms available from:-

Recruitment Officer (RT), Government Communications Headquarters, Oakley, Priors Road, Cheltenham, Gios.

THE UNIVERSITY OF LEEDS

Applications are invited for the position of Electronics Technician in the department of Biochemistry. Duties will include the maintenance of electrical and electronic equipment used in all types of chemical

Qualifications: O.N.C. or H.N.C. with Electronics endorsements, City and Guilds Finals, Radar Fitter with appropriate industrial experience.

Salary within the Senior Technician range (£912-1,150) plus a qualification allowance where applicable. Apply to: Dr. T. A. Scott, Department of Biochemistry, 9 Hyde Terrace, Leeds, 2.

ENTHUSIASTS Have you considered a career in Technical Authorship? If you have sound experience in electronics or communications and ability to write clear concise English we would train applicants as Tech-The commencing nical Authors. salaries range from £1,300 to £1,700 depending on experience with the prospects of high future rewards and earnings.

Box No. 5039, c/o Wireless World

TECHNICAL ASSISTANT

Applications are invited from young electrical or electronic engineers with a live mind to work in the Group patents department of Pye of Cambridge Ltd.

The successful applicant will have a flair for describing technical equipment and be required to liaise between patent agents, inventors and legal

An attractive salary taking into account age and experience will be offered.

Please apply, giving full details of age, qualifica-tions and experience to: The Personnel Manager, Pye of Cambridge Ltd., St. Andrew's Road, Cam-

University of Salford

SENIOR TECHNICIAN

THERE is a vacancy in the rapidly expanding Department of Electrical Engineering for a SENIOR TECHNICIAN.

The successful applicant may work in a research group and be concerned with building, maintaining and operating research equipment; or in an electronic workshop, where equipment for teaching and research is manufactured and maintained.

The post will particularly appeal to those who have practical experience of a variety of electromechanical and electronic equipment and who prefer to work on their own initiative in a wide variety of fields.

The salary scale is £1,040 to £1,385 per annum for which the desirable minimum educational qualification is H.N.C. The starting point on the scale will depend on age, experience and qualifications. The post is superannuable.

Applications, giving details of age, education and experience, should be sent to the Registrar, University of Salford, Salford 5, Lancs., by 29th January, 1968, quoting reference E/99/IE.

FIELD SERVICE ENGINEER FOR PUBLIC ADDRESS EQUIPMENT AND AUDIO AMPLIFICATION EQUIPMENT

Covering London and Southern Counties. Experience Essential. Good Salary. Expense Allowance. Company Vehicle or Vehicle Allowance provided.

SERVICE MANAGER, MAGNETA (B.V.C.) LTD.. Parsons Green Lane, London, S.W.6.

WORKS Manager required for progressive company engaged in transformer winding and light electronic assembly in the South Midlands. The position should appeal to a man with some technical knowledge and the ability to obtain increased production.—Write Box W.W. 1950. "Wireless World."

RECORD COMPANY requires a qualified Sound Engineer to operate and maintain studio and disc cuttling equipment. Previous experience in the use of modern professional sound equipment and a genuine interest in music essential. Attractive salary offered commensurate with the responsibilities of this important position.—Replies to Box W.W. 1962, "Wireless World."

Maries World."

ADIO ENGINEERS required by the National Guard of Saudi Arabia. Initial contracts for one year, including six weeks paid leave in United Kingdom. Unmarried men Salary and allowances approximately £5.500 per Salary and allowances computed and though the salary salary

TELECOMMUNICATIONS TECHNICAL OFFICERS DIPLOMATIC WIRELESS SERVICE

Hanslope Park, Bucks. and Crowborough, Sussex

Several posts for men, normally aged 23 or over but well qualified younger candidates considered, for installation, modification, maintenance and operation of (a) radio transmitters and receivers, remotely tuned aerial systems, teleprinters and voice frequency telegraph equipment over a worldwide network, OR (b) very high power transmitters, receiving equipment, tape recorders, generating plant, etc., at several high power broadcasting stations.

QUALIFICATIONS: O.N.C. in Electrical Engineering, or City and Guilds Intermediate Certificate in Telecommunications (old syllabus, i.e., subject No. 50) plus Radio II, or Intermediate Telecommunications Certificate (new syllabus, i.e., subject No. 49) plus Certificate in Mathematics B, Telecommunications Principles B, and Radio and Line Transmission B, or equivalent standard of technical education, and at least 5 years' appropriate training and

SALARY (national): £983 (at 21) to £1,066 (at 23) to £1,283 (at 28 or over). Scale maximum £1,449. Prospects of promotion. Non-contributory pension.

WRITE to Civil Service Commission, Savile Row, London, W.1, for application form, quoting S/6670/67. Closing date 7th February 1968. Candidates who have already applied should S/6670/67. not do so again.

University of Wales INSTITUTE OF SCIENCE AND TECHNOLOGY CARDIFF

DEPARTMENT OF APPLIED PHYSICS M.Sc./DIPLOMA COURSE in ELECTRONICS

Applications are invited for places in the full-time one-year M.Sc./Diploma course in Electronics, commencing 30th September, 1968.

Further details can be obtained from the Registrar and Secretary, University of Wales Institute of Science and Technology, King Edward VII Avenue, Cathays Park, Cardiff, CF1 3NU. Application forms should be completed and returned to the Institute as soon as possible.

Computer Engineers

Due to continued expansion NCR require additional ELECTRONIC and ELECTRO-MECHANICAL ENGINEERS for Computer Maintenance. Posts are available for men wishing to become Site Engineers.

Training Courses are arranged for suitably qualified men. H.N.C. Electronics, City & Guilds Final or equivalent standard required. Men from Forces with radar experience welcome.

Knowledge of electronic or electro-mechanical equipment necessary. Good Pension and Bonus Plan in operation.

Please write for Application Form to The Personnel Officer.

NCR, 1000 North Circular Road, London, NW2, quoting Publication and month of issue.

Plan your future with





The Installation and Maintenance Division of E.M.I. Electronics Ltd., requires Installation Engineers. New contracts for 1968 include the complete installation of equipment for T.V. studios, and of Robotug transport systems. Successful applicants will be responsible for the planning and on-site supervision of Installation, for a wide range of commercial electronic equipment including closedcircuit T.V. systems and automated systems, in addition to those already mentioned.

Applicants should have a good knowledge of electronic equipment, and preferably some experience of installation work. A sound knowledge of basic electrical and electronic theory is necessary. Commencing salaries and staff benefits are good, and relocation grants may be made in suitable cases.

EWIGAREERS

Applications, glvIng concise career and personal details to:-

P. JONES - GROUP PERSONNEL DEPARTMENT E.M.I. LIMITED-BLYTH ROAD-HAYES-MIDDX

EMI

A FULL-TIME technical experienced salesman required for retail sales; write giving details of age, previous experience, salary required to—The Manager, Henry's Radio, Ltd., 303, Edgware Rd., London, W.2.

WEST London Aero Club invite "A" and "B" licensed engineers with capital and/or necessary equipment to commence Radio Workshop. Alternative propositions may be considered, Write full details to—White. Waitham Airfield, near Maidenhead. Berks.

A SSISTANT Editor required to work on technical books, mainly concerning radio, electronics and electrical engineering: experience of handling book or periodical, also technical MSS, and illustrations desirable, a knowledge of electrical electronics technology. Progressive post in a rapidly expanding organisation in modern offices in Feltham, Middx.—Please write to: The Managing Editor, Practical and Home Division. The Hamlyn Group, Hamlyn House, 42. The Centre, Feltham, Middlesex.

ROLLS-ROYCE

Aero Engine Division

Laboratory Assistant

We have a vacancy in the experimental services section of our Advanced Research Laboratory for an assistant to help in the construction, wiring and testing of prototype electronic and electrical apparatus and in the checking and calibration of laboratory electronics. The section provides instrumentation support to the scientific staff of the laboratory.

Applicants should have experience in electronic laboratory practice and in the wiring and testing of transistor circuits and preference will be given to candidates who have an O.N.C. in electrical engineering or equivalent qualification.

Please write for application form giving brief details of career to date, to:

Laboratory Manager, ROLLS-ROYCE LIMITED, Old Hall, Burton Road, Littleover, Derby, DE3 6FJ.





ST. LAURENCE'S HOSPITAL DUBLIN 7 (Richmond, Whitworth & Hardwicke Hospitals)

ELECTRONICS MAINTENANCE TECHNICIAN

Salary: £800 x £50-£1,200 per annum.

Applications are invited for the above position from persons holding the following qualifications:

- City & Guilds Telecommunications Technicians Certificate B Level Examination, and
- City & Guilds Electronic Servicing Certificate Final, or equivalent qualifications.

Particulars and application forms available from the Secretary to whom completed applications must be returned so as to reach him not later than 12 noon on 23rd February, 1968.

ROYAL HOLLOWAY COLLEGE (University of London)

Englefield Green, Surrey

SENIOR ELECTRONICS TECHNICIAN required to assist with design and construction of equipment used in advanced teaching and research. This appointment offers the opportunity for a wide range of interesting and nonrepetitive work. Salary on the scale £912-£1150 plus qualification allowance and London Weighting. 371 hour week. 4 weeks holiday. Applications should be made to the Secretary.

BOOKS, INSTRUCTIONS, ETC.

ANUALS, circuits of all British ex-W.D. 1939-45 wireless equipment and instruments from original R.E.M.E. i structions; §a.e. for list. over 70 types.—W. H. Bailey, 167a, Moffat Road, Thornton Heath. Surrey. CR4-8PZ.

TAPE RECORDING ETC.

SAVE on cost of Hi-Fi. See Audio Supply notice (ad ert No. 1954, Services Offered column). [1955] TAPE to disc transfer, using latest feedback disc cutters; EPs from 21/-; s.a.e. leaflet.—Deroy, High Bank, Hawk St., Carnforth, Lancs. [70]

TAPE/Disc/Tapé transfer editing duplicating, if quality and durability matter (especially with LP from your previous tapes) consult Britain's oldes transfer service. Fund raising records published for schools musical societies (tax free).—Sound News Productions, 10. Clifford St., London, W.1. Reg. 2745. [1952

SERVICE & REPAIRS

REPAIRS.—Our modern service department equipped with the latest test equipment including a wow and flutter meter and multiplex setereo signal generator is able to repair Hi Fi and tape recording equipment to manufacturers' standard.—Telesonic Ltd., 92. Tottenham Court Rd., London, W.1. 01-636 8177. [21]

FIELD AIRCRAFT SERVICES

Radio/Radar Centre, London Airport

require three additional

RADIO MECHANICS

for bench and light aircraft work. Aircraft experience not essential and suitable applicants will be considered for relevant

Apply by letter or telephone to: Mr. D. W. Griffiths, Heathrow Airport-London, Hounslow, Middlesex. Tel.: SKY 2141.

Eastern GAS

COMMUNICATIONS DEPARTMENT

COMMUNICATIONS **TECHNICIAN**

Eastern Gas is in the process of modifying an extensive mobile radio network covering a large geographical area. Due to this, it is necessary to strengthen the Communications Department by the appointment of a suitably qualified person to assist in all planning and operational aspects of V.H.F. and U.H.F. mobile radio networks.

The successful applicant will be based at the Board's Headquarters at Watford, Herts.

The salary for this position will be within the range £1,170-£1,400 per annum, with initial placing according to qualifications and experience.

Apply in writing, giving full personal particulars, and quoting reference number 4069 to Area Personnel Manager, Eastern Gas, 49 Clarendon Road, Watford, Herts., within 10 days from the appearance of this advertisement.

Research in **Opto-Electronics**

We are still building our team for work in Modern Optics, and need an experienced

Electronics Engineer

with enthusiasm for new fields of engineering. His chief duty will be to study applications of the basic research now in hand on pattern recognition and other optical information processing.

Please write to:-

The Personnel Manager (Ref. 46), Hawker Siddeley Dynamics Ltd., HATFIELD, Herts.



TELEPRINTER MECHANIC

Responsibility will initially be for the develop-ment and maintenance of logic controlled systems at locations within a 20 mile radius of Southall.

Southall.

This position will appeal to a man with a sound knowledge of Telegraphic or logic switching who seeks the opportunity to commence a career with a fast expanding Company.

Pariting Henric desirable.

mence a career with a fast expanding Company. Driving licence desirable. Our business is telecommunications. A good salary will be offered commensurate with experience. The Company has an excellent pension and life assurance scheme. Substantially reduced holiday air fares are available to most parts of the world. Please apply in writing stating details of age and experience to:

experience to:
General Manager, Personnel,
INTERNATIONAL AERADIO LIMITED
Acradio House, Hayes Road,
Southall, Middlesex.

V.H.F. WIDE-BAND AMPLIFIERS

Specification;
Bandwidth, 40-230MHz; Gain. 20DB±1.50B Max. Oright
(1 carrier) 3 volts; Input/Output Impedance 75 ohms;
19in. Rack Mounting. Two-stage Distributed Circuit.
Power Requirement, 100-250 volts 50 watts
Built to Professional Standards. Brand New and Fully
Guaranteed.

For Sale at the Reduced Price of £30.0.0. Further details Box No. 5040, c/o "Wireless World."

ELECTRONIC SUBCONTRACTORS

A subsidiary of a large American Company manufacturing high quality Electronic products has capacity available for assembly wiring or manufacture of electronic equipment.

We should be pleased to quote promptly for your requirements however large or small.

Write or telephone Mr. Brandon or Mr. Mills.

Baldwin Burns Ltd., Chesham Close, Romford, Essex. Romford 46465

TELEVISION ENGINEERS


with Management in mind

Rapidly expanding Company in CCTV requires seven senior engineers to control its Sales/Servicing operations in the London, Midlands—Birmingham, North West - Manchester, East Anglia-Cambridge, Southern—Southampton, West—Bristol, and Yorkshire—Leeds areas.
Ability to maintain one inch helical scan video VR 7003 recording machines, T/V monitors and vidicon cameras essential.

In addition to servicing CCTV installations, they will be required to promote new business in their areas. Estate car will be provided and there is a pension scheme. Salary to be negotiated and promotion for the right men guaranteed. Write

giving full details to:

Technical Director, Television Applications Ltd., 9/11 Windmill St., London, W1



Sole Distributors

Super-Electronics Ltd.

5 Violet Hill London, N.W.8

Tel. Maida Vale 8281

WW-150 FOR FURTHER DETAILS

Airborne **Electronics**

SERVICE TECHNICIANS

RCA Great Britain Limited, is an International Electronics
Company with diverse interests in the field of electronic engineering.
Our Service Division operating at A & AEE, Boscombe Down,
Wiltshire is engaged on servicing and maintaining airborne electronic
equipment, particularly AIRBORNE RADARS, ELECTRONIC
NAVIGATIONAL AIDS, and HF, VHF AND UHF
COMMUNICATIONS COMMUNICATIONS.

A number of interesting vacancies have arisen which offer excellent opportunities for developing the infitiative and furthering the career of young men between 22 and 35. They must have relevant experience preferably on the specific equipment mentioned

These positions carry monthly paid staff status with excellent fringe benefits, including three weeks paid holiday each year. A competitive salary will be paid and there are excellent promotion

Please write or 'phone for an application form to:-



Mr. A. Freemantle. Great Britain Limited, Lincoln Way, Windmill Road, Sunbury on Thames, Middlesex.

Telephone Sunbury on Thomes 85511, Ext. 105 A SUBSIDIARY OF RADIO CORPORATION OF AMERICA



new **VARI-STAT** thermostatic soldering iron

PRICE High Production Model D High Production Model D Miniature Iron 50 watt Voltage 12-250 volt Welght 1 3/4 oz. "Screw on" Bit sizes 3/32in., 1/8in., 3/16in., 1/4in. Our range also includes: Standard Instrument Model 50W Standard Instrument Model 70W High Production Instrument Model 125W Industrial Model 500W All these irons give excellent bit and ele-

Industrial Model 500W
All these irons give excellent bit and element life since the thermostat completely eliminates overheating and controls reserve heating capacity which makes possible continuous soldering without chilling of the bit. The consistent temperature makes these irons ideal for printed circuit work.

CARDROSS ENGINEERING CO. LTD., Woodyard Road, Dumbarton.

Phone: Dumbarton 2655

4 STATION INTERCOM



Solve your communication problems with this new 4-Station Transistor Intercom system (1 master and 3 subs), in de luxe plastic cabinets for desk or wall mounting. Call/talk/listen from Master to Subs and Subs to Master. Operates on one 9 v. battery. On/off switch. Volume control. Ideally suitable to moder.nise Office, Factory, Workshop, Warehouse, Hospital, Shop, etc., for instant Inter-departmental contacts. Complete with 3 connecting wires, each 66ft. and other accessories. Nothing else to buy. P. & P. 7/6 in U.K.

TERCOM/BABY AL



Same as 4-Station Intercom for two-way instant conversation. Ideal as Baby Alarm and Door Phone. Complete with 66 ft. connecting wire. Battery 2/6. P. & P. 3/6.

7-STATION INTERCOM

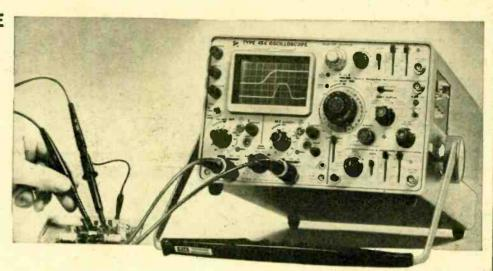
(1 MASTER & 6 SUB-STATIONS) in strong metal cabinets. Fully transistorised. 3½In. Speakers. Call on Masteridentified by tone and Pilot lanp. Ideally suitable for Office, Hotel, Hospital and Factory. Complete with 50 yards cable and batteries. Price 21 gns. P. & P. 12/6 in U.R.



Why not increase efficiency of Office, Shop and Warehouse with this incredible De-Luxe Portable Transistor TELEPHONE AMPLIFIER which en-Transistor TELEPHONE AMPLIFIER which enables you to take down long telephone messages or converse without holding the handset. A useful office aid. A must for every telephone user Useful for hard of hearing persons. On/off switch. Volume Control. Operates on one 9 v. battery which lasts for mouths. Ready to operate. P. & P. 2/6 in U.K. Add 2/8 for Battery. Full price refunded if returned in 7 days.

WEST LONDON DIRECT SUPPLIES (W.W.), 169 Kensington High Street, London, W.8 THIS IS ONE OF THE WORLD'S MOST ADVANCED OSCILLOSCOPES.

WHY NOT HELP US
MARKET OR
MAINTAIN IT?



We are looking for Marketing and Maintenance Engineers who would take pride in being part of a team providing Tektronix Products and services in a diverse and expanding field.

If you have a sound basic knowledge of Oscilloscope applications or circuitry with a pleasant telephone manner and the ability to write good letters, or a flair for repair and calibration, we would like to hear from you.

We offer pleasant working conditions, progressive salary opportunities, profit sharing and non-contributory life assurance and pension scheme.

To be considered for one of these outstanding opportunities, write to



Mr. R. M. Garrett, Field Engineering Manager,
Tektronix U.K. Ltd., Beaverton House,
Station Approach, Harpenden, Herts.

MINIATURE KEY SWITCHES. (P.O. Lever 1) Centre off. 2 c/o each way. 7/6 ea.

RE-SETTABLE HIGH SPEED COUNTER (3. × 1 × ½in.) 3 digit. 12/24/48 v. (state which), 32/6 ea. P.P. 2/6.
HIGH SPEED MAGNETIC COUNTERS (4 × 1 × 1in.) 4 digit. 6/12v. 24/48v. (state which), 6/6 ea., P.P. 1/SOLARTRON OSCILLOSCOPES. CD711S. £50 carr. 70/-;
CD643 £50, carr. 70/-; QD910 £75, carr. £5. All

manuals.

R.F. AMMETERS 3in. Rnd. 0/6 amp. 10/- ea. P.P. 2/6.

COPPER LAMINATE PRINTED CIRCUIT BOARD (8½ × 5½ × ½ ix.). 2/6 sheet, 5 for 10/-.

BULK COMPONENT OFFERS

100 Capacitors (latest types) 50pF to .5µF.
250 Resistors \(\frac{1}{2} \) and \(\frac{1}{2} \) watt.
250 Resistors \(\frac{1}{2} \) and \(\frac{1}{2} \) watt.
150 Hi-Stab Resistors, \(\frac{1}{2}, \frac{1}{2} \) and \(\frac{1}{2} \) watt.
25 Vitreous W/W Resistors, 5%.
12 Precision Resistors .1% (several standards in the standards) included).
ecision Capacitors I and 2% (several

12 Precision Capacitors I and 2% (Several standards included).
12 Electrolytics (miniature and standard sizes).
ANY ITEM 10/-, ANY 5 ITEMS £2

VENNER LIGHTWEIGHT ACCUMULATORS (1 oz. $1\frac{3}{4} \times 1\frac{3}{4}$ in.) 2 v. 1.5 a.h., 12/6 ea. (with electrolyte and

14 × 1m.) Δ v. 1.5 ann. 125 cm.

charging inst.).

CARPENTER POLARISED RELAY 18,000 turns at 4000Ω
15/- (with base). ALL Types of G.E.C./SIEMENS/
5.T.C. Sealed relays stocked.

MAINS RELAY (240 v. A.C.) 12 H.D. make contacts,
20/- ea., P.P. 2/6.

REED RELAYS (2 Herkons) S.T.C. 2426-582-15, 2 make.

10-15 volt coil, 15/- ea.
"3000" TYPE RELAYS (Ex. New Equip.) 10 for 25/-

"GOUTH REALIST (OUR CHOICE), D. 5/-.
RESOLVED COMPONENT INDICATOR (Solartron VP253-2A
Condition new, £35 (with manual), carr. 50/-.
TELEPHONE HANDSET (Type 706) 17/6 ea., P.P. 2/6.
ZENER DIODES 3 to 50 volt. 5%. 1.5 watt, 3/6; 10

watt, 5/6 ea.

BLOWER/EXTRACTOR FANS (By PAPST Motors) 4½ × 4½ × 2in. cast moulding. 450 C.F.M. Engineered to very fine limits. 50/- ea., P.P. 2/6.

THYRISTOR LAMP DIMMER/SPEED CONTROL KITS. 200 watt kit, 27/6, P.P. 2/6; 500 watt kit, 37/6, P.P. 2/6.

200 watt kit, 27/6, P.P. 2/6; 500 watt kit, 37/6, P.P. 2/6.

SILICON CONTROLLED RECTIFIERS (Thyristors) BTY87 (100r) 100 p.i.v. 12 amp., 15/e ea.; TBY91 (150r) 150 p.i.v. 16 amp., 20/e; CRS25/10 100 p.i.v. 25 amp., 30/e; CRS25/40 400 p.i.v. 25 amp., 60/e; CRS1/20 200 p.i.v. 1 amp., 5/6; CRS1/40 400 p.i.v. 1 amp., 7/6; CRS3/40 400 p.i.v. 3 amp., 10/e ea. SILICON DHODES RS20a (2/e.ea., 4 10/e doz.; RS240 3/e ea., 30/e doz.; RS280 4/e ea., 40/e doz.; RS320a (2/e.ea., 1510z)/BY100 4/e ea., 40/e doz.; RS310af (avalanche) 6/e ea., 60/e-doz.; IS413 5/e ea., 50/e-doz.; RS610, 10/e ea. RS640 20/e ea., RS812 40/e ea.; RS845 60/e ea. PRODUCTION BATCH COUNTER (BURNDEPT) BE403, Condition: New £15 ea., P.P. 20/e. OSCILLOSCOPES Cossor 1035, £17/10/e; 1049, £20; Solartron D300, £20, P.P. any unit £2/10/e. E.M.I. MINIATURE RELAYS (24v. 1 c/o) ½ × ½ × ½ in. Wt. ½ oz. 7/6 ea.

Wt. ½ oz. 7/6 ea.
TELEPHOME DESK SETS (type 706), Brand new, 95/-.,

P.P. 5/-.
SILICON BRIDGE UNITS. GEXS41 80 p.i.v. 10a., 37/6; EIIBD-RC 100 p.i.v. 10a., 37/6; GA31-A (Germ). 200 p.i.v., 2a., 20/-.
SORENSON VOLTAGE REGULATORS. Type LT-1000-2S.

225 ca.
P.C. CONNECTORS (13 way in-line), 4/6 pair.
LARGE CAPACITY ELECTROLYTICS. 2,000 μF. 150v.;
4,000 μF. 90v. 7/6 ca. 6,300 μF, 63v.; 10,000 μF 30v.;
16,000 μF 15v.; 25,000 μF 15v. 10/- ca. All 4½ ×21.
screw terminals. P.P. 1/- ca.
SPEAKER BARGAINS. E.M.I. 13×8in. with double
Tweeters 15 ohm, 65/-, P.P. 5/-. As above less
tweeters 3 or 15 ohm, 45/- ca., P.P. 5/-.
FANE 12in. 20 watt (Dual Cone), 95/-, P.P. 5/-.
PHASE SENSITIVE VOLTMETERS (Solartron UP250/253)
465.

TRANSFORMERS L.T. 50v. at 5 amp. 19-0-19v. 1 amp.

25/- P.P. 5/-.
TRANSFORMERS H.T. 625-0-625v. at 110 m.a., 6.3v. at 2a., 6.3v. at 3a. c.t. Parmeko Neptune series, 35/-. P.P. 5/-.

ELECTRIC SLOTMETERS (1/-) 25 amp. L.R. 240v. A.C.,

85/- ea., P.P. 5/-. QUARTERLY ELECTRIC CHECK METERS, 40 amp. 240v.

A.C., 20/- ea., P.P. 5/-.

TRANSISTOR POWER SUPPLY, 2×12v. at 250 m.a. 240v. 50 c/s. input, 25/- ea., P.P. 5/- (made by E.M.I.).

STEP-DOWN TRANSFORMERS. PRI. 200/250v. Sec. 1. 115v. at 1.25 amps.; Sec. 2. 25v. at 5 amp., 25/- ea., P.P. 5/-.

PATTRICK & KINNIE

81 PARK LANE, HORNCHURCH, ESSEX

Tel.: ROMFORD 44473.

DIOTESTER IN-CIRCUIT TRANSISTOR TESTER



THE DIOTESTOR detects faulty diodes and transistors when still in circuit without need for unsoldering.

BRITEC LIMITED

17, Charing Cross Road, London, W.C.2 Tel: 01-930-3070

WW-152 FOR FURTHER DETAILS

MISCELLANEOUS

METALWORK, all types cabinets, chassis, racks. etc. to your own specification, capacity available for small milling and capstan work up to 1in bar. PHILPOTT'S METALWORKS, Ltd., Chapman St., Loughborough.

ARTICLES FOR SALE

Reg. 2745 (London).

SOLARTRON CD568 Oscilloscope, Bandwidth
5Mc/s. variable t/b delay, £25.—Hicks, Dartford
[200] 5Mc/s, vari 26687, evenings.

TEST sets 219. mains operated, 30/-, carraige £1, amplifying units 505 for spares, containing 10 rollves, EF70. EF73. etc., transformers, pots, etc.; 5/-; carriage 7/6; Vibrators, 12-volt 4-pin, new and boxed, 2/-, post 1/-,—"The Harlequin." Wigton. [201]

boxed, 2/-, post 1/-,—'The Harlequin.' Wigton Cumberland.

B.C.2. TV. RADIO, TAPE REC. SERVICE SPARES. UHF/625, modify your set to B.B.C.2. Manufacturers conversion kits & tuners, list available. Philips 625 conversion kit. new. including 7 valves & circuit. 64/18 6 (less valves 39/6), p/p 67. GEC/Sobell Dual 405/625 IF amp and output chassis. new. incl. circuit 36/6. p.p 4/6. Ferguson 625 IF amp chassis. new. incl. 6 valves 55/- (less valves 17/6), p/p 4/6. New UHF tuners. Incl. valves 32/6 (less valves 12 6) or transistorised 70/-, p/p 4/6. New VHF tuners. New UHF tuners. Incl. valves 32/6 (less valves 12 6) or transistorised 70/-, p/p 4/6. New VHF tuners. GEC transistorised 70/-, M., Philips, Dual standard. Brayhead 3003 30/-, Cyldon C 20/-, K.B. 16Mc/s or 38Mc/s 40/-, p/p 4/6. Many others available. Piteball tuners, push button tuners. used. 17/6. p/p 4/6. TV Signal Boosters. transistorised. Pye Labgear Bl/B3 and UHF battery 75/-, UHF mains 97 6. UHF masthead 105/- post free. L.O.P.Ts. scan coils. frame output transf., mains droppers. etc., for all popular makes. CRTs 14, 17, 19 inch from £4 5 (callers only). Tape recorder belts. heads, motors, etc. Salvageed components. largee selection transformers scan coils. turrets, etc. Enquiries invited. C.O.D. despatch available.—MANOR SUPPLIES. 64. Golders Manor Drive. London. N.W.11; callers, 589b. High Hoursday 1 p.m. [60]

EXCLUSIVE OFFER

PERMANENT OR TRANSPORTABLE STEEL 60-FOOT AERIAL TOWERS

As supplied to **British and other Governments**

* Unique design

* Scientific Construction having the following remarkable features.



*Entirely sell supporting, requiring no cupy, stays, ionudations, pickets or spikes or any attachment to ground.

*Fitted with step ladder to the top and balcony with railings all round (you can wall right round the top with betti bands free).

*12 leet square at base tepering to 6 leet square at top they are quite safe when stebject to gale force winds and will accept 30 square free superficial area on top at force of 60 mp.h. They require ground area of 20 leet square.

*Will support up to 2 tons of equipment on top, the whole tower can be completely some of the same time.

*Can be completely erected and dismattled by 3 men.

*Breaks down low freesport by 2 ton freesport by 2 ton freesport by 2 ton freesport by 2 ton.

mantled by 3 men.

Breaks down lor
transport by 2 ton
small loose parts, no note or botts to get lost or damaged;
all screws and adjustments are fully protected from cust
and so designed to be free from damage when rareported or left loose on the ground.

Footproof—the Tonge capable heaviers

ported or left toose on the ground.

Foolproof—the Tower cannot be effected if not assen bled correctly. No addited labour is required and no ajectal tools are necessary.

Can be raised and lowered, erected and dismantled and removed as many times as destred.

Everything necessary for the complete lower to put into use and raised and lowered is provided; ful rawings and instructions.

These fine Towers were made in England by B.I.C., and cost the Government £2,200 each. They are BRAN 1: EW and in maker't original packing. You can see one rected at our premises.

Cost £2,200 **Price Brand New** £345

:0-page list of over 1.000 different items in stock available-keep one by you.

*Uniselectors 10 Bank 25 Way	£1 15
*7 Track Tape Beaders	£12 10
★7 Track Tape Punches	£12 10
#6ft, Enclosed Rack Cabinets	£25 0
+T-200 Panadaptors 456/470 Ke/s	£30 0
A-1 Multi-core Cable Testers 2 Kv.	£40 0
* Narda 500 w. Ultrasonic Cleaner	£85 0
* Sliding Shelves rack mounting	£3 0
* Magnetic Recording Wire, -br, reel	£2 0
#3M Video Recording Tape, in	£5 10
* Marconi S.S.B. Receivers HR-22 2/32 mc/s.	£80 0
★R.C.A. 420 Mc/s Yagi 5 el. Beams	£2 10
★ Model 15 Teletype Page Printers	£29 10
Model 14 Teletype Tape Readers	£25 0
Model 14 Teletype Reperforators	£25 0
*R.C.A. 25 watt Projector Loudspeakers, range	450
1 mile	£14 10
Metro-Vickers Vacuum Pumps 230 v. A.C.	£22 10
Precision Mains Filter Units	10
★E.M.I. Recording Bridges	£12 10
Avo Geiger Counters	27 10
Philo W.S. No. 43 Transmitters 350W	£75 0
	£45 0
★E.M.1. 3794 Waveform Monitors on trolleys	£12 10
★ Motorola 6 v. Mobile Trausmitters 30/40 Mc/s	15
#Pen-type Personal Dosemeters	£7 10
Monitor Type 56 and Power Units	€45 0
*Marconi TF 1053 Noise Meters	140
*AN/UPM-17 Spectrum Analysers 10/16000	P.U.R.
Mc s	a . O . It .
★ AN/URM-33. 34, 35 Signal Generators 1000/	P.U.R.
8000 Mc/s	F.U.R.
Carriage evers at cost on all above.	

We have a large quantity of "bits and pieces" we cannot list—please send us your requirements—we can probably help—all enquiries answered.

P. HARRIS ORGANFORD - DORSET

WESTBOURNE 65051

OSMABET LTD.

WE MAKE TRANSFORMERS. 0-110-200-220-240 v. A.C. up or duwn, fully shrouded, fitted terminal blocks, 50 w. 22/6; 75 w. 27/6; 100 w. 32/6; 100 w. 32/6; 200 w. 55/-; 300 w. 70/-; 400 w. 85/-; 500 w. 120/-; 600 w. 135/-; 1,000 w. 160/-; 1,500 w. E12; 2,000 w. £17; 3,000 w. £21, 4,000 w. £25.

MAINS ISOLATION TRANSFORMERS. Input 200-240 v. A.C. 1: 1 ratio, 100 w. 70/-; 200 w. 110/-; 500 w. 25/0/-.

MAINS TRANSFORMERS. Input 200-240 v. A.C. TX1 425-0-425 v. 250 mA., 6.3 v. 4 a. ct. 0-5-6, 3 v. 3 a. 110/-; TX2 250-0-250 v. 150 mA., 6.3 v. 4 a. ct. 0-5-6, 3 v. 3 a. 110/-; TX3 250-0-300 v. 120 mA., 6.3 v. 4 a. ct. 0-5-6, 3 v. 3 a. 110/-; TX4 45-0-40 v. 1 a. 50/-; TX8, 250-0-250 v. 55 mA., 6.3 v. 4 a. ct. 0-5-6, 3 v. 3 a. 50/- TX7, 45-0-45 v. 1 a. 50/-; TX8, 250-0-250 v. 150 mA., 6.3 v. 4 a. ct. 0-5-6, 3 v. 3 a. 60/- XIX. 100/-; TX9 property of the state of the

50-6-30 V. A.C. 1a. 40/s.
HEATER TRANSFORMERS. Prim. 200-250 v. A.C.; 6.3 v. 1.5 a. 9/6; 6.3 v. 3 a. 45/s; 6.3 v. 6 a. 25/s; 12 v. 1.6 a. 15/s; 12 v. 3 a. 25/g; 12 v. 0.5 a. 7/6; 24 v. 3 a. 50/s; 24 v. 6 a. 70/s; 24 v. 8 a. 110/s; 24 v. 12 a. 140/s.
Comprehensive range of trainformers and chokes etocked. Carriage extra all transformers from 3/6 to 7/6 each.

TRANSFORMERS WOUND TO YOUR SPECIFICATION

POWER PACK, input 200/240 v. A.C., nominal output 12 v D.C., capacitor smoothed, bridge rect., 500 mA., 37/6, P.P. 2/6. D.U. capacitor smoothed, bruge received min., 6/10. A.C., output 9 v. B.C. 130 mA., PPS 45:; PPS 15 mA. 17/6, leaster s.a.e. BULK TAPE ERASER, and head demagnetiser, 200/250 v. A.C., suitable any size spool, any type head, 35/-, leaster s.a.e.

LOUDSPEAKERS, new stock, faimous make, full range available, all less 20% list, heavy duty 15 or 25 watt. 3 or 15 ohms list 105/-; 35 watt 15 ohms 168/-. Carriage 5/6. Lists s.a.c.

AUTOCHANGERS. Garrani, I/cartridge 1,000 100/-; 2000 110/-; 3000 130/-; B8R Super Silm UA25 w/cartridge. 1.00/-. All brand new, carriage 7/6 each.

CONDENSERS. electrolytic. 2.500/50 v. 5/8; 6000/15 3/6; 1000/25 2/6; 100/450 v. 3/8; 100 × 400/275 v. 3/6; 100 × 200/350 v. 4/6; min. postage 1/6.

FLUORESCENT LOW VOLTAGE LIGHTING, input 6, 12, 24 v. D.C. Extensive range of fluorescent fittings and inverters.

S.A.E. all enquirles please. 46, KENILWORTH ROAD, EDGWARE, MIDDX.

Tel.: STOnegrore 9314.

You are interested in Radio and T.V.?-Why not

PUT SOME LETTERS AFTER YOUR NAME

You can rapidly qualify in your spare time by means of an absorbingly interesting Chambers Postal Course. We offer expert and highly personal training backed by a "SATISFACTION-OR-MONEY-BACK" Agreement. Over 75 years' experience thousands of successes.

FREE 100-PAGE GUIDE




Choose from hundreds of Courses-Practical Radio (apparatus supplied). Radio & T.V. Servicing, Applied Electronics, P.M.G. Cert., City & Guilds, R.T.E.B., A.M.I.E.R.E., Radio Amateurs Exam., etc. Send today for the informative 100-Page Chambers Guide To Success-FREE. (Please state Career, exam. or subject of interest).

Chambers College

(Dept. 855F) 148 Holborn, London, E.C.1.

ADJUSTABLE HOLE & WASHER CUTTERS



Write for illustrated brochure of our full range with straight or Morsetaper 1-4 or Bitstock shank


AKURATE ENGINEERING CO. LTD. Cross Lane, Hornsey, London, N.8
TEL FITZROY 2670

WW-153 FOR FURTHER DETAILS

TO INSERT AN ADVERTISEMENT IN THE CLASSIFIED SECTION

TELEPHONE WIRELESS WORLD WATERLOO 3333 **EXT. 210**

Quartz Grystal Units



you can DEPEND

Write for illustrated Brochure &

THE QUARTZ CRYSTAL CO. LTD.

Q.C.C. Works, Wellington Crescent, New Malden, Surrey (MALden 0334 & 2988)

WW-154 FOR FURTHER DETAILS

AMERICAN

TEST & COMMUNICATIONS EQUIPMENT

AN/APN-9 Loran Receiver Indicators, suitable for navigation or Scope conversion, price from £5. S.A.E. for details.

AN/ARC-33 Transceivers 225/399.9 Mc/s. AN/VRC-19 F.M. Transceivers. 152/174

AN/URC-4 & AN/URC-11 "Handy-Talkies" AN/ARN-6 & AN/ARN-44 Compass Receivers AN/TRC-8 U.H.F. Radio Relay Sets. AN/FPN-13 X band Radar Beacons. CU-168/FRR 2/32 Mc/s Antenna Couplers. AN/PSM-2A "M.gger" Insulation Testers 500V 0-1,000 Meg.

AN/URM-30 Test Set for AN/URC-4s. AN/PSM-6 Multimeters 1K-20 kΩ/PV. AN-URM-61 Signal Generator 1.8/4 Gc/s.

TS-47 Test Oscillator 40/500 Mc/s. £25 T-216/GR Xtl Synthesizer Signal Generator 225/399.9 Mc/s.

AN/UPM-11A X Band Range Calibrators. AN/USM-24A Measuring Oscilloscopes. Signal Generators 75 Kc/40 Mc/s. TS-413C/U

TS-497B/UUR Signal Generator 2/400 Mc/s. TS-147A/UP Radar Test Sets.

TS-917A/CG (Stelma TDA-2) Telegraph Dis-

tortion Analysers.

ME-22/PCM Decibel Meters-45/+25 DBM
Tektronix 541, 543 & 545 spare Tubes Type
5BHP2A. Price £14.

NEW GENERAL CATALOGUE AN/103 1/-

SUTTON ELECTRONICS

Salthouse, Nr. Holt, Norfolk. CLEY 289.

PHOTO ELECTRIC CONTROL SYSTEM

Comprises a light source unit with optional Infra Red litter and lens system to force the light. Also a photo-electric Relay control unit. Both housed in metal cases for bench of itelay control unit. Both housed in metal cases for bench or wall mounting, sensitivity control, mains on-oil swheh, Works from 230/240 v. A.C. Mains. Can be used as a simple on-off switch by breaking the beam of light (invisible if Infra Red filter is used) and as such it will operate as a burgiar naturi, or will open doors, etc. Also in conjunction with a counter or other equipment it will perform many functions in the factory or warehouse.

F.M. WIRELESS MICROPHONE

94-104 Mc/s. Transistorised. Operates from 9 v. battery. Complete with additional List £12/10/- £6.15.0 ONLY

These cannot be operated in U.K.

TRANSISTORISED FM

TÜNKER

TEANNISTOR HIGH
QUALITY TÜNER, 812E
ONLY 61n. × 41n. × 21n.
3 LF. stages. Double
tuned discriminator, Ampleout
put to feed most
ampliforn. Operates on
9 volt battery. Coverage
88-108 Mol-9. Ready built
ready for use. Fantastic
value for

value for £6.17.6

LOUDSPEAKERS. 2"9/6 40 ohm, 21° 80 ohm, 7/6
12° TWIN CONE 10 35/watt, 15 or 3 ohm
TWEETER 16 ohm 29/6
CROSSOVER NETWORK ADAPTOR. Printed circuit by, with full £5.19.6

8 TRACK 39/6 pair

BSR TAPE HEADS MALL 4 TRACK 39/6 pair

REFLEX CONE TYPE WATERPROOF SPKR. 5 watt, 3 ohm, 300-16,000 c/e PA & Music Relay 44.5.0

MULTIMETERS

S.A.E. for full selection and S.A.B. for full selection and bargain offers in Multi-meters, Radios, Baby Alarms, Intercoms, Walkie-Talkies, and Rectifiers. All Post Free. C.O.D. 3/6.

32/-

DURHAM SUPPLIES

175E Durham Road, Bradford 8, Yorkshire

SLYDLOK FUSES 15 amp. 230 v. D.C. 440 v. A.C. 1/6 ea., 15/- per doz.

HEADPHONES. Balanced armature. DLR5. Brand New. 9/6 pr. Moving coil type, with ear muffs for noise excluding. 12/6 pr. Same fitted with moving coil mike, 17/6 pr. Carbon hand mike. 7/6 each. P. & P. 2/each item. No. 10 Assembly Headsets and Mic., moving coil. 17/6 ea. P. & P. 2/6.

TANNOY LOUDSPEAKERS, Re-entrant type, ideal for public address, enclosed in waterproof wooden case, complete with steel baffle designed to produce directional reproduction at 5 watts. 7.50. 27/6 each.

Carr. 5/-.

SMALL GEARED MOTORS. 12-24 v. D.C., reversible, with gears attached 15/- ea.; with blower attachment, 12/6 ea.; with fan assembly, 12/6 ea.

TRANSMITTER. BC 625, part of T/R SCR522. For spares only. Chassis only. Complete with valves except 832s and Relay. 21/- ea. Carr. U.K. 4/-.

SIEMENS HIGH SPEED RELAYS. H96B type, 50 +50 ohms. 6/- ea.; Type H69D, 500+500 ohms. 6/- ea.; Type H96E, 1,700+1,700 ohms, 7/3 each. Carr. 1/-.

6/- ea.; Carr. 1/-

b/* ea.; 1 ypc Hybe, 1,700+1,700 ohms, 1/3 each. Carr. 1/**.

"TELE L" TYPE FIELD TELEPHONES. These telephones are fitted in strong steel case complete with Hand Gen. for calling each station. Supplied in new condition and tested. 70/* per pr. Carr. 7/6.

POST OFFICE TYPE RELAYS. 3,000 sers. 2 c/o. 2 m., slugged coil 140 ohms; 2 c/o, slugged coil 500 ohms. All at 6/* each. Carr. 1/**. 3,000 Type, by Ericsson Telephones. 2 1,000Ω 4 c/overs 10/* ea.; 500Ω 4 c/overs, 10/* ea. 2,000Ω 4 c/overs 10/* ea.; 500Ω 4 c/overs, 10/* ea. P. & P. 1/* ea.

MORSE KEYS. No. 8 assembly complete with leads, terminals and cover, 6/6 each. Carr. 2/**.

VIBRATORS. 6 v. 4 pin; 12 v. 4 pin; 12 v. 7 pin. Syn. All 6/* each. Carr. 1/**. ELECTRO MAGNETIC COUNTERS. Register up to 9999, coil res. 300Ω 5/* each. Carr. 1/**. Exequipment.

ELECTRIC PRIMING PUMPS. AMERICAN SURPLUS. 24 v. D.C. Overall size $7 \times 2\frac{1}{2} \times 2\frac{1}{2}$ in. 7 G.P.H. Brand New. 37/6 each. Carr. 2/-. P.O. TYPE DESK TELEPHONES. Type 162CB, no bell or ringing dial, black only. Brand new, boxed, 27/6. Carr. 2/6 each.

21/6. Carr, 2/6 each.
P.O. TYPE TELEPHONE HAND GENERATORS.
30. TYPE TELEPHONE HAND GENERATORS.
MODULATION TRANSFORMERS. 150 watts, suitable for pair 813s, driving 313s. Size 6in. x 5in. x 3½in. Brand new, boxed. Price 27/6. Carr. 4/6.
MEGGER INSULATION TESTER 500 v. J. with Contest range from 0.1 ohm to infinity. Bakelite case with hand gen. £9 ea. Carr. 5/6. 2 ranges, ex-Hoover stock.

CUT OUT. 12 v. or 24 v. operation. Heavy duty silver contacts (5c 849), 7/6 ea. Carr. 1/6.

CUT OUT. 12 v. or 24 v. operation. Heavy duty silver contacts (5c 849), 7/6 ea. Carr. 1/6.

LIGHTWEIGHT HEADSET (part of "88" W. Set Equipt.) complete with Boom mic., carbon made to highest Ministry Spec. Moving coil earpieces. Our price 35/- set. Carr. 3/-. Also Super Lightweight hand set, 17/6 ea. Carr. 3/-. Also Super Lightweight hand set, 17/6 ea. Carr. 3/-. CENERATORS. Type P3, ex-Air Ministry, £9/10/- ea. Carr. 10/6.

YURA MINIATURE RUSSIAN TRANSISTOR RADIOS. Med. wave, complete with rechargeable merc. batteries and 2 spare batteries and charger, leather case, only 65/-. P. & P. 2/-.

P.CR. 12 v. VIBRATOR POWER PACKS. Brand new, 22/6 ea. P. & P. 5/-.

CONDENSERS. Paper, Sprague .1 mfd. 500 v., 5/-doz. 1 mfd. 1,500 v. 7/- doz. (incl. P. & P.).

HEAVY DUTY TERMINALS. Ex-equip. Black only will take spade terminals and wander plug. 1/6 pr. 15/- doz. pairs. P. & P. 1/6 ea. doz.

11FT. WHIP AERIALS. 6 Section. Copperised steel and painted. Dia. § -\$in. Complete with moulded base 2½ x 3½n. 12/6 complete. P. & P. 2/6.

FATIGUE METERS. 24 v. D.C. Consisting of 6 x 496D Relays. 500-5002L. 6 x 30002 Electro Mag. counters, etc. £3/10/- ea. Carr. 4/6.

AUTO TRANSFORMERS (AMERICAN). 3kVA. 220/110 v. Hand regulator provides 7 taps. Size 12 x 12in. Wt. approx. ½ cwt. £12 and 10/- carriage.

S.A.E. all enquiries.

SAF all enquiries.



Tel. BIRKENHEAD 6067 Terms Cash with Order ALL GOODS GUARANTEED

ALL GOODS GUARANTEED
CONVERTOR/BATTERY CHARGER. Input
12 v. D.C., output 240 v. 50 c/s. 170 watts
Input 240 v. 50 c/s., output 12 v. 5 amp. D.C. Fully
fused with indicator lamps. Size 9½ x 10 x 4½in.
Weight 19 lb. An extremely compact unit that will
give many years reliable service, supplied with plug
and leads. Only £4/10/-. P. & P. 15/-.
DEKATRON SCALER/TIMERS. Various models
from £6 to £12. Also available Ratemeters from £14.
Write for details.

FRANSISTORS—Not remakes.

TRANSISTORS—Not remakes.

ACY 19 Mul. 4/- ea. 25301 Tex. 4/- ea.
BCZ II Mul. 4/6 ea. 25701 Tex. 4/- ea.
BCZ II Mul. 4/6 ea. 25702 Tex. 4/6 ea.
4/6 ea. 4/6 ea. 25702 Tex. 4/6 ea.
4/6 ea. 4/6 ea. 4/6 ea. 4/6 ea. MA393 3/6 ea. 2SO18 Tex. .. 7/- ea.

VALVES DL92/94 3/- ea. 12SN7/B36 2/- ea. 6CH6 3/6 ea. 6BR7 6/- ea. 3/- ea. 6\$N7 2/6 ea. 12AT7 2/- ea. E180F 8/6 ea. 3/6 ca. 2D21 ...

COUNTER TUBES GCI OB: 12/6 ea. Trigger tubes CV2224/GI/371K 15/- ea. GTE175M 8/- ea. BROOKS CRYSTALS. 500kc/s: 2, 5, 10 mc/s., 10/- ea. RELAYS

RELATS

American miniature gold contacts, 4 pole co 48 v.

Brand new boxed \$66 ea.

Carpenters type 51A1/50. Brand new boxed \$66 ea.

3000 Series 5 k/ohms, 2 pole make, HD contacts \$66 ea.

Siemens sealed HS, 48 v., spco type H96E, 3/e ea.

American miniature 4-pole co 12/24 v. 200 ohms.

sealed 5/6 ea.
FRACTIONAL H.P. MOTORS. 240 v. 50 c/s.
FRACTIONAL H.P. MOTORS. 240 v. 50 c/s.
Brand new. Ideal models, fans, etc. 8/6 ea.
TRANSFORMERS. All 200/250 Inputs, tapped
0.6-(12-18, 3 amp. 15/- ea. 7 amp. 30/- ea.
H.T. TRANSFORMERS, e.g., 450-0-450, 250 mA.
3 x 6.3-3 amp. 1 x 5 v. 2 amp. Potted Parmeko/
Gardiners, as new 50/- ea. Write stating requirements.
NEW DIODES. Mullard genuine OA81, 1/6 ea.
CV448/455. I/- ea.

NEW DIODES. Multard genuite CV448/425, I/- ea. METROSILS. Ideal pulse suppression 2/- ea. EHT CONDENSERS. 7.5 kv. working, with clips. 0.1 mfd. 5/6 ea., 0.25 mfd. 8/6 ea. Cash with order. Post paid over 10/-.

CHILTMEAD LTD.,
22 Sun Street, Reading, Berks.

FOR SALE

E.M.I. RE.404 Studio Stereo/Mono Mixing Console transistorised throughout.

10 Channels (5 left and right).

Complete with presence filters. Tone Controls and provision for M.S. & A.B. working with spreader facility.

Fully isolated Monitor System incorporated. Manufactured in 1962. Price £1,250.

Enquiries to:

CALAN ELECTRONICS LTD.

Croft Street, DALKEITH, Scotland. Phone: DALKEITH 2344

GODLEYS

SHUDEHILL, MANCHESTER 4


Telephone: BLAckfriars 9432

Sole Manchester Distributors for world famous BRYAN AMPLIFIERS

Agents for Ampex, Akal, Ferrograph, Tandberg, Brenell, B & O, Vortexion, Truvox, Sony. Leak, Quad, Armstrong, Clarke & Smith, Lowther, Fisher. Goodmans, Wharfedale, Garrard, Goldring, Dual, Decca. Record Housing, Fitrobe, G.K.D., etc.

Any combination of leading amplifiers and speakers demonstrated without the slightest obligation.

MODULAR CONSTRUCTION -ADD TO BASIC CAMERA AS REQUIREMENT ARISES



TYPE A OSCILLOSCOPE CAMERA

- * VIEWING SYSTEMS INCLUDE PARALLAX-FREE VIEWING DURING EXPOSURE
- * ADAPTORS FOR ALL POPULAR SCOPES
- ★ LENSES f1.5, f1.9, f2.8, f3.5. CHOICE OF OBJECT/IMAGE RATIOS
- * ACCESSORIES INCLUDE SOLENOID OPERATION AND DATA RECORDING
- * FILM BACKS: POLAROID ® 10 SECOND PRINTS: ROLL, PACK, OR CUT FILM ALL CONVENTIONAL PHOTO MATERIALS INCLUDING 35 mm.
- Registered trade mark of Polaroid Corp. U.S.A

TYPE A. Illustrated; other types available

Full details will be gladly supplied on request

TELFORD PRODUCTS LTD

DAVALL PRODUCT

4 WADSWORTH ROAD, GREENFORD, MIDDX.

Tel: 01-998 1011 MEMBER OF BENTIMA GROUP.

WW-155 FOR FURTHER DETAILS

WORLD RADIO & T.V. HANDBOOK

1968 ED. 42/-P. & P. 1/-

RADIO HANDBOOK by Editors and Engineers, new 17th ed. 84/s. P. & P. 4/6.
ELECTRONIC COUNTING, CIRCUITS,
TECHNIQUES, DEVICES by Mullard, 27/6. P. & P. I/-.
TAPE RECORDER SERVICING MECH-ANICS by Schroder, 21/-. P. & P. I/-.
COLOUR T.V. TRAINING MANUAL by Oliphant, 40/-. P. & P. 4/6.
COMPUTER DICTIONARY AND HAND-BOOK by Scal 80 1 P. B. D. BOOK by Sippl, 90/-. P & P. 4/6.
SYNCHROS AND SERVOS by Brite Training SYNCHROS AND SERVOS by Brite Training and Retraining Inc. 35]. P. & P. | I/-. ELECTRONICS HOBBIES MANUAL by Standard Telephones, 10/6. P. & P. | I/3. TRANSISTOR SUBSTITUTION HANDBOOK, new 7th ed., 15/-. P. & P. | I/-.

Where possible 24-hour service guaranteed.

UNIVERSAL BOOK CO.

12 LITTLE NEWPORT ST., LONDON, W.C.2

(Leicester Square Tube Station)

R ADIO/ELECTRONIC Retailers advised to send for periodic lists of new/surplus spares and components; good profits.—Details from Box W.W. 202. "Wireless World."

"Wireless World."

QUANTITIES of Barretter valves, CL35, CY31 and CCC, wanted, new and boxed; have for exchange new 6AQ5, EL84, 6BR7 and ECCS valves, or will buy for cash.—Harringay Photographic, 435, Green Lanes, London, N.4. 01-*405 5241.

SOUND recording equipment (professional), including mixers and spares, Ampex 550 portable recorders, power packs, etc., surplus to requirements major London Studio; s.a.e. for lists.—Box www 1965.

"Wireless World."

Better deal for cash customers. We deserted.

Wireless World."

A Better deal for cash customers. We do not provide interest Tree credit but offer a generous discount of 15% for cash. Equipment despatched brand new in sealed cartons on receipt of remittance with order. Agents for all leading makes. Demonstrations, service guidance.—Write or 'phone. Callers welcome. Open all day Saturday, Thursday half day.—Audio Services. Ltd., 82. East Barnet Rd., New Barnet, Herts. Tel. Barnet 6805.

ARTICLES WANTED

GLASS working machinery, regunning plant, vacuum pumps, gauges, spares, plant, etc.—Tel. Mr. Barrett. 01-654 6470. [1963

WALVE voltmeter—2 millivolts to 30 volts. Marconi.
Dawe or Advance model preferred. Also Roband
R050A Oscilloscope for Video Servicing.—01-472 2110

WANTED, all types of communications receivers and test equipment.—Details to R. T. & I. Electronics. Ltd.. Ashville Old Hall, Ashville Rd.. London. E.11. Ley. 4986.

NEW GRAM AND SOUND EQUIPMENT

GLASGOW.—Recorders bought, sold, exchanged cameras, etc., exchanged for recorders or vice-versa.—Victor Morris, 343, Argyle St., Glasgow, C.2.

BUILDING A "SCOPE"

Indicator unit type 10Q53. One of the finest units to appear on the surplus market, modern manufacturer, 10.B.7.G. and 3.10, valves, built in E.H.T. unit producing 3kV to a modern version of the 5in. V.C.R.517 tube, brilliance, focus, X and Y shift. Controls on front panel, circuit diagram supplied. Ideal for conversion to an oscilloscope. Size of unit 7in. × 7½ in. × 19in. long. Used but good condition 60/-, carriage 19/-. Circuit diagram sold separately, 3/9, Post Free.

New Catalogue No. 17. Government and manufacturers surplus. Also new components, 3/- post free.

RADIO CONTROL

RIGHTON

PAMOUS NO. 19 SET TRANSINECESIVER.
Covers 2-8 Mc/s in 2 bands. 11 valve supernet transactiver including 80 TP.A. Power regs. LT 12 v. E.T. rec. 270 v. E.T. transait 500 v. D.C. Slightly used, 55/s. Selected condition. 85/s-. All 19 set ancillary parts available.
No. 31. TRANSCRIVER VHF, 40/48 Mc/s. Tunable. 90/60/4\$ volts battery operation, 70/s.
No. 83. TWO-WAY RADIO. 40/42 Mc/s. Crystal controlled. 4 diannel. 50/s each.

No. 88. TWO-WAY RADIO. 40/42 Mc/s. Crystal controlled. 4 channel. 50/- each. No. 38. TWO-WAY RADIO. 7-9 Mc/s. Tunable. 40/- each. Trystal controlled. 12 v. D.C. operation. £7/10/- No. 82. TRANSMITTER RECEIVER, 1.6-10 Mc/s. Tunable or crystal controlled. 12 v. D.C. operation. £18/10/- R.C.A. C29 TRANSMITTER RECEIVER, 2-8 Mc/s. Complete station. Brand new. 12 or 24 v. D.C. operation. £19/10/- No. 52 RECEIVER, Pew left. Used (serviceable). £7/10/- TUBULAR STEEL TELESCOPIO AERIAL MASTS. 20ft. 4 section, 70/-, 32ft. as above with 12ft. whip. 80/-. 34ft. 6 section, 90/-.

6 section, 90/-.

MAKE YOUR OWN AERIAL MAST!

Set. Sin. 2in, dia. interlocking steel sections (7 sections make 26ft. mast). 20/- per section. NYLON GUY ROPES. with semi-automatic tensioner. 33ft..

NYLON GUY ROPES, with semi-automatic tensioner. 33ft. 6(6. 50ft. 7/8. 60ft. 8).

CLASS 'D' WAYEMSTEE. 92/6.

CLASS 'D' WAYEMSTEE. 92/6.

ROTARY TRANSFORMERS BY HOOVER. 12 v. D.C. input. Output 250 v. D.C. at 125 ma.. 25/-. 12 v. D.C. input. Output 490 v. D.C. at 66 ma.. 25/-. 72 v. D.C. input. Output 440 v. D.C. at 66 ma.. 25/-. 12 v. D.C. input. Output 250 v. D.C. at 66 ma.. 25/-. 12 v. D.C. input. Output. A fance. 1.2-10 Mc/s. 30/-. R.F. ANTENA TUREE REAPHORES. Soft rubber earpads. 19/6. D.L.R. BALANCED ARMATURE HEADPHORES. 12/6.

HEADSET WITH BOOM MICROPHONE. As used with 88 Set. 22/6.

22:6.

MOVING COIL HEADPHONES AND MICROPHONES. 21:6.

MOVING COIL FIST TYPE MICROPHONE. 17:6.

MOVING COIL FIST TYPE MICROPHONE. 17:6.

TELE "F" STES. High Power No. 1. Mk. II. with amplifier.

New and unused. 70:/- cach: or less amplifier. 55:/- cach

ALL ITEMS CARRIAGE PAID MAINLAND ONLY Lists giving fuller details of these and many other surplus bargains, 2/-. S.A.E. all enquiries (Please

print clearly). A. J. THOMPSON (Dept. WW)

Eiling Lodge ' Codicote, Hitchin, Herts. Tel.: Codicote 242

CURSONS TRANSISTORS ALL GUARANTEED

1/- each. BAY31, BAY50, DK10, OA70, OA81. 2/- each. XAI01, XAI02, OC71, OC72, OC81, OC81D, OC44, OC45, GET16, FST3/1, ACY22. 3/- each. OCI39, OCI40, 2N706, 2N708, 2N2894, BY100, RAS310AF, 2N914, BSY26, BSY27 BSY9SA, AFZI2. BFY18, BFY19, BFY26. 7/6 each RASS08AF, CRS3/40, BLY10, BLY11, BUY10, BUY11, ADY22, ADY23, ADY24, OC26.

ZENER DIODES

3.9.v. to 26 v., 4 w. 3/0 each; 1.5 w. 4/=; 7 w. 5/-ea.

CURSONS, 78 BROAD STREET, CANTERBURY KENT. S.A.E. LATEST NEW LIST

WE BUY

any type of radio, television, and electronic equipment, components, meters, plugs and sockets, valves, and transistors, cables electrical appliances, copper wire, screws, nuts, etc. The larger the quantity the better. We pay **Prompt Cash.**

Broadfields & Mayco Disposals, 21 Lodge Lane, London, N.12

RING 445 2713

445 0749

958 7624

958 9842

FOR SALE 2,000,000 TRANSISTORS

BRITISH MANUFACTURERS SURPLUS

Owing to the reorganisation and expansion by the manufacturers of these transistors, it has been necessary to clear them as surplus to requirements. These devices would normally be tested several times into different groups, approx. 50% would be used as good industrial transistors and a further 35% would make diodes. The remaining 15% would be disposed of as scrap rejects.

Offering these devices in varied quantities make them ideal for AMATEUR ELECTRONICS, RADIO HAMS and for EXPERIMENTAL USE IN SCHOOLS, COLLEGES and INDUSTRY.

All transistors are in mixed lots, mainly PNP but some NPN, all are Germanium type. Prices and quantities as follows:—

100	pieces	(approx.	count	by v	veight)	٠.	10/-
300	,,	>>	,,	22	22		25/-
500	99	13	99	92	22		40/-
1,000	99	39	99	,,	22		60/-
10,000	22	,,	29	33	92		£25
Larger	quanti	ties by ne	gotia	tion.			

TERMS:—CASH WITH ORDER, all goods sent by return. Please add 2/- towards Post & Packing orders up to £3, over £3, 5/-. Monthly accounts for Education Authorities, etc. on receipt of an Official Order. Minimum order £3.

EXPORT ENQUIRIES WELCOME

All correspondence, cheques, Postal Orders, etc. to: DIOTRAN SALES, P.O. Box 5, 63, High St., WARE, HERTS. Tel. WARE 3442

SURPLUS HANDBOOKS 4/6 p/p 6d

1155 set Circuit & Notes	4/6 p/p 6d
H.R.O. Technical Instructions	3/8 p/p 6d
38 set Technical Instructions	3/6 p/p 6d
46 set Working Instructions	3/6 p/p 6d
88 set Technical Instructions.	5/- p/p 6d
BC.221 Circuit & Notes	3/6 p/p 6d
Wavemeter Class D Techu. Ins.	3/6 p/p 6d
18 set Circuit & Notes	3/8 P/P 6d
BC.1000 (31 set) Circuit & Notes	3/6 p/p 6d
CR.100/B28 Circuit & Notes	8/6 P/P 6d
R.107 Circuit. & Notes	5/- p/p 6d
A.R.88D Instruction Manual	15/- p/p 1/6d
62 set Circuit & Notes	4/6 P/P 6d
52 set Sender and Receiver Circuits	6/- post free
Circuit Diagrams 3/- each, post free.	
R.1116/A. R.1224/A. R.1355, RF.24, 25 & 26, A	
C.R.300, BC 342, BC 348J, E.M.P. 'R, "BC624, 2	22 SET.
Resistor Colour Code Indicator, 1/6, p/p 6d.	
Postage rates apply to U.K. only.	
Mail order only to:	
INSTRUCTIONAL HANDBOOK SUPPLIES.	Dept. W.W.
TALBOT HOUSE, 28 TALBOT GARDENS, LEEL	

DAMAGED METER?

Have it repaired by Glaser

Reduce overheads by having your damaged Electrical Measuring Instruments repaired by L. Glaser & Co. Ltd. We specialise in the repair of all types and makes of Voltmeters, Ammeters, Microammeters, Multirange Test Meters, Electrical Thermometers, Recording Instruments, Leak Detectors, Temp. Controllers, all types Bridges & Insulation Testers, etc.

As contractors to various Government Departments we are the leading Electrical Instrument Repairers in the Industry. For prompt estimate and speedy delivery send defective instruments by registered post, or write to Dept. W.W.:—

L. GLASER & CO. LTD.

1-3 Berry Street, London, E.C.1. Tel.: Clerkenwell 5481-2



VALVES

VALVE cartons by return at keen prices; send 1/for all samples and list.—J. & A. Boxmakers, 75a,
Godwin St., Bradford, 1.

VALVES WANTED

WE buy new valves, transistors and clean new components, large or small quantities, all deta quotation by return.—Waltor's Wireless Stores, Wolverhampton.

CAPACITY AVAILABLE

A IRTRONICS, Ltd., for coil winding, assembly and wiring of electronic equipment, transistorised subunit sheet metal work.—5a, Walerand Rd., London, S.E.13. Tel. 01-852 1706. [61]

TRAIN TODAY **FOR TOMORROW**

Start training TODAY for one of the many first-class posts open to technically qualified men in the Radio and Electronics industry. ICS provide specialized training courses in all branches of Radio, Television and Electronics-one of these courses will help YOU to get a higher paid job. Why not fill in the coupon below and find out how?

Courses include:

- RADIO/TV ENG. & SERVICING
- AUDIO FREQUENCY
- CLOSED CIRCUIT TV
- ELECTRONICS—many new courses
- ELECTRONIC MAINTENANCE
- INSTRUMENTATION AND SERVOMECHANISMS
- COMPUTERS
- PRACTICAL RADIO (with kits)
- NEW PROGRAMMED COURSE ON ELECTRONIC FUNDAMENTALS

Guaranteed Coaching for:

- Inst. Electronic & Radio Engs.
- C. & G. Telecom. Techns' Certs.
- C. & G. Electronic Servicing
- R.T.E.B. Radio/T.V. Servicing Cert.
- Radio Amateur's Examination
- P.M.G. Certs. in Radiotelegraphy
- General Certificate of Education

Start today - the ICS way

INTERNATIONAL CORRESPONDENCE SCHOOLS

Dept. 230 Parkgate Rd., London, S.W.II. Please send FREE book on

Name	 	***************
Address	 	.4

2.68

RESISTANCE WIRES

EUREKA-CONSTANTAN

Most Gauges Available

NICKEL-CHROME NICKEL-SILVER

MANGANIN

COPPER WIRE

ENAMELLED, TINNED, LITZ, COTTON AND SILK COVERED

SMALL ORDERS PROMPTLY DESPATCHED— B.A. SCREWS, NUTS, WASHERS, SOLDERING TAGS, EYELETS and RIVETS

EBONITE and BAKELITE PANELS,
TUFNOL ROD, PAXOLIN TYPE COIL FORMERS
AND TUBES, ALL DIAMETERS

SEND STAMP FOR LIST. TRADE SUPPLIED

POST RADIO SUPPLIES

33 Bourne Gardens, London, E.4 Telephone 01-254-4688

B.P.A. ELECTRONICS can undertake immediately, short or long-term contracts for:— Electronic and Electro-Mechanical assembly and wiring. Coll winding (including foroidal), cable forming, vacuum impregnation and encapsulation, printed circuit board manufacture including layout and preparation of artwork. Inspection to A.I.D. or A.R.B. if required.—Boulton Paul Aircraft Ltd., Wolverhampton, Tel. Fordhouses 3191.

SERVICES OFFERED

JOIN Audio Supply Association 7/6 p.a. 65-page photo-graphically illustrated, non-advertising Hi-Fi cata-logue 5/-; equipment housing booklet 1/6; your be-guides for sale buying.—10. Clifford St., London, W.1.

TUITION

TV and Radio, City & Guilds, R.T.E.B. Certs., etc., on "satisfaction or refund of fee" terms, thousands of passes. For full details of exams and home training courses (including practical equipment) in all branches of radio. TV. electronics, etc., write for 132 page handbook—free; please state subject.—British Institute of Engineering Technology (Dept. 150K), Aldermaston Court. Aldermaston, Berks.

DISCOUNT TRANSISTORS

Quantity prices (in brackets) for 5 OR MORE SAME TYPE First grade, guaranteed.

TILE. LIESE	graue,	Pania			
AD161/2	15/-	pair	TIS6IM	4/-	(3/6)
AF239	12/-	(8/-)	2N706		(3/-)
BC107	4/- ((3/9)	2N2926	3/-	(2/6)
BC109	4/-		2N3702	4/-	(3/6)
BC168	2/6		2N3703		(3/6)
B-5000	10/-		2N3704	4/-	(3/8)
IS44	2/6		2N3705	4/-	(3/6)
T13028	18/- (1		2N3707	5/-	(4/6)
T1407				6/-	(5/6)
TISAOM	4/-		2N4058	5/6	(5/-)

TISSOM . 4/- (3/8) 2N4058... 3/c (3/-)
RECTIFIERS: ISS57 800piv, 0.5A, 3/6 (3/-):
INTEGRATED CIRCUIT, CA3020, 550mW class B a.f.
amp, with RCA data sheet, 33/- (30/-).
THERMISTOR R54 for "WW" RC oscillator 21/Mall order only. Orders over 10/- U.K. post paid.

AMATRONIX LTD, (Dept. WW2)
396 SELSDON ROAD, CROYDON, SURREY,
CR2 ODE

KINGSTON-UPON-HULL Education Committee, College of Technology, Principal E. Joues, M.Sc., F.R.I.C. TIME courses for P.M.G. certificates and the radar maintenance certificate, also in electrical and electrolic engineering.—Information from College of Technology, Queen's Gardens, Kingston-upon-Hull.

STUDY radio, television and electronics with the world's largest home study orwanisation. I.E.R.E. City & Guilds, R.T.E.B., etc. Also practical courses with equipment. No books to buy. Write for free prospectus to ICS (Dept. 442), Intertext House, London, SWI1.

R ADIO officers see the world. Sea-going and shore appointments. Trainee vacancies during 1968. Grants available. Day and boarding students. Stamp for prospectus.—Wireless College, Colwyn Bay. [12]

GENUINE BRAND NEW PRODUCTS AT LESS THAN HALF PRICE

BRAND NEW BRITISH RECORDING TAPES—P.V.C. POLYESTER AND MYLAR, with fitted leaders in polythene and boxed, manufactured by reputable British firm, all 100% tested, not to be confused with sub-standard, imported or usual tapes.

514175/01	COLUMN TO STATE OF	namme cab	CH P			
8.P.	3"	160	2/-	5"	6001	6/-
	53"	900"	8/-	7-	1,200	9/-
L.P.	3"	225	2/6	5"	900'	8/6
	62"	1,200'	10/-	3"	1,800'	13/-
D.P.	3"	350"	4/9	5"	1,200	12/-
	B 14.00		201	F9.07	0.400/	43/0.7

Brand new pre-recorded beginners and brush-up courses on tape, in FRENCH, GERMAN, 17ALIAN, SPANISH. Full set course of 26 lessons recorded at 3½ Lp.s. on Scotch & E.M.I. Course lasts 1 hr. and is complete with manual our price just 1966, retail-09f0.

100% TESTED TRANSISTORS

OC23	8/-	AF116	4/-	AD149	8/-
OC25	8/-	AF117	4/-	AFZ12	8/-
OC26	8/-	AF118	41-	BCY33	6/6
OC28	8/-	AF119	4/-	BCY34	6/6
OC35	10/-	AF125	4/-	BCY38	6/6
				BCY39	6/6
OC38	12/6	AC107	8/-		
OC44	3/-	AC126	4/-	BFY50	5/6
OC45	3/-	AC127	4/-	BFY51	5/6
OC46	3/-	AC128	41-	BFY 52	5/6
OC70	3/-	AD140	8/-	GET108	4/-
OC71	3/-	OC161	41-	GETII3	41-
OC72	3/-	OC169	4/-	GET116	10/-
OC75	3/-	OC170	4/-	GETIIS.	5/-
OC78D	3/-	OCI71	4/-	GET119	5/-
OCSI	3/-	OC172	41-	GET 573	5/-
OC811)	3/-	OC200	8/-	GET587	5/-
OC76	3/-	OC22	8/-	GET873	41-
OC78	3/-	OC30	8/-	GET887	4/6
OC82	3/-	OC36	12/6	GET889	4 6
OC82D	3/-	OC77	4/-	GET890	4/6
OC84	4/6	OC81	4/-	OÆT896.	4/6
AF114	4/-	OC123	4/6	GET897	4/6
AF115		2N404	6/6	GET898	4/-

TRANSISTORS, MATCHED SETS

HANSISTORS, MATURED SELS.

1 OC43+2 OC45, per set, 10/-.

1 GETS74P sleeved Yellow OC44, per set, 10/-.

1 GETS73B sleeved White OC45 lst 1.E., per set, 10/-.

1 GETS73B sleeved Bike OC45 2nd 1.E., per set, 10/-.

1 GETS73B sleeved Bike OC45 2nd 1.E., per set, 10/-.

1 OC82D2+OC82, per set, 9/6.

OC83 GET18/115, set of 3, 8/6.

DIODES. OA81 4/-, OA95 4/-, OA182 4/-, OA202 4/-.

SILICON DIODES

BYZ 12 (400 v. P.I.V., 6 amp.), 5/-.

BYZ 13 (200 v. P.L.V., 6 amp.), 5/-.

ELAC SPEAKERS, 7 × 4in. Price 12/6.

4 TRANSISTOR PUSH/PULL ULTRA. Lin amplifier, I walt output, battery operated, designed for electronic instruments, microphones and public address. Many other uses.

CABINET TO MATCH ABOVE. 10/-.

VOLUME CONTROLS, with switch, price 3/6.

TRANSISTORISED CAR RADIOS, normally £12/10/-. Our price £6/19/6. TELESCOPIC CAR AERIALS, 3 extensions, price 17/6

ALL GOODS SUPPLIED CARRY OUR MONEY BACK SATISFACTION GUARANTEE

STARMAN, 28, Linkscroft Avenue, Ashlord, Middlesex Ashlord 53020.

DUXFORD ELECTRONICS (W.W.) DUXFORD, CAMBS.

C.W.O. P. & P. 1/-. Minimum order value 5/-. (Trade

C.W.O. P. & P. I/-. Minimum order value 5/-. (Trade inquiries invited).

POTENTIOMETERS (Carbon): Long life, low noise.
\(\frac{1}{2} \text{ w at } 70^{\circ} \subseteq \frac{1}{2} \text{ 0.0} \subseteq \frac{1}{2} \text{ M, } \text{ } 30\% > \frac{1}{2} \text{ M. } \text{ Body dia. } \frac{1}{2} \text{ in. } \text{ 2/- each. Linear: } \text{ 1k., 2.5k, 5k, etc., per decade to 10M. Logarithmic: 5k, 10k, 25k, etc., per decade to 5M.

SKELETON PRE - SET POTENTIOMETERS (Carbon): Linear: 1k, 2.5k, 5k, etc., per decade to 5M.

Miniature: 0.3W at 70^{\circ} C. \text{ } 20\% \leq \frac{1}{2} \text{ M, } \text{ } 30\% > \frac{1}{2} \text{ M. } \text{ monorizal } \text{ (0.7 in. x 0.4 in. P.C.M.) or Vertical } \text{ (0.4 in. x 0.2 in. P.C.M.) or Vertical } \text{ (0.4 in. x 0.2 in. P.C.M.) or Vertical } \text{ (0.4 in. x 0.2 in. P.C.M.) or Vertical } \text{ (0.2 in. x 0.1 in. P.C.M.) or Vertical } \text{ (0.2 in. x 0.1 in. P.C.M.) or Vertical } \text{ (0.2 in. x 0.1 in. P.C.M.) or Vertical } \text{ (0.4 in. x 0.2 in. P.C.M.) or Vertical } \text{ (0.4 in. x 0.2 in. P.C.M.) or Vertical } \text{ (0.4 in. x 0.2 in. P.C.M.) or Vertical } \text{ (0.4 in. x 0.2 in. P.C.M.) or Vertical } \text{ (0.4 in. x 0.2 in. P.C.M.) or Vertical } \text{ (0.4 in. x 0.2 in. P.C.M.) or Vertical } \text{ (0.4 in. x 0.2 in. P.C.M.) or Vertical } \text{ (0.4 in. x 0.2 in. P.C.M.) or Vertical } \text{ (0.4 in. x 0.2 in. P.C.M.) or Vertical } \text{ (0.4 in. x 0.2 in. P.C.M.) or Vertical } \text{ (0.4 in. x 0.2 in. P.C.M.) or Vertical } \text{ (0.4 in. x 0.2 in. P.C.M.) or Vertical } \text{ (0.4 in. x 0.2 in. P.C.M.) or Vertical } \text{ (0.4 in. x 0.2 in. P.C.M.) or Vertical } \text{ (0.4 in. x 0.2 in. P.C.M.) or Vertical } \text{ (0.4 in. x 0.2 in. x 0.1 in. P.C.M.) or Vertical } \text{ (0.4 in. x 0.2 in. x 0.1 in. P.C.M.) or Vertical } \text{ (0.4 in. x 0.2 in. x 0.1 in. P.C.M.) or Vertical } \text{ (0.4 in. x 0.2 in. x 0.1 in. P.C.M.) or Vertical } \text{ (0.4 in. x 0.2 in. x 0.1 in. P.C.M.) or Vertical } \text{ (0.4 in. x 0.2 in. x 0.1 in.

FREE to ambitious engineers! 132-page Guide to to B.Sc. (Eng.) A.M.I.E.R.E. A.M.S.E. A.M.I.M.I.C. City & Guids A.I.O.B. A.R.I.C.S. G.C.E. etc. on "Satisfaction or Returd" terms: thousands of passes—over 600 Home Study Courses in all branches of Engineering. Building. Radio. Electronics. etc.—Write: B.I.E.T. (Dept. 151K). Aldermaston Court. Aldermaston, Berks.

LAWSON BRAND NEW TELEVISION TURES

Complete fitting instructions are supplied with every tube.

Terms: C.W.O. Carriage and insurance 10/-.

LAWSON TURES

18 CHURCHDOWN ROAD MALVERN, WORCS.

Tel. MAL 2100

The continually increasing demand for tubes of the very highest performance and reliability is now being met by the new Lawson "Century 99" range of C.R.T.s.

"Century 99" are absolutely brand new tubes throughout manufactured by Britain's targest C.R.T. manufacturers. They are guaranteed to give absolutely superb performance with needle sharp definition screens of the very latest type giving maximum Contrast and Light output; together with high reliability and very long life.

"Century 99" are a complete range of tubes in all sizes for all British sets manufactured 1947-1967.

2 YEARS FULL REPLACEMENT GUARANTEE. WW-156 FOR FURTHER DETAILS



12"-£4:10:0 14"-45:10:0 17"-45:19:0 19"-66:19:0 21"-- £7:15:0

£17 2 in. D.C. OSCILLOSCOPE NEW

A brand new, specially designed, oscilloscope for the amateur featuring the following:

2 in. dia, green medium periistence trace. Push pull D.C. Y amplifier. Frequency up to 0.1 MHz or 1.0 MHz. Calibrated Y attenuator for precision voltage measurement. Wide range Time Base. X Amplifier. Flyback suppression. 121m, wide, 6lm. high, 16lm. deep. Fully guaranteed 12 months. 8.A.E. for full details:

£16/15/8 (post and packing included)
C.W.O. or C.O.D. (charges extra)
MITRE ELECTRONIC PRODUCTS
204 Buckingham Road, Hampton, Middlesex

TRANSISTORISED HI-FI RECORD PLAYER

Build your own Hi-Fi Record Player with the Serenade fully transistorised amplifier which comes complete with

2-10" x 6" speakers and the

latest BSR 4 Speed Stereo

Advanced solid state amplifier

only $4\frac{1}{4}$ deep, 14 transistors

plus 4 diodes, separate Bass

and Treble - 10 watts total

power. Frequency response

EASY TO INSTALL

REQUIRED ONLY TO GNS.

NO TECHNICAL KNOWLEDGE

H.P. terms available. Deposit £6:16:6d and 12 monthly payments of 38/5d (Total H.P

£29:17:6d). Send £7:14:0d

LD+P&P 17/6

Mono Record Changer.

50-15,000 c/s

I.E.R.E., City & Guilds and R.T.E.B. exams. Specialised ICS home-study course will ensure success. For details of wide range of exam. and diploma courses in radio. TV and electronics, also new practical courses with kits, write to: ICS (Dept. 522), Intertext House, Leaden, SW11

TEST EQUIPMENT — SURPLUS
AND SECONDHAND
SIGNAL generators, oscilloscopes, output meters, wave
voltmeters, frequency meters, multi-range meter,
etc., etc., in stock,—R. T. & I. Electronics, Ltd., Ashville Old Hall, Ashville Rd., London, E.II. Ley, 4986,

MARSHALL'S SEMICONDUCTOR CENTRE

Fully guaranteed devices at low prices

	Pireci		
2/6 ca.	4/- es.	4/6 ea.	6/6 ea.
OC45	or 3 for 10/-	or 5 for 20/-	2N404
OC71	ACY17	BY100	2N1091
OC72	ACY 18	GET887	2N2297
	ACY19	GET889	BCY33
3/- 88.	ACY22	GET890	BCY34
or 4 for 10/-	ACY28	GET896	BCY38
	APII4	GET897	BCY39
GET873	AF115	GET898	OC25 ·
OC44	AF116	h.	QC26
OC70	AF117	8/- ea.	OC28
OC75	APII8	AD140	OC35
OC76	AF125	AD149	OC36
OC78	AF127	GET116	OC200
OC78D	GET109	GET573	OC202
OC81	GET103	GET587	OC205
OC81D	OET113	OC53	
OC85D	GET118	OC23	Diodes at 2/-
QC82D	GET119	OC24	OAS, OA9
510	OC77	OC30	OA182, OA200
5/6 ea.			OA202, AAZ13
or 4 for 20/-	NEW AD	DIMIONG	Diodes at 1/6
ACY20	TO OUR		OA47. OA81.
ACY21			OA85
ASY55	4/6 NKT214.	262, 264, 274	
ASY58	NK1271.	272, 274, 275	Mullard 6 amp
BC107	5/- NKT215.		Rectifiers
BC108	5/6 NKT135.	212. 244. 245	BYZ10 800v
BC109	NKT281.		9/6
BFY50	6/- NKT125, 1		BYZ11 600v
BFY51	NKT213. 2		8/-
BFY52	NKT238, 1		BYZ12 400v
BFY53	NKT674.		6/6
B8X19	6/6 NKT241. 6	613. 736	BYZ13 200v
BSX 20	NEWMARKE	T SILICON	5/6
	SILIND RAN	GE 7/6 ca.	0,0
2N696 5/-	NKT10419.	NKT10519.	
2N697 5/-	NKT10339,	NKT10439.	BFX85 10/-
2N698 4/6	N K T 13329,	NKT13429.	BFX86 8/-
2N706 4/6	2N1306 R/R		BFX87 10/-
2N7060 4/6	2N1306 6/6	28501 5/6	BFX88 8/-

BFY10 BFY11 BFY18 BFY19 BSY10 BSY26 BSY27 BSY28 BSY29 2N914

Post & Packing 1/- per order. Quantity discounts available

A. MARSHALL & SON (LONDON) LTD. 28 Cricklewood Broadway, N.W.2.

Telephone: 01-452-0161 Dept: W.W.15

POST THIS COUPON

today

FANTASTIC BARGAIN OFFER!

FULLY TRANSISTORISED STEREOPHONIC RADIOGRAM CHASSIS

Complete with 2-10" x 6" speakers and the latest BSR Mono/Stereo Record Changer - a complete radiogram at half normal price ONLY

34 2 GNS. 17/6 10 Watts Total output 17 Transistors & 10 diodes EASILY FITTED NO TECHNICAL KNOWLEDGE NECESSARY H.P. available £9:2:6d deposit plus 18 monthly payments of £1:15:9d (Total H.P. £41:6:0).

Send £10.0.0 today

callers welcome

PLEASE SEND ME FREE DETAILS OF YOUR RANGE

LEWIS radio 100 CHASE SIDE, SOUTHGATE, LONDON, N.14. TELEPHONE PAL 3733/9666

WW-157 FOR FURTHER DETAILS

LONDON CENTRAL

10-WAY PRESS-BUTTON INTER-COM TELEPHONES in Bakelite case with junction box hauled. Guaranteed. £6/10/- pe

20-WAY PRESS-BUTTON INTER-COM TELEPHONES in Bakelite case with junction box. Thoroughly overhauled. Guaranteed. £7/15/- per Unit.

MODERN HAND SETS with colled lead, grey, white and black, 22/6. P.P. 3/-.

TELEPHONE COILED HAND SET LEADS, 3 core 5/8, P.P. 1/-. MODERN DESK PHONES, 2 tone grey or black, with internal bell and handset with 0-1 dial, £4/10/-, P.P. 7/6.

WIRELES SET No. 38 A.F.V. Freq. range 7.3 to 9.0 Mc/s. Working range § to 2 miles. Size 10½ x 4 x 6½ in. Weight 6½ ib. Inchudes power supply 81b—and spare valves and vibrator also tank aerial with base. £6 per pair or £3 single. P.P. 26/-.

ELECTRICITY SLOT METERS (1/- in slot) for A.C. mains' Fixed tarift to your requirements. Suitable for hotels, etc' 200/250 v, 10 A. 80/-. 15 A. 90/-. 20 A. 100/-. P. 2. 7/6. Other amperages available. Recomfitioned as new 2 years guarantee,

QUARTERLY ELECTRIC CHECK METERS. Reconditioned as new. 200/250 v. 10 A. 42/6; 15 A. 52/6; 20 A. 57/6. Other amperages available. 2 years guarantee.

TWIN GONG TELEPHONE, extension bells, 21/-.

TWIN GONG TELEPHONE, extension cases, 225.

8-BANK UNISELECTOR SWITCHES. 25 contacts, alternate wiping £2/15/-; 8 bank half wipe, 25 contacts 47/6. P.P. 3/6.

DESK PHONES. Black Bakelite cases, complete with hand set and internal bell with 0-1 dial. 42/6. P.P. 6/-.

HIGH-SPEED ELECTRO-MAGNETIC COUNTERS. Ex-Govt 4 digit. 25100 v. D.C. Size $4 \times 1 \times 1$ in. Single coil, 2.300 Ω . Single coil 500 Ω , 8/6. P.P. 3/6.

EX. GOVT. BALANCED ARMATURE THROAT MIKES complete with plug, new. 7/6. P.P. 3/6.

DESK PHONES from 35/-. Various types in stock. Final End Selectors. Relays, various callers, also 19 Receivers in stock. All for callers only.

23 LISLE ST. (GER 2969) LONDON W.C.2 Open all day Saturday Closed Thursday 1 p.m.

RECEIVERS AND AMPLIFIERS-SURPLUS AND SECONDHAND

HRO Rx5s, etc., AR88, CR100, BRT400, G209, S640, etc., etc., in stock.—R. T. & I. Electronics, Ltd., Ashville Old Hall, Ashville Rd, London, E.11. Ley, 655

TECHNICAL TRAINING

CITY & GUILDS (Electrical, etc.) on "Satisfaction or Refund of Fee" terms. Thousands of passes. For details of modern courses in all branches of electrical engineering, electronics, radio, T.V., automation. etc., send for 132-page handbook—free—B.I.E.T. (Dept. 152K), Aldermaston Court, Aldermaston. Berks.

BECOME "Technically Qualified" in your spare time, guaranteed diploma and exam home-study courses in radio, TV, servicing and maintenance. R.T.E.B., City & Guilds, etc., highly informative 120-page Guide—free.—Chambers Coilege (Dept. 837K), 148, Holborn, London, E.C.1.

P.M.G. Certificates, City & Guilds and I.E.R.E. Examinations. Also many non-examination courses in Radio, TV and Electronics. Study at home with world famous I.C.S. Write for free Prospectus stating subject to-International Correspondence Schools (Dept. 443). Intertext House, Parkgate Rd., London, S.W.II. 125

BOOKS

"ULTRASONIC delay Lines," C. F. Brockelsby, B.Sc., A.R.C.S., A.M.I.E.E., J. R. Paifreeman. R. W. Gibson, B.Sc. (Eng.), Grad. I. Mech. E. The authors are members of a team which has been working on ultrasonic delay lines. since the early days, at the Mullard Research Laboratories. This is the first book to be written specifically on the subject, which has important applications in radar, radio and television, electronic computers, pulse-forming networks, correlation techniques and multi-channel communication systems. The early chapters discuss basic principles and the various type of delay lines are then covered. The chapter on electronics for delay lines design fully with the design of broad-band amplifiers, oscillators, etc., either with transistors or valves. The last two chapters are devoted to the delay line measurements and the many applications of delay lines among the five appendices there is one containing nearly 60 curves which give the characteristics of many delay line materials. The final appendix discusses one of the latest developments, ceramic transducers, 65/- net, 66/3 by post.

COLOUR TELEVISION

With particular reference to the

PAL SYSTEM

There are 157 diagrams and photographs and 83 illustrations, in colour.

by G. N. Patchett

40/-

Postage 1/-

MODERN TAPE RECORDING & HI FI, by K. Peters. 30/-. Postage I/-. SYSTEMATIC ANALOGUE COMPUTER PROGRAMMING, by A. S. Charlesworth & J. R. Fletcher. 25/-. Postage I/-.

ELEMENTS OF FEEDBACK & CONTROL, by A. M. Hardie, 55/-, Postage I/-.

ELECTRONIC ENGINEER'S REFERENCE

BOOK, by L. E. C


COMPUTER DICTIONARY & HAND-BOOK, by C. J. Sippl. 90/-. Postage 2/-.
RADIO VALVE DATA, 8th ed., compiled by "WW." 9/6. Postage 1/-.

THE MODERN BOOK CO.

BRITAIN'S LARGEST STOCKIST of British and American Technical Books

19-21 PRAED STREET LONDON, W.2

> 'Phone: PADdington 4185 Closed Sat. I p.m.



Two New Titles From **Iliffe Books**

ILIFFE BOOKS have acquired the exclusive UK, European and Commonwealth sales rights of these important books

Integrated Circuit Engineering

Basic Technology

By the Staff of Integrated Circuit Engineering Corporation,

Phœnix, Arizona

391 pp fully illustrated 220s net. 4s 6d. postage.

Microelectronic Technology

Selected Articles from Semi-conductor Products and Solid State Technology

Edited by Samuel L. Marshall 232 pp fully illustrated 130s net. 1s 6d. postage.

available from leading booksellers

ILIFFE BOOKS LTD DORSET HOUSE, STAMFORD ST., LONDON, S.E.1

TRIAL TIN

covers 5 sq. tt

3/9

9d. post.



THE ONLY COMPREHENSIVE RANGE OF RECORD MAINTENANCE **EQUIPMENT** IN THE WORLD!



Send stamps value 9d, for 16 page booklet and supplement-ary data sheets Nos. I and 4 giving the fullest and latest

CECIL E. WATTS LIMITED Darby House

Sunbury-on-Thames, Middx.

INSTANT ** ELECTRICITY



SCIENTIFIC PRODUCTS (Dept. H)

Onward Building (rear of Fleetwood Arms Hotel), Mount Street, Fleetwood, Lancs.

FOR SALE-

4 Westminster Multiwinders, 10-way Automatic Interleave.

PRICE: £100 each and carriage. Can be viewed by arrangement.

Large range of

TRANSFORMER LAMINATIONS

in Radiometal, Mumetal & H.C.R. "C" and "E" cores—Case and Frame Assy's. Please send for list.

J. BLACK

44 Green Lane, Hendon, N.W.4 Tel.: 01-203 1855 & 3033

WANTED

High Band, Fixed Station (25 Watt minimum) in working order or repairable. Full details, Manufacturer, Model, Age, Condition, Price, etc.

Box No. 5041 °/o "Wireless World"

* HAMMERITE HAMMER *

AIR DRYING - JUST BRUSH ON plut 8/-, p/p. 1/9. 1 pint 16/-, p/p. 3/-. Blue, silver, black. bronze (and others). NO PRIMERS NEBDED. Just try it. Brushed sample, interesting list FREE.

INDUSTRIALISTS ! ! SAVE TIME AND ££££'s (2 pints will do a Mini) FINNIGAN SPECIALITY PAINTS (W) Mickley Square, Stocksfield, Northumberland. Tel: Stocksfield 2280

WW-158 FOR FURTHER DETAILS

REDUNDANT OR SURPLUS RADIO - ELECTRONIC STOCKS WANTED OSMABET LTD.

46 KENILWORTH ROAD, EDGWARE, MIDDX. TEL: STONEGROVE 9314

SERVO AND ELECTRONIC SALES LTD.

NOW OFFER
RECONDITIONING SERVIGE POR INDUSTRIAL INSTRUMENTS
Moving Coil Multi-range Meter Electrical and Electronic Test
Equipment of all kinds. Estimates given for all repairs.
67 London Road, Orordon, Surrey.
(Instrument Repairs and Counter Sales) 0-688 1512
(Instrument Repairs and Counter Sales)
WE ARE SPECIALISTS SUPPLIERS IN ELECTRONICS,
AUTOMATION
AND ELECTROMECHANICS
Also at: 43 High St., Orphigton, Kent
Tel.: 11066 33976
Mill Road, Lydd, Kent
Tel.: Lydd 252

DEIMOSLTD

TAPE RECURDERS FUR RESEARCH, 1NDUSTRY AND PROFESSIONAL AUDIO

single and multichannel

8 CORWALL LANE, HILLINGDON, MDX

HAYes 3561

WW-159 FOR FURTHER DETAILS

TRANSFORMERS

MAINS TRANSFORMERS IVA TO 2.5 KVA AUTO TRANSFORMERS 20 watts to 5,000 watts

Trade and Professional Enquiries Only OLYMPIC TRANSFORMERS LTD 224 HORNSEY ROAD LONDON, N.7 NOR 2914

Monthly

ENTHUSIASTS

for tape recording subscribe to the Magazine with the ZEBRA stripes! 25/- (U.S.A.) \$3.75) yrly, incl. postage.

FREE SPECIMEN COPY ON REQUEST PRESTIGE HOUSE, 14-18 HOLBORN, LONDON, E.C. J. 01-242 4851

WANTED-

Redundant or Surplus stocks of Transformer materials (Laminations, C. cores, Copper wire, etc.), Electronic Components (Transistors, Diodes, etc.), P.V.C. Wires and Cables, Bakelite sheet, etc., etc. Good prices paid

J. BLACK

44 Green Lane, Hendon, N.W.4 Tel. 01-203 1855 and 3033

BERRY'S RADIO

Require

COUNTER SALES STAFF AND

STENORETTE ENGINEERS

(fully experienced applicants only)

5 day week, L.Vs., PERMANENCY

25 HIGH HOLBORN, LONDON, W.C.1

WW-160 FOR FURTHER DETAILS

DINSDALE MK II AMPLIFIERS

Printed circuits and parts for mono and stereo ersions. Special new power amp, printed board eliminates earth loop problems.

BAILEY 20 WATT AMPLIFIER. All parts available for this unit including Radiometal-cored Driver Transformer and recommended bi-filar wound Mains Transformer.

MULLARD 10W. A.B. TRANSISTOR AMPLIFIER. SPECIAL CLEARANCE.

Printed Circuit Boards to Mullard specification, fully drilled and fluxed. Price 4/- each or 7/- for two post free.

Layout Diagrams 9d. each. All other parts available. Please send S.A.E. for all Lists.

HART ELECTRONICS

321 Great Western Street, MANCHESTER 14

RESISTORS

watt carbon film 5%

All preferred values in stock from 10 ohms to 10 megohms, 2d. each.

Send S.A.E. for free sample.

CAPACITORS

Mullard Miniature Metallised Polyester P.C. Mounting, all 250V. D.C. working. 0.01mf., 0.022mf., 0.047mf., 0.1mf., 0.22mf., all at 6d. each. Hunts tubular 0.1mf. 200V. working at 3d. each. Send 6d. stamp for extensive list of low-priced Electronic Components, Instruments & Equipment. Please include 1/- postage & packing on all orders under £1.

Dept. WW8. BRENSAL ELECTRONICS LIMITED, CHARLES STREET, BRISTOL, I.

VIDIO RECORDING TAPE

LARGE QUANTITIES OF HALF-INCH AND ONE-INCH VIDIO RECORDING TAPE AVAILABLE, TESTED AND GUARANTEED ALSO QUANTITIES OF HALF-INCH AND

ONE-INCH PRECISION TAPE SPOOLS AND CASES.

PRICES ON APPLICATION

RADIO TRADERS LTD. 8 STEPHEN STREET. TOTTENHAM COURT ROAD, LONDON, W.I Tel. 01-636 4666



WW-161 FOR FURTHER DETAILS

A BACS of Nomograms." By A. Giet. Translated from the French by H. D. Phippen and J. W. Head. Most engineers have made use of nomgrams at some time in their careers, and are fully alive to the fact that they are a very convenient tool when the same formula has to be solved repeatedly for several sets of variables. It is fair to say, however, that only a small proportion of even those who habitually employ nomograms know how to construct them for their own use. Most of the comparatively small literature on the subject is written for mathematicians and is extremely difficult for the practical engineer to comprehend. This book is essentially practical and not only demonstrates the many and varied applications of the abac of nomogram, but shows how even those without highly specialized mathematical knowledge may construct their own charts, 35/- net from all booksellers. By post 36/- from Iliffe Books Ltd., Dorset House, Stamford St., London, S.E.1.

"SONOCOLOR" CINE RECORDING TAPE

Superior quality 5" reel, 900ft. L.P. with strobe markings, also cine light deflector-mirror. Suitable all tape recorders and OUR 14 EACH cine projectors. List 28/-. PRICE 14 Post 2/6



SMITHS PRECISION SIX MINUTE DELAY **ACTION SWITCH**

Clockwork actuated 10/6 EACH Post 2/6 (3 or more

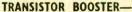
Separate switching up to 6 mins. 15 amps. 250 volts. MADE FOR ROLLS WASHERS. Ideal photographic timer, sequence switching operations, etc., etc. Brand new units at a fraction of their value.

SPECIAL PURCHASE STELLA RECORD PLAYER Amplifier and Loudspeaker—all transistor—top performance of discs at 33\frac{1}{3}, 45 and 78 r.p.m. LP xtal cartridge. Smart red or WORTH DOUBLE



OUR PRICE Post 5/-

THE INSTANT BULK TAPE ERASER AND RECORDING HEAD DEMAGNETISER. 200/250 A.C. 35/- Pos Leaflet S.A.E. 35/- 2/6



DOUBLE YOUR VOLUME!
Black plastic cabinet speaker with 20ft. lead for transistor radio, intercom, mains radio, tape recorder. 30/- Post Size: 71n. x 51n. x 3in.



SPECIAL OFFER! BRAND NEW B.A.S.F. TAPES 60 min. Cassette C60 (For Philips etc.) 17/6 7 in. L.P. 1,800 ft. (Cat. LGS35) 45/- Post 2/6—3 or 7 in. D.P. 2,400 ft. (Cat. LGS26) 70/- more post free.

RADIO COMPONENT SPECIALISTS 337 WHITEHORSE RD., CROYDON. Tel: 01-684-1665 London, S.E.1.



200/250 voits, 20 amp. contacts, ON/OFF twice every 24 hours at any manually pre-set times. By-pass over tide, 36 hour spring reserve, overcomes stopping in case of power cut. Can be supplied with Solar dial if required, on Used but perfect. LIMITED QUANTITY.

69/6 P. & P. 4/6.
Waterproof metal case approx, 6m. × 33in. × 33in. 10/- extra.
HORSTMANN 15 DAY CLOCKWORK TIME SWITCH HORSTMANN IS DAY CLOCKWORK TIME SWITCH
Jewelled movement. Once ON/OFF werey 24 hours at any
manually pre-set times. Key and mounting bracket. Used but
perfect. 5 ame model. Fully guaranteed.

35/- P. & P. 4/6.

VENNER 200/250v, FLASHER UNITS. ON/OFF every second.
200W contacts. Suppressed. Reconditioned.

42/6 inc. post.

Box 365, KINGSWOOD SUPPLIES (w.w.10) 4, SALE PLACE, LONDON, W.2, Tel: 01-723 8189.

WW-162 FOR FURTHER DETAILS

TELEVISION Engineering Principles and Practice. vol. III. Waveform Generation." by S. W. Ames. B.Sc. (Hons.). A.M.LE.E.. and D. C. Birkinshaw, M.B.E., M.A., M.I.E.E. The third volume of a comprehensive work on the fundamentals of television theory and practice, written primarily for the instruction of BBC engineering staff. This volume gives the application in television and sinusoidal, rectangular, sawtooth and parabolic waves and shows the mathematical relationship between them. The main body of the text is devoted to the fundamental principles of the circuits commonly used to generate such signals. the treatment being largely descriptive in nature and therefore less mathematical than that of the previous volume. The work is intended to provide a comprehensive survey of modern television principles and practice, 30/- net from all booksellers. By post 31/from Iliffe Books Ltd., Dorset House, Stamford St.,

CLASSIFIED ADVERTISEMENTS Use this Form for your Sales and Wants

To "Wireless World" Classified Advertisement Dept., Dorset House, Stamford Street, London, S.E.I

PLEASE INSERT THE ADVERTISEMENT INDICATED ON FORM BELOW

- Rate; 6/- PER LINE. Average seven words per line.
- Name and address to be included in charge if used in advertisement.
- Box No. Allow two words plus I/-.
- Charges etc., payable to "Wireless World" and crossed "& Co."
- Press Day 6 February for March 1968 issue.

ADDRESS

REMITTANCE VALUE ENCLOSED

Please write In block letters with ball pen or pencil.

NUMBER OF INSERTIONS.....

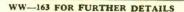
'Hike-Mike' really started something...

...the finest range of radio microphone systems in the world

From the very successful general purpose unit Hike-Mike has developed a whole range of special purpose microphone transmitters each one precision made for precision performance. Suitable for both hand-held and Lavalier operation. Write now for descriptive literature of these and the full range of Audac Audio Equipment. Demonstrations with pleasure.

AUDAC RADIO MICROPHONE AND SOUND REINFORCEMENT SYSTEMS

AUDAC MARKETING COMPANY LIMITED / CAREY ROAD / WAREHAM / DORSET / TELEPHONE WAREHAM 2245.



INDEX TO ADVERTISERS

Appointments Vacant Advertisements appear on pages 119-129

Acoustical Mfg. Co., Ltd. 21 Adcola Products, Ltd. Cover iii A.D.S. Relays, Ltd. 79 Advance Electronics, Ltd. 45 Akurate Eng. Co., Ltd. 132 Amatronix, Ltd. 135 Ampex (Great Britain), Ltd. 73 Anders Electronics, Ltd. 11, 56	Electro-Winds, Ltd. 88 English Electric Valve Co., Ltd. 3, 5, 7 Enthoven Solders, Ltd. 35 Eric Resistors, Ltd. 35 Ever Ready Co. (G.B.), Ltd. 20	Linstead Electronics, Ltd. 114 London Central Radio Stores 137 London Microphone Co., Ltd. 64 L.S.T. Components 106 Lyons Claude, Ltd. 40	Salford Elec. Inst. Co., Ltd. Sallis. Arthur, Radio Control Ltd. Samsons (Electronics), Ltd. Scientific Products S.D.S.A. Service Trading Co. 99 Servo & Electronic Sales	6,
A.P.T. Electronic Industries, Ltd. 65 Armstrong Audio 62 Audac, Ltd. 140 Audio & Design 110	Ferranti Ltd. 63 Pinnigan Speciality Paints 138 Poamair, Ltd. 22	Marconi Co. 69, 74 Marriott Magnetics. Ltd. 2 Marshall, 136 Mayco Products. Ltd. 134 McMurdo Instrument Co. Ltd. 72 Mills. W. 102, 103	Sinclair Radionics, Ltd. 7 S.M.E., Ltd. Smith, G. W. (Radio), Ltd. 9 Starman Tapes Super Electronics	90.
Automatic Machine Services 45 Avo, Ltd. 1 Avon Communications & Electronics, Ltd. 64	Gardners Transformers. Ltd. 26 General Electric Co., Ltd. 28 Glaser, L., Co., Ltd. 134 Godleys 133 Goldring Mfg. Co., Ltd. 50 Goodmans Industries, Ltd. 30	Millo International 55 Millward, G F 104 Miniature Electronic Components, Ltd. Minnesota Mining & Mfg. Co., Ltd. 70	Superior Electronics Inc. Sutton Electronics Swanco	13
Barrett, V. N	Goodmans Industries. Ltd. 30 Grampian Reproducers, Ltd. 58 Greenwood, W. (London), Ltd. 27, 29, 31	Modern Book Co. 137 M.R. Supplies, Ltd. 44 Multicore Solders, Ltd. Cover iv	Tape Recording Magazine Taylor Elec. Inst., Ltd. Technical Ceramics, Ltd. Technical Trading Co. Telequipment, Ltd.	
Belofere Co. Ltd 50	Hall Electric, Ltd. 16 Hanover Fair 108 Harmsworth, Townley & Co. 38 Harris Electronics (London), Ltd. 60	Newmarket Transistors, Ltd	Teleton Telford Electronics Teonex, Ltd. Thompson, A. J. Thorn-AEI Radio Valves & Tubes,	13
Black J 138 Bradley G. & E., Ltd. 14 Brensal 138 Britain Chas. (Radio) Ltd. 87 Britec Ltd. 131	Harris, P. 131 Hart Electronics 138 Harverson Surplus Co., Ltd. 92 Harwin Engineers, Ltd. 79-81 Hatfled Instruments, Ltd. 79-81	Olympic Transformers 138 Omron. Ltd. 19 Osmabet, Ltd. 132, 138	Ltd. Thorn Special Products, Ltd 5: Trend E-ectronics, Ltd 5: Trio Corporation T.R.S. Radio	1, 6
British Elec. Resistance Co., Ltd. 58 British Institute of Engineering Technology 13 Brown, N. C., Ltd. 60 B.S. Radio and Electrical Stores 133	Henry's Radio, Ltd. 113 Howell's Radio, Ltd. 29 H.P. Radio Services, Ltd. 27 Hunt, A. H. (Capacitors), Ltd. 47	Parker, A. B. 29 Park Royal Porcelain Co., Ltd. 24 Partridge Transformers Ltd. 64 Pattrick & Kinnie 131 P. C. Radio, Ltd. 104, 105	Turner, Ernest, Elec. Insts., Ltd.	1
Buckingham Press, Ltd. 27 Bulgin, A. F., & Co., Ltd. Edit. 717 Bullers, Ltd. 86	Ilifie Books Ltd. 98 I.M.O. (Electronics), Ltd. 107, 108, 114, 115, 118, 130, 137 Industrial Instruments, Ltd. 83	Pembridge College 84 Pinnacle Electronics Ltd. 25 54 Piessay Co. Ltd. 37 Post Radio Supplies 135 Proops Bros. Ltd. 36	Universal Book Co	13 4. 5
Cardross Eng. Ltd. 129 Carr Fastener Co. Ltd. 46 Cathodeon Crystals, Ltd. 4 Chambers College 132	Instructional Handbooks Supplies 134 International Correspondence Schools	Pye Telecommunications, Ltd 23 Quartz Crystal Co., Ltd 132	Van Dam Vero Ejectronics, Ltd. Vitality Bulbs, Ltd. Vortexion, Ltd.	8
Chiltmead, Ltd. 133 Clark, A. N. (Engineers), Ltd. 42 C.R.E.I. (London) 59 Cursons, B. W. 134	J.A.C. Electronics, Ltd	Radrod Electronics. Ltd. 60 Radio & T.V. Components (Acton), Ltd. 109	Walker-Spencer Components Watts. Cecil E. Ltd. Webber. R. A., Ltd.	1 38
Davis, Jack (Relays), Ltd. 34 Daystrom, Ltd. 8, 9 Delmos, Ltd. 138	Kempner, S. Ltd. 82 Keyswitch Relays. Ltd. Cover ii Kingswood Supplies 139 Kongsberg 57	Radio & T.V. Services, Ltd. 81 Radio Components Specialists 139 Radio Exchange 112 Radionic Products, Ltd. 46	Welwyn Tool Co., Ltd. West Hyde Developments, Ltd. West London Direct Supplies Weyrad (Electronics), Ltd. Whiteley Electrical Radio Co.,	129
Durham Supplies 132 Duxford Electronics 136 Dynatron, Ltd. 134	Lasky's Radio. Ltd. 94, 95 Lawson Tubes 136 Ledon Instruments, Ltd. 80	Radio Traders 138 Ralfe, P. F. 112 Rank-Wharfedale, Ltd. 48, 84 Rastra Electronics, Ltd. 88	Ltd. Wilkinson, L. (Croydon), Ltd Wingrove & Rogers, Ltd	92
Eddystone Radio, Ltd. 15 Elcom, Ltd. 64 Electronic Brokers, Ltd. 118 Electronics (Croydon), Ltd. 99	Level Electronics, Ltd. 10 Lewis Radio 136 Levor Electronics, Ltd. 86 Light-Soldering Developments Ltd. 22	R.C.A. 49 Readers Radio 108 Reslosound. Ltd. 41 Rola Celestion. Ltd. 52. 53 R. S. C. (Hi-Fi Centres). Ltd. 100, 101	Yukan Products	
Electrovalue 102	Lind-Air (Electronics), Ltd 89	R.S.T. Valve Mail Order Co 114	Z. & I. Aero Services, Ltd 116.	111

Printed in Great Britain for the Publishers, Lifter Technical Publishers Lifts Technical Publishers Lifts London, S.E.I. by Cornwall Parks, Paris Garden, London, S.E.I. Wireless World can be obtained abroad from the following: Advargable and New Zealane: Gordon & Gotch, Ltd. 1801a: A. H. Wheeler & Co. Canada: The Win. Dawson. Subscription Service, Ltd.; Unifound & Gotch Ltd. 1801a: A. H. Wheeler & Co. Canada: The Win. Dawson. Subscription Service, Ltd.; Unifound & Gotch Ltd. 1801a: A. H. Wheeler & Co., 306 West lift Street, New Soc. New Agency, Ltd.; William Dawson is Sons (Sa.A.) Ltd. Uniform States: Exsected News Co., 306 West lift Street, New York Ltd. CONDITIONS OF Salle AND SUPPLY: This periodical is sold subject to the following conditions, manely that it sold not, without the written consent of the publishers first given, be left, re-sold, hited out or otherwise disposed of by way of Trade at a price in excess of the recommended maximum price shown on the cover; and that it smill not be left, re-sold, hired out or otherwise disposed of in a mutilated condition or in any unauthorised cover by way of Trade; or affixed to or as part of any publication or advertising, literary or pictorial matter whatsoever.



MANUFACTURERS OF THE WORLD'S FINEST SOLDERING INSTRUMENTS

CATALOGUE SURVEY No. 4 THE L.107.

THIS INSTRUMENT IS THE BIG BROTHER OF THE L64 AND IS PARTICULARLY SUITED TO THE LARGEST TAGGING WORK FOUND IN SOME INDUSTRIES. ALTHOUGH IT IS OF ROBUST CONSTRUCTION IT WEIGHS ONLY 6½ OZS. AND OPERATOR FATIGUE IS OBVIATED. THE STANDARD SIZE IS ¼" BUT ALTERNATIVE SIZES RANGE FROM ½" TO ½" TO COVER ALL TYPES OF APPLICATION. IN ACCORDANCE WITH NORMAL ADCOLA POLICY, SPECIAL TEMPERATURE AND VOLTAGES ARE AVAILABLE AT NO EXTRA CHARGE.



Send for details to

HEAD OFFICE SALES & SERVICE

ADCOLA PRODUCTS LTD

ADCOLA HOUSE, GAUDEN ROAD, LONDON, S.W.4.

Telephones: 01-622-0291/3 Telegrams: SOLJOINT, LONDON, S.W.4

AUSTRALIAN ASSOCIATES: ADCOLA PRODUCTS PTY. 673 WHITEHORSE ROAD, MONT ALBERT, MELBOURNE AGENTS IN ALL LEADING COUNTRIES

Wireless World



The world's finest cored solder



- Contains 5 cores of non-corrosive high speed Ersin flux. F.emoves surface oxides and prevents their formation during soldering. Complies with B.S. 219, 441, DTD 599A, B.S.3252, U.S. Spec. QQ-S-571d.
- Savbit alloy contains a small percentage of copper and thus prolongs the life of copper soldering iron bits 10 times. Liquidus melting temperature is 215C°-415°F. Ministry approved under ref. DTD/900/4535
- Solder Tape, Rings, Preforms and Washers, Cored or Solid, are available in a wide range of specifications.
- Liquid fluxes and printed circuit soldering materials comply with Government specifications. Ask for special details.

FOR THE FACTORY

ARE MAD	E AND	LENGTHS PER LB. I	ALLOYS N FEET.
S.W.G.	INS.	M.M. FT. PER 60/40 S	

THE PERIOD OF TH						
			FT. PE	R LB.		
S.W.G.	INS.	M.M.	60/40	SAVBIT		
10	.128	3.251	25.6	24		
12	.104	2.642	38.8	36		
14	.080	2.032	65.7	60.8		
16	.064	1.626	102	96.2		
18	.048	1.219	182	170		
19	.040	1.016	262	244		
20	.036	.914	324	307		
22	.028	.711	536	508		
24	.022	.558	865	856		
26	.018	.46	1292	1279		
28	.014	.375	1911	1892		
30	.012	.314	2730	2695		
32	.010	274	3585			
34	.009	.233	4950	3552		
		.233	4950	4895		

STANDARD ALLOYS INCLUDE

LIQUIDUS						
TIN/LEAD	B.S. GRADE	MELTIN °C.	G TEMP			
60/40	К	188	370			
Savbit No 1	-	215	419			
50/50	F	212	414			
45/55	R	215	419			
40/60	G	234	452			
30/70	J	255	49;			
20/80	V	275	527			

HIGH AND LOW MELTING POINT ALLOYS

ALLOY	DESCRIPTION	MELTIN °C.	G TEMP.
T.L.C.	Tin/Lead/Cadmium with very low melting point	145	293
L.M.P.	Contains 2% Silver for soldering silver coated surfaces	179	354
P.T.	Made from Pure Tin for use when a lead free solder is essential	232	450
Н.М.Р	High melting point solder to B.S. Grade 5S	296- 301	565- 674



Arax 4-core acid cored solder

Used in 38 industries it has replaced tinman's and blowpipe solders, fluid and paste fluxes and killed spirits for rapid and precision soldering in metal fabrication processes.

Arax Flux-exclusive to Multicore-has the tastest speed

of flux in any cored solders. Flux residue is easily removable with water or, where flame heating is employed, is entirely volatilised. Residue will not contaminate plating baths. No pre-cleaning is necessary and the speed ensures that the solder will flow between the laps by capillary action, thus using the minimum amount of solder. Not recommended for wire to tag joints in radio or electrical equipment.

Bib accessories can be supplied in bulk packings at very competitive prices

wire stripper and cutter

Strips Insulation without nicking wires, cuts wires and cables cleanly. Model 3 is semi-permanently adjusted. Model 8 incorporates a unique 8gauge selector.



recording tape splicer



Precision made, chrome plated complete with razor cutter. Pro-vides quick and accurate tape editing. Standard model for 1" tape. NEW 1" type is available computer and video tape.

instrument cleaner

Anti-static. Specially formulated for cleaning delicate instrument panels, plastic, chrome, glass and printed surfaces. Antiseptic, nontoxic, non-flammable, does not smear. Used and recommended by leading electronic manufacturers.

In 1-gallon and 5-gallon containers and 4 fl. oz.



tape head maintenance kit size E

Cleans tape heads and all parts of the tape path of magnetic tape

decks. Applicator and Polisher Tools and Sticks are available separately.

For further information please apply on your Company's note paper mentioning the product references Dept. WW. Multicore Solders Limited, Hemel Hempstead, Herts. Telephone: Hemel Hempstead 3636