wireless world

Aus. 6 a 4.5 a 49 Canqua C5 4 25 Denma 4 a 4 r 20.2 Germa 4 a 4 r 20.2 Germa 4 a 50.0 Green 1 a 6.00 Green 1 a 6.00 Moria 1 a 50.0 Norwa 1 Mrs 5 30 Singapore MS 5 30

FEBRUARY 1981 60p

Wind meter
'Just detectable'
distortion
Morse decoding

program



fterthought...or after thought?

our tape head becoming magnetized, inevitably will - loss of high uency response and undue backand noise - the solution becomes

ous. Demagnetization. The Bib Tape Head nagnetizer is BSI roved, simple to use suitable for both reel el and cassette hines. A probe is ely brought to within wmillimetres of the head and held there bout 3 seconds - so e is no risk of damaghe head itself. And, if

en you think about the adverse effects used regularly, you can be sure of getting the best possible reproduction from your tape machine.

Don't wait until you can actually hear the problem. Think about preventing it now with a Bib Tape Head Demag-

netizer-part of the Bib Audiophile range of quality audio maintenance products. Displayed in leading department stores and specialist audio dealers, the Bib Audiophile Centre contains all you need to keep your audio equipment in peak condition. Ref. 90-AE. RRP £8.74 inc. VAT.





udiophile Edition

Bib Hi-Fi Accessories Ltd.,

Kelsey House, Wood Lane End, Hemel Hempstead, Hertfordshire. HP2 4RQ. Telephone: (0442) 61291 Telex: 826437. Bib Hi-Fi Accessories Inc. 1751 Jay Ell Drive, Richardson, Texas 75081 USA. Telephone (214) 238 1224 Telex 792451. Bib Hi-Fi Accessories, 43 Birmingham Street, Alexandria, New South Wales, Australia 2015. Telephone 67 2750 Telex 20779.

WW-004 FOR FURTHER DETAILS


wireless FEBRUARY 1981 60p

Wind meter

NO 1541

'Just detectable' distortion

Morse decoding program



WITH EACH EBBO IC-1 OR DC-1 STARTER PACK A FREE STEP BY STEP 10 PROJECT BOOKLET ANYBODY CAN BUILD ELECTRONIC PROJECTS WITH EBBO MONEY BACK GUARANTEE IF YOU CAN'T

POWERACE THE MOST EXPENSIVE BREADBOARD IN THE


WORLD



Three poweraces that give you the ultimate in breadboarding. Built in power supplies and a FREE logic probe is built into MODEL 102

POWERACE 101 923221 £61.30 POWERACE 102 923222 £95.80 POWERACE 103 923223 £95.80

SUPERSTRIP SS2 THE BIGGEST SELLING BREADBOARD IN THE WORLD



When you buy a **SUPERSTRIP BREADBOARD** you buy a breadboard to last you for ever, we give you a LIFETIME guarantee. **SUPERSTRIP** is the most used breadboard by hobbyists, professionals and educationalists because it gives you more for you money ... With 840 contact points **SUPERSTRIP** accepts all DIP's and discrete components and with eight bus bars of 25 contact points each **SUPERSTRIP** will take up to nine 14-pin DIP's at any one time. You should only buy a breadboard once so buy the biggest seller with a lifetime guarantee. **SUPERSTRIP SS2** 923252 **PRICE INCL VAT £9.78**

DIP-DIP-DIP-DIP JUMPERS AP DIP JUMPERS ARE THE LOWEST PRICE IN THE UK



- **EX-STOCK DELIVERY**
- 5 STANDARD LENGTHS 6, 12, 18, 24, 36"
- WITH 14, 16, 24, 40 CONTACTS
- FULLY ASSEMBLED AND TESTED
- INTEGRAL MOULDED ON STRAIN RELIEF
- LINE BY LINE PROBEABILITY

S	INGLE-ENDE	D	DOUBLE-ENDE	D all price	es 1–9 off	Huge dis	scounts fo	r quantit	y
	CONTACTS	24"	CONTACTS	6''	12"	18"	24"	36"	Ī
	14	£1.67	14	£2.11	£2.21	£2.31	£2.43	£2.63	l
	16	£1.89	16	£2.33	£2.45	£2.58	£2.66	£2.97	l
	24	£2.74	24	£3.45	£3.62	£3.78	£3.94	£4.30	l
	40	£4.38	40	£5,31	£5.61	£5.91	£6.22	£6.81	

We can supply DIP, SOCKET, PCB, CARD-EDGE RS232, assemblies made-up, tested, ready for use, cheaper than you can buy the parts, ask for quote.

TEST-CLIP TEST-CLIP



Clip an APTEST-CLIP over an IC and you immediately bring up all the leads from the crowded board into an easy working level.

22 NEW AP TEST-CLIPS TO PICK FROM

examples: TC 14 923695 £2.76
TC 16 923700 £2.91
TC 24 923714 £8.50
TC 40 923722 £12.88



Until now hobbyists had to buy professional solderless breadboards for their projects and pay professional prices. But now there's EBBO a brand new total breadboarding system thats not only economically priced but offers far more advantages to hobbyists and schools. At the core of the system are two starter packs, one for discrete component projects, the other for integrated circuit (IC) projects. Each starter pack comes with a number of EBBO system modules fitted into a tray and an illustrated booklet which guides you step by step in building ten projects. Building a project is simple because the modules are colour-keyed and letter/number indexed and because EBBO is expandable, you can add to your system as many of the available compatible modules. For schools and beginners we have a complete step by step approach to teach yourself electronics consisting of five basic electronics books and the discrete starter pack. So buy your EBBO Starter Pack, get your free step by step 10 project booklet and start building projects yourself. Free advice or money back

BASIC INTEGRATED CIRCUIT STARTER PACK

The IC Starter Pack includes two terminal strips, two distribution strips and a spacer/support strip already in an EBBO tray, ready for use. A free project booklet containing ten IC projects with step-by-step instructions completes the pack.

IC-1 Starter Pack £4.24

BASIC DISCRETE COMPONENT STARTER PACK

This Starter Pack contains a tray, discrete component strip, battery holder and connecter and project booklet with ten projects.

DC-1 Discrete Starter Pack £4.67



All prices shown are recommended retail incl. VAT In difficulty send direct, plus 50p P & P. Send S.A.E. for a free copy of colour catalogues detailing our complete range.

AP PRODUCTS, PO BOX 19, SAFFRON WALDEN, ESSEX, (0799) 22036

WIRELESS WORLD FEBRUARY 1981



Cutaway model of a capacitor measuring microphone from Brüel & Kjaer (UK) Ltd symbolically introduces the article on 'just detectable' distortion in this issue.

IN OUR NEXT ISSUE

A range of counters for construction based on the versatile Intersil ICM7216 i.c. From a set of modules a variety of instruments can be assembled.

Magnetic recording progress. Tape recording has developed rapidly, urged on by the popularity of hi-fi reproduction. James Moir reviews advances in equipment and tape coatings.

Guide to s.a.w. devices for the professional applications engineer, covers electrical characteristics and applications of three s.a.w. types: bandpass filters, delay lines and oscillators.

able on microfilm; please contact editor. By post, current issue 96p, back issues (if available) £1.50, order and payments to EEP General Sales Dept., Quadrant House, The Quadrant, Sutton, Surrey, SM25AS. Editorial & Advertising offices: Quadrant House, The Quadrant, Sutton Surrey SM25AS. Telephones: Editorial 01-661 3500. Advertising 01-661 3129. Telegrams/Telex: 892084 BISPRS G. Subscription rates: 1 year £10.00 UK and \$33.80 outside UK. Student rates: 1 year £5.00 UK and \$16.00 outside UK.

Current issue price 60p, back issues (if available) £1.00, at Retail and Trade Counter, Units 1 & 2, Bankside Industrial Centre, Hopton Street, London SE1. Avail-

Distribution: 40 Bowling Green Lane, London EC1R ONE. Telephone 01-837 3636.
Subscriptions: Oakfield House, Perrymount Road, Haywards Heath, Sussex RH16 3DH. Telephone 0444 59188. Please notify a change of address.

a change of address. USA mailing agents: Expediters of the Printed World Ltd, 527 Madison Avenue; Suits 1217, New York, NY 10022. 2nd-class postage paid at New York.

© IPC Business Press Ltd, 1981 ISSN 0043 6062

wireless world

ELECTRONICS/TELEVISION/RADIO/AUDIO

FEBRUARY 1981 Vol 87 No 1541

31 The new bureaucracy

32 'Just detectable' distortion by James Moir

35 Wind speed and direction indicator by N. Pollock

39 World of amateur radio

40 News of the month

Business communications satellite Video cassettes levy
Response to c.b. Green Paper

44 Morse decoding by N. Kyriazis

47 Letters to the editor

Open channel frequencies Commercial broadcasting The speed of light

51 T.t.I. logic probe by A. J. Jameson

54 F.m. detectors – 2 by S. W. Amos

57 Battery-powered instruments by Ian Hickman

62 Circuit ideas

Gate tester

Wide-range p.p.m. Programmable bandpass filter

67 Interfacing microprocessor systems by P. Jackson and S. O. Newstead

71 Multiplex keying for organs – 2 by A. W. Critchley

77 Tellegen's theorem — some applications by Harry E. Stockman

80 New products

82 Sidebands by Mixer

Electronic Brokers-Europe's Prem ier Test Equipment Company offer SUPERLATIVE U SED EQUIPMEN CALIBRATED TO ORIGINAL SPE

Frokers

Unless otherwise stated all test equipment sold by us carries a 12 month warranty; For VDUs and Teletypes we offer a 90 days warranty, and computers are offered with on site acceptance and diagnostic tests (which may qualify them for independent ongoing maintenance). When you buy from Electronic Brokers you

know the equipment is in 'top notch' condition. It is refurbished in our own service laboratories and checked to meet the original manufacturer's sales specifications. And it's serviced by our own highly qualified technicians.

A copy of our Trading Conditions is available on request.

February 1981..... Latest Test Equipment.....

ANALOGUE VOLTMETERS AND MULTIMETERS

Boonton. 93A True RMS Voltmeter. Bandwidth 10Hz-

883AB AC/DC Differential Voltmeter. 20Hz-100KHz. 1mV-1100V. Very high accuracy £975.00 895A DC Differential Voltmeter. 0-1100V. Null sensitivity. 100µV-100V Very high accuracy £950.00

Hewlett Packard. 400E AC Millivoltmeter. 10Hz-10MHz. 1mV-300V DC 0/p proportional to i/p. ... £235.00 7563A DC Log Voltmeter / Amplifier. Single i/p range 360µV-100V 0/P 0-1.1V @ 10mV/dB

£400.00 Marconi.
TF2600 AC Millivoltmeter. 10Hz-5MHz. 1mV300V £175.00
TF2603 RF Millivoltmeter. 50KHz-1.5GHz. TFZ604 Electronic Voltmeter. AC
TFZ604 Electronic Voltmeter. AC
20Hz-1.5GHz. 300mV-1KV. DC 10mV-1KV. TF2606 DC Differential Voltmeter. 1mV

£200.00 1100V on 5 decade dials. Philips. PM2454B AC Millivoltmeter. 10Hz-12MHz.

ANALYSERS

1650D 16 Channel Logic Analyser. Displays Timing, Map. hex, octal. Clock rate upto 50MHz. Supplied with display formatter and a Hameg HM312-8 oscilloscope....... £3600.00

General Radio. 1911 A Sound and Vibration Analyser. C/W Graphic leve recorder. 4.5Hz-25KHz. 1/3 or 1/10 octave. £1750.4 £1750.00



1417-8552A Spectrum Analyser 0.5 to 1200MHz. — 117dBm sensitivity. Log and linear display. Variable persistence CRT £4350.00

8407A/8412A Network Analyser. C/W 8600A/8601A sweeper. 0.1-110MHz £3500.00

Marconi. TF2330 Wave Analyser. 2bHz-20KHz, 30µV-300V £395.00

Tektronix. 1L5 Spectrum Analyser. 10Hz-1MHz . £750.00 **BRIDGES & COMPONENT**

TESTERS

Boonton.
63H Inductance Bridge. 0-110mH. Bridge frequency 5-500kHz £1950.00 280AP VHF Q Meter. Q 20 to 25,000.

General Radio. 1607A Transfer Function and Immitance Bridge, 25-1500MHz. Direct reading . £750.00

Oscillators, Q 5 to 500, 40KHz-300MHz \$50.00 £950.00 FF1313/2MI0.25% LCR Bridge. O. IµH-110H, O.1pF-100µF. 3mΩ-110MΩ. I and 10KHz £325.00

Rohde & Schwarz.

KRT (BN5100) Capacitance Meter 1pF-100µF.
2.2-285KHz £395.00 LRT [BN6100] Inductance Meter. 1pH-100µH. 2.2-285KHz. £395.00

8210.1% LCR Bridge. 0.0002pF-11.1μF, 9Ω-500GΩ, 0.9mH = 5MH, 2pυ-111mu **£225.00** 86410.1% LCR Bridge. 0.002pF, 50,000μF, 200nH-5MH, 2mΩ-50.000MΩ, 20pυ-500υ

£445.00 A60 Testmatic Dynamic Circuit Tester.
Automatically checks upto 60 functions in 10 seconds on PCB's £895.00

CALIBRATION EQUIPMENT

Advance.
OFS2B Off Air Frequency Standard. O/P 1 and
£95.04

£1750.00

Hewlett Packard.
741B DC Voltage Source and AC/DC
Differential Voltmeter.....£695.00 Tektronix. 191 Constant Amplitude Generator. 350KHz-100MHz £350.00

FREQUENCY COUNTERS

Fluke.

1900A-01 Frequency Counter. 5Hz-80MHz. 6 digits. Mains / battery operation ... £195.00 1911A-01 Frequency Counter. 5Hz-250MHz. 7 digits. Mains / battery operation ... £325.00 1912A Frequency Counter. 5Hz-520MHz. 7 digits. digits £340.00 1925A Frequency Counter: 5Hz-125MHz, 9 digits, EMI proof case £375.00

Philips.
PM6604 Timer Counter. DC — 50MHz, 6

PM6615 9 digit 1 GHz
Frequency Counter
10mV sensitivity Period, ratio and £695.00

totalizing . . . £6
PM6664 Fully Auto Frequency Counter.

DVM's AND DMM's

Advance.
DRM6 41/2 Digit True RMS DVM. DC — 1MHz,

Datron. 1051 5½ Digit DMM. AC/DC Volts. Resistance. True RMS. 0.1µV resolution £900.00

8800A 5½ Digit DMM. AC/DC volts, resistance. 1µV resolution £495.00 Hewlett Packard. 34702A & 34740A 4½ digit DMM. AC/DC

3470A 51/2 Digit DMM. AC/DC volts, 3490A 51/2 Digit DMM. AC/DC volts, 5495.00

PM2514 31/2 Digit Autoranging DMM. AC/DC volts and current, resistance £95.00

Solartron.
A243 5½ Digit DMM. AC/DC volts, resistance.
£425.00 7065 plus processor control and RS232

Weston. 4440 3½ Digit DMM AC/DC volts. DC £90.00

MISCELLANEOUS

Avantek.
UA101 RF Modular Amplifier. 5-500MHz.
10.5dB gain.
UA103 RF Modular Amplifier. 10-500MHz.
239.00 gain UA305 RF Modular Amplifier. 2-500MHz, 13dB Avo. VCM163 Valve Tester.....

Dymar. 1581 RF Power Meter. DC — 500MHz. £350.00 Ferrograph.
RTS2 Recorder Test Set Measures Wow &

Flutter, Distortion, Gain. Hewlett Packard.

4329A Insulation Resistance Meter. Range



4815A Vector 1Ω-100KM. Pridse 0-360°. Recorder O/I 0-1V £1650

8745A S Parameter Test Set. Fitted with 11604A Universal Arms 0.1-2GHz. £2750.00

TF791D Deviation Meter. 4-1024MHz

£195.00

TF893A AF Power Meter. ImW-10W£185.00

TF2300 AM/FM Modulation Meter.

0.5-1200MHz

£375.00

Radiometer.
BKF10 Automatic Distortion Analyser. 20Hz-

EVV 300 Microprocessor Development Kit. EVV 300 Microprocessor Developing Based on Motorola 6800 TTY interface £495.00

TMS15 Main Frame C/W FG504. 0.001 Hz-40MHz Function Generator and 2 off PS503A Power Supplies £1250.00 TMS15 Main Frame C/W SC502. 15MHz Philips.
PM2513A 3½ Digit DMM. AC/DC volts and current, resistance. £80.00 cscilloscope, FG503 1.MHz-3MHz Function Generator, DM502 3½ digit DMM, DC503 1.00MHz counter . £1495.00

February 1981..... Latest Test Equipment.....

MULTIMETERS

Avo. 8 MK 5 Multimeter $20K\Omega/volt$ Fest Set Number 1. 20ΚΩ/volt, very robust

E75.00 Full lead kit.

EA113 Electronic Multimeter. High input
£115.00 £77.00 Super 50 Selectest. 20KΩ/volt. .

OSCILLOSCOPES

Hewlett Packard.
130C XY Oscilloscope. DC — 500KHz. 200µV20V/dlv £250.00
1707 A Dual Trace Portable Oscilloscope. DC 07A Dual Trace Portable 500 day 75MHz Full delayed sweep. 30 day £550.00



1707B Dual Trace Purtable Oscilloscope. DC — 75MHz. 10mV-5V/div. Full delayed and intensified sweep. Trigger hold off £725.00

PM3212 Dual Trade Portable Oscilloscope. DC

SE Labs.
SM121 6 Channel Monitor. 12" crt. Internal £395.00

T932 Dual Trace Portable Oscilloscope. DO £550.00

35MHz 2mV-10V/div \$550.00 \$21A PAL Vectorscope. Measures Luminance Amplitude. Chrominance Phase. Chrominance Amplitude, Differential Phase and Gain. As new condition \$2650.00 7704A Main Frame C/W 7A26, 7B80, 7B85. Dual Trace DC — 200MHz \$3550.00

Telequipment.

DM64 Dual Trace B1-Stable Storage
Oscilloscope. DC — 10MHz. Max writing
speed 250div/ms . £715.00
D67A Dual Trace Portable Oscilloscope. DC —
25MHz. Full delayed sweep . £575.00
D75 Dual Trace Portable Oscilloscope. DC —
COMMID: Full delayed sweep . £715.00

OSCILLOSCOPE PROBES

EB90 X1 Probe. 1.2 mtr length DC — 20MHz EB91 X10 Probe. 1-2 mtr length DC — £11.00 EB95 X1, X10 Probe. 1.2 mtr length DC 10MHz or DC — 100MHz

POWER SUPPLIES

Advance.	
PMA47 0-15V preset @ 3A	£37.
PMA50 0-15V preset @ 5A	£45.0
MG5-60 5V @ 60A switching	£160.
MG5-205V @ 20A switching	£120.0
MG5-10 5V @ 10A switching	£95.
MG24-12 24V @ 12A switching	£130.0

RECORDERS

Bryans Southern. 40000 12 Channel UV Recorder Plus 2 off 40501 Galvo Amps. 6" paper £950.00

Electronic Brokers Limited

London WC1X 9LN England

61/65 Kings Cross Road

Telephone: 01-278 3461

Telex: 298694 Elebro G

Racal.
Store 4 Tape Recorder. 4 Channels FM, DC — 20KHz£1650.00 S. E. Labs. 3006/12 12 Channel UV Recorder. Grid and

WTR 281 6 Channel Chart Recorder. 2mV-1000V FS. 0.5 to 250mm/sec/min £1250.00

Yokagawa. 3047 2 Channel Chart Recorder. 0.5mV-100V. 2cm/hr-60cm/min. £450.00

SIGNAL SOURCES

Hewlett Packard.
203A Variable Phase Oscillator. 0.005Hz60KHz. 0-360° £450.00
606B AM Signal Generator. 50KHz-65MHz.
AM 0-95% £850.00
612A AM/PM UHF Generator. 450-1230MHz. £775.00

01/2/A AWIPM UHF Generator, 450-1/230 01/µV-05V £7; 6168 UHF Signal Generator, 1.8 to 4.2GH pulse Mod. £100 651B Test Oscillator, 10H2-10MH2, 0.1mV-3.16V £41 £415.00



4204A Digital 4204A Digital
Oscillator, 10Hz-1MHz.
1mV-10V into 600Ω.
Frequency accuracy
±.2% or ±0.1Hz

8640B opt 002 Phase Locked Digital Readout AM/FM Generator, 500KHz-1024MHz £3650.00

TE 144H/45 Ann Jujuse SC. 2550.00
TF995B/2 AM/FM Signal Generator. 200KHz-220MHz. Ju-200mV ... 675.00
TF995B/3 AM/FM Signal Generator. 200KHz-220MHz. Ju-200mV ... Agriculture of the scale TF1370A Wide Range RC Oscillator. IOHz-

10MHz. Sine wave, square wave upto 100KHz

Philips.
PM5 108 Function Generator. 1 Hz-1MHz.
Sine, square and triangle. Triangle O/P
Sine, square and triangle. Triangle O/P PM5127 Function Generator, 0.1HZ-1MI PM5127 Function Generator. \$395.00 Sine, square and triangle \$395.00 PM5167 Function Generator. 1MHz-10MHz. Sine, square, ± pulse, ramp and triangle \$500.00

Tektronix.2101 Pulse Generator. 2.5Hz-25MHz. + and — O/P £375.00

SOUND LEVEL METERS

Bruel and Kjaer. 2203 Sound Level Meter. C/W 4145 1" Microphone. A, B, C, weighting. . . . £395.00

General Radio.

1933 Sound Level Meter C/W 1935 Cassette
Data Recorder. 10-130dB. ABC weighting
Octave band filters at 10 centre frequencies
from 31.5Hz to 16KHz. £995.00
1981 Sound Level Meter. 70-120dB. Digital
and analogue reading. Peak hold. A weighting
£300.00

MEASURING EQUIPMENT

1983 Sound Level Meter. 70-12db. A TRANSMISSION

Marconl.
OA2805A PCM Regenerator Test Set.
Comprised of TF2801/2, TF2802/2 and
TF2823. For use on systems at 1.536 and TF28/23. For use of solutions and the solution of the solution

TF2333 MF Transmission Test Set. 30Hz-£600.00



D2040 Selective Level Analyser and Voltmeter. 10Hz-60KHz. —110dB to +50dB. 3µV-300V Lin

+ 50dB. 3µV-3uuv L... and log indication. 5 digit frequency readout £1200.00 D2072 + W2072 Level Meter and Oscillator 50KHz-100MHz. — 110dB-0dB. Receive bandwidth 3.1 and 10KHz. . £2200.4 D2074 + W2074 Level Oscillator and Level receiver 50KHz-100MHz. — 100 to + 20d8m. Receive bandwidth 80Hz, 3.1KHz and 10KHz. C/W G2006 to perform as a programmable system. £2600.00

W2006 + D2006 Carrier Level Test Set. 10KHz-

Wandel and Golterman.

£2490.00

10KHz-36MHz. — 110 to + 20dB. C/W AZD-1 Scale expander . £2050.00 SPM-6 and PS-6 Level Measuring Set. 6KHz-18.6MHz. — 110dB to + 20dB. Mains / battery operation . £2150.00 Andimat (PSM-4 2MHz. Automatic PCM Testing System) composed of the following PCM-1 PCM Test Set. PDA-64 PCM Signalling Analyser, PMD-1 Digital Level and Noise Measuring System PGS-1 Digital Signal Measuring System. PDG-1 Digital Signal. Generator. PDA-1 PCM Digital Signal. Analyser. PSM-4 Level Measuring Set. MU-4 Scanner, R1-1 computer interface. . . . £6500.00

W/W-040 for further details



Electronic Brokers | ___

Electronic Brokers-Europe's Prem jer Used Computer Company offer

SUPERLATIVE USED CO IPMENT-AS NEW CONDI

February 1981 Latest Computer Equipment



PDP11 C.P.U.s

This bestselling mid-range mini is now coming available on the second-user market at worthwhile price savings and, often just as important, we can offer fast

Available with parity MOS core or cache memory, expandable to 124KW, the processor includes as standard many features which are often expensive add-ons on other

- Integral memory management.
 Integral extended instruction set (EIS)
 Self-test diagnostic routines.
 Automatic bootstrap loader.
- Direct memory access. ★ Automatic Power Fail/Restart

DEC.
PDP11/03-SD Processor in 31/2" chassis complete with 16KW MOS
memory and E1S option.
BRAND NEW - ONLY £1495.00
PDP1/1/04 Processor in 101/2" chassis complete with 16KW MOS
memory and DL11W Interface.
BRAND NEW (can be enhanced to 28KW) £4500.00

PDP11/34 in 101/2" chassis complete with 69KB MOS memory PDP11/34 Processor (non-A) in 10½" chassis complete with 128KB MOS memory, DL11W Interface and programmers front panel £5900.00

PDP11 MEMORY	
DEC.	
MF11L 8KW core memory c/w 9-slot system unit	£975.00
MM11L 8KW core memory	£795.00
MM11LP 8KW parity core memory	£750.00
MM11LP 8KW parity core memory MM11DP 16KW core (ex DEC-maintained 11/34 system	ns).
BARGAIN OFFER — ONLY.	£395.00
MM11UP 16KW Parity core memory complete with 9-s	lot system
unit	£1500.00
MM11UP 16KW parity core memory (pre-requisite MF1	1UPI
***************************************	£1250.00
MSTTJP 16KW MOS memory	£675.00
MSV11C 16KW MOS memory (LSI11)	£495.00
MJ11-BE 64KW 11/70 memory	£4500.00
MK11-BE 64KW MOS memory for 11/70	£3950.00
MS11-MB 256KB ECC MOS memory for 11/44 (NEW) .	£3942.00

DISKS



MAGNETIC TAPE

Available from time to time — TU10, TU45, TE16 TS03 etc.

PDP11 OPTIONS

DEC.	
AA11D VT01 Controller with 4-slot System Unit	£125.00
DD11A 4-slot System Unit	£125.00
DD11B4-slot System Unit	£150.00
DD11-DK 9-slot backplane	£465.00
DLI1 Serial Interface	£250.00
DL11WA/B Serial Interface/Line Clock	£395.00
DR11C General Purpose Interface	£250.00
DRV11V 16-bit Parallel Interface	£225.00
DZ11A 8-line E1A MUX	£1395.00
FP11A Floating Point.	£1750.00
KL11 TTY Interface	£150.00
KW11L Real Time Clock	£150.00
KW11P Programmable Clock	£345.00
M105 Device Selector	£30.00
M792 ROM Diode Matrix	£195.00
M920 Unibus Connector	£12.00
M93 rO-YB Bootstrap	£325.00
	AATID VT01 Controller with 4-slot System Unit DD11A 4-slot System Unit DD11B 4-slot System Unit DD11B 4-slot System Unit DD11B 4-slot System Unit DD11DK 9-slot backplane DL1I WA/§ Serial Interface DL1I WA/§ Serial Interface/Line Clock DR1IC General Purpose Interface DRV1IV 16-bit Parallel Interface DX11A 8-line E1A MUX FP11A Floating Point KL11 TTY Interface KW1 IL Real Time Clock KW1 IP Programmable Clock M105 Device Selector M192 ROM Diode Matrix M920 Unibus Connector M93 TO-YB Bgotstrap

POWER SUPPLIES

H720 Power supply for BA i 1 Expander Box, BRAND NEW
SURPLUS
DDDGA C D II

PDP8A C.P.U. **DEC.**PDP8A Processors, systems and add-on memory usually available

PDP8A MEMORY	
DEC.	
MM8AA 8KW Core	£750.00

MM8AB 16KW Core . . . PDP8E CPU, MEMORY, OPTIONS

,,,	I DI OL CI O, INLINIONI, OI HOIAS	
	DEC.	
	DP8EB Communications Adaptor	£395.00
	KA8E Positive 1/0 Bus.	. £95.00
00.	KD8E Databreak.	£145.00
00	KL8E Synchronous Interface	£250.00
00	KP8E Power fail/auto restart	£95.00
	MM8E 4KW Core memory stack	£350.00
00	TA8E Dual Cassette Drive and Controller	£525.00
	VT8E Set graphics Control Modules	£250.00

TERMINALS

LA34 DECwriter 1V 30cps desk-top terminal, 132 columns, upper/lower case ASCII



LA36 DECwriter 11 Keyboard rrinter Terminal, The Terminal that has become an industry standard, with 132 column upper/lower case printing and switch-selectable speeds of 10, 15 & 30cps. Available with either 20mA or R\$232 interface. #750.00

display terminal. Please enquire for latest price and delivery £750.00



H1000 The low, low priced the low, low priced teletypewriter-compatible video display terminal. offering your choice of transmission speeds up to 9600 baud as well as parity generation and checking. 12 x 80 display upper case ASCII, RS232 prefface, choice of baud cates , choice of baud rate: SUPER VALUE

VDUs



H2000 Superb spec, including full XY cursor addressing and edit facility, 27 x 74 display, upper case ASCII, RS232 interface, switch-selectable baud rates £299.00

H2000C NOW ALSO AVAILABLE with 25 x 80 line format and £375.00

Modular One. Now with upper/lower case, XY cursor addressing, 24 x 80 line display, dual intensity detachable

PRINTERS

Heavy Duty Matrix printer with 64 ASCII upper case character set. 165 cps operation. 132 print positions with adjustable tractor feed.
Parallel input. ONLY..... £495.00

GP80 GRAPHICS.

BRAND NEW — LOST COST MATRIX PRINTER IDEAL FOR MICROPROCESSOR USERS SUCH AS HOBBYISTS & EDUCATIONALISTS OR ANY LOW-BUDGET APPLICATION



- 80-column printing with adjustable tractor feed Standard and double-width characters (12 cpi and 6 cpi) 30 cps print speed with 1-line
- Standard parallel (Centronics-
- type) interface Optional interfaces available for RS232, IEEE488, Tandy, PET,

RO printer, 80 columns, tractor feed, upper/lower case, ASCII, 20mA Interface £325,00 Hazertine.
Thermal printer, 80 columns, 30 cps silent RO with parallel TTL input
£395:00

Tally 1602.

Matrix printer. parallel input, upper/lower case, tractor feed, as new £995.00

Teletype.ASR 33 input/output terminal incorporating paper tape punch and reader. 64 ASCII upper case character set. T10 baud operation, even parity keyboard choice of RS232 or 20mA interface.

NOW ONLY	 . ,			 					 		 	£	595.0
Options.													
CL-type keyboard	 											5	£50.0
8th level marking											 	. 1	E25.0
Remote reader control	 											_ 5	E50.0
Reader step	 ٠.	, .	. ,			٠.					 	. 5	20.0
Auto reader	 							٠,	 . ,	. ,		. , 1	E25.0
Pedestal	 		٠.	 	. ,		 				 	. 1	30.0

February 1981......Latest Computer Equipment

PRINTERS



Low Cost Printer Offer. Teletype 33 printer mechanism including case but no keyboard or electronics. 64 upper case ASCII, electronic hobbyist ONLY . £85.00

Termiprinter 7075. Impact printer, upper/lower case, pin feed, RS232	£325.00
Texas.	1

- Full tape editing capability
 High-speed duplication and rewind
 Standard RS232 interface
 Standard RS232 interface





15in. diagonal tube, integral power supplies, accepts composite or separate video input. BRAND

Ball Miratel TTL15.

15in, diagonal green phosphor tube, integral power supply. Requires separate horizontal and vertical video input. BRAND NEW SURPLUS. £75.00

FLOPPY DISK DRIVES

- Capacity (Informatted):
 10kb (single density)
 20kb (double density)
 Transfer rate: 125/250 kilobits/sec.
 Average access time: 463ms.
 Read/Write and Write Protect electronics

Power requirements + 5VDC + 12VDC
Dimensions 5¾* x 3¼* x 8″, weight 3lbs
Supplied complete with technical manual.
Application notes are available on interfacing the SA400 to Intel
8080A. Motorola etc. £19



Shugart SA450. Double-sided, double density minifloppy providing 440KB unformatted storage capacity, vet the same compact size and we as the SA400.

- Shugart SA801.
 8° FLOPPY (NEW)

 Capacity (unformatted):
 400Kb (single density)
 800Kb (double density)
- ★ Transfer rate. 250/500 kilobits.
- sec.
 Average access time: 211 ms
 Read/Avrite and Write Protect
 electronics
 Power requirements
 +24VDC +5VDC —5VDC
 Dimensions 4# ×9½ × 14½ Supplied complete with technical manual £395.00

PAPER TAPE PUNCHES

Facit 4070.



The top quality punch that has become an industry standard Asynchronous 75cps operation. Adjustable for punching 5, 6, 7 or 8 level tape. Self-contained desktop unit incorporating supply and take-up spools, chad box, and TTL-compatible control logic . £650.00

KEYBOARDS

George Risk. New ASCII Keyboards New Low Prices



KB771 Superb 71-station ASCII keyboard incorporating separate numeric/Cursor control pad and installed in custom-built steel

KB756 56-station ASCII keyboard mounted on P.C.B. Mail Order Total KB710 10-key numeric pad. supplied with connecting cable.

Mail Order Total...... £8.00 £12.50 £15.24 £18.00 Mail Order Total. KB2376 Spare ROM encoder... £12.50 Mail Order Total KB15P Edge connector for KB756 of KB756MF . £3.25

Mail Order Total . £4.31

DC-512 DC convertor to allow operation at 5V only (plugs in to P.C.B.) . £7.50 Mail Order Total. £9.20 £4.25

Mail Order Total
PERK 56-station ASCII keyboard for PET complete with PET

Discounts available for quantities

DB25S Mating connector for KB771

Hours of Business: 9 a.m.-5 p.m. Mon-Fri. Closed lunch 1-2p.m.
ADD 15%VATTO ALL PRICES
Carriage and Packing charge extra on all items unless otherwise stated.

W/W-041 for further details

Electronic Brokers Limited 61/65 Kings Cross Road London WC1X9LN England Telephone: 01-278 3461 Telex: 298694 Elebro G





SUPER BARGAIN OFFERS LENCO FFR CASSETTE DECK

For those who missed our recent bargain CT4s we now are delighted to be able to offer Brand New Lenco FFR Decks complete with motor speed and auto-stop control board fitted and tested. These will control board fitted and tested. These will operate with any supply between 9 and 16 volts. This deck can be used for both record and playback applications and is fitted with an erase head. A mono record/play head is fitted and we can supply an extra stereo head, if ordered with the deck at the very special price of with the deck at the very special price of £2 plus VAT. We also supply, with each deck and completely FREE, one of our specially moulded escutcheons. This deck would normally cost about £25 but we are able to offer them, while they last, at only £9.99 plus VAT.



TOP LOADING HFTI CASSETTE DECK. Very limited quantity of British made Thorn 4499 top loading decks fitted with stereo R/P head, 3 digit re-settable counter, 12 volt electronic speed controlled motor and auto stop read. Very special price £12.99 Complete with top cover and cassette door. Post etc. £1.50. VAT £2.34.

LINSLEY-HOOD PEAK DRIVE INDICATOR

A very useful device, connected to loudspeakers giving a 4 light readouts of peak power delivered for the protection of both the loudspeaker and the perceived quality of sound & Gives instant indication even for peaks of only 5 microseconds duration. Unit uses CMOS technology, is self-contained and battery powered. Complete Kit except batteries, only £17.40 plus VAT.

Reprint of Article 250. No VAT Post Free.

LINSLEY HOOD CASSETTE RECORDER 1



We are the Designer Approved suppliers of kits for this excellent design. The Author's reputation tells all you need to know about the circuitry and Hart expertise and experience guarantees the engineering design of the kit. Advanced features include: High-quality separate VU meters with excellent ballistics. Controls, switches and sockets mounted on PCB to eliminate difficult wiring. Proper moulded escutcheon for cassette aperture improves appearance and removes the need for the cassette transport to be set back behind a narrow finger trapping slot. Easy to use, robust Lenco mechanism. Switched bias and equalisation for different tape formulations. All wiring is terminated with plugs and sockets for easy assembly and test. Sophisticated modular PCB system gives a spacious, easily built and tested layout. All these features added to the high-quality metalwork make this a most satisfying kit to build. Also included at no extra cost is our new HS15 Sendust Alloy record / play head, available separately at £7.60 plus VAT, but included FREE as part of the complete kit at £7 bp lus VAT.

REPRINTS of the 3 articles describing this design 45p. No VAT.

Part Cost of Post, Packing and Insurance

Over £50 - £1 50

Order up to £10 — 50p Orders £10 to £49 — £1 P&P Export Orders — Postage or shipping at cost plus £2 Documentation and Handling

Please send 9x4 SAE for lists giving fuller details and price breakdowns

Instant easy ordering, telephone your

requirements and credit card number to us on

Oswestry (0691) 2894

Personal callers are always welcome please note we are closed all day Saturda

NEW

NEW


Linsley-Hood 35 and 45 Watt **MOSFET Power Amplifiers**

New. Latest hot-off-the-press design by John Linsley-Hood described in this months issue of Hi Fi News. External appearance is identical to the 30 watt design but minor circuit changes and MOSFET output devices give lower distortion, audibly better sound and higher power output. The delicacy and transparency of tone quality enable this amplifier to outperform on a side-by-side comparison the bulk of amplifiers available today, even

to outperform of a side-by-side companies on the outperform of a side-by-side companies on a side-by-side companie

rints of MOSFET article. 25p. No VAT. Post Free.

LINSLEY-HOOD 30 WATT AMPLIFIER



The very latest amplifier design to be published and in our opinion the best yet. The concept was to produce an amplifier that sounded as good as the authors 75 watt design but which was cheaper and simple to build for applications where the higher power is not needed. This new kit is designed to match the Linsley-Hood Cassette Recorder 2 and a tuper will be available later to make a complete stackable system. A very advanced assembly system has been devised by us to make construction ultra simple and anyone who can solder components in a printed circuit board will find it great fun. Conventional wiring is at an irreducible minimum, only being needed to connect the mains transformer and pilot light. For an amplifier of this quality this kit represents incredible value for

All parts can be bought separately at a total cost of £79.12 but complete kits are available at a special introductory discount price of only £72 + VAT.

Reprints of original Articles from 'Hi Fi' News' 50p. Post Free. No VAT.

LINSLEY HOOD CASSETTE RECORDER 2



Our new improved performance model of the Linsley Hood Cassette Recorder incorporates our VFL 910 vertical front mechanism and circuit modifications to increase dynamic range. Board layouts have been altered and improved but retain the outstandingly successful mother and daughter arrangement used on our Linsley Hood Cassette Recorder 1.

Cassette Recorder 1. This latest version has the following extra features. Ultra low wow-and-flutter of .09% — easily meets DIN Hi-fi spec. Deck controls latch in rewind modes and do not have to be held. Full Auto stop on all modes. Tape counter with memory rewind. Oil damped cassette door. Latching record button for level setting. Dual concentric input level controls. Phone output. Microphone input facility if required. Record interlock prevents re-recording on valued cassettes. Frequency generating feedback servo drive motor with built-in speed control for thermal stability. All these desirable and useful features added to the excellent desire of the Linslev-Hood circuits and the quality of the components used makes this design of the Linsley-Hood circuits and the quality of the components used makes this new kit comparable with built-up units of much higher cost than the modest £94.90 + VAT we ask for the complete kit.

CASSETTE HEADS


IS15 SENDUST ALLOY SUPER HEAD. Stereo R / P. Longer life than Permalloy. High	ner
output than Ferrite. Fantastic frequency response. Complete with data 7.	60
HS16 Very latest Sendust Alloy Super Head with even better HF Response 8.	20
IC20 Stereo Permalloy R/P head for replacement uses in car players, etc 4.	
1C20 Stereo Permalloy R/P nead for replacement uses in car players, etc.	20
M90 Stereo R / P head for METAL tape. Complete with data	20
1561 Special Erase Head for METAL tape	90
1524 Standard Ferrita Erase Head	.50
-Track R/P Head. Standard Mounting	40
3484 2/2 (Double Mono) R/P Head. Std. Mtg 4	90
A STATE OF THE STA	25
ME151 2/2 Ferrite Erase. Large Mtg	,23
CCE/8M 2/2 Érase, Std. Mtg	.90
OC. OH ET E ELOOT VIOLENG.	_

All prices plus VAT

HART ELECTRONIC KITS LTD TI ELECTRUING OSWESTRY
PENYLAN MILL OSWESTRY WIRELESS WORLD FEBRUARY 1981









DON'T GAMBLE WITH PERFORMANCE BUY LEVELL VOLTMETERS

A.C. MICROVOLTMETERS

VOLTAGE & dB RANGES

15μV, 50μV, 150μV . . . 500V fsd. Acc. ± 1% ± 1% fsd ± 1μV at 1kHz. — 100, —90 . . . + 50dB. Scale —20dB/+6dB ref. 1mW/600Ω.

± 3dB from 1 Hz to 3MHz. RESPONSE

± 0.3dB from 4 Hz to 1MHz above 500 µV. TM3B filter switch: LF cut 10Hz. HF cut 100KHz, 10KHz or 350Hz.

INPUT IMPEDANCE Above 50mV: $10M\Omega < 20pF$

On $50\mu\text{V}$ to 50mV: $>5\text{M}\Omega$ <50pf.

AMPLIFIER OUTPUT 150mV at fsd.

type £130 type £145

BROADBAND VOLTMETERS

H.F. VOLTAGE & dB RANGES

1mV, 3mV, 10mV . . . 3V fsd. Acc. ± 4% ± 1% fsd at 30MHz. -50, -40... + 20dB.

Scale $-10 dB/+3 dB ref.1 mW/50\Omega$.

H.F. RESPONSE

± 3dB from 300kHz to 400MHz. ± 0.7dB from 1MHz to 50MHz.

L.F. RANGES

AMPLIFIER OUTPUT Square wave at 20Hz on H.F. with amplitude proportional to square of input.

As TM3 on L.F.

TM6A £199

£215

D.C. MICROVOLTMETERS

CURRENT RANGES

30pA, 100pA, 300pA . . . 300mA. Acc. ± 2% ± 2% fsd ± 2pA. CZ scale.

LOG. RANGE

 \pm 5µV at \pm 10% fsd, \pm 5mV at \pm 50% fsd, ± 500m V at fsd.

RECORDER OUTPUT \pm 1V at fsd into $> 1k\Omega$.

TM10 £106

These instruments incorporate many useful features, including long battery life. All A type models have 83mm scale meters and case sizes of 185 x 110 x 130mm. B types have 127mm mirror scale meters and case sizes of 260 x 125 x 180mm. Fully detailed specification sheets are available on request for our complete range of portable instruments. Prices are ex-works, carriage, packing and VAT extra. Optional extras are leather cases and power units.



ELECTRONICS LTD.


MOXON STREET, BARNET, HERTS., EN5 5SD. TEL: 01-449 5028/440 8686

FAST ERECTING

For World-wide Telecommunications in the 1980s

Clark Masts Ltd. are specialists in the design and manufacture of telescopic and sectional mast systems. With over 25 years' experience in supplying masts to meet exacting military and civil specifications we have the expertise you can depend on. Extended heights 4m-30 metres capable of lifting headload 1 kg-200 Kgs., sectional or telescopic air operated for field or vehicle mounting. Write or phone us for details today.

Field mounted Clark 10 metre Type 73 sectional mast shown with radio relay antenna fitted. Available in heights up to 30 metres, mechanically extended.




CLARK MASTS LTD. Binstead Isle of Wight PO33 3PA, England

Telephone: Ryde (0983) 63691

Telex: 86686





INSIST ON VERSATOWER

BY PROFESSIONALS— FOR PROFESSIONALS

The VERSATOWER range of telescopic and tilt-over towers cover a range of 25ft to 120ft (7.5M to

Designed for Wind Speeds from 85mph to 117mph conforming with CP3 Chapter V, part 11.

Functional design, rugged construction and total versatility make it first choice for telecommunications.

Trailer mounted or static, the VER-SATOWER solves those difficult problems of antenna support, access and ground level maintenance.

A programme of continuous product development has led to a range of over 50 models, all available at highly competitive prices. This coupled with our quality assurance scheme ensures that we maintain the leader position we enjoy today.

VERSATOWER

THE PROFESSIONALS' CHOICE

PORTLAND HOUSE, COPPICE SIDE **BROWNHILLS, WEST MIDLANDS** TEL: (05433) 4321 TELEX: 335243 SEL

WW-044 FOR FURTHER DETAILS





Keithley D.M.M. Test Equipment: Quality. With machines like the 169 shown above. 3½ digits; .25% accuracy. A nononsense five function D.M.M. at a no-nonsense price.

Choice. The Keithley range spans Pocket, 31/2, 41/2, 51/2 digit D.M.M.'s; many with I.E.E.E. options. So we can be sure of having exactly the right product for your own requirements. Built to a standard that very few people can

Cost. And at a price even fewer can match. From £79 + V.A.T., Keithley D.M.M. test equipment is backed by the resources of a specialist company with a formidable reputation. To find out more, just fill in the coupon, and get your free literature today.

KEITHLEY

Keithley Instruments Ltd.

1 Boulton Road Reading Berkshire RG2 0NL Telephone (0734) 861287 Telex 847047



WW - S FOR FURTHE DETAILS

WW - 018 FOR FURTHER DETAILS

Built: £99.95

Including VAT, post and packing, free course in computing, free mains adaptor.

Kit: £79.95

Including VAT, post and packing, free course in computing

This is the ZX80. A really powerful, full-facility computer, matching or surpassing other personal computers at several times the price. 'Personal Computer World' gave it Stars for 'excellent value'. Benchmark tests say it's faster than all previous personal computers.

Programmed in BASIC – the world's most popular language – the ZX80 is suitable for beginners and experts alike. And response from enthusiasts has been tremendous – over 20,000 ZX80s have been sold so far!

Powerful ROM and BASIC interpreter

The 4K BASIC ROM offers remarkable programming advantages:

- * Unique 'one-touch' key word entry: the ZX80 eliminates a great deal of tiresome typing. Key words (RUN, PRINT, LIST, etc.) have their own single-key entry.
- * Unique syntax check.
- A cursor identifies errors immediately.


 * Excellent string-handling capability –
 takes up to 26 string variables of any
 length. All strings can undergo all
 relational tests (e.g. comparison).
- * Up to 26 single dimension arrays.
- * FOR/NEXT loops nested up to 26.
- * Variable names of any length.
- * BASIC language also handles full Boolean arithmetic, condition expressions, etc.
- Randomise function, useful for games and secret codes, as well as more serious applications.
- * Timer under program control.
- PEEK and POKE enable entry of machine code instructions.
- * High-resolution graphics.
- * Lines of unlimited length.

Unique RAM

The ZX80's 1K-BYTE RAM is the equivalent of up to 4K BYTES in a conventional computer – typically storing 100 lines of BASIC.

No other personal computer offers this unique combination of high capability and low price.





The ZX80 as a family learning aid. Children of 10 years and upwards are quick to understand the principles of computing—and enjoy their personal computer.

The Sinclair teach-yourself BASIC manual

If the specifications of the Sinclair ZX80 mean little to you—don't worry. They're all explained in the specially-written 128-page book (free with every ZX80). The book makes learning easy, exciting and enjoyable, and represents a complete course in BASIC programming—from first principles to complex programs.

Kit or built - it's up to you

In kit form, the ZX80 is pleasantly easy to assemble, using a fine-tipped soldering iron. And you may already have a suitable mains adaptor – 600 mA at 9VDC nominal unregulated. If not, see the coupon.

Both kit and built versions come complete with all necessary leads to connect to your TV (colour or black and white) and cassette recorder. Plug in and you're ready to go. (Built versions come with mains adaptor.)

personal computer.

Now available for the ZX80... New 16K-BYTE RAM pack



Science of Cambridge Ltd.

6 Kings Parade, Cambridge, Cambs., CB2 1SN.

Massive add-on memory. Only £49.95.

The new 16K-BYTE RAM pack is a complete module designed to provide you—and your Sinclair ZX80—with massive add-on memory. You can use it for those really long and complex programs—or as a personal database. (Yet it can cost as little as half the price of competitive add-on memory for other computers.)

For example, you could write an interactive or 'conversational' program to show people what your ZX80 can do. With 16K-BYTES of RAM, they could be talking to your computer for hours!

Or you can store a mass of data – perhaps in a fairly simple program – such as a name and address list, or a telephone directory.

And by linking a number of separate programs together into one giant, but modular, program, you can achieve the same effect as loading several programs at once.

We're also confident that it won't be long

before you can buy cassette-based software using the full 16K-BYTE RAM. So keep an eye on the personal computer magazines – and brush up your chess perhaps!

The RAM pack simply plugs into the existing expansion port on the rear of the ZX80. No wires, no soldering. It's a matter of seconds and you don't need another power supply. You can only add one RAM pack to your ZX80 – but with 16K-BYTES who could want more!

How to order

Demand for the ZX80 exceeds all other personal computers put together! So use the coupon to order today for the earliest possible delivery. All orders will be despatched in strict rotation. We'll acknowledge each order by return, and tell you exactly when your ZX80 will be delivered. If you choose not to wait, you can cancel your order immediately, and your money will be refunded at once. Again, of course, you may return your ZX80 as received within 14 days for a full refund. We want you to be satisfied beyond all doubt—and we have no doubt that you will be.

To: Science of Cambridge, FREEPOST 7, Cambridge CB2 1YY.

Remember: all prices shown include VAT, postage and packing. No hidden extras. Please send me:

Qty	Item	Code	Item price •	Total £
	Sinclair ZX80 Personal Computer kit(s). Price includes ZX80 BASIC manual, excludes mains adaptor.	02	79.95	
	Ready-assembled Sinclair ZX80 Personal Computer(s). Price includes ZX80 B ASIC manual and mains adaptor.	01	99.95	
	Mains Adaptor(s) (600 mA at 9V DC nominal unregulated).	03	8.95	
	16K-BYTE RAM pack(s).	18	49.95	
	Sinclair ZX80 Manual(s). (Manual free with every ZX80 kit or ready-made computer).	06	5.00	

NB. Your Sinclair ZX80 may qualify as a business expense.

TOTAL . C

l enclose a cheque/postal order payable to Science of Cambridge Ltd for £ —— Please print

Name: Mr/Mrs/Miss

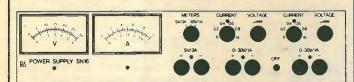
Address ___

FREEPOST - no stamp needed.

WRW02

WW — 007 FOR FURTHER DETAILS

Take your pick from the SN series



Bang & Olufsen's SN 14, 15, and 16 are versatile current and voltage supply units for use in the lab, production, workshop and training centers.

Which one you choose will depend on what you need. SN 14: 0-20V/0-2A remotecontrolable SN 15: 0-50V/0-1A remotecontrolable SN 16: 2x0-30V/0-1A and 5V/3A

Bang & Olufsen electronic instruments are also, wow/fluttermeters, oscillators, milliohmmeters, voltmeters and distortion-

UK agent: Danbridge (UK) Limited, Sherwood House, High Street, Crowthorne, Berkshire RG117AT Tel.: (034 46) 2369 TLX: 847782

Bang&Olufsen

DK - 7600 Struer

The New FM/AM 1000s with

SUPER-S

something else!

Mike Taylor

Spectrum Analyser-we call it the

A portable communications service monitor from IFR. light enough to carry anywhere and good enough for

most two-way radio system tests.

tone generator, deviation meter,

wattmeter, voltmeter, frequency

engineers who could be doing

For further information contact

error meter-and up to five service

The FM/AM 1000s can do the work

of a spectrum analyser, oscilloscope,

modulation meter, signal generator,

IFR precision simulators


Tel: 01-759 2811 Telex: 23734

FLDTEC G

WW-042 FOR FURTHER DETAILS



Amcron INDUSTRIAL MUSCLE



Model - M600

★ POWER RESPONSE DC — 20KHz ± 1dB

* OUTPUT POWER IN EXCESS OF 1.5kW INTO 2.75 Ohm LOAD (CONTINUOUS R.M.S.).

* D.C. OUTPUT 20 AMPS AT 100 VOLTS OR 2KVa.

★ HARMONIC DISTORTION LESS THAN 0.05% DC-20KHz AT 1kW INTO 6 OHMS

PLUG-IN MODULES: CONSTANT VOLTAGE/CURRENT, PRECISION OSCILLATORS * UNIPOLAR AND BIPOLAR DIGITAL INTERFACES, FUNCTION GENERATORS, AND MANY OTHERS.

* OUTPUT MATCHING TRANSFORMERS AVAILABLE TO MATCH VIRTUALLY ANY LOAD.

* FULL OPEN AND SHORT CIRCUIT PROTECTION GUARANTEED STABLE INTO ANY LOAD.

* TWO UNITS MAY BE CONNECTED TO PROVIDE UP TO 4kW.

* INTERLOCK CAPABILITY FOR UP TO EIGHT UNITS.

* 3-YEAR PARTS AND LABOUR WARRANTY.

For full details on all Amcron Products write or phone Chris Flack



Kirkham Electronics

DIVISION OF K.R.S. LIMITED TELEPHONE (037 976) 639/594

WW - 005 FOR FURTHER DETAILS

WW - 017 FOR FURTHER DETAILS

For top performance at low power change down to ZN426 D to A.



You want a monolithic 8-bit digital to analogue converter for low power applications? Go for ZN426. It has on-chip 2.5V precision reference and takes only 5mA from a single 5V supply.

WIRELESS WORLD FEBRUARY 1981

Ferranti DAC's give reliable performance and reduce costs.

Send for data or contact: I C Marketing, Ferranti Electronics Limited. Fields New Road, Chadderton, Oldham, OL98NP. Telephone: 061-624 0515 Telex: 668038







MORE SPEC. FOR YOUR MONEY



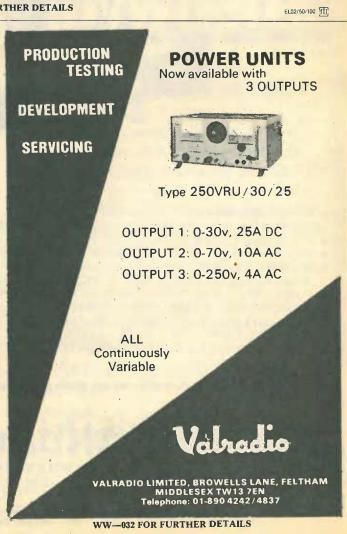
TYPE 631 FILTER OSCILLATOR

£112 & 2.50 carriage, ins. etc.

MODES -

TYPE 631 LF - £118.13 & 2.50 carriage, ins. etc. Low frequency version 0.01Hz to 10KHz

FROM OMB ELECTRONICS WW - 053 FOR FURTHER DETAILS



SERIES III + COMPATIBILITY



Series III and IIIS precision pick-up arms are suitable for all cartridges having ½ " fixing centres, weighing not more than 12 grams and requiring a tracking force not higher than 2.5 grams. They are adaptable to suit the mass and compliance of the cartridge, which may employ a moving coil, moving iron, moving magnet or any other generating principle.

Series III arms are true low mass designs with headroom to increase effective mass as desired whereas with high mass arms reduction is generally impracticable.

We shall be pleased to send you information sheet No. 24 which tells you how to adjust effective mass to suit your cartridge. It could make all the difference to your listening.

The best pick-up arm in the world

Write to Dept 0660. SME Limited, Steyning, Sussex, BN43GY, England

WW - 008 FOR FURTHER DETAILS

CS1830 FROM TRIO

Since it's introduction, the CS1830 has been our top seller, and no wonder, when you glance at the comprehensive specification and the extremely attractive price which includes two matching X1/X10 probes.

Add to that the fact that we can normally supply from stock and you have a winner. Some of the details are listed here but if you need further information, just contact us and we'll be happy to assist.

C.R.T.:

120 x 96 mm rectangular PDA with internal graticule

Y Bandwidth: DC - 30MHz

Sensitivity:

5mV/div (30MHz) 2mV/div (20MHz)

Input RC:

1M/23pF Risetime: 11.7nS

Beam Switch: Chop/alternate

CH1, CH2, Dual, Add, Subtract

Time Base:

Triggered, auto, or single shot

Sweep Time: 0.5S/div-200nS/div (40nS using X5 mag) 20 ranges in 1-2-5 sequence

Sweep Delay:

100mS-1uS adjustable with trace bright up for delay


Z Modulation

TTL compatible 10K impedance 5MHz bandwidth

Trace Rotation: **Flectrical**

And the Price?

£455 + VAT (includes 2 probes)



Also CS1577A Dual 30Mhz/2mV Signal Delay etc.

£410 + VAT



receiving for the discerning few.



inc. VAT
inc. VAT
inc. VAT

The NRD 515 is a PLL-synthesised communications receiver of the highest class featuring advanced radio technology combined with the latest digital techniques. The new NRD 515 is full of performance advantages including general coverage, all modes of operation, PLL digital VFO for digital tuning, 24-channel frequency memory (option), direct mixing pass-band tuning, etc. JRC's 65 years of radio communications experience will give you "the world at your fingertips". The NRD 515 is but a single item from the JRC product range which extends all the way to full marine radio installations for supertankers.

LOWE ELECTRONICS Ltd. CHESTERFIELD ROAD, MATLOCK, DERBYSHIRE DE4 5LE

TEL. 0629 2430/2817

WW-037 FOR FURTHER DETAILS

HREE FOR FREE Electronics by Numbers Projects No 7, No 8, No 9

EXPERIMENTOR BREADBOARDS

No soldering modular breadboards, simply plug components in and out of letter number identified nickel-silver contact holes. Start small and simply snap-lock boards together to build a breadboard of

All EXP Breadboards have two bus-bars as an integral part of the board, if you need more than 2 buses simply snap on 4 more bus-bars with the aid of an EXP

EXP 325 £1.60 The ideal breadboard for 1 chip circuits. Accepts 8, 14, 16 and up to 22 pin ICs. Has 130 contact points including two 10 point bus-bars.

EXP 350 £3.15 Specially designed for working with up to 40 pin ICs perfect for 3 & 14 pin ICs. Has 270 contact points including

two 20 point bus-bars.

EXP 300 £5.75 The most widely bought bread-board in the UK With 550 contact

points, two 40 point bus-bars, the EXP 300 will accept any size IC and up to 6 x 14 pin DIPS. Use this breadboard with Adventures in Microelectronics.

EXP 600 £6.30 Most MICROPROCESSOR projects in magazines and educational books are built on the EXP 600.

iskumikanka

EXP 650 £3.60 Has .6"centre spacing so is perfect for MICROPROCESSOR applications

EXP 4B £2.30 Four more bus-bars in "snap-on" unit.

The above prices are exclusive of P&P and 15% VAT

THE CSC 24 HOUR SERVICE TELEPHONE (0799) 21682

With your Access, American Express, Barclaycard number and your order will be in the post immediately

CONTINENTAL SPECIALTIES CORPORATION



C.S.C. (UK) LTD Dept. 7PP Unit 1, Shire Hill Industrial Estate, Saffron Walden, Essex CB11 3AQ. Tel: Saffron Walden (0799) 21682 Telex: 817477 Available from selected stockists

ELECTRONICS BY NUMBERS

No. 7 DIGITAL DICE

Roll the dice - the electronic way! The digital dice gives you an instant score randomly chosen from 1 to 6, every time you press the button. No losing this under the table!


No. 8 QUIZ MASTER

Play your own 'Sale of the Century'! Up to four contestants pit their wits; the first one to get the answer lights up his 'win' light, and stops anybody else from having a go.

No. 9 MOVING TARGET GAME

Test your reactions! A moving 'line of light' travels along from left to right, over and over again. You've got to 'fire' at just the right' moment to score a hit. Fun for all the family!

Want to get started on building exciting projects, but don't know how? Now using **EXPERIMENTOR BREADBOARDS and** following the instructions in our FREE 'Electronics By Numbers' leaflets, ANYBODY can build electronic projects. For example, take one of our earlier projects, a L.E.D. Bar Graph;



You will need; One EXP 300 or EXP 350 breadboard, 15 silicon diodes, 6 resistors, 6 Light Emitting Diodes

Just look at the diagram, Select R1, plug it into the lettered and numbered holes on the EXPERIMENTOR BREADBOARD, do the same with all the other components, connect to the battery, and your project's

finished. All you have to do is follow the large, clear layouts on the 'Electronics by Numbers' leaflets, and ANYBODY can build a perfect working project.

For full detailed instructions and layouts of Projects, 7, 8 and 9, simply take the coupon to your nearest CSC stockist, or send direct to us, and you will receive the latest 'FLECTRONICS BY NUMBERS' leaflet

If you missed projects, 1, 2 and 3, or 4, 5 and 6, please tick the appropriate box in the coupon.

PROTO-BOARDS

The ultimate in breadboards for the minimum of cost. Two easily assembled kits.



PB6 Kit, 630 contacts, four 5-way binding posts accepts up to six 14-pin Dips.

PROTO-BOARD 6 KIT £9.20



PB 100 Kit complete with 760 contacts accepts up to ten 14-pin Dips, with two binding posts and sturdy base. Large capacity with Kit economy

PROTO-BOARD 100 KIT £11.80

NAME.

TO RECEIVE YOUR FREE COPY OF PROJECTS 7, 8 and 9 Just clip the coupon For immediate action

Give us your name and full postal address (in block capitals). Enclose chaque, postal order or credit card number and expiry date, indicating in the appropriate box(es) the breadboard(s) you require.

The C.S.C. 24 hour, 5 day a week service.

Telephone 0799 21682 and give us your Access,
American Express or Barclaycard number and your order will be in the post immediately IC CAPACITY 14 PIN.DIP. UNIT PRICE INC. Qty P&P & 15% VAT req. EXPERIMENTOR CONTACT READROARDS EXP 325 £ 2.70 £ 4.48 **EXP 350** 270 £ 7.76 **EXP 300** 550 £ 8.39 **EXP 600** use with 0.6 pitch Dip's Strip Bus-Bar £ 5.00 EXP 650

EXP 4B	Bus-Bars		L 3.30	
PROTO-BDARDS				
PB6	630	6	£11.73	T
PB100	760	. 10	£14.72	
0.00 (1.114)	11 11 15	. 700 11 11 4 0	1 1 - 1 1911 1 - 1 - 1	1 =

I enclose cheque/P.O. for £. Debit my Barclaycard, Access, American Express card No. Expiry date If you missed project No's

1, 2, 3, 4, 5, and 6, tick box. For Free catalogue tick box C.S.C. (UK) Limited, Dept. 7PP, Unit 1, Shire Hill Industrial Estate, Saffron Walden, Essex CB11 3AQ.

Tel: Saffron Walden (0799) 21682 Telex: 817477

ALL INSTRUMENTS FEATURED HERE ARE AVAILABLE EX-STOCK OR ON SHORT DELIVERY



PHILIPS METERS MAKE A FINE FAMILY

PM 2517 digital multimeter

- * Full four digits
- * Choice of LED or LCD display
- * True RMS AC readings (AC coupled)
- * Autoranging with manual override
- * Current up to 10 A
- * Options include temperature and data hold probes

Reader inquiry number 220

PM 2505 electronic analogue multimeter

- * 62 measuring ranges
- * High V and A sensitivity
- * 10 MΩ input impedance
- * Continuity check by sound signal

* Linear resistance ranges to $30 \text{ M}\Omega$

- * Automatic polarity indication
- * Unique movement for high accuracy and repeatability

Reader inquiry number 221

OSCILLOSCOPE VALUE STARTS HERE

PM 3207 dual trace oscilloscope

- * Ideal for service and general purpose applications
- * Triggering from either channel or external input
- * Auto TV triggering
- * Same sensitivity on X and Y channels
- * B-invert facility
- * Full 8 x 10cm screen

Reader inquiry number 222



Test & Measuring Instruments

PHILIPS INTELLIGENT COUNTERS-THE RESOLUTION FOR'81

PM 6667 and PM 6668 high resolution counters

- * I GHz (PM 6668) or 120 MHz (PM 6667)
- * Reciprocal technique giving fast high resolution measurements down to
- * Auto triggering on all waveforms and duty cycles
- * 15 mV RMS sensitivity
- * High stability X-tal oscillators: 10⁻⁷/month
- * Microprocessor control



* Self-diagnosis routine

* Battery option

Reader inquiry number 223

LF PRODUCT WITH A SPECIAL

PM 5190 LF synthesizer

- * 0.001 Hz -2 MHz frequency range * IEC — bus
- interface standard for total remote control
- * Microprocessor control with LED
- * Extremely accurate frequency setting

waveforms plus TTL output Reader inquiry number 224

TWO EXAMPLES FROM THE WIDE **PULSE RANGE**

PM 5716 pulse generator

- * | Hz-50 MHz repetition rate
- * 6nS-100 mS rise and fall times
- * 2V-20V amplitude within the range of -20V - + 20V
- * Independent control for upper and lower pulse levels
- * Pulse amplitude limiter to protect device under test
- * Built-in 50Ω backmatch
- * Versatile facilities for external triggering, gating and pulse amplifying

Reader inquiry number 226



PM 5705 pulse generator

- * 0.1 Hz to 10 MHz frequency range
- * TTL compatible outputs, normal and complementary
- * 1.0V to 15V into 50Ω for TTL, HNIL and MOS applications
- * Baseline offset from 0 up to +2V
- * External triggering on positive or negative slope: gating and single shot
- * Education package 5705 E also available Reader inquiry number 227

within $\pm 1 \times 10^{-6}$

* High short and

long-term

* Fast 'feather

parameter

* Sine, triangle,

selection

stability

touch'

CATALOGUE and Measuring Instruments catalogue is available now

BIG NEW

Within its 300 pages are details and specifications of the full Philips range, including all the latest products.

Send for your copy by circling reader inquiry number 228.

Distributors for Philips Test and Measuring Instruments

All the products in this advertisement, with the exception of the pulse and LF equipment, are available from Philips Service Centres. Telephone 01-686 0505 for the address of your nearest branch

The PM 2517 digital multimeter and PM 3207 oscilloscope are also distributed by Wessex
Electronics Ltd, 114-116 North Street, Downend, Bristol BS 16 5SE. Tel (0272) 571404.

These facilities are in addition to the comprehensive sales and support service provided by the Philips Electronic Instruments Department (see address below)



Use the inquiry service to obtain information about the products which interest you. Alternatively 'phone Cambridge 358866 and speak to our Commercial office on extension 145 or 148.

PM 2517 digital multimeter 220 PM 2505 analogue multimeter 221 222 PM 3207 15 MHz oscilloscope 223 PM 6667/6668 counters 224 225 PM 5190 LF synthesizer PM 5132 function generator 226 PM 5716 pulse generator PM 5705 pulse generator 1981 Test & Measuring 228 catalogue

Pye Unicam Ltd


Philips Electronic Instruments Department, York Street, Cambridge CB1 2PX, England. Tel Cambridge (0223) 358866 Telex 817331

WIRELESS WORLD FEBRUARY 1981



Hilomast Ltd





HILOMAST LIMITED

THE STREET HEYBRIDGE — MALDON ESSEX CM9 7NB ENGLAND Tel. MALDON (0621) 56480 TELEX NO. 995855

WW-043 FOR FURTHER DETAILS

COMMUNICATION TUBES - EX STOCK

4-65A	5763	QQV06-40A
4-125A	6080	QQV07-50
4-250A	6146/A/B	QV08-100
4-400A	6155	QY4-125
4-1000A	6156	QY4-250
4CX250B	7527	QY4-400
4CX350A	8042	QY5-3000A
4CX1500A	QQV03-10	& MORE
4CX1500B	QQV03-20A	

R/F POWER TRANSISTORS — EX STOCK

2N3375	2N5102	BLY33	BLY88
2N3553	2N5590	BLY34	BLY89
2N3632	2N5591	BLY36	BLY91
2N3733	2N5641	BLY53A	BLY92
2N4040	2N5642	BLY55	BLY93
2N4127	2N5643	BLY83	BLX13
2N4128 ′	2N6080	BLY84	BLX14
2N5070	2N6081	BLY85	BLX67
2N5071	2N6082	BLY87	BLX68
2N5090	2N6083		& MORE



SEND FOR DETAILS TO: AERO ELECTRONICS (AEL) LTD GATWICK HOUSE HORLEY, SURREY, ENGLAND TEL: (02934) 5353 TELEX 87116 (AERO G) CABLES AERO G TELEX HORLEY

WW-048 FOR FURTHER DETAILS

.E.D.s	.125	and	.2
--------	------	-----	----

LiLibis iles alla ie					
	1+	100+	1000+		
RED YELLOW	.08	.069	.058		
or	.11	.10	.09		

CARBON FILM

RESISTORS E12 SERIES



T.I. LOW PROFILE I.C. SOCKETS



1N4148 Diodes

1	1+ 100+ 000+	.02 .016 .013
_		

Prices per 100. Larger and Mixed. Quantity prices avail-

			J * *	
100	off	one	type	.70p
500	off	one	type	.64p
000	off	one	type	.58p
		.5		
100	off	one	type	.90p
			type	.80p
000			type	.72p
	1-	+	100+	500+
8pin	.0	75p	.068p	.06p
4pin		9	.082	.073
6pin	.1	0	.096	.085
8pin	.1	25	.113	.10
0pin		4	.126	.113
2pin		5	.135	.12
Anin	4	6	125	12

.145

Please add £1.50 handling charge and 15% V.A.T.

We also stock transistors, diodes, TTL, CMOS, capacitors, switches, connectors etc. Free catalogue available to trade

Harrison Bros.

Electronic Distributors

22 Milton Road, Westcliff-on-Sea Essex SSO 7JX England Tel. Southend-on-Sea (0702) 32338

WW-011 FOR FURTHER DETAILS





have only half the weight and height of their laminated equivalents and are appreciably more efficient. Our toroidals cost virtually the same as the older types which they are rapidly replacing. Induced hum is reduced by a factor of ten. Supplied with rigid mounting kit with centre bolt, steel and neoprene washers

30va 70mm dia. × 30mm Weight 0.45 Kg **£4.71** | 160va Weight 1.8 Kg

(+£1.00 p.p. + 0.86 VAT)			(+£1.4	0p.p. + £1.54 VAT	
TYPE 1X010	SECONDARY RMS VOLTS 6+6	SECONDARY RMS CURRENT 2.50	TYPE	SECONDARY RMS VOLTS	SECONDARY RMS CURRENT
1X011 1X012	9+9	1.66 1.25	5X012 5X013 5X014	12 + 12 15 + 15 18 + 18	6.66 5.33 4.44
1X013 1X014 1X015	15 + 15 18 + 18 22 + 22	.I.00 0.83 0.68	5X015 5X016 5X017	22 + 22 25 + 25 30 + 30	3.63 3.20 2.66
1X016 1X017	25 + 25	0.60	5X018 5X028 5X029	35 + 35 110 220	2.28 1.45 0.72
50va	80mm dia. x 35 Weight 0.9 Kg		5X030	240	0.66
2X010	(+£1.1	4.16	225v	110mm dia. x 4 Meight 2.2 Kg	^{5mm} £10.59
2X011 2X012	9+9 12+12	2.77 2.08			0 p.p. + £1.81 VAT)
2X013	15 + 15	1.66	6X014 6X015	18+18 22+22	6.25 5.11
2X014 2X015	18 + 18 22 + 22	1.38 1.13	6X016 6X017	25 + 25	4.50 3.75
2X016 2X017	25 + 25 30 + 30	1.00	6X018 6X026	35 + 35 40 + 40	321
2X028 2X029	110	0.45 0.22	6X028	110	2.81
2X030	240	0.20	6X029 6X030	220 240	1.02 0.93
80 _{va}	90mm dia. x 30 Weight I Kg		000	110mm dia v 5	0mm 040 05
		p.p. + £1.04 VAT)	300v	Weight 2.6 Kg	^{10mm} £12.27
3X010	6+6	6.64		(+£1.6	0p.p. + £2.08 VAT
3X011 3X012	9+9 12+12	4.44 3.33	7X016 7X017	25 + 25 30 + 30	6.00 5.00
3X013 3X014	15 + 15 18 + 18	2.66	7X018 7X026	35 + 35 40 + 40	4.28 3.75
3X015 3X016	22 + 22 25 + 25	1.81	7X025	45 + 45	3.33 2.72
3X017 3X028	30 + 30	1.33 0.72	7X028 7X029		1.36
3X029	220	0.36	7X030	240	1.25
3X030	240	0.33	FOO	140mm dia. × 6	^{0mm} £16.35
120va	90mm dia. x 40 Weight 1.2 Kg	^{mm} £6.72	DUUV	Weight 4 Kg	£10.33
	(, 51 30	D D . CI 20 1/570		(±1.7)	p.p. + £2.71 VAT)

CHOICE OF 3 PRIMARY INPUTS

(+£1.30 p.p. +£1.20 VAT

I.L.P. Toroidal Transformers are available in choice of 110V, 220V, 240V, coded as follows: (Secondaries can be connected in series or parallel)

For 110V Primary insert 0 in place of "X" in type number.
For 220V Primary (Europe) insert 1 in place of "X" in type number.
For 240V Primary (U.K.) insert 2 in place of "X" in type number. Example - 120VA 240V 15+15V, 4A = 42013.

* CUSTOMER DESIGN ENQUIRIES INVITED. QUANTITY PRICE LIST AVAILABLE.

FREEPOST facility.(U.K. only).

Simply address envelope to FREEPOST to address below. NO STAMP REQUIRED

TO ORDER Enclose cheque/Postal Order/Money Order payable to I.L.P.
Electronics Ltd or quote your ACCESS or BARCLAYCARD
account No. To pay C.O.D. add £1 extra to TOTAL value of order.
Also available from ELECTROVALUE and MARSHALLS.





TRANSFORMERS

• I.L.P. TOROIDAL TRANSFORMERS

A division of I.L.P. ELECTRONICS LTD.

FREEPOST T5 GRAHAM BELL HOUSE ROPER CLOSE Phone (0227) 54778 Technical (0227) 64723 Telex 965 780





This unit provides simple, reliable programming of up to 8 EPROMS simultaneously. It has been designed for ease of operator use - a single 'program' key starts the self check - blank check program - verify sequence.

ndependent blank check & verify controls are provided along with mode, pass/fail indicators for each copy socket and a sounder to signal a correct key command & the end of a programming run. Any of the 2704/2708/2716 (3 rail) & 2508/2758/2516/2716/2532/2732 (single rail) EPROMS may be selected without hardware or personality card changes. PRICE £545 + VAT. Postage paid

BULK EPROM ERASING



EX-STOCK



MODEL UV141 EPROM ERASER

- 14 EPROM capacity
- Fast erase time
- Built-in 5-50 minute timer
- Convenient slide-tray loading of devices Safety interlocked to prevent eye and skin damage
- Rugged construction
- MINS & ERASE indicators
- Price £78 + VAT postage paid **MODEL UV140 EPROM ERASER**

Similar to Model UV141 but without timer. Price £61.50 + VAT

10-24 25-49 50-99 100 up 2716 (450ns) £9.00 £8.00 £7.35 £7.00 £6.60

(single rail) 2708 (450ns) £4.80 £4.30 £3.90 £3.60 £3.40
DEDUCT A FURTHER 5% FOR CASH WITH ORDER ON

Postage and Packing is included in all prices. ADD VAT at 15%. All our EPROMS are manufactured by leading companies and are fully guaranteed, branded and to full specification.

WRITE OR TELEPHONE FOR FURTHER DETAILS OR SEND OFFICIAL COMPANY ORDERS/CHEQUES TO:

PLEASE NOTE NEW ADDRESS & TELEPHONE NUMBER

GPINDUSTRIAL ELECTRONICS LTD

Unit 6, Burke Road, Totnes Industrial Estate, Totnes, Devon Telephone: Totnes (0803) 863360 sales, 863380 technical DISTRIBUTORS REQUIRED - EXPORT ENQUIRIES WELCOME

WW-010 FOR FURTHER DETAILS



Equipment Wire, Mains Cables, Ribbon Cables, electronic components. With a catalogue Uniradio, Coax, Miniature and Standard Multicores. The 3 times a year - a big company list of over widest selection at the most competitive prices. 154 product lines devoted to Equipment Wires and Cables 2000 products, many of them not found in manufactured to BS and DEF Standards. Equipment Wire other catalogues, and big company section includes a 7/0.12 mm. PVC covered wire for small P.C.B. applications and E.T.F.E. Wire - a 120°C Tefzel back-up. Verospeed still delivers that smallinsulated wire which offers a low cost alternative to company response. All orders phoned in P.T.F.E. All are manufactured by the world's biggest manufacturer of Cables - B.I.C.C. - and are available via by 3.00 p.m. go out in the 5.30 post. Verospeed's famous "by return" service.

> Send for your copy of the one-off shop. Test our service by phoning 0703 618525 before 3.00 p.m. - and your catalogue will be in the post tonight.

Look for it in THE ONE-OFF SHOP

Britain's fastest growing distributor of branded electronic components. Verospeed, Stansted Road, Boyatt Wood, Eastleigh, Hants. SO5 4ZY Telex 477144

WW - 069 FOR FURTHER DETAILS



Professional Quality

LEDs

Our range of discrete light-emitting diodes currently provides about 400 variations in size, shape, light output and colour. There are — RECTANGULAR, SQUARE, TRIANGULAR, CIRCULAR and

BAR DISPLAYS with various lenses.

A few of the most popular types are listed below.

Zaerix **Electronics** Limited

46 Westbourne Grove London, W2 5SF Telex 261306 Tel: 01-221 3642

Туре	Description	Lens colour	mcd. typ.	Price each	£ 1000+
L-32 L-32 L-32 L-32	ID 3mm diameter YD Diffused lens	Red Red Yellow Green	2.0 5.0 4.0 3.5	0.048 0.085 0.081 0.077	0.036 0.064 0.061 0.058
L-51 L-51 L-51 L-51	ID diameter YD Diffused lens	Red Red Yellow Green	2.0 5.0 4.0 3.5	0.049 0.087 0.084 0.078	0.037 0.065 0.063 0.059

Minimum order value £20 (£100 export). Plus postage and packing

WW - 062 FOR FURTHER DETAILS

WIRELESS WORLD FEBRUARY 1981

nquiries.

ACCESS - but

Phone orders by

minimum £5
Callers welcome

CATALOGUES 60p ea , all three for £1.60 POST/PACKAGE CHARGE NOW 35p

200 North Service Road, Brentwood, Essex

ALL PARTS :

CATALOGUES

2 & 3....60p ea

(4 inc, rev. of

part 1)

TELEPHONE (STD 0277) 230909 TELEX 995194 AMBIT G POSTCODE CM14 4SG

SSB transceiver module - based on G4CLF designs 8 pole filter 1 W AF on the Direct freq display wit * USB/LSB

1:2 shape

Add an LO and the RF selectivity, and you have a very simple yet high performance signal processing 'heart' of an SSB transceiver in range 100kHz to 1000MHz (with the correct LO/RF stages). The Ambit 91600 costs just £44 +vat, and includes an 8 pole SSB crystal filter, SL1600 signal processing circuitry, double balanced schottky diode mixer and full USB/LSB electronic switching.

The use of 10.7MHz, instead of 9MHz (as in the original unit) now enable direct connection to an AMBIT DF7 for 1kHz frequency readout with far greater ease and accuracy than can be achieved with mechanical systems. Buy them both and save 15%..DFM7+91600= £69.46 inc

The AMBIT catalogue - now with the new Part 4 for 1981 The most complete range of specialist radio components in Europe.

*Crystal filters (& theory) *Ceramic filters for AM/FM *Mechanical filters * Fixed chokes *MC meter *CMOS/TT * NBFM IFs WBFM IFs flat top LED Variable choke *potentiometers *24 bit NC plotters Block LPF low noise RIAA IC: keyswitche DC audio UHF Helical filters control ICs miniature electrolytic Ultimate HiFi in radio and audio 30Mb hard disks

You need all three sections for a complete picture. Each section is revised on a triennial cycle - so this year the part 4 contains the revised remnants of the original part 1 - plus all the many new items for 1981. £1.75 for the lot, or 60p each for parts 2 &3, and £0.75p for the bumper part four section. (prices include postage)

Special Offers... each catalogue is supplied with a 'special offer' order form that will enable you to save the cost of the catalogues with your first few purchases.

Radio Control Systems

As well as the parts for constructing sophisticated digital proportional radio control systems, we offer kits of parts for complete receivers and transmitters (now including hardware). Only state-of-the-art FM systems, readily adapted to 35MHz if required.

*single IC transmitter/encoder nd coils for easy alignr * FM crystals extra

94445 94446 TX Case SD1


The RCRX4 8 channel FM receiver with triple ceramic filtering, complete with case.£16.10 4 4 channel FM transmitter based on ETI October 1980 system £8.57 5 channel FM receiver, based on ET1 October 1980 system (inc case) £14.26 Complete transmitter case hardware, with two joystick controllers NE544 based servo driver electronics kit (no mechanics)

*Custom scales OA Matching 'Signal', 'Tune' an

Moving coil indicator meters: over 10,000 in stock for immediate delivery * 'tuning' The new part 4 catalogue lists many of the stock designs, but a much wider +VU range is available to order (subject to minimum requirements). Meters for nearly all occasions including precision voltmeter and ammeters.

Miniature PC mounting 12v relays 2A/24v contacts single or dual Miniature electrolytics 0.01CV leakage angeover types available SPDT: £1.65 than tants vastly lower sealed against flux *ideal antenna changeover etc Clock timer *many standard types

The Mark III Series of DIY HiFi.



The Mark III series of HiFi is the ultimate DIY audio system. There are probably more features and facilities to the square inch of front panel than any other commercial HiFi around - let alone DIY systems From the twin 500VA PSUs of the HMOSFET 100W power amp, to the 1dB tracking of the DC controlled preamp and the versatility of the CMOS MPU controlled tuner, there is no match for performance, style or sound quality - come and hear for yourself in our foyer.

Mark III synthesised tuner £175.00 + vat Mark III B FM-only tuner £185.00 + vat
Mark III DC controlled signal preamp£175.00 + vat Mark III 100W rms/channel MOS PA £160.00 + vat



The FC177 (alongside) displays AM LO's up to 3,9999MHz directly and with the prescalar unit (DFM7) the system displays SW and VHF in 1kHz and 10kHz resolution resp. FC177: £26.16; DFM7:£36.22 (prices include VAT)

LCD modules: including various clock/timer/alarm systems, DVM, serial data decoder/displays. The clock shown is the CM161 - 12/24 hrs, day/date, alarm, backlight. All for just £11,44 including VAT.





elektor

Did you know that Elektor is the only monthly electronics magazine to supply printed circuit boards for featured projects? At present over 300 different boards are available with designs covering many aspects of the hobby, ranging from microcomputers to electronics in the car. Included among the variety of constructional articles described in the February issue of Elektor you will find circuits for noise reduction and a 150w AC-DC converter for use in your car.

Place an order with your newsagent or order direct from Elektor Publishers Ltd., 10 Longport, Canterbury, Kent.

Price 60p (+20p postage and packing)





AIRMEC 210 Modulation Meter 3-300MHz

BOONTON 91DA R.F. Voltmeter 1.2GHz. No Probe FLUKE 8100A D.M.M. AC/DC & Resistance 5 digit 0.01% MARTIN ASSOCIATES

71 Basingstoke Road Reading, Berks. Tel. Reading (0734) 868109

	Marie Control of the
	HEWLETT-PACKARD 3400A RMS V/Meter 50mV-300V £35.00
	MARCONI TF.2600 Sensitive Millivoltmeter \$130.00
	MARCONI TF.2600 Sensitive Millivoltmeter £130.00 SIEMENS 3U84-lb Thermal Wattmeter 0-12.4GHz 500mW £120.00
	SOLARTRON 203A D.M.M. £300.00
	OSCILLOSCOPES
1	COSSOR CDU.150 Dual Beam 50MHz Sens. 5mV/cm £385.00
FI	TELEQUIPMENT S.32A Single Beam £85,00
1=	TEKTRONIX 654 D/Beam DC-10MHz Storage + 3A6 & 3B3 Plug Ins.
7	£550.00
	TEKTRONIX 603 Storage Monitor £650.00
VI.	TEKTRONIX 545A D/Beam 33MHz + 4 Trace "M" Type Plug In
	HEWLETT-PACKARD 141A D/Beam 200MHz Plug In 1402A & 1423A
	Storage Variable Persistance
	Storage Variable Persistance £495.00 TEKTRONIX IL5 Spectrum Analyser Plug In 50Hz-1MHz £600.00
.00	TEKTRONIX 1L10 Spectrum Analyser Plug In 1MHz-36MHz . £600.00
.00	
.00	SIGNAL SOURCES
	AIRMEC 304 Power Oscillator 50KHz-100MHz 10V into 50 Ohms
	£200.00
0.00	AIRMEC 365A Signal Generator 1-320MHz AM/FM £225.00
5.00	ADVANCE PG.52B Pulse Generator P.6, P1A, P2A, P3A Plug Ins £550.00
5.00	MARCONI TF.801D/8S Signal Generator £285.00
5.00	MARCONI TF.995A/3S Signal Generator £220.00 MARCONI TF.1066B/6 Signal Generator £350.00
0.00	MARCONI TF.1101 R-C Oscillator 20Hz-200KHz £95.00
	MARCONI TF.1245/46/47 "Q" Meter + 2 Oscillators 40KHz-300MHz.
igit	£550.00
5.00	MARCONI TF.1370A R-C Oscillator, 10Hz-10MHz
5.00	R & S SMLR Power Signal Generator 100KHz-30MHz £250.00
0.00	HEWLETT-PACKARD 606B Signal Generator 50KHz-65MHz O/P Up to
5.00	3V £350.00
	MISCELLANEOUS
5.00	
5.00 5.00	Variacs 20A
0.00	Avo 160 Portable Valve Tester £1,000.00
5.00	Avo Transistor and Diode Tester £75.00
0.00	General Radio 1232A Tuned Amp + Null Detector 20Hz-20KHz £100.00
	· ·


Quartz Crystals tocks of standard items sceed a quarter of a million. ndividual units to the tightest pecification made to order. Interface Quartz Devices his technology is available now from 20 Market Street Crewkerne

Somerset TA18 71U

Crewkerne (0460) 74433 Telexi46283 inface g

WW - 075 FOR FURTHER DETAILS

METER PROBLEMS?



137 Standard Ranges in a variety of sizes and stylings available for 10-14 days delivery. Other Ranges and special scales can be made to order.

Full Information from:

HARRIS ELECTRONICS (London)

138 GRAYS INN ROAD, W.C.1 Phone: 01/837/7937

WW - 050 FOR FURTHER DETAILS

Incredible Quality Incredible Performance Incredible Price!!!



HM312 Dual Trace Oscilloscope.

DC-20MHz. Sensitivity 5mV-20V/cm. Time base range 0.5uS-0.2S/cm with x5 horiz mag to 100nS/cm, with variable control incalibrated to 40nS/cm, CRT Full XY using chi Bandwidth 2.3MHz. TV trigger.

NOW BETTER VALUE THAN EVER AT



20V/cm Time base range 0.1uS-2.0S/cm with x5 horiz mag to 20nS/cm. Delay ranges 7 100ns-1S with fine control CRT screen 8 x 10cm. Full XY using ch I as x input, MHz. Z input.

viewing of

Vertical overscan

Other models available.
HM307 10MHz plus component tester. £138
HM412 20 MHz with sweep delay. £350.00
HM812 50 MHz storage. £1458.00

World-beating Oscilloscope Offers

Electronic Brokers



London WC1X 9LN. Tel:01-278 3461. Telex 298694

Prices do not include carriage or VAT

WW — 055 FOR FURTHER DETAILS

WW - 071 FOR FURTHER DETAILS

Memories


2114-300ns 1kx4SRAM £2.25 4116-200ns 16k x 1 DRAM £2.61 2708-450ns 1k x 8 EPROM £3.60 2516-450ns 2k x 8 EPROM £7.20 2716-450ns 2k x 8 EPROM £7.20 2532-450ns 4k x 8 EPROM £18.00

Please add 50p for postage—Prices exclude V.A.T. Send s.a.e. for price list.

STRUTT LTD.

ELECTRONIC COMPONENT DISTRIBUTORS MANUFACTURERS & SUB-CONTRACTORS to the ELECTRONIC INDUSTRY

3c Barley Market Street
Tavistock
Devon, England PL19 0JF
Tel. Tavistock (0822) 5439/5548
Telex: 45263



THRULINE® WATTMETER 0.45-2300 MHz / 0.1-10,000 watts

The Standard of the Industry What more need we say...

Exclusive UK representative

aspen electronics limited

2 KILDARE CLOSE, EASTCOTE, MIDDX. HA4 9UR TELEPHONE: 01-868 1188 — TELEX 8812727

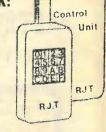
WW-049 FOR FURTHER DETAILS



WW-021 FOR FURTHER DETAILS

ELECTRONIC COMBINATION LOCK:

Improves security of home or office. Over 65,000 combinations available, user can select any desired 4-digit code. Illuminated keyboard for night-time use. Operates from 12v. a.c./d.c. supply. For use with easily obtainable 8-12 volts electric door releases (these can be supplied at extra cost). Easy to install. Full instructions supplied.



Price £54.95 + VAT (Post paid)

R.J.T. ENGINEERING LTD.
48 Mowbray Crescent
Stotfold, Hitchin, Herts.
Tel. HITCHIN 730069

WW--068 FOR FURTHER DETAILS

ONE OF THE MOST USEFUL TOOLS YOU CAN HAVE

AUDIO SIGNAL GENERATOR

meter (from £50)

I Khz)
Range 10Hz-100kHz
Output 1v rms into 600 ohms.
Sine /Square signals.
Fixed and variable attenuation.
Battery or mains.
Based on a John Linsley Hood de-



£36 (Batty.) + U.K. Tax £5.40. Mains version £46 (+ U.K. Tax £6.90). (Kit of parts £31 + tax £4.65); p.p. £2.

TELERADIO ELECTRONICS

325 Fore Street, Edmonton, London N9 OPE. 01-807 3719
Closed Thursdays. Lists sent on request. Also R.F. & Function-Generators. T.H.D. Analyser & Millipolineter. SWR and Frequency Metes.

WW - 070 FOR FURTHER DETAILS

PAICE AP360 POWER AMPLIFIER

WIRELESS WORLD FEBRUARY 1981

AP360 Stereo Power Amplifiers have been well-tried and proven in the music industry. They prove that sonic quality, ruggedness and reliability can be combined in one amp.



Independent power supplies elminate crosstalk and ensure an accurate sound reproduction.

Power Output, 180 Watts RMS per stereo channel, into 4 Ohms.

AP360 (jacks) £170.00 AP360 (XLR) £180.00

(Incl. Carriage U.K. Mainland. Excl. V.A.T.)

Manufactured in England by:

PACE INDUSTRIAL EQUIPMENT LTD.

Queen's Road, Royston SG8 5AQ Tel. (0763) 45321. Telex 817929

WW-065 FOR FURTHER DETAILS

DISPLAY ELECTRONICS

Would like to wish all their customers and business associates a Very Happy and Prosperous 1981



Dept. W.W., 64-66 Melfort Rd., Thornton Heath, Surrey, Telephone: 01-689 7702 8050A 4½ Digit LCD
DMM with true RMS on
AC volts and current
DC volts 200mV-1KV,
10μV resolution AC
volts. 200mV-750V,
10μV resolution.
DC/AC current
200μA-2A, 0.01μA
resolution resistance

8012A 3 ½ Digit LCD DMM with true RMS on AC volts and current. DC volts 200 mV-1KV, 100μ V resolution. AC volts 200 mV-750V, 100μ V resolution. DC/AC current 200μ A-2A, 0.1μ A resolution. Resistance 200Ω -20M Ω , 0.1Ω resolution Low resistance 2Ω and 20Ω . $1m\Omega$ resolution Conductance ranges 2mS- 200μ S-200nS

£199.00 mains model £219.00 mains battery. 8010A 3½ Digit LCD DMM Same spec as 8012A plus a 10Amp AC/DC current range, but no low resistance

 200Ω - $20M\Omega$, 0.01Ω resolution. Also reads

dB direct referenced to

16 stored impedances.

Conductance ranges 2mS and 200nS.

£245 mains model

£285 mains battery

f159.00 mains model f179.00 mains battery.
8024A 3 ½ Digit hand held LCD DMM with peak hold Level Detector and continuity tester. DC volts 200mV-1KV, 100μV resolution.

AC volts 200mV-750V, 100μV resolution.DC/AC current 2mA-2A, 1μA resolution. Resistance 200Ω-20MΩ, 0.1Ω resolution. Conductance 200nS.Peakhold of AC or DC volts and current. Level detector operates around +0.8V reference. Audio tone on level and continuity, £149.00, carrying case £7.00 extra.

8020A 3½ Digit hand held LCD DMM. spec as per 8024A with extra conductance range of 2mS but no peak hold, level or continuity ranges.

Complete with carrying case. £125.00.

8022A 3½ Digit hand held LCD DMM. Spec as per 8020A but no conductance ranges and slight reduction in accuracy. £75.00 carrying case £7.00 extra.

Also available a range of accessories including current shunts, EHT probe, rf probe, Temperature probe and touch and hold probe. Full details on request. The warranty period on all items shown is 1 year other than the 8020A

Electronic Brokers

London, WC1X 9LN Tel: 01-278 3461 - Telex 298694

WW - 056 FOR FURTHER DETAILS

www.america/radiohistory.co

WIRELESS WORLD FEBRUARY 1981



a new look for the 80's

There's so much that's new about these professional microphones we can only touch the highlights. Exclusive "picture perfect" SUEDECOAT™ Tan or Ebony matt finish looks great—permanently. Significantly smaller, exceptionally light in weight; yet so extraordinarily rugged and reliable we call them the "Light Heavyweights." They feature the crisp sound that makes Shure the world's most widely used professional performer microphones

GENUINE SHURE

Shure Electronics Limited Eccleston Road, Maidstone ME15 6AU Telephone: Maidstone (0622) 59881 Please send me your free SM77/SM78 Brochure.

Name	
Company	

Address

City

WW-061 FOR FURTHER DETAILS

wireless

Editor:

TOM IVALL, M.I.E.R.E.

Deputy Editor: PHILIP DARRINGTON 01-661 3500 X3586

Technical Editor: GEOFF SHORTER, B.Sc. 01-661 3500 X3590

Projects Editor: MIKE SAGIN 01-661 3500 X3588

News Editor: MARTIN ECCLES 01-661 3500 X3589

Drawing Office Manager: ROGER GOODMAN

Technical Illustrator: **BETTY PALMER**

Production & Design: ALAN KERR

Advertisement Controller: G. BENTON ROWELL

Advertisement Manager: BOB NIBBS, A.C.I.I. 01-661 3130

DAVID DISLEY 01-661 3500 X3593

BARBARA MILLER 01-661 3500 X3592

Classified Manager: BRIAN DURRANT 01-661 3106

JOHN GIBBON (Make-up and copy) 01-661 3500 X3561

Publishing Director: GORDON HENDERSON

The new bureaucracy

In the 1940s the construction of computer memory was difficult and expensive. So was the construction of a processor (then called a mill, or arithmetic unit). It was out of the question to cope with the technical problems of building a combined unit. The Von Neumann architecture was a creature of these historical engineering constraints. The result was a list processor, and all problems to be solved by digital electronics had to be converted into a list of sequential steps. The people who did the conversion were called 'programmers'.

It is historically unfortunate that this Von Neumann architecture proved to be so versatile that it remained fixed long enough (1944-1980) for a glamorous mythology, and also a client society, the programmers, to develop around it, innocent of technology and also rather lacking in knowledge of the nature of the problems to be solved. This architecture has now been carefully copied, without improvement, into today's microprocessor. The resulting situation, which we are encumbered with, is similar to the man at the information desk in a railway station. He knows nothing about the technology of trains or railway line networks, or that train times can be altered, neither does he know the reasons why you want to make your journey. All he can do is advise you on how to use the existing schedule, which is very awkward

The programmer class became powerful enough to insist that the computer remain unchanged, and there has been no change in computer architecture for 36 years. Similarly, the railway information man would prefer the time-table and network of lines to remain unchanged, but, unlike the programmer, he does not always have his

Programmers developed a glamorous view of themselves, and made heavy inroads into the media. From the beginning they were very well paid, to say the least. Borrowing from Marshal McLuhan's philosophy, they caused society to think that the essence of modern society was 'information processing', and even that the human brain was an 'information processor' following their own baroque, bureaucratic procedures. This left them free to remain ignorant on the one hand of the technological nature of their machines, and on the other hand to take little interest in the customer's real problem, for which he wanted a mechanised solution. In classic style, the programmer introduced an informational bureaucracy between machinery and problem to be solved, and insisted that any link between the two must be via the mandarin language which was devised in the 1950s to try to make the best use of the slow, awkward Von Neumann machine architecture of that time.

This incursion of an informational bureaucracy between social needs and technological solutions is now likely to be institutionalised by the setting up of a 'Minister of Information Technology' (December 1980 issue, News, p.46). In fact, there is nothing technical about the information explosion that technically uninformed programmers are busily creating around themselves and us.

Digital electronics is a very powerful branch of engineering with massive potential for social benefit, but it will be hampered in contributing to society's needs until the technically uneducated, parasitic bureaucracy variously called 'information technology', 'computer science', 'information science' gets off its back and lets it get on with the job.

'Just detectable' distortion levels

Attempts to arrive at a practical criterion for assessing audio equipment

by James Moir, F.I.E.E. James Moir & Associates

Are distortion levels of 0.1% really detectable when programme material is being reproduced? asks the author. Manufacturers' t.h.d. figures would be of much greater value if information were available on the levels of distortion that were just detectable or just acceptable, he says. This article first examines the various signal characteristics which control the detectability of distortion to the ear, then reviews attempts that have been made to determine 'just-detectable' distortion, including a new technique devised by the author. Finally the author gives some actual examples of what he considers to be 'justdetectable' distortion levels in various kinds of audio equipment.

Equipment suppliers generally provide a reasonable amount of information on the extent of the harmonic distortion introduced by their amplifiers and tuners, though less frequently on loudspeakers and most other items of equipment. This distortion data is usually in the form of a quotation of the total harmonic distortion (t.h.d), the r.m.s. sum of the individual harmonics. Typical values are generally in the range of 0.01 to 0.1% for amplifiers, 0.1 to 0.3% for tuners and around 0.5% for loudspeakers. Analogue record/reproducer systems have much higher distortions, 3% to 8% being average values, even for professional equipment. On the reasonable assumption that low values of harmonic distortion are desirable if 'clean' sound is to be obtained, information about the t.h.d. is desirable.

The adoption of t.h.d. as an objective measure of subjectively judged distortion follows the international standardisation, though it is appreciated that it is almost certainly the accompanying intermodulation components that are responsible for the 'objectionableness' of the distortion signal. In the majority of situations the total intermodulation distortion is directly proportional to the total harmonic distortion, the relative values depending only upon the ratio of the amplitudes of the two test signals.

However the value of the manufacturers' t.h.d. data would be greatly increased if information on the levels of distortion that are just detectable or just acceptable were available. Are distortion levels of 0.1% really detectable when programme material ns being reproduced? Is an amplifier having 0.01% or 0.001% distortion

audibly 'cleaner' than one having a t.h.d. of 1%? This is the problem to which the present discussion is directed. It would be idealistic to suggest that zero distortion should be the target. A more realistic approach would be to try and define the level of distortion that is 'just detectable' using modern equipment and critical listeners.

The 'just detectable' level is a function of so many variables that a precise specification, a single figure such as 0.1% or 1%, is unlikely to emerge from the discussion. Even in the simple situation where the test signals are single-frequency tones it is impossible to specify a single figure without setting wide limits. An experienced observer will detect the addition of a second or third harmonic when this is less than 0.1% but, given the opportunity to make repeated comparisons of the distorted and un-distorted tone, he will lower the detection level by a factor of at least ten, so 0.01% distortion becomes detectable. But the 'just detectable' level of distortion in sinusoidal tones is rarely of more than academic importance and will not be given further consideration. However, the same problem exists when attempting to detect the presence of distortion in a musical programme, if the test facilities allow a smooth variation of the distortion content the 'just detectable' distortion (JDD) level continues to decrease with increasing experience and it is doubtful if any figure is meaningful with-

Fig 1. Illustrating large variations of audio signal level that can occur in musical performances - for example between points 1 and 2. (Chart recording of instantaneous levels during one minute of "Molly on the Shore" by Percy Grainger).

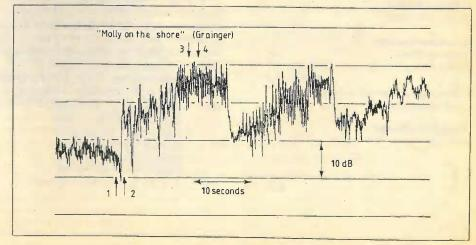
out providing full information on the test

The specification of the 'just detectable distortion' in programme material is inherently more difficult, for the signal is continuously varying in amplitude and in consequence the instantaneous value of the distortion is also varying continuously.

Fig. 1 is a chart recording of the instantaneous levels during a one minute period of 'Molly on the Shore' (Grainger) taken from an Enigma recording No. K. 53574. Between points 1 and 2 the level will be seen to vary by at least 30dB but this is not an extreme example, for records are capable of handling a volume range of at least 50 to 60dB and this range is commonly employed.

If we now look at some data on the variation of the distortion with signal output of a typical amplifier and a domestic type of loudspeaker, we get the results illustrated by Fig 2. If it is assumed that a maximum level of 95dB at 1 metre is the highest level that will be reproduced it is seen that the distortion content is in the region of 3%. At a level about 30dB lower the distortion has fallen to less than 0.1%.

The amplifier introduces much less distortion into the signal. If the sound level of 95dB is achieved by a power output of 10 watts (a rather inefficient speaker) the distortion introduced is about 0.1% or less and it falls even lower at lower power outputs. Thus the distortion that is audible in the acoustic signal is practically all due to the loudspeaker and it varies over a range of about 30 to 1 when the acoustic signal output various over a range of about 30dB. (The numerical agreement is a coincidence.) Thus one has the problem of trying to decide what is the effective value of the distribution when it varies over a range



of 30dB during a short section of the programme. The degree of distortion that is detectable is obviously a function of the distribution in time of the instantaneous amplitudes of the music. If the loud signals persist for a small fraction of the total time then the high levels of distortion that appear on loud signals will be less objectionable than if these loud signals occupied a large fraction of the few seconds over which the brain is able to analyse the signal while still exposed to the music.

WIRELESS WORLD FEBRUARY 1981

Now the detectability of distortion depends not only upon the instantaneous value of the distortion, but also upon the length of time during which each burst of distortion persists. It appears from experiments on the fusing of tone pulses that the hearing system requires a time interval of 10-20 milliseconds to form an opinion about the spectral content of a mid-frequency tone. At the low frequency end of the spectrum the processing time rises to 40-60 milliseconds. This may be the mechanism that makes the hearing system oblivious to bursts of distortion of short duration, the just detectable value increasing very rapidly as the duration of the distortion decreases.

We investigated this aspect using a simple double zener clipper to clip sine wave pulses of variable length while listening on headphones for the just detectable distortion point. Fig 3 illustrates the results. It will be seen that the distortion due to clipping of a 4 millisecond burst reached about 10% before it was detectable, but increasing the pulse length to 20 milliseconds reduced the 'just detectable' distortion point to around 0.3%. As a consequence it will be appreciated that programme amplitude indicating meters in which the deflection is a function of the peak signal amplitude indicating meters in which the deflection is a function of the peak signal amplitude (p.p.ms) rather than the average or r.m.s amplitude (VU meter) may have the disadvantage of indicating the amplitude of signal peaks that do not result in audible distortion. In many applications the use of a p.p.m. type meter may only result in a reduction in the signal noise-to-noise ratio.

For this reason, a passage that contains perhaps one peak having a duration of several seconds will sound 'dirtier' than a similar passage in which there are many peaks of the same amplitude, but each of short duration, even though the total duration of the peaks is the same for both passages.

However, there are other factors that are of significance. It is well established that distortions of the simple amplitude dependent type (harmonic and intermodulation distortion) are less obvious when the distortion occurs at the low frequency end of the spectrum. The data quoted later suggests that the just detectable value of distortion at a frequency of 100Hz is at least ten times the just detectable value at frequencies in the 1000Hz region. Thus the just detectable distortion is likely to depend not only on the distribution in time of the peak amplitudes in the music, but also on the frequency band in which they

occur. Characteristically the sustained peaks occur in the low frequencies where the distortion introduced is less easily detected. Indeed it has even been claimed that distortion introduced in the low frequency region makes the music sound 'rich' 'round' or 'fat', a view that is unlikely to appeal to the hi-fi purist.

There is also good evidence that the intermodulation distortions that result from second-order curvature of the transfer characteristics are less disturbing subjectively than the distortions introduced by odd order curvature. All these considerations suggest that any simple single figure value that is quoted as an objective indication of the effective total distortion in a system is unlikely to agree with a subjective estimate of the consequent quality deterioration, for the annoyance aroused by the presence of the distortion will depend on the order of the harmonic responsible for the major proportion of the objectively measured distortion.

In summary the just detectable distortion depends on:

- 1. The ratio of the peak-to-mean amplitudes of the signal during the effective listening interval.
- 2. The duration of each amplitude peak; ten peaks each lasting two milliseconds are less objectionable than one peak lasting twenty milliseconds in the same listening period.
- 3. The frequency band in which the maximum distortion occurs. Peaks of distortion at the low frequency end of the audio band are more difficult to detect than peaks of the same amplitude in the middle frequency band.
- 4. The order of the harmonics introduced by the overload. Even harmonics and the resultant quadratic intermodulation distortion components are less objectionable than the odd harmonics and the resultant cubic intermodulation components.

In spite of all these complications there have been many attempts to determine a figure for the IDD and these will be briefly considered, but the wide spread of the dates at which the tests were carried out, the intrinsic quality of the sound systems employed and the variation in the methods of expressing the distortion necessitate great care in making any closely detailed comparison of the quoted distortion

Using a system claimed to be flat between limits of 40Hz and 14kHz, Olson suggested that the introduction of 0.7% distortion was just detectable, the JDD being the same for both even order and odd order distortion, a conclusion that is at variance with almost all the data obtained by subequent investigators. Olson also noted that the JDD was doubled if the frequency range was restricted to 4kHz, the possible basis for P. P. Eckersley's comment that "the wider the window, the more dirt gets in"

In his book 'Elements of Acoustic Engineering' published in 1940, Olson notes that: "Tests of music reproduction on a system with a uniform response from 45 to 8500Hz at a peak level of 80dB have indi-

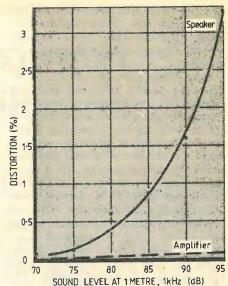
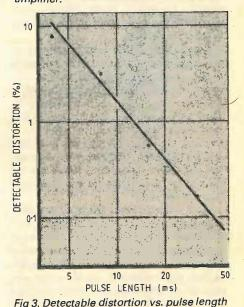


Fig 2. Percentage distortion against sound level for a typical 8-in loudspeaker and



for burst of 1kHz sine wave of variable length. Detectability depends on length of time for which each burst of distortion

cated that 5% second harmonic and 3% third harmonic are noticeable on a direct comparison with a system having less than 1% total distortion.'

In the late thirties the problem of determining the JDD was exercising the world's telephone administrations, while they were trying to fix some performance limits for the telephone lines used for the international distribution of speech and music. Braunmuhl and Weber in Germany and the BBC and Post Office Research Department in this country made very extensive investigations of the subject, the tests being extended to produce data on the sensitivity of the hearing system to distortion when this distortion was confined to selected frequency bands. There is reasonable agreement between the results obtained from both the investigations in finding that around 1%-2% distortion is detectable when it occurs in the range above about 500Hz, but that the distortion may be allowed to rise to something in the range of

15% to 25% if it is confined to the frequency band below 100Hz. Odd order harmonic distortions were found to be more subjectively annoying than the even order distortions.

Some fifteen years later (1950) D.E.L. Shorter of the BBC Research Department compared the sound quality of a number of systems for which the measured harmonic spectra were known. Comparing amplifiers having different harmonic spectra he found that the just perceptible distortion was 0.4% in one instance and 2.6% in another, an illustration of the wide spread of distortion values to be expected in any quotation of a just detectable value. He obtained better agreement between subjective opinion and the objective measurements when he multiplied each harmonic amplitude by $n^2/4$ before taking the r.m.s. sum. (n is the harmonic order.) The spread of just perceptible values was then reduced to 0.8% to 1.3% but it should be remembered that weighting in this way prevents his values being directly compared with the unweighted values obtained by other researchers.

Wigan (1961) made a very comprehensive investigation of the problem and came to the conclusion that the subjectively judged unpleasantness is a function of the time-rate-of-change of the departure of the signal from normality, but his results and conclusions are difficult to apply to a practical case where only the harmonic data are available. They do, however, confirm the earlier suggestions that there are likely to be wide limits on any suggested value for the JDD.

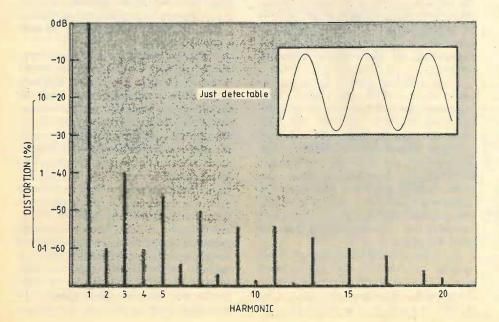
More recently Fryer made a very thorough investigation of the problem using a distortion producing technique that introduced only the first order intermodulation distortion components into a clean signal. Skilled male listeners could detect the presence of total distortion components of about 2% to 4% in piano music and 4% to 5% in other types of programme, However his circuitry did not introduce the harmonic distortion that would inevitably accompany the intermodulation products if they were produced by curvature of the

transfer characteristics of an amplifier or other circuit component. If the harmonic components had been included the r.m.s. sum would probably have been near the top end of the quoted IDD range of 4%, but, as with Shorter's weighted data, his JDD percentage cannot be directly compared with the data obtained by others.

Recently we took the opportunity of making a re-assessment using modern equipment. A 15in/s master tape recording of a concert orchestral programme was used as a signal source, the amplifier output being fed to a pair of headphones chosen for their good frequency response and particularly low distortion. We were specially interested in the audibility of cross-over distortion, a particularly annoying form of distortion. A simple addition to the bias circuitry in a good amplifier allowed the bias on the output stages to be smoothly varied by a single knob control from the under-biased to the over-biased condition, thus varying the amount of cross-over distortion over a wide range.

The amplifier output signal was monitored by an oscilloscope to show up any amplitude limiting and to reproduce the calibration waveforms. Bias on the output stages was adjusted until distortion on the programme material when subjectively. judged was just detectable, each listener spending as much time as he wished in finding the point at which the distortion was 'just detectable'. The bias control knob carried calibration markings and these were recorded for each observation and averaged over about twenty determinations to obtain the quoted IDD value. Additional readings were taken at a distortion level well below the 'just detectable' to confirm that the residual distortion 0.13%

Fig 4. Cross-over distortion analysis, showing amplitude of harmonics measured on a narrow-band analyser. Inset is waveform, as seen on an oscilloscope, of a sinewave signal having the same peak-to-peak amplitude as the programme signal and showing the slight cross-over distortion.



in the equipment was unlikely to affect the results obtained.

This is a very sensitive technique for determining the 'just detectable distortion' for after a few comparisons the subject begins to recognise the particular form of distortion introduced into the music by the bias change. During subsequent comparisons the subject becomes increasingly sensitive to that particular distortion. After 10-15 minutes' experience his sensitivity to the distortion has probably increased by a factor of at least ten times.

As pointed out earlier in the discussion the actual distortion content in the reproduced music cannot be directly measured but it can be approximately indirectly. The peak-to-peak amplitude of the programme material at the level at which the distortion was just detectable was marked on the oscilloscope face and a sine wave signal of the same peak-to-peak value substituted. This sine wave signal across the headphones was then analysed in the conventional manner using a Marconi Type TF2330 narrow band analyser, all components up to about the 20th being separately measured. Fig. 4 indicates the amplitude of all the harmonics that were present and also reproduces the waveform of the sine wave signal having the same peak-to-peak amplitude as the programme signal. If the r.m.s. sum of the harmonics is taken in the conventional manner it is 1.2%, or if weighted using the Shorter technique, multiplying each harmonic by $n^2/4$ then it is 15%. It is an interesting observation that when distortion on the sine wave signal was 'just detectable' visually it was also 'just detectable' audibly.

On examining the data from all the investigations and rather naturally giving rather greater weight to our own results in view of the relatively recent date of the investigation, it would appear that the 'just detectable' level can be no lower than 1%. Indeed in view of the critical nature of our test technique, smoothly adjustable distortion and repeated comparisons using the same test passage, it would seem unlikely that even experienced observers listening to a normal programme presentation could detect the effect of adding 1% distortion to the signal. It would seem reasonable to suggest that Fryer's value of around 3% distortion represents the 'just detectable' level in practice with limits in the range between 1% and 5%. If it is intended to be ultra-critical our 'well below the detectable distortion' value of 0.13% could be accepted as the desirable target.

With these values in mind it is interesting to see how all the individual items of equipment in a system measure up to this standard. Amplifiers appear to be the only system component that have a performance that comfortably exceeds the 'just detectable' standard. Reasonably priced units can introduce distortions that are below 1% (40dB down) at half their rated output power. Amplifiers in the very top class, but still in domestic usage, have distortions in the 0.01% to 0.001% class (60-80dB down),

continued on page 38

Wind speed and direction meter - 1

Digital and analogue indication for racing yachts or met. stations by N. Pollock

A windspeed and direction measuring instrument suitable for amateur construction is described. Although specifically designed for yacht masthead use it is also suitable for land-based meteorological applications. The novel masthead transducer unit avoids the use of expensive commercial components and can be constructed relatively easily by anyone with access to a small lathe.

A cockpit display of masthead windspeed and direction has become an essential for offshore racing yachts and is very useful for the cruising yachtsman. A number of commercial instruments are available, but they tend to be very expensive. The main requirements for such an instrument are as follows.

- the masthead unit must be small, light and weatherproof.
- the number of wires coming down the mast must be reasonably small.
- both speed and direction systems should work over a speed range of about 1 knot to 60 knot. At lower speeds, boat motion makes the indications unreliable, while at higher speeds it is only too evident what the wind is doing.
- the direction display should have a resolution of 1°, at least over the range of 45° port and starboard of head-to-wind. This is needed for fine tuning when beating to
- There should be a continuous 360° analogue-type display of direction which can be read at a glance in moments of stress, such as when gybing in a strong breeze.
- the system should operate from a 12V accumulator with a low current consumption.

To the best of the author's knowledge, no instrument suitable for amateur construction which meets all the above requirements has been described previously. A number of wind direction indicators using simple 3 or 4-bit optical encoders has appeared over the years, but they have inadequate resolution. A high-resolution direction indicator with a limited angular operating range, suitable for close hauled use, is described in Reference 1.

Operating principle

The most difficult problem in designing this type of instrument is the selection of the method of encoding the wind direction

information. Commercial 360° rotation, low-friction potentiometers, selsyns, resolvers and non-contacting digitizers can all be eliminated due to cost and availability problems.

The encoding technique adopted is one originally described by Tyson². The principle of operation will be described with reference to Fig. 2. A cup anemometer and a wind vane, shown in Fig. 1, are mounted on a pair of coaxial shafts, which carry a pair of opaque discs with a small clearance between them. A fixed annular disc surrounds the small-diameter direction disc. These three discs are shown separated in Fig. 2, for clarity. A light source is located below the anemometer disc. The clock photodetector, fitted above a hole in the fixed annulus, produces a pulse train as the circle of holes in the anemometer disc



Fig. 1. Complete masthead assembly.

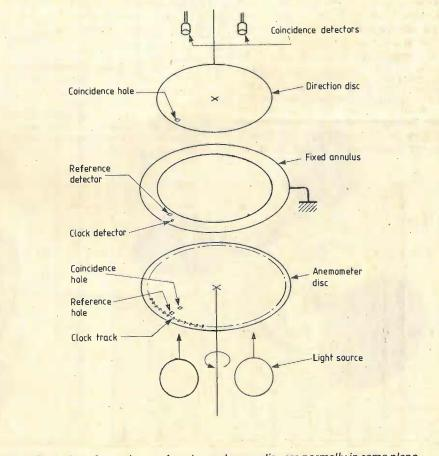


Fig. 2. Operation of transducers. Annulus and upper disc are normally in same plane.

(which are referred to as the clock track) sweep past, the frequency of this clockpulse train giving the windspeed. Once per revolution of the anemometer disc, the reference hole passes the reference photodetector and an output pulse results. Also once per revolution, at a point dependent on the angular position of the direction disc, the two coincidence holes pass each other and the coincidence photodetectors produce an output pulse. The number of clock pulses occurring between the reference and coincidence pulses gives the wind vane angle. In this simple form, the angular resolution is equal to the angle between successive clock-track holes. This resolution limit can be overcome by using a phase-lock-loop frequency multiplier to increase the clock frequency.

Mechanical design of masthead unit

This article is primarily concerned with the electronics of the system, but to assist potential constructors, some hints of the mechanical design will be included. A cross-section view of the prototype masthead unit is shown in Fig. 3 and photographs of the various components are re-

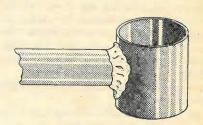


Fig. 6. Method of mounting assembly on masthead. Unit is clamped in sleeve.



Fig. 4. Anemometer mounting and perforated disc. 'Festoon' bulbs without end caps are used.

Fig. 3. Author's masthead unit in cross-




Fig. 5. Amplifier board and direction disc driven by vane. LM339 contains all four amplifiers.

produced in Figs. 4 and 5. The unit was constructed inside a piece of 50 × 1.6mm aluminium tube, the various discs being cut from glass-fibre printed-circuit board. The clock track has 36 holes 1.7mm diameter, equally spaced on a 40mm diameter circle, the clock photodetector window in the fixed annulus is 1.0mm diameter and all the other holes in the discs were about 1.7mm square. The light source consists of two tubular, linear-filament, automotive tail-light bulbs with the end contacts removed to fit them in the available space. Ball bearings are secured in the end fittings and the shafts fixed in the bearings with an adhesive such as "Loctite Bearing Mount". The spacing between the discs (about 0.4mm) was set using temporary spacers between them while the adhesive on the shafts cured. This procedure avoids the need to accurately machine bearinglocating shoulders. Adjacent faces of the discs were painted matt black, while the rear faces of the discs and the rest of the interior was painted white.

The wind vane can be constructed from a variety of materials, the major requirements being that it should be of light weight and accurately balanced about its axis of rotation. A strong, well-balanced cup anemometer is difficult to make, so a commercial unit, manufactured by VDO and obtainable from chandlers was adapted. This anemometer, which had a mean cup radius of about 44mm, was found to give a clock calibration factor of 22.5 hertz/knot. Since the system speed calibration is adjustable, any convenient commercial or home-made anemometer could be substituted.

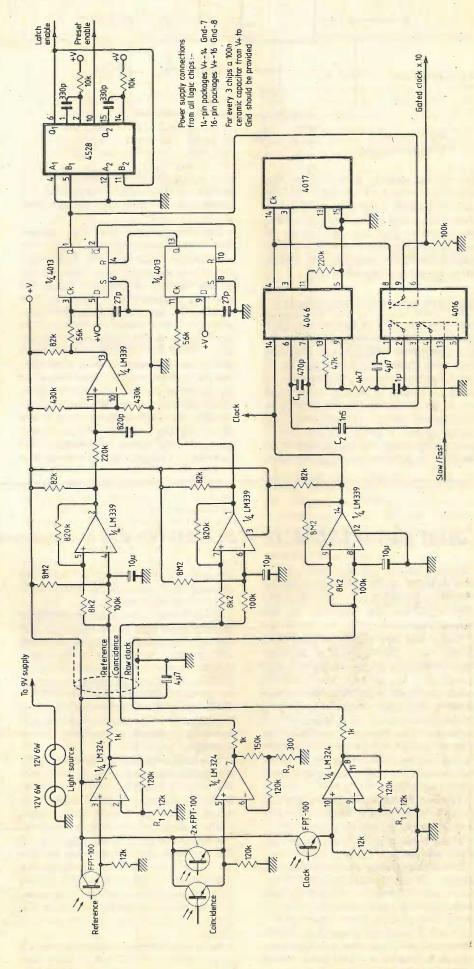
Power supply

A 9V supply was selected for the instrument, since it can conveniently be derived from a 12 volt battery system. The circuit of a suitable regulator is shown in Figure 7.

Masthead circuit

To provide high-level, low-impedance signals to drive the long wires down the mast, the three photodetector outputs are amplified in the masthead transducer unit. The necessary circuitry conveniently fits on a circular printed-circuit board which mounts on the direction end fitting, as shown in Fig. 5. The circuit of the masthead system is shown in Fig. 8. The two 12V bulbs in series are operated so far below their rating that they should have a very long life. It is desirable that the clock and coincidence amplifiers just swing to full output when the anemometer disc is rotated slowly and the direction disc is in

Fig. 8. Circuit diagram of masthead amplifiers and signal conditioner. On 14 pin packages, 9V goes to pin 14, 0V to pin 7; on 16 pin types, 9V is on pin 16 and 0V on pin 8. A 100n ceramic capacitor should be connected between 9V and 0V for every three i.cs.



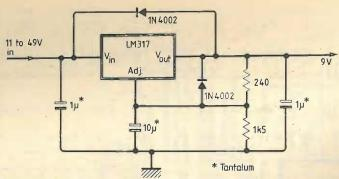


Fig. 7. Voltage regulator.

the position which gives the smallest coincidence output. If the mechanical design is changed it may be necessary to change the values of R₁ and R₂ to achieve this situation. The $1k\Omega$ resistors on the amplifier outputs are to ensure amplifier stability under the capacitive load presented by the connecting cable.

Signal conditioning circuit

The reference, coincidence and raw clock signals from the masthead unit drive the three comparators with adaptive triggering levels and hysteresis shown in Fig. 8. These comparators are very tolerant of changes, induced by ageing, temperature etc., in the amplitude and offset voltage of the incoming signals. The reference comparator drives a low-pass filter and a further comparator which compensates for the different response speeds of the refer-

ence and coincidence photodetector systems. Without this compensation the measured angle would vary with the wind

The reference and coincidence signals then drive an edge-triggered RS flip-flop constructed from a 4013 dual D flip-flop, the output of which goes high on the leading edge of the reference signal and low on the leading edge of the coincidence signal. (The use of a simpler level-triggered flip-flop produced erroneous results when the two signals nearly coincided). An output from the flip-flop drives a 4528 dual monostable multivibrator, which generates the two 4µs logic pulses needed by the direction circuit. The clock signal, which has one pulse per 10° of anemometer rotation, is multiplied by 10, using a 4046 phase-lock loop and 4017 counter, to give one pulse per degree of rotation. This CLOCK × 10 signal is gated with the flipIn practice, the maximum lock-in fre-

flop output, using a 4016 analogue switch.

quency ratio obtainable from a 4046 is about 50:1, which barely covers the design wind-speed range. To ensure reliable operation, the 4046 timing and loop-filter capacitors are switched for high-speed and low-speed operation, the switching being controlled by the SLOW/FAST logic signal derived from the speed-measuring circuit described later. The SLOW/FAST signal goes high when the speed drops through 10 knots and low when the speed rises through 20 knots: this hysteresis ensures that the capacitor switching, which causes the 4046 to momentarily lose lock, occurs only infrequently. Capacitors of C1 and C₂ are appropriate for a clock calibration factor of 22.5 hertz/knot. If the anemometer used has a different calibration factor, C1 and C2 must be altered in inverse proportion to the ratio of calibration factors.

References

- 1. Pope, M. I. Apparent wind-direction indicator. Wireless World, April 1969, pp.
- 2. Tyson, G. R. A high-performance wind sensor using novel optoelectronic encoding. Proceedings of the Institute of Radio and Electronics Engineers, Australia, Vol. 36, No 11, Nov. 1975, pp. 365-368.

To be continued

'Just detectable' distortion levels continued from page 34

Gramophone records reproduced by the best pick-ups can have distortions in the 3%-6% range, but distortions in the 8% to 10% region are very typical of the best current records.

Reel-to-reel tape recordings have t.h.ds in the 2%-3% class but most of the distortion components are due to the odd order harmonics. In general the distortion content of tape recordings has a much simpler harmonic structure than the distortion spectra of a gramophone recording. The distortion content of cassette recordings is about twice as high as in reel-to-reel machines but the variation between nominally similar cassettes is much

Typical current tuners have distortions in the 0.2% to 1% class. Indeed a live f.m. transmission generally provides programme material of the best quality available to the public.

Good loudspeakers of the monitor class can provide sound levels around 80dB at 1 metre with distortions of about 0.3% in the mid-frequency range, rising to 1% or 2% at the low frequency end of the range.

It will be seen that amplifiers are the only units in a system that have distortions that are well below the JDD value. Gramophone recordings appear at the bottom of the distortion league table but this ranking should be greatly improved when digitally recorded pressings appear.

The distortions introduced by amplifiers of good design are so far below the 'just detectable' and so far below the distortion introduced by other units in the system that they appear to be of no consequence in practice. However it is relatively easy for the amplifier designers to obtain such low distortion levels and as this eases the job of the designers of the other system units it is worth while designing amplifiers for low distortion.

The levels suggested as 'just detectable' are much higher than those generally considered to be acceptable, but there is little, if any, engineering evidence to suggest that values of distortion in the 0.1% region are really necessary. It should be remembered that it is the system distortion that is heard and that when the overall system includes any of the current record/reproduce links, the system distortion is in the 2%-3% range, even using professional equipment. It is the record/reproduce equipment that is the weak link in our sound reproducer

Returning to the opening question, it seems unlikely that items of equipment that have distortion levels around 0.01% will sound any 'cleaner' than those having distortions about 0.1% but they sound better in the advertising department.

Finally it will be observed that the discussion is based on the assumption that the non-linear distortions, the harmonic and intermodulation components, are the primary distortions. T.i.m., d.i.d., s.i.d. and most, perhaps all, of the currently popular esoteric distortions are not thought to be significant in equipment of professional or semi-professional standard used as the designer intended.

References

1. Braunmuhl & Weber. The Disturbing Effect of Non-linear Distortion, Akustiche Zeit, Vol.

2, 35-147, 1937.

2. Post Office Engineers Journal, April 1939. 3. Shorter. The Influence of High Order Distor-

tion Products, Electronic Engineering, April

4. Wigan. New Distortion Criterion, Electronic Technology, April 1961.

5. Fryer. Inter-modulation Distortion Listening Tests. AES London Convention 1979. 6. Moir. The Sound of Transistors, Hi-Fi

News, July 1976. 7. Moir. Crossover Distortion in Class AB Amplifiers. AES London Convention 1975.

RUDOFAMATIEURRA

Atlantic barrier

For British amateurs (as for Marconi) the Atlantic has always been considered the single most important hurdle for radio signals. The ability to bridge the Atlantic on each of the various frequency bands available to amateurs often seems to be what "DX" (long distance) is all about. Two recent events have highlighted this special cachet: one the happy event of the first successful spanning of the Atlantic by ionospheric reflection on 70MHz (in a crossband 70 to 50MHz contact since American amateurs are not permitted to use 70MHz and British amateurs cannot use 50MHz) by Gordon Pheasant, G4BPY, of Walsall; the other, a sad event, the death of J. W. ("Jimmy") Mathews, G6LL, an active amateur for more than 50 years and the first European amateur to make contact with America on 28MHz ("Ten Metres") in October 1928.

Firsts on 50 and 70MHz. The 70/50MHz contact was made between G4BPY and Canadian VE1ASG (St John, New Brunswick) on November 17 at 1627GMT. Morse signals from the British stations on 70MHz were heard weakly in Canada at a time when the Canadian 50MHz signals were coming into the UK at great strength. Two-way contact was made and has since been confirmed.

Ten days later, Gordon Pheasant chalked up another "first" for a British amateur station. On November 27, he made contact with VK60X in Caernavon, West Australia, hearing the Australian signals on 50MHz and replying on 28MHz. This completed for G4BPY his 50/28MHz "worked all continents". His contacts with Asia (Cyprus), South America (Equador) and (Europe) were made in late 1979 at the time of the sunspot maximum, while Africa (South Africa) followed in March 1980. But in completing "WAC" he was only a whisker ahead of Ken Ellis, G5KW whose contact ten minutes later with VK60X also completed a 28/50MHz crossband WAC.

On 28 in '28. In 1928, Jimmy Mathews, G6LL was one of the very few British amateurs with a home-constructed crystalcontrolled transmitter capable of running with an input of about 50 watts to a DET1 valve. He was also one of the few amateurs who believed that 28MHz (double the frequency of the then popular 20-metre band) was capable of providing long-distance contacts. What was not appreciated at that time was the significance of the fact that 1928 was in the declining phase of a sunspot cycle. In the event, following his initial contact on October 21 with American station NU2JN (this was before the adoption of the international prefixes) a few other stations "got across" but then the band virtually went dead for five or six

Jimmy Mathews was the first recipient of the RSGB's Wortley-Talbot Trophy, one of the Empire Link Stations of the 1930s and played a prominent role in the early technical publications of the Society, including a period when he was Honorary Editor of the old "T & R Bulletin". Although not a professional engineer (his career was in banking) his technical expertise and constructional ability were outstanding. In 1941 he was one of the first of the many British amateurs at "The Farmyard" (the special Intelligence interception station at Hanslope Park) where he spent a number of years as an engineering officer. He remained an active amateur virtually until his death.

GB2RS news service

The weekly GB2RS amateur radio news bulletins that go out from amateur stations in many parts of the UK are being listened to by about 2000 of the RSGB's 25,000 members, according to Basil O'Brien, G2AMV, 1981 president of the society. These self-help broadcasts, specially authorized by the Home Office, have been transmitted since September 1955 and the service was expanded during 1979. Some 1569 members responded to a questionnaire from which it is evident that of these 701 receive the bulletins on 3.5MHz, 652 on 144MHz f.m., 207 on 144MHz s.s.b. and 27 on 7MHz a.m. (the 7MHz transmissions are intended primarily for listeners not having communications receivers). The survey showed that 1275 members enjoyed satisfactory reception compared with 157 who found reception inadequate. The survey shows that this form of broadcasting to a specialist section of the community can be remarkably successful.

From all quarters

Some of the candidates who sat the Radio Amateur's Examination on December 1 claim that the "multi-choice" questions and answers still included a number in which more than one answer could be correct and that there were other ambiguities in what was clearly intended to be a testing set of questions. As a result of specific complaints, the City & Guilds Institute have agreed that question 37 in Part 2 of the paper could not be answered correctly, and the paper is being marked out of 59 questions only.

The VHF Committee of the RSGB is recommending that the frequency band 144.15 to 144.40MHz should be reserved for s.s.b. stations seeking "long-distance" contacts while 144.40 to 144.50MHz should be used for local and mobile operation with a local calling frequency at 144.40MHz.

The British Amateur Television Club in CQ-TV reports that a group of "narrowband tv" enthusiasts in Melbourne, Australia recently successfully transmitted 32line pictures in the 1.8MHz band to receiving stations in Adelaide (430 miles) and Sydney (470 miles).

In the UK, a 32-line Nipkow-disc system was demonstrated by Douglas Pitt at BATC's Leicester convention last September. Currently there are over 50 amateur tv stations in the UK transmitting fast-scan television on u.h.f. A group of French and Swiss amateurs in the Geneva area are experimenting with 10GHz amateur tv and have achieved distances of

John Tye, G4BYV of Swanton Morley, Norfolk can be well pleased with the remarkable results he achieved during 1980 using home-constructed equipment on the 2.3GHz (13cm) band. His contacts on s.s.b. included SM6ESG, Sweden (869km) and OK1KIR/P, Czechoslovakia (866km). Many of the transistors he uses are "outof-spec" disposals. He produces an s.s.b. signal at 144MHz and this is then mixed in a 2C39A cavity with the 2160MHz output from an oscillator chain starting at 90MHz, then amplified in a further 2C39A cavity stage with 42 watts d.c. input. His receiver has an NE64535 low-noise amplifier, followed by HP35823 stage and interdigital mixer with HP2565 Schottky diode and i.f., output at 144MHz. His 4-ft diameter dish aerial is made from wiremesh with aluminium T ribs.

The RSGB has commented upon the Government consultation document in which the proposal is made to levy a fee of £30 on planning applications seeking permission to erect aerial masts. The Society urges that either no fee or a purely nominal fee should be payable where the mast is intended for non-professional ap-

Radio-ZS, journal of the South Africa Radio League, reports that local amateurs are co-operating with the South African Broadcasting Corporation in investigating the reception of tv pictures from the Russian Statsionar and Ekran series of geostationary satellites. These are located at around 55°East and 99° East and are using down frequencies between 702 to 726MHz except for Ekran 3 on about 4GHz. The 700MHz transponders use powers of up to about 200 watts. Despite the use of frequency-modulated vision signals, blackand-white pictures are being resolved in South Africa on normal u.h.f. tv receivers intended for amplitude-modulated vision provided that aerials of more than about 16dB gain are used. Colour, however, is on the SECAM system and cannot be realized on PAL-type receivers as used in South Africa.

Pat Hawker, G3VA.

NEWS OF THE MONTH

Satellite for business communications

Now in orbit is the first of a group of three communications satellites designed to provide voice, video, high-speed data and facsimile services for American business firms and industries. Launched in November 1980, the satellite is called SBS, which stands for the name of its owner, Satellite Business Systems, a private company jointly owned by IBM Corporation, Comsat General Corporation and Aetna Life and Casualty. It is expected to begin commercial operations early this year.

The spin-stabilized satellite was built by Hughes Aircraft Company's space and communications group at El Segundo, California, and was launched by NASA on a Delta rocket into a geosynchronous orbit at 106° West longitude, roughly south of El Paso, Texas. It is 7ft in diameter and over 9ft high in its "stowed" position, but when, in space, its solar panels are fully extended and its communications aerial is raised it has an overall height of 21ft 8in. The solar panels take the form of two concentric

cylinders, the outer of which extends nearly six feet downward in space. This capability of expanding in space doubles the spacecraft's solar-power generating capacity over many previous satellites. Improved solar cells also enhance this capacity.

The electronics payload includes a high-speed, digital 10-transponder system capable of relaying data at rates up to 480 Mb/s. Reception and transmission make use of the 12/14 GHz satellite band and in fact the SBS is the first US domestic commercial satellite to operate at these frequencies. The aerial beams, which are despun, cover the continental United States, delivering higher power to metropolitan regions in the East, Mid-West and West Coast where the communications traffic for SBS's customers is greatest.

The second satellite in the series is scheduled for launch on a Delta vehicle in April this year, and the third one will be launched from the Space Shuttle in late 1982. By 1983 Satellite Business Systems also plans to establish an inter-city satellite telephone service connecting up to 150 metropolitan calling areas.

For use with the satellite 100 earth terminals are being built, also by Hughes. They will be installed on the roofs of customers' buildings or on adjacent ground. Delivery has already started and is expected to be completed in 1982.

Levy on blank video cassettes?

At the first meeting of the British Videogram Association's Council of Management, Donald MacLean of Thorn-EMI was elected Chairman and Maurice Oberstein of CBS, Vice-chairman. Peter Scaping will act as Secretary while the Association is becoming established.

Videogram producers are evidently experiencing roughly the same problems as those in the audio recording industry; the Association's priorities include consideration of the 'commercial piracy problem' and 'an approach to Government for a levy on the sales of blank video cassettes...' with a view to controlling the recording of tv programmes on domestic video recorders. When asked whether such a tax was, perhaps, a little unfair on people who intended to use the tapes' for other purposes, Michael Kuhn of Polygram, who chairs the working party on industrial relations and copyright, expressed the view that "there's a case for saying

purchases could be exempted from tax if they signed a form at the time of purchase to the effect that they had no intention of using the tape for nefarious purposes. Such a provision, he pointed out, was common in libraries where one-off photocopying was permitted for the purposes of study.

Mr Kuhn went on to explain that the Associa-

'too bad'." Alternatively, he suggested, such

Mr Kuhn went on to explain that the Association was determined that in a "short time", the UK would be the centre of video production and experimentation, the "hub of the video industry", in fact. To attract video manufacturers here, there would need to be rights agreements and unfair competition must be prevented. He saw home taping as unfair competition on the same level as piracy and 'parallel importing', which is the production of tapes in less strictly controlled countries and importation here.

With the increasing expansion of Ceefax comes the added demand for a stable, bright image for those who prepare the pages for transmission. These EV 6000 Series colour picture monitors, at a price of about £1200 each, have been chosen by the BBC for use by the Ceefax journalists and are supplied by Electronic Visuals Ltd, of Woking.



Data convention

In the past few months a European convention on data exchange and protection has been drawn up and has been approved by the committee of ministers of the Council of Europe. At the time of writing it is due to be formally signed by the Member States at the end of January. The convention aims to move obstacles to the free passage of data between participating countries by encouraging them to trust each other's data protection. It specifically requires that each country must have data protection legislation in force before it can ratify the convention. What form this legislation must take is not stated, but a set of principles to be followed has been provided. These include a right of subject access to files, rectification of mistakes and publishing the existence of files.

Compared with the rest of Europe, Britain has been slow in producing legislation on data protection. There were the 1975 proposals made in the White Paper "Computers and Privacy" (February 1976 issue, p.29) and later the Lindop report (February 1979 issue, p.38) but so far no definite laws have emerged. However, the UK government's representative at the Council of Europe, Donald Cape, did vote in favour of approving the new European convention and, in view of the requirement on data protection mentioned above, this does imply that the government has finally made up its mind to go ahead with such legislation.

Meanwhile the European Parliament has been studying a radical ECC proposal for a directive

Prestel goes international

Prestel, the public viewdata service of British Telecom, is to add international data retrieval to its facilities in July this year. The decision to implement Prestel International, as it is called, was made following the successful outcome of an international market trial which ran throughout 1980. The trial involved more than 300 business users in seven countries and had the co-operation of the telecommunications authorities and carriers concerned.

The international service is expected to follow the pattern found most successful in the trial information for specific business sectors. These included shipping movements, investment statistics and commodity prices, plus a considerable use of private "closed user groups" in which organisations have exclusive use of certain parts of the information bank to meet their own needs. It will have a single database, which will be quite separate from the one used for Prestel in the UK. This will be updated by selected international information providers, and British Telecom say it is designed to enhance and complement rather than compete with any national service there may be. The full international service, like the trial, will run on a GEC 4080 computer, sited in London. A second GEC computer will be commissioned towards the end of 1981 and will be located in the United States. Further computers will be brought into service in other countries, according to demand.

Access to public information on the international database will be available to users normally for the cost of a call on their own country's domestic telephone network. Access to the private closed user groups will be available via the public telephone network or data links, at

the national or international call rate to the near-

Although access will be possible from anywhere in the world, direct support and marketing is to be restricted initially to the seven trial countries — Australia, the Netherlands, Sweden, Switzerland, West Germany, the United States and the United Kingdom — plus Hong Kong. Tariff levels for the full service, which will be run on commercial lines, are being decided and will be announced nearer the launch date.

The trial database used more than 20,000 pages of information, provided by more than 50

national and international organisations. These included BP, ICL, ICI, Newsweek (USA), News Limited of Australia, and the Chase Manhattan Bank. Public service and government organisations included the Australian Department of Productivity, the European Economic Community Commission, and the House of Lords library.

At present there are 11 countries operating national trial viewdata services, six of which have Prestel computers and software and all of which use the terminal standards applicable to Prestel.

It is expected that considerable use will be made of the developing packet switched data services, including Euronet (see News, February 1980 issue, p.58) and the International Packet Switched Service.

Voice recognition for mariners

Because senior officers on ships don't readily take to the idea of pressing buttons on keyboards but are used to barking orders at subordinates, a seagoing version of Prestel viewdata has been equipped with a voice recognition system instead of the usual keypad for interactive communication. The seagoing Prestel is called Seaview and its purpose is to give ships' officers immediate access to information available in shore-based data banks. Developed by a partnership between Siemens and Computer Analysts and Programmers (CAP), in collaboration with British Telecom, the Home Office, the Departments of Trade and Industry and Liverpool Polytechnic, the Seaview system underwent trials at sea off Dover last year, using 150 of the pages available in Prestel. In a more recent test using voice recognition, uttering the command word "Dover" caused the display screen of a terminal to show all the information held within Prestel on the Dover coastline.

The voice recognition was developed by Threshold International Electronics Ltd (formerly EMI Threshold Ltd and now a company in which Siemens has a major shareholding). The analogue voice signals are first digitized and then fed into a computer system which uses a voice recognition algorithm developed as software by CAP. The system depends on the user's first recording 240 speech sounds on magnetic tape, each sound being recorded ten times to allow for variations in the production of the speech. In operation the spoken command words are matched against these stored reference patterns. More recently Threshold have field-tested a new voice recognition algorithm called Quicktalk which recognizes semi-connected speech and allows the speech input speed to be doubled. (See also the section on speech recognition and understanding in "Artificial Intelligence" by Malcolm Peltu in the January 1981 issue.)

The Doro 721 QA answering machine, recently launched by Ansamatic can act as a message taker, information giver, dictation/transcription and recording machine. It also has the ability to ask a series of questions of the caller, such as account number, address, goods required, delivery date, etc.



in Europe

that would give employees a right to know what is going on in national and multinational corporations. If adopted, the directive would require central managements of corporations with national subsidiaries, as well as multinational companies operating within the European Community, to provide regular information to their employees on matters that directly affect them, including production plans, management changes, and employment trends.

The ECC proposal argues that while, large companies have become more complex, with subsidiaries or establishments in a given country or even in several foreign countries, consultation with employees still tends to be conducted at local shop, plant or office level. Even local governments, let alone workers whose very livelihoods may be affected, are often ignorant of the motives for action taken at higher levels. In general, also, disclosure of information to employees is confined to local business matters so that workers can only obtain a partial or incorrect picture of the affairs of the company as a whole.

The proposal is in line with OECD and International Labour Office voluntary guidelines, and with existing industrial practices in the community, as for example in West Germany, Belgium and the Netherlands. But the idea that disclosure procedures should be mandatory, though welcomed by trade unions, has so far aroused considerable misgivings among employers.

C.b. Green Paper – CBA's response

In response to the invitation extended by the Home Office in the Green Paper-discussion document Open Channel, the Citizens' Band Association has submitted a detailed reply with a letter to all MPs, offering them a copy and the loan of a 27MHz receiver so that they can gauge the level of illegal use.

The C.B.A.'s submission is extremely critical of the Home Office proposals which, the C.B.A. say, are didactic in tone, stating as fact a number of things which are no more than opinions. Out of 27 numbered paragraphs and sections, the C.B.A. finds itself in whole-hearted agreement with only six and in qualified agreement with a further four. In common with what the Home Office say is the "vast majority" of over 12,000 submissions, the C.B.A. is not in favour of a frequency in the 928MHz region on the grounds of its probable high cost and short range. It also mentions the possible danger to health of such frequencies, particularly in hand-portable use.

The Home Office is accused of "grossly overstating" the problems of interference to television and other users of the 27MHz band. The C.B.A. claim that, in the ten countries where 27MHz is used legally, there is some interference with other services, but say that

"this is generally quite tolerable". It does not explain to whom it is quite tolerable.

The submission concluded with a call on the Home Office to announce a v.h.f. f.m. system during December 1980 or, if this is not possible, to legalise the 27MHz immediately, using the American 40-channel a.m. system unchanged.

One feels that the C.B.A. have submitted a somewhat intemperate document, which may, for that reason, not carry with it the influence its case deserves.



In a written answer on December 18, Mr William Whitelaw, the Home Secretary, said that he was "disposed to allocate frequencies to Open Channel Radio in the neighbourhood of 930 MHz." This is in line with recommendations contained in the discussion document 'Open Channel', published in August.

Since, on December 17, the Home Office was still engaged in correlating the 12,000-plus responses to the discussion document, it appears that Mr Whitelaw has not felt compelled to pay excessive attention to the views expressed, which were, accroding to the Home Office department doing the correlation, greatly in favour of frequencies other than 930 MHz.

Computer network aids astronomers

A network of computers has been set up at six centres in the UK to provide and co-ordinate image processing and data reduction for British astronomers. Called the Starlink network, it is controlled from the Science Research Council's site at the Rutherford and Appleton Laboratories, Chilton, Didcot, Oxfordshire.

Astronomers in Britain now have access to a wide range of telescopes operating at all wavelengths, on the ground and in space. These are equipped with instruments that produce data in the form of large digital arrays so there is now a pressing need for powerful data processing facilities. Previously astronomers either had to reduce the data manually or devise their own data processing systems. The modest facilities that did exist could be used by only a few astronomers and were heavily over-subscribed, particularly where interactive reduction of the image data was demanded. In the 1980s most astronomy will be done using data in digital form and adequate image processing machinery is essential.

The Starlink system is cased on six Digital Equipment Corporation's VAX 11/780 computers linked in a communications network using Post Office lines. Each computer supports two image displays. The display system used, the Advanced Raster Graphics System (ARGS) made by Sigma Electronics, will show colour images consisting of a matrix of up to 512×512 picture elements. It can switch between such pictures, transform the colour mappings to highlight features, zoom in on parts of the picture, generate lines and other graphics and perform other such functions. Each of these displays form part of an 'image processing workstation' consisting of the ARGS, a graphics terminal (for spectra, intensity plots, etc) and a v.d.u. from which the user controls the system. In addition there are other terminals from program development.

Through the network the astronomer will also have access to devices such as larger plotters and camera systems to produce colour prints and slides of astronomical objects.

Intelsat V launched

Intelsat V, the first in a new generation of nine geostationary communications satellites, was launched by NASA on December 6. When it is placed in its permanent orbit, it will take up a position 21.5° west over the equator.

During 1979, around twenty million telephone calls were made between the UK and USA, and the number rises by over 30% per year. Each new set of communication satellites must have increased traffic capacity to cope with this loquacity, and an Intelsat V has double the capacity of an Intelsat IV. It can handle 12,000 telephone calls and two television channels simultaneously.

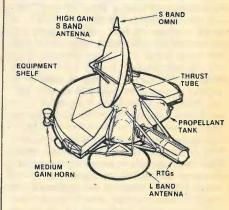
Five of the nine Intelsat V satellites, which

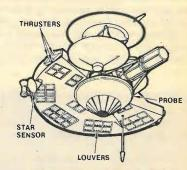
will be launched at intervals up to 1983, are to carry facilities for ship communication, forming part of the global system operated by the International Maritime Satellite Organization (Inmarsat).

The new satellites are not spun for stability, but employ flywheels and earth/sun sensors to maintain the structure in the required attitude. Further novel features include its use of the 14-11 GHz band, which is less congested than the 4-6 GHz band — also used in Intelsat V. Similar frequencies can be used for different purposes by aiming the beams in widely divergent directions at heavy-traffic regions on the earth, and by cross-polarizing the transmissions.

Jupiter probe

The Galileo probe will transport an atmospheric entry probe to the planet Jupiter later in the decade as part of NASA's planetary exploration programme. The carrier will receive scientific data transmitted from the probe during its descent through the Jovian atmosphere and then relay the data over a distance of 560 million miles back to Earth. The probe carrier spacecraft will be launched from the Shuttle in March 1984 and will transport the Galileo probe to Jupiter on a journey lasting approximately 3½ years. Both probe and carrier are to be developed for NASA by the Hughes Aircraft Company.





GALILEO PROBE CARRIER

VDUs get clean bill of health – almost

According to a research paper published by the Health and Safety Executive, visual display units used commercial process and business machines are not a risk to the health of most operatives.

The level of radiation of all wavelengths emitted from the screen and elsewhere in the equipment are said to be insignificant compared with national and international limits for continuous exposure, in both short and long term, although no figures are quoted.

One area in which the paper does admit cause for concern is the possibility of epileptic attacks being precipitated in certain circumstances. Since the majority of people who suffer from epilepsy have their first seizure before the age of 20, it is assumed that a first attack is unlikely to be triggered by a v.d.u, but for those who are known to be prone to photosensitive epilepsy, there is a risk, as there is with a large-screen domestic television set. It is increased by prolonged close-range viewing and, in particular, by 25Hz interlacing, which is used in both television and character-enhanced (rounded) v.d.us. Photosensitive epileptics are urged to seek medical advice before working with v.d.us.

News in brief

Viking – the Swedish scientific satellite is to be launched in 1984 to observe the magnetosphere above the north hemisphere. It incorporates a band-S (2GHz) transponder supplied by Thomson-CSF. The coherent transponder will receive remote-control instruction and telemetry data and send back localisation signals.

The BBC was able to open their 22nd local radio station, Radio Lincolnshire, three days ahead of the scheduled date in order to broadcast a service from Lincoln Cathedral attended by The Queen and the Duke of Edinburgh. V.h.f. signals are transmitted from Belmont and are of mixed horizontal and vertical polarisation. Medium wave transmissions are radiated from Lincoln, providing a daytime service up to a radius of about 20 miles. A more powerful medium wave transmitter is to be operated in about a year's time.

Radar simulators are needed to help train operators in control procedures. Marconi Radar simulators, as supplied to the RAF recently, are designed to produce a very realistic situation for trainee operators, and in the course of complex tactical situations which are set for executive team training. The computer-generated models of airspace activity can depict any type of aircraft or and armament as well as geographical or meteorological factors. The equipment interfaces readily with all types of display and communications equipment. It can be set up either on its own or can be added to an operational radar system, when it may be used without interfering with the operational readiness of the system.

Electronic Brokers Ltd, who market secondhand test equipment, minicomputers and peripherals, with a refurbishing and calibration service have recently moved to new premises at 61-65 Kings Cross Road, London WCIX 9LN. Their telephone number is 01-278 3461.

Underlining the conclusions of the Photovoltaic Solar Energy Conference, held in Cannes, that solar electrical systems is one of the fastest growing 'alternative energies', Lucas Energy Systems Ltd have recently landed a £2 million contract to supply batteries with solar and mains chargers for about 600 sites in Algeria.

Audio 81 hi-fi show is to be held at the Holiday Inn, Swiss Cottage, London, from 3 p.m. on Friday 6th February to 6 p.m., Sunday 8th February. It will remain open until 8 p.m. on Friday and Saturday. The sponsors, Audio T and A T Labs, promise a complete cross section of the hi-fi industry from the large Japanese companies to the smaller enthusiast British manufacturers.

Harmonized electronics standards. As part of the continuing policy of harmonizing the series of standards produced in conjunction with the European Committee for Electrotechnical Standardisation, the BSI have published BS CECC 11000 Harmonised system of quality assessment for electronic components: generic specification: cathode-ray tubes and BS CECC 12000 Harmonised system of quality assessment for electronic components: generic specification: image converter and image intensifier tubes. Both standards give the terminology, quality assessment procedures, test and measurement conditions for the entire families of the products. They are available from BSI Sales Department, 101 Pentonville Road, London N1 9ND.

More satellite communications for shipping

A new global satellite communications system is being set up to meet the growing international telecommunications needs of the world's shipping and offshore industries during the 1980s. Initiated by the International Maritime Satellite Organisation in November, it involves the leasing of two dedicated ESA satellites, Marecs A and Marecs B, as well as three Intelsat V satellites with Maritime Communication Subsystem packages and one Marisat satellite of the Comsat General Corporation. The system will provide coverage of the Atlantic, Pacific and Indian oceans and will also act as a followon to Comsat's existing Marisat system. Transition from Marisat to the new system is expected to be made in early 1982.

The decision by Inmarsat involves contracts to three major suppliers — ESA, Intelsat and Comsat — worth 180 million US dollars over the period 1982-89.

A second major decision made by Inmarsat is on the space segment portion of charges for the telephony and telex services. The final rates to end-users of Inmarsat sevices will now be determined by telecommunications administrations who are signatories to Inmarsat. These rates will reflect additional charges for the use of the coast earth stations of the telecommunication administrations, as well as any landline extension charges.

The coast earth stations of the present Marisat system will continue to provide service in the new system in 1982. They are the Comsat stations in Southbury, Connecticut and in Santa Paula, California, USA, and the Kokusai Denshin Denwa Co. Ltd (KDD) station in Yamaguchi, Japan.

Other stations expected to operate in 1982 include: a second KDD station in Ibaraki; the Norwegian Telecommunication Administration's station in Eik; the Ministry of Communications of Kuwait station in Umm-Al-Aish; the Singapore Telecommunications Administration station; the Italian PTT's station in Fucino and the British Telecommunications station in Goonhilly.

Nine additional coast earth stations are planned, or under study for operation in 1983, while another dozen are similarly under consideration for the post-1984 period.

Inmarsat has also selected KDD of Japan and the Communication Satellite Corporation of USA to be suppliers of network co-ordination services. These services, based on coast earth stations in Ibaraki and Yamaguchi in Japan and in Southbury, USA, will control and coordinate the traffic through the satellites in the Pacific, Indian and Atlantic Ocean regions, respectively.

Racal-Decca in Transit

The cost of marine navigation by satellite is drastically reduced by the introduction of Racal-Decca's new DS4 sat-nav receiver. At £3,000, the technique can now be used by small ships and pleasure craft, while its performance is such that it is well suited to use by vessels such as supertankers.

The satellite system used in the US Navy Navigation Satellite System (NNSS), now known as Transit – a system of five satellites in polar orbits which transmit on 400 MHz. Position is obtained by Doppler measurements on the satellites carried out in the receiver each time a satellite is over the horizon and in a usable position relative to the ship. Intervals

between passes are around 2.4 hours average (4 hours maximum) so that the position between passes must be obtained by dead reckoning. This is also performed by the receiver using inputs from the ship's gyrocompass and log.

Displayed information includes latitude, longitude, time, date, heading and speed, and the user can obtain the course and distance to ten waypoints and information on the next 100 satellite passes to enable him to plan the voyage. Under normal ionospheric conditions and with an error of 0.2 knot in speed, the receiver will determine position to within 0.05 nautical miles.



Morse decoding

A machine-code program for decoding Morse transmissions on a home computer

by N. Kyriazis

Decoding Morse by means of a computer is a fairly simple matter and many programs have already been produced for home computers such as the TRS 80. This article describes such a program, which was written in machine code for the Z80-based Wireless World scientific computer. The main advantages offered by this program are that it can be used to decode either machine or manually produced Morse and that it provides a certain amount of immunity to the effects of noise and interference associated with short-wave reception, which would normally cause unacceptable decoding errors.

To minimize the effects of poor sending and to ensure reliable decoding from typical short-wave reception, the following features have been included in the program.

- The ability to recognize and reject the effects of short-lived interference, such as that generated by ignition systems.
- The ability to recognize and reject short gaps in the transmission which may occur as a result of the type of interfernce described above. (These gaps may not occur in more advanced receivers which have effective noise limiters.)
- Generous tolerance for the definition of dits, dahs, characters, spaces, etc., to cater for the different "fists" of c.w. operators.
- The provision of simple 'filtering' of the input from the receiver to reduce the effects of noise on weak signal during fades.

Program description

The program compares the time lengths of mark periods, i.e. periods of tone output from the receiver, and space periods, i.e. periods of no tone output, with a predetermined time unit. The tone mentioned here is, of course, the audio frequency generated by the receiver in the c.w. mode, usually around 750-1000Hz. This audio output from the receiver must be converted to a logic-compatible signal, so that it can be fed into the computer via one of the five serial inputs. Bit 1 was used in this application, but any other bit may be used if required by modifying the masking instruction following the IN instruction, details of which will be given later. The various elements of Morse characters are defined as follows.

- A dit has a duration of one unit of time.
- A dah has a duration of three units.
- Elements of the same character are spaced one unit apart.
- Characters are spaced three units apart:
- Words are spaced at least five units apart.

To make the program tolerant to sending errors (bad "fists") and to minimize the effects of interference, as mentioned earlier, the time unit values for the elements of the Morse characters are modified as follows:

- A dit becomes a mark period which is between one half and two units long.
- A dah becomes a mark period which is two or more units long.
- An inter-element space is from one half to one and a half units long.
- The space between characters is from one and a half to four units long.
- Words have a space between them of four units or more.

A maximum limit of eight units length is placed upon the *dah* by the program as will be described later. *Mark* or *space* periods less than one half unit long are regarded as the result of interference and are dealt with accordingly by the program.

It may seem initially that there is too much tolerance in the definition of these basic Morse elements as, for example, a dit has a range of 4:1 in time duration. It has been found, however, that this method works well in practice and most hand-sent Morse is decoded accurately. The regard-

ing by the program of mark units of less than one half unit as interference reduces to a large extent the tendency to display the letter E as a series of Es under interference conditions. Similarly, the minimum limit of one half unit for a space results in fewer errors during periods when the output signal from the receiver is weak and reaches the minimum limit required to operate the interface circuitry.

Before giving the detailed description of the program, here is a list of definitions of the terms used in the accompanying flowchart: MARK - a counter used for measuring the duration of "tone" output from the receiver which corresponds to the keydown time and is represented by the H register of the Z80. SPACE - a counter used for measuring the "no-tone" or keyup time which is represented by the L register of the Z80. UNIT - used to hold the current basic time unit of the Morse code being received, i.e. the duration of an inter-element space, which is represented by the B register of the Z80. CHAR - is the variable that holds the HEX equivalent of a Morse character after it is converted by the program. A dit is represented by a logic "1" and a dah by logic "0". The initial value of CHAR before any elements are inserted is HEX01 and elements are inserted by shifting CHAR one bit to the left first so that no ambiguity results. For example, the Morse character dit dah (A) will be HEX 06, and the character dah dah dit dit (Z) will be HEX 13. CHAR is represented by the C register of the Z80.

The program in machine code

0C00	11	00	81	01	01	0C	21	00	00	ĆD	95	0C	30	34	24	7C	
0C10	CB	3F	CB	3F	CB	3F	B8	38	07	CD	95	0C	30	E5	18	F9	
0C20	CD	95	0C	38	E9	2C	78	CB	3F	BD	38	0C	CD	95	0C	30	
0C30	F4	7C	85	67	2E	00	18	D6	7C	CB	3F	B8	CB	11	26	00	
0C40	. 18	09	2C	7D	CB	3F	СВ	3F	B8	30	18	CD	95	0C	30	F2	
0C50	24	78	CB	3F	ВС	38	29	CD	95	0C	38	F4	7D	8C	6F	26	
0C60	00	18	DF	79	FE	01	28	06	CD	AB	OC	CD	AB	0C	2E	00	
0C70	26	00	CD	95	OC	30	F9	24	78	СВ	3F	BC	30	F4	18	A0	
0C80	78	CB	3F	80	BD	38	07	78	85	СВ	3F	47	18	03	CD	AB	
0C90	OC.	2E	00	18	8B	C5	06	05	0E	00	DB	00	E6	02	81	4F	
0CA0	CD	36	03	OF	10	F4	79	FE	06	C1	C9	79	FE	01	20	20	
0CB0	7B	E6	38	FE	38	20	19	13	7B	E6	07	20	FA	7A	FE	87	
0CC0	38	02	16	81	C5	D5	06	80	3E	20	12	13	10	FC	D1	C1	
0CD0	C5	E5	79	01	32	00	21	E8	OC.	ED	B1	01	31	00	09	7E	
0CE0	12	13	E1	C1	0E	01	C9	00	01	06	17	15	OB	03	1D	09	
0CF0	1F	07	18	0A	1B	04	05	08	19	12	OD	0F	02	0E	1E	0C	
0D00	16	14	13	30	38	3C	3E	3F	2F	27	23	21	20	2E	6A		
0D10	4C	35	BA	7A	73	47	55	52	37	00	20	01	02			2D	
0D20	06	07	08	09	0A	OB	OC	0D	0E	0F	10			03	04	05	
0D30	16	17	18	19	1A	31	32	33	34	_		11	12	13	14	15	
0D40	2E	2F	2C	23	2D	3C	3F		-	35	36	37	38	39	30	3D	
0040	2	21	20	23	20	30	36	3A	3B	29	22	2A					

WIRELESS WORLD FEBRUARY 1981

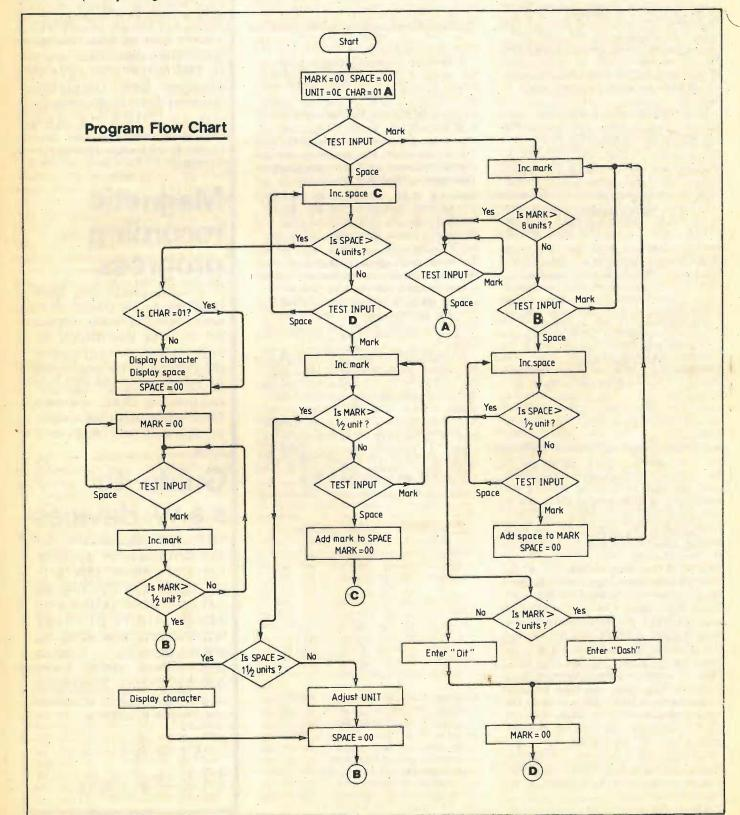
The main program depicted in the flowchart uses two subroutines, one to test the input to the computer from the receiver interface and to determine whether a mark or a space is being presented (in this case the interface gives a logic "0" when a tone is seen and a logic "1" where there is no tone) and another to display the decoded Morse character. More details of these subroutines will be given later in this description.

Referring again to the flow-chart, the program starts by clearing the MARK and SPACE to HEX 00, setting the UNIT to HEX 0C (corresponding to about 17

w.p.m.) and the CHAR to 01 (one space). Next, the TEST INPUT subroutine is called and if the input is a mark, the MARK is incremented. If the mark value reaches eight units the program will wait until a space is detected and then return to the start and reset. Hence, mark periods are limited to eight units and if one tunes to the calibrator of the receiver the program resets automatically as it sees a mark greater in length than eight units. If the mark does not reach eight units the MARK counter is incremented until a space is encountered. The SPACE counter is then incremented but if the space does

not reach one half unit in length, it is regarded as a break due to interference and its length is added to the mark period. If the space count does reach a length of half a unit then it is regarded as a valid space, so the program checks whether the mark is greater than two units and if so inserts a dah (logic "0") in the CHAR register. If the MARK is not greater than two units a dit (logic "1") is inserted. The MARK counter is now reset 00 and the program enters the SPACE count sequence at block D.

The SPACE counting sequence that starts at block C is almost identical to the



MARK sequence as far as the handling of short mark periods is concerned but when a valid mark is encountered, i.e. a mark of more than a half unit long, it checks whether the SPACE count is less than one and a half units. If less than one and a half units long, the space is regarded as an inter-element space. The value in SPACE is added to the UNIT, the sum divided by two and the result entered in UNIT again. This results in an exponential adjustment of the UNIT towards the value representing the incoming speed. This allows the program to adapt automatically to the speed of the sender, provided it is not less than two thirds or greater than two times the preset speed (about 17 w.p.m.). If the space is greater than one and a half units then it is regarded as a character space and the display subroutine is called. The SPACE is set to 00 and the program enters the MARK counting sequence again at block B.

If the SPACE count reaches four units then it is regarded as a word space and if the content of CHAR is not 01 (no elements inserted) then the character is displayed and is followed by a space on the v.d.u. The SPACE count is set to 00 and then the program waits for a valid mark (more than a half unit long) before it exits to the MARK sequence at block B. If the CHAR register contains 01 when SPACE reaches a count of more than four units then nothing is displayed and the program waits for a valid mark before continuing. This is to avoid the printing of spaces under some interference conditions that cause the space to reach four units without any elements being inserted in CHAR.

And now, here are some details of the two subroutines used by the main program. All TEST INPUT question blocks use a subroutine that has the following function: - The output from the receiver interface is input to the accumulator and masked by an AND instruction to retain only bit 1. Next, the contents of the accumulator (which will be either HEX 02 or 00) are added to the C register which was originally pushed onto the external stack and than set to 00 on entering the subroutine. A time delay of about 1ms is now called and the process repeated five times. Hence, the C register will contain a number which will be 00 if all the samples of the input were logic "0", or 0A (10 decimal) if they were all logic "1". If the input changes state during sampling then the C register will contain a number equal to twice the number of "1s" input. The content of the C register is compared to a fixed number (HEX 06) and the subroutine returns to the main program with the carry flag set if there are less than three logic "1" inputs or reset if there are three or more "ls". Thus, the main program uses a Jump on Carry (JRC) to go to the MARK sequence or a JNRC for the SPACE sequence (the receiver interface gives a logic "1" for no tone and a logic "0" when a tone is detected). Taking five samples of the input provides some immunity to noise during weak signal or in-

terference conditions.

The display of characters is handled by

another subroutine which checks to see if the v.d.u. address points to the last eight positions of a line, in which case if the character is a space the next two lines are cleared and a new line called to avoid splitting words and to keep the display tidy. Next a search is made through the Morse table to find the ASCII equivalent of the HEX code for the converted character which is then sent to the v.d.u. for display. If a HEX code outside the table is presented an asterix will be printed. The Morse table contains the characters from A-Z, numbers from 0-9 and the following auxiliary characters; full stop, comma, question mark, semicolon, oblique (/), break (-), double-break (=), end of transmission (#), end of work (<), wait ("), colon and parenthesis.

A machine language listing is given in the standard W.W. scientific computer format starting at 0C00. The TEST IN-PUT routine is at 0C95 and the display routine at 0CAB with the conversion table at 0CE8 to 0D18, the HEX equivalent of Morse characters, and 0D1A to 0D4B, the ASCII equivalent. The instruction E6 02 at 0C9C is used to mask bit 1 of the input. This may be modified if another bit is used, e.g. if bit three is to be used the instruction becomes E6 08. Note, however, that the byte at 0CA8 must be changed to a value three times the weighting of the bit used, e.g. HEX 18 for bit 3. The initial preset speed of the program can be changed by altering the byte at 0C05 to a value equal to the unit of time of the desired speed in milliseconds divided by five, e.g. for 12 w.p.m. the unit of time is 100ms, so 0C05 should be changed to HEX 14.

A simple receiver interface was made by the author using parts from the "junkbox" but for better results he recommends that a more effective circuit be built using ideally a p.l.l. tone switch such as the NE567 arranged to give a t.t.l. output with logic "0" given when a tone is received and a logic "1" when the tone is removed. A hand-key with a $1k\Omega$ resistor tied to the +5V supply can be used for testing.

European Electronic Component Distributor Directory 1980/81, is one of the Mackintosh compilations, which details distributors, in their several guises, in France, Italy, UK, West Germany. Names and addresses of the distributors are given first and are followed by a keyed list of products handled by each company. The Directory contains 304 pages and is available at £30/75 dollars from Mackintosh Publications Ltd, PO Box 28, Luton, England LU1 5DB.

IN OUR NEXT ISSUE

A range of counters

Constructing a range of counters based on the versatile Intersil ICM7216 i.c.. From a set of modules a variety of instruments can be assembled. Examples described are a 0-100 MHz universal counter, two frequency measuring instruments, up to 200 MHz and 500MHz, and a low frequency counter for 10Hz-10MHz.

Magnetic recording progress

In recent years the tape recording progress has developed rapidly, urged on by the popularity of high-quality sound reproduction and by the need to store data on tape or magnetic disc. James Moir reviews advances in equipment and tape coatings.

Guide to s.a.w. devices

Intended specifically for the professional applications engineer, this article describes the electrical characteristics and applications of three types of surface acoustic wave devices — bandpass filters, delay lines and oscillators. Emphasis is on their use in modern electronic systems.

On sale 18 February

LETTERS TO THE EDITOR

"OPEN CHANNEL" FREQUENCIES

WIRELESS WORLD FEBRUARY 1981

The recent Green Paper called "Open Channel" (October 1980 issue, p.68) has aroused great interest from all those concerned with radio communications, not least Philips Research Laboratories, Redhill. We have carried out field trials to ascertain the performance of a radio service at 900MHz, and made comparisons of 900MHz with other frequencies.

Three-watt transmitters for 27, 85, 172, 456 and 958 MHz were installed in a van. The 27MHz equipment was a.m., the others were f.m. with a peak deviation of \pm 5kHz. The antennas were simple monopoles, mounted on the vehicle roof 7 feet above ground.

An estate car was fitted with receivers for each band, from which signal level and speech were recorded. Transmissions to the estate car were also made from a base station, where the antennas were approximately 33 feet above ground level.

At 958MHz, the useful range in an urban environment was about 1.5 miles when operating base to mobile, and 3/4-1 mile mobile to mobile. Listening tests showed that the coverage was patchy, but it was found that reception was relatively unaffected by tunnels and bridges. A test in open country, with a near line-of-sight path, revealed that the mobile range was about 3-3½ miles. Under more usual mobile conditions it was found that the range was about 1½ miles due to the presence of trees and hedges.

A summary of the results is shown in the following table.

Useful range in miles for a 3W transmission

requency MHz	Base-mobile	Mobile-mobile
958	1.5	0.75-1
456	4-5	3
172	9	7
85	13 .	. 8
27	7	5

Fading was noticeable at 456MHz, very noticeable at 172MHz, but virtually absent from the 85 and 27MHz transmissions. The surprisingly low results for 27MHz were due to heavy interference from overseras stations.

By use of the inverse fourth power law, the range predictions cited in the "Open Channel" document can be scaled from 25W down to 3W, and are shown below.

Base to mobile range in miles

Our results · 3W	"Open Channel" Predictions 3W		
1.5 (958MHz)	3		
4-5	6		
9 (172MHz)	9		
	1.5 (958MHz) 4-5		

These results show that the usable range falls as the frequency is raised. The range at 900MHz could be increased by raising the transmitter power, and by use of a gain antenna. A 30W, 900MHz vehicle mounted transmitter should achieve an urban range of 2-3 miles. The power output of hand-portable equipment is limited to a few watts by safety and battery size, so a range of only a few hundred yards would be achieved at 900MHz.

The results show that the range of a personal radio service at 900MHz would not prove to be equal or better than that at 27MHz. It therefore

seems unlikely that present illegal users of 27MHz would invest in equipment that would give them a performance inferior to that to which they are accustomed.

C. S. Barnes and D. W. H. Calder Philips Research Laboratories Redhill Surrey

A CONSTANT?

This letter is an open invitation to interested physicists to begin working towards an experiment that could test directly the constancy of the velocity of light and hence the validity of the theory of relativity. The experiment would endeavour to measure time intervals four orders of magnitude greater than those in the Michelson-Morley experiment and thus would be entirely free of time dilation and length contraction effects.

Two clocks will be required, able to ineasure time down to 100 picosecond and, most important, able to be *synchronised* within the same uncertainty. By "synchronised" I mean compared by some appropriate technique while *both* positioned at *one* point in space.

Now keeping one of the clocks at the point A, the other clock will be transported to the point B, a distance d in the direction of Earth's orbital velocity v. (The speed of transport can, of course, be adjusted so that time dilation imparted to the clock will be as small as we please.)

Let a ray of light depart from A at the t_A time, let it at the t_B time be reflected at B and arrive at A again at the $t_{A'}$ time. Then $t_B - t_A = d/(c - v)$ and $t_{A'} - t_B = d/(c + v)$.

Thus Δt , the time difference between the two journeys, is equal to d/(c-v) minus d/(c+v) or $2dv/(c^2-v^2)$. If we take d=3km and assuming v=30 km/s, then Δt will very nearly equal to 2 nanoseconds.

In the Michelson-Morley experiment $\Delta t = dv^2/c^3$; using the same numerical values for d and v as above, $\Delta t \approx 3 \times 10^{-13}$ second. As time dilatation and length contraction are quantities of the same order, they will have no bearing on our results.

Increasing the distance between the two clocks to 30km or 300km would result in the correspondingly greater value for Δt (20 and 200 nanoseconds, respectively), thus broadening the required time uncertainties tenfold or hundred-fold respectively.

Our reasoning has, so far, been quite consistent with the theory of relativity. The two clocks should according to the theory be declared to be out of step by that (Δt) amount of time.

Why? Because of the manner in which the theory defines synchronism. To quote Einstein ("On Electrodynamics of Moving Bodies", Dover):

(we cannot define the common time for the clocks at A and B) . . . "unless we establish by definition that the time required by light to travel from A to B equals the time it requires to travel from B to A"

that is, the two clocks are in step if $t_B - t_A = t_{A'} - t_B$ and are out of step if $t_B - t_A \neq t_{a'} - t_B$.

The fault with this definition of synchronism

is that it transposes the *a priori* and *a posteriori* modes of reasoning, thus freezing the postulate

of the velocity of light into a fait accompli law of nature.

Indeed, if we set out to throw any light on the nature of the velocity of light, then our clocks must be synchronised prior to performing any measurements. It is the clocks that will be used to decide whether the velocity of light is a constant and hence, contrary to Einstein, light cannot be used to synchronise them. (Light cannot be used to synchronise them. (Light canneteric pulse can, of course, be used as a trivial means of setting, provided that during this process both clocks are positioned very close to each other.)

Thus if it is found in our experiment that $t_B-t_A + t_{A'}-t_{B}$ we will be free to conclude that the velocity of light is not a constant; and should we find that the two time intervals were equal, well then

In either case we will need a theory to replace the one that has outlived its usefulness.

Michael M. Albahari
Whangarei, New Zealand

FLOATING BRIDGE AMPLIFIERS

I read with some interest the recent articles by R. M. Brady on the "Floating Bridge Amplifier" (September, October 1980). It is indeed a superior method of producing reliable, low-distortion, very high power amplifiers.

We have been producing such a design since 1972 in the form of the Ameron M600 (600 watts, 0-45kHz in 8Ω) and the corresponding bridge-bridge version, M2000 (2000 watts, 0-40kHz into 8Ω). They were advertised on p.6 of the September issue and p.89 of the October issue by Kirkham Electronics.

Gerald R. Stanley
Crown International
Elkhart
Indiana, USA

COMMERCIAL BROADCASTING

Lord Reith said in 1952 "Somebody introduced dog-racing into England. And somebody introduced Christianity and printing and the uses of electricity. And somebody introduced smallpox, bubonic plague and the Black Death. Somebody is minded now to introduce sponsored broadcasting into this country".

But another former BBC director-general, Sir Frederick Ogilvie wrote: "Freedom is choice. And monopoly of broadcasting is inevitably the negation of freedom, no matter how efficiently it is run, or how wise and kindly the boards or committees in charge of it. It denies freedom of choice to listeners. It denies freedom of employment to speakers, musicians, writers, actors and all who seek a chance on the air".

In 1977 Lord Annan's Committee on the Future of Broadcasting, although not without its criticisms of ITV-ILR, reported that any broadcasting service must be judged on the quality of its programmes and that it is one of the achievements of British broadcasting (in a passage clearly applying to both BBC and ITV) that "programmes are regarded as hand-made products produced by individual craftsmen and not as articles of mass production".

Clearly your editorial "Save our public service broadcasting" (December 1980) sided more with the late Lord Reith than either Sir Frederick Ogilvie or Lord Annan. But the picture it painted of commercial companies producing programmes designed to "insulate people from reality, to keep them quiet, uncritical and accepting" seems, to say the least, out of all touch with reality. What price "World in Action", "TV Eye", "The London Programme".

. . etc, etc? The Annan Report commented "There is one department in which the commercial sector has by common consent surpassed the BBC. That is in the presentation of news". Insulating its viewers from reality?

You assume, furthermore, that producers are dominated by the advertisers (do the better editors of our press take their cues from advertising managers?); it ignores the role of the IBA which "has the central resposibility for administering the ITV and ILR systems and is ultimately responsible for the content and quality of everything which is transmitted", it ignores the furious endeavours of the Corporation to hold 50 per cent of the audience rating to justify the payment of licences by all viewers, it ignores the fact that there is no clear dividing line between those who for part of their careers produce programmes for the whiter-than-white Corp or the blacker-than-black ITV. In short, sir, your editorial is written from cloud-cuckoo-land where smallpox, bubonic plague and the Black Death are the Reithian synonyms that never did and never will exist in public service broadcasting by either licence-funded or advertisement-funded British organizations.

J. Ring
Member IBA
Imperial College of Science and Technology
London, SW7

Professor Ring is the IBA member with special interest in engineering. — Ed.

Your comments in the December 1980 issue on commercial broadcasting are particularly apt, especially in view of the fact that there was no demand or great enthusiasm, at the time, for its introduction. This is just one more area where succeding Labour governments have failed to make a re-adjustment which is long overdue.

Robin H. Mann

Barnet Herts

What has Wireless World come to? First you urge us to abandon our nuclear defences, and now (December issue) you tell us that the purpose of independent broadcasting is to "insulate people from reality, to keep them quiet, uncritical and accepting. It purveys a synthetic culture . . .", which sounds like another way of saying that viewers are stupid and don't know what they want.

In case there are other people with a similar view, here is a lesson in simple economics. Advertising is an information service, nobody is forced to buy anything. Advertising can increase turnover and competition, keeping prices down in the shops. ITV-ILR is paid for by advertising revenue which comes partly from savings made through mass production, enabled by increased turnover, which in turn means showing programmes most people want to see.

Independent broadcasting is therefore independent of government and dependent on the viewers. I would suggest any lack of choice in ITV-ILR programming is the result of having only one channel.

If people want to save public service broadcasting, as you put it, they should persuade the government to introduce a fairer funding system, where viewers who watch ITV-ILR don't also have to subsidise BBC programmes, but where public broadcasting revenue is linked by some formula to the size of audience and range of programmes.

Perhaps, then, when public service broadcasting (or state broadcasting) operates under commercial pressures, rewards and competition will its programme output, technical support, and administration relate to what the viewer and listener actually want rather than what the staff think thay should want.

Ian S. Thorburn Edinburgh

While I agree with your editorial in December's issue "Save our public service broadcasting", I would like to make the following points.

Competition between the BBC and ITV-ILR which leads to one out-bidding the other is the main cause of the BBC's financial problems. Entertainers and promoters are getting richer, as are the staff working for the broadcasting authorities.

It would be interesting to know the cost to the public when the IBA costs are added to the licence fee.

Will an increase in the licence fee solve anything? I think not: we will still get the BBC trying to out-bid the commercial broadcasters. Putting up the licence too much, with the large number of people unemployed, might result in a drop in revenue. What is the solution?

J. W. Jordan
Stroud
Glos

As a long term subscriber to Wireless World I have viewed with disquiet the recent trend towards political, rather than technical, editorials. Phrases in your most recent leader on the subject of commercial broadcasting bring to mind such descriptions as 'hysterical outburst' and 'political diatribe', yet even these do scant justice to the ill thought-out collection of clichés, non-sequiturs and downright untruths which appear on page 35 of the December issue.

It must be clear even to your jaundiced eye (cf. your own leader "the growing professionalism of commercial broadcasting") that neither quality nor lowest common denominator programming is the sole prerogative of any one organisation. The interdependence of advertisers and the media on which they advertise is all pervading, as I am sure you would find were you to fail to deliver to your advertisers the readership they expect. Far from rejoicing in the financial difficulties of the BBC, most thinking commercial broadcasters accept that a strong, high quality public service broadcasting service is essential to the maintenance of standards while, equally, an enlightened public service organisation will be able to make use of the many innovations and ideas which the economic pressures of commercial broadcasting of necessity produce.

As someone who makes his living from the despised (by your leader writer) commercial broadcasting, I found the last paragraph grossly offensive. My own organisation, with a full-time staff of 30, provides 18 hours a day, 7 days a week of entertaining, informative, and popular local commercial broadcasting. Lest the old saying about 'juke box radio' come to mind I would point out that a typical day includes 8-8½ hours of music, 2-2½ hours of news, 3 hours of talks, reatures and current affairs, 2 hours of commercials, 2 hours of 'short' features (interviews, traffic, what's on, where to go, etc.) and up to 1 hour of promotional material.

It really is 'make believe' to suggest that commercial broadcasting is only designed to "insulate people from reality" to purvey a "synthetic culture" or is a "substitute for the real thing". Such biased and emotive phrases have no place in such an august and respected journal as Wireless World.
T. J. Mason
Plymouth Sound Limited

Plymouth

W. Yorkshire

Congratulations on your editorial "Save our public service broadcasting" in the December 1980 issue. I couldn't agree more!

D. A. Barlow

Bingley

FAILURE OF DISTRESS SIGNALS AT SEA

The letter from Mr Boyd (December 1980 issue) adds considerable weight to the mounting evidence on the inadequacies of some ships' aerials at 500 kHz and the consequent risks to which both ships and crews are exposed. The circumstances described by Mr Boyd almost exactly parallel those experienced by Mr Harding, from whose letter I quoted in my article in Nautical Review, September 1979. I would like to comment on two points raised by Mr Boyd:

1. Whether insulator leakage, poor siting or low aerial capacitance is the dominant cause of poor performance will depend on the particular layout, and will vary from ship to ship. It is not therefore possible to dismiss the deck insulator as a factor, nor the analysis of the effects of leakage given in the "Admiralty Handbook of Wireless Telegraphy", which is as valid today as when it was written. Mr Boyd himself obtained improved performances on washing down the insulators.

2. The emergency generator may start automatically on some ships, but on others the diesel must be started manually and if the ship is listing or on fire, that may not be easy. The B.O.T. recognised the 500kHz battery equipment as being the ultimate means of salvation, and indeed required that an instruction card be displayed to enable any ship's officer to use it in an emergency.

an emergency.

It would not be necessary for Mr Boyd's marine superintendent to lay out \$10,000 for a mast aerial. Observation in many ports shows that the Continental powers (France, Belgium, USSR, Poland) are using multi-wire cage aerials to obtain maximum capacitance in the minimum space, with minimum number of supporting insulators. My article in Safety at Sea, May 1978, touches on that point.

My thanks to Mr Sawyer (December letters) for his comments.

John Wiseman London E3

MICROCHIPS AND MEGADEATHS

I was somewhat surprised by the nature of your leading article "Microchips and megadeaths" in the November 1980 issue. The world has always existed of course with a "balance of power" in one form or another and I feel that I must put the following points to you.

- 1. You reprint an account of the Hiroshima atomic bomb but do not balance it with an account of the horrors suffered in Japanese prisoner-of-war camps by British and American soldiers. Why?
- 2. Can you ever see engineers in the communist countries being asked to voice their views on how their government should use their expertise? I think the answer is an emphatic "No."

3. Can you see the communist countries giving up their arms? I cannot.

4. If we gave up our weapons can you see the communist countries leaving us in peace or for that matter our own internal fifth column? I think not.

So it seems to me we keep our weapons or opt for world wide communism complete with its psychiatric hospitals for dissidents — I know what I would prefer.

L. G. Martin Abbots Leigh Bristol

We, the Central London Medical Branch of the Association of Scientific, Technical and Managerial Staffs, wholeheartedly support the leading article "Microchips and megadeaths" published in the November 1980 issue. We hope that this article is part of a more general policy of yours covering all articles, exhibition reports and advertisements. Scientists and engineers seem to have a tradition of being non-political, especially at rank and file level. Your article correctly points out that this must stop. Technically trained people must start to consider the results of their work in terms of morality rather than in the immediate attainment of purely technical achievement.

Many people interested in electronics, young and old, professional and amateur, read and respect Wireless World, considering it to be one of the more sophisticated in the field. From this position Wireless World has a positive contribution to make in the Campaign for Nuclear Disarmament. We wish that other electronics magazines would follow this lead so that future engineers and scientists can devote more of their time and the dwindling world resources to the pursuit of aims beneficial to the whole human race.

E. Cady (Branch Secretary)
ASTMS (Central London Medical)
London WC1

"ANATOMICAL" LOUDSPEAKER

I fully agree with Mr R.I. Harcourt ("An acoustically small loudspeaker" October 1980) who draws attention to the inadequacies of the cuboid loudspeaker for the reproduction of certain sounds. It has, in fact, been my opinion for some years that to reproduce a given sound perfectly the loudspeaker should have the same size and 'anatomy' as the thing which emitted the original sound. If this is a correct view we can fairly easily design a speaker by giving a unit a housing which is near enough the same as that of the original source. But, obviously, one cannot take this principle very far. It would be impossible, for instance, to reproduce the sound from a whole orchestra by assembling an equivalent number of speakers all designed to reproduce perfectly the individual instruments, and to accommodate these in the living room. But we can go some way towards this. I am thinking of the human voice, the sound which is most important of all and to which we are specially attuned. For myself I cannot say that I have ever heard speech satisfactorily reproduced on any cuboid speaker: people just do not speak with boxes round their heads.

I did something about this a few years ago: I made it the theme of an 'entertainment' lecture to our students. My argument went as follows: the sound of a voice comes primarily from the larynx and from there, through a lined bony tube, makes an exit via the mouth cavity. And of course, some important sounds emanate from the chest as well. I first produced a Wellington

boot and filled it with rags; this was the chest and lungs. On the top of the boot I placed a little loudspeaker on a board; this was the larynx. I then produced a skull (loaned by a kindly Anatomy Department), cupped it in a shallow foam polystyrene plinth with a hole in it, and sat this on the speaker board. The jaw was propped open with a match-stick and the brain cavity filled with cotton wool. I then reproduced the recorded voices of lecturers with whom the students were familiar. The effect was remarkably good, the clarity was especially impressive and there was none of the booming which makes listening to speech reproduced on a box speaker so tiring. A student later admitted to having quailed on hearing the craggy accents of his class head.

I took the theme one step further. Prior to the lecture I had recorded a soulful Scottish tune played by a musician friend on a violin. During the lecture I replayed this using as a loudspeaker the same violin with a small unit strapped underneath, there being contact made between the unit and the underside of the violin by means of a cork. The reproduction could hardly be distinguished from the original and I demonstrated



Lena the loud-talker

this by inviting my friend out of the audience, whereupon he played the secondo of a duet on the same violin while it was reproducing his original recording. The effect was stunning. I have never seen an audience so affected by a demonstration. Strong men wept, almost.

Recently I returned to the problem of my skull and wellie boot loud-talker — how to 'normalise' it. The skull is, of course the main difficulty — they are not easily procured, even in this Burke and Hare country. The result of my labour is Lena (named after the lady who provided the mop head). But Lena is not as good — let me say at this point — as my original S and WB loud-talker. She is, however, obviously on the right lines.

Firstly, it will be noticed that she has no chest. Actually she has, it is in her cranium. The whole thing is inverted and the chest, in fact, consists of a partly cut-away p.v.c. football stuffed with rags. At the base of the chest, behind the nose, is the larynx, and under that is the throat, leading down to the mouth. The other embellishments are added for aesthetic reasons.

It occurs to me that it would be pleasing to fashion the instrument in the likeness of one's nearest and dearest — what a fine tribute, or memorial, it might make.

John T. Lloyd

Department of Natural Philosophy
University of Glasgow.

ELECTRONIC ORGAN TONE FILTERS

Many thanks to your magazine and to Dr Pykett for a much-needed basic guide to tone filters suitable for the average home-built organ. I would certainly agree with Dr Pykett's reply to Mr Robins of Rugby, and add that the art of a classical organist (electronic or pipe) is to breathe life into a mechanical system and add interest to the music using the means he has available. By this I do not mean gimmicks but phrasing judiciously and accenting notes, making them sound louder by giving a slightly longer pause before the note is played. The cinema organist, of course, keeps one foot glued to the swell pedal to add interest. The more discriminating classical organist can use it to add a swell box full of strings to the great flues at the appropriate time with good effect. However, having heard Bach's Passacaglia performed more convincingly on a tiny one-manual pipe organ than on a four-manual monster, I am convinced that, as with a Stradivarius, it is the performer and not the instrument which produces a good or a bad performance.

Bernard Jones says that pipe organs can only get more expensive. I prefer to say that their value can only appreciate whereas electronic organs depreciate, especially at such a time of rapid development as the industry is going through now. However, ranks of "free-phase" oscillators will always sound superior — like valve amplifiers.

May I suggest one oscillator per note, each driving its own amplifier and speaker mounted in a wooden rectangular cabinet tuned to the length of the standing wave for that note?

M. R. Berzins Hanwell Middlesex

WW's FIELD OF INTEREST

I have been following with interest the recent deviations from topics of a strictly technological nature in W.W. from questioning the grounds of relativity theory to commenting on the role of the electronics and telecoms industry in providing the means of implementation for certain political philosophies.

It is only to be expected that some readers will be disturbed by suggestions that their leaders may be mistaken in various matters; the shock may be greater if they have previously concentrated their attention on books and journals limited by their particular interests in technology. May I refer briefly to a few of the correspondents in December's issue:

Desmond Thackery finds controversies in basic physics to be above his head, but nevertheless entertaining.

Reg Williamson is not amused by cranky views and wants to confine W.W. to good (clean?) engineering.

Peter C. Gregory is a technical person and knows a few highly skilled persons, and can thus state that suggestions of gaps in their knowledge are rubbish.

M. G. Scroggie, whilst conceding that it is difficult to know what to do, declares W.W's comments on nuclear strategy to be insulting and indeed, treasonable!

The editor has much to answer for, and there is yet more — "Worried" thinks there are too many advertisements!

Perhaps some of us are worried, even deeply concerned, at the present state of the world and the frame of mind of some of the scientists, technologists and engineers who occupy them-

selves with the techniques of communication and control.

What proportion of the W.W. readership, one wonders, wants only information on bare technicalities, well-remunerated jobs that are open, and perhaps a few words on how wonderful everything is going everywhere?

Yes, we pay 60p a month to be informed, to relate ourselves to the activities of our fellows, and to have our view of life broadened; at least that's what I would have thought. If fair comment is to be stifled, free enquiry suppressed, what may we have to pay one day to obtain information we desperately desire but which is withheld in the interests of state security?

I, for one, welcome the broadening of W.W's field of interest, even if I may sometimes be unamused or confused, or find it weighty with "commercials" - after all, I don't have to read every word if I don't want to; I can even manage without an "off" switch.

C. R. V. Francksen Farnborough

THE DEATH OF **ELECTRIC CURRENT**

I refer to the interesting article by Mr Ivor Catt in your December 1980 issue. It is indeed refreshing to find Mr Catt having a sideways look at the apparently trivial matter of electric cur-

If one rewrites the Maxwell equations using tensor notation in a four dimensional Riemannian Space, the effects predicted by Mr Catt become more obvious. E and H cease to have separate meanings, removing that most embarrassing of dualisms and the electromagnetic field (complicated in three dimensions) becomes a simple tensor field in four dimensions.

Telecommunications Accessories Ltd Thame

The author replies:

It's a pity that the obfuscation has to continue like this. I did not realize that my December 1980 article predicted any effects. What were Ivor Catt

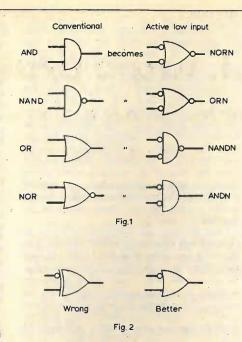
LOGIC DIAGRAMS

While I applaud the aims of Tony Cassera's article "Intentional logic diagrams" in the November issue, I disagree with his use of a suffix L as the mnemonic for the 'active low' signal in place of the bar over its name.

In microprocessor, and I presume mainframe computer, jargon and even in 'ordinary' logic the prefix N is used to indicate an 'active low' signal (e.g. the N in NAND which is used to show that the output is 'active low'). The origin of this is I suppose the term Negative Logic used to describe circuitry where the more negative voltage is regarded as the true, i.e. logic 1, state.

So I suggest the use of N rather than L as either prefix or suffix to indicate the 'active low'

We could even coin some new names to go with Mr Cassera's modified symbols as shown here in Fig. 1. Incidentally the EXOR symbol for the 'active low' input version as shown in the article is inconsistent - the symbol does not need the extra bar at the input but should be as in Fig. 2. In fact this really should be the



symbol in conventional logic as well as it is the one type of gate (along with EXNOR) whose function is the same for both normal and 'active

Rex I. G. Palmer Ascot Rorks

The term NAND is generally understood to be a contraction of NOT AND, where the NOT corresponds to the denial 'not' used in formal logic. - Ed.

TV SETS FOR THE HARD OF HEARING

I was interested in the plight of your correspondent Mr Holloway (October letters), who had a problem finding a television set with a headphone facility. Mr Holloway was not specific as to whether

he was looking for a monochrome or colour receiver but, in any case, many sets make use of power supplies which connect the chassis either directly, or via a diode bridge, to the mains. Obviously direct connection of the chassis to a headphone socket would be a hazard to a customer and some form of isolation is necessary. Since little power is involved a small transformer would be suitable but this must have adequate isolation to safeguard the customer. BS 415: 1979 requires this isolation to be able to withstand over 2kV.

Such a transformer could prove to be a comparatively expensive component and a set designer must consider whether the extra cost on the receiver would still be acceptable to potential customers.

The above line of reasoning partly led to our decision to use a switch mode power supply to fully isolate most of the chassis on our current range of receivers (see part 4 of my recent series of articles on these chassis). This enabled us to provide a headphone socket as standard throughout the range; however, I do not think we are the only UK or European manufacturer to provide this facility.

It seems rather a sad reflection on the dealers in Mr Holloway's area that they showed little or no interest in promoting British made sets with these features.

Ray Wilkinson Decca Radio & Television Ltd Bradford W. Yorkshire

LEVY ON BLANK TAPES

As one of the relatively few holders of the Amateur Recording licence, I found myself totally unable to support the proposed levy on blank tapes and those who have studied the case for a levy will indeed be amazed. So much money is alleged to be at stake that a levy of several pounds per cassette would be called for.

As technically informed people we should readily see that if it were imposed there would be a great sale for a new generation of tape recorders running at 17/sin/s or even 15/16in/s speeds and even with four mono tracks. The fact is that most "pop" music, in which the money lies, is listened to on cheap transistor radios or record players and hi-fi is unwanted. Obviously, for this and many more reasons, a levy on tape is doomed to failure.

But is your correspondent Mr Simmons (December letters) not a little naive in accepting without qualification the proposition that musicians and their agents are entitled to a just reward for their labours? The money which is alleged to be lost by the use of tape recorders is that which once had to be spent if one received a permanent record of a performance. Is it necessarily just that any price could be placed upon the permanent record whether it was a gramophone record or tape? The very existence of the Monopolies Commission indicates that the answer must be no. Therefore one needs to examine a little more carefully the matter of copyright, because that is the mechanism used for keeping the prices of records and prerecorded tapes at a level far higher than the costs, royalties apart, justify.

In simple terms the musical world divides into classical, where the composers are dead and their works are out of copyright, and the world of "pop" where composers now aim for the "jackpot." The performers of both ought in theory to be content with a flat rate fee for their performances on the basis that it is just a job of work, but if that notion suits classical musicians it manifestly does not suit "pop" musicians who are going for the "jackpot" as well. In practice of course it may be difficult to distinguish between performers and composers in the "pop" field but even so it strikes me that the proposed levy is a Luddite-type action.

Two media, namely radio and records, were exploited vigorously and with the objective of making money. Radio, whatever the BBC may say, was the advertising medium and the objective was to make the money. Tape has now come and it is easy to record from radio, with the obvious result. Perhaps we should reflect that had the BBC not allowed itself to become the tool of the record producers we would never have been exploited as the source of vast sums of money which went to the record producers. Now we have the means of not being exploited by using a tape recorder, it is that freedom which is being attacked.

Looking back to the old days, e.g. those of the 78 r.p.m. record, it is noteworthy that we paid a modest fee to the BBC which provided music on a considerable scale almost entirely by employing musicians and paying royalties to the composers. What went wrong? It seems to me that by hook or by crook a lot of people in the "pop" world are determined to get far more out of us than the BBC ever did.

It will fail if for no other reason than that "pop" music is ephemeral and the same tape will be used ad nauseam and the new generation of good tapes will be those with literally infinite

L. Streatfield Poole

T.t.l. logic probe

Performs static and dynamic tests on logic circuits, including 'glitch' detection

by A. J. Jameson, B.Sc.

The probe described is unusual in that it will detect and indicate the presence of 'glitches', the transients caused by propagation delays in logic circuits. In addition to the usual static testing, it also shows positive or negative coincidence in two pulse trains of different frequencies.

WIRELESS WORLD FEBRUARY 1981

'A logic probe is a useful aid to testing and fault-finding digital systems. The many commercial and amateur designs currently, available provide information about the static and dynamic behaviour of circuits, but have the limitations of not providing 'coincidence-detection' and cannot indicate the presence of 'glitches' in the waveform under investigation.

For example, in the simple case of Fig. 1, a 'standard' probe would indicate pulses at A and B, but the output C would remain high, leading to the conclusion that either the gate is faulty or the pulses are not coincident. The next step in the exercise would probably require the use of a dualbeam oscilloscope to prove whether or not A and B are coincident. Even so, if the pulses are of different frequencies, the task of 'coincidence proving' may be impossible using an oscilloscope. In addition, the use of an oscilloscope has made the purpose of the highly portable, pocket-sized logic probe somewhat futile.

Another example encountered all too often, despite careful design, is that of 'glitches' produced by static and dynamic race-hazards. In the example of Fig. 2, a negative-going 'glitch' is produced due to the propagation delay (t_d through the JK flip-flop. This example is also shown in Fig. 3, where a 20ns pulse has been produced using the circuit above.

The use of a logic probe on such a circuit would reveal no faults whatsoever. Evenan oscilloscope with delayed-sweep facilities would probably show nothing unless the frequency of A was greater than 1MHz. However, the presence of such a circuit within a system, gives rise to erratic operation and is quite often diagnosed as an 'elusive dry-joint'.

The logic analyser probe now described, solves these problems whilst still providing the features of the standard probe. It should be mentioned that the t.t.l. i.cs used in the probe are operating with pulse durations shorter than is recommended by manufacturers. Although two probes have been made without trouble in this respect, it may be necessary to experiment with several i.cs. The total cost of the unit is about £10.

Circuit operation

Protection circuitry. The protection circuitry shown in Fig. 4 has been incorporated to prevent damage to the probe due to incorrect supply voltages. In addition, D₅ is illuminated when the supply voltage is correct, i.e., when the applied voltage is 4.5-5.8V. This feature is very useful, as all too often the most obvious fault of incorrect supply voltage is overlooked and much time can be wasted investigating 'suspect' digital circuitry.

Under normal operation, T_{r1} is off, T_{r2} is on and hence 5V is applied to the probe D₂ conducts and T_{r1} is biased on. This switches Tro off and opens RLA, thus isolating the logic probe circuitry. Also, voltages above 4.5V cause D₄ to

circuitry via RLA. However, above 5.8V,

conduct, switching Tr3 and Tr4 on and

Probe circuit. IC1 and IC2 in Fig. 5 form 'window discriminators' with threshold voltages of 2V and 0.8V. These i.cs are 9637 dual differential line receivers and, because of the input characteristics of the device, R₁₀ and R₁₂ are needed to 'pulldown' the input to 1.5V when the probe is floating.

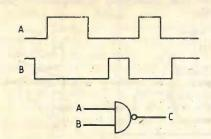


Fig. 1. An ordinary probe would not show whether a lack of output from the gate was due to the pulse trains not being in coincidence, or the gate being faulty.




Fig. 3. Evidence of the glitch in Fig. 2, based on a screen photograph.

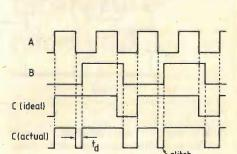
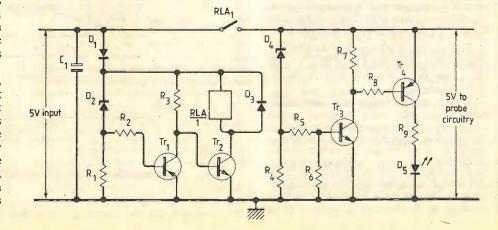
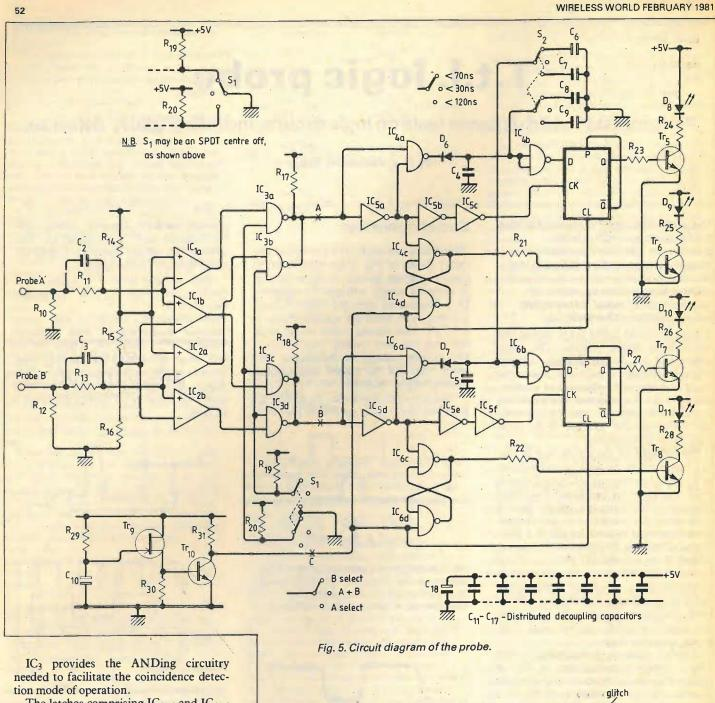


Fig. 2. Propagation delay between the input and output of the flip-flop produces a narrow pulse or glitch at C.

Fig. 4. Protection circuit avoids damage to the probe in the presence of incorrect supplies, and shows that the supply voltage is in the usable range.





The latches comprising IC_{4c,d} and IC_{6c,d} indicate the logic level at the probe. If a l is present at the input to IC1, point A will also be high. This in turn is inverted by IC5a and a low is therefore present on IC4c. Thus T_{r6} is conducting and the red l.e.d. Do is lit. These latches are reset by narrow pulses produced by the unijunction oscillator T_{r9}.

If a permanent 1 or 0 is present at the probe, it overrides this reset pulses and therefore either D₉ or D₁₁ remain lit.

Positive going glitches are detected by the circuit comprising IC4a,b, IC 5a, b, c and IC7a, and negative-going ones by IC6a,b, IC5d,e,f, and IC7b.

These circuits consist of a monostable, with switchable pulse duration, and a latch. By considering the positive glitch detector, the operation of the circuit is as follows.

IC4a, D6, C4 and IC4b form the monostable and IC5a,b,c equalize the propagation delays. The leading edge of the waveform present at A produces a negative-going

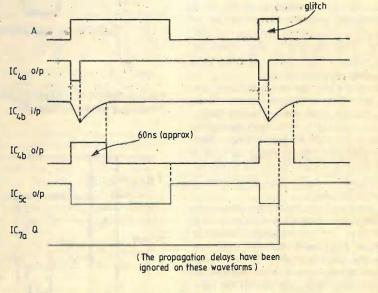


Fig. 6. Waveforms show glitch detection.

Components

Resistors (1/8W) 1, 3, 4 10k0 2, 7, 10, 12 21, 22, 23, 27 4k7 22k0 2k7 100R 560R 11, 13 910R 15, 16 270R 2k2 17, 18, 19, 20 220R 24.25 120R 26, 28, 30 33k0 1k5

Canacitor

-apacitors	
1	100μF 10V tantalum
2,3	22pF mica
4, 5	strays
6,8	3.3pF mica
7,9	10pF mica
10	2.2µF 35V tantalum
11, 12, 13, 14	
15, 16, 17	10nF ceramic
18	10μF 35V tantalum
	,

Semiconductors							
D ₁	1N4002						
D ₂	BZY88 4V7						
D ₃	contained in relay						
.D ₄	BZY88 4V3						
D ₅	TIL212 (yellow)						
D _{6,7}	OA47						
D _{8, 9}	TIL209 (red)						
D _{10, 11}	TIL211 (green)						
T _{1, 2, 3, 6}	2N3704						
T _{7, 8, 10}							
T ₉	TIS43						
T ₄	2N3702						
7							

Integrated circuits

1, 2	9637 (Fairchile
3	SN74LS03
4.6	SN74LS132
5	SN74LS14
7	SN74LS74
/	0111

Miscellaneous	
RLA	d.i.l. relay s.p.s.t.
*	(N/O)
S ₁	d.p.d.t. or s.p.d.
	centre-off
S ₂	d.p.d.t. centre off
1mm sockets 3	red; 2 black
Case to suit (10	0 x 50 x 25mm)

Printed circuit boards

A set of 2 double-sided p.c.bs for the logic probe will be available for £6.00 inclusive of v.a.t. and UK postage from M. R. Sagin, 23 Keyes Road, London N.W.2. Alternatively, copies of the author's suggested layout can be supplied from this office on receipt of a stamped, addressed envelope. Please mark your envelope 'Logic'.

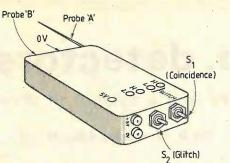


Fig 7. Suggested form of case.

pulse at the output of IC4a, whose duration is equal to the propagation delay through IC_{5a} (approximately 15ns). This pulse duration is extended by D₆, C₄, and IC_{4b}: C₄ is discharged rapidly via D₆ and the output of IC4b becomes high. D6 is now reverse biased and C4 is charged by the input circuitry of IC4b, until the high input-threshold level of IC4b is reached, when the output of IC4b returns to a low.

The duration of the monostable period has two additional lengths, determined by C₆ and C₈, which enable the glitch period to be determined approximately.

The propagation delay of IC4a,b is compensated by a similar delay through IC_{5a,b,c}. Thus, the trailing edge of the pulse at the CK input to IC7a is time coincident with the positive edge of the pulse at the D input. These pulses are illustrated in Fig. 6, which shows that if the pulse produced by the monostable (IC_{4b} output) is of shorter duration than the input pulse at A, then the Q output of IC_{7a} remains unchanged and therefore is not detected as a glitch. However, if the pulse from IC_{4b} is longer than that at A, then the D-type flip-flop (IC7) toggles and the Q output goes high, registering a glitch. This latch is periodically reset by the unijunction oscillator.

Construction

As will be appreciated, pulses of less than 100ns duration are easily attenuated by stray capacitance and inductance. Therefore, all leads must be as short as possible.

By careful choice of components, it will be found that the two boards may be 'sandwiched' with component sides together and therefore can be fitted into a case of 100×50×25mm, as illustrated in Fig. 7.

Testing

If a high-frequency oscilloscope (of around 50MHz bandwidth) is available, the test circuit consists of a simple oscillator running at about 1MHz, driving a 74121 monostable with a variable pulse duration from 20-200ns. Using such an arrangement, it is a comparatively simple matter of checking the pulse lengths at which the glitch circuitry operates.

However, without a suitable oscilloscope, the only way of checking the mo-

Specification Power con-100mA (I.e.ds off) sumption 180mA (all l.e.ds on) P.s.u. indication $4.5V-5.8V \pm 0.2V$ Input impedance 'Low' threshold 0.8V ± 0.1V 'High' threshold2.0V ± 0.1V Max, input freq. 25MHz Min. det. glitch 15ns Glitch det. (1) 30ns ranges (2) 70ns approx. (3) 120ns

nostable periods is to generate glitches of approximately known length, relying on the propagation delays of cascaded gates. It should be stressed that the timing periods need only be approximate and consequently, no great difficulty will be encountered.

The probes consist of a 1mm plug with a sewing needle soldered in place and also another needle, soldered to a short length of wire. The earth point should be connected by a short lead to the area under investigation to minimize pulse attenuation.

Literature received

Celestion have sent us a leaflet on the interferometric testing of loudspeaker cones, using the Doppler effect in a laser system. The leaflet also provides a complete history. It was accompanied by a spectacularly illustrated brochure and an incomprehensible poster.

Greenweld's catalogue of electronic components, hardware, tools, etc, complete with prices, is now available from Greenweld Electronics Ltd, 443 Millbrook Road, Southampton SOI 0HX, price 50p.

A series of leaflets from Ferranti describe the F100-L, which is said to be the only 16 bit microprocessor to be designed, developed and made in Europe for commercial and military applications. The leaflets can be obtained from Ferranti Computer Systems Ltd, Computer Sales Dept., The Courtyard, 20 Denmark St., Wokingham, Berks. RG11 2BB.

A full catalogue of the enormous range of TAB books, which includes publications on radio, antiques, aviation, d.i.y., car mechanics and many more subjects, is available from TAB Books, Inc., Blue Ridge Summit, PA 17214, U.S.A.

Babani's range of low-cost publications on radio and electronic topics are described in their new catalogue, which can be had from Bernard Babani (Publishing) Ltd, The Grampians, Shepherds Bush Road, London W6 7NF.

F.m. detectors - 2

A survey and a system of classification

by S. W. Amos, B.Sc. M.I.E.E.

Phase-comparator detectors This type of detector also makes use of the varying phase relationship between two input signals, nominally in quadrature, such as the voltages across the primary and tuned secondary windings of a transformer

but it does so in a manner quite different from that of the detectors described earlier. In Seeley-Foster and ratio detectors the two input signals are added to produce resultant voltages (the amplitude of which varies with the phase difference) which are applied to amplitude detectors, the combined output giving the required modula-

tion-frequency signal.

In phase-comparator detectors the two input signals are limited so as to form rectangular pulses. Limiting may be carried out in separate stages preceding the phase comparator or in the phase comparator itself. The degree of overlap of these pulses varies with the phase difference between the two inputs and determines the output current of the comparator which is therefore a copy of the modulation waveform. The output of the comparator thus depends on the relative timing of the two sets of pulses and is independent of the amplitude of the input signals provided this is sufficient to give satisfactory limiting. To summarise: in the detectors described in the first article the amplitude of the primary and secondary voltages is the significant quantity whereas in the phase comparator it is the timing of these voltages which matters.

The general form of a phase-comparator detector is illustrated in the block diagram of Fig. 13(a).

Self-limiting phase-comparator detectors. In an early form of phase-comparator detector the two input signals are applied to the two input grids of a special valve. The grids are required to give limiting action: in other words positive-going signals are required to increase anode current up to a particular value after which further positive excursions should produce no change in anode current. This is the type of control achieved by the suppressor grid of a pentode. Signals applied to such a grid deflect cathode current from anode to screen grid or vice versa but cannot increase or decrease cathode current which is determined by the screen-grid and controlgrid potentials. Thus the ideal valve for this particular application is one with two suppressor grids.

In addition it is important to minimise

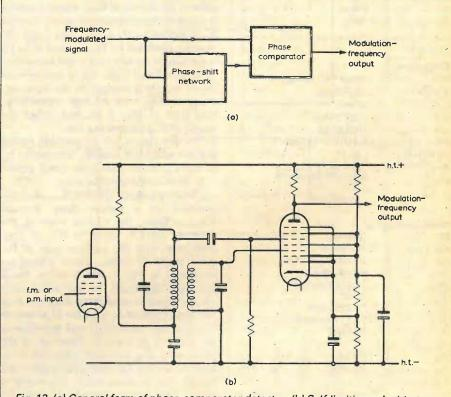


Fig. 13. (a) General form of phase-comparator detector. (b) Self-limiting coincidence detector using a nonode valve.

damping of the input-signal source (normally the primary and tuned secondary windings of a transformer) by the input grids when they are driven positive with respect to cathode and, to this end, inputgrid current must be kept to a low value. This is achieved by so constructing the valve that each input grid is situated between two positively-charged screen grids where there is no space charge to support grid current. Finally therefore the valve required consists of three screen grids, two input grids, a control grid and a suppressor grid next to the anode to suppress tetrode kink.

Thus was the nonode derived and Fig. 13(b) shows the circuit diagram of an f.m. detector using a nonode. Its operation is illustrated in the waveform diagrams of Fig. 14 which show that anode current can flow only when g₃ and g₅ are both positive i.e. when the pulses derived from primary and tuned secondary windings overlap. As the degree of overlap varies with frequency modulation the anode current varies

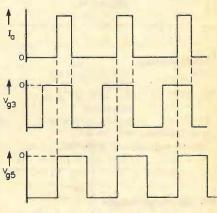


Fig. 14. Action of the nonode valve. Diagram shows V_{g3} and V_{g5} in quadrature, the conditions when the input signal is at the centre frequency. Anode current can flow only when Va3 and V_{a5} are simultaneously at zero.

WIRELESS WORLD FEBRUARY 1981

accordingly and so contains a strong modulation-frequency component.

There was a simpler valve which was used in a similar way to the nonode. It was a pentode in which the two input signals were applied to the control grid and the suppressor grid but the geometry of the electrode structure was quite different from that of a conventional pentode in order to achieve the type of limiting action required at the two grids. It was known as a gated-beam valve.

Transistor phase-comparator detectors. In its simplest form a transistor equivalent of the nonode or gated-beam tube could take the form shown in Fig. 15. One of the disadvantages of such a simple circuit is that the output would contain a large component at the input frequency in addition to the wanted modulation-frequency component and in practical forms of phasecomparator detector precautions are taken to minimise this unwanted component.

In integrated circuits, for example, extensive use is made of the push-pull principle and a simplified version of a typical circuit is given in Fig 16. The output of the i.f. amplifier (also included in the i.c.) is applied in the form of push-pull pulses to the bases of Tr₅ and Tr₆ so that when one of these transistors is driven into conduction the other is cut off. The quadrature signal is derived from the i.f. output by use of an external LC circuit and associated reactance (one possible arrangement is shown in dashed lines) and is applied also in pulse form to two push-pull pairs Tr₁Tr₂ and Tr₃Tr₄ in a balanced circuit which ensures that none of the quadrature component appears between the output terminals. Suppose Tr₁ base is driven positive by the quadrature signal at an instant when Tr₅ is conductive. The effect is to promote conduction in Tr₁ and thus to cut Tr₂ off, producing a net output between the output terminals. Half a cycle later, when Tr₆ is conductive, Tr₃ and Tr₄ behave similarly and again there is a net output. The duration of these outputs depends, of course, on the extent of the overlap between the i.f. and quadrature inputs and varies with the phase difference between the two inputs. The output can be used as a.f. in f.m. receiver or for a.f.c. purposes.

Tr₇ is included to stabilise the mean current through the detector and is one of the many auxiliary components included in i.cs to ensure that the performance is substantially unaffected by variations in ambient temperature or in supply voltage.

A number of i.cs designed for use in f.m. receivers incorporate detectors with a circuit similar to that of Fig. 16 and they are often described as balanced, symmetrical, quadrature or product detectors.

Counter discriminator

This uses a principle quite different from those employed in the detectors so far described. If an f.m. signal is rectified the result is a succession of half-sinewave pulses the frequency of which varies according to the modulation. At periods where the pulses are crowded the mean

Fig. 15. Basic form of transistor coincidence detector.

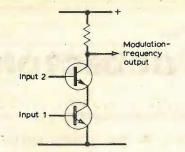
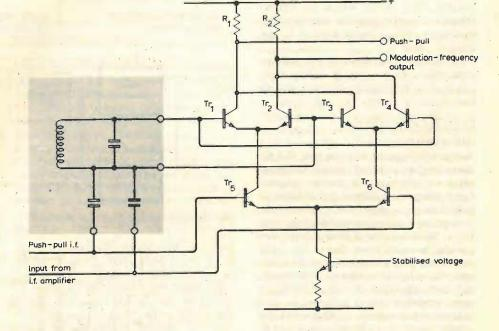


Fig. 16. Simplified version of coincidence detector used in i.cs.



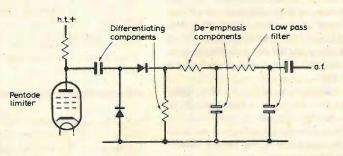


Fig. 17. Early form of pulse-counter discriminator.

value per unit time is greater than at instants when they are less crowded. This variation in mean value represents the modulation waveform and if the rectified signal is passed through a low-pass filter to suppress all but a.f. the output consists of the wanted modulation-frequency component superposed on a direct component. The change in frequency in the signal radiated from an f.m. broadcast transmitter is, however, very small compared with the centre frequency, typically ±75kHz maximum at a carrier frequency of, say, 90MHz - a variation of less than ±0.1% representing a very small change in mean value of the rectified signal and thus a very small a.f. output from the low-pass filter. The relative change in frequency is greater in the i.f. circuits, ±75kHz in 10.7MHz being approximately $\pm 0.7\%$. It is usual, however, in receivers using pulsecounter discriminators to employ an i.f. of 455kHz or even lower. At 455kHz the maximum change in frequency is nearly ±17% which gives a worthwhile modulation-frequency component in the rectified

The signal presented to the low-pass filter must be free of amplitude variations because these would give a spurious output. Moreover all the input pulses must be of identical shape because variations in shape could also give unwanted components in the output. The problem is, therefore, to generate from the i.f. signal a series of pulses all of identical form and amplitude, the number per unit time varying according to the modulation.

Early pulse-counter discriminators were fed with square waves from the final limiting stage in the i.f. amplifier. The square wave was differentiated in an RC circuit which, as shown in Fig. 17, incorporated diodes to eliminate negative-going blips. The resulting train of positive-going blips was passed through a low-pass filter with a cut-off frequency of, say 30kHz. A simple RC filter is shown in Fig. 17 which is taken from an article published by M.G. Scrggie in 1956.*

In more recent pulse-counter discriminators the positive-going blips are used to trigger a multivibrator giving, for example, 1-us pulses which are passed through a squarer stage (to eliminate any overshoots) before being applied to the low-pass filter.

Pulse-counter discriminators are used in applications where linearity is important e.g. in f.m. rebroadcast receivers and in f.m. deviation meters.

Locked-oscillator discriminators

As the title suggests this last type of f.m. discriminator is based on an oscillator which is synchronised by the f.m. signal so that its frequency follows any changes in that of the input signal. Such a system can be expected to have two useful properties. Firstly the amplitude of the oscillator output can be many times that of the input signal, implying a useful degree of voltage gain. Secondly the oscillator output amplitude is independent of that of the input signal provided this is sufficient to give effective synchronising: in other words the system should give effective amplitude limiting. Thus the oscillator can be used as a source of amplified and amplitude-limited f.m. signals which can be followed by any of the types of discriminator described above. Used in this way, of course, the oscillator is not itself a discriminator but a source of input signal for a discriminator. Circuits of this type were described as early as 1944.

The synchronised oscillator can, however, act as a discriminator. If it operates in class C, taking one burst of current from the supply per cycle of oscillation, the frequency of the bursts follows that of the input signal and so contains a modulation-frequency component which can be used as detector output. For the reasons given under the previous section, however, a low value of intermediate frequency (and hence oscillator frequency) is necessary to give a worthwhile performance from such a circuit.

Phase-locked-loop circuits. In this more recent application of the principle the frequency of the oscillator is controlled not by direct application of the f.m. signal but by a control voltage dependent on the difference between the phase of the oscillator and that of the f.m. signal. The circuit, illustrated in principle in Fig. 18, is so designed that the effect of the oscillator control voltage is to minimise the phase

Classification of f.m. detectors

Туре	Example	Self-limiting?
(a) f.mto-a.m. converter plus a.m. detector	slope detector Round-Travis detector Seeley-Foster discriminator ratio detector	no yes
(b) phase-comparator	nonode gated-beam tube balanced detector	yes
W	symmetrical detector quadrature detector product detector	, no
(c) counter discriminator		no
(d) locked-oscillator discriminator	early types phase-locked-loop	yes no

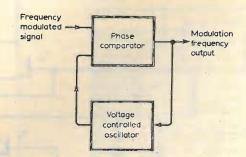


Fig. 18. Phase-locked-loop f.m. detector.

difference between the two signals applied to the phase comparator. Thus the phase of the oscillator is locked to that of the input signal and follows any variations in it. As in the circuits described earlier the output of the phase comparator contains the required modulation-frequency component but the output is usually passed through a low-pass filter to suppress any radio-frequency components.

This type of detector has something in common with those described under "phase comparator detectors". Compari-

son of Fig. 13(a) and 18 shows that in phase-comparator circuits the quadrature input is derived from the other input by use of a phase-shifting network whereas in the phase-locked-loop the second input is derived from the output of the comparator so introducing negative feedback.

WIRELESS WORLD FEBRUARY 1981

The oscillator must be such that its frequency can be readily controlled by a voltage applied to it. It can be a Hartley or Colpitts type in which part of the capacitance of the frequency-determining network is provided by a varactor, the d.c. input to which therefore controls the operating frequency. Alternatively, and this arrangement avoids any need for an LC circuit, the oscillator can be an astable multivibrator, the control voltage being applied to the resistors of the RC circuits which determine the free-running frequency of the oscillator. The phase comparator may have a circuit similar to that shown in Fig. 16.

To conclude this article the classification of f.m. detectors surveyed is summarised in the table above.

Proceedings have been published in book form of the European Hybrid Microelectronics Conference of 1979, which was held at Ghent in Belgium, to discuss various topical aspects concerning applications and manufacturing techniques. Each of the papers is categorized and slotted into one of eleven sections, the last ten of which are devoted to technical matters related to the production and uses of thin and thick-film components and hybrid circuits.

As one of the intentions of the papers is to advance hybrid microelectronic technology already in existence, the level of background knowledge required to enable full comprehension of the subjects is, of course, high. Illustrations and an occasional photograph supplement the written matter, which seems to consist of direct copies of originals as the type face varies from one paper to another. The print is, however, in all cases clear, the quality of paper used is quite high and random samples indicate that those works written by authors whose native language was not English were not prone to the gross syntax errors which often make works of a scientific or highly technological nature even more difficult to understand.

Not yet mentioned is the first section of the book which is entitled Opening Session and consists of a paper called Economics and Market by E. Effenburger. Included in this paper is an attempt to evaluate the world market for hybrids and resistor networks which, although it constitutes only seven pages of a book of around 560 pages in total, is a rather good assesment of trends in this field. Mr Effenburger concludes his paper by stating "In our opinion the time for film technics is now favourable and the significant growth is yet to come".

With a full title of Proceedings - European Hybrid Microelectronics Conference 1979, this book is denominated ISBN 90 6231 068 0 and published in paperback form by the Dutch Efficiency Bureau, P.O. Box 90, Pijnacker, The

Battery-powered instruments

Choosing and using dry batteries, with some suggestions for improving service life

by lan Hickman

The use of batteries as the power source for small electronic instruments and equipment is often convenient and sometimes essential. The absence of a trailing mains lead (especially when there is no convenient socket into which to plug it) and the freedom from earth loops and other hum problems offset various obvious disadvantages of battery power. When these and other considerations indicate batteries as the appropriate choice, the next choice to be made is between primary and secondary batteries, i.e., between throw-away and rechargeable types.

Rechargeable versus primary batteries

Rechargeable batteries offer considerable economies in running costs, though the initial cost is high. For example, direct comparisons can be made between certain layer-type batteries, e.g. PP3, PP9, and also certain single cells, e.g. AA, C and D size primary cells, where mechanically interchangeable, rechargeable nickel/cadmium batteries and cells are available. These cost about ten to twenty times as much as the corresponding zinc/carbon (Leclanché) dry battery or cell, and as much or more again for a suitable charger. This doubtless accounts for the continued popularity of the common or garden dry battery. Another point to bear in mind is that, contrary to popular belief, the ampère-hour capacity of many nickel/cadmium rechargeable batteries is no greater than (and in the case of multicell types often considerably less than) the corresponding zinc/carbon battery. Nevertheless, where equipment is regularly used for long periods out of reach of the mains, rechargeable batteries are often the only sensible power source – a typical example would be a police walkie-talkie. In other cases the choice is less clear: for instance, an instrument drawing 30 to 35mA at 9V, and which is used on average for four hours per day five days a week, would obtain a life of 100 or more hours from a PP9 type dry battery (to an end point of 6.5V, at 20°C.

Assuming the cost of a PP9-sized, rechargeable nickel/cadmium battery plus charger is 25 times the cost of a PP9 dry battery, it would be two and a quarter years before the continuing cost of dry batteries would exceed the capital costs for the rechargeable battery plus charger. (The effects on the calculation of interest charges on the capital, inflation and the

very small cost of mains electricity for recharging have been ignored.)

Using primary batteries

Often, then, the lower initial costs will dictate that a product uses primary batteries, and any measures which can reduce the running costs of equipment so powered must be of interest. When a decision to use primary batteries has been taken, there are still choices to be made, one of which is the choice between layer-type batteries or single cells. Some designers prefer to use a number of individual cells in series to power a piece of equipment, rather than a layer-type battery. The main advantage here is in a wider choice of "battery" voltage by using the appropriate number of cells, although if the usual mouldedplastic battery holders are used, one generally arrives at a voltage obtainable in the

The other advantage of using individual cells is that the user then has the choice of primary cells other than zinc/carbon, such as alkaline batteries. On low to medium drains with an intermittent duty cycle, e.g. radio, torch, calculator, these will give up to twice the life of zinc/carbon batteries. However, they are approximately three times the price and therefore the running cost is greater. With very high current requirements and continuous discharge regimes the ratio of capacity realized (alkaline: zinc/carbon) would be increased.

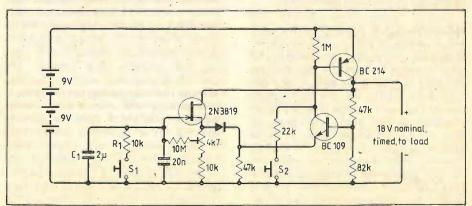
One of the main disadvantages of batteries is that they frequently prove to be flat just when one needs them. As often as not, this is because the instrument has inadvertently been left switched on. If the batteries are of the zinc/carbon type, they can then deteriorate and the resultant

Fig. 1. Ten-minute timer designed by the

leakage of chemicals can make a very nasty mess. (If the batteries are rechargeable nickel/cadmium types this problem does not arise: modern nickel/cadmium batteries are not damaged by complete exhaustion. However, note that if a nickel/cadmium "battery" is being assembled from individual cells they should all be in the same condition - ideally new - and in the same state of charge. Otherwise, one cell may become exhausted before the rest and thus be subject to damaging "reverse

A really effective indicator on a batterypowered instrument might prevent this lamentable waste of batteries. However, of the many types of 'on' indicator used, nearly all have proved of very limited effectiveness. One well-known manufacturer uses a rotary on/off switch, the part transparent skirt of the knob exposing fluorescent orange sectors when in the 'on' position, and this is reasonably effective when the front panel is in bright light. Indicator lamps have also been used but usually with intermittent operation to save current. Examples are a blocking oscillator causing a neon lamp to flash, and a flasher circuit driving an l.e.d. Unfortunately, the power that can be saved by flashing a lamp is very limited. The flashing rate cannot be much less than one per second or it may fail to catch one's attention. On the other hand, the eye integrates over about 100ms, so flashes much shorter than this must also be much brighter to give the same visibility. Thus a saving of about ten to one in power (ignoring any "housekeeping" current drawn by the flasher circuit) is about the limit in practice.

The author must have ruined as many batteries as most people by inadvertently leaving equipment switched on when not in use, and decided many years ago that the only effective remedy was to replace



^{* &#}x27;Low-distortion f.m. discriminator', Wireless World, April 1956.

the on/off switch by an 'on' push-button. This switches the equipment on and initiates an interval at the end of which the instrument turns itself off again. Clearly, it would be most annoying if just at the wrong moment - say when about to take a reading - the instrument or whatever switched itself off, so the push-button should also, whenever pushed, extend the operation of the instrument to the full period from that instant. One can thus play safe, if in doubt, by pressing the button again, 'just in case'.

The period for which the instrument should stay on is, of course, dependent on its use and the inclination of the designer. However, a very short period – a minute or less - would generally be rather pointless; provided one had one hand free one would be better off with a straightforward "on whilst pressed" button, which is also cheaper and simpler. For many purposes, ten or fifteen minutes is a suitable period, but clearly it is not critical unless the equipment is exceedingly current-hungry. After all, it is being left on overnight (or a week-end) that ruins batteries controlled by an ordinary switch, not the odd half hour or so.

In the late 1960s, when the author first. used a ten-minute timer to save batteries, producing such a long delay economically and with little cost in "housekeeping" current was an interesting exercise, especially as monstrously high resistances were ruled out as impractical or at best expensive. So the circuit of Fig. 1 was developed and proved very effective. The preset potentiometer was set to pick off a voltage just slightly positive with respect to the gate of the n-channel depletion f.e.t., so that only a small aiming potential was applied across the $10M\Omega$ resistor to the timing capacitor, C₁. Thus pressing the 'on' button set the complementary latch, turning on the instrument and initiating a bootstrapped ramp at the source of the f.e.t. This eventually turned off the latch and hence the instrument, unless the button were pressed again first, when the capacitor was discharged again via R₁ and the interval updated. This circuit was very effective in saving batteries, although the exact period was rather vague due to variation of the gate bias voltage of the f.e.t. with temperature. Incidentally, the purpose of the 0.02 capacitor was to enable the preset potentiometer to be set for a 6 second period before the 2µF capacitor was connected in circuit. This made setting up the 600 second period much less tedious.

An even simpler circuit is possible with the advent of v.m.o.s. power f.e.t.s, and this is shown in Fig. 2. The circuit undoubtedly works well in practice, but whilst it might be handy for incorporation in a piece of home-made gear, it has major drawbacks. Firstly, the date sheet maxima for the f.e.t. gate leakage plus that of the tantalum capacitor would result in an 'on' time much less than that predicted by the time-constant of $47\mu F$ and $10M\Omega$. Secondly, there is no clear turn-off point. As the gate/source voltage falls below +2V, the drain resistance rises progressively, gradually starving the load of cur-

2N6660 16V tantalum

Fig. 2.-V.m.o.s. circuit, which is simple but which does not turn off cleanly.

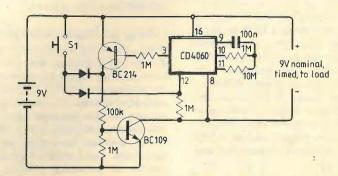


Fig. 3. Delay circuit using an oscillator, followed by a counter. Very long delays can be obtained by this method.

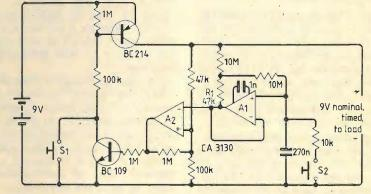


Fig. 4. Analogue delay circuit avoids possibility of interference from oscillator, A₁ and A₂ are CA 3130.

This might be handy if you like your transistor radio to fade out gradually while you go to sleep, but it is not generally a useful feature.

With such a wide choice of integrated circuits it is possible nowadays to obtain long delays much more easily, and one way is simply to count down from an RC oscillator using readily obtainable values of resistance and capacitance. Various timer i.cs are available working on this principle, 'although for a dry battery powered instrument, where current saving is always a prime consideration, obviously t.t.l. types are less desirable than c.m.o.s. The CD4060, in particular, can form the basis of a timer providing an on interval of up to half an hour with only a 0.1µF timing capacitor, as in Fig. 3. Here, on operating the push button, the complementary latch is set, switching on the output, which starts the CD4060 oscillator with the count at zero. The divide by 2¹⁴ output at pin 3 is therefore at logic 0, holding the p-n-p transistor and hence also the n-p-n transistor in

rent rather than switching it off cleanly. ' saturation. On reaching a count of 2¹³, the output at pin 3 rises to the positive rail, turning off the p-n-p transistor and hence the n-p-n transistor and the output. Clearly, by increasing the timing resistor and capacitor at pins 10 and 9 respectively, delays of many hours could be obtained if required.

Such a timing circuit is reasonably cheap to incorporate in an instrument and requires no setting up. As shown in Fig. 3, it is capable of supplying up to 10mA or *more load current; larger load currents simply require the $100k\Omega$ resistor in the base circuit of the BC109C transistor to be reduced in value as appropriate. The circuit will switch off quite reliably, even though an electrolytic capacitor be fitted in parallel with the load to give a low source impedance at a.c. If a d.p.s.t. push button is used, the circuit can be further simplified by the omission of the two diodes.

The small, but nonetheless finite, "housekeeping" current drawn by the circuit of Fig. 3 means of course that whilst 'on', the battery is actually being run down

slightly faster than if an on/off switch were used. However, in practice this is more than offset by the reduced running time of the equipment. Quite apart from inadvertent overnight running, an equipment fitted with an automatic switch-off circuit is usually found to clock up considerably less running hours during the normal working day than one with a manual on/off

With modern i.cs, counting down from an oscillator running at a few Hertz is not the only way of obtaining a long delay with modest values of R and C. Fig. 4 shows an updated version of the bootstrapped timer of Fig. 1, which could be preferable for use in sensitive instruments where interference might be caused by the fast edges of the oscillator in Fig. 3. The analogue delayed switch-off circuit of Fig. 4 achieves the long delay by applying a very much smaller forcing voltage to the $10M\Omega$ timing resistance than the reference voltage at the non-inverting input of A2. With the values and devices shown, no setting up is required as this forcing voltage is still large compared with the maximum offset voltage of the CA3130, A1. For longer delays, the $47k\Omega$ resistor R_1 may be reduced, but it would then be necessary to zero the input offset voltage of A1 for consistent results from unit to unit. This circuit also will switch off reliably with an electrolytic bypass capacitor connected across its output.

Figure 5 shows a useful and inexpensive battery-voltage monitor which may be connected across the output of either of the circuits of Figures 3 and 4. The preset potentiometer can be set so that the frontpanel-mounting light-emitting diode illuminates when the supply voltage to the circuit falls below the design minimum, e.g. 6V. The temperature co-efficient of the supply voltage at which the l.e.d. illuminates is approximately -20mV/°C, which is generally acceptable, but this can be considerably reduced, if required, by connecting a germanium diode in series with the lower end of the $22k\Omega$ preset potentiometer. The 47µF capacitor delays the build-up of voltage at the base of Tr₁ on switch-on, causing the l.e.d. to illuminate for a second or so, assuring the user that batteries are fitted to the instrument and are in good condition. If the voltage falls to an unserviceable level whilst the instrument is on, the l.e.d. will illuminate

By connecting the monitor circuit across the output of the delayed switch-off circuit, the monitor draws housekeeping current only whilst the instrument is on.

Choosing the battery size

Using one of the above circuits can reduce the average daily running time of an equipment by a useful amount (as well as eliminating overnight run-down), but the question still remains - "which dry battery to use?" Circuit design considerations usually dictate the minimum appropriate supply voltage. If a 6V nominal supply is chosen, a wider choice of capacities is available using four single cells rather than a layer type battery, but for many purposes, an

end of life voltage of around 4V is too inconvenient. A 9V battery can provide a more useful end of life voltage, whilst if a higher voltage is required, two layer type batteries in series can be used, 6V or 9V types as required.

To decide what size battery of a given voltage to use, refer to the battery manufacturer's data. Tables 1 to 3 give the total service life in hours to various end voltages (at 20°C) for three different types of layer batteries. The top value PP9 and the ubiquitous PP3 represent the upper and lower capacity ends of the range, whilst the PP6 is one of the three intermediate sizes -PP4, PP6 and PP7 in order of increasing capacity - which, whilst readily available, are not quite so commonly used. It is important to note that the tables give the service life in hours for the stated current at 9V, i.e., for a constant resistance load. Thus the current provided at for example a 6V end point is only two thirds of that in the left-hand column of the table.

The first fact which strikes one is the

much greater milliampere-hour capacity of the PP9 than the PP6 and of the PP6 than the PP3, in each case the ratio approaching 6:1. Yet the price differential (by comparison) is tiny. It would therefore appear at first sight that it raust always pay to use the PP9, or at least the largest battery capable of being accommodated within the case of equipment. In general this is true, except for an equipment drawing only a very small current and/or receiving only very occasional use. Under these circumstances a large battery would only be partially used before dying of "shelf life", and a smaller cheaper battery would be a more sensible choice. In fact if the current drawn is very small – microamps or up to a milliamp or so – it is worth considering saving the cost of a switch entirely and letting the equipment run continuously. It is in any case good practice to replace a layer type battery every year, regardless of how much or little use it has had, although in a temperate climate they will often remain serviceable much longer than this. In tropical climates routine replacement after 6 to 9 months is recommended.

The circuits of Figs. 3 and 4, when 'on' apply the full battery voltage to the load circuit, except for a 300mV or so drop due to the collector saturation voltage of the series pass transistor. This being so, the load current is likely to be very nearly proportional to the battery terminal voltage, and hence Tables 1 to 3 are directly applicable. (Strangely, this is the exception rather than the rule; more of which later). Thus if a 9V battery is to be used, Tables 1 to 3, plus those for the PP4 and PP7 will indicate the optimum style of battery, bearing in mind the load current, daily running time and acceptable end voltage. Having chosen the battery type, a graph can readily be drawn for the appropriate daily usage to permit interpolation between the current values in the table, giving an accurate estimate of the total serviceable life. Fig. 6 is an example of such a graph, for the PP9 battery at 20°C, with four hours daily usage, to an end point of 6.5V. In the author's experience,

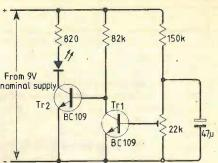


Fig. 5. Low battery-voltage indicator. L.e.d. illuminates when supply falls below designed minimum.

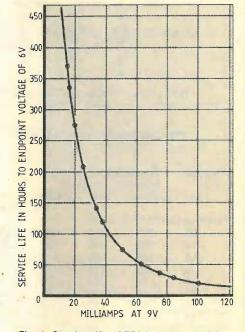


Fig. 6. Service life of PP9 battery, used four hours per day.

the figures quoted in Table 1 are conservative, and although there must be some variation from battery to battery, they can safely be taken as minima rather than typical. This view is confirmed by informal tests which were carried out some years ago by the laboratories of the Finnish PTT in Helsinki.

There is a growing (and welcome) tendency for Japanese and US battery manufacturers to adopt IEC designations for their products rather than using their national or in house codes, and we can expect U.K. manufacturers to follow suit in the next year or two.

A final point about using dry cells is a warning that attempts to recharge them are futile and can be dangerous. Recharging leads to the evolution of gases which the sealed cell cannot vent and the cell constituents cannot recombine. In the case of a layer-type battery, the gas evolved forces the layers apart, resulting in an open circuit battery.

Stabilized supplies

A piece of electronic test or measuring equipment powered by dry batteries is often required to possess a degree of accuracy and stability which can only be obtained by operation from a stabilized

Milliamps

Discharge period 30 mins/day

endpoint voltages of 6.0v

7.4

9.5

at 9.0v

36

Service life in hours to endpoint voltages of 6.0v 5.4v 4.8v Discharge period 4 hours/day 412 395

322

355

22

29

260 162 77 277 1.5 215 240 26 32 21 29 34 132 147 167 2.5 17 19 23 5 63 71 82 25 9.2 12 11 13 23 12 10 15 33 17 30 50 2.3 4.1 5.1 5.8 19 Discharge period 2 hours/day Discharge period 12 hours/day 750 785 815 695 180 190 200 205 417 427 365 390 2.5 112 122 132 136 1.0 240 262 277 292 5.0 56 62 68 1.5 72 125 162 170 10.0 24 2.5 152 28 31 34 72 54 5.0 62 15 14 16 20 22

Note: Also available are the higher capacity PP3P for miniature dictation machines etc. and the PP3C for calculator service.

PP6 Estimated Service Life at 20°C									
Milliamps		life in ho							
at 9.0v	•	nt voltage							
	6.6v	6.0v	5.4v	4.8v					
Discharge ne	Discharge period 4 hours/day								
2.5	492	517	535	545					
5.0	240	270	287	302					
7.5	142	166	173	194					
10	93	111	124	137					
15	51	63	73	81					
20	33	42	49	55					
25	23	30	35	40					
50	-	7.8	10	12					
Discharge pe	rind 12 h	ours/day							
0.75	2075	2200	2325	2400					
1.0	1510	1650	1760	1815					
1.5	965	1080	1155	1200					
2.5	532	620	635	690					
5.0	214	263	202	312					
7.5	117	147	109	187					
. 10	- 75	97	111	127					
15	38	50	59	69					
25	16	21	25	31					
Discharge pe	eriod 30 m	nins/day							
50	15	19	22	24					
75	0.6	10	12	14					
100	25	6.2	7.8	9.1					
150	-	2.3	3.5	4.4					
Disak	Discharge period 2 hours/day								
Discharge pe	169	urs/day 194	205	215					
10	117	140	151	161					
15	67	83	93	99					
25	31	38	45	48	;				
50	8.9	12	14	16	/				

PP9 Estimated Service Life at 20°C								
Milliamps at 9.0v	Milliamps Service life in hours to at 9.0v endpoint voltages of							
	6.6v	6.0v	5.4v	4.8v				
Discharge period 30 mins/day 125 24 35 40 44								
150	24 16	35 28	40 33	37				
166.67 187.5	12 7.8	23 19	29 24	33 28				
250	1.9	9.3	16	19				
Discharge p	ariad 2 hay	ire/day						
25	193	233	269	286				
33.3 37.5	150 122	180 147	209 168	223				
50	81	99	113	180 124				
62.5	57	71	82	92				
75 83.33	41 33	53 45	62 53	69 60				
100	20	32	39	44				
125	9.8	19	25	29				
150	6.1	13	17	20				
Discharge pe	eriod 4 hou 332	rs/day 370	409	437				
16.67	291	336	367	394				
18.75	266	294	324	349				
20 25	235 180	273 208	304 234	328 251				
33.33	115	141	158	176				
37.5	96	118	134	148				
50 62.5	59 37	75 51	90 63	101 72				
75	25	35	46	54				
83.33	19	30	38	44				
100	12	. 20	27	31				
Diaghaynam								
Discharge pe	292	340	379	407				
16.67	254	294	321	352				
25 33.33	127 73	151	178	206				
33.33	58	89 71	105 86	134 110				
50	30	40	47	65				
62.5	17	24	30	42				

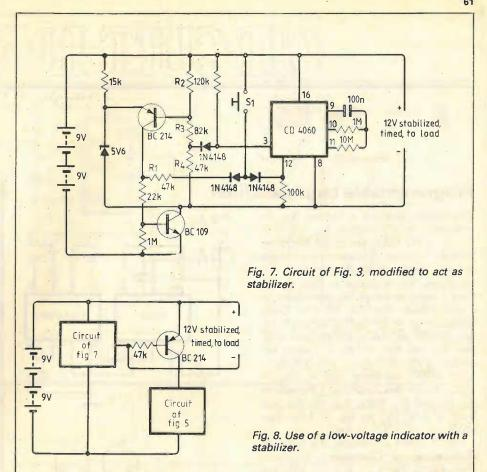
supply voltage. The current drawn by the instrument at the stabilized voltage is then usually constant, and the data in the tables is thus no longer appropriate. The bulb of a flash lamp likewise tends to be a constant current load, due to its high temperature coefficient of resistance - remember the barretter? On the other hand, the motor of a battery-powered turntable or tape transport with a mechanical or electronic governor tends to draw a constant power, so that the current drawn actually rises as the battery terminal voltage falls. In theory, one could design a switching regulator for the stabilizer of our piece of electronic equipment, so that the current drawn from fresh batteries was actually less than that consumed at the stabilized voltage, rising to the same current as the battery terminal voltage fell to nearer the stabilized voltage.

In practice, for a stabilized voltage of two thirds of the nominal battery voltage, e.g. 12V for two PP9s in series, the efficiency of a conventional stabilizer is almost 66% if the housekeeping current is low, rising to well over 90% at end of life battery voltage. This can be held to less than 12.5V, i.e. an end point of barely over 1.0V per cell. The average efficiency of energy usage over the life of the battery is thus over 80%, a figure it would be difficult to better economically with a switching regulator, which would also need careful suppression if used in a sensitive measuring instrument. Thus a supply stabilizer for a dry battery operated instrument is likely to be of the conventional series type and the battery current drawn is virtually constant. To estimate the service life of the battery therefore, tables such as Tables 1 to 3 cannot be used directly, and the following method should be used.

For an initial battery voltage E_1 , an endof-life voltage E_2 and a constant current I, the initial load resistance $R_1 = E_1/I$, and end-of-life load resistance $R_2=E_2/I$. The effective load resistance R_e is defined as $R_e = (R_1 + R_2)/2$ and Fig. 6 gives battery life, taking $I_e = E_1/R_e$.

Since $I_e = 2E_1I/E_1 + E_2$, the end-of-life voltage is 1V and initial battery voltage is $1.5V, I_e = 1.2I.$

An automatic delayed switch-off is just as desirable in a battery-powered instrument incorporating a stabilizer as in one using the 'raw' battery voltage. The circuit of Fig. 3 incorporates a couple of transistors, and it would be elegant and economical to make these function also as the stabilizer circuit. This can be done with just a few extra components, as Fig. 7 shows. Whereas the positive-feedback loop of the complementary latch in Fig. 3 is completed only via the CD4060 pin 3 output, that in Fig. 7 is completed independently of the i.c. When the zener diode is not conducting, loop feedback is positive and one of the two stable states is with both transistors cut off. Once either transistor starts to conduct, the collector voltage of the BC 109 will fall rapidly until the zener diode conducts, at which point the loop feedback changes from positive to negative and a stable 'on' condition is established. This persists until a count of



2¹³ is reached, when the output at pin 3 of the CD4060 rises to the positive rail, switching off the p-n-p transistor via the diode. The n-p-n device therefore also cuts off and the 'on' period terminates. The $10k\Omega$ resistor at pin 3 of the i.c. is necessary to guarantee the switch-off of the BC214, since the p-channel output device in the CD4060 cannot achieve this unaided when the voltage between pins 8 and 16 falls to a low value.

With the circuit as shown in Fig. 7, i.e. no load connected, the output voltage will equal the battery voltage whilst the 'on' push button is closed. This applies equally at switch-on and when updating the 'on' period. However, for any completed instrument design, once the load current is known, it is a simple matter to calculate an appropriate value for R₁ which will reliably initiate the circuit without exceeding the designed stabilized voltage. In practice also one would provide a preset potentionmeter as part of the R₂, R₃, R₄ chain to allow adjustment of the voltage at the base of the BC214. This will enable the stabilized output voltage to be set to, say, -12V exactly, despite the selection tolerance of the zener diode.

As the analogue delayed turn-off circuit of Fig. 4 also includes a p-n-p and an n-p-n transistor, it should be a fairly simple matter to turn these into a stabilizer along the lines of Fig. 7, though with inverted polarity of course. Such an analogue timed stabilizer could be useful where the instrument it powers might be troubled by the switching edges of the oscillator in Fig. 7. The battery voltage monitor of Fig. 5 obviously cannot usefully be connected

across the output of a stabilizer, nor, although its housekeeping current is only a fraction of a milliamp, would one want to leave it permanently connected across the battery. Fig. 8 shows how it can be adapted for use with the stabilized delayed switch-off circuit of Fig. 7. The 22kΩ potentiometer would, of course, be set to indicate a battery end voltage of 12.5V.

Tables 1-3 are reproduced by kind permission of the Ever Ready Company (Great Britain) Ltd. This company operates internationally under the trade name "BEREC" and has no connection with Union Carbide, which uses the trade mark "Eveready".

Amateur radio and illegal c.b.

Police investigation of illegal 27MHz "citizens' band" activities continues to include the stopping of vehicles carrying unusual-looking aerials, sometimes resulting in radio amateurs experiencing considerable difficulty in proving that their transmitters are legal. Since amateur licences are not computerised, immediate confirmation cannot be obtained through the police data networks, although it seems likely that this information will in time be stored on a Home Office computer and thus become part of the amateur's "electronic dossier".

Programmable bandpass filter

This design simulates a resistor, Req, by switching a small capacitor, Cu, at a clock rate f_r in the frequency range 50kHz to 500kHz. The size of the equivalent resistor is $1/f_rC_u$, and a multivibrator circuit for simulating Reg is shown in Fig. 1. The s.p.s.t. analogue switch can be replaced by a dual switch, type TL 191 CN. Clock frequency is set by the RC networks to, say, 100kHz and this circuit replaces resistors R_{F1} and R_{F2} in Fig. 2. Centre frequency of the filter, f_0 , is 1,592.108/ R_F = $1,595.10^8 f_{\rm r} C_{\rm u}$ assuming $R_{\rm F1} = R_{\rm F2} =$ $1/f_rC_u$. Under this condition Q depends on R_4 , R_G and R_Q . Gain, A_{BP} , for the pass band is $5.10^4/R_G$, so $R_G = 5.10^4/A_{BP}$, and $R_Q = 5.10^4/(2Q - 1 - A_{BP})$.

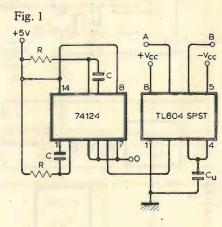
Fig. 3. shows an example of a four-pole Butterworth or Chebyschev band-pass filter where $Q_{\rm BP}$ is 25, $f_{\rm c}$ is 1.5 kHz and $A_{\rm BP}$ is unity.

Computed values for Fig. 3.

	Butterworth	Chebyschev
$f_{\rm nl}$	1.01424	1.02028
f_{n2}	0.98596	0.98012
Q_I	35.36850	35.08733
Q_2	35.36052	35.07999
$C_{\rm u1} = C_{\rm u2}$	95.6pF	96.1pF
$C_{u3}=C_{u4}$	93pF	92.3pF
$R_{\rm G}$	50kΩ	50kΩ
R_{Q}	1040Ω	1040Ω

Operation of the band-pass is corrected by slight variation of the clock frequency f_r .

K. Kraus Ejpovice Czechoslovakia



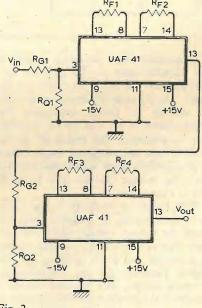
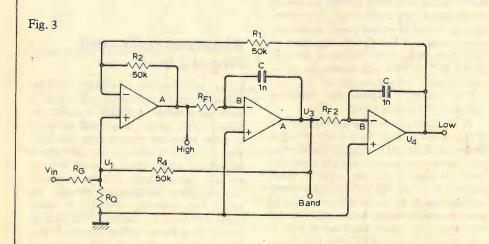


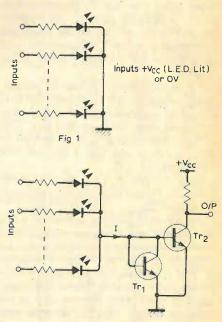
Fig. 2



Improved audio-visual circuit

Where several locations or sub-systems are monitored, for example in an alarm system, it is common to have an audible alarm, which is activated if a monitor point is triggered, and an array of visual indicators to show the particular location(s) involved. Because the audible alarm has a large number of inputs, this system can be costly in terms of wiring and connectors.

A simpler solution is to use the l.e.ds as an OR gate, with the output as a current to ground which can be detected by a current mirror. Because the current can become reasonably high, Tr_1 must be a mediumpower type. Although this unbalances the current mirror, linearity is not important in this switching application. The final design used a p-n-p switch as an active pull-up. With this arrangement only one input connection is required for the audible alarm.



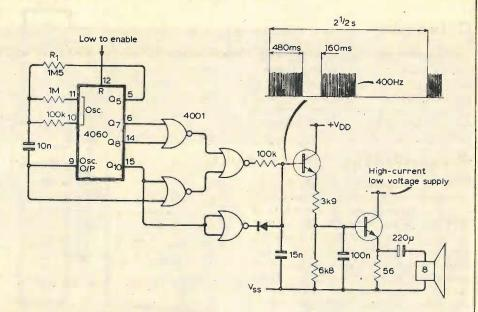
The mirror can also be used in an analogue mode for current to voltage conversion where the output represents the number of l.e.ds turned on. The output can either cover all possible states, or Tr₂ can saturate with, say, four or more l.e.ds and operate an extra alarm when a pre-set number of faults require attention. Note that ac inputs and indicators can be used if a diode is connected across the base-emitter of Tr₁, and Tr₂ output is taken through a retriggerable monostable.

T. M. Forcer Southampton

Ringing-tone generator

A reasonable approximation to the standard telephone ringing tone can be achieved with two i.cs and two transistors. A c.m.o.s. oscillator/binary divider generates both the tone and the gating signals so, in the quiescent state, only c.m.o.s. current and transistor leakage current is drawn. The output-stage values are appropriate for a $V_{\rm DD}$ of 10V and a low voltage supply of 4V. Resistor R₁ gives a f.m. warble on the tone and can be omitted if this is not required.

T. Williams
Tunbridge Wells
Kent



Wide-range p.p.m.

By using the exponential conduction characteristic of a silicon diode, a l.e.d. bar or moving-dot display of audio level over a range of 40dB can be achieved.

The collector load of Tr_1 is bootstrapped by Tr_2 and C_4 to produce a near constantcurrent drive to D_1 and D_2 . The clipped signal is then amplified to drive a rectifier transformer, and Tr_5 maintains a constant current through the rectifier bias diode D_3 . Capacitor C_8 and R_{14} determine the rectifier discharge time-constant, and IC_1 buffers the output. The l.e.d. driver, IC_2 , supplies 15mA through the display diodes, and R_{21} , R_{22} limit the dissipation of IC_2 during large input signals.

To adjust the circuit, set R₂₄ for maximum input, R₂₅ to the mid-position and R₂₆ to maximum resistance. Apply 12V and feed a lkHz signal of at least +12dBm

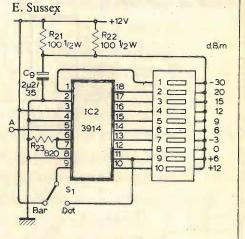
to the input. All of the l.e.ds should turn on. Reduce the input to 0dBm and adjust R_{24} until l.e.d. 8 is just extinguished. Increase the input to +12dBm and adjust R_{26} until l.e.d. 10 is just on. Repeat the last two adjustments as necessary. Reduce the input to -30dBm and adjust R_{25} until l.e.d. is just on. Re-adjust R_{24} and R_{26} if necessary.

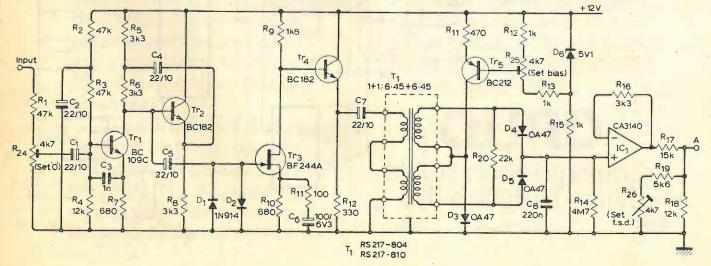
The calibration should now be within 1dB over the range 80Hz to 15kHz. The lower sensitivity limit can be extended by connecting a 33Ω resistor in series with D₃. R₂₅ can then be adjusted so that l.e.d. 1 turns on with an input of -55dBm, but the scale below l.e.d. 8 will need to be recalibrated.

The circuit is fairly sensitive to temperature variations, due to the characteristics of D_1 and D_2 , but it is nevertheless useful

in studios and other controlled environments.

N. McLeod Hove



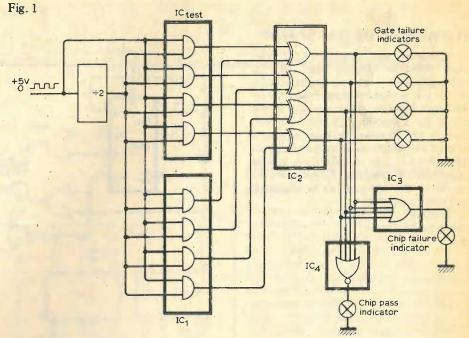


Gate tester

Fig. 1 tests quad dual-input type gates by comparing the logic operations of a reference i.c. with the device under test. Input signals are provided by a square-wave generator and divider.

Two alternative circuits are shown for testing 3-input and 4-input gates, using the same output arrangement.

K. Wright Colchester Essex



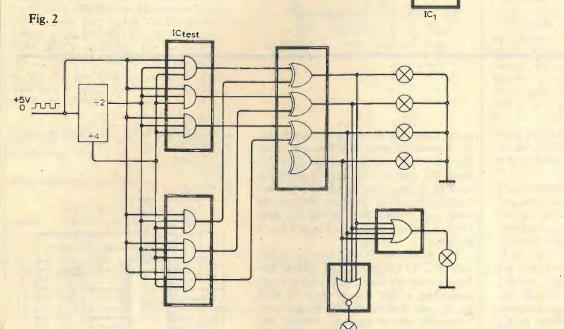
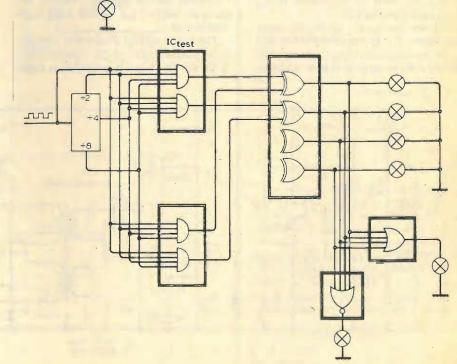



Fig. 3





If everything were perfect...

It is rarely necessary to have to boost the bass response of a top quality high fidelity system, (although the Quad 44 tilt control does enable subtle changes to be made to the overall balance of the programme), but there are a number of high quality loudspeakers on the market, which because of their Lilliputian dimensions, necessarily have attenuated low frequency response and the Quad 44 is fitted with a bass control which in the lift position provides optimum equalisation.

Considerations of domestic harmony frequently dictate loudspeaker placement that is less than ideal. The almost inevitable result is the excitation of the fundamental eigentones of the room

and music reproduction with a characteristic and unpleasant honk.

The step side of the Quad 44 bass control switch eliminates this problem without rolling off the low frequency information, simply by putting a 5dB step in the frequency response, reproducing domestic bliss and a closer approach to the original sound!


To learn all about the Quad 44 write or telephone for a leaflet.

The Acoustical Manufacturing Co. Ltd., Huntingdon, PE18 7DB. Telephone: (0480) 52561.

QUAD

for the closest approach to the original sound

QUAD is a registered trade mark.



Semiconductor Supplies International Ltd.

Dawson House, 128/130 Carshalton Road Sutton, Surrey, England, SM1 4RS Tel: 01-643 1126 (Sales) 01-643 0829 (A/C Dept.)



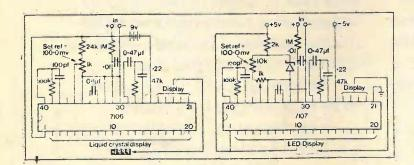
BUILD YOUR OWN HIGH ACCURACY 31/2 DIGIT PANEL METER

Teledyne Semiconductor has introduced two evaluation kits for the new 7106/7107 31/2 Digit Monolithic CMOS A/D Converters. The kits are simple to use and will measure AC and DC voltages, multi-range DVMs, resistance currents, temperatures and other physical dimen-

The 7106 kit uses a liquid crystal display and is normally powered by a single 9V battery. It is portable, can be used inside or outside and will not fade in sunlight. The 7107 kit uses light emitting diode displays and requires an external power supply. It operates under normal indoor ambient light conditions. Both kits include parts for 200MV full scale. The kits use the I.C. internal reference, which at 100ppm is adequate for most applications. However, they can be modified to operate from an external reference where higher stability is required.

Each evaluation kit contains one I.C. (either 7106 or 7107), one display (either LCD or LED), a PCB, passive components, miscellaneous hardware and a detailed 6-page application note.

The comprehensive application note contains all assembly instruc-





THE 7106 EVALUATION KIT COSTS £17.44 + VAT THE 7107 EVALUATION KIT COSTS £14.31 + VAT

** TELEDYNE SEMICONDUCTOR

PLEASE CONTACT OUR SALES OFFICE FOR FURTHER DETAILS ON DATA CONVERSION PRODUCTS (A/D; D/A; V/F; F/V; IC. Voltage References) WE ALSO STOCK THE 3½ DIGIT L.C.D. DISPLAY (12.7 mm CHARACTER HEIGHT) FROM BROWN BOVERI WW-074 FOR FURTHER DETAILS

with connections to additional memory devices. Although many training establishments purchase such

nitoring process can be written as follows,

1030 IF A=0 PRINT "ALL SYSTEMS

1040 IF A=1 PRINT "F.D. & FLAME FAIL'

1100 WRITE 30.1 1110 GOTO 600

The digital number is read into the microprocessor and stored in memory location A. The circuit which responds to instruction 1010 is discussed later. If the plant is operating correctly, the program leaves the subroutine. However, if there is a fault it is displayed on the v.d.u., instruction 1100 switches on an audible warning and the plant closes down. Instruction 600 is assumed to be the start of the closing down routine. A pro-

Interfacing microprocessor systems

The control of industrial plant and simulator circuits

by P. Jackson and S. O. Newstead

Several microprocessor systems are available, either in kit form or assembled, which can be adapted to control plant. These systems are usually modified desk-top computers

systems to teach programming, interfacing the microprocessor is not always tackled. This article outlines the design principles required for interface circuits and describes a simple boiler simulator suitable for microprocessor control.

Interfacing circuits for plant control should enable a microprocessor to read an 8-bit digital number, operate an a-to-d convertor and read the output, switch external devices on and off independently, and output an 8-bit digital number. The first function is useful when several pieces of equipment are monitored. For example, when raising steam an oil-fired industrial heating boiler must have a flame, an induced draught fan and a forced draught fan in continuous operation. A sensor on each fan and a sensor on the flame, whose outputs are converted to logic levels, can be read as the three l.s.bs of an 8-bit number with the remaining bits connected to ground.

A subroutine which deals with this mo-SUBROUTINE NO. 1010

1000 RETURN

1010 READ 27,A

1020 IF A=7 GOTO 1000

FAIL'

gram stop can be included in this rou-

650 IF A=7 GOTO 670 660 STOP 670

Therefore, a healthy system can be tempo-

rarily closed down, and a faulty system closed down permanently. The second function is useful whenever an analogue transducer is used. For example, pressure, temperature, acidity, rate of flow or position measuring devices. The program must be held until the a-to-d converter has completed its task. If the converter uses a counter and a comparator, the time for the converter to operate is proportional to the magnitude of the analogue signal. The status strobe from the converter is therefore

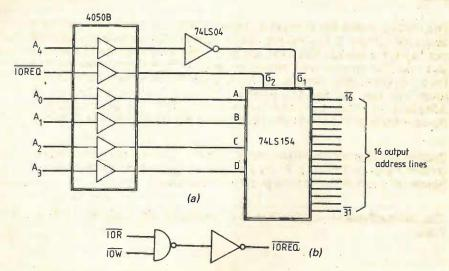
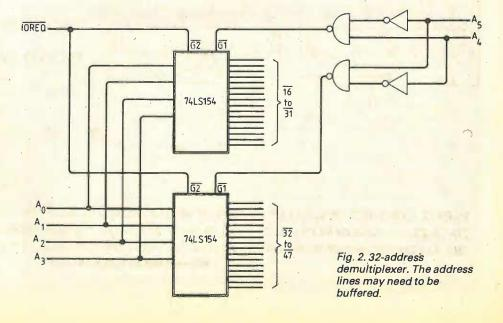


Fig. 1 (a). 16-address demultiplexer. If ports 8 to 15 are required, use 74LS138 in place of 74LS154. Control signals from a microprocessor system may be RD and WD to distinguish between read and write, with IOREQ and MREQ to distinguish between input/output ports and memory. Alternatively, they can be IOR and IOW with MR and MW. In this case IOREQ can be achieved as shown in (b).



used to hold the program.

The third function, switching external devices on and off, is the control of the plant by the processor. The final function, which gives an 8-bit digital number as an output on eight lines, can be used when variable control signals are needed. A programmable power supply in automatic test equipment could be controlled in this

When designing interface circuits, the signals available from the c.p.u. must be considered together with the system it is connected to and the plant to be controlled. Some of the pins on the c.p.u. are fully buffered and will drive 74LS logic, others are unbuffered and will drive c.m.o.s. As the interface circuits will probably contain a mixture of 74LS and 74 gates, control signals from the microprocessor must be buffered, and a c.m.o.s. 4050B provides six buffers at a reasonable cost. If the microprocessor contains a large memory, c.m.o.s. buffers may be needed between address, data and control busbars and the interface devices which load them, but this is a matter of judgement.

Some microprocessor systems already contain ports, and the process to be described assumes that these exist but additional ports are needed. The ports which are added to the microprocessor, and through which the four functions listed previously are carried out, need to be addressed. Microprocessors have 8, 12 or, more usually, 16 address lines which form the address bus. These are normally fully buffered to cope with the complete memory, 64K for 16 address lines. For port use, the eight least significant lines A0 to A7 are available together with the input/ output read (IOR) and input/output write (IOW) control signals. The control signals are used when read and write instructions are reached in a programme,

Although machine code can be used to fetch data from a port or to output data to another port, because it is generally easier to work in a high-level language, the examples given here are in BASIC.

A system as purchased may contain some ports which use addresses 0 to, say, 7. Additional ports for plant control can therefore be numbered 8 to 255, using A0 to A7. To obtain 16 extra ports use Fig. 1, or Fig. 2 for 32. C.m.o.s. buffers have been included but it may be possible to use 74LS154 devices and omit the buffers. To read an 8-digit number, connect the eight lines which carry the number to the inputs of the tristate buffer in Fig. 3. An instruction such as 30 READ 26, B will cause address lines Al, A3 and A4 to go high, and when the IOREQ pulse reaches the demultiplexer in Fig 1, line 26 will go low. The other demultiplexer outputs remain high.

While the IOREQ pulse is present, the RD pulse is received by the tristate buffer in Fig. 3. This pulse, together with address 26, opens the buffer and connects the input signal to the data bus. During the RD pulse the buffer in the c.p.u. opens and closes to load the number on the data bus into a register. Several tristate buffers can be connected to the data bus and selec-

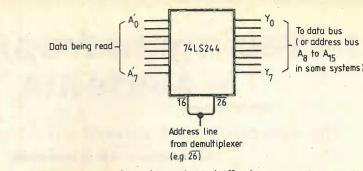


Fig. 3. 8-bit number input using a tristate buffer. In some systems ports are addressed on address lines A0 to A7 and data is transmitted on data lines D0 to D7. Other systems reserve data lines for memory data and use address lines A8 to A15 as data lines when ports are addressed by A0 to A7. This should be checked in the c.p.u. manual.

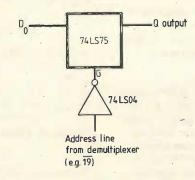


Fig. 4. Output latch. Q is set to D0 when the IOREQ pulse strobes the address demultiplexer. An 8-bit number can be latched into an output port by using eight latches fed from D0 to D7, and connecting the G pins in parallel.

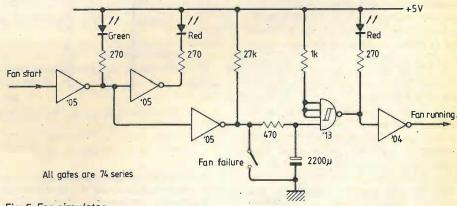
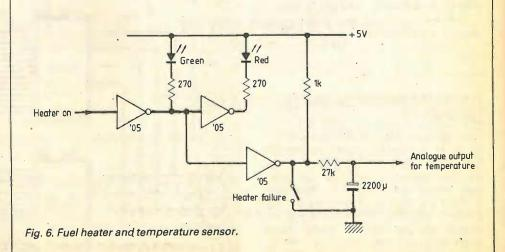
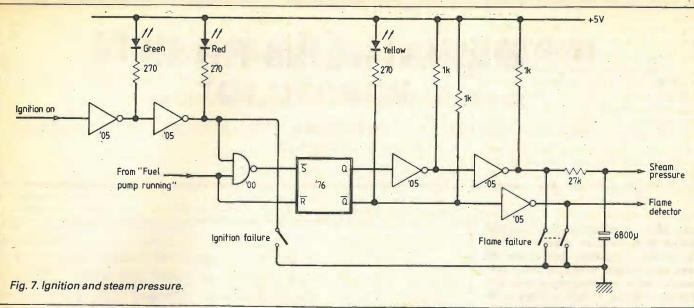


Fig. 5. Fan simulator.





ted in turn by each address. If the input to one of these buffers is obtained from an ato-d converter, three instructions may be used. The first instruction produces à pulse which sets the converter counter to zero and starts the count. At the same time, the c.p.u. is set to a Hold mode, which prevents it from advancing in the program until the wait signal is removed. The wait signal is held by the status signal from the a-to-d converter. The second instruction reads data into the c.p.u., and the third instruction resets the latch set by the first instruction. Typical instructions to read an analogue signal from address 20 and to store it in the memory at location Q

80 WRITE 19,1 90 READ 20,Q 100 WRITE 19,0

where 19 is the address of the latch which starts the converter. In this example, which uses the circuit in Fig. 4, the least significant data line is coupled with address line 19 to operate the latch in two ways. If this is not done, two address lines must be used, which makes the data quoted in the write instruction irrelevant. This method is advantageous when surplus address lines are available.

External devices may be switched by latches with different addresses as shown in Fig. 4, or eight latches with the same address, connected to D0-D7, can output an 8-bit number. These can also be viewed as eight separate switchable lines. If reed relays are driven by the 74 logic which makes up the interface system, it is possible to control many types of plant.

An oil-fired boiler simulator for microprocessor control

This simple model illustrates sequential switching of equipment, monitoring of the plant by reading a digital number and taking appropriate action, reading of an analogue number via an a-to-d converter and taking action based upon its value, use of a software time delay after switching a device on and then verifying that the device is operating, printing pressure and temperature at predetermined intervals and, in

the event of major failure within the plant, closing down and locking out the plant followed by a print out of the failures and an audible alarm.

The boiler simulator comprises an induced draught fan and forced draught fan. When the starters are switched on, these fans gradually run up to speed so the fanrunning signal is subject to a delay. When the boiler is started, the fans must run for a while to purge the furnace before fuel is sprayed in.

A fuel pump, which must not be switched on unless the furnace has been purged, the fuel has been heated above the minimum temperature and the ignition has been switched on.

A flame detector. The flame must appear a short time after the fuel pump has been switched on and, if it does not appear, the boiler must be shut down. The microprocessor can be programmed so that a flame failure stops the fuel pump, purges the furnace and attempts to ignite the boiler again.

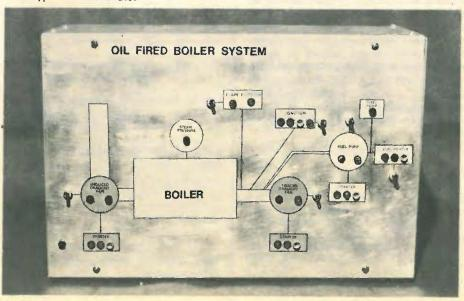
A fuel heater. This is easily switched on, but a check can be made by measuring the fuel temperature, switching on the heater, introducing a software delay, measuring

Prototype boiler simulator

the fuel temperature again and checking that the temperature has risen.

The logic, is 74 series throughout, does not provide latches in the simulator because they are part of the output ports of the microprocessor system. A logic 1 applied to the fan start input of Fig. 5 switches the starter l.e.ds from red to green. After a short delay the red l.e.d., which indicates that the fan has run up to speed, turns on and a logic 1 appears at the fan-running terminal. The delay must be allowed for by the software. This circuit can be used for both fans and for the fuel pump with a smaller capacitor to simulate the faster response. If the fan-failure switch is closed, the starter will operate but the fan will not run up to speed.

The a-to-d converter in Fig. 6 gives an output proportional to the fuel temperature. This output is between 00 and FF (0 and 255) and can be displayed as °C without scaling. Once the oil is alight, the ignition can be switched off. If the fuel pump stops, however, the flame will go out. Flame failure and ignition failure can be manually introduced at any time as shown in Fig. 7 and the program should cater for these eventualities.



WIRELESS WORLD FEBRUARY 1981

Digital noise filter

Simple design suitable for electronic clocks

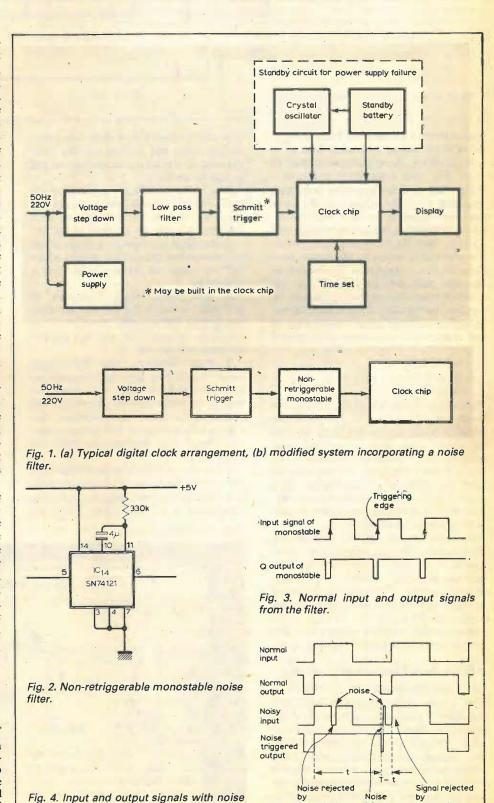
by P. A. F. Lam

Although I.s.i. techniques and mass production have produced reliable low cost digital clocks, the logic circuits are still susceptible to false triggering pulses from electrical noise and switching transients. A common solution to this problem is the addition of a carefully designed low-pass filter, but, in some applications, this does not always remove the problem. A more effective solution is the addition of a simple digital noise filter which can eliminate over 90% of all false trigger pulses.

A typical digital clock arrangement is shown in Fig. 1(a) and a modified circuit is illustrated in Fig. 1(b). The filter is based on a non-retriggerable monostable, shown in Fig. 2, whose time constant must be smaller than the period of the incoming pulses in Fig. 3. In most clocks i.cs, the time reference is derived from the mains frequency, therefore, T = 1/50s and t < 1/50s. Because the monostable is nontriggerable, the clock is immune to noise which occurs during the t period in Fig. 4. If a false pulse appears in the T-t region, the monostable is triggered but the next correct trigger pulse occurs within the new t range and is rejected. Therefore, the reference frequency is not changed and the phase error only lasts for one pulse. Clock accuracy can only be affected if a continuous stream of noise pulses occur during the T-t region in a time $T^1 \ge nT$ where n is (T/T-t)-1.

A longer period for t gives a higher noise immunity coefficient n but, usually, t cannot be longer than 95% of T due to the stability of the circuit. If this filter is to be used in a very noisy environment, the addition of an ordinary power-line filter will improve the performance. Application of this circuit is not limited to digital clocks because the design can be extended to any digital signal which has a periodic nature e.g., the synchronizing signal from a communication modem.

We have received from Plessey an application note on the use of the TDA 1085A phasecontrol i.c. in closed-loop systems with tacho frequency or voltage feedback. It is available from Plessey Semiconductors, Crowdy's Hill Estate, Kembrey Street, Swindon, Wilts SN2



Multiplex keying system for organs - 2

A practical solution to the wiring problem of multiple key contacts in pipe or electronic organs

by A. W. Critchley, Dipl.El., M.I.E.R.E.

TDM system reduces drudgery and cost of building an organ, whether pipe, electronic or hybrid. It permits a wide range of organ features, many hitherto unobtainable on electronic organs, allowing closer simulation of, pipe organs at a fraction of the cost. The principles can easily be adapted for microprocessor control at a much lower hardware cost and complexity.

As demultiplexers comprise not only a significant part of the electronics but also a source of complexity it obviously pays to use the extension principle, see part 1.

The various manual outputs come out of the pitch shift register at different times so they must be delayed to arrive at a common demultiplexer at the same time. So manual scan period delays are necessary when collecting the voice outputs for an extension organ, but not for the traditional

Mixture stops

These are normally found only on the large pipe organs and almost never on cinema organs. The principal reason is that they require two or more ranks of pipes for each stop. They have a peculiarity in that the notes sounded are always toward the top of the range, no matter which keys are played, to add brilliance. To achieve this the individual ranks break to lower notes as they come in turn to the top of the keyboard. These breaks occur at different places in the scale of the manual.

To be strictly musical these stops should key generators which are independent from the rest of the organ (and have no tremulant on them either) as the pitches are supposed to be true harmonics of the keyed pitches. This is really a question for argument amongst purists but the reasoning is that the multiple notes sounded generate beat frequencies which should be the same as the fundamental or other low harmonics of the keyed notes. With common generators this does not happen due to the deliberate mis-tuning of the even-tempered scale and the resulting beats are off tune.

For most purposes this does not matter too much as a pipe organ is full of mistuned beats at the best of times (the chorus effect) due to the many independent pipes - especially so when mixtures are likely to be used. In an electronic organ of one generator rank it is a different story. Still,

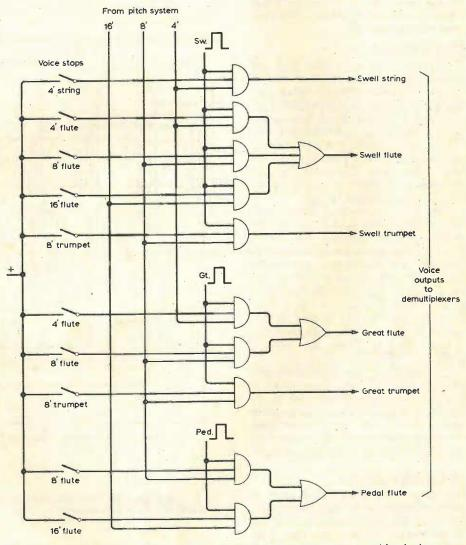


Fig. 7. Simplified pitch selection system for two-manual church organ, resulting in three demultiplexers instead of six.

any mixture is better than no mixture and it is simplicity to provide one with this system. The method is shown in Fig. 9 which shows how to generate a four-rank mixture stop as found on a large organ. This one is based on the one found on the choir manual of St Albans cathedral organ.

The range of notes played is from 45 to 92. The maximum pitch required from the generators is 11/3 ft but the maximum pitch relative to a key is 1/4 ft (for notes 1 to 12). The pitch shift register thus has to extend for five octaves beyond unison pitch in order to accommodate this mixture stop.

Composition of a four-rank mixture

Played Ranks Notes played 1 IF IN IV I

1-12 26 29 33 36 45-36 49-60 57-68 61-72 13-20 22 26 29 33 49-56 57-64 61-68 69-76 21-33 19 22 26 29 52-64 57-69 65-77 69-81 34-44 15 19 22 26 58-68 65-75 70-80 78-80 45-51 12 15 19 22 64-70 69-75 76-82 81-87 52-61 8 12 15 19 64-73 71-80 76-85 83-92

Timing

The unison pitch delay due to sub-octave coupling and 32ft pitch generation amounts to three octaves. With the five octaves required to generate up to ½ ft pitch for mixtures, eight octaves have to be added to the six for each keyboard scan to give clearance between keyboards. This results in a total of 14 octave pulses. It would be reasonable to settle for the good binary number of sixteen which then allows for a super-octave coupler (2ft pitch) if desired. A further keyboard scan period could be added to cater for other contact data such as stops, pistons, etc.

Sixteen octaves contains 192 pulses (keys). This is convenient as a suitable c.m.o.s. shift register contains 64 bits so that three packages would give the correct delay between manuals.

Demultiplexing

Conversion of the serial data back into parallel information to switch on and off the various pitches is performed in a demultiplexer consisting of a D-bistable per pitch and a decoder which sequentially clocks them, Fig. 10. The data inputs of all bistables are paralleled and each clock input receives one clock pulse per complete scan of the organ. The output data are therefore incremented in scan and faithfully follows the original keying.

There is unfortunately a practical problem with this arrangement in that the integrated circuits are packaged with separate data inputs and a common clock input. To overcome this, another shift register with taps at every stage is used to drive the data inputs sequentially whilst the clock input of the bistables receives a single clock pulse per scan. The clock input of the shift register is driven at the data pulse frequency. Fig. 11 shows the practical system.

The outputs of the bistables operate whatever form of keying circuit is to be used; a c.m.o.s. transmission gate is one possibility. A transistor interface would be used to drive a pipe organ magnet when the demultiplexer could be mounted on the pipe chest and thus save more wiring.

Automatic pedal

Pianists are sometimes called upon to amaze onlookers at an organ but are not able to perform adequately with their feet for the bass part of the music. Here is the answer!

The pedal department can be played from the lowest note only of whatever is being played on the manuals, usually the great manual. Due to the scanning process, the first note obtained from the manual is also the one of lowest frequency. The simple circuit of Fig. 12 obtains this note and ignores the rest. The input data sets an R-S latch which can be set only once by the input data if enabled by the great gating pulse. The resulting pulse is then shortened to obtain only the leading edge. This signal, together with a pulse occurring just before the great scanning period, reset a counter clocked at note rate. Its period is sufficient to place the output transition in the right place for the

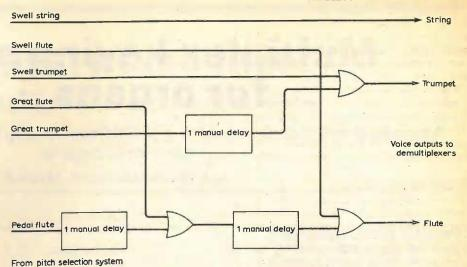


Fig. 8. Voice collection system for extension organs (simplified).

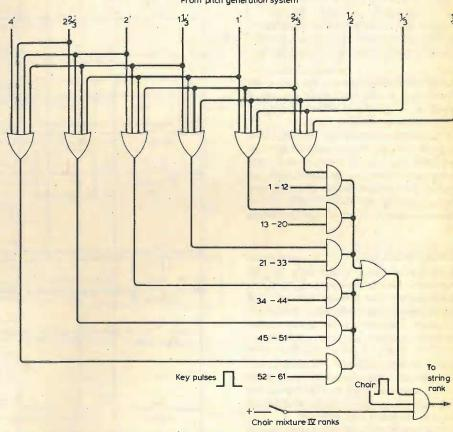


Fig. 9. How to generate a four-rank mixture stop as found on a large organ (based on St Albans Cathedral choir manual).

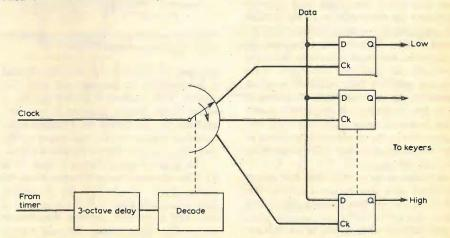


Fig. 10. Serial to parallel data conversion is achieved by a D-type bistable per pitch and a decoder to sequentially clock them.

WIRELESS WORLD FEBRUARY 1981

note to be played in the pedal scan time—
it must be less than one total scan. A Dbistable and nor-gate reduce the long pulse
from the counter to a one-note wide pulse
at this time.

The output signal could be further gated to prevent the pedals from being operated by high notes on the manual. It could also "break back" the pedal notes to the lowest octave whichever keys were being played if a variable shift register were also included.

Automatic melody

With a small organ it would be useful to be able to solo and accompany on the same manual without the bother and expense of second-touch keys or splitting the keyboard. This can be done by extracting the last, or highest, note from the keyboard in use and using it to operate some other keyboard or voice. It is the reverse of the automatic pedal system.

A counter with a period at least equal to the delay between the played note and the note to be played is clocked at the note rate. It is continually being reset by the input data from the manual so that the counter produces an output change at the correct time to activate the note to be played as a solo. To prevent continuous action, the reset-pedal is fed with a pulse which disables the counter after the time required to produce the output. If no notes are played, the counter will not then give a false result. A D-bistable and AND-gate convert the counter output back to a single note-wide pulse. Fig. 13.

For soloing on the same manual with a different voice, a complication arises in that the counter has to be reset just before that manual can operate. So to get the information to the voice demultiplexer requires that the counter have a delay to one total scan less one manual scan and the manual scan is made up with a shift register to render it coincident with the original note.

Percussive action

For bells, chimes and similar percussive effects, each note has only a short duration even though the key may be held on. It also has to operate whether or not other keys are held down on the same manual. This is achieved by digitally shortening each note in the serial data stream for a particular demultiplexer. One such circuit will work for all the notes on that demultiplexer. Each note has its own decay system as required for the voice effect which is part of the demultiplexer.

A suitable period for each note to operate is perhaps two scans of the organ (1/50 second, say) and the delay is provided by a shift register.

An AND gate cancels out any pulses after the two scan periods. The shift register must be clocked at note rate but the total delay has to be in increments of the total scan time to effect cancellation in the gate. This gives a long shift register, Fig. 14

One of these circuits can handle all the percussive requirements of the entire organ if the output is routed and gated by appropriate manual gating pulses. With

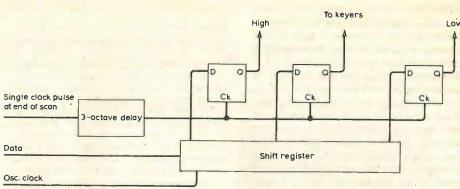


Fig. 11. Practical demultiplexer uses additional shift register to drive data inputs sequentially whilst the clock input of the bistables receives a single clock pulse per scan.

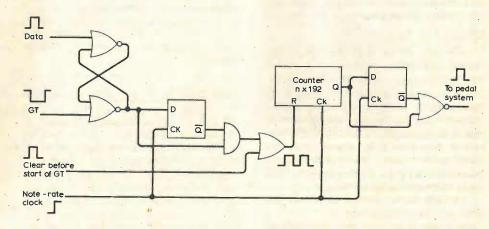


Fig. 12. Pedals can be played from the lowest note only of whatever is being played on the manuals.

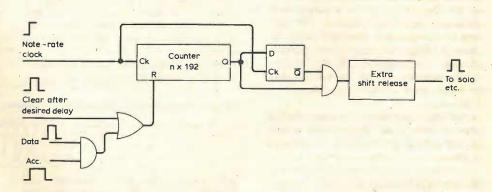


Fig. 13. Solo and accompaniment can be obtained from the same manual by extracting the highest note in use

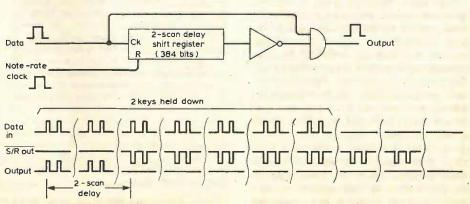


Fig. 14. For percussive effects each note has to be shortened to two scans of the organ. Delay is provided by a shift register.

further delays in increments of manual scan periods it can also provide pizzicato coupling between manuals. These delays already exist in the coupling system so that all that is required is some logic.

Pizzicato coupling can also be used to momentarily key in noise or harmonics in electronic organs in order to simulate starting tones or chiff in flute and diapason

As the percussion output ceases if the notes are held down, it follows that a pulse will occur every time any note is changed even if the rest are still down. This is very useful; it means that untuned percussion is possible merely by gating out each manual or pedal scan to a simple percussion effect generator without the need for a demultiplexer. This is not possible on theatre organs where the key contacts were simply paralleled to operate the "traps."

Microprocessor control and other possibilities

The multiplexing system is an ideal application for a microprocessor. It could be implemented with a good deal less hardware than indicated, but at a great cost in programming. Basically, the organ can be considered to be a large programmable memory source which is continually being altered by the player. A sequential scan can be generated by the microprocessor in 8-bit format instead of 12 and the data stored in a holding store.

All stops, couplers, keys, switches and other controls can also be read into the store which then contains all the data available. The program then consists of manipulating the contents en route to another output store according to the presence or absence of stops and couplers. For instance, to add an octave needs the microprocessor to look for available notes and then add 12 to their addresses. The output store can be read out in serial form or the data can be transferred in 8-bit bytes directly to the kevers.

The same hardware can cater for all types of organ and the specific details stored in programmable read-only memories.

Combination pistons can be included in the scanning process. The bigger organs have the facility of being able to couple them together in much the same way as the keys, e.g. to couple great and pedal pistons. In any case it would further reduce

Including a stitchable delay in the demultiplexer clock path, or in the data stream gives a method of transposing the pitch of the entire organ - something novel for a pipe organ. Extra pitches are desirable on the ends of the ranks though.

Synthetic stops are sometimes fitted to small extension organs and are intended to be used as solo voices. A typical one is the clarinet which is formed by keying three pitches of flute together - 8, 2²/₃, 13/5 ft. This is a form of coupling and can easily be done by this system. Another synthetic stop is the oboe formed from 4, 2²/₃ and 1³/₅ ft pitches of flute. Acoustical bass, although not musically satisfactory, can be obtained by keying a

Arthur W. Critchley is President of Crosspoint Video Limited of Scarborough, Ontario. He is a former committee member of the British Amateur Television Club and has contributed many articles to their magazine CQ-TV as well as to other magazines and Wireless World (Aug. 71).

His interest in organs is purely private, learning to play the church organ at the age of 14 in St Annes-on-Sea in Lancashire. Famous broadcasters on the cinema organ kindled his interest in this instrument and later on he became Minor's organist at a cinema in Uxbridge, playing for his own amusement. A life-long interest in the innards of organs led to several unfinished electronic organs - whoever finishes one of these projects! They must surely have the highest mortality rate of any home construction project. Presently he is building a three-manual entertainment type of organ with all the effects and second touch which embodies the principles outlined in

pedal flute at 16 and 102/3 ft. Chimes are obtained by using 62/5, 4, 22/3 and 2 ft pitches of flute with a decay. A two-octave range is usual.

The data stream can be displayed on an oscilloscope to represent the organ keyboard layout. The trace is triggered at the manual reptition rate and the manual gating pulses used to add different amounts of s.c. to the data to separate the traces. Each black key can be decoded to lift up the traces more than for a white key. This results in a fair representation of the keyboards.

It is possible to store the data in a memory - perhaps as a way of learning chords. The memory could even drive I.e.ds situated over each key for teaching

The scanning process could conceivably be used to generate automatic arpeggios.

Finally, the organ could be played automatically from the memory - shades of yesteryear with player pianos and organs. Sooner or later somebody reinvents a good

Glossary

Stops are controls which select either the kind of sound or the manner in which keys may be coupled together. May be a form of rocker switch or drawstop types. Either kind might be electrically operated by solenoids for combination selections.

Manuals (keyboards) have various names according to the type or organ; accompaniment, choir, swell, great, solo, orchestral, echo are typical.

Ranks, complete scale of pipes or other genera-

Magnets, solenoids which control the air feed to

Couplers, stops which enable keys to be joined so that one key can also do the job of another, but not in reverse.

Unison, normal pitch of the keys, also known as

Mutation, pitch which is not octavely related, e.g. 22/3ft.

Mixture, stops play several high-pitched notes for every key to add brilliance.

Second touch, keying a second set of contacts by pressing a bit harder on the keys or stops, used in cinema organs to permit the playing of a melody and accompaniment on the same manual, usually by one hand!

Octave, twice the frequency, Sub-octave half

Tenor-C, the C below middle C or the second C up from the bottom.

Chiff, splitting sound that some flutes make when they start up.

Voice, kind of sound a rank of pipes makes, e.g. a trumpet.

Pitch, frequency of a note. Refers to the length of an open-ended pipe for the lowest note on the keyboard which is 8ft long. An octave up would be half as long at 4ft, and so on.

Diatonic scale, doh, ray, me, etc., the white notes only if doh is C.

Fifth, five-note spacing in the diatonic scale e.g. Gand C.

Hi-Fi Choice No. 20 - Cartridges and Headphones, by Martin Colloms, is the latest in this very useful series of guides to the choice of audio equipment. It follows the familiar form of a long introduction for both technical and non-technical readers, preceding a large number of test reports and data charts, buying recommendations and comparison charts on cartridges and accessories, the same procedure being followed for headphones. Clearly, the reviews themselves are an extremely useful guide to potential buyers of this type of device, which is not easily understood by the layman, the information otherwise being tediously culled from a large number of audio magazines, if it exists at all, but perhaps the most helpful parts of these books are the introductions. There have been many attempts to explain the finer points of audio devices to the general public, but these are models of clarity.

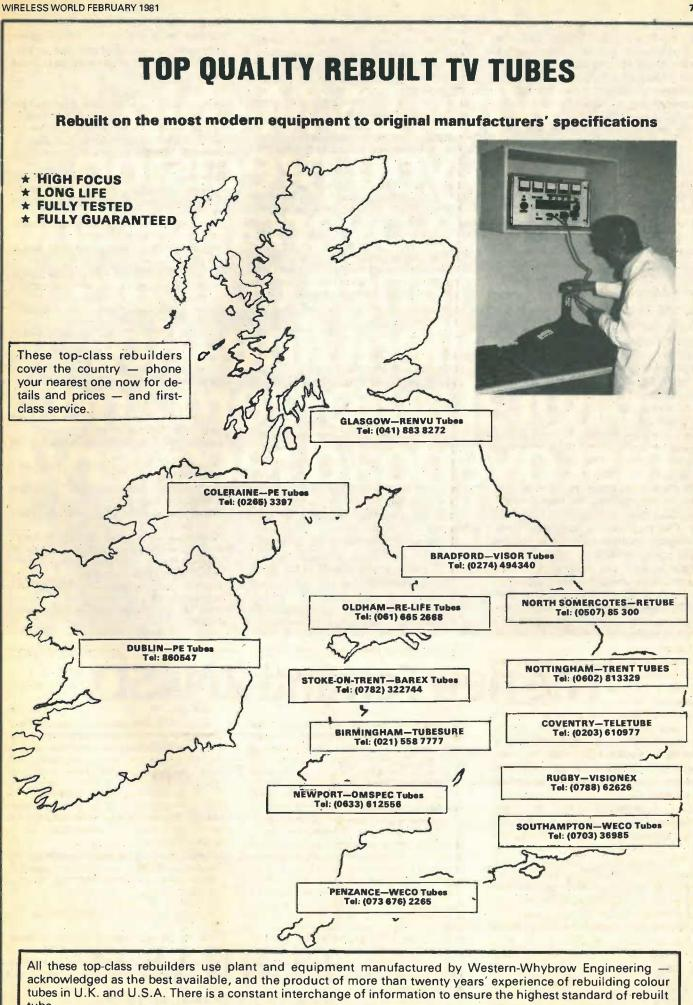
Hi-Fi Choice No. 20 costs £2.00 in paperback, is published by Sportscene and is available from booksellers.

Communicating with Microcomputers, by Ian H. Witten, is a layman's introduction to

methods of relating humans and microcomputers. It begins with some general talk on the subject of what micros are and what they can do, establishing the level of subsequent treatment and explaining some of the terms to be used later in the book. Communication within the micro itself - buses and bus control - is then examined with a view to providing a sound base for the ensuing descriptions of input and output man/machine interface equipment keyboards and v.d.us, for example,

Later sections of the book are concerned with the technology of graphics displays and their control, and with the ways in which a microcomputer can be induced to speak. Throughout, the processor is considered as a component in a system, and programming is not dealt with at all.

Dr. Witten was, until recently, at the Man/-Machine Systems Laboratory of the University of Essex, and has contributed several articles to Wireless World on the subjects covered in this book. The publishers are Academic Press Inc (London) Ltd, 24-28 Oval Road, London NW1 7DX, and the book costs £8.80 in hardback (£4.95 in paperback).

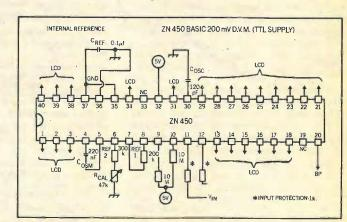


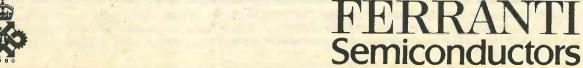
The new Ferranti ZN450.


It also has all the usual features that you expect in a 3½ digit DVM IC-200 mV full-scale reading, direct drive of a liquid crystal display, differential inputs, on-chip clock, low power operation over a wide supply voltage range with no external active components.

The ZN450 is ideal for digital voltmeters, panel meters, thermometers, multimeters and many other applications.

Send for data sheet to: IC Marketing, Ferranti Electronics Limited. Fields New Road, Chadderton, Oldham, OL9 8NP. Telephone: 061-624 0515 Telex: 668038







WIRELESS WORLD FEBRUARY 1981

Tellegen's theorem - some applications

Encounters with a powerful network tool

by Harry E. Stockman

Although Tellegen's theorem is a really basic network theorem, implying as it does a re-statement of the law of energy conservation in networks, it is not very well known to electronics engineers. This article first introduces the original formulation of the theorem in terms of energy and power, then discusses an immittance version of it, written for driven networks with storage elements, and finally gives some examples of its application to practical linear

Tellegen's theorem is one of the most basic network theorems ever formulated, since it implies a re-statement of the law of energy conservation as applied to networks. 1,2 It offers a highly useful method for analysis of electrical systems. In mathematical shorthand, the fundamental message of the theorem may simply be stated as $\Sigma ivt=0$, where i is current, v voltage, and t time. The prerequisites for the use of the theorem are knowledge of the network topology, and Kirchhoff's laws. In some instances and special cases one need not even know the network topology so long as certain mathematical relations pertaining to the network are known. Typically, Kirchhoff's voltage-sum law and Tellegen's theorem together imply Kirchhoff's current-sum law, and the latter plus Tellegen's theorem imply Kirchhoff's voltage-

The very general nature of Tellegen's theorem is evident from the fact that it holds for non-linear as well as linear networks, whether time-variant or time-invariant. It holds for the periodic steady state as well as for transients, and for reciprocal as well as non-reciprocal networks. With reference to transients, we should not be surprised to find that among the many things that can be arbitrary belong also the initial conditions. The excitation of the system can be almost anything, with one or more driving sources, in any mixture of coherent, incoherent, and random sources. The system can be driven in the steady state, periodic steady state, or transient state, with exponential and sine-wave drive common cases. In spite of all these remarkable features the theorem is not well known, or rather, it has remained quite unknown to the practical engineer up towards the end of the 1970 decade. The reason for this is the stark simplicity of the theorem, its appearance of being self-evident. In numerous applications it is simply taken for granted.

In this short article we shall stay away from any and all proofs of Tellegen's theorem. The reader interested in such proofs may consult ref. 2, which proceeds to show how Tellegen's theorem may be used to derive or prove other theorems. Virtually, there is no end to the number of theorems derivable from Tellegen's theorem. The following quotation from ref. 2 is timely: "There is hardly a basic network theorem that cannot be proved by invoking Tellegen's theorem". A few typical cases are Heaviside's transient theorem, Van der Pol's transient theorem, the reciprocity theorem, and the reactance theorem. The last two are well known. Heaviside's transient theorem deals with energy supplied during transients in non-linear networks, and Van der Pol's transient theorem pertains to excess electric energy over magnetic energy in a CLR one-port, excited by direct voltage. Actually, when we are using Tellegen's theorem, we are inclined to automatically involve other theorems, and indeed we shall find this to be true in the following.

Tellegen's theorem implies that the energy entering the system equals that leaving it, some of the departing energy often being changed into other forms of energy. We may write a basic power relation for resistive networks in the simple

Here P_{in} includes the power contributed by existing dependent sources, if any, the sign of the term being decided by the relative direction of the current and voltage that applies to each dependent source. These sources, so common in today's transistor devices and i.cs, are here of the simple kind ki(s) or kv(s), in complex notation kI and kV. The proportionality constant k may also be complex. In the following application examples we shall limit ourselves to linear networks.

Reducing to immittance

In his theorem formulation, Tellegen employs current-voltage products, thus dealing with power, readily extended to energy. Accordingly, he achieves an elegant treatment, independent of the precise form of the network, its number of meshes and nodes. In communications and electronics, however, many energized networks are inherently of single-mesh or single node-pair form, or can with a

reasonable amount of work be turned into one or the other of these two forms. Some interesting possibilities now evolve. If, in a given power relation such as equation (1), we divide out the common variable (current in a mesh, voltage in a node pair), one of Kirchhoff's laws results. If we carry out the same division a second time, an immittance (admittance or impedance) summation obtains, still governed by Tellegen's theorem. While our reduction from power to immittance scarcely requires a theorem of its own, such a theorem has nevertheless been published.3 Written for driven networks with storage elements, the immittance theorem takes the general form

$$\sum [Y(s) \text{ or } Z(s)] = 0 \tag{2}$$

Note that this formula is restricted to single mesh and single node-pair networks. Like its parent theorem, the immittance theorem holds true whether the network is stable or brought to the point of instability. The summation always yields a zero with (2) providing an identity. This matter will be clarified in a following example. With reference to (2) it goes without saying that all sources must be converted to immittance by an application of the compensation theorem. Currents and voltages are automatically eliminated.

One important field of application for the original theorem as well as its immittance version is that of checking already obtained solutions to network problems. Such checking may involve considerable labour, however, particularly for algebraic solutions. On the other hand, since the Tellegen theorem solution may differ considerably from more common solution methods, the mathematical tool Tellegen has given us is highly useful for checking

As a first application example, consider the simple operational amplifier in Fig. 1, identified by the following formulas

$$A_{s} = \frac{V_{2}}{E} = \frac{aR_{L}}{r_{o} + (1 + ab)R_{L}}$$
 (3)

$$R_{OUT} = \frac{r_o}{1 + ab} \tag{4}$$

Here A_s is the system amplification, R_{OUT} the system output resistance, ro the inherent amplifier output resistance, R_L the load resistance, and a and b initially constants. The voltage aV_1 marks a dependent source. Let us dwell for a moment on the derivation of (4). Perhaps the most basic

procedure for that purpose, when the network is given with or without dependent sources, is to make use of the applied source method. We apply the voltage V_o to the output port, determine the ensuing current I_o into the network, and then form the quotient V_o/I_o , which is R_{OUT} .

As another alternative, we may for a moment go back to the time when Thévenin's and Norton's theorems were combined into a single theorem.4 This theorem formulation strongly brought out the idea, already in practical use, to write the output immittance as a consequence of the Thévenin and the Norton equivalents, existing simultaneously. The procedure is specifically described by the Thévenin-Norton dependent-source theorem, this being one of the names under which this theorem appears.⁵ If the driving sources in the two network equivalents under discussion are E^* and I^* , the quotient E^*/I^* simply depicts the output impedance, and this is true whether or not the network contains dependent sources.

The starting point for the application of this theorem may be either the given network, or its transfer function, which in our example is (3). Thus (4) is actually included in (3). This entire procedure of deriving the Thévenin generator and the Norton generator from the transfer function is specifically spelled out in a highly time-saving theorem called the equivalent generator theorem.^{6,7,8,9} Its time-saving feature stems from the fact that the output immittance is determined in quite a different manner, and if the output immittance is all we want, the parent theorem degenerates into the output immittance theorem.⁹ This theorem clearly verifies that indeed (4) is contained in (3), and in such an obvious way that in most network problems the output immittance can be read off directly without the need for any calculations whatsoever.

With reference to our example, with (3) the proper transfer function, the theorem simply states that the output resistance is the denominator, less the term that describes the load resistance. Of the methods discussed above, this is by far the quickest one, and, like the other two methods, it holds whether or not the network contains dependent sources. But to use this theorem, we must have access to the transfer function in (3).

Practical example

Above we have given particular consideration to output immittance because we wish to make this quantity a key issue in our application of Tellegen's theorem. The network in Fig. 1 is a stable system, in fact, a negative-feedback system, for which Tellegen's theorem, as given by (2), simply takes the form $\Sigma r = 0$. In summing up the resistance around the mesh we are using the immittance theorem, and as we find the sum to be zero, we obtain the identity 0=0. However, the interested reader may instead use power, following the formulation of Tellegen's theorem, and certify that the net result is precisely the same identity 0=0.

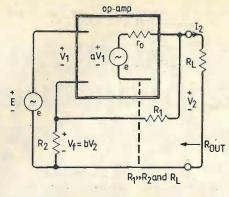


Fig. 1. Simple operational amplifier with negative-feedback voltage V_f=bV₂ and dependent source aV₁.

The steps in using the immittance theorem are as follows. First we apply the compensation theorem to the source aV_1 to turn it into resistance, then sum up all resistance, writing

$$-\frac{aV_1}{I_2} + r_o + R_L = 0$$

The first term here represents a negative resistance. Eliminating all variables with the aid of the relations $V_1 = (E - bV_2)$ and $V_2/I_2 = R_L$, and using V_2/E from (3), we quickly find the identity 0 = 0.

Knowing that Tellegen's theorem is extremely general, we have the right to expect that the mathematical reasoning above would remain the same if the network instead had positive feedback. The switch from degeneration to regeneration can be accomplished simply by a change of the sign for b. Specifically, then, we conclude that the identify is independent of the sign of b. The reader can easily verify that this is the case. If we keep increasing the regeneration in a practical amplifier system, a point will be reached where we must accept non-linearity, and thus give up the use of a linear network theory approach. In theoretical work, however, we have the right to assume that the system remains linear up to the "takeoff" point, the point of instability. We cannot proceed beyond this point with linear network theory, but Tellegen's theorem is equally valid after surges and oscillations have commenced. This observation is an important one.

Returning to our application example, we shall now claim that the previous result of an obtained identity holds true even when the system becomes unstable. As the network attains self-excitation, it maintains currents and voltages although there is no applied signal voltage, and with $V_1 = b_c V_2$, our summation takes the form

$$-ab_cR_L + r_o + R_L = 0 ag{6}$$

where b_c is the critical value of b. Solving for b_c , we obtain

$$b_c = \frac{r_o + R_L}{aR_L}$$

Turning this around and claiming that we have available the information of b_c in (7), we can quickly establish the significant identity 0 = 0 by inserting b_c in (6). In the

above examination of the network, we arrived at a summation that gave zero. The same result obtains if we instead work from the transfer function in (3) and insert $-b_c$ from (7) in its denominator.

Stability considerations

If our aim is to establish the stability conditions for a network in general, starting from the network, the above discussion shows that the summation of power, or, in the simplified case, immittance, will provide the answer. In the many cases where the pertinent information is given by formula similar to (3) and (4), with the network either known or unknown, Tellegen's theorem guides us, however, to a much more direct and time-saving procedure. We are already familiar with the determination of the stability conditions by setting the denominator in transfer functions like (3) equal to zero. We shall now find that in cases where the only available information is a port termination formula like (4), Tellegen's theorem again gives us the stability conditions, and in a most direct way.

While Tellegen did not present his theorem as a stability criterion, it nevertheless contributes this information, and indeed, in certain applications, it provides an excellent and time-saving stability criterion. In his original theorem formulation, employing power, Tellegen implies that, unless the power in a port load "sees" itself inside the port with the opposite sign in the power summation, the system is not lossless. In the simplified case of a single mesh or a single node pair, the corresponding statement is that unless the load immittance "sees" itself inside the port with the opposite sign in the immittance summation, the system is not lossless. In terms of the immittance theorem, and with reference to our example, the consequence of this reasoning is the simple stability crite-

$$R_{OUT} = \frac{r_0}{1 - ab_c} = -R_L$$

which directly gives b_c in (7). On the other hand, (8) is the direct result when the transfer function denominator ($R_{OUT} + R_L$) is set equal to zero. The point is that the transfer function may be unknown, but a formula for the port output immittance is known.

In passing, we shall make use of at least one other method for determination of the stability conditions in the given example, the popular Barkhausen criterion $H_cA = 1$. In our example, the feedback transfer function is $H_c = b_c$, and A is obtained from (3) with b = 0. We find that $b_c A = 1$, solved for b_c , yields (7).

If we go the route of (8) to find the stability conditions, we must know the output immitance. Our entire problem may simply be to determine this immittance. We have already learned how to do this when the proper transfer function is known, but now let us instead assume that it is the network that is known. Equation (8) then hints a very direct method of determining output immittance from a given network. We must find the ratio of r_0 to (1)

WIRELESS WORLD FEBRUARY 1981

-ab) whatever value b has up to the value b_c , but certainly R_L must not appear in our calculation although clearly R_L controls the mesh current. However, in the very specific case of $R_L = -R_{OUT}$, we don't mind that R_L appears in our derivation. This is the key to the procedure, Tellegen's lossless condition gives us the mathematical tool we must have. We simply terminate the port in $-R_{OUT}$ instead of R_L , and employ the compensation theorem to turn the source into a resistance. R_{OUT} solved from the ensuing immittance equation is then our answer.

This method is described by a new theorem called the image output immittance theorem, and it gives the answer in shorter time than the application of the applied source method would. The procedure we follow to apply this new theorem to our network in Fig. 1 is first to replace R_L by $-R_{OUT}$, then to use the compensation theorem to turn the source aV_1 into a resistance, and finally to make use of the relation $V_2/I_2 = -R_{OUT}$, so as to secure the all-resistance summation

$$-ab(-R_{OUT}) + r_o - R_{OUT} = 0 (9)$$

Solving here for R_{OUT} we obtain (4) for the case of regeneration. If we instead enter $V_1 = -bV_2$, the result is (4) for degeneration; the case the formula represents.

Second example

Some of our basic thinking in the above discussion will now be applied to the amplifier network in Fig. 2, which contains storage elements both inside the amplifier and in the load. The source μE is related to the driving voltage E while the dependent source μKV signifies positive feedback. Complex notation is used in the figure, and corresponding symbols in the text should be taken as complex quantities. The transfer function and the output impedance are known and are, with $s=j\omega$ and $(sL+R+R\omega+1/sC')=Z$,

$$A_s = \frac{V}{E} = \frac{\mu Z_L}{(1 - \mu K)Z_L + Z}$$

$$Z_{OUT} = \frac{Z}{1 - \mu K}$$

Here R' is contributed by the Cg-combination as a series resistance, and C' is the ensuing series capacitance. From now on we shall consider the network as forming a single mesh. As in the previous example, (11) is instantly read off from (10) with the aid of the output immittance theorem. In accordance with Tellegen's theorem, the sum of all power around the mesh is zero. If the reader works this out as an exercise, he shall find that the identity 0 = 0 indeed obtains. We shall here limit ourselves to the use of the immittance theorem, writing

$$-\frac{\mu E}{I} - \frac{\mu KV}{I} + Z + Z_L = 0$$

With $V/I = Z_L$ and E/V obtained from (10), we quickly find that the identity 0=0 obtains. Thus if (10) had been the result of some solution, the writing of (12) would have been the way we invoke Tellegen's theorem for checking purpose in this parti-

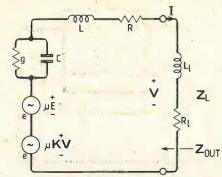


Fig. 2. Linear network to be turned into a single mesh. The calculation results are checked with Tellegen's theorem and the immittance theorem.

cular case. On the other hand, if instead the immittance theorem was used to secure an initial solution, then we simply leave V/E in, and, solving for this quantity in (12), obtain the answer in (10).

Guided by the above applications, we can now formulate the immittance theorem as follows:

For a linear single-node-pair or singlemesh energized network, Kirchhoff's current-sum law, respectively voltagesum law, divided by the common variable, yields

$\Sigma[Y(s) \text{ or } Z(s)] = 0$

For K the feedback variable, we set the denominator of (10) equal to zero to find the stability conditions, or, we set (11) equal to $-Z_L$, obtaining

$$K_c = \frac{Z + Z_L}{\mu Z_L}$$

where K_c is the critical value of K. If instead (10) and (11) had been unknown, but the network given, a summation of all impedance around the mesh, with the sum equal to zero, would have given the same answer for K_c .

Using the image output immittance theorem to obtain Z_{OUT} from the network, we first replace Z_L by $-Z_{OUT}$ and then sum up as follows, using the compensation theorem and reading off V/I as $-R_{OUT}$,

$$\mu K Z_{OUT} + Z - Z_{OUT} = 0 \tag{14}$$

from which the answer in (11) obtains directly. Precisely the same procedure, with proper attention to signs, would give the correct answer for negative feedback. The image output immittance theorem is therefore general, and is often the quickest way available when we wish to determine the output immittance of a given network, not known by given formulas. The theorem may be formulated as follows:

For a linear active network with an output port at which the network forms a single node-pair or a single mesh, the output immittance is the locking-in immittance when the driving source is removed and the load immittance replaced by the image of the looking-in immittance with a negative sign.

In conclusion it should be mentioned that readers concerned with the checking of already obtained solutions might also consider the superposition theorem since it gives solutions of a different kind. For this theorem to apply to networks with dependent sources, these sources must be entered with the values they have in the undisturbed network.

The above discussion confronts us with Tellegen's theorem from only a few avenues of approach, with examples chosen from among those which may be of common interest to people working with networks. Nevertheless, we have touched upon only a few possible exploitations. That the power of this theorem goes far beyond networks is perhaps evident if we realize that Kirchhoff's laws are merely approximations under specified conditions of two of Maxwell's equations. These two may be referred to as the curl-H and curl-E equations. Specifically, if we use the curl equations, invoking certain manipulations and writing a power equation that covers the total volume of the radiating system, the mathematical relation is in effect the same as that resulting from an application of Tellegen's theorem. In view of this tiein with Maxwell's equations, we should not be surprised to find that if we have a charge flying by a conductor, inducing a current in it, the ensuing network analogue can be proven by means of Tellegen's theorem. If instead the charge stands still and the conductor flies by at arbitrary velocity, we become concerned with the message of Einstein's relativity theory. In the macroscopic world, then, Tellegen's theorem still holds, as properly modified by relativity theory. Dr Tellegen has given us an extremely powerful mathematical tool that deserves vastly increased use over what it enjoys presently.

References

1. Tellegen B. D. H., "A general network theorem with applications", Philips Research Report No. 7, R 195, pp. 259-269, August 1952.

2. Penfield P. Jr., Spence R., Duinker S., "Tellegen's theorem and electrical networks", Research Monograph No. 58, The M.I.T. Press, Cambridge, Mass. and London, England, 1970.

3. Stockman H. E., "The theorem Book, Sercolab 1977. By the same author:

4. "Output impedance theorem", Wireless Engineer, Vol. 31, No. 3, March 1954.

5. "Scientific models for experimenters", Sercolab, 1976.

6. "Thevenin and Norton", Wireless World, Vol. 70, No. 6, June 1964.

7. "Transistor and diode network problems and solutions", Hayden, 1967.

8. "Thevenin, Norton, and dependent sources", Wireless World, Vol. 82, No. 1490, October 1976.

9. "Time-saving network calculations", Sercolab, 1954.

10. "Stability and Tellegen's theorem", IEEE Circuits and Systems Magazine, Vol. 1, No. 3,

www.americanradiohistory.co

MEW PRODUC

10MHz oscilloscope

The Scopex 14D10 is a 10MHz, dual-trace oscilloscope which supersedes the company's 4D10B. The 10 × 8cm display and associated controls have been moved to the left of the front panel and the two input channels to the middle. All the function switches are pushbutton and are in line across the lower half of the front panel. The trigger control has been replaced by a potentiometer and a ± push-button switch to give the ability to trigger positive and negative edges of pulse trains without re-adjustment.

Sensitivity of both channels is 2mV/cm to 10V/cm in the internationally approved 1-2-5 sequence. Timebase speed ranges from 100ms/cm to 1µs/cm, with the option of ×5 expansion to give 200ns/cm. Add and invert facilities enable computer service engineers to align floppy disc drives and other computer peripheral devices.

The conventional power supply has been replaced by a switchedmode version and this has reduced the weight of the instrument to 5kg. The price of £230.00 plus v.a.t. includes two high-impedance probes, carriage (UK mainland) and the manufacturer's one-year guarantee. Scopex Instruments Ltd, Pixmore Avenue, Letchworth Herts SG6 1JJ.


WW301

Resistance meter

Digital readout of resistance in the range 10⁻⁴ up to 10¹⁴ ohms is the main feature of the Milli-TO resistance measuring instrument from Cropice Ltd. Low resistance measurements can be made in one of seven ranges from $0.1 \text{m}\Omega$ to 200kΩ. The d.c. test voltage across the sample reaches a maximum of 500mV at a reading of 2000 digits but is limited to 750mV if the wrong range is selected. For very low resistances, four-terminal measurements can be made (using the Kelvin principle) to avoid difficulties which may arise from test lead resistances. High-resistance measurements from 50kΩ to $2\times10^{14}\Omega$ are covered in seven ranges. The 10V, 100V or 500V test-voltage is selected by push buttons. Capacitor and cable dielectric measurements can be made accurately as the ripple of the test voltage is less than 200µV at 1Hz. The test voltage current is limited to 3mA for safety reasons. The Milli-TO is said to be easy to use | WW303



WW301



WW302



and an optional b.c.d. data output with digital adjustable limit control allows the instrument to be used for 'go/no-go' applications in production processes. A 31/2 digit 15mm l.e.d. and separate exponent display are used for the readout. Cropico Ltd, Hampton Rd, Croydon CR9 2RU.

WW302

Printer/plotter

One of the first of a new generation of printers, the 'intelligent' printer/plotter, has recently been announced by Roxburgh Printers Ltd. The features of the X80SP needle printer include three character generators (one of which is fully programmable), bi-directional printing and paper feed, 8×8 matrix, horizontal and vertical tabs, selectable print direction in steps of 45 degrees, programmable line spacing, start/finish of print at any point and 80/96 chars. per line. For plotting, graphics and images, the X80SP has: X and Y, vector, rectangle and ellipse generators, single dot control, digitizer output, eight automatic centring symbols and recognizes pen up/down instructions. Various versions are available with interfaces for the PET, Apple II, Centronics parallel and RS232/20mA, 50 to 9600 baud. The plot accuracy is 0.1mm horizontal, 0.2mm vertical and the speed is 100ch/s. Measurements of the printer are $49.5 \times 31 \times 14.5$ cm and the cost per unit is £840 for the version with RS232 interface and £795 for other versions. Roxburgh Printers Ltd, 22 Winchelsea Rd, Rye, E. Sussex TN31 7BR.

WW303

High-temperature regulator

Designed mainly with high-temperature environments in mind, the Teledyne Philbrick 2115 15V hybrid regulator will provide up to 50mA of current at temperatures of up to 275°C. Output voltage variation with temperature is 0.5V from +25 to +275°C and a line regulation of ±10mV is also specified for the 16V minimum and 25V maximum supply voltages. For loads of from 15 to 50mA the regulation is also specified as ±10mV and ±20mV for 5mA and upwards. The hermetically sealed package of the 2115 measures $1.15 \times 0.75 \times$ 0.23ins. Technical Selling Services, Unit 5, Brunel Gate, West Portway Ind. Est, Andover, Hants.

WW304

Voltage standard

High-resolution d.v.ms, multimeters and a-to-d converters can be calibrated using the transportable Transcell-II d.c. reference calibrator made by Standard Reference Laboratories and marketed by Lyons Instruments. Two outputs are provided: the working voltage of 10.00000V with a source impedance of less than 100Ω and a stability error of 10p.p.m./year if untrimmed, and the prime reference output of 6.3V which is calibrated to 2p.p.m. and has a stability error of 10p.p.m./year. The 10V reference can supply currents of up to 2mA and can be corrected at any time using the 6.3V reference. Both outputs are said to be predictable to within 1p.p.m./1000hrs. Internal rechargeable batteries provide up to 75 operating hours. Lyons Instruments Ltd, Hoddeson, Herts.

WW305

Fibre-optic dual cable

Dual channel fibre-optic cables with optional, factory-fitted connectors are available from Hewlett-Packard Ltd in lengths of from one to 1000 metres. The HFBR-3100 duplex optical cables consist of two single-fibre cables extruded together and surrounded by a common black polyurethane sheath. A tracer is provided along one of the two sections to enable identification and the cable can easily be split into two parts for convenience where the termination sockets are placed some distance from each other. These flame-retardent cables measure 6.35×3mm, weigh 17g/m and cost around £2.67 per metre, with an extra cost of £106.92 for factory fitting and testing of four connectors. HFBR-3100 cables are compatible with the HFBR-1001, HFBR-1002 and HFBR-2001 transmitter and receiver modules. Hewlett-Packard Ltd, King Street Lane, Winnersh, Wokingham, Berks RG11 5AR.

WW306

WW307


S.a.w. delay line

When used in compressive receiver

applications, 250MHz of bandwidth can be analysed in 0.25 us with a frequency resolution of 4MHz using the DS 1313 dispersive s.a.w. delay line from Signal Technology Ltd. A centre frequency of 750MHz, a bandwidth of 500MHz, a dispersion time of 0.5µs and a 1000MHz/us 'down-chirp' sweep rate are some of the specifications quoted for the device. The DS1313 is manufactured on lithium-niobate substrate and housed in a four lead solid based TO-5 package for use in compressive receivers and spectrum analysers. Signal Technology Ltd, Cheney Manor, Swindon, Wiltshire SN2 2PJ.



WW305



WW306



WW308

I.f. filters

Small if filters for broadcast and communications receivers have been introduced to the market by Ambit International. Toko manufacture the filters, of which there are three basic types: the CFL ceramic a.m.-i.f. filter, the CFM lowprofile mechanical filter with which a selectivity equivalent to three conventional single tuned i.f. transformers can be obtained in the range 450 to 530MHz, and the CFSKM ceramic f.m.-i.f. filter which features a low temperature coefficient. Two bandwidth types are available in the CFSKM series - the CFSKM1 has 280kHz bandwidth and the CFSKM2 has 230kHz. The CFL filters are available for the range 450 to 470kHz with a nominal 8kHz bandwidth (-6dB). Ambit International, 200 North Service Rd, Brentwood, Essex CM14 4SG.

WW308

Prestel adaptor

An adaptor costing under £200 that will turn a standard colour or monochrome tv set into a Prestel terminal is marketed by Zycor Ltd. The Teledek 2000 requires connexion to a tv set via the aerial socket, to a standard telephone network jack-socket and to the mains supply. Approval for the unit has been obtained from the Post Office, and it complies with issue six of the Prestel Terminal specifications. Information selection is via a 16-key infrared remote-control pad, supplied with the terminal, which can operate at distances of 9 metres from the terminal. A wired full alphanumeric keyboard can be supplied for an extra £50. Sockets are provided for connexion to a printer, to a tape-recorder for recording and re-displaying information, and to a ty monitor or a tv set with direct r.g.b. inputs. Dimensions of the 2000 are 408×214×89mm. The mains supply voltage requirement and r.f. modulator are adjustable internally as the unit has been designed with export in mind. Zycor Ltd, 33 Fortress Rd, London NW5 1AD.

Wideband op-amp

An op-amp with a gain bandwidth product of 1.5GHz and a slew rate of ±800V/µs is made by Analog Systems and distributed by Pascall Electronics Ltd. Some of the applications for which this bipolar monolithic i.c., the MA-207, can be used are video, ultrasonic and pulse amplifiers and high speed cable drivers. Untrimmed, the input offset voltage of the device is 1mV and the input noise voltage 2nVVHz. The output current, based on a ±2V output swing, is 200mA maximum and power dissipation is 600mW maximum. The 207 is housed in a standard 14-pin d.i.l. package, costing £20.31 per unit and £13.53 in 100 up quantities. Pascall Electronics Ltd, Hawke House, Green St, Sunbury-on-Thames, Middx TW16 6RA. WW310

V.m.o.s.f.e.ts

Plastic TO-273 packaged v.m.o.s. power f.e.ts with a low-price have been developed by Siliconix. The VK1010 and VK1011 are capable of handling peak currents of up to 1A and have maximum blocking voltages of 100V and 30V respectively. Power dissipation is 1W in free air at 25°C. The devices feature five nanosecond switching times and will interface directly with t.t.l. or c.m.o.s. logic. For 100 up quantities the VK1010 costs 53p and the 1011 costs 43p. Siliconix Ltd, Morriston, Swansea SA6 6NE.

WW311

16K static r.a.m.

This 16K × 1 bit fully static r.a.m. features 50ns maximum address access and read cycle times and 660mW max. active state power consumption. The IMS1400 v.l.s.i. r.a.m., manufactured by Inmos, runs from a single 5V power supply and its i/os are all t.t.l. compatible. One of the 20 pins on the 0.3in d.i.l. package is a 'chip enable' input which can be used to place the device in standby mode to reduce consumption to 110mW. IMS1400 is at present only available in sample quantities but full availability is expected within the next three months. Inmos, Whitefriars, Lewins Mead, Bristol BS1 2NP.

SIDEBANDS Wixer

Bourgeois ballistics

There has never been a better time for the d.i.y. enthusiast. Employing tradesmen to come and poke about in your house or on your car gets more ruinous by the day, and the results are very often little better than could be achieved by a troop of monkeys with a talent for social advancement. Runof-the-mill joinery, bricklaying, plumbing and painting need hold no terrors for the averagely dextrous and even those of us with a full set of ten thumbs usually win through in the end. You can often obtain a lot of quiet pleasure, too, from a well-decorated sitting-room or a nicely finished set of bookshelves.

There has always been a feeling of cosiness, for me, in all these d.i.y. magazines. The same old subjects appear every year: loft insulation in November, swimming pools in May. It's astonishing the things some people will attempt, but I doubt that many folk would consider a project I've just seen on a press handout, here on my desk - a do-it-yourself bullet-proofing kit for vehicles. No experience necessary, it says here. There's one thing, though; it could give rise to some stimulating overthe-garden-fence conversation.

'Morning, George. Trouble?"

"'Morning, Harry. No, I'm just bulletproofing the car. The wife keeps getting shot up on the way back from Sainsbury's, so I thought I'd beef the old bus up a bit. It's costing me a fortune, filling all these bullet holes in every weekend."

"Yes, see what you mean. Mind you, it's all right for your three-oh-three high-velocity stuff, but you'll be in trouble with those blasted bazooka rockets.'

"Well, I haven't got time for more than heavy-calibre machine-gun protection. I said I'd put the new lino tiles down in the hall today, and you know what she's like if I don't do things straight away. She's out this morning, down at the hand-grenade class."

Butter side down

Having just taken our library out of the orange plastic boxes it came from Dorset House in, I've had a unique opportunity to observe Murphy's Law in inexorable action. The library's former home was more a hole in the wall than a room, and everything was stacked up in unusable heaps of erudition. We've got stuff here going back to 1911 and the collection is growing all the time, what with the scores of magazines and books for review that come in. The library also used to be the place where all the office embarrassments were hurled, on the basis that so long as no-one found them until 2001 they wouldn't matter any more.

Packing it all up for the move, we decided to give the old heave-ho to a great I'm pretty sure that knowing my average

stack of papers and books that we didn't want and couldn't find space for. Some of it hadn't been seen, let alone used, since the BBC was a Company, not a Corporation. So, with a heavy heart and with moaning and wailing, we slung it. After all, you have to be sensible about this sort of thing - it's not a bit of good hoarding waste paper. We kept the useful stuff and the more important historical material and thought we'd done well.

I expect most of you are well ahead of me by now. Yes, of course, the very first thing I wanted from our new, streamlined, efficient library was in one of the old magazines I'd insisted, against good advice, on chucking out. And it isn't as easy as it was to nip across the road to the Patent Office library or the IEE.

I just hope they never have to move, or we'll be right in the soup.

Cycling hertz

Since the day some unprincipled lout at RAF Stafford stole my bike, I have not pedalled. (I was going to say I haven't set foot on one, but that didn't seem quite right.) With the move to Sutton, though, I thought I'd have a go with a view to giving myself a bit of exercise by riding to the office, since it's only three miles. So I did my daughter's Moulton up a bit and began to work up to three miles in easy stages, starting with a short hop to the paper shop.

I'd been looking forward to riding the bike, and the feeling this tentative spin gave me of being in the wrong century was a bitter disappointment. The last time I rode a bike, the roads were uncrowded and was thirty years younger. This time, I discovered what it is to be an unconsidered trifle; and, come to think of it, that is a good way of putting it, because I was quaking like a jelly when I got home again. Apart from the way the bike doubled its weight every hundred yards, the main worry was the sheer malevolence of the car drivers. I tell you, if I never ride a bike again, it will be much too soon. There was certainly no chance of thinking of anything but staying upright and in one piece, which is what makes me wonder about the latest marvel of modern science - a bike computer.

What is there to compute about bikes? Well, if you are of a statistical turn of mind, you can discover your speed, average speed, maximum speed achieved during a journey, distance travelled and journey time. And if that isn't enough to divert you, you can have a radio as well.

I can only suppose that your experienced cyclist is a lot more nonchalant about dicing with death than I am, because speed would not be nearly enough inducement to get me to tear my eyes away from the monstrous regiment of car-borne werewolves intent on frightening the living daylights out of me. Personally, I think I'd rather spend the money on a suit of

No sale

Now we are heading so surely towards the cashless, chequeless society you would think commercial transactions would have become simplicity itself. It only seems to be a mere mechanical process of transferring a few digits out of one computer into another in a matter of microseconds. Not so, unfortunately. The old Adam (which includes his rib, I hasten to add) still holds sway in such ignoble instincts as distrust of the other fellow and his compu-

The other day, for example, we had a despairing phone call from an engineer in a large public utility who was unsuccessfully trying to buy a kit of electronic parts from one of our mail-order advertisers. Could we help? Apparently the public utility wanted to place an order through its normal system, by which payment would be made after the delivery of the goods. The mail-order firm, however, was not playing. They insisted on cash with order, or no sale. It seems at least three wily accountants in the public utility had had a go at them at different times, no doubt trying to catch them off guard with a variety of siren voices; but no, they were adamant. Mind you, I can understand their reluctance. A friend who runs a small business tells me you can easily face ruin with a few of these large organizations as customers - they can take up to a year to pay their bills.

Anyway, the only help we could offer the engineer was: why not pay the required sum himself, out of his own pocket, and then recover it later from his employer, who surely must be honest enough to cough up? There was a sharp intake of breath at the other end of the telephone, followed by a long silence: "Oh, er . . . I don't think our organization could cope with anything like that ...

It's extraordinary that there can be such a stalemate between two parties who genuinely want to do business together. One is keen to buy, the other is willing to sell, but because each is a slave to his own method of transaction the result is no business at all. If human organizations have become so refractory it's surely time we got in some of those intelligent machines that our contributor Malcolm Peltu wrote about last month. Machina sapiens might be able to teach homo sapiens a thing or two about how he should be functioning.

he firm for Speakers



Coles 4001

Isophon KK8/8
Isophon KK10/8
Jordan Watts Module
Jordan Watts HF kit
Jordan 50mm unit

Jordan CB crossover

Kef DN 22 Lowther PM6 Lowther PM6 Mk I

Peerless KO10DT

eerless DT10HFC

Peerless KO40MRF Radford BD25 Mk III

Radford FN8/FN831

Richard Allan HP12B Richard Allan DT20

Richard Allan DT30

Shackman Electrost

and crossover Tannoy DC296 10" Tannoy DC316 12" Tannoy DC386 15"

SEAS H107

Richard Allan CG8T Richard Allan CG12T Super Richard Allan HP8B Richard Allan LP8B

Lowther PM7

Radford MD9

Radford MD6

Kef DN13

lordan Mono crossove

PA GROUP & **DISCO UNITS**

Fane Crescendo 12E Fane Crescendo 15E

Fane Crescendo 18E

Fane Colossus 15E Fane Colossus 18E Fane J44 Fane J104

Fane J73 Fane HPX1/HPX2

Fane HPX3A Fane HPX3B Goodmans 8PA Goodmans PP12

Goodmans DI12

Goodmans U12 Goodmans GR12 Goodmans 18P Goodmans Hifax 50HX McKenzie C12100GP McKenzie C12100TC

McKenzie C12100 bass McKenzie GP15

McKenzie TC15
McKenzie C15 bass
Motorola Piezo horn 3½'
Motorola Piezo 2'' × 6"

Richard Allan HD8T Richard Allan HD10T

Richard Allan HD12T

Richard Allan HD15P Richard Allan Atlas 15" Richard Allan Atlas 18"

Richard Allan HD15

£24.50 pair

£6.75 £9.40 pair £42.00

£12.25

£42.00 £59.00 £62.00 £94.50 £10.95 £10.50

£36.95 £14.85 £25.50 £22.50

£13.50

£29.50

£29.50 £20.75 £14.50 £33.50 £9.95 £10.75

£8.95

polar network £136.00 pair £118.00 £159.00 £199.00



AUDIO



£19.50 £24.50 £23.75 Audax HD12.9D25 Audax HD11P25EBC Audax HD20B25H4 Celestion G12/50TC Celestion G12/80CE KITS FOR MAGAZINE DESIGNS, etc. £7.50-KITS INCLUDE DRIVE UNITS, Celestion G12/80TC CROSSOVERS. BAF/LONG Auday HD13D34H Celestion G12/125CF £42.00 Celestion G15/100CE Celestion G15/100TC Celestion G18/200 FIBRE WOOL, etc. FOR A PAIR OF SPEAKERS
Carriage £3.95 Baker Superb Castle Super 8 RS/DD Chartwell CEA205 unless otherwise stated Celestion HF1300 Practical Hi Fi & Audio PRO9-TL (Rogers) £146.00 Celestion HF2000 Coles 3000 Celestion HF1300 II Celestion HF2000 Celestion Powercell 12/150 Celestion Powercell 15/250 Celestion MH1000 Fane Classic 45 12" As above but including felt panels
£152.75 + £5 carriage
Hi Fi Answers Monitor (Rogers)
Hi Fi News State of the Art (Atkinson)
£185.00 Dalesford ABR 10' Fane Classic 45 12"
Fane Classic 55 12"
Fane Classic 80 12"
Fane Classic 85 15"
Fane Classic 150 15"
Fane Classic 150 15"
Fane Classic 175 18"
Fane Guitar 80 12"
Fane Guitar 80 12"
Fane Guitar 80 12"
Fane Guitar 80 12" Dalesford D30/110 £11.25 £12.25 Dalesford D50/153 Dalesford D50/133 Dalesford D50/200 Dalesford D70/250 Dalesford D100/310 Hi Fi News Miniline (Atkinson)

£49.00 + £3 carriage

Hi Fi For Pleasure Compact Monitor (Colloms)

£16.00 + £5 carriage

Popular Hi Fi Mini Monitor (Colloms) £12 25 Dalesford D10 tweeter Decca London Horn Elac 6NC204 6½" Elac 6NC298 8" EMI type 350, 13" × 8", EMI 14A/770, 14" × 9" Fane Disco 100 12"
Fane PA85 12"
Fane Bass 100 15"

£74.00 Popular Hi Fi Round Sound (Stephens) including complete cabinet kit
Popular Hi Fi Jordan System 1
£96.00 + £3 carriage Practical Hi Fi and Audio BSC3 (Rogers)
£65.00 Practical Hi Fi and Audio Monitor (Gi Practical Hi Fi and Audio Triangle (Giles) £120.00 Hi Fi News Tabor (Jones) with J4 bass units

Hi Fi News Tabor (Jones) with H4 bass units £70.00 Wireless World Transmission Line KEF £125.00 (Bailey)
Wireless World Transmission Line RAD£179.00

SMART RADGES FREE WITH AROVE KITS

REPRINTS/CONSTRUCTION DETAILS
OF ABOVE DESIGNS
10p EACH

CARRIAGE & INSURANCE TWEETERS/CROSSOVERS 60p each SPEAKERS 4" to 6½" 80p each 8" to 10" £1 each 8" to 10" 12", 13" × 8", 14" × 9" £1.95 each SPEAKER KITS £3.95 pair £3.95 pair MAG DESIGN KITS ALL PRICES CORRECT AT 1/2/80

Prices per pair Carriage £3.75 pair Dalesford System Dalesford System £54.00 £57.00 £104.00 £110.00 €142.00 Dalesford System 6 £95.00
KEF Reference 104aB kit £133.00 + £5 carriage £213.50 + £5 carriage

LS3 Micro Monitor kit £71.00

£450.00

£76.25 £55.50

£77.50 £111.00 £102.50 £159.95 £62.75 £98.75

£31.45 £40.40

75 carriage £116.00 £122.00 £195.00 outher PMS kit £157.00 £169.90 Peerless 1120 Peerless 2050 €59.95 £79.95 £181.00 £309.00 £243.00

Peerless 2000
Peerless 2000
Radford Studio 90 kit
Radford Studio 270 kit
Radford Monitor 180 kit Radford Studio 360 kit Hadford Studio 350 kit RAM 50 kit (makes RAM 100) Richard Allan Tango Twin kit Richard Allan Maramba kit Richard Allan Charisma kit Richard Allan Super Triple kit Richard Allan Super Saraband I Richard Allan Super Saraband I

Richard Allan RA82 kit Richard Allan RA82L kit **SEAS 603**

Wireless World 115...
FORD (Bailey)
Everyday Electronics EE70 (Stephens)
£150 + £5 carriage
Everyday Electronics EE20 (Stephens)
£29.50 + £3 carriage

(TO GIVE THAT PROFESSIONAL TOUCH TO YOUR DIY SPEAKERS!)

£37.95 + £1 carriage

EVERYTHING IN STOCK FOR THE SPEAKER CONSTRUCTOR! BAF, LONG FIBRE WOOL

PANFLS, COMPONENTS, ETC LARGE SELECTION OF GRILLE

WILMSLOW AUDIO BA1 sub bass

Wharfedale Denton XP2 kit Wharfedale Shelton XP2 kit Wharfedale Linton XP2 kit Wharfedale Glendale XP2 kit

(Send 22p in stamps for grille

ALL PRICES INCLUDE VAT @ 15%

£35.10 £59.60 £8.50 £12.25

£20.25 £21.75

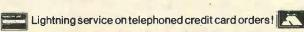
€29.75

£52.75 £52.75 £77.00 £96.00

Send 50p for 56 page catalogue 'Choosing a Speaker'

Tel: 0625 529599 FOR MAIL ORDER & EXPORT OF DRIVE. UNITS KITS FTC.

Tel: 0625 526213 (SWIFT OF WILMSLOW) FOR HI-FL & COM PLETE SPEAKER SYSTEMS.





35/39 Church Street, Wilmslow, Cheshire



WW-033 FOR FURTHER DETAILS

exclusive to Wireless World readers . . .

Since it's recent introduction the Keithley 130 has established itself as one of the finest Handheld D.M.M.'s available.

And through Wireless World it can be yours for only £73.60 including V.A.T. package and postage - a saving of £17.25 on the recommended

Features include:

- ★ Full 10 amp range ★ Only one calibration adjustment required per annum
- ★ 25 ranges and five functions; ohms DC and AC volts and amps
- \star 100 μ V, 1 μ A, 0.1 Ω Sensitivity \star 20,000 hour M.T.B.F.
- ★ One year quarantee on specification

To take advantage of this unique offer, simply fill in the coupon, and send it to Wireless World with a cheque or Postal Order, allowing 21 days for delivery. Note: Offer closes on December 10th. This offer applies to readers in the U.K. only.

To: Wireless World Offer, Keithley Instruments Ltd, 1 Boulton Road, Reading, Berks. Please send me a Keithley 130 at £73.60 including V.A.T., package and postage. I enclose a cheque/postal order made payable to Keithley Instruments Ltd.

ne				

WW - 073 FOR FURTHER DETAILS

PRINTED CIRCUITS

FOR WIRELESS WORLD PROJECTS

U.h.f. television tuner—Oct. 1975—1 d.s.	£8.50
Stripline r.f. power amp—Sept. 1975—1 d.s.	£5.00
Audio compressor/limiter—Dec. 1975—1 s.s. (stereo)	£4.25
F.m. tuner (advanced) — April 1976—1 s.s.	£5.00
Cassette recorder—May 1976—1 s.s.	£5.00
Audio compander—July 1976—1 s.s.	£4.25
Time code clock—August 1976—2 s.s. 3 d s	£15.00
Date, alarm, b.s.t. switch—June 1977—2 d.s. 1 s.s.	£9.50
Audio preamplifier—November 1976—2 s.s.	£8.50
Additional circuits—October 1977—1 s.s.	£4.00
Stereo coder—April 1977—1 d.s. 2 s.s.	£8.50
Morse keyboard and memory—January 1977—2 d.s.	-
(logic board 101/4 in. x 5in.) (keyboard and matrix 13in. x 10in.)	£14.00
Low distortion disc amplifier (stereo)—September 1977—1 s.s.	£2.00
Low distortion audio oscillator—September 1977—1 s.s.	£3.50
Synthesized f.m. transceiver—November 1977—2 d.s. 1 s.s.	£12.00
Morsemaker,—June 1978—1 d.s	£4.50
Metal detector—July 1978—1 d.s	£3.75
Oscilloscope waveform store—October 1978—4 d.s.	£18.00
Regulator for car alternator—August 1978—1 s.s.	£2.00
:Wideband noise reducer—November 1978—1 d.s	£5.00
Versatile noise generator—January 1979—1 s.s	£5.00
200MHz frequency meter—January 1979—1 d.s.	
High performance preamplifier—February 1979—1 s.s	
Distortion meter and oscillator—July 1979—2 s.s.	£5.50
Moving coil preamplifier—August 1979—1 s.s	£3.50
Multi-mode transceiver—October 1979—10 d.s.	
Amplification system — October 1979—3 preamp 1 poweramp	
	£16.00
Digital capacitance meter—April 1980—2 s.s.	£7.50
Colour graphics system — April 1980—1 d.s.	
Audio spectrum analyser—May 1980—3 s.s.	£10.50
Multi-section equalizer—June 1980—2 s.s.	£8.00

Airmail add 20%, Europe add 10%, Insurance 10% Remittance with order to: M. R. SAGIN, 23 KEYES ROAD, LONDON, N.W.2

Boards are glassfibre, roller-tinned and drilled. Prices include

Floating-bridge power amp—Oct. 1980 — 1 s.s. (12V or 40V)
Nanocomp — Jan. 1981 — 1 d.s. 1 s.s.
Logic probe — Feb. 1981 — 2 d.s.

V.A.T. and U.K. postage.

WHOLESALE

ELECTRONIC COMPONENTS

	Stock	Price
AU113	120	.98
3k-Presets	2,000	.01
TBA800	500	.44
4700 μ F 16v Elec.	800	.14
7448 TTL	1,600	.20
16-Pin DIL Socket	5,000	.08
Z-80 P10 4MHz	30	6.50
2708 EPROM	500	4.39
2114 SRAM	800	3.51
4116 DRAM	800	4.50

And many more. Companies invited to send SAE for our up-todate price list.

Please phone for availability before ordering. All our prices include 15% VAT. Postage extra.

STRUTT **ELECTRICAL AND**

ELECTRICAL COMPONENT

£4.00

MECHANICAL ENGINEERING LTD. Telex: 45263

3c BARLEY MARKET ST. TAVISTOCK **DEVON PL19 05F** Tel. TAVISTOCK (0822) 5439

"Tektronix Value for money." We sell the finest low cost oscilloscopes in the world.

The complete range of low-cost oscilloscopes available from Tektronix offers more choice and more value for money.

Because everyone needs a slightly different performance in either band-width/ sensitivity or extra control functions, we offer a range with different specifications. There are 4 dual-trace oscillos-

copes to choose from in the Telequipment D1000 Series family, with 10 or 20 MHz bandwidths.

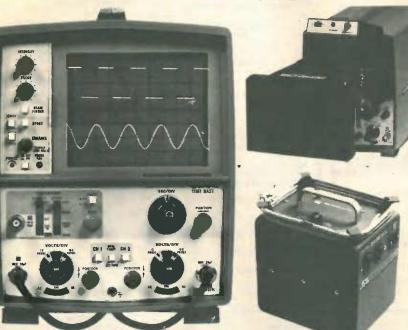
And there are 5 different Tektronix T900 Series oscilloscopes ranging from a 15 MHz single trace oscilloscope to a 35 MHz dual-trace oscilloscope with Delayed Sweep.

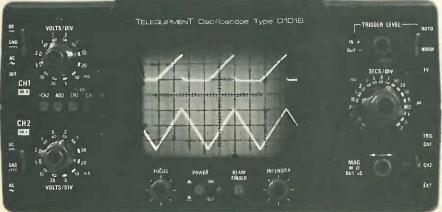
All our oscilloscopes are thoroughly pre-tested to meet


the high standards that go with our name. The result is solidly built oscilloscopes which are not only easy to operate and maintain but also represent the most reliable buys on the market.

The T900 Series is supported by a full range of accessories including battery power packs, cameras &

scope stands.







Telequipment oscilloscopes are sold & serviced worldwide by Tektronix.

1	Please send me more information or
1	Telequipment Oscilloscopes
1	T-900 Series Oscilloscopes

Name Position

Company Address

Telephone

Tektronix International Inc.

European Marketing Centre Postbus 827, 1180 AV Amstelveen The Netherlands



WW - 076 FOR FURTHER DETAILS

WW-031 FOR FURTHER DETAILS

5303B DC-520 MHz. (Plug-on)

50mV sens. 1MΩ

5308A 0-75 MHz. Universal Module

5267A Time Interval Plug-in 10ns

5345 DC-500 MHz Time Int. Ave.

10590A Adaptor converts 5245

9024 10 Hz-600 MHz 7 + 1 digits

9835 6 Digit DC-20 MHz 10mV

SYSTRON DONNER

9837 DC-80 MHz 6 digits

120

120

1225

225



Bridges	Prices		Prices		Prices
	from £		from £	Oscilloscopes	from £
GENRAD		COE 44 104 44 Di-1- 20 LU- 40 CU-		ADVANCE	
GR1657 Digibridge LCR,	050	6054A/04 11 Digit 20 kHz-18 GHz BCD O/P	2800	OS1000A DC-20 MHz. dual trace	200
auto, LED display	850		2.000	3300B Dual Trace DC-50 MHz	200
CINTEL	,	Function Generators		5mV/div. Dual Timebase	600
277 Measures iron core inductances		INTER-STATE		GOULD ADVANCE	000
0,01H-1000H (with a Q value not	400	ELECTRONICS		OS1000B DC-20 MHz Dual Trace	
less than 2)	130	F51A Multi-Mode. + and - offset:	,	X-Y TV Sync	250
HEWLETT PACKARD		0,0005 Hz to 10 MHz. 10/15V/50Ω	250	HEWLETT PACKARD	230
4342A 'Q' Meter QLC complete	1250	F55A Multi-Model 0.0025 Hz-10			
MARCONI		MHz. 10V/50Ω. Ext. VGC. Burst		1703A Storage 1000Div/ms. DC-35 MHz, Dual trace Mains/Ext	
TF868A Universal Bridge	250	O/P up to 100k bursts/sec	350	DC DG MHZ. Dual trace Mains/Ext	1200
TF1313A Universal LCR Bridge 0.1%	375	PHILIPS		181A Storage 1000Div/ms	1200
	3/3	PM5127. O.1 Hz-1 MHz. Sine/		DC-100 MHz Main frame only	650
WAYNE KERR B224 Wide range LCR Bridge	475	Square/Triangular/Pulse outputs.		182C DC-100 MHz Mainframe, large	•
B500 Log LCR Bridge	225	External sweep facility 30Vp. p max		screen	525
B601 RF LCR Bridge	125	output	325	MEDELEC	
(Detector and Oscillator not incl).		Logic Analysers		M-scope 4 channel DC-100 kHz U/V	
B641. Measures L/C/R/G Accuracy		HEWLETT PACKARD		Chart	1650
of 0.1%	450	1601L Logic state analyser		PHILIPS	
Q801. Y parameter test set. Plus		12 channel display	250	PM 3211 DC-15 MHz Dual Trace 2mV	425
transistor adaptor unit	230	1600A 16 channel 20 MHz clock		PM3233 Dual Beam DC-10 MHz	100
Cable Test Equipment		MAP A & B store	1850	2mV/div.	400
MARCONI		1607 16 channel 20 MHz clock		TEKTRONIX	
TF2333 Transmission Test set	575	(Display scope required)	1500	475 Dual Trace DC-200 MHz 2mV	. 1125
HEWLETT PACKARD	0.0	TEKTRONIX '		485 Dual Trace DC-350 MHz 50Ω	
3556A For psophometric		7D01F 16 channel up to 50 MHz		1 MΩ 250 MHz	2100
measurements from 20 Hz-20kHz.		clock MAP	2650	545B/1A1. DC-30 MHz. dual trace.	
0,1mV-30V input level	475	Mains Monitors		Delayed timebase	325
NEC	1,0			585A/82. DC-80 MHz. dual trace	FOE
TTS-37B. Noise, level and VU		COLE		10 mV sensitivity 547/1A1, DC-50 MHz, dual trace	525
measurement. Sensitivity -80dBm		T1007 200-260V. 35-65 Hz	75	DTB	525
up to + 20dBm	275	Thresholds 10V, 50V, 100V, 200V	/5	547/1A4, DC-50 MHz, four trace	323
STC		DATALAB		DTB	625
74216A Noise Generator CCITT	240	DL019 Power line interface for	350	7403N DC-60 MHz 3 Plug-in	04.0
74210A Noise Generator CCTT	475	transient recording DL905 Digital Storage Unit DC-3	350	Mainframe	450
	4/3	MHz 10mV	1055	7704A DC-200 MHz, CRT Readout.	
TEKTRONIX	0.705	DRANETZ	1033	Mainframe for 4 Plug-in	1200
1502 Portable TDR Cable Tester	2,725	606-3 Disturbance Analyser Avg,		TELEQUIPMENT	•
WANDEL u. GOLTERMANN		Sag/Surge	2625	D34 Dual Trace DC-15 MHz 2mV	
DLM-1. Send/receive system	1500	GAY	2023	Mains/Batt	525
LDS-2, 200Hz-600kHz sender for				D75 Dual Trace DC-50 MHz Dual	0.0
measuring group delay and		LDM Records + ve/ – ve transients of 50ns on AC or DC Lines	1250	Timebase	600
attenuation variations	3250		12.00	D83 DC-50 MHz. Dual trace. Large	4-
LDEF-2. Filters for DLM unit	250	Modulation Meters		61/2" CRT. Dual Time Base	650
Counter Timers		AIRMEC		Oscilloscope Plug-ins	
HEWLETT PACKARD		409 3-1500 MHz. AM/FM	295	HEWLETT PACKARD	
5300A/5303B DC-520 MHz 6 digits	210	MARCONI		1804A DC-50 MHz Four channel	
5300A Display Module. 6 Digits.		TF2300A 1-1000 MHz, AM/FM	450	20 mV-10V/div.	575
8×10 ⁷	90				
5302A DC-50 MHz. 100mV sens.**	1				

As New Ex	Stock delivery
	DSCOPES
TEKTRONIX 465 DC-100 MHz Dual Trace 5mV-5V/Div 0.05µs-0.5s/Div Delayed T/B XY DC 4 MHz £1250	TEKTRONIX 475A DC-250 MHz Dual Trace 5mV-5V/Div 0.01µs-0.5s/Div Delayed T/B XY DC 3 MHz £1950
	ents sold with
ONL TEARTOL	EGOANAITEL

to manufacturers' original specifications

	Prices from £
1825A Dual Timebase 50ns-1s/div.	525
1805A Dual Trace DC-100 MHz 5mV. 1MΩ/50Ω	550
TEKTRONIX Type R. Transistor R.T. tester. Pulse	
rate 120 pulses/sec. R.T. Less than 5 mµs	100
Type G. Differential amplifier. 100:1 CMR DC-20 MHz. 50 mV sensitivity Plug-ins for 500 series	50
1A1 dual trace Plug-in DC-50 MHz 1A2 dual trace Plug-in DC-50 MHz	225 180
1A4 four trace Plug-in DC-50 MHz 1A5 Differential Plug-in	375 175
Z Differential Plug-in 81 Adaptor Plug-in 1A Series to 580	140
Series 7A12 Dual Trace DC-105 MHz	75
5mV/div. 7A22 High gain diff. amp. 0.1 Hz-1 MHz 10µV	41 0 450
7A26 Dual Trace DC-150 MHz 5mV-5V/div. 7B53A Dual Timebase 5ns-5s/div.	525
7853A Dual Timebase 5ns-5s/div. Oscilloscopes (storage)	550
TEKTRONIX	
549/1A1. DC-30 MHz. 5mV sensitivity. Dual trace. Storage	
scope, Writing speed: 5cm/µs with enhancement. Includes trolley	675
564B/3A6/2B67. DC-10 MHz. Dual trace 10mV sensitivity, split screen	-
storage oscilloscope 466 Storage 1350 cm/µs Variable	750
Persist DC-100 MHz 7313 Split screen 4.9 cm/µs. DC-	2225
25 MHz (M/F for 3 Plug-ins) Phase Meter	1650
DRANETZ 301A 5 Hz-500 kHz. Z in 100kΩ.	
Accuracy ±1° to ±2°. Analogue O/P	400
Power Meters	
2081/100 True RMS. DC-500 MHz.	425
HEWLETT PACKARD	
478A Thermistor Mount for 432A 435A 0.3µW to 100mW 5 MHz-	90
18GHz 8481 A Power Sensor for 435A	475 200
MARCONI SANDERS 6460 10 MHz-40 GHz (Depending on	
Head) 6420 10 MHz-12,4 GHz 10mw	300 110
MARCONI TF2512 DC-500 MHz 0.5-30w 50Ω	130
TF 893A 10 Hz-20 kHz. 20µW-10W.	120
Power Supplies BRANDENBURG	
475R 10-2100V 5mA DC Stab. FARNELL	150
L30B 0-30V 1A DC Stab.	' 55
FLUKE 4158 0±3100V 30mA 0.005% reg. Protected	350
ITT	
Power Lab. up to 30V Dual Supply MARCONI	90
TF2154/1 0-30V 1A. 0±15V 2A 0±7.5V 4A	60
SMITHS 4701 5-7V o/p Power Pack	32
SORENSEN	
DCR 300-2.5 0-300V 2.5A DC Stab. Pulse Generators	375
DB ELECTRONICS 150. I.C. pulse generator	50
EH RESEARCH 122. 1 KHz-200 MHz 5V/50Ω	
RT 12ns 139(L), 10Hz-50 MHz 10V/50Ω	220
RT 5ns 1221. Timing Unit 6 Channel	175
0-10 MHz 5V/50Ω RT 8ns HEWLETT PACKARD	50
214A 100V/50Ω. Double pulse O/P. W50ns-10ms. 10 Hz-1 MHz. 15ns RT	350
MARCONI	300
TF2025 0.2 Hz-25 MHz ±10V/50V RT 7ns	350
Recorders and Signal Conditioning Equipment	
AMPEX PR2200 Instrumentation Recorder	
up to 16 channels, FM/DR, Record replay all speeds, 1" tape FM/DR	
I.R.I.G. DC-40 kHz FM. 100 Hz 300 kHz DR	6500
BRUNO WOELKE ME102B. Wow and flutter meter	75
AACTOOC MAL I C	p.o.

Bigger stock investment greater equipment range means wider choice

Temperature Measuring Frices from Equipment (INB Thermocouples not incl.) COMARK

	Prices		Prices		Prices	
RYANS SOUTHERN	from £	DYMAR	from £	Spectrum Analysers	from £	
S314 4 channel 1mV-10V		1525 100 kHz-184 MHz Int/Ext		HEWLETT PACKARD		
6 speeds	1650	AM/FM Batt/Mains	5 25	8443A Tracking Gene/counter		
S316 6 channel 1mV-10V	2350	GENERAL RADIO		100 kHz-110 MHz	850	
6 speeds	2350	1362 UHF, 220-920 MHz	450	8445A Automatic pre-selector		
EWLETT PACKARD		GOULD ADVANCE		10 MHz-18 GHz	1300	
90M. 5 inch. Stripchart Single Pen		SG70 5 Hz-125 kHz 600Ω 4w	85	8555A RF Plug-in 10 MHz-18 GHz	2000	
mV-120V I/P 20cm/min 2.5 cm/Hr	275	HEWLETT PACKARD		1 kHz Res 851B/8551B Display &	3000	
046A Two pen A3 0.25mV-5V/cm	995	204D 5 Hz-1.2 MHz. 600Ω. 80dB att.		RF Section	1,350	
CUDELSKI		O/P 5V RMS	150	NELSON ROSS	1,000	
agra 4.2 LSP Professional Audio	4045	620B 7-11 GHz 50Ω FM/PM 1mw	1100	011. DC-20 kHz. 80dB dynamic		
ecorder (Batt optd)	1215	8614A 800 MHz-2.4 GHz + 10dBm	1,100	range, Dispersion: 100 Hz-6 kHz	350	
HILIPS		to - 127 dBm 50Ω AM/FM	1950	022. DC-100 kHz. Dynamic range	500	
M 8251 Single pen 10in chart	450	8616A 1.8-4.5 GHz Ext AM/FM/PM		60dB fits into various 500 series		
0mV-50V FS	450	10 mw	925	CRO's	350	
RACAL		MARCONI	Ţ	TEKTRONIX		
tore 4. Uses D/4 inch magnetic		TF144 H/4S HF Generator 10 kHz-72 MHz AM		3L5. Plug-in unit fits into various		
pe. Will record 4 F.M. channels.	407	TF791. FM Deviation Meter	550	500B series CRO's. 50 Hz-1 MHz.		
perates at 7 different speeds.	1675	4-1024 MHz	95	Greater than 60dB dynamic range	475	
E LABORATORIES		TF801/D1, 10-470 MHz AM, FM.	255	Sweep Generators		
150/6151 12 channel UV 250 mm/s-25 mm/min 6 in chart	1400	TF995A/2, 1,5-220 MHz AM, FM.	350	HEWLETT PACKARD		
94 6 Channel Pre-Amp ± 1% ± 1V	1400	TF2171 Digital Synchroniser for		8690B Mainframe. Int/Ext AM. Ext		
p to Channel Pre-Amp ± 1% ± 1V	450	TF2015	525	FM	600	
008 25 Channel µV 8 in 4m/sec to	430	TF2002/AS 10 kHz-72 MHz FM/AM		8693B/100 3.7-8.3 GHz.5mW. PIN		
5mm/min	895	0.1-1V o/p	625	teveiled 'N' connectors	600	
MITHS INDUSTRIES		TF2012 UHF, FM 400-520 MHz,		8699B / 100 0.1-4 GHz.6mW. (20mW		
E541.20 Single Pen. 0.5mV-100V		0.03µV. Counter o/p	650	to 2 GHz). PIN levelled. 'N'	,	
SD. 3-60cm/min and hour	350	TF2012 UHF, 400-520 MHz. FM	550	connectors	1200	
OKOGAWA		RACAL		TEXSCAN		
046. 10 inch Chart Single Pen. 0.5		9081 5-520 MHz LED Display O/P -		9900 Sweep Generator 10-30 MHz		
NV-100 VI/P2.60cm/min and/hr	350	130dBm AM/FM	1875	CRT Display	52 5	
047, 2 Pen Version of 3046	425	SCHAFFNER		VS60 Sweep Generator 5-100 MHz		
Signal Sources and		NSG330 Ignition Interference		Rate 60 Hz	950	
		Attachment	150	TV Markers set of 5: 31.5, 32.5, 35, 39.5 & 41.5 MHz	196	
Senerators		NSG200B Mains Interference		LN40A Log Amplifier	105	
BOONTON		Simulator (Mainframe)	250	CINTON COS AITIPINIES	TVD	
02B 4.3-520 MHz Int/Ext FM/AM	4700	STC				
.1μV-1V 50 Ω	1725	74216 Noise Generator 20 Hz-4 kHz				
		Flat/CCITT Wtg	315			



Carston Prime Equipment brings you recent "State-of-the-Art" instruments at competitive prices, with fast delivery (2-4 weeks). Every "Prime" instrument carries the Carston 90 Day Full Guarantee covering parts and labour.



Carston Electronics

Contact Ed Cooper or Noel Jennings CARSTON ELECTRONICS LTD SHIRLEY HOUSE, 27 CAMDEN RD., LONDON NW1 9NR Telex 23920

01-267 5311/2

W-022 FOR FURTHER DETAILS

COMARK 1601BLS 87°C to 1000°C Type K Thermocouples 1604BLS -- 60°C to + 170°C Type K Thermocouples 1625BLS - 100°C to + 300°C Type T Thermocouples 1642BLS — 120°C to +800°C Voltmeters-Analogue AVO 8 Mk IV AC/DC V.AC/DC Amps. Ω BOONTON 92AD/01/09 10 kHz-1.2 GHz 1999 FSD 10µV Res 92C 10 kHz-1.2 GHz 500µV-3V. 1% HEWLETT PACKARD 400E Millivoltmeter 10 Hz-10 MHz B/W 1mV FSS 3406A. 10 kHz 1.2 GHz 3400A 10 Hz-10 MHz 1mV-300V True RMS KEITHLEY 610C Electrometer DC 1mV-100V, Amps 10⁻¹⁴ Recorder o/p LEVELL TM3B 5µV-500VAC 1 Hz-3 MHz + 50 to 100 dB MARCONI TF2603. AC voltmeter to 1.5 GHz PHILIPS PM2454B 1mV-300V, 10 Hz 12 MHz Z in 19MΩ, DC O/P. 10 kHz-1.5 GHz with carry case Voltmeters-Digital ADVANCE DMM 7A/01 1999 FSD AC/DC/Ω/Current FLUKE 8000A 1999 FSD AC/DC/OHMS/Curren HEWLETT PACKARD FSD.AC/DC/OHMS SOLARTRON LM1420.2. 2300 FSD DC only 0.05% LM1420.2BA, 2300 FSD AC True RMS/DC A200 19999 FSD DC pnly A203.19999 FSD AC/DC/Ω. Sensitivity: (1μV DC, 10μV AC, 100mΩ resistance) A205.19999 FSD AC/DC/Ω A243, 119999 FSD AC/DC/Ω. Sensitivity: (1µV DC, 10µV, AC, 10mΩ resistance) 7050.99999 Auto AC/DC/Ω Voltmeters Vector/Phase DRANETZ 305B 9999 FSD Mainframe for PA 3001 module HEWLETT PACKARD 10μV-1000V AC & Ω

PLEASE NOTE:

LISTED HERE IS ONLY A
SELECTION OF OUR WIDE
STOCK OF EQUIPMENT —
FOR SPECIALIST NEEDS OR
FOR DETAILS OF OUR FULL
STANDARD RANGE OF
EQUIPMENTS —

RING US TODAY!

Redundant Test Equipment

Why not turn your under-utilized test equipment into cash? Ring us and we'll make you an offer.

VALVES Minimum Order £1.00 VALVES VAT

30PL14 35L6GT 35W4 35Z4GT 40KD6 50C5 50CD6G 75B1 75C1 76 78 80 85A2 KT666 5.30
KT88 13.80
KT88 13.80
MH4 2.50
MH4 2.50
MH4 2.50
MH6 2.50
MF8 9.90
OR2 0.70
PC85 0.75
PC86 0.95
PC97 1.50
PC680 0.95
PC680 0.80
PC680 1.00
PC680 1.00
PC80 1.0 82.90 9.00 0.75 3.45 3.75 8.95 2.45 0.50 0.60 0.45 0.45 0.80 1.10 1.85' 11.85' 11.85 0.70 0.50 0.50 0.50 0.50 0.50 0.50 0.50 0.50 0.50 0.50 0.50 0.50 0.50 0.80 0 7.23A/8 11.90
805 20.70
807 1.25
807 1.25
807 1.25
813 13.30
8298 14.00
8324 8.90
8666 8.25
931A 13.80
954 0.80
955 0.70
956 0.80
957 1.05
1625 1.85
1625 1.85
1625 1.85
1629 1.85
2061 2.90
5842 7.80
9582 7.80
9582 7.80
9586 0.80
957 3.30
61468 4.95
61468 2.30
6087 2.30
60867 2.30
60867 3.20
60867 3.30
61468 4.95
61468 2.85
6087 1.85
6087 2.30
60880 6.80
6380 6.80
6380 6.80
6380 6.80
6381 1.80
6381 1.80
6381 1.80
6381 1.80
6381 1.80
6381 1.80
6381 1.80
6381 1.80
6381 1.80
6381 1.80
6381 1.80
6381 1.80
6381 1.80
6381 1.80
6381 1.80
6381 1.80
6381 1.80
6381 1.80
6381 1.80
6381 1.80
6381 1.80
6381 1.80
6381 1.80
6381 1.80
6381 1.80
6381 1.80
6381 1.80
6381 1.80
6381 1.80
6381 1.80
6381 1.80
6381 1.80
6381 1.80
6381 1.80
6381 1.80
6381 1.80
6381 1.80
6381 1.80
6381 1.80
6381 1.80
6381 1.80
6381 1.80
6381 1.80
6381 1.80
6381 1.80
6381 1.80
6381 1.80
6381 1.80
6381 1.80
6381 1.80
6381 1.80
6381 1.80
6381 1.80
6381 1.80
6381 1.80
6381 1.80
6381 1.80
6381 1.80
6381 1.80
6381 1.80
6381 1.80
6381 1.80
6381 1.80
6381 1.80
6381 1.80
6381 1.80
6381 1.80
6381 1.80
6381 1.80
6381 1.80
6381 1.80
6381 1.80
6381 1.80
6381 1.80
6381 1.80
6381 1.80
6381 1.80
6381 1.80
6381 1.80
6381 1.80
6381 1.80
6381 1.80
6381 1.80
6381 1.80
6381 1.80
6381 1.80
6381 1.80
6381 1.80
6381 1.80
6381 1.80
6381 1.80
6381 1.80
6381 1.80
6381 1.80
6381 1.80
6381 1.80
6381 1.80
6381 1.80
6381 1.80
6381 1.80
6381 1.80
6381 1.80
6381 1.80
6381 1.80
6381 1.80
6381 1.80
6381 1.80
6381 1.80
6381 1.80
6381 1.80
6381 1.80
6381 1.80
6381 1.80
6381 1.80
6381 1.80
6381 1.80
6381 1.80
6381 1.80
6381 1.80
6381 1.80
6381 1.80
6381 1.80
6381 1.80
6381 1.80
6381 1.80
6381 1.80
6381 1.80
6381 1.80
6381 1.80
6381 1.80
6381 1.80
6381 1.80
6381 1.80
6381 1.80
6381 1.80
6381 1.80
6381 1.80
6381 1.80
6381 1.80
6381 1.80
6381 1.80
6381 1.80
6381 1.80
6381 1.80
6381 1.80
6381 1.80
6381 1.80
6381 1.80
6381 1.80
6381 1.80
6381 1.80
6381 1.80
6381 1.80
6381 1.80
6381 1.80
6381 1.80
6381 1.80
6381 1.80
6381 1.80
6381 1.80
6381 1.80
6381 1.80
6381 1.80
6381 1.80
6381 1.80
6381 1.80 58/254M
58/255M
58/255M
58/255M
58/255M
58/255M
58/255M
58/258M
58/255M
58/25M
58/25M PL36 PL81 PL82 PL83 PL84 PL504 PL509 PL519 PL802 P/83 PY80 PY81/8 PY82 PY83 PY809 PY809 PY801 QQV03 QUV03-710
QUV03-20A
QUV03-25A
QUV03-25A
QUV06-40A
QUV03-12
QUV06-12
QUV06-1 AX 1500 AX 2508 AX 2508 AXX 1000A AXX 1000A BW 153 BW 153

RESISTORS

1.5 watt 3 watt 4.5 watt 6 watt 9 watt 20 watt 0.21 FIELD TELEPHONES TYPE "J" 1.25 VR150/30 1.15 BOARD. Can work with every type

VALVES AND TRANSISTORS

7493934, trade and export 743 0899. PRICES MAY VARY

RESISTORS CX TELUROMETER MRAS DISTANCE MEASURERS LOW RESISTANCE HEADPHONES TYPE CLB £1.50. 40p postage, yat 15%.

the pastage. AT 15%.

HIGH VACUUM VARIABLE CAPACITORS — cersory ceresory control of the pastage. AT 15%.

HIGH VACUUM VARIABLE CAPACITORS — cersory control of the pastage pand prone. Complete installation consists of a packed in 3 special transit cases.

HARMESS "A" 8, "B" CONTROL UNITS "A" "R"
"711" "12," Microphones No 5, 6, 7 connectors, frames, carrier sets etc.

DRUM CABLE continuous connection YC 00433.

COLOMOR (ELECTRONICS LTD.) 170 Goldhawk Rd., London W.12

Tel. 01-743 0899 **Open Monday to Friday** 9 a.m.-5.30 p.m.

GEIGER MULLER TUBES GM4 5.90

Tropical, in metal cases.

10-LINE MAGNETO SWITCH-

of magneto telephones.
TELEPHONES EES. American

INTEGRATED CIRCUITS

MX120/01 27.60

RADIO SHACK LTD for DRAKE





Ham Bands with 1.5-30 MHz receive with built-in 150 MHz frequency counter plus option of 0-1.5 MHz receive and / or any

RADIO SHACK L

For Communications equipment including Trio products and

We are situated just around the corner from West Hampstead Underground Station (Bakerloo line). A few minutes' walk away is West Hampstead Midland Region station and West End I ane on the Broad Street Line. We are on the following Bus groutes: 28, 59, 159. Hours of opening are 9-5 Monday to Friday. Closed for Lunch 1-2. Saturday we are open 9-12:30 only. World wide exports.

DRAKE * SALES * SERVICE

RADIO SHACK LTD

188 BROADHURST GARDENS, LONDON NW6 3AY

Giro Account No. 588 7151. Telephone: 01-824 7174 Cables: Radio Shack, London, NW6, Talex: 23718

WW-029 FOR FURTHER DETAILS

Get a great deal from

The new Marshall's 80/81 catalogue is now available. A veritable treasure house of components, test gear, tools, etc.

Lots of old friends, but also many new products including Leader test gear, Crimson Hi Fi Modules, Rechargeable NI Cad batteries and chargers (very competitive). More components including SN74ALS series, new tools etc.

We are franchised distributors for Arrow Hart switches: Mullard; National; Siemens; Sinclair (Thandor); Texas; Thomson: CSF etc. Send for our latest catalogue. Free to industrial customers: 75p post paid to private

individuals. A. Marshall (London) Ltd., Kingsgate House, Kingsgate Place,


London NW6, 4TA. Industrial Sales: 01-328 1009

Mail Order: 01-624 8582 24 hr service Retail branches: London: Glasgow: Bristol



WIRELESS WORLD FEBRUARY 1981

RUBBER DUCK CALLING LOGI BAIRD - "SAY MAC WHERE DO I GET R.F TRANSISTORS TO BOOSTMY OUT PUT, & REPAIR. MY BUDDIES BEAST!



GAILAN OF COURSE! THEY'VE ALWAYS GOT WHAT I WANT, MOTOROLA M.R.F AND JAPANESE REPLACEMENT TYPES

BURDETT ROAD, WISBECH CAMBS. PE13 2PS

TEL. 0945 63281 TELEX 32630

WW — 034 FOR FURTHER DETAILS

Catronics VHF FREQUENCY SUPER VALUES! failing efficiency and sheer good

200MHz, 7 digit

is unequalled for direct readings up the mobile radio VHF Band Will operate on mains or 12v supply, making it ideal for use with mobile equipment.

Manufactured and guaranteed by Model DFM5 £119.55 Catronics Ltd. + £5 carr + 15% VAT : Write for illustrated leaflet

HIGH STABILITY OVENED VERSION with better than 1 in 10⁷ reference oscillator DFM 5/S also available at £154.35
Our popular 500 MHz Counter still available at only £142.60

In addition to our famous 250MHz and 500MHz counters we have also produced a

200MHz COUNTER KIT SPECIALLY FOR HOME CONSTRUCTORS Our new KF200 counter, although small is a no-compromise design.

th offers:

* A full 8-digit LED display

* A frequency range of 10Hz to 200MHz

* An accuracy of 10Hz at 30MHz, 50Hz at 150MHz in normal

* An accuracy of 10Hz at 30MHz, 50Hz at 150MHz in normal

★ 5/6-volt operation from batteries or mains PSU (not supplied)
★ Power consumption of only 1W maximum
★ Small size 4" x 2" x 1" ★ Uses only 4 i.

* Uses only 4 i.c.s.

* Assembled in about 2 hours * Full illustrated instructions * Assembled in about 2 nours * ruil liustrated instructions
The KF200 is supplied as 1 PCB assembly, which may be split, if
required, to give a separate display unit. (Suitable for direct driving an
8 digit common cathode display.) The unit is available in kit or
assembled/tested module form. Prices (INCLUDING V.A.T.):

Module £85 Counter Kit £72 (Add 75p for Post and Packing)

Barclaycards & Access Welcome. Please quote card no CATRONICS LTD. (Dept. 122) Communications House, 20 WALLINGTON SQUARE,

WW - 020 FOR FURTHER DETAILS

IEEE A-D for PET

PCI 1000



- ★ ±12 Bit Resolution
- ★ 16 Channel Multiplexed Input by Secondary Address
- ★ 2 versions: ±10V Single ended Set to Order as low as ±10mV Differential
- ★ 2 Pet type Bus Edge Connectors
- ★ Individual "Talk" LEDs for Each Channel

Write or Phone for a Data Sheet



CIL Electronics Ltd Decoy Road, Worthing, Sussex, BN14 8ND

RELAY UNIT FOR PET PCI 2000



- Relay
- ★Channel Number, Open/Close by Secondary Address
- ★LÉDs for Each Relay
- ★Internal Power Supply 28V at 250mA to drive Large Relays
- ★2 Pet type Bus Edge Connectors

Write or Rhone for a Data Sheet



CIL Electronics Ltd Decoy Road, Worthing, Sussex, BN14 8ND Tel: Worthing (0903) 204646 Telex: 87515 WISCO G ATT CIÚ

WW - 054 FOR FURTHER DETAILS



Cut costs and speed trouble shooting



Huntron Tracker

components. Check diodes, unijunctions, bipolars, Darlingtons, J.FET's, MOS FET's, LED's, electrolytics and IC's . . . IN CIRCUIT! Test pure digital or analogue hybrid boards ... WITHOUT CIRCUIT POWER! Current limited to protect delicate devices in the MOS-CMOS family. Save 20...30...40... even 50% of trouble shooting time and recover your investment fast! Exclusive 12 months warranty, available from-

MTL Microtesting Limited

1-15 Butts Road, Alton, Hampshire Telephone: Alton (0420) 88022.



WW-059 FOR FURTHER DETAILS

Section of the sectio

TELEPRINTER TYPE 78: Pageprinter 24vd.c. power supply. Speed 50 bauds per min. S/hand good cond. (no parts broken, £28.73. OR GPO MODEL, as above except motor 110/230V d.c. £34.50. Carriage either type £9.50. Send SAE for list of Teleprinter FRIDEN FLEXOWRITER with Perforator, 230V a.c. Excellent cond. £86.25 ea. Carr,

RADAR ECHO BOX TS.488A X-band. £65. Carr. £5.

RADAR ECHO BOX TS 488A X-band. £65. Carr. £5.
TS.147 RADAR TEST SET Combination Sig. generator and frequency meter and power meter. Provides C.W. & F.M. signals. 115V a.c. £225. Carr. £7.
HEWLETT PACKARD Signal Generator HP608B. Freq. 10-400MHz C.W. & A.M. Output Imicrovolt to 8V, 50... Mod. 400-1000Hz. 230V a.c. £225. Carr. £10.
AUTO TRANSFORMER: 230/115V 50 c/s 1000 watts. Mounted in strong steel case 5" × 6½" × 7". Bitumen impregnated. £17.25 + carriage.
TRANSISTORISED 3cm RADAR AMPLIFIER SWITCH: with 24y waveguide switch, 9 × 4cm ins. with crystal CV.2355 and spark gap VX.1046. £17.25 + £1 post.
INSULATION TEST SET 0 to 10KV, negative earth, with lonisation Amplifier, 100/230 Volts AC. £48.87 + carr.

100/230 Volts AC. £48.87 + carr.
BC-221 FREQUENCY METER: 125-20,000kc/s complete with original calibration

BC-221 FREQUENCY METER: 125-20,000kc/s complete with original calibration charts £24.15 + carr.

ROTARY INVERTER TYPE PE-218E: Input 24-28v. DC 80 amps, 4,800rpm. Output .110v AC 13 amp 400c/s, 1PH. P.F.9. £23 + carr.

RESONATOR PERFORMANCE CTC 424 8.5 to 9.0 kmc/s 3 cm £80.50 + post £2.

RIVERTER 24v. DC input 400 cycles 1pH 6600 r.p.m. 200v. peak. £8.05 + £2 post.

OXYGEN BOTTLE 1800lb. w.p. £11.50 + carr.

NOISE SOURCE UNIT with CV.1881 noise source mount. Produces thermal poise 15.5dB 200/250v. AC £80.50.

HS33 HEADSET. Low imp. £3.35 + 75p post.

MURHEAD DECADE OSCILLATOR TYPE 890D: £92 + carr. £5.

SIEMENS POWER METER REL3U/84/Alb: 0-12kmHz 1mw 500mw 6,ranges. 0.17dB 50 ohms. £92 + carr.

Steviens Fower METER RELEGIO/01/Alb. 0-12RIBITE THIN COURT STATES OF THE SECOND STATES OF THE

CV.1396 CALMODE RAY TUBE: (USID, 180-1), 4" SCIEGE, green electrostatic base B12B-HT1200 volts, heater 4 volts £11.50.

RADAR RECEIVING ANTENNA TYPE X443 Mk.D: Suitable for detecting signals on X, K, J and Q bands. 9g Hz-60g Hz. Complete with waveguide horns, associated crystals. Transistorised amplifier and geared motor, etc. £143.75.

VACUUM & PRESSURE DEAL TEST EQUIPMENT: complete with 2 × 4" gauges indicating 0.20lbs p.s.i, 0-30lbs vacuum. With stand, hand pump, etc. £34.50 + carr.

BARGAIN MAPS
Large stocks of unused U.S.A.F. surplus maps, weather charts, etc. including:

ONC-E1 — U.K. in full and part N.W. Europe. Scale 1:1,000,000. JNC-9N — N. Europe, U.K., Scandinavia. Scale 1:2,000,000. JN-21N — Europe (Mediterranean). Scale 1:2,000,000. SIZE 58" × 42" colour. Many others. Please send S.A.E. for list. Price each 75n (inc. P.E.) Price each 75p (inc. P&P)

25 × Maps (either same type OR assorted), £10 + £1.60 P&P.
10 × Maps (either same type OR assorted), £6.50 (in. P&P).

All prices include VAT at 15%
Carriage quotes given are for 50-mile radius of Herts.

W. MILLS

The Maltings, Station Road SAWBRIDGEWORTH, Herts, Tel: Bishop's Stortford (0279) 725872



Illustration shows Titan Drill and Stand (Price £27 inc. VAT and Postage) which is One of the combinations which can be purchased from our comprehensive range of Drills and Accessories.

Prices from £8.34 (Reliant Drill only) inc.

Send 25p for Catalogue.

A. D. BAYLISS & SON LTD. PFERA WORKS, REDMARLEY

GLOUCESTER GL19 3JU arclaycard, Access Welcome

Tel. Bromesberrow (053 181) 364 of 273

WW-036 FOR FURTHER DETAILS

ELECTRONIC VALVES WANTED

All Types Receiving, Transmitting, Industrial

PL504 - PL802 - PCL805 - CV131 - CV136 -CV138 - CV329 - CV345 - CV450 - 805 -807 - 813 - 2K25, Etc.

> Phone/write to: PYPE HAYES RADIO LTD. 606 Kingsbury Road Birmingham B24 9PJ 021-373 4942

WW-026 FOR FURTHER DETAILS



DE LUXE EASY TO BUILD LINSLEY HOOD 75W STEREO AMPLIFIER £85.00 + VAT

This easy to build version of our world-wide acclaimed 75W amplifier kit based upon circuit boards interconnected with gold plated contacts resulting in minimal wiring and construction delightfully straightforward. The design was published in Hi-Fi News and Record Review and features include rumble filter, variable scratch filter, versatile tone controls and tape monitoring while distortion is less than 0.01%.



T20 + 20 20W STEREO AMPLIFIER £33.10 + VAT

This kit, based upon a design published in Practical Wireless, uses a single printed circuit board and offers at very low cost, ease of construction and all the normal facilities found on quality amplifiers. A 30 watt version of this kit (T30+30) is also available for MATCHING TUNERS.—See our FREE CATALOGUE!

Above 2 kits are supplied with fully finished metalwork, ready assembled high quality teak veneer cabinet, cable, nuts, bolts, etc. and full instructions — in fact everything

All kits also available as separate packs (e.g. PCB, component sets, hardware sets etc.). Prices in our FREE CATALOGUE.

MANY MORE KITS ON NEXT PAGE!

MUSIC EFFECTS DEVICE — AS FEATURED IN ELECTRONICS TODAY INTERNATIONAL!

The BLACK HOLE designed by Tim Orr, is a powerful new musical effects device for processing both natural and electronic instruments, offering genuine VIBRATO (pitch modulation) and a CHORUS mode which gives a "spacey" feel to the sound achieved by delaying the input signal and mixing it back with the original. Notches (HOLES), introduced in the frequency response, move up and down as the time delay is modulated by the chorus sweep generator. An optional double chorus mode allows exciting antiphase effects to be added. The device is floor standing with foot switch controls, LED effect selection indicators, has variable sensitivity, has high signal / noise ratio obtained by an audio compander and is mains powered — no batteries to change! Like all our kits everything is provided including a highly superior, rugged steel, beautifully finished enclosure.

COMPLETE KIT ONLY £49.80 +VAT (single delay line system)

De Luxe version (dual delay line system) also available for £59.80 + VAT

OUR CATALOGUE IS FREE! WRITE OR PHONE NOW!

PORTWAY INDUSTRIAL ESTATE ANDOVER HANTS SP10 3NN

Cabinet size 10.0" x 8.5" x 2.5" (rear) 1.8" (front)

(0264).64455



Value Added Tax not included in prices

PRICE STABILITY: Order with confidence! Irrespective of any price changes we will honour all prices in this advertisement until March 31st, 1981, if this month's advertisement is mentioned with your order. Errors and VAT rate change excluded.

EXPORT ORDERS: No VAT. Postage charged at actual cost plus £1

handling and documentation.

U.K. ORDERS: Subject to 15% surcharge for VAT NO charge is made for

carriage. Or current rate if changed.

SECURICOR DELIVERY: For this optional service (U.K. mainland only)

add £2.50 (VAT inclusive) per kit.

SALES COUNTER: If you prefer to collect your computer from the factory.

Call at Sales Counter, Open 9 a.m.-12 noon 1-4.30 p.m. Monday-

MPA 200 100 WATT (rms into 8Ω) MIXER/AMPLIFIER

Featured as a constructional article in ETI, the MPA 200 is an exceptionally low priced — but professionally finished — general purpose high power amplifier. It features an adaptable input mixer which accepts a wide range of sources such as a microphone, guitar, etc. There are wide range tone controls and a master volume control. Mechanically the MPA 200 is simplicity itself with minimal wiring needed making construction very straightforward.

The kit includes fully finished metalwork, fibreglass PCBs, controls, wire, etc. — complete down to the last nut and bolt.



Panel size 19.0" x 3.5", Depth 7.3'

COMPLETE KIT ONLY £49.90 + VAT!

MATCHES THE **CHROMATHEQUE 5000** PERFECTLY!

CHROMATHEQUE 5000 5 CHANNEL LIGHTING EFFECTS SYSTEM

This versatile system featured as a constructional article in ELECTRONICS TODAY INTERNATIONAL has 5 frequency channels with individual level controls on each channel. Control of the lights is comprehensive to say the least. You can run the unit as a straightforward sound-to-light or have it strobe all the lights at a speed dependent upon music level or front panel control or use the internal digital circuitry which produces some superb random and sequencing effects. Each channel handles up to 500W and as the kit is a single board design wiring is minimal

Kit includes fully finished metalwork, fibreglass PCB controls, wire, etc. - Complete right down to the last nut and bolt!

COMPLETE KIT ONLY £49.50 + VAT!



Panel size 19.0" × 3.5", Depth 7.3"

Think of KGM as production line...



Use CRT displays in your systems or equipment? Then it's well worth getting to know the KGM resources. We can take both design and production problems onto our own experienced shoulders. Far better than struggling with complex video concepts yourself!

For a quick scan of KGM capability, look through our new colour folder - featuring some of the units we have produced for major customers. Some are based on our standard monitor range - but even these come with a choice of thick film modules or discrete components, for maximum 'tailor-made' flexibility. And today our technology extends to complete keyboard and micro-processor units. If you're ready to talk monitors now, ring our Sales Applications Engineer. Or start with one of those folders.

KGM Electronics Limited Clock Tower Road, Isleworth, Middlesex TW7 6DU. Tel: 01-568 0151. Telex: 934 120

ELECTRONICS

PM COMPONENTS LTD. VALVE & COMPONENTS SPECIALISTS CONINGSBY HOUSE, WROTHAM ROAD, MEOPHAM, KENT. TEL. 0474 813225 SEMICONDUCTORS 1.75 I.C.8 0.40 0.44 CA270CW MC1307 SN7654AN SN7656AN SN7686NN SN7686NN SN7686NN SN7686NN TAA50 TAA50 TAA50 TAA50 TBA120S TBA130 TBA150 TBA 0.52 0.56 0.35 0.40 0.30 0.30 0.30 0.30 0.78 0.78 0.78 0.46 0.46 0.46 0.33 0.25 0.24 0.27 0.24 BU500 MJE520 R2008B R2010B R2540 TIP28C TIP30C TIP31C TIP41C TIP41C TIP42C TIP41C TIP45 TIP30S TIS91 2N3064 2N3703 2N3704 2N3708 2N3708 2N3708 2N3708 2N3708 DIODES CA270C MC1307 MC1327 AA119 BA102 BA116 BA116 BA116 BA156 BAX16 BB105B BY128 BY127 BY164 OA90 IN914 IN4001 IN4002 IN4003 IN4004 IN4006 IN4007 IN4006 IN4007 IN4108 IN5401 IN5406 IN5406 BFX84 BFX85 BFX86 BFX88 MC1349 MC1350 MC1351 MC1351 MC1352 ML232B ML232B SAS5606 SAS5706 SL901B SL917B SL13170 SL1327Q SSL1310 SN76031N SN76013N SN76033N SN76033N SN76031N SN76031N SN76031N SN76031N BF194 BF195 BF196 BF197 BF198 BF200 BF241 BF257 BF258 BF233 BF336 BF337 BF338 BF355 BF337 BF358 BF345 BF345 BFY50 BFY51 BFY52 BFY99 BR100 BR101 BRC4443 BT108 BT116 BU105 BU108 BU108 BU108 BU108 BU24 BU25 BU208 BC173B BC174A BC182 BC182LB UBF89 UCC85 UCH41 UCH42 UCH81 UCL82 UF89 UL84 UY85 VLS631 VR105/30 VLS631 VR105/30 Z759 12AU7 12AU7 12AX7 12BA6 12BH7 12EI 12SN7GT 30FL2 30FL2 30FL1 40KD6 85A1 85A2 90C1 90CG NEW BRANDED VALVES 0.56 0.48 0.56 0.95 11.00 11.75 11.00 12.50 11.50 12.50 1.89 0.76 1.85 0.76 1.85 0.76 0.80 0.80 0.80 0.80 PCC85 PCC89 PCC89 PCC89 PCF80 PCF80 PCF80 PCF80 PCF801 PCF802 PCF805 PCF805 PCF806 PCL80 PCL83 PCL83 PCL83 PCL83 PCL83 PCL84 PCL85 PCL85 PCL85 PCL80 PCR80 PCR80 PCL81 PCR80 PCL81 PCR80 PCL81 P 0.54 0.72 0.72 1.35 0.60 28.25 8.25 12.25 13.95 45.25 1.25 3.25 3.25 1.25 3.25 1.75 1.75 1 6CL6 6EA&A 6J5GT 6KD6 6L7 6LD20 6L6GC 6L6GT 6SL7GT 6SN7GT 6V6GT 6X5GT 11E2 12AC6 0.60 0.60 1.20 1.20 1.20 1.20 1.70 0.70 0.70 0.70 1.10 0.78 0.78 0.78 0.78 1.35 28.80 1.80 1.80 1.80 1.80 1.80 1.50 0.69 0.65 0.80 1.05 0.95 16.50 1.85 1.24 2.50 2.80 5.46 1.20 1.09 GY501 GZ32 GZ33 GZ34 KT51 KT86(USA) KT86(UK) KT77(UK) KT88(USA) KT88(USA) KT88(USA) KT88(USA) ME1400 MU14 N78 OA2 OB2 PC86 PC86 PC88 PC97 PC97 YL1080 Z759 Z803U ZC1040 14S7 2AS15A 2D21 2D21W 3AW2 3A/147J 4CX250B 4CX-350A 5B/255M 5B/255M EL.38 EL.81 EL.81 EL.86 EL.95 EL.360 EL.821 EL.822 EM.80 EM.84 EM.80 EM.84 EM.80 EM.91 EN.92 EY.91 EY.92 EY.93 12AT7 WIREWOUND RESISTORS 4R7 5R6 6R8 10R 22R 33R 47R 68R 100R 150R 220R 330R 470R 1K 1K5 1K9 2K2 2K7 3K3 3K9 4K7 5K6 6K8 RG3-230A STV280/80 STV280/80 TY2-125A TY3-250A TY4-350 TY4-500A U19 U25 UABC80 0:12 5R4GY 5R4WGY 5U4G 5Z4G 6AF4A 6AW8 6BW6 5K6 6K8 8K2 10K 12K 15K 22K 1R 1R5 2R2 3R3 4R7 5R6 6R8 10R 15R 22R 33R 47R 68R 10R 150R 220R 470R 680R 1K 2K2 3K3 4K7 6K8 10K 10K 15K II WATT 0.17 Many other types available. P&P 50p ON ALL ORDERS Please phone or send list for quotation Export & Trade Enquiries Welcome IR 1R5 2R2 3R3 4R7 6R8 10R 15R 22R 33R 47R 68R 100R 150R 220R 470R 680R 1K 3K3 4K7 6K8 10K 15K 22K PLEASE ADD VAT @ 15%

WW-024 FOR FURTHER DETAILS

TRANSCENDENT 2000 SINGLE BOARD SYNTHESIZER

Designed by consultant Tim Orr (formerly synthesizer designer for EMS Ltd.) and featured as a constructional article in ETI, this live performance synthesizer is a 3 octave instrument transposable 2 octaves up or down giving sweep control, a noise generator and an ADSR envelope shaper. There is also a slow oscillator, a new pitch detector, ADSR repeat, sample and hold, and special circuitry with precision components to ensure tuning stability amongst its many features.

The kit includes fully finished metalwork, fully assembled solid teak cabinet, filter sweep

WIRELESS WORLD FEBRUARY 1981

The kit includes fully finished metalwork, fully assembled solid teak cabinet, filter sweep pedal, professional quality components (all resistors either 2% metal oxide or ½% metal film), and it really is complete — right down to the last nut and bolt and last piece of wire! There is even a 13A plug in the kit — you need buy absolutely no more parts before plugging in and making great music! Virtually all the components are on the one professional quality fibreglass PCB printed with component locations. All the controls mount directly on the main board, all connections to the board are made with connector plugs and construction is so simple it can be built in a few evenings by almost anyone capable of neat soldering! When finished you will possess a synthesizer comparable in performance and quality with ready-built units selling for many times the price.

Comprehensive handbook supplied with all complete kits! This fully describes construction and tells you how to set up your synthesizer with nothing more elaborate than a multi-meter and a pair of ears!

COMPLETE KIT ONLY £168.50 + VAT!



Cabinet size 24.6" × 15.7" × 4.8" (rear) 3.4" (front)

NEW! TRANSCENDENT POLYSYN



Cabinet size 31.1" x 19.6" x 7.6" (rear) 3.4" (front)

AS FEATURED IN ELECTRONICS TODAY INTERNATIONAL

INTERNATIONAL

By brilliant design work and the use of high technology components the Polysynth brings to the reach of the home constructor a machine whose versatility and range of sounds is matched only by ready-built equipment costing thousands of pounds. Daily not receive the expert support of the property of the

COMPLETE KIT ONLY £320 + VAT (Single Voice)

Extra voices, £52 + VAT or £48 + VAT if ordered with kit.

EXPANDER, COMPLETE KIT £295

Although using very advanced electronics the kit is mechanically very simple with minimal wiring, most of which is with ribbon cable connectors. All controls are PCB mounted and the voice boards fit with PCB mounted plugs and sockets. The kit includes fully finished metalwork, solid teak cabinets, professional quality components (resistors 2% metal oxide or metal film of 0.5% and 0.1%), nuts, bolts, etc.

TRANSCENDENT DPX

MULTI-VOICE SYNTHESIZER

Another superb design by synthesizer expert Tim Orr published in **Electronics Today International**

COMPLETE KIT ONLY £299 + VAT!



Cabinet size 36.3" × 15.0" × 5.0" (rear) 3.3" (front)

The Transcendent DPX is a really versatile 5 octave keyboard instrument. These are two audio outputs which can be used simultaneously. On the first there is a beautiful harpsichord or reed sound—fully polyphonic, i.e. you can play chords with as many notes as you like. On the second output there is a wide range of different voices, still fully polyphonic. It can be a straightforward piano as a honky tonk piano or even a mixture of the two Alternatively you can play strings over the whole range of the keyboard or brass over the whole range of the keyboard or should you prefer — strings on the top of the keyboard and brass as the lower end (the keyboard is electronically split after the first two octaves) or vice-versa or even a combination of strings and brass sounds simultaneously. And on all voices you can switch in circuitry to make the keyboard touch sensitive! The harder you press down a key the louder it sounds — just like an acoustic piano. The digitally controlled multiplexed system makes practical touch sensitivity with the complex dynamics law necessary for a high degree of realism. There is a master volume and tone control, a separate control for the brass sounds and also a vibrato circuit with variable depth control together with a variable delay control so that the vibrator comes in only after waiting a short time after the note is struck for even more realistic string sounds.

To add interest to the sounds and make them more natural there is a chorus / ensemble unit which is a complex phasing system using CCD (charge coupled device) analogue delay lines. The overall effect of this is similar to that of several acoustic instruments playing the same piece of music. The ensemble circuitry can be switched in with either strong or mild effects.

As the system is based on digital circuitry digital data can be easily taken to and from a computer (for storing and playing back accompaniments with or without pitch or key change, computer

though the DPX is an advanced design using a very large amount of circuitry, much of it very sophisticated, the kit is mechanically extremely simple with excellent access to all the circuit ards which interconnect with multiway connectors, just four of which are removed to separate the keyboard circuitry and the panel circuitry from the main circuitry in the cabinet. The kit includes fully finished metalwork, solid teak cabinet, professional quality components (all resistors 2% metal oxide), nuts, bolts, etc., even a 13A plug!

MANY MORE KITS AND ORDERING INFORMATION ON PAGE 91

All projects on this page can be purchased as separate packs, e.g. PCBs, components sets, hardware sets, etc. See our free

IC SOCKET PACKS

ALL AT ONLY £1.00 each

VOLTAGE REGULATORS

Cast TO220

MICRO E

NPN silicon transistors, plastic case, perfect and coded C108 = BC108 TO-18 plastic.

0/No. SJ29. 50 off £2.50 100 off £4.00, 1,000 off £25.00

AUDIO ACCESSORIES

AUDIO ACCESSURIES
SJ75 FM coax cable – plain copper conduction cellular polythene insulated & plain copper braided PVC sheath – impedance 75 ohms
SJ76 1 Board containing 2×5 pin DIN sockets 180° c2-2 pin DIN loudspeaker sockets
SJ77 A 5-pin DIN 180° chassis/normal socket incl. DPDT switch

DISC CERAMIC CAP

100 Disc Ceramic Cap. Mixed values covering complete range 3PF-4,700PF.

SUPER VALUE

O/No. SJ121, £1.00

SWITCHES

uA7905 uA7912 uA7915 uA7918 uA7924

14 8 pin 12 14 pin 11 16 pin 8 18 pin 7 20 pin

BI-AND SAVE SALE-81

BC108 FALLOUTS

50 NPN BC107/108 SJ124 £1

Manufacturars out of spec on volts or gain or neither - Metal TO18 case - You test.

50 PNP BC177/178 SJ1244 £1

DIODES

300 IN4148 Type - uncoded Silicon Diodes Case DO-35 - you to test. O/No. SJ129. £1.00 per Pak

Silicon Fast Switch

NPN - like 2N706/2N2369 You select by test!

O/No. SJ125. 50 for £1.00

Special Introductory Offer

2716 @ £6.00

SPECIAL OFFER LINEAR IC's

5 for £0.90 5 for £0.80

5 for £2.50

COMPUTER IC's EPROM 2708 @ £3.00

D.RAMS 4116 @ £2.25

EPROM 2516/

NE555 741P NE556

72723 14 pin

GERM, DIODES

200 Mixed Diodes — mainly Germ 0A81-91-1N34/60 GC61/62 etc. Case DO-7. Coded and uncoded — You to test — Velue all the way!

O/No. SJ127. £1.00 per Pak. SIL DIODES

200 Mixed Diodes – mainly SILICON case DO-7 0A200/202 General purpose 200mA marked and uncoded – you to sort & test – Outstanding Value!

O/No. SJ128. £1.00 per Pak

AUDIO AMPLIFIER

5 watt Audio Amplifier Modula

Special Clearance Offer

O/No. AL20, €2.50

HEADPHONES

NEW Improved Lightweight Stereo Headphones including double headband and padded earcups - Impedance 8 ohms - Fre-quency 30-18000Hz ALL Black. O/No. 885. £4.00
As above but with coiled lead and n

O/No. 884, £7,00

HEADPHONE ACCESSORIES

7 metre Headphone Extension Lead.

O/No. 136 £1.50

ANTEX

Antex X25 Iron - 25 watt soldering iron. OUR SUPER SALE PRICE, Great reduction O/No. 1931, £4.00 ST3 Iron Stand - Suitable for above

O/No. 1939. £1.25 each

POPULAR (CMOS)

CD4001 CD4007 CD4011

1 of each, normal price £1.80 for 5 — Our price £1.30 for 5 CD4081 O/No. SJ1245

PLUGS & SOCKETS

Set of 4 1-metre Colour coiled leads with phono plug ends— ideal for audio and test use.

Outstanding Value. O/No. SJ122. £1.00 per Pak

mm Plugs & Sockets in Red & Black. O/No. SJ123. 5 prs £1.00

CAPACITORS

SJ11 150 Caps. mixed types & values. £0.50 SJ12 60 Electrolitics all sorts mixed. £0.50 SJ13 40 Polyester/polystyrene capacitors mixed. £0.50 mixed. £0.50
SJ14 50 C280 type capacitors mixed. £1.00 SJ15 Polystyrene Caps 1, 160v SJ16 40 Low volts electrolitics mixed values up to 10v. £0.50

TRANSFORMERS

	MINIATURE	MAINS	Primary	240v
No.	Secondary			£0.70

CASSETTES SUPER VALUE & A GREAT SAVING!!! C120 Dindy Cassettes -2021 8v-0-8v 10UmA 2023 12v-0-12v 100mA 2035 240v Primary 0-55v 2A Secondary £5.50 O/No. SJ32, 10 for £3.50

SJ28 20 TTL74 series gates – assorted 7401-7460 rs. 100 ps. 353 Mammoth IC Pak. Approx 200 ps. assorted fall-out integrated circuits including logic 74 series – Linear audio and DTLMany coded devices but some unmarked – you to identify £1.00 RESISTORS

SJ1 200 Resistors mixed values. 50.50 Carbon resistors 11 watt 20.50 SJ2 200 Carbon results from the preformed.
SJ3 100 1 wattr miniature resistors mixed values £0.80 values. values.

SJ4 60 ½ watt resistors mixed values
SJ5 50 1-2 watt resistors mixed pot

SJ7 30 2-10 watt wirewound resistors £0.50

NPN BD131 TO-126-NPN untested. O/No. SJ84. 25 for £1.00

TO66 SCRs 5 Amp — ALL good — untested for volt — good yield 400.

O/No. SJ130. 10 for £1.00

FM Indoor Tape/Ribbon Aerial O/No. 107. 40p each HI-FI CAR AERIAL
4-section fully retractable & locking SPECIAL
PRICE. O/No. 109. £1.40 each

BI-PAK'S OPTO BARGAIN! Valued at over £10 -Normal Retail

We offer you a pack of 25 Opto devices to include 'LED's large and small in Red, Green, Yellow and Clear 7. segment Displays both Common Cathode and Common Anode PLUS bubble type displays - like DL-33. Photo Transistors – similar to OCP71 and Photo Detectors will cost you just ...

£4.00!

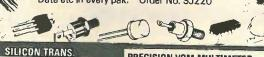
and we guarantea your monay back if you are not complately satisfied. Full data etc included O/No. SJ120.

Semiconductors from Around the World

100 A collection of Transistors, Diodes, Rectifiers, Bridges, IC's, SCR's, Triacs both Logic and Linear + Opto's all of which are current everyday usable devices.

Guaranteed Value over £10 at Normal Retail Price yours for only £4.00

Data etc in every pak. Order No. SJ220



PRECISION VOM MULTIMETER SJ25 100 Silicon NPN transistors all perfect & coded — mixed types with data — equivalent sheet — no rejects £ 2.50 SJ26 100 Silicon NPN transistors all perfect & coded — mixed types and cases, data & equivalent sheet £ 2.50 SJ27 50 Assorted pieces of SCR's, diodes & rectifiers incl. stud types, all perfect — no rejects, fully coded — date incl. £2.50 20,000

OUR SPECIAL OFFER PRICE £11.00 each.

O/No. 1323 Use your Barclay or Access Card! NPN TRANSISTORS

POTENTIOMETERS 15 Assorted Pots 20 Assorted Slider Pots £1.00 10 100 K Lin Slider Pots 40mm £0.50 25 Pre-sets Assorted £0.50 8 Dual gang carbon pots log and lin mixed values £1.00 SJ50 20 Assorted slider knobs --chrome/black

£1.00 TRIACS 4A 400v TO-202 non-isolated TAG136D £0.40 8A 400v TO-220 isolated £0.60 Diac D32/BR100 £0.15 £0.30

16170 50 metres asst. colours single strand wire.

16187 30 metres stranded wire mixed colours.

16178 5 Main slider switches sesorted. 20.50

1 Board containing 2×5-pin DIN loudspeaker sockets.

KNOBS SJ62 5 15mm chrome knobs standard push fit. £0.50 fit. • £0.50
Instrument knob — black winged
(29×20mm) with pointer. ‡" standard
screw fit.
Instrument knob — black/silver
aluminium top (17×15mm), ‡"
standard screw fit. SJ63 SJ64

Send your orders to: Dept. WW2, BI-PAK, PO BOX 6, WARE, HERTS. SHOP AT: 3 BALDOCK ST, WARE, HERTS. TERMS: CASH WITH ORDER, SAME DAY DESPATCH, ACCESS, BARCLAYCARD ALSO ACCEPTED. TEL: (0920) 3182. GIRO 388 7006 ADD 15% VAT AND 50p PER ORDER POSTAGE AND PACKING.

COMMUNICATIONS RECEIVERS made by Murphy Radio for Navy; high grade Rx covering 60 to 560Kc in two bands and 1.5 to 30Mc/s in 3 bands, uses 13.B7q type valves as 2 RF stages, 3x IF stages at 800Kc. Det.N.Lim. AVC 2x AF stages. BFO and 800Kc crystal Cal. the O/P stage matches to 100 ohm phones or 2 watts into 600 ohm. Controls, Main, Tune Band Sel. RF gain, LF gain. Phone gain, AVC On/off, Selectivity at 8, 3, 1 Kc, or 200 c/s the 1 Kc sel uses Bandpass Crystal filter, the 200c uses Crystal plus Audio Filter, the BFO can be swt to upper or lower beat i.e. 801 or 799Kc int set, also 800Kc for tune. There are two O/P jacks for phones and one for spk. on front panel, provision for 75 ohm Ae I/P or long wire. Complete in steel case, size 13" x 14" deep. Note these Rx require external power supply giving 250v 100Ma and 150v Stab DC 6.3v AC at 4 amps. There is room inside the case to build an internal P.U. Supplied tested with circ, and 40 page handbook. £115.

WIRELESS WORLD FEBRUARY 1981

VIDEO RECORDERS. Philips type LDL1000 portable monochrome 625 line reel to reel type 1/2" tape 75 ohm I/P and O/P 1v sig., .4v Vid ext. size 42 x 34 x 20 Cm weight 12Kg 240v 50c I/P supplied in good condition with 80-page handbook, untested with 2x tapes, fuller spec. on request £185.

TEST SET CT373 Audio bench set 0sc 17c to 170Kc. AF VTVM Dist. meas. set, new cond., with book, full spec. on request, £80.

Above prices include carr./postage & VAT. Goods ex-equipment unless stated new. 2 x 10p stamps for

A.H. SUPPLIES

122 HANDSWORTH ROAD, SHEFFIELD S9 4AE TELEPHONE: 444278 (0742)

Cf. Resistors

values only.

PBRA LTD.

Kent. TN11 OLH

Golden Green, Tonbřidge

Member Crystalate Group

Add 15% VAT to these prices. Sharp MZ80K Computer with Basic tape and a free tape of approx. 50 programs: 20K version £438, 48K version £486. MZ80 I / 0 £63. MZ8073 £498. MZ80FD

2772. PC1211 £83. CE121 £12. PRINTERS Seikosha GP80 £250. Oki Microline 80 £349. Free interface and word processor for Superboard 2 included Add 15% V31.

Hopfield (073274) 345

£3.00 1000 (per value) +

carr. and V.A.T. Following

6E8 33E 100E 120E 360E

470E 560E 2K4 2K7 4K7

5K6 7K5 8K2 100K 120K

150K 220K 300K 390K 820K

1/4W 5%

WW-035 FOR FURTHER DETAILS



from £2.80 per 100

from £9.35 100.

from £1.31 1000.

Cf. Resistors, 1/8w-2w from

Wirewound Power Resistors

Cable Sleeves and Markers

Crimp Terminals. Elma Knobs

Devices from £1.14 each.

Catalogue available

(state interests)

OHIO SCIENTIFIC COMPUTERS. New Series 2 Challenger C1P £259+15%. New Series 2 disc version Challenger C1PMF £689+15%. New Superboard 3 £159+15% VAT post free, with free

superboard 2 £189+15% VAT post free, with free power supply and modulator kit. Kits for use with old Superboard 2 (Add 15% VAT.) Guard band kit £8. 4K extra ram £16,85. Display expansion kit approx. 30 lines X >56 characters £20. Case £27. Colour conversion board kit £45 or built £85. CEGMON improved monitor rom £29,50. Cassette recorder £16.

SINCLAIR PRODUCTS SC110. 10 MHz Scope £145. PFM 200 £51.95.

TV GAMES, AY-3-8600 + kit £12.98, Stunt cycle

and Dials, Audible Warning

£4.00 1000.

(Ceramic), 5w-17w OR5-39K

O/No. SJ131. 5 for £0.50 O/No. SJ132, 4 for £0.50

£0.25

Silicon Heat Sink Compound

2nd Quality Pake

1507 10 Assorted colours & Sizes S122 10.125 RED S123 10.2 RED LED CLIPS

1508/125.125 1508/2 .2

MISCELLANEOUS SJ2 0 2 Large croc clips 25A rated for battery chargers etc.
SJ21 Large 7% Mains Neon Tester crows and triver chrome finish.
SJ22 Small pocket size Mains Neon screw-funds.

screwdriver.

SJ23 Siernens 220v AC relay DPDT contacts
10 amp rating – housed in plastic case.
21.00

ODDMENTS

TV GAMES. AY-3-9600+kit 612.88. Stunt cycle chip+kit 220.95.
IC AUDIO AMPS with pcb. JC12 6W £2.50, JC20
10W £3.56.
BATTERY ELIMINATORS. 3-way type 6.77½/9y
300ms £3.60. 100ms radio type with press-stude
9y £4.77, 9+9v £5.99. Car convertor 12v input,
output 4½/6/7½/9y 800ms £3.04.
BATTERY ELIMINATOR KITS. 100ms radio
types with press-stude y £1.84. 9+9v £2.30.
Stabilized 8-way types 3/4½/6/7½/9/12/15/
18v 100ms £3.12, 1Amp £8.10, Stabilized power
kits 2-18v 100ms £3.12, 1-30v 1A £8.30, 1-30v
24.£14.82, 12v car convertor 6/7½/9 y1 A £1.62.
T-DEC AND £5.08 EREADBOARDS. 5-dec £3.79.
t-dec £4.59, expl £2.64, exp300 £6.1.

WW-028 FOR FURTHER DETAILS

SWANLEY ELECTRONICS

Dept. WW. 32 Goldsel Rd, Swanley, Kent 1-dec £4.55, exp4b £2.64, exp300 £6.61. The £4.55, exp4b £2.64, exp300 £6.61. The £3.32. 9-0-9v 75ma 96p, 16.23.08, 2a £4.93. 12-0-12v 100ma £1.20, 1a £3.70. SHARP ¢0MPUTERS.

Post 40p extra. Prices include VAT unless stated. Official and overseas orders welcome. Lists 27p post

Telephone Swanley 64851

CAMBRIDGE LEARNING

Instruction Courses

Computer

12345

Design of

(DDS) £13.50

Digital

Computer

Programme

BASIC

PART 1 Basic Basic

Microcomputers are coming - ride the wave! Learn to program.

Millions of jobs are threatened but millions will be created. Learn BASIC - the language of the small computer and the most easy-to-learn computer language in widespread use. Teach yourself with a course which takes you from complete ignorance step-by-step to real proficiency, with a unique style of graded hints. In 60 straightforward lessons you will learn the five essentials of programming: problem definition, flowcharting, coding the program, debugging, and clear documentation

BOOK 1 Computers and what they do well; READ, DATA, PRINT, powers, brackets, variable names; LET; errors; coding simple programs. BOOK 2 High and low level languages; flowcharting; functions; REM and documentation; INPUT, IF... THEN, GO TO; limitations of computers, problem definition. BOOK 3 Compilers and interpreters; loops, FOR...MEXT, RESTORE; debugging; arrays; bubble sorting; TAB BOOK 4 Advanced BASIC; subroutines; strings; files; complex programming; examples; glossary

Also THE BASIC HANDBOOK (BHB) £11.50 An encyclopaedic quide to the major BASIC dialects. A must if you use other peoples'

and: ALGORITHM WRITER'S GUIDE (AWG) £4.00 Communicate by flow chart! Learn to use Yes/No questions for: procedures, system design, safety, legislation etc. Design of Digital Systems

Understand Digital Electronics

Written for the student or enthusiast, this course is packed with information, diagrams, and questions designed to lead you step-by-step through number systems and Boolean algebra to memories, counters, and simple arithmetic circuits; and finally to an understanding of the design and opera-

tion of calculators and computers BOOK 1 Decimal Octal, hexadecimal, and binary number systems and conversion between number systems; negative numbers; complementary systems. BOOK 2 OR and AND functions; multiple-input gates; truth tables; De Morgan's Laws; canonical forms; logic convertions; Karnaugh mapping; three-state and wired logic. BOOK 3 Half, full, serial, and parallel adders; subtraction; processors and ALU's; multiplication and division. BOOK 4 flip flops; adders; subtraction; processors and ALD's; multiplication and division. BOOK * mp logs shift registers; asynchronous, synchronous, ring, Johnson, and exclusive-OR feedback counters; ROMS and RAMS. BOOK 5 Structure of calculators; keyboard encoding; decoding display-data; register systems; control unit; PROM; address de-coding. BOOK 6 CPU; memory organisation character representation; program storage; address modes; input/output systems; program interrupts; interrupt priorities; programming, assemblers; computers; executive programs; operating systems.

DIGITAL COMPUTER LOGIC & ELECTRONICS. (DCL) £7.50 A course covering the material in italics above, but at a slower pace. (4 vols)

GUARANTEE - No risk to you. If you are not completely satisfied your money will be refunded without question, on return of the books in good condition.

PLEASE SEND ME:-CPB (10,00) BHB (£11.50) AWG (£4.00) DDS (£13.50) DCL (£7.50) FOUR WAYS TO PAY:



1) A U.K. cheque or a U.K. postal order (Not Eire or overseas)
2) A bank draft, in sterling on a London bank (available at any major bank)
3) Please charge my Access/M.Ch Barclay/TrustC/Visa Am. Exp. Diners

4) Or phone us with these credit card details - 0480 67446 (ansaphone) 24 hour service.

THESE PRICES COVER THE COST OF SURFACE MAIL WORLDWIDE. AIRMAIL: Eur, N.Af, Mid.E. edd 1/2 to price of books: Jpn, Aus, N.Z, Pcfc edd 1/2: elsewhere

U.K. Delivery: up to 21 days

Cambridge Learning Limited, Unit 39, Rivermill Site, FREEPOST, St. Ives, Huntingdon, Cambs PE17 4BB England

Reg. in Eng. No. 1328762

HY120

HY60

SIMPLY AHEAD TO SIMPLY AMERICAN STATE OF THE ADDRESS OF THE ADDRES

The range grows bigger...better...

New Profile Amplifiers - Two New Series



CHOOSE AN I.I.P MOSFET POWER AMP when it is advantageous to have a faster slew rate, lower distortion at higher frequencies, enhanced thermal stability, the ability to work with complex loads without difficulty and complete absence of cross-over distortion. I.L.P's exclusive encapsulation technique within fully adequate heatsinks has been taken a stage further with specially developed computer-verified 'New Profile' extrusions. These ensure optimum operating efficiency fromour new MOSFETS, and are easier to mount. Connection is via five pinson the underside. I.L.P MOSFETS ARE IDENTICAL IN PERFORMANCE TO THE COSTLIEST AMPLIFIERS IN THIS EXCITING NEW CATEGORY BUT ARE ONLY A FRACTION OF PRICES CHARGED ELSEWHERE.

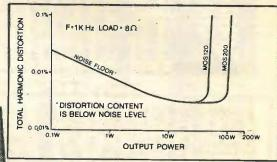
Model	Output Power RMS	Distor- tion Typical at 1KHz	Slew Rate	Rise Time	Signal/Noise Ratio DIN AUDIO	Price &
MOS120	60W into 4-8Ω	0.005%	20V/μs	3µs	100dB	£25.88 +£3.88
MOS200	120W into 4-8Ω	0.005%	20V/μs	3μs	100dB	£33.46 +£5.02

(Standard O-P Transistors)

BIPOLAR

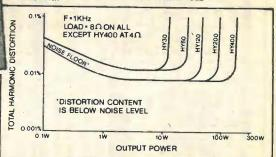
CHOOSE AN I.L.P BIPOLAR POWER AMP
where power and price are first consideration while
maintaining optimum performance with hi-fi quality
and wide choice of models. From domestic hi-fi to
disco and P.A., for instrument amplification, there is
an I.L.P Bipolar to fill the bill, and as with our new Mosfets, we have encapsulated Bipolars within our New
Profile extrusions with their computer-verified thermal efficiency and improved mounting shoulders.
Connections are simple, via five pinson the underside and with our newest pre-amps and power supply
units, it becomes easier than ever to have a system layout housed the way you want it.

Model	Output Power RMS	Distor- tion Typical at 1KHz	Slew Rate	Rise Time	Signal/Noise Ratio DIN AUDIO	Price & VAT
HY30	15W into 4-8Ω	0.015%	15V/µs	5μs	100dB	£7.29 +£1.09
HY60	30W into 4-8Ω	0.015%	15V/μs	5µs	100dB	£8.33 +£1.25
HY120	60W into 4-8Ω	0.01%	15V/μs	5µs	100dB	£17.48 +£2.62
HY200	120W into 4-8Ω	Ö. 01 %	15V/μs	5µs	100dB	£21.21 +£3.18
HY400	240W into 4Ω	0.01%	15V/μs	5μs	100dB	£31.83 + f4.77



Load impedance both models 4Ω - oo Input sensitivity both models 500 mV

Input impedance both models 100KΩ Frequency response both models 15Hz-100KHz-3dB




Load impedance all models 4Ω - ∞ Input impedance all models $100 \text{K}\Omega$ Input sensitivity all models 500 mV Frequency response all models 15 Hz-50 KHz-3 dB



THE NEW PROFILE EXTRUSIONS

The introduction of standard heatsink extrusion for all LLP, power amplifiers achieves many advantages:—
Research shows they provide optimum thermal dissipation and stability. Slotted shoulders allow easy mounting; standardisation enables us to keep our prices competitive. Surfaces are matt black, anodised for higher thermal conductivity. Extrusions vary in size according to module number.



NO QUIBBLE 5 YEAR GUARANTEE 7-DAY DESPATCH ON ALL ORDERS BRITISH DESIGN AND MANUFACTURE FREEPOST SERVICE

NEW PRE-AMPS

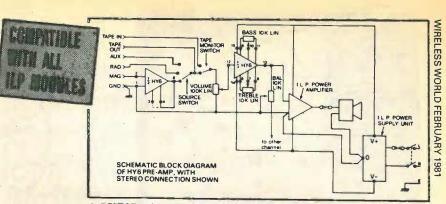
HY6 (mono) and HY66 (stereo) are new to I.L.P's range of advanced audio modules. Their improved characteristics and styling ensure their being compatible with all I.I.P power-amps both MOSFET and BIPOLAR, giving you chance to get the best possible reproduction from your equipment. HY6 and HY66 pre-amps are protected against short circuit

hy6 and Hy66 pre-amps are protected against short circuit and wrong polarity. Full assembly instructions are provided. Mounting boards are available as below.

Sizes - Hy6 - 45×20×40 mm. Hy66 - 90×20×40 mm. Active Tone Control circuits provide ±12dB cut and boost. Inputs Sensitivity - Mag. PU. -3mV: Mic - selectable 1-12mV: All others 100mV. Tape O/P - 100mV: Main O/P - 500mV: Frequency response - D.C. to 100KHz - 3dB.

HY6 mono £6.44+97p VAT Connectors included HY66 stereo £12.19+£1.83 VAT Connectors included

B6 Mounting Board for one HY6 78p + 12p VAT B66 Mounting Board for one HY66 99p + 15p VAT



- DISTORTION TYPICALLY 0.005%
- S/N RATIO 90dB (Mag.
- P.U. 68 dB)
- 38 dB overload margin on Mag. P.U.
- LATEST DESIGN HIGH QUALITY CONNECTORS
- ONLY POTS, SWITCHES AND PLUGS/SOCKETS NEED ADDING
- NEEDS ONLY UNREGULATED POWER SUPPLY ±15 to ±60v

£4.50+0.68p VAT

£8.10+£1.22 VAT

£10.94+£1.64 VAT £13.04+£1.96 VAT

£13.32 + £2.00 VAT

£15.92 + £2.39 VAT £16.20 + £2.43 VAT

£16.20 + £2.43 VAT £16.32 + £2.45 VAT

£21.34 + £3.20 VAT

£21.46+£3.22 VAT

Of the eleven power supply units which comprise our current range, nine have toroidal transformers made in our own factory. Thus these I.L.P power supply units are space-saving, more efficient and their better overall design helps enormously when assembly building. All models in the range are compatible with all I.L.P amps and pre-amps with types to match whatever I.L.P power amps you choose.

PSU30 ± 15V at 100mA to drive up to 12 x HY6 or 6 x HY66 ● THE FOLLOWING WILL ALSO DRIVE I.L.P PRE-AMPS PSU36 for use with 1 or 2 HY30's

ALL THE FOLLOWING USE TOROIDAL TRANSFORMERS

PSU50 for use with 1 or 2 HY60's PSU60 for use with 1 HY120 PSU65 for use with 1 MOS120 PSU70 for use with 1 or 2 HY120's PSU75 for use with 1 or 2 MOS120

PSU90 for use with 1 HY200 PSU95 for use with 1 MOS200 PSU180 for use with 1 HY400 or 2 HY200

PSU185 for use with 1 or 2 MOS200

TO ORDER Send cheque or money order payable to LL.P Electronics Ltd and crossed. Or pay by ACCESS or BARCLAYCARD. Cash payments must be in registered envelope; if C.O.D. payment is wanted, please add£1.00 to TOTAL value of order.



1971-1980 TEN YEARS OF PLANNED **PROGRESS**

When, in 1971, Ian L. Potts founded his now world-famous company, he saw the need for a different and more rational approach to exploiting to the full, the potential that lay in modular construction. New thinking was badly needed. The result was a range of modules revolutionary in concept. The rightness of this new thinking is shown by the size of the company today, its new factory, its vast exports, its acceptance by constructors as the modules to build with. The range grows bigger and better. Exciting new lines (in no way conflicting with existing ones) are well past drawing board stage. This is why I.L.P are simply ahead and staying there.

When ordering or writing about I.L.P products, you do not need to stamp the envelope. Mark it FREEPOST plus the code shown in the address below. We pay the postage for you.

Graham Bell House, Roper Close, Canterbury, Kent CT2 7EP. Telephone (0227) 54778 [Technical (0227) 64723]

Available also from MARSHALLS, WATFORD ELECTRONICS and certain other selected retailers

To: I.L.P ELECTRONICS LTD. CANTERBURY CT2 7EP Total purchase price £:..... I enclose Cheque [] Postal Orders [] International Money Order [] Please debitmy Access/Barclaycard Account No.

BRITAIN'S FOREMOST QUALITY MODULE SUPPLIERS



A European source for Microwave and Ceramic Chip Capacitors

is now available from Pascall who offer the full range from Eurofarad, one of Europe's leading capacitor manufacturers. Eurofarad's specifications meet all industrial, military and aerospace applications.

- 4 sizes
- E6 & E12 kits available
- UK stock of individual
- Available with ribbon

■ Tinned termination

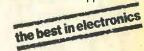
High self-resonant frequency

- High power capability
- High stability

Pascall Electronics Limited Hawke House, Green Street, Sunbury-on-Thames, Middlesex TW16 6RA Telephone: (09327) 87418 Telex: 8814536



Def. Stan. 05-31/BS 9000/CECC Approved.




WW - 064 FOR FURTHER DETAILS

For further details send for

the Eurofarad Shortform - now!

Eurofarad



100 pairs ENG.

Earinas of 600 pairs £250 EX.STOCK.

5 or 12 wofter TRABES ATES valtage regulators 540 cm.
100m/mps [1009] per 10 £4.50.

CARONS NEA POSETTYE VARIABLE 5 volt 100m amp variable. 18-24Y 55p eq. YEXAS 10 WATT, IC Amp SN76018 5-pie packago £1.25, 10 2W MIN. W/W YOL. CONTROLS 108-47K, 10 far ES 10 TURN POTS, 478-100K, 10 fer £17.50 60 Kohm £0.55

> 404 Edgware Road, London, W2, England 01-723 1008/9

Full training courses are individually tailored to customers' For full details of our service contact Neil Jupp FAIRCREST ENGINEERING LTD. Willis Road, Croydon, I CRO2XX. 01-684 1422/01-684 0246 WW-047 FOR FURTHER DETAILS STEREO DISC AMPLIFIER 2 THE MOST THOROUGHLY RESEARCHED DISC AMPLIFIER THERE IS for Broadcasting, Disc Monitoring and Transfer Ring or write for full specifications of this or PPM Boxes *PPM2 and PPM3 drive circuits *Ernest Turner movements 640, 642, 643 and TWIN with flush mounting adaptors and illumination kits *Peak Deviation Meter *Programme and Deviation Chart Recorders *Moving Coil Preamplifier * 10 Outlet Distribution Amplifier * Stabilizer *Fixed Shift Circuit Boards. SURREY ELECTRONICS, The Forge, Lucks Green, Cranleigh, Surrey, GU6 7BG. Tel: 04866 5997

TV TUBE REBUILDING

Faircrest Engineering Ltd., manufacture a comprehensive range of equipment for processing all types of picture tubes,

colour and mono. Standard or custom built units for estab-

lished or new businesses. We export world-wide and have an excellent spares service backed by a strong technical team

WIRELESS WORLD FEBRUARY 1981

ANGREX SUPPLIES

Climax House, Fallsbrook Rd., Streatham, London SW16 6ED Tel: 01-677 2424 Telex: 946708 SEMICONDUCTORS OC208
OC206
OC206
OC207
OC206
OC207
OC207 BD1325
BD1326
BD1326
BD1327
BD1389
BD1404
BD1811
BD1381
BD GEX66 (GEX561) GJ3M (GEX561) GJ3M (GM0578A KS100A MJE340 MJE371 MJE520 MJE371 MJE520 MJE305 MPF102 MJE305 MPF103 MPF104 MJE306 MPS106 M ZTTX500
ZTTX500
ZTX530
ZTX530
ZTX531
ZTX530
ZTX530
IN914
IN916
IN4001
IN4004
IN4006
IN4006
IN4006
IN4006
IN4006
IN4007
IN5401
IN BF258 BF259 BF336 BF337 BF338 BF321 BF528 BF581 BF581 BF581 BF585 BFW10 BFW11 BFX84 BFX87 BFX87 BFX87 BFY52 BFY51 BFY52 BFY51 BFY52 BFY52 BFY52 BFY51 BFY52 BFY52 BFY51 BFY52 BFY52 BFY53 BFY53 BFY53 BFY53 BFY54 BFY56 BFY51 BFY56 BFY51 BFY56 BFY51 BFY56 BFY56 BFY51 BFY56 BFY56 BFY51 BFY56 BFY51 BFY56 BFY51 BFY56 BFY51 BFY56 BFY51 BFY56 BFY56 BFY51 BFY56 BFY51 BFY56 BFY51 BFY56 BFY51 BFY56 BU206 BU206 BU208 BY100 BY126 BY127 BZX61 Series BZY88 Series CRS3/40 CRS3/40 E1301. E1807. E1807. E1807. E1807. E1807. E1807. E1808. E1 UY41 1.44 UY85 1.26 VLS631 15.24 XG1-2500 42.04 XG2-6400113.50 XG5-500 28.52 XG2-6400106.15 XR1-1600A VALVES PC87
PC80
PCC84
PCC88
PCC88
PCC88
PCC88
PCC88
PCC89
PCS89
PCS89
PCS89
PCS89
PCS89
PCF80
PC 34.50 28.75 55.20 41.25 65.20 75.20 QZ06-20 30-48
R10 35.75
R17 4.99
R10 3.75
R17 4.99
R10 1.88
R19 1.88
R19 1.88
R19 1.88
R19 1.88
R19 1.89
R19 1. 38.53 XR1-3200 93.15 XR1-3200A XRII-9300A

YD1120

YD1120

YD120

YD A 20.13 QQV06-40A 47.15 QQV07-50 00.66 QQZ03-20A Ex-Equipment 4CX250B 5.75 QQZ06-40A QQ37 14.38 QV03-12 5.13 QV04-7 2.88 QV08-8 00122.28 QY3-85 57.06 QY3-125 61.42 QY4-125 70.16 QY4-400 90.44 QY5-500 168.83 TBA480Q 2.12
TBA520Q 2.85
TBA53Q 2.85
TBA53Q 2.85
TBA55QQ 3.70
TBA56QC 3.70
TBA673 2.23
TBA720Q 2.85
TBA720Q 2.85
TBA720Q 3.34
TBA920Q 3.34
TBA920Q 3.34
TCA76QA 1.59 7495 7496 7497 74100 74100 74110 74111 74118 74118 74120 74121 74122 74123 74125 74126 74128 74132 74175
74176
74178
74179
74180
74190
74191
74192
74193
74194
74195
74196
74199
74198
74199
76013N
TAA570
TAA6305
TAA700 INTEGRATED CIRCUITS 74136 74141 74142 74143 74144 74145 74150 74151 74154 74155 74156 74157 74157 74170 74173 74173 0.59 1.02 2.64 2.99 2.99 1.15 2.30 2.02 2.07 1.08 2.07 1.04 0.86 2.53 2.76 5.06 1.63 1.84 CRTs BASES 7400 7401 7402 7403 7404 7405 7406 7407 7408 7410 7412 7413 7416 7417 7420 7420 7423 7425 7425 7426 7430 7432 7433 7437 7438 7440 7441 7442 7447AN 7450 7451 7453 7454 0.18 0.20 0.39 0.21 0.49 0.49 0.23 0.23 0.23 0.37 0.37 0.37 0.38 0.35 0.35 0.50 0.29 0.35 0.46 0.37 0.37 1.04 0.83 1.35 0.21 0.21 0.21 7460 7470 7472 7473 7474 7475 7480 7482 7483 7484 7486 7490 7491 7492 7493 7494 5ADPI 5BPI 5CPI 5CPIA 5FPI5A 5UP7 DG7-5 DG7-32 DH3-11 VCR97 VCR138 2API 2BPI 3BPI 3DPI 3EGI 3FP7 3GPI 3JPI 3JP2 3JP7 3KPI 3KPI 3WPI 9.78 10.35 11.50 5/75 8.05 6.30 9.26 9.29 11.50 17.25 40.25 23.00 Loctal
Nuvistor base
8 pin DIL
14 pin DIL
16 pin DIL
Valve screeni
cans all sizes 0.35

Terms of business: CWO. Postage and packing valves and semiconductors 30p per order. CRTs £1. All prices include VAT. Price ruling at time of despatch.

In some cases prices of Mullard and USA valves will higher than those advertised. Prices correct when going to press. Account facilities available to approved companies with minimum order charge £10. Carriage and packing £1 on credit orders. Over 10,000 types of valves, tubes and semiconductors in stock. Quotations for any types not listed. S.A.E.

Open to callers Monday-Friday 9 s.m.-5 p.m.

Telephone 01-677 2424/7 Telex 946708

1-24 25-99

Satellite communications and you... Practi

Practical Computing

The February issue, available from leading newsagents, examines the feasibility of exchanging data between home computers, using satellites. In principle a small rooftop dish aerial would allow a home computer in the UK to communicate with other users in the USA and Europe. Just think what that could do to your telephone bills

Also in this issue:

Reviews of MuPet, a multi-user system for linking Pet computers, a new Pet colour monitor And on the software side, a review of OZZ a powerful information-handling system which

can be implemented on a Pet. In the applications area we see how a firm of stonemasons is making use of a micro new

technology coming to the aid of an old craft. All this, plus our regular advice columns for users of Pet Apple and Tandy micros for only 60p. From your newsagents or post this coupon now

Out January 21.



To: Marketing Services Department, Room 316, IPC Electrical Electronic Press Ltd., Quadrant House,

The Quadrant, Sutton, Surrey SM2 5AS. Please post me a copy of Practical Computing every month for a year

enclose cheque/p.o. for £8 (inc) payable to IPC Business Press Ltd

FOTOLAK

POSITIVE LIGHT SENSITIVE AEROSOL LACQUER

Enables YOU to produce perfect printed circuits in minutes! Method. Spray cleaned board with lacquer. When dry, place positive master of required circuit on now sensitized surface. Expose to daylight, develop and etch.
Any number of exact copies can of course be made from one master. Widely used in industry for prototype work.

FOTOLAK £2.00 Developer 30p Ferric Chloride 50p	204mm x 114mm £1.55 204mm x 228mm £3.00 408mm x 228mm £600 467mm x 305mm £9.00
Plain Copper-clad Fibre-glass.	Single-sided Double-sided
Approx. 3.18mm thick sq. ft.	£1 50
Approx. 2.00mm thick sq. ft.	
Approx. 1.00mm thick sq. ft.	£1.50 £4.75
Clear Acetate Sheet for making master, 2	260mm x 260mm 12r

Postage and packing 65p per order VAT 15% on tot G. F. MILWARD ELECTRONIC COMPONENTS LIMITED 369 Alum Rock Road, Birmingham B8 3DR. Telephone: 021-327 2339 Memories 8085 Series 1-24 25-99 5.50 4.50 8085A 11.80 9.50 8085A-2

6.80 4.10 2732 8.50 6.50 2114L (200ns) 2.99 2.75 8155 9.45 7.47 4116 (200ns) 2.62 2.50 8155-2 11.81 8.21 5.90 4.99 2147 (70 ns) 8251A 5.60 4.70 2112 (450ns) 3.00 2.80 5.99 4.90 8253-5 components 8255A-5 4.99 4.67 guaranteed new full 8257-5 10.40 8.40 specification. 8.30 6.33

Please add VAT to your order.

BDS Microsystem Designs Ltd.

28 Pinewood Close, St Albans, Herts AL4 0DS Telephone St Albans (0727) 31831

WW-009 FOR FURTHER DETAILS

NEW! Thurlby 1503 high resolution multimeter £139 Greater resolution, greater accuracy, and greater versatility

434 digits ($\pm 32,768$ counts) 10uV, 10mfl, 1nA resolution 0.05% basic DCV accuracy LCD, fully field portable

7 functions including Frequency

Outstanding price/performance ratio

Thurlby 1503 designed and built in Britain



Thurlby Electronics Ltd. Coach Mews, St. Ives, Huntingdon, Cambs. PE17 4BN. ENGLAND. Tel: (0480) 63570

WW - 063 FOR FURTHER DETAILS

WIRELESS WORLD FEBRUARY 1981

instruments



DIGITAL CAPACITANCE METER

Measures capacitance from 0.1pF to 1 Farad in 10 ranges Resolves to 0.1pF on lowest range · 4 digit easy-to-read LED display · 0.5% accuracy · Uses either rechargeable or disposable batteries. See also Autoranging Model 830.



MODEL 3010 NEW LOW DISTORTION FUNCTION GENERATOR

Features: Generates sine, square and triangle waveforms · Variable amplitude and fixed TTL square-wave outputs · 0.1 Hz to 1 MHz in six ranges · Typical sine wave distortion under 0.5% from 0.1 Hz to 100 kHz. · Variable DC offset for engineering applications · VCO external input for sweep-frequency

PRECISION

For details of the full range of Electronic Test Equipment:-

including Capacitance Meters DMM'S Frequency Counters Scopes Power Supplies and Semi-Conductor Testers

Please Contact

BK PRECISION

RADIO SUPPLIES (Components) LTD.

POBOX 27-39 WHITBY STREET

HARTLEPOOL CLEVELAND.

TELEPHONE: 0429~75750/0429~68002

NEW 31/2 DIGIT AUTORANGING LC DMM

MODEL 2845

- 0.1% accuracyFast reading, 1.5
- 0.5" LCD display
- Autozeroing
 Autopolarity on all
- ranges Audible continuity
- indicator


 Varistor and fuse
- overload protection

 RF Shielded
- Range lock
 Meets U.K. 1244

MODEL 510 PORTABLE TRANSISTOR TESTER

Features: Fast GO/NO-GO in-circuit testing · Fast and thorough GOOD/ BAD out-of-circuit testing · Tests FET's and SCR's in-circuit or out-of-circuit Gives positive emitter-base-collector identification in LO drive-positive base identification in H1 drive · Light-**Emitting Diodes indicate NPN-OK** or PNP-OK · Pocket-size-Over 100 hours of testing from single set of "AA" cells · Digital stability-no adjustments: nothing to go out of

calibration.



520 MHz

FREQUENCY COUNTER

Features: 5Hz to 520 MHz reading guaranteed · Gate times from 10ms to 10 seconds · Period measurement capability · 50 mV input sensitivity at 520MHz · 240 VAC, or 12 VDC · Well protected input circuitry · Temperature compensated crystal oscillator · LED



MODEL 830 **PORTABLE AUTORANGING** DIGITAL CAPACITANCE METER

lead compensation

3 ½ digit LCD display

Banana jacks and special lead insertion

jacks Battery or AC opera-

- ures capacitance
 0.1pF to 200mF
 0.1pF resolution
- No range switching
 10 internal ranges for
- accuracy and resolu
- 0.2% basic accurac Range Hold switch


40-CHANNEL CB SERVICEMASTER

 Greatly simplifies all CB transceiver servicing
 Checks complete CB transceiver performance in minutes
 Checks AM and SSB transceivers, 23 or 40 channel No complex hookups or calculations required
Test results displayed on direct reading

Increases

your CB service profit by savin

MODEL 1040



WW-072 FOR FURTHER DETAILS

103

TEKTRONIX STORAGE OSCILLOSCOPE. Type 434, as few. 12 months' TEKTRONIX OSCILLOSCOPE. Type 647, with 10A2 and 3B11. £500
TEKTRONIX STORAGE OSCILLOSCOPE. Type 564 with 3A6 and 3B4 £350.
TELEGUIPMENT STORAGE OSCILLOSCOPE. Type DM53A £285.
TELEGUIPMENT OSCILLOSCOPE. Type D32. Portable. mains/ E275.
HAMEG OSCILLOSCOPE. Type 512 0B, 50MHZ. £350.
TELEQUIPMENT OSCILLOSCOPE. Type S54A SB 10MHZ. £190.
SE LABS OSCILLOSCOPE. Type S54A SB 10MHZ. £219.
SE LABS OSCILLOSCOPE. Type OS 1000 0B 15MHZ. £226.
TEXTRONIX OSCILLOSCOPE. 547 with 141 plug-in Qual TB. 50MHZ. £275.
TEXTRONIX OSCILLOSCOPE. Type 561A with 3A1 and 2B67 10MHZ. TEKTRONIX OSCILLOSCOPE. Type 537 with 1A1 plug-in Qual TB. 50MHZ. £375. TEKTRONIX OSCILLOSCOPE. Type 533A with CA. DB 24MHZ. £140. HEWLETT PACKARD AC CONVERTOR. Type 3461A £120. MARCONI FM SIQ. BEN. Type 1F10668 PGS. £286. d. 8. E. BRADLEY LTD. R. F. MILLIVOLTMETER, Type 112 £75 ADVANCE AC. VOLTMETER. Type VM77E £80 MARCONI WAVE ANALYSER. T£2330. Good condition. £150 AVO R.F. 810. GEN. MOOIS HF135. £75 MARCONI WAVE ANALYSER. T£2330. Good condition. £150 AVO R.F. 810. GEN. MOOIS HF135. £75 MARCONI SENSITIVE VALVE VOLTMETER. T£2600. £80. MARCONI SENSITIVE VALVE VOLTMETER. T£2600. £80. MARCONI SENSITIVE VALVE VOLTMETER. T£2600. £80. MARCONI SIQ. GEN. MKZ. T£9595A/37. (CT402) £275. TEKTRONIX type 1130 SPECTRUM ANALYSER PLUG-IN. (works, slight corrosion) £325 AIRMEC SIGNAL GENERATOR. Type 204 AM/FM 320MHZ £150 ADVANCE R.F. Signal Generator £2 100KHZ-100MHZ £40 ADVANCE R.F. Signal Generator £2 100KHZ-100MHZ £40 ADVANCE VHF MILLIVOLTMETER WM79 (No probe) £50 ADVANCE SIGNAL GENERATOR type B487 30KHZ-30MHZ £25 COSSOR NOISE LEVEL METER CT494 (£x-Ministry) £18 S.T.C. ATTERNUATOR 0-100D8 75 ohm £5 AVO VALVE CHARACTERISTIC METER £20 ENH.T. UMIT 230V 50cs 25VA 7.5 VE 222.60 SRANDENBURG HIGH VOLTAGE GENERATORS 30KV £50 SRANDENBURG HIGH VOLTAGE GENERATORS 30KV £50 VARIACE £x-equipment. Good condition 20 mm £25 BRANDEMBURG HIGH VOLTAGE GENERATORS 10KV £80
BRANDEMBURG HIGH VOLTAGE GENERATORS 30KV £80
VARIACS Ex-equipment. Good condition 8 amp £28
VARIACS Ex-equipment. Good condition 10 amp £28
CRC GENERATOR TEPGBESO. Sine/square/Triangle, Very good £80
BBK AUTOMATIC VIBRATION EXCITER CONTROL. Type 1018 £50
BBK AUTOMATIC VIBRATION EXCITER CONTROL. Type 1019 £80
MARCONI UNIVERSAL BRIDGE. Type TF668B £00
SOLARTRON TRUE RMS VOLTMETER. Type VM 1484 £75
TAYLOR VALVE TESTER. Type 450 £85
ADVANCE LF OSCILLATOR. Type HTE £45
ADVANCE SIGNAL GENERATOR \$628 150KHZ -220MHZ £80
MARCONI UNIVERSAL BRIDGE. Type 17668A £50
TAYLOR METER MODEL 128. £15
RBS SELEKTOMAT USWY 8N 15221/2 £100
BBK LEVEL RECONDER. Type 29056. £375
SCHLUMBERGER AUTO COUNTER. Type 79056. £375
SCHLUMBERGER AUTO COUNTER. Type 175650 (new) £95
LEVEL MULTIMETER. Type TF618D 10/1/S. £195
MARCONI SIGNAL GENERATOR. Type 17614H. £225
MARCONI SIGNAL GENERATOR. Type 17610 £256
RACAL SIGNAL GENERATOR. Type 17611 £256
MARCONI SIGNAL GENERATOR. Type 17610 £256
RACAL SIGNAL GENERATOR. Type 17611 £256
RAS Z-Q DIAGRAPH BNSSE 2300-2400MHZ £85
RAS POLYSKOP 1 SWOS BN 4244/2/50 £350
WAYNE KERR COMPONENT BRIDGE. CT375 (B521) £75

CONVERT THIS UNIT TO A

SUPER BATTERY CHARGER

Attractive green ministry quality case with removable top and bottom plates — heavy duty power switches,

high powered resistors to control current, good qualit

centre mounted amp meter, strip of wing nut terminals on front panel which can be used for connecting leads. All this for £3.50. P&P £2. Four units £12. Carriage £5.

STEPPING MOTORS 6/12 position with additional where the rotor is coils Device can be used as a tacho. Diagram supplied, Will actually work on 5 volts. 12/24 recommended £1.50 each P&P 75p or 5 for £5 P&P £1.50.

STEPPING MOTORS 200 Steps. 20 oz/in. torque, 12/24 volt input 4-wire £12 each. P&P £1.50

KEYBOARD PAD

Size 3x2½x2" high with 12 Alma Reed Switches. Blue keys marked in green 0-9 and a star with one blank. £4 each, P&P £1, or 5 for £15 P&P £2.

MINIATURE KEYBOARD

ts, marked 0-9 and A-F and function keys. £1.75 each.

Flat metal case — 19.2KHZ; 844 BKHZ; B7G — 10MHZ.

LOUDHAILERS. Transistorised hand-held no leads. Standard internal batteries supplied. How! Switch. £20 ea. P&P £2 INFRA RED QUARTZ LAMPS. 230V 620 Watts. Size 13½" × ½" dia. £1.50 ea. 240V 1650 Watts. Size 22½" x ½" dia., £3

PHOTODIODE DETECTOR 4" fly leads, zap ea.

AMPHENOL. 17-way chassis mount edge connectors 0.1

spacing, 15p ea. I.E.C. Standard MAINS LEAD. Moulded (3 vertical flat pins centre

I.E.C. Standard MAINS LEAD. mounted to venture to sense offset BOp ea.

FANS. 115V 13 Watts. Size 3½ × 3½ × 1½" BRAND NEW. £4.50 ea. Secondhand £2.50 ea.

DELAY LINE. 50 nanosecs. 3 connections — ground-in-out Size 2 × 7/16 × 5/16" New ZSp ea.

MOTOR 12V DC with pulley and integral semiconductor. Speed

LEDEX ROTARY SOLENOIDS, 115V OC. No switch assembly

en.
BRIDGE RECTIFIER. 2 Amp 50p en.
PHOTODIODE DETECTOR 4" fly leads, 25p en.

RAS UNBALANCED STANDARD ATTENUATOR 500hm. BN18942/50 STODDART AIRCRAFT Radio Interference and Field Intensity Meter, type

STODDART AIRCRAFT Radio Interference and Field Intensity Meter, type NM-52A 375-1000MHz (2 pieces) £225
MARCONI SIGNAL GENERATOR. Type TF801B £85
R&S DIRECT CAPACITANCE METER £50
B&K HETERODYNE VOLTMETER (RECEIVER) Type 2005 £250
MARCONI VARIABLE ATTENUATOR. TF1073A/25 £60
MARCONI VARIABLE ATTENUATOR. TF1073A/25 £60
MARCONI VARIABLE ATTENUATOR. TF1073A/25 £60
MARCONI DOUBLE PULSE GENERATOR. Type TF1 400/5 £50
RADIOMETER (COPENMAGEN) WAVE ANALYSER. Type FRA 2CT3B £50
SOLARTRON DIGITAL VOLTMETER. Type LM 1867 £75
MEWLETT PACKARD DIGITAL RECORDER. Type 5050B £50
MATFIELD PSOPHOMETER. Type ORG 657167A £50
ADVANCE DUAL STABILISED D.C. SUPPLY PP3. 0-30V 1A £25
PICTURE MONITOR MODEL PM-52T (5in screen) As new £85
HEWLETT PACKARD POWER SUPPLY 6214A. 0-12Y; 0-1.2A, new, boxed.
£85.
H.P. DC POWER SUPPLY 6209B. 0-320V 0-0.1A and boxed.

HEWLETT PACKARD POWER SUPPLY 6214A. 0-12V; 0-1.2A, new, boxed. e35.

H.P. DC POWER SUPPLY 6209B. 0-320V, 0-0.1A, new boxed. £140

T.O.A. ELECTRONICS LTD Electronic Polyrecorder FER-2T. Mains £120

THE JAMES KING COMPANY FS-1100T FREQUENCY STANDARD £50

MARCONI CARRIER DEVIATION METER. Type £67 £175

SODPEX OSCILLOSCOPE. Type 4D10 B1 10MHZ £170

ADVANCE OSCILLOSCOPE. Type CDU150 DB 35MHZ £225

TELEGUIPMENT OSCILLOSCOPE. Type CDU 150 DB 35MHZ £225

TELEGUIPMENT OSCILLOSCOPE. Type 610 B1 10MHZ £175

COSSOR OSCILLOSCOPE. Type CDU150 DB XY. From £55

HEWLETT PACKARD OSCILLOSCOPE. Type 120B XY. From £55

FLUKE DIFFERENTIAL AC / DC VOLTMETER. MOGH B32A £60

ADVANCE AUDIO SIGNAL GENERATOR. Type H1. Sine / Square £25

R & STUNABLE INDICATING AMP. BN 12121/2 45-500MHZ £100

MURHEAD WAVE ANALYSER 30-31HZ £50

HEWLETT PACKARD DIGITAL VOLTMETER. MOGH B32A £60

HEWLETT PACKARD DIGITAL VOLTMETER. Type 3460B £75

WAYNE KERR THERMOMETER. Type L1100 with probe. £50

HATFIELD RADIO FREQUENCY BYPE M12 £250

SOLARTRON OSCILLOSCOPE. Type CO1400. 0B 15MHZ. From £75

HAMEG OSCILLOSCOPE. Type M12 £250

LABERORY DISPLEY A 5480B WH5 5486A COUNT TE 504 5480A V

H.P. MEMORY DISPLAY 54808 with 5486A Control TB and 5488A Y

FIRE OF THE PROPERTY OF STATE OF THE PROPERTY OF STATE OF OR STATE OF S

PG. E30

8 & K BEAT FREQUENCY OSCILLATOR. Type 1014. £175

ADVANCE OSCILLOSCOPE. Type 0S1000A. DB 20MHZ. £300

DIODES

All new full spec. devices IN3063 BAX 13, 1S44, 1N4148; 1N3470; 1N4151.

100 off £1.50. 1 000 off £10

TRANSISTOR INVERTOR

115V AC 1.7 Amp Input. Switching is at 20Khz. Output windings from Pot Core. Can be rewound to suit own purpose or unit can be broken for host of components. Circuits

WIRELESS WORLD FEBRUARY 1981

FERRET A.T.E.

£650

Phone for details

EDDYSTONE

RECEIVERS Model 730-500KHZ to 30MHZ

£65 each

Model 770R-AM / FM

£95 each

Phone for Special Price

Some models slight imperfections.

INFRA RED IMAGE

CONVERTER Type 9606

(CV 144)

13/4in diameter. Requires single low current 3KV to 6KV supply individually boxed. With

£12.50 each

VARIAN RUBIDIUM

STANDARD Model R20 5mhz, 1mhz, 0.1mhz

£600

EX-MINISTRY SOLID STATE **400 HZ INVERTOR** 28 VDC input, 115V output. Size 7 x 2½ 15in approx. Connection details supplied.

£1.25 each, P&P £2

PULSE TRANSFORMER. Sub min Size 1/2 × 5/16 Secondary centre tapped. New 20p ee.
REMO TV TYPE MULTIPLIER. Two high voltage outputs and

SOME TEKTRONIX 500

range oscilloscopes

From £100. Phone for details

Secondary centre tapped. New 20p ea.
REMO TV TYPE MULTIPLIER. Two high voltage outputs and locus, £1 each.

DON'T TAKE CHANCES. Use the proper EHT CABLE. 10p per metre or £7.50 per 100 metre /drum. P&P £2.

PHOTOGRAPHIC LAMPS. Pearl 230v 500 watt. Screw cap 75p ea. Box of 12 £8.50. P&P £1.50.

RAPID DISCHARGE Capacitors 8mfd 4kV £5 each. P&P £2.

MYSTERY IC PACK. Some 40 pin — good mixture — all new devices. 25 Nc for £1. P&P 50p.

DECOUPLING CAPACITORS

0.05mfd 10V. 0.01mfd, 0.047mfd 250V: 33K. 330pf. All values 100 for £1.50.

EHT. Capacitor 500pf SKV 20p each.

10-way MULTIT COLOUR RIBBON CABLE. New 40p per metre. 15 metres for £3.

CENTAUR 115V FANS 41; × 4 × 11/1" £4.50 ea.

EX-1350 aupment, tested, 50p each.

CONTACTORS. Heavy Duty 24V DC 5 make £1 each.

GEC UHF /VHF 6-button uner £2 each.

S11A PHOTO MULTIPLIER £2 each. P&P £1.

RANCO 250V 18A THERMOSTATS with Control knobs calibrated 50-200 degree C £2.50 each.

SRAND REX blue wire wraps. 30 metres for £1. P&P 25p.

BRAND REX blue wire wraps. 30 metres for £1. P&P 25p.

SLIDER CONTROL 500K Log. Single track. Complete with knob. Length 3½" 25p each.

TANAS FORMERS

AUTO 240V input 115V. 1 Amp output £1.25 each. P&P £1.25.

240V imput 115V. 1 Amp output £1.25 each. P&P £1.25.

240V imput 115V. 1 Amp output £1.25 each. P&P £1.25.

240V imput 115V. 1 Amp output £1.25 each. P&P £1.25.

240V imput 150V. 1.86A. Size 2½ × 2 × 2". Good quality, £1.50 each. P&P £1.25.

£1.50 ea. P&P £1. 240V input Boc. 12V 0.92A. Size 2½ × 2 × 2". Good quality,

240V input 12V 100MA. Size 60 × 40 × 42mm. 50p each. 240V input 12V 100MA. Size 60 × 40 × 42mm. 50p each. 240V input. Soc. 12-0-12V 50MA. Size 53 × 45 × 40mm. £1 ee. 115V input, Soc. 5V 250MA. Size 1 11/6 × 1.5 × 1¼", 2 for

50p. 115V input. Sec 10-0-10V1A. Size 2½ × 2 × 2", 2 for £1.50. SEMICONDUCTORS

N4005 - 5p; 1N4002 - 3p.

BA154, BA243, As 289, accept.
TIP31, TIP41A, 2N5696, AF139, 2TX341
BY127, 10p., BF1B1 20p; BD239 45p; BD241 40p; MA343AT
45p; BD228 50p; BD233 & BD234 Comp Pair 25W — 20p per

pr. at 50p each.

REGULATOR TBA625 8to 20V in — 5V out 100MA T05 Con.
50p each BE256C 20p.

TV AMPLIFIER TBA 120 20p each. 15p es.

DIAMOND H CONTROLS ROTARY SWITCH. Single pale
10-way: Printed Circuit Mount. New 10p es. 100 for £7.50

75325 £1
SN15862 4p
MC4028 85p
7441 40p
74C86 50p
74C161 24p

MOTOROLA DUAL in Line 6 pin Opto Coupler 30p each. Gold

plate tester version 50p seech.
EPROMIS 2708 25.50 seech.
SMITHS around transistorised AUDIBLE WARNING
DEVICES 4V12V. Can be driven from TTL 55p seech.
ELECTROSTATIC VOLTMETERS. 7,50V.25. e.e. PBP £1.50.

TRIMMERS. Sub min. 0, 25 to 1, 25 pf. 1 to 4.5 pf. 7 to 45 pf. All at 5 pc. All at 6 pc. All at

10p sech.
4 D1GIT 7 SEGMENT per digit plus a figure one to the left plus a centre minus sign to the left of the figure one with decimal places between digits. Good brilliance at 1.5 V. 15 connections £2.50 sech. Some E.H.T. Transformers and Capacitors available. Please

enquire.
TELEPHONES 706 style black, grey or blue £5.50 ea; 746 style
black or grey £7.50. Older style black £2.50 each. Oiscoloured
grey 706 £6 ea P&P £1.50 per telaphone.
DC SERVO MOTOR 110V 2.5Amp continuous. Double sheft.
Brand new 4 wire. 4 brush £25 ea. Plus carriage.
PC Mount POTS. Wire wound with knob 200 ohm & 10ohm. 10p

MIN. RELAY 24V. 2 pole c/o. Brand new 75p sach TIME DELAY RELAY O. 1 to 10 secs. 1159 AC. DPDT £5 each. CAPACITORS at 5p sech. 0.14 400V. Smill .ec. block PC Mount German class; 3300f; 220nf;250V; 0.01mlf 160V. INBERT can be used as Microphone/Earpiece (Like used as insert in telephone but superior quality) £x-Min. Brand new wrapped 75p.

in telephone but superior quality; ex-min. Brand new wrapped 2-sp each, or 10 for £8.

TORDIAL TRANSFORMERS, Input 0-120-240 Volts. Output 0-12V; 0-12V. 10VAper winding. Encapsulated — identical to R.S. Components at £8.90. DUR SPECIAL PRICE £5 ea. P&P £1.50.

TANTALUM CAPACITORS—All at 10p each — 100 off £7.50.

22mfd 6V; 39mfd 10V; 22mfd 35V; 1 mfd 35V.

MINIATURE SLIDE SWITCHES. Single pole 2 way 10p each, 10 off £9.

10 of SUP.

HEAVY DUTY RHEOSTAT, 7.50hm 5.5Amp. Diameter 5". dard 14" shaft £2.50 each, P&P £1.50

LARGE EX-MINISTRY SPEAKERS. OUTSIDE 15 ohm or

MINIMUM ORDER £3 VALUE OF GOODS. MINIMUM P&P £1 — where P&P not stated please use own discretion — excess refunded. £5 CARRIAGE ON ALL UNITS. P&P or CARRIAGE and VAT at 15% on total MUST BE ADDED TO ALL ORDERS, CALLERS VERY WELCOME STRICTLY BETWEEN 9am-1pm and 2-5pm Monday to Saturday inc.

BARCLAYCARD (VISA) and ACCESS taken. Official orders welcome.

NORWOOD ROAD, READING

TELEPHONE NO. READING 669656 (2nd turning left past Reading Technical College in King's Road then first right - look on right for door with "Spoked Wheel

WIRELESS WORLD FEBRUARY 1981

POPULAR KITS AND PARTS

TRANSMITTER SURVEILLANCE
Tiny, easily hidden but which will enable conversation to be picked up with FM radio. Can be made in a matchbox — all electronic parts and circuit E2.36

RADIO MIKE Ideal for discos and garden parties, allows complete freedom of movement. Play through FM radio or tuner amp £8.50.

SAFE BLOCK
Mains quick connector will save you valuable time. Features include
quick spring connectors, heavy plastic case and auto on and off switch.
Complete tit £1.95.

LIGHT CHASER
Gives a brilliant display — a psychedelic light show for discos, parties and
pog groups. These have three modes of flashing, two chase-patterns and
a strobe effect. Total output power 750 watts per channel. Complete kit
Price 118. Roody made up £6 extra.

FISH BITE INDICATOR enables anglers to set up several lines then a down and read a book. As soon as one has a bite the loudspeaker emits shill note. Kit. Price £4.90.

entil note. Kit. Proc 18-39.

8 WAVEANDS HORTWAVE RADIO KIT

Bandspread covering 13.5 to 32 metres. Based on circuit which
appeared in a recent issue of Redio Constructor. Complete kit, includes
case.materials, six transistors, and diodes, condensers, resistors,
inductors, switches, set. Nothing else to buy, if you have an amplifier to
connect it on a pair of high resistance headphones. Price £11.85.

SHORT WAVE CRYSTAL RADIO
All the parts to make up the beginner's model. Price £2.30. Crystel
eepiece 65p. High resistance headphones (give best results) £3.75. Ki
includes chassis and front but not case.

RADIO STETHOSCOPE

Easy to fault find — start at the serial and work towards the speak when signal stops you have found the fault. Complete kit £4.88.

INTERRUPTED BEAM KIT
This kit enables you to make a switch that will trigger when a steady beam
of infrared or ordinary light is broken. Main components — relay, photo
transistor, resistors and caps, etc. Circuit diagram but no case. Price

OUR CAR STARTER AND CMARGER KIT has no doubt seved many motorists from embarrassment in an emergency you can start car off mains or bring your battery up to full charge in a couple of hours. The kit comprises: 250w mains transformer, two 10 amp bridge rectifiers, start/charge switch and full instructions. You can assemble this in the evening, box it up or leave it on the shelf in the garage, whichever suits you best. Price £11.50 + £2.50 post.

you best. Price £11.50 + £2.50 post.

G.P.O.MIGH GAIN AMP/SIGNAL TRACER. In case measuring only 5½in x 3½in x 1½in is an extremely high gain (7008) solid state amplifier designed for use as a signal tracer on GPO cables etc. With a radio it functions very well as a signal tracer. By connecting a simple cold to the input socket a useful mains cable tracer can be made. Runs on standard 4½va battery and has input, output sockets and on-off volume control, mounted flush on the top. Many other uses include general purpose amp, cueing amp etc. An absolute bangoin et only £1.85. Suitable 80 chmn earpiece 69p.

VU METER

VU METER Edgewise mounting through hole size 1% × % approx. These are 100 micro emps f.s.d. and fitted with internal 6 volt bulb for scale illumination, also have zero reset. The scale is not calibrated but has very modern appearance. Proce £2.85.

EALANCE METER. Edgewise mounting 100 UA centre zero.

1 % in SQUARE PANEL METER. Eagle full vision plastic front, 50 UA, Price £4.50. 1mA Price £4.03.

WATERPROOF HEATING WIRE, 60 ohms per yard. This is a heating element wound on a fibre gless coil and then covered with p.v.c. Oozens of uses — around water pipes, under grow boxes, in gloves and socks.

DIAL INDICATOR. As used in toolmaking and other precision measuring operations, the famous John Bull accurately show differences of .01 mm. A beautifully made precision instrument, price in most toolshops would be £12-£15. We have a fair quantity. Price £8.20

COMPONENT BOARD Ref. W0998

This is a modern fibreglase board which contains a multitude of very useful parts, most important of which are: 35 assorted diodes and rectifiers including four 3 amp 400v types (medo up in a bridge). B transistors, type BC107 and 2 type BY51, electrolytic condensary of the rectifier including to the rectifier including the rectifier includ

FRUIT MACHINE HEAVT. 4 whoels with all fruits, motorised and with solenoids for stopping the wheels with a little ingenuity you can defy your friends getting the "jackpot", £9.95 + £6 carriage.

DESOLDERING PUMP
Ideal for removing components from computer boards as well as for service work generally. Price £5.35.

4-CORE FLEX CABLE
White pvc for telephone extensions, discolights, etc. 10 metres £2, 100 metres £15. Other multicore cable in stock.

MUGGER DETERRENT
A high-note bleeper, push latching switch, plastic case and tonnector. Will scare away any villain and bring help. £2.50 co.

Numerican made by Honeywell. The action of this device depends upon the dampness causing a membrane to stretch and trigger a sensitive microswitch. Very sensitive breathing on it for instance will switch it or Micro 3 amp at 250 V a.c. Only £1.15.

HALF-PRICE CABLE OFFERS. We have good stocks of

Size	Type	Price	Carringe
and the last	**	100 motres	
1.5	Single	£4,00	£t.75
1.5	Flat twin	£6.50	£2:75
1.5	Flat 3-core & E	€9.75	£3.50
4	Single	£7.50	
4	Flat twin	£11.50	£4.00
6	Flat 3-core	£32.50	£5.00
16	Twin & E	£79.00	£10.00

MINI-MULTI TESTER

noving coil instrument. Deluxe pocket size precision moving coil inst ewelled bearings—2000 o.p.v. mirrored scale. 11 instant ranges measure: DC volts 10, 50, 250, 1000.

C volts 10, 50, 250, 1000.

AC volts 10, 50, 250, 1000.

DC amps 0-100 mA.

Continuity and resistance 0-1 meg ohms in two ranges.

Complete with Test Prods and instruction book showing how to measure capacity and inductance as well.

Unbelieveble value only £6.75 + 50p post and

SUPER HI-FI SPEAKER CABINETS.

Made for an expensive Hi-Fi outfit — will suit any decor. Resonance free cut-outs for 8in woofer and 4in tweeter. The front material is carved Decron, which is thick and does not need to be stuck in end the completed unit is most pleasing. Colour black. Supplied in pairs. Price £6.80 per pair (this is probably less than the original cost of one cabinet). Carriage £3 the pair.

RADIO CHASSIS BARGAIN. 3

waveband radio with stereo emplifier.
Mede for incorporation in a high-cless
radiogram, this has a quality of output
which can only be described as superb. It
is truly hi-fi. The chassis size is
approximately 14. Push buttons select long, medium, short and gram. Controls are balance, volume, treble and bass. Mains power supply. The output is 6+6 watts. Brand new and in perfect working order, offered at less than value of stereo amp alone, namely £6.90. Post £2.00.



MULLARD UNILEX

A mains-operated 4 + 4 stereo system. Rated one of the finest performers in the stereo field this would make a wonderful gift for almost anyone. In easy-to-assemble modular form this should sell at about £30-but due to a special bulk buy and as an incentive for you to buy this month we offer the system complete at only £16 including VA.T. and postage.

FREE CIFT—Buy this month and you will be selled the state of the system of the sy

will receive a pair of **Goodman**'s elliptical B' × 5" speakers to match this amplifier.



THIS MONTH'S SNIP

THERMOSTAT ASSORTMENT

10 different thermostats, 7 bi-metal types and 3 liquid types. There are the CURRENT STATS which will open to protect devices against overload, short circuits etc. or when fitted say in front of the element of a blower heater, the heat would trip the stat, APPLIANCE STATS, one for high personature, others distrible over a mone of temperatures which blower heater, the heat would try the stat, APPLIANCE STATS, one for high temperatures, otherwald justable over a range of temperatures which could include 0-100C. There is also a THERMOSTATIC POD which can be immersed, an oven stat, a calibrated BOILER STAT, finally an ICE STAT which fitted to our water-proof heater element up in the loft could protect your pipes from freezing. Separately these thermostats would cost around about £18 — however, you can have the parcel for £2.50.

WALL MOUNTING THERMOSTATS. The Danfoss, a handsome 2 tone, intended for rooms but is just as efficient in a greenh store. It is suitable for normal air temp range 32F-80F. Price £4.60.




TANGENTIAL HEATER UNIT



3KW MODEL

A most efficient and quiet running blower-heater by Solatron — same type as is fitted to many famous name heaters — comprises meins induction motor, long turbo fan, split 2kw heating element and thermostatic safety trip. Simply connect to the mains for immediate heat. Mount in a simple wooden or metal case or mount direct onto base of, say, Nichelm unwich to 15.889, post 12.1.30d braw or off available. give 2kw, 1kw, cold blow or off avail able 60p extra. 3kw model £6.95 Control switch 95p.



3-CHANNEL SOUND TO LIGHT KIT

Complete kit of parts for a three-channel sound to light unit controlling over 2,000 wats of lighting. Use this at home if you wish but it is plenty ruggal enough for Disco work.
This unit is housed in an attractive two-tone metal case and has controls for each channel, and a master on /off. The audio input and output are by ¼ sockets and three penel mounting fuse holders provide thyristor protection. A four-pin plug and socket facilitate as of connecting lamps, Special snip price is £14.98 in kit form or £18.98 assembled and tested.

AC CONDENSERS

DC at 2 1/2 times the AC					
1.5 mfd 440V	84p	6.25 mfd 250V	£1.00	12 mfd 440V	£2.78
2.5 mfd 440V	87p	8 mfd 250V	£1.27	13 mfd 275V	£1.85
3.4 mfd 440V	£1.00	8 mfd 440V	£1.88	15 mfd 325V	£1.77
3.5 mfd 250V	77p	11 mfd 275V	£1.52	20 mfd 275V	£1.77
5 mfd 570V	£1.52	12 mfd 250V	£1.52	32 mfd 250V	£2.89

SUPER CONSTRUCTOR'S SNIP

Here's a super bargain for you. 100 twist drills, regular toolshop price over £50 yours for only £11.50. With these you will be able to drill metal, wood, plastic etc. from the tiniest holes in P.C.B. right up to about 5mm. Don't miss this snip send your order today.

TERMS: Cash with order—but orders under £10 must add 50p to offset packing, etc.
BULK ENQUIRIES INVITED - PHONE HAYWARDS HEATH 54563 ACCESS & BARCLAYCARD WELCOMED

J. BULL (Electrical) LTD

(Dept. WW), 34-36 AMERICA LANE HAYWARDS HEATH, SUSSEX, RH16 30U

IT'S FREE

monthly Advance Advertising Sergains List gives details a sine enriving or just enrived—often bargains which self ou a our advertisement can appear—it's an interesting list and use—just send S.A.E. Below are a few of the Bargains still dole from previous lines.

DUE TO THE HIGH & RISING PRICES OF FUEL many companies and probably many householders are looking around for ways of saving own of this cost. One Company bought a number of fans from us and fitted these in the calling of their workshops where the hot air tends to collect and help blow this hot air downwards. Another Company has bought fans from us to suck the exhaust from their oil fired central heaters through a zig ago of asbestos pipes the absetsos pipes being in a separate chamber which becomes a hot air chamber, the hot air from this is blown through ducting to wherever it is needed. Basically, whey have cut out the normal chimney and replaced this with one of our high power extractor fans. If you have any other good ideas on heat cost saving, let us know and we will pass it on to other readers.

EXTRACTOR

Ex-COMPUTER MADE BY Woods of Colchester: idea also as blower; central heating systems, fule extraction, etc. Easy fixing through panel, very powerful 2,500 r.p.m. but quiet running. Choice of 2 sizes, 5 E8-60, 6



PING PONG BALL BLOWER-UPPERS

HING YOUNG MALL BLOWER-UPPERS

Have you got to organise a party or charity fund-raising event? Then one always popular way is to have ping pong balls going up and down and being caught. We have some powerful blowers and these should be ideal for this, and of course for more serious purposes. They are 4-stage blowers, coupled to synchronised AC mains motors of approximately ½, hp. They have a terrific suction as well as a high velocity blow. Ex-computers, price £28.

RECHARGEABLE SOLID GEL BATTERY, 12V 5AH, new and nused, made by or for Elpower Corporation of California. Dimension n. long, 3%in. high and 2 ½in. wide. Regular price of similar batteries S. Components, is £25. Limited quantity available at £15 ...

E.H.T. UNITS. One of our specialities has always been E.H.T. transformers, and we probably have bigger stocks than most of our contemporaries. It is surprising what uses these high voltages can be put to — billing files and weeds, lighting central heating boilers, lifting paper, extracting dust, etc. A new one this month is 14.5 KV (dc) 0.5mA. Made by ADVANCE ELECTRONICS, this unit is completely enclosed and has input and output sockets — size of the unit is approximately 6in. x 3in. x 3/kin. Price is £15.30, post £1.

To remind you of the E.H.T. Transformers we stock, here is a list: 2.77

5 KV 5 mA ex new equipment 5 KV 5 mA ex new equipment 5 KV 5 mA with outer casing and E.H.T. outlets 69.48

8.5 KV 10 mA totally enclosed with E.H.T. outlets £1.285

SUPER BREAKDOWN PARCEL with free gift of a desoldering pumperhaps the most useful break-down parcel we have ever offered Consists of 50 nearly all different computer panels on which you will find over 300 (cs. over 300 diodes, over 200 transistors and many hundred other parts, resistors, condensors, multi turn pots, rectifiers, SCR etc., etc. other parts, resistors, condensors, multitum pots, rectiners, SUR etc. et for only £8.60, which when you deduct the value of the dealderic pump, works out to just a little over 4p per panel, +£1.27 VAT +£2 pc (it's a big parcel).

300 WATT MERCURY VAPOUR LAMP. Mezde, ref 90-3104 MAT/V blended. These give a really powerful light but, of course, have to be used with their correct control gear. We are expecting to get this control gear early in the New Year. Price of the lamp is £3.38 +25p. Post 50p.

ANTI-FROST THERM OSTAT. The normal refrigerator type thermosts switches off as the temperature falls and so is not suitable for anti-frost devices. However, we have the Ice-stat — this switches on as th temperature falls and is set to switch on just above freezing point. It is skeleton type stat so would require boxing but the price is modest a \$1.10.

THIN CONNECTING WIRE 500 metre drums, 7 stranded copper core p.v.c. covered available in 10 different colours. Price £7.15.

EXTENSION LEAD BARGAIN. We all know how especially in the cold weather, p.v.c. leads lose a lot of their flexibility, in fact some poor grade p.v.c can be quite stiff and awkward, and will not stay put. We have an extra flexible twin round cable. This is highly suitable for lead lamps, vacuum cleaners, in fact any portable device which does not need an earth. The regular price of this sery flexible cable which is suitable for up to 7.5 amps is 30p per metre, and that is buying 1,000 metres at a time. However, this month you can buy 50 metres for £7.35 inc. post or 250 metres for £7.35 inc. post or 250 metres for £28.50 inc. post.

EXTRA LIGHTWEIGHT HEADPHONES. Stereo, but these weigh only 50 grams (approx. 20z.) Intended for use whilst playing your instrument in a band, or in normal headphone operation. Japanese made, and extremely good quality. £7.95 + £1.10.

COMPUTER PRINTER TERMINAL UNIVAC reference DCT1000, this is a floor standing mains operated printer, which takes a 14 wide paper complete with electronics — in a good clean condition, but untested. Price: £73 + £11.25, plus delivery at cost.

8-BIT PUNCH AND READER UNIVAC. Combined is a neat case, this is their model no. 09/235-15. Made by the Roytron Company of America. Roytron number being 57:1-1. This is a desk standing instrument with input and output leads made for 115 voperation. The case has a perspective window and drawer below to hold the tape. Complete with electronics and in very clean condition. Price £25 inc. poet.

UNIVAC KEYBOARD MODEL NO. F1308-00. A nest keyboard synhably made to be used with the 8 bit punch and reader. Has 57 UNIVAC KEYBOARD MODEL NO. F1303-30. A near keyboard, probably made to be used with the 8 bit punch and reader. Has 57 encoded keys and 10 function switches on a line along the top. The legends on these switches are: auto-manual, monitor off, run-stop, on-line-off-line, keyboard off, printer off, reader off, punch-off, card reader-off, card punch-off,. We have only a few of these, in as new condition. Price £25.

AUTO TRANSFORMER 250v to 115v, 1,1KVA in silvered metal case Used but in perfect order and fully guaranteed. £13.50.

BIG ELECTROLYTICS. Bargain parcel of big electrolytics B for £3.30

From Newtronics

THE NEW EXPLORER/85 SYSTEM

PROFESSIONAL COMPUTER KIT



An inexpensive 8085, S100 Based Computer System designed for maximum flexibility Now available with 8" Floppies

The EXPLORER/85 offers you real design flexibility — you can build the exact system you require. EXPLORER/85 can be your Beginners System, OEM Controller or IBM formatted 8° Hara's the line up.

Disc System. You don't buy more than you need. Prices start from Edg.

Here's the line up:

Intel 8085 microprocessor, 8355 as a really powerful 2K Monitor system, 8155 RAM I/O all on one single Mother board with room for RAM/ROM/PROM/EPROM and two \$-100 pads

(system) to sixth plus plants of prototype snace.

Intel 8095 microprocessor. 8355 as a really powerful 2K Monitor system. 8155 RAM I/O all on one single Mother board with room for mani/nom/rhom/scholar and (expands to six), plus plenty of prototype space.

The 8085 is 100% compatible with the 8080 but 50% faster. The 8355 ROM 2K monitor system includes cassette interface with tape control. Two 8-bit programmable 1/O ports, automatic baud rate selection, labelling of cassette files, etc. 8155 RAM I/O features %K 'scratch pad'. Two programmable 8-bit and one programmable 6-bit I/O ports plus programmable 1/O ports, automatic you can purchase the EXPLORER/85 Mother board flevel A) at this point for as little as 285 or we'll supply it with address decoding and data drives plus wait state generator and separate lyou don't possess a VDU you can add our Keyboard Terminal fless monitor) which features a full ASCII keyboard with upper and lower case with cursor control, Video Display board monitor/TV).

monitor/TV).
Compare these prices carefully and you'll find you are actually getting more for your money.
4K space not enough? Then it's 'JAWS' for you (see below) and you can go up to 64K in 16K steps. We'll let you have a 16K EXPLORER/85 for only £389.
Like a Floppy Disc system? We now have an 8° Drive system with CP/M. We will quote you for a complete system either in kit form or assembled ready to a

LET NEWTRONICS HELP YOU EXPAND YOUR SYSTEM

8' FLOPPY DISC SYSTEM

8' Control Data Corp Professional Drive

1. LSI Controller * Write protect * Single or Double density * Capacity 400K Bytes (SD) 800K Bytes (DD) unformatted * Access time 25ns, Price 6256.

DISC CONTROLLER I/O BOARD

Controls up to 4 Drives * 1771 ALSI (SDI floppy disc controller * On board data separator (IBM compatible) * Disc CONTROLLER I/O Board or use in custom applications * On board crystal controlled * On board 1/O budle sided PC board (glass epoxy), Price 6150.

DISC DRIVE CABINET WITH POWER SUPPLY

DE Live steel cabinet to house single drive with power supply unit to esnure maximum reliability and stability.

DRIVE CABLE SET-UP FOR TWO DRIVES

DRIVE CABLE SET UP FOR TWO DRIVES

Price £19.00.

SAVE £30 by purchasing complete single drive system. One 8' drive, F.D.C. board, cabinet/PS.U. and cables. Regular price £598, Special price £588.

CP/M 1.4 £75. CP/M 2.2 £98. Extended Microsoft Basic £213 (Includes CP/M 2.2).

64K 'JAWS' S100 DYNAMIC RAM BOARD Tast performance lower power consumption latched data outputs the board The board of the board latenage lower power consumption latched data outputs solder mask on both side of the board latenage lower power consumption latched data outputs solder mask on both side of the board latenage lower power consumption latched data outputs solder mask on both side of the board latenage lower power consumption latched data outputs solder mask on both side of the board latenage latenag

Designed for 8080, 8085 and Z80 bus signals works in Explorer/85. Tuscan, Horizon, Sol, as well as all other well-designed S100 computers. WIRED WIRED & TESTED 16K

KITS & TESTED £149 £169 £239 £259 £194 £214 64K £284 £304 16K expansion £45

ELFII

32K

SPECIFICATION
• RCA 1802 8-bit microprocessor with 256 byte RAM expandable to 54K

bytes.

*RCA 1861 video IC to display program on TV screen via the RF Modulator Single Board with Professional hex keyboard fully decoded to eliminate the waste of memory for keyboard decoding circuits. Load, run and memory protect switches. 16 Registers. Interrupt, DMA and ALU (stable crystal clock. Built in power regulator 5-slot plug in expansion bus (less course tors).

SPECIAL OFFER £59.95

ELF II BOARD WITH VIDEO OUTPUT FEATURING THE RCA COSMAC 1802 CPU

STÖP reading about computers and get your "hands on" an ELF II and Tom Pitman's short course. ELF II demonstrates all the 91 commands which an RCA 1902 can execute, and the short course speedily instructs demonstrates all the 91 commands which an RCA 1902 can execute, and the short course speedily instructs you how to use them.

ELF II's VIDEO OUTPUT makes it unique among computers selling at such a modest price. The expanded ELF II septents for engineers, business, industry, scientific and educational purposes.

ELF II EXPANSION KITS

Once you've mastered your ELF II you can then expand it to a full 64K microcomputer with our range of ELF II expansion kits. — Hardware — Firmware — Software — Manuals.

NOW AVAILABLE BASIC LEVEL III with R.P.N. Maths package. Both cassette and EPROM versions.

SEND SAE FOR COMPREHENSIVE BROCHURE

Please add VAT to all prices. P&P extra. Please make cheques and postal orders payable to NEWTRONICS or phone your order quoting BARCLAYCARD. ACCESS

We are open for demonstrations and Sales Monday-Saturday, 9.30 a.m.-6.30 p.m. Near Highgate Underground on main A1 into London.

Oki Microline 80



40, 80 or 132 cols. 6 or 8 lines per inch. 96 ASC II + 64 graphics character set with Centronics compatible interface

Small, light.

quiet matrix printer.

O8 KM norg3

with disposable print head

*9×9 dot matrix * Logic Seeking * Bi-directional * 96 ASCII Characters * 64 Graphics and 8 International Characters * Centronics I/P with optional RS232 and IEEE 488 * Four print densities 40, 80, 66 or 132 columns * Multiple type founts * Self Test * Self Diagnostics Buzzer for end of paper and bell code error

ONLY £359



TVM 10" MONITOR

£99.50

NOW £79.95 IDEAL FOR APPLE NASCOM

Designed for monitoring computers, closed circuit TV and Video Tape Recorders 10° black and white video monitor

10 MHz band width

High-quality metallic cabinet
 Dimensions: 9" x 9" x 9%"

Trade Enquiries Welcome



WW-023 FOR FURTHER DETAILS

TUNE IN to the new-look

This month... 8 EXTRA PAGES OF PROJECTS &FEATURES...

Morse Tutor:

Struggling to pass the Morse test? Build our Morse Tutor and master the c.w. This project fires random Morse at you for practice singly, or in groups of five characters, mixed or plain letters.

Accented letronome:

This device uses a distinct lowering of pitch to accentuate the pre-selected second, third or

ideal beginners project.

UNDERSTANDING

Get on the right frequency every month ... PARAMETERS OR OTHER YOUR COPY NOW!!



February issue on sale NOW 65p

		-						
		TRA	ANSF	ORM	FR	2	Please a	dd 15%
		COR	TINUOL	IS DAT	INCC		VAT af	ter P&P
MIAR	S ISOL	ATORO		JUNA				
- Calla	3 1301	ATORS	Screened)		12 or	24-V	OLT	
10-120,	0-100-120	V (120, 220,	240V) Sec	Separat	e 12V w	rinding	s Pri 22	0- 240V
20 125	175 180 2	to give 55, 60, 20, 225, 230,	110, 115,			1ps		
F VA	(Watts)			Ref.	12v	24v	£	P&P
)/*		£	P&P	111	0.5	0.25	2.42	:52
49	20	4.84	.91	213	1.0	0.5	2.90	.90
	60	7.37	1.10	71	2.0	1.0	3.86	.90
50 51	100	8.38	1.31	18	4.0	2.0	4.46	1.10
52	200	12.28	1.31	85	5.0	2.5	6.16	1.10
53	250 350	14.61	1.73	70	6.0	3.0	6.99	1.10
54		18.07	2,12	108	8.0	4.0	8.16	1.31
55 .	500 750	22.52	2.47	72	10.0	5.0	8.93	1.31
56		32.03	OA .	116	12.0	6.0	9.89	1.52
57	.1000	40.92	OA.	- 17	16.0	8.0	11.79	1.52
58	1500 2000	56.52	OA	115	20.0	10.0	15.87	2.39
59	3000	67.99	. OA	187	30.0	15.0	19.72	2.39
116	3000	95.33	OA	226	60.0	30.0	40.41	OA
115	or 240 se	c only. Sta	te volts	30	VOLT	RANG	GE (Split	sec)
quire	d. Pri 0.2:	20-240V.		- Pri 220-	24UV. VO	Itages a	vailable 3.	4. 5. 6.
EQ I	VOLTE	ANGE (Sp		8, 9, 10,	12, 15, 18	3, 20, 24	l, 30V or 12	V-0-12V
220.24	WUL I I	ANGE (Sp	Int Sec).			15V-0-	15V	
17 2	O 25 30 3	available 5, 7, 13, 40 or 20V-	8, 10, 13,	Ref.	Amp 30v			
V-0-25	V. 20, 30, 3	3, 40 of 20V-	3-20V and	112	204	15v	£	P&P

, 20,	24, 30, 3 V-0-24V a	6, 40, 4	8. 60V. or		nA.	Volts		£	
Pi	VOL1	V (Split S	IGE Sec.) D. 12, 16,	SCREE 240V	NED	MINIA	ATUR	ES P	riı
09	12	24	32.89	OA	92	20	40	32.40	
19	10	20	27.48	OA	, 91	15	30	24.18	
18	8	16	22.29	2.39	90	12	24	21.09	
07	6	12	16.37	1.89	89	10	20	18.98	
06	4	-8	12.82	1.75	88	8	16	16.45	
05	3	6	9.42	1.52	117	6	12	12.29	
04	2	4	7.88	1.31	51	5	10	10.86	
03	1	2	4.57	1.10	21	4	8	8.79	

£ P&P

	6U V	OLT	RAN V (Split Se	GE	SCF	REENED	MINIAT	JRES	Pri	mary
ta	ges ava	ailable	6. 8. 10.	12, 16,	240	V	_			,
	20, 24,	30, 30	6, 40, 48	. 60V. or	Ref.	mA	Volts		£	P&P
			d 30V-0-	30V	238	200	3-0-3	2.	83	.63
		1ps			212	1A, 1A	0-6, 0-6		14	.90
	60v	30v	£	P&P	13	100	9-0-9		35	.44
4	.5	1 1	4.27	1.10	235	330, 330	0-9, 0-9	2.	19	.44
6	2	2	6.50	1.10	207	500, 500	0-8-9, 0-8-	9 3.	05	.85
_	2	4	8.36	1.31	208	1A, 1A	0-8-9, 0-8-	9 3.	88	.90
2	4	6	12.10	1.39	236	200,200	0-15, 0-15	2.	19	.44
ر ۲	5	8	13.77	2.12	239	50MA	12-0-12		88	.37
י ר	6	10	17.42	1.89	.214	300,300	0-20, 2-20		80	.90
1	8	12	19.87	2.12	221	700 (DC)	20-12-0-12		75	.90
,	10	16	27.92	OA	206	1A, 1A	0-15-20, 0-	15-20 5 .	09	1.10
2	12	20	32.51	OA	203	500, 500	0-15-270-	15-27 4.	39	1.10
_	14.	24	37.47	OA	204	1A, 1A	0-15-27, 0-	15-27 6 .	64	1,10
HIGH VOLTAGE				E		AUTO	PANSEO	DAMED	6	-

HIGH VOLTAGE	
MAINS ISOLATING	IV
Pri 200/220 or 400/440	2
Sec 100/120 or 200/240	R
VA Ref. £ P&P	1
60 243 7.37 1.58	1
350 247 18.07 2.12	
1000 250 45.94 OA	
BRIDGE RECTIFIERS	
	1 :
200v 2A 45p	1 9
400v 2A 55p	1
100. 2541 6546	

_	241	10.0		2.12		4	150	0-
9	.250	45.94	4	OA			500	*
Ď	GE R	FCT	IE	FR			1000	
						93	1500	
,	2/			Бр		95	2000	
,	2/			55p	1	73	3000	
,		A+		2.10			4000	0-1
1	4/			35p			5000	
1	4/			35p		7.0	*0, 11	
,	64			£1.40			0, 11	٥,
,	12	2A	- 4	£2.85	;	CA	SED	A
P8	&P 17p	. VAT	159	6			SED	

	0,0	ı
TEST METE	RS	ŀ
AV08 Mk. 5	£106.40	
AVO 71	£43.10	
AVO 73	£58.60	
AVOMM5 MINOR	£36.90	
WEE MEGGER	£87.00	
DA211	47.00	
DA116 Digital	£108.90	
Megger BM 7 (Battery)	58.70	-
DA212	€67.00	
Avo Cases and Acces	sories	
P&P £1.32 VAT	5%	

Amp Price P&P 500MA 2:30 52 14 3:26 90 24 3:95 90 44 6:30 1:10

Now available RADIO NAVIGATIONAL

Satellite Navigation Systems, e.g. Wherefinder II; 2900 series. Marine receivers and acriessories. (Agents for P&O Radio Services)

ANTEX SOLDERING IRONS 15W £4.58, 25W £4.58 Stand for above £1.90. P&P 53p. VAT 15%

AUTU HANSFORMERS

Voltages available 105, 115, 190, 200, 210, 220, 230, 240, Voltages for step up or step down.

Ref. VA (Watts) TAPS £ P&P&P 13° 15 0-115-210-240V 2.73 .81 64 75 0-115-210-240V 4.41 1.10 64 150 0-115-20 220, 240 Step Up or Step Down

UTO TRANSFORMERS

MINI MULTIMETER DC1000V, AC-1000V AC/DC-1000Ω/V DC-100mA. Res—150K 8argain at £7.20 VAT 15% P&P 71p	20VA 75VA 150VA 200VA 250VA 500VA 1000VA 1500VA 2000VA	£42.82	1.03 1.31 1.31 1.67 1.67 1.89 2.65 OA	56W 64W 65W 65W 67W 84W 93W
---	--	--------	--	---

	DARLEY DATE								
	PANEL METERS								
	43mm x		82mm x	78mm					
	0-50μΑ	£6.20	0-50μΑ	£6.70					
	0-500μΑ	£5.95	0-500µA	£6.70					
	0-1mA	£5.95	0-1 mA	£6.70					
	0-30V	£5.95	0-30V	€6.70					
	VU Indica	tor Edge 54m	m x 14mm µA FSD	£2.60					
	VU Panel Ind. 48 x 45mm, 250µA FDS £2.60								
_	Carriage 76p. VAT 15%								

U4315 Budget Meter 20ΚΩ/V. Rangers to 1000V 2.5A AC/DC 500ΚΩ. Res in steel case **£15.85**. P&P £1.32. VAT 15%

METAL OXIDE RESISTORS 5% ¼W. A bargain. Use instead of carbon fil £1 per 100. (In 100s only). P&P 30p + VAT.

SPECIAL 8E7 0-110-120 220 240V Sec 20V 1
OFFER A £1.62. P&P 32p + VAT.

Barrie Electronics Ltd. 3.THE MINORIES, LONDON EC3N 1BJ TELEPHONE: 01-488 3316/8
NEAREST TUBE STATIONS: ALDGATE & LIVERPOOL ST.

000

8010A AND 8012A BENCH MODEL D.M.M.s

ine 80 10A is a general purpose, bench / portable digital multimeter with more functions and features than ever offered for such a low price. Its companion, the 8012A, has odentical characteristics except that it has two additional low resistance ranges, 2Ω and 2ΩΩ to replace the 8010A is 10 ampere current range.

The 8010A and 8012A feature:

The 8010A and 8012A feature:

10 voltage ranges from 200mv - 1000v dc, 200mv - 75v ac.

3 conductance ranges from 200 - 200 nS.

\$\text{period}\$ resistance ranges from 2000 - 20mD - the 8012A has two additional resistance ranges
\$\text{20}\$ and 200.

10 current ranges from 2004 - 24 ACCOO.

M and 2012.

10 current ranges from 200μΑ - 2A AC/DC — the 8010A has two additional current vanges 10A AC and 10A DC.

8010A £159

Carriage and Insurance £3

The 8010A is also available with two rechargeable Nicad size C batteries installed in option

LOW COST, AUTORANGING MULTI-FUNCTION COUNTER

Autoranging in both frequency and period measurement modes
Wide Frequency range — 5 Hz to 80 MHz
High sensitivity — 25 mN. typically 15 mV
Six digit LEO display with leading zero suppression, automatic annunciation and overflow
Optional internal battery back providing 4 hours continuous operation
Autorescor on all gate times, all function switches
Four manually selected gate times providing resolution to 0.1 Hz

Event counting to 10⁶ events with overflow indicator

Signal input conditioning with switchable 1 MHz low pass filter and attenuator
Rugged moulded case with convenient filting/carrying handle
Optional parallel data output with decimal point and annunciation
Traditional high Fluke quality

Self check

MODEL 1900A

HERE IT IS! THE BRAND NEW 8022A HAND-HELD DMM

Consider the following features: 6 resistance ranges from 200 ohm-20 ohms

8 current ranges from 2mA-2A 10 voltage ranges from 200 mv-1000v DC-200 mc-750V

Pocket size — weighing only 370 gms. Full overload protection — will

withstand 6kv spikes
Rugged construction — virtually
indestructable Meets tough military specs -

drop proof In line, pushbutton operation for single-handed useage Incorporates low power cmos chip for low power consumption All this plus a 2-year full guaran-

For only £75 + VAT SOFT CARRYING CASE Carriage and Insurance £3

£7 extra

Even more sophisticated the Fluke 8020A Identical in most respects to the 8022A but in addition incorporates a conductance range from 2mS-200nS.

Price £125

Carriage and insurance £3.00

A handsome soft carrying case is included (this model only)



DC Current: 0-0.05; 5, 250 mA.

Resistance 0-3k ohms 300k ohms 3 Decibels -20-+63 db. Dims 127 x 90 x 32 mm. £10.95 P &P 75p

IC SOCKETS

12p

15p

20p

22p

25p

28p

30p

35p

sockets, only £12.50 + £1 P & P.

8 pin

14 pin

16 pin

20 pin

22 pin 24 pin

28 pin

40 pin



ma, 12 amp.
Resistance: 0 to 6K, 60K, 6 meg, 60 meg.
Decibels: —20 to +56 db.
Short test: Internal huzzer

30,000 DPV
A sturdy and reliable instrument. Has internal buzzer.
AC volts: 0 to 2.5, 10, 25, 100, 250, 500, 1000.
DC volts: 0 to 0.25, 1, 2, 5, 100, 250, 1000.
DC volts: 0 to 0.25, 1, 2, 5, 100, 250, 1000.
DC volts: 0 to 50 25, 1, 2, 5, 100, 250, 1000.
DC volts: 0 to 50 25, 1, 2, 5, 100, 250, 1000.
DC volts: 0 to 50 25, 100, 25, 100, 250, 1000.



DIGITAL MULTIMETERS NOW AVAILABLE

THE 8024A HAND HELD DMM This model incorporates all the features of the 8020A but in addition has: A peak hold switch which can be used in AC or DC for volts and current functions. Audible continuity testing and level detection for sensing logic levels.

A temperature (°C) range for use with a

thermocouple. £149.

Carriage and Insurance £3
The following accessories are in stock now £18.00 £45.00 £32.00 £55.00 8008 Touch and Hold Probe . . 80K-40 High Voltage Probe 81RF RF Probe to 100 MHZ 80T-150C Temperature Probe (C) 801-600 Clamp-on AC Current Probe



PLEASE ADD 15% VAT TO ALL ORDERS EXCEPT WHERE ITEMS MARKED 'VAT INCLUDED.'

CALLERS WELCOME We are open 9 a.m.-6 p.m. Monday-Saturday We carry a very large selection of electronic electro-mechanical items

ROTARY STUD SWITCH

PLESSEY 30-way, 2 bank,
Single pole, Contacts 1 amp
Single pole, Contacts 1 amp
Single pole, Contacts 1 amp
Make before prekt, Stop
Initiately adjustable swingling
Initiately adjustable swin £3.25 P&P 50p



£235 Carriage and Insurance £3

BENDIX MAGNETIC C. VICH

RO-TECH COMPONENT 364 EDGWARE ROAD, LONDON, W.2. TEL: 01-723 5667

PURE GOLD!

Top-quality, low-profile, gold-plated contacts,



Any mix. Minimum order £10. Add £1 P & P Special Offer: 10×14 pin, 10×16 pin, $5 \times$ all others, total 55

ORION

Orion Scientific Products Ltd., 10 Wardour St., London, W.1

WW-060 FOR FURTHER DETAILS

MAINS INTERCOM NO BATTERIES, NO WIRES. Made to high Safety and Telecommunications Standard. The modern way of instant 2-way communications. Just plug into pawer socked. Ready for use. Crystal clear communications from room to room. Range 1/6, mile on the

same mains phase with call buzzer and light indicator. On-off switch. Volume control, Useful as inter-effice intercom between office and warehouse. In surgery and in homes, between house and garage. Also useful as burgiar alarm, 6 months' service guarantee, P&P £1.85, Also F.M. 2-channel model £55.85 + VAT £8.40 + P&P £1.95 per pair.

New improved battery operated Telephone Amplifier with detached plug-in speaker. Placing the receiver on te the credite activates on viet which for immediate two-way conversation without Nodding the hand-set. Many people can listen at a time. Increase efficiency in oblice, shop, workshop, Perfect for conference calls, leaves the user's hands free to contend the contended of the make notes, consult files. No "holding on", save mency and long-distance calls. Volume central Model with conversation recording facilities. Price £20.95 + VAT £3.15, post and packing for either

TELEPHONE AMPLIFIER

£18.95

+ VAT £2.86

+ P&P £1.25

laycard and Access welcome WEST LONDON DIRECT SUPPLIES (WW)
169 KENSINGTON HIGH STREET, LONDON W8 6SN

COMPUTER APPRECIATION 86 High Street, Bletchingley, Redhill, Surrey RH1 4PA. Tel: Godstone (0883) 843221

PDP 11/23 STYTEM, Comporting 11/23 card with memory management chip. WXY 11-X multifuscion card with BR bytes, 2 serial interface channels and 2 x 2718 EPROMs. 64K bytes MSV11 card. YLOGICS Model C510 date controller with bootstrap; 2 x 10MEC disc drives with combined capacity of 20 m YXLOGICS Model C510 date controller with bootstrap; 2 x 10MEC disc drives with combined capacity of 20 m YXLOGICS Model C510 date controller with bootstrap; 2 x 10MEC disc drives with combined capacity of 20 m YXLOGICS Model C510 date. The combined value of 20 m X 10 m

TELETYPE Model KSR 33. As above, but without paper tape facility £185.00

DATA DYNAMICS Model ASR 390. Mechanically identical to ASR 33 but with addition of 240v operation, motor cur-out feature, reader single stop, stand and silencing cover. RS232 interfece. With low hours and in immaculate condition

immaculate condition

DATA DYNAMICS Model KSR 390. As above, but without tape reader and punch. RS232./V24. 110 Baud.

180.0 DATA DYNAMICS Model KSR 390, As above, but without tape reader and punch. ho232/929, 100 minutes and the process of the proces

Operating stand-aone; or suited to the Control of t

POTTER Model LP. 3000 High-speed (300 lpm) line printer

BCL Matrix printer. 120 cps with dual tractors and long platen (in excess of 300 col.). Unused 2285.00

DOEC Model 4000 bett printer. 65 lpm. Parallel TTL interface. Manufactured 1980 E185.00

DIABLO SERIES 30 DISC DRIVES. These are offered fully refurbished and may be viewed operating on-line at our premises prior to purchase. 2.5 mByte removable cartridge version is directly compatible with the DCC RK05 drive for PDP.LSI 11. RKD5 drive for PDP/LSI 11

£650.00

As above, but with cartridge removable by engineer rather than operator

£6490.00

£6490.00

£6490.00

£6490.00

£6490.00

£6490.00

£6490.00

£6490.00

£6490.00

£6490.00

£6490.00

£6490.00

£6490.00

£6490.00

£6490.00

£6490.00

£6490.00

£6490.00

£6490.00

£6490.00

£6490.00

£6490.00

£6490.00

£6490.00

£6490.00

£6490.00

£6490.00

£6490.00

£6490.00

£6490.00

£6490.00

£6490.00

£6490.00

£6490.00

£6490.00

£6490.00

£6490.00

£6490.00

£6490.00

£6490.00

£6490.00

£6490.00

£6490.00

£6490.00

£6490.00

£6490.00

£6490.00

£6490.00

£6490.00

£6490.00

£6490.00

£6490.00

£6490.00

£6490.00

£6490.00

£6490.00

£6490.00

£6490.00

£6490.00

£6490.00

£6490.00

£6490.00

£6490.00

£6490.00

£6490.00

£6490.00

£6490.00

£6490.00

£6490.00

£6490.00

£6490.00

£6490.00

£6490.00

£6490.00

£6490.00

£6490.00

£6490.00

£6490.00

£6490.00

£6490.00

£6490.00

£6490.00

£6490.00

£6490.00

£6490.00

£6490.00

£6490.00

£6490.00

£6490.00

£6490.00

£6490.00

£6490.00

£6490.00

£6490.00

£6490.00

£6490.00

£6490.00

£6490.00

£6490.00

£6490.00

£6490.00

£6490.00

£6490.00

£6490.00

£6490.00

£6490.00

£6490.00

£6490.00

£6490.00

£6490.00

£6490.00

£6490.00

£6490.00

£6490.00

£6490.00

£6490.00

£6490.00

£6490.00

£6490.00

£6490.00

£6490.00

£6490.00

£6490.00

£6490.00

£6490.00

£6490.00

£6490.00

£6490.00

£6490.00

£6490.00

£6490.00

£6490.00

£6490.00

£6490.00

£6490.00

£6490.00

£6490.00

£6490.00

£6490.00

£6490.00

£6490.00

£6490.00

£6490.00

£6490.00

£6490.00

£6490.00

£6490.00

£6490.00

£6490.00

£6490.00

£6490.00

£6490.00

£6490.00

£6490.00

£6490.00

£6490.00

£6490.00

£6490.00

£6490.00

£6490.00

£6490.00

£6490.00

£6490.00

£6490.00

£6490.00

£6490.00

£6490.00

£6490.00

£6490.00

£6490.00

£6490.00

£6490.00

£6490.00

£6490.00

£6490.00

£6490.00

£6490.00

£6490.00

£6490.00

£6490.00

£6490.00

£6490.00

£6490.00

£6490.00

£6490.00

£6490.00

£6490.00

£6490.00

£6490.00

£6490.00

£6490.00

£6490.00

£6490.00

£6490.0 incomplete drives free of charge to buyers. Service is, in any case, apparently available for IOMEC drive NEW in original boxes WANGCO Model T 1222 disc drives. With one fixed and one top loading platter of 5 mByte cap; 2.500 mm, industry standard; inserface. 2.5UU pm, moustry settled near-time.
(One only brand new)
BURROUGHS disc drives. 2 x 2.5 mByte front loading cartridge in cabinet. Will interface to most a Schematics available
DeE Model (CRI 1 285 cps CARD READER, Without controller
PERTIEC Model 6840-9-25 9-track PE and NRZI tape drives usually available from stock
WANGCO Model 1025 9-track NRZ tape drives. 2 drives mounted in cabinet. (Please enquire for of £175.00 £325.00 £475.00 £1,100.00

BSR DE LUXE AUTOCHANGER Plays 12", 10" or 7" records, Auto or Manual. A high quality unit backed by BSR reliability.

£10.50

£10.50

Stereo Ceramic Cartridge. AC 200/250V. Size 13½-11¼in. 3 speeds. Above motor board 3¾in. Below motor board 2½in. with Ceramic Stereo cartridge. £20 Post £2 Board £1 extra .

HEAVY METAL PLINTHS Post £2 Cut out for most BSR or Garrard decks. Silver grey finish. Size 16 x 14 x 3in. £4.50

BSR DE LUXE TEAK VENEERED MODEL With hinged perspex cover Size 171/2 × 15 × 6in J.V.C. TEAK VENEERED PLINTH

WIRELESS WORLD FEBRUARY 1981

TINTED PLASTIC COVERS Sizes: 14½ × 12½ × 3in. £3.50. 18 × 13¼ × 4in. £6. 18 × 13¹/₄ × 4₁n. £6. 17¹/₄ × 9¹/₂ × 3¹/₂in. £3. 18 × 12¹/₂ × 3in. £6. 18 × 13³/₄ × 3¹/₂in. with standup hinges £7. Post £1.50

BSR SINGLE PLAYER DECKS

8SR P182 3 speeds flared aluminium turntable "S" shape arm, cueing device, ceramic cartridge £26
Post £2.00. Ready cut mounting board. Only £1 extra.

BSR P172 RIM DRIVE QUALITY DECK Manual or automatic play. Three speeds. Precision ultra slim arm. Cueing device. Bargain price With stare@carmic cartridge £20

BSR P207 BUDGET SINGLE PLAYER ideal for disco o small two-speed Hi-Fi system with stereo cartridge £15 cartridge and cueing device.

GARRARD 6-200 SINGLE PLAYER DECK Brushed Aluminium Arm with stereo ceramic cartridge and Diamond Stylus, 3-speeds. Manual and Auto Stop/Start Large Metal Turntable. Cueing Device and Pause Contro Ready cut mounting board only £1 extra. £22 Post £2

ELAC HI-FI SPEAKER 10in. TWIN CONE Large ceramic magnet. 50-16,000 c/s. bass resonance 40 c/s.

8 ohm impedance. 10 watts, RMS. £7.95 Post 99p

POTENTIOMETERS Carbon Track

5kO to 2MQ. LOG or LIN. L/S 50p. DP 90p. Stereo L/S £1.10. DP £1,30. Edge Pot 5K. SP 45p. Sliders Mono 65p. Stereo 85p.

EMI 131/2 x 8in. LOUDSPEAKERS With tweeter and crossover. 10 watt. 8 ohm. 15 watts, 3 or 8 ohm.

£9.95

£10.95

SUITABLE BOOKSHELF CABINET £9.50. Bass woofer, EMI £10.95 Post 99p

THE "INSTANT" BULK TAPE ERASER Suitable for cassettes, and all sizes of tape reels. AC mains 200/250V. Hand held size with switch and lead. Will also demagnetise small tools
Head Demagnetizer only £5
Post 50p

RELAYS. 12V DC £1.25p. 6V DC \$5p.

BLANK ALUMINIUM CHASSIS. 6 x 4—£1.20; 8 x 6—£1.50; 10 x 7—£1.90; 12 x 8—£2.20; 14 x 9—£2.50; 16 x 6—£2.40; 16 x 10—£2.70.

ANGLE ALI. 6 x ¼ x ¼in—25p.

ALUMINIUM PANELS. 6 x 4—24p; 8 x 6—38p;

ALUMINIUM PANELS. 6 x 4—24p; 8 x 6—38p; 14 x 3—40p; 10 x 7—54p; 12 x 8—70p; 12 x 5—44p; 16 x 6—70p; 14 x 9—94p; 12 x 12—£1; 16 x 10—£1.16. PLASTIC AND ALI BOXES IN STOCK. MANY SIZES ALUMINIUM BOXES. 4 x 4 x 1½ £1. 4 x 2 x 2 £1. 3 x 2 x 1 30p. 6 x 4 x 2 £1.30, 7 x 5 x 2½ £1.45, 8 x 6 x 3 £2.20. 10 x 7 x 3 £2.50. 12 x 5 x 3 £2.30. 12 x 8 x 3 £3. SRIDGE RECTIFIER 200V PIV 4 amp £1.50. 8 amp £2.50. TOGGLE SWITCHES SP 30p. DPST 40p. DPDT 50p. RESISTORS. 10Q to 10M. ½W, ½W, ½W, 1½ 2W 10p. HIGH STABILITY. ½W 2% 10 ohms to 1 meg. 8p. Ditto 5%. Preferred values, 10 ohms to 10 meg. 3p. PICK-UP CARTRIDGES SONATONE STAHC £2.50. PICK-UP CARTRIDGES SONATONE STAHC £2.50. BSR Stereo Ceramic SC7 Medium £2. SC8 High £2.
PHILIPS PLUG-IN HEAD. ALL1020 (G306 - GP310 -

AG3306 - AG3310) £2.

LOCKTITE SEALING KIT DECCA 118 . Complete £1.

SOLDERING IRON 240V 40W £2.75. VALVE OUTPUT Transformers (small) 90p.
CAR SPEAKERS on Baffles 7 × 4½ × 1½ in. deep. 4 ohms. Twin Units Bass and Treble 10 watts, RMS, Door Mounting, Stereo pair £14.

GRAPHIC FOLIALISER, Power Booster, Stereo 20 watts RMS per channel, 5 sliders Graphic Equalisation 5½ wide × 7½ deep × 2in. high. 12 volt D.C. suitable for Car Radio or Cessette £30.



£6.50

ohms in two ranges. Complete with Test Prods and instruction book showing how to measure capacity and inductance. PANEL METERS £4 each

50 ра 100 ра 500 ра, 1ma, 5ma, 50ma 25 volt. 50 volt. VU Meter. Facia size 23/8 × 13/4 × 11/2 in. Fixing hole 11/2 in. dia. Lighting kit 6 or 12v 90p extra.

RCS SOUND TO LIGHT KIT Mk. 2 (it of parts to build a 3 channel sound to light unit [1,000 watts per channel. Suitable for home or disco. Fost 50 build. Full instructions supplied. Cabinet Post 50p. £4.50 extra. Will operate from 2D0MV to 100 watt signal. 200 Watt Rear Reflecting White Light Bulbs. Ideal for Disco Lights, Edison Screw. 6 for £4, or 12 for £7.50. Post 50p.

11 instant range: measure: DC volts 10, 50, 250, 1000. AC volts 10, 50, 250, 1000.

Continuity and resistance 0-1 meg

DC amps 0-100mA.

"MINOR" 10 watt AMPLIFIER KIT £14.00 This kit is suitable for record players, guitars, tape playback, electronic instruments or small PA systems. Two versions available: Mono, £14.00; Stereo, £20. Post 45p. Specification 10W per channel; input 100mV; size 9½ x 3 x 2 in. approx. SAE, details. Full instructions supplied. AC mains powered. Input can be modified to suit guitar.

RCS STEREO PRE-AMP KIT. All parts to build this pre-amp. Inputs for high, medium or low imp per channel, with control and PC Board £2.95 Can be ganged to make multi-way stereo mixers

MAINS TRANSFORMERS ALL POST 99p. 250-0-250V 70mA, 6.5V, 2A 250-0-250V 80mA, 6.3V 3.5A, 6.3V 1A 350-0-350V 250mA, 6.3V 4A, 4A CT, 5V 2A 300-0-300V 120mA, 2×6.3V 2A C.T.; 5V 2A 220V 45mA, 6.3V 2A £4.50 £4.60 £12.50 £10.00 £2.50 GENERAL PURPOSE LOW VOLTAGE.

20V, 40V, 60V, 1 amp 12V, 3 amp 10V, 30V, 40V, 2 amp 2 of 28 volt 1 amp 20V, 1 amp 20V-0-20V, 1 amp 9-0-9 volt 50ma 0.5. 8, 10, 104, 72 amp £ 2.50 204-0-207, 18 np 9 (9.5 Shape 25-0.25 V 2 amp £ 2.50 20 18 V, 6 amp. 25-0.18 V, 2 amp £ 2.50 9 V, 16 amp. 25-0.18 V, 2 amp £ 2.00 9 V, 16 amp. 25-0.18 V, 2 amp £ 2.00 9 V, 16 amp. 25-0.32 V, 6 18 mp. 25-0.32 V, 16 18 mp. 25-0.18 V, 6 1 £1.50 £11.00 £3.50 £1.50 £11.00

CHARGER TRANSFORMERS RECTIFIERS 6-12 volt 3 amp ... £4.00 6-12 volt 4 amp ... £6.50

OPUS COMPACT SPEAKERS FLUTED WOOD FRONTS TEAK VENEERED CABINET

50 to 14,000 cps 15 watts 8 ohm £20 pair

LOW VOLTAGE ELECTROLYTICS LOW VOLTAGE ELECTROLYTICS ALL 10p: 1mfd, 2mfd, 4mfd, 8 mfd, 10 mfd, 16 mfd, 25 mfd, 30 mfd, 50 mfd, 100 mfd, 250 mfd, All 15 vgts. 22 mfd/6v/10v; 25 mfd/6v/10v; 47 mfd/6v/10v; 150 mfd/6v; 68 mfd/6v/10v/10v; 150 mfd/6v; 200 mfd/10v; 150 mfd/6v/10v/10v; 200 mfd/4v/10v/16v; 230 mfd/4v/10v; 500 mfd/6v/10v/16v; 200 mfd/2v/10v; 500 mfd/6v/10v/16v; 220 mfd/6v/10v/10v; 330 mfd/6v/10v/1500 mfd/6v/10v/10v; 2200 mfd/6v/10v; 3300 mfd/6v; 4700 mfd/4v, ALL 10o.

mfd/8v/10v/10v; 220v mfd/6v/10v; 3300 mfd/6v; 4700 mfd/4v, **ALL 10p.**500mF 12V **15p**; 25V **20p**; 50V **30p.**1000mF 12V **20p**; 25V **35p**; 50V **50p**; 100V **70p.**2000mF 6V **25p**; 25V **42p**; 40V **60p**; 1200mF 76V **80p.**2500mF 6V **70p**; 3000mF 65V **65p**; 2000mF 100V **£1.** 5000mF 35V 85p.
HIGH VOLTAGE ELECTROLYTICS

8/450V 45p 8+8/450V 75p 32+32+16/350V 16/350V 45p 8+16/450V 75p 32/500V 75p 20+20/450V 75p 100+100/275V 50/50V 61.20 32+32/350V 50p 150+200/275V 70p 8/800V £1.20 50+50/500 £1.80 220/450V 95p 16/500V 85p 50+50/300V 50p 80+40/500V £2

TRIMMERS 10pF, 30pF, 50pF, 5p, 100pF, 150pF, 15p. CERAMIC, 1pF to 0.01mF, 5p. Polystyrene 2 to 5000pF, 5p. PAPER 350V-0.1 7p; 0.5 13p; 1mF 150V 20p; 2mF 150V 20p; 500V-0.001 to 0.05 12p; 0.1 15p; 0.25 25p; 0.47 35p. MICRO SWITCH SINGLE POLE CHANGEOVER 20p.

SUB-MIN MICRO SWITCH, 25p. Single pole change over.
TWIN GANG, 120pF 50p: 500pF £1.
GEARED TWIN GANGS 25pF 85p. 365pF £1. GEARED 365 + 365 + 25 + 25pF £1.
TRANSISTOR TWIN GANG, Japanese Replacement 50p.

TRANSISTOR TWIN GANG, Japanese Replacement 50p.
NEON PANEL INDICATORS 250V 30p.
ILLUMINATED ROCKER SWITCH. Single pole. Red 85p.
WIRE-WOUND RESISTORS 5 watt, 10 watt, 15 watt 15p
CASSETTE MOTOR. 6 volt £1
CASSETTE MECHANISM. 12v Stereo Playback only £5
U.H.F. COAXIAL CABLE SUPER LOW LOSS. 25p yd.
COAX PLUGS 20p. COAX SOCKETS 20p.

U.K. RETURN OF POST MAIL ORDER SERVICE, ALSO WORLDWIDE EXPORT SERVICE MINI-MULTI TESTER Deluxe pocket size precision moving coil instrument, jewelled bearings 2000 o.p.v. Battery included.

"SPECIAL PRICES" WATTS TYPE DELLIKE BOK SE SUPERS AUDITORIUM

BAKER LOUDSPEAKERS

BAKER 50 WATT AMPLIFIER



£69 Post £2.00 Ideal for Halls / PA systems, Discos and Groups. Two inputs. Mixer, Volume Controls, Master Bass, Treble and Gain Controls. 50 watts r.m.s. Three loudspeaker outlets 4, 8, 16 ohms.

BAKER 150 WATT MIXER/POWER AMPLIFIER

Professional 4 inputs with volume controls. Will mix mics, decks, musical £89

instruments, etc. Slave version available £75 100 Volt Line £14 extra. Post £2.00

FAMOUS LOUDSPEAKERS "SPECIAL PRICES" Post £1.50 ea. Post £1.50 ea.

WATTS DHMS PRIGE
50 8 £7.50
60 8 £10.50
50 8 £10.50
100 8 £10.50
100 8 £12.50
15 8 £0.50
15 8 £0.50 SIZE 4in 3½in MAKE TWEETER TWEETER 3%in SEAS SEAS SEAS 4in 5in 4½in 5½in 8in 8in 8in 10in 12in 12in MID-RANG MID-RANGE FULL-RANGE FULL-RANGE £8.50 £8.00 £14.00 £8.50 £20.00 AUDION OP AXION WOOFER GENERAL AUDION PG AUDION PD SEAS

RATTERY ELIMINATOR MAINS to 9 VOLT D.C.

Stabilised output, 9 volt 400 m.a. U.K. made in plastic case with screw terminals. Safety overload cut out. Size 5 x 31/4 x 21/2 in. Transformer Rectifier Unit. Double insulated. Suitable Radios, Cassettes, models, £4.50

TEAK VENEERED HI-FI SPEAKER CABINETS For 13x8in. or 8in. speaker For 6 ½in. speaker and tweeter £9.50 Post 99p £8.50 Post 99p

Many other cabinets in stock. Phone your requirements.

SPEAKER COVERING MATERIALS. Samples Large S.A.E.

LOUDSPEAKER CABINET WADDING 18in wide 25p ft CROSSOVERS. TWO-WAY 3000 c/s 3 or 8 or 15 ohm £1.90. 3-way 950 cps/3000 cps, £2.20. LOUDSPEAKER BARGAINS

3 ohm, 4in, 5in, 7x4in, £1.50; 6½in, 8x5in, £3; 8in, £3.50. 8 ohm, 2in, 2½in, 3in, 3½in, 5in, £1.50; 8in, £4.50; 12in, £8. 15 ohm, 3½in, 5x3in, 6x4in, £1.50; 25 ohm, 3in, 5x3in, 7x4in, £1.50. 120 ohm, 31/4 in dia. £1.50 MOTOROLA PIEZO ELECTRIC HORN TWEETER £6.50

Handles up to 100 watts. No crossover required.

BLACK PLASTIC CONSTRUCTION BOX with brushed aluminium facia. Sturdy job. Size 6½ x 4½ x 2in.

£1.50

ECHO CHAMBER

Good quality unit with endless play tape cartridge. Stationary play heads ensure good reproduction and echo variance is achieved by changing tape speed. Input imp: 50k and 600 ohms. Power source: 240 volts A.C.

ALUMINIUM HEAT SINKS, FINNED TYPE.

S S - - - - - - -£68. Post £2 Spare tage £5.

ALUMINIUM HEAT SINKS. FINNED 1796.
Sizes 5" × 4" × 1" 95p. 6½" × 2" × 2" « 45p.
JACK PLUGS Mono Plastic 25p; Metal 30p.
JACK PLUGS Stereo Plastic 30p; Metal 35p.
JACK SOCKETS. Mono Open 20p; Closed 25p.
JACK SOCKETS 5 tereo Open 25p; Closed 30p.
FREE SOCKETS — Cable and 30p. 2.5mm and 3.5mm JACK SOCKETS 15p. 2.5mm and 3.5mm JACK PLUGS 15p. DIN TYPE CONNECTORS Sockets 3-pin, 5-pin 10p. Free Sockets 3-pin, 5-pin 25p. Plugs 3-pin 20p; 5-pin 25p. PHONO PLUGS and SOCKETS es. 10p. Screened Phono Plugs ea. 15p.
TV CONVERGENCE POTS 15p each
Values = 5,7, 10, 20, 50, 100, 200, 250, 470, 2000 ohms.

DRILL SPEED CONTROLLER/LIGHT DIMMER KIT. Easy to build kit. Controls up to 480 watts AC mains £3

DE LUXE MODEL READY BUILT 800 watts plus Photo
Electric Sunset "On" feature. Front plate fits standard box £4.

337 WHITEHORSE ROAD, CROYDON

Open 9-6. Closed all day Wed. Open Sat. 9-5. mum post/packing charge 50p.) Access or Barclaycard Visa, Please Tel: 01-684 1665 for same day despatch. Cash prices include VAT.

TRIACS
PLASTIC
3A 400V
6A 400V
6A 500V
8A 400V
12A 400V
12A 400V
16A 500V
16A 500V
16A 500V

1A 50V 1A 400V 3A 400V 8A 600V 12A 400V 16A 400V BT106 C106D MCR101 TIC44 2N3525 2N44444 2N5060 2N5064

LOUD-SPEAKERS Size 21/2" 64R 21/2" 8R 2" 8R 11/2" 8R

MODULATORS 6MHz UHF 375p 8MHz UHF 450p

HEADER

64R 80p 8R 80p 8R 90p 8R 100p

70p 90p 100p 140p 160p 160p 180p 110p 45p 36p 27p 130p 140p 34p 40p

40871/2 1009 DTODES BY127 12p BY328-300 20p-0A47 9p-0A81 15p-0A90 9p-0A91 9p-0A90 9p-0A90 9p-0A90 12p-0A90 12p-

HEAT'SINKS

##IDGE RECTIFIERS
1A 50V 19p
1A 100V 20p
1A 400V 20p
1A 400V 30p
2A 50V 30p
2A 50V 30p
2A 400V 45p
2A 400V 45p
3A 200V 60p
3A 600V 72p
4A 100V 95p
4A 400V 100p

SOFTY: Ideal Software / Hardware Development tool

Using SOFTY you can develop your Programmes, De-bug / Verify and then commit them to EPROM bug /Verify and then commit them to EPROM
KIT £100 BUILT AND TESTED £125
Also available Expansion Board for Programming
single rail (±5) EPROMS. Read built £40
MINI FLOPPY DISC DRIVE MECHANISM: Teac Type

FLOPPY DISC ONTROLLER: FD1771 £24,

F01791 EMEPPOM ERASERS: Type UV140. Will erase up to 14 EPROMS in approx. 20 mins. Has slide-in tray for safe use. MAINS and ERASE Indicators £61.50

NANOCOMP MICROPROCESSOR TRAINER. As described in WW, January 1981. A complete kit of part available (excluding PCB and the case). The kit includes pre-programmed 2715, sockets for all ICs and PSU parts as well. Pnca £64 inc, VAT and P&P.

65p 75p 75p 86p 340p 420p 50p 88p 118p

SPECIAL OFFERS

COUNTERS 74C925 74C928 ICM72168 ICM7217A ZN1040E

ANTEX SOLDERING

X25 SPARE ELEMENTS

MC4024 MC4044 10116 10231

100 1.60 3.50 4.00 1.60

£50

£48

£81

25-99 1.80 3:75 4.50 1.80

THANDOR TEST EQUIPMENT

P&P £2.50 per item + VAT

X25 SPARE BITS

WIRE WRAP SOCKETS BY TEXAS

8 pin 25pi 18 pin 50p 24 pin 70p
14 pin 35pi 20 pin 60p 28 pin 80p
16 pin 40p 22 pin 65p 40 pin 100p

S-2020TA STEREO TUNER/AMPLIFIER

NEW HIGH PERFORMANCE TUNER

A high-quality push-button FM Varicap Stereo Tuner with pilot cancel decoder combined with a 24W r.m.s. per channel Stereo Amplifier, using Bifet op. amps.

Brief Spec. Amplifier Low field Toroidal transformer, Mag. input. Tape In/Out facility (for noise reduction unit, etc.) THD less than 0-1% at 20W into 8 ohms. High Slew Rate. Low noise op. amps used throughout. Power on/off FET transient protection. All sockets, fuses, etc., are PC mounted for ease of assembly. Tuner section uses UM 1181 FET module requiring no RF alignment, ceramic IF, INTERSTATION MUTE, and phase-locked IC pilot cancel, stereo decoder, LED tuning and stereo indicators. Tuning range 88-108MHz 30dB mono S/N @ 0.7 µV. THD 0.3%.

PRICE: £69.95 + VAT

NELSON-JONES Mk. 2 STEREO FM

A very high performance tuner with dual gate MOSFET RF and Mixer ready built front end, triple gang varicap tuning, linear phase I.F. and 3 state MPX de-

PRICE: £74.95 + VAT



NRDC-AMBISONIC UHJ SURROUND SOUND DECODER



The **first ever** kit specially produced by Integrex for this British NRDC backed surround sound system which is the result of 7 years' research by the Ambisonic team. W.W. July, Aug., '77. The unit is designed to decode not only UHJ but virtually all other 'quadrophonic' systems (Not CD4), including the new BBC HJ. 10 input selections. The decoder is linear throughout and does not rely on listener fatiguing logic enhancement techniques. Both 2 or 2 input signals and 4 or 6 output signals are provided in this most versatile unit Complete with mains power supply, wooden cabinet, panel, knobs, etc.

Complete kit, including licence fee £57.70 + VAT or ready built and tested £76.95 + VAT

S5050A STEREO AMP

Very high performance kit

rating 360w per channel.

Tone cancel switch. 2 tape monitor switches. Metal case — comprehensive

Complete kit only £69.95 + VAT

(Also available our 20w/ch BIFET S2020 Amp)

VIEWS |

INTRUDER 1 Mk. 2 RADAR ALARM

With Home Office Type approval

The original "Wireless World" published Intruder 1 has been re-designed by Integrex to incorporate several new features, along with improved performance. The kit is even easier to build. The internal audible alarm turns off after approximately 40 seconds and the unit.re-arms. 240V ac mains or 12V battery operated. Disguised as a hard-backed book. Detection range up to 45 feet. Internal mains rated voltage free contacts for external bells

Complete kit £52.50 plus VAT, or ready built and tested £68.50 plus VAT

Wireless World Dolby noise reducer Noise reduction better than 9dB weighted. Clipping level 16.5dB above Dolby level (measured at 1% third

Trademark of Dolby Laboratories Inc.



Complete Kit PRICE: £49.95 + VAT (3 head model available)

Also available ready built and tested

Calibration tapes are available for open-reel use and for cassette (specify which) Single channel plug in Dolby (TM) PROCESSOR BOARDS (92 x 87mm) with gold plated contacts and all components

30mV sensitivity

We guarantee full after-sales technical and servicing facilities on all our kits, have you checked that these services are available from other suppliers?



Harmonic distortion 0.1% at Dolby level typically 0.05% over most of band, rising to a maximum of 0.12%

Signal-to-noise ratio: 75dB (20Hz to 20kHz, signal at Dolby level) at Monitor output



| Price £67.60 + VAT

Price £2.75 + VAT

INTEGREX LIMITED

Please send SAE for complete lists and specifications Portwood Industrial Estate, Church Gresley,

Dynamic range >90dB

Burton-on-Trent, Staffs DE11 9PT Burton-on-Trent (0283) 215432 Telex 377106

NEW RETAIL SHOP 367 Edgware Road, W2

74LS193
74LS195
74LS196
74LS197
74LS221
74LS247
74LS242
74LS245
74LS253
74LS255
74LS258
74LS258
74LS258
74LS259
74LS258
74LS259
74LS258
74LS259
74LS258
74LS259
74LS258
74LS259
74LS258
74LS259
74LS283
74LS273
74LS283
74LS283
74LS328
74LS328
74LS3386
74LS373
74LS3386
74LS373
74LS3876
74LS377
74LS38870
74LS3890
74LS4870

74S04 60p
74S04 60p
74S05 75p
74S08 75p
74S08 60p
74S20 60p
74S30 60p
74S37 90p
74S37 90p
74S64 60p
74S74 90p
74S86 30p
74S86 180p
74S8112 120p

74S124 74S132 74S133 74S138 74S139 74S157 74S174 74S175 74S175 74S175 74S241 74S241 74S241 74S373

| MAISON | M

AY1-1313 AY1-1313 AY1-1313 AY1-1320 AY1-5050 AY3-1270 AY3-1270 AY3-1270 AY3-1270 AY3-1270 AY3-1270 AY3-1270 CA3019 CA3048 CA3086 CA3162 CA316

VOLTAGE REGULATORS

Trison Plastics Control of the Contr

LEDS 0.125" TIL2D9 Red T/L211 Gr THL212 Ye TIL216 Red

3015F DL704 DL707 Red FND357 FND500 FND507 MAN3640 MAN4640

| ATTERFACELLG|
AD5614	400p
AD7524	600p
AD7525	600p
AD752	

Please add 30p P&P & VAT 15%

£11.00

Government, Colleges, etc. Orders accepted.

CALLERS WELCOME

TECHNOMATIC LTD. 17 BURNLEY ROAD, LONDON NW10

DM235 Digital Multimeter

DM350 Digital Multimete

TM352 Hand Held DMM

TF200 Frequency Meter

TG105 Pulse Generator

We carry a large stock of 74 and 74 LS TTLs, CMOS, Linears, Memories, etc. and can normally offer ex-stock deliveries. We welcome inquiries for volume quantities both from local and overseas buyers.

2N3905 489, 2N3902 1400; 2N3905 1200; 2N3905

BFR41 25p
BFR80 25p
BFR80 25p
BFR81 25p
BFR81 25p
BFR81 25p
BFR81 25p
BFX829 40p
BFX30 34p
BFX86 7 30p
BFX36 7 30p
BFX96 30p
BFY50 20p
B

TMS9918 Z80P10 Z80AP10 Z80ACTC Z80ACTC Z80ADART Z80S10-1 MC1441L

UART AY-3-1015P AY-5-1013A IM6402

CHARACTER
GENERATORS
3257ADC
80-3-2513 U.C
8

2114-4L (450ns) 2708

2716 (+ 5V) 4116-2L (200ns)

EXP300 £575p EXP300 315p EXP350 630p EXP650 360p EXP650 360p PB100 1180p PB102 2295p PB103 3445p

AC127/8
AC127/8
AC127/8
AC187/8
AC187/8
AC187/8
AC187/8
AC187/8
AC161/2
AU1017/8
BC107/8
BC107/8
BC107/8
BC1690
BC172/8
BC1690
BC187/9
BC212/3
BC184/8
BC25690
BC327
BC327
BC337
BC327
BC337
BC327
BC337
BC327
BC338
BC467/18
BC5648C
BC57012/8
BC16548C
BC57012/8
BC16548C
BC57012/8
BC16548C
BC57012/8
BC16548C
BC57012/8
BC16548C
BC57012/8
BC16548C
BC17012/8
BC16548C
BC17012/8
BC16548C
BC17012/8
BC1868C
BC1868C
BC17012/8
BC1868C
BC17012/8
BC1868C
BC

MEMORIES 2101-41 2101-21 2107B 2111-4 2112-4 2114-21 4027-3 4044 4116 4118-4 5101 6810 745201 82516 ROM/PROMs 71301 745188 745387 745470 745571 745571 745571

74S571
CPUs
1600
1802CE
2650A
6502
6800
6802
6809
8080A
8085A
1NS9060
TM59980,
ZBO
ZBO
ZBO

pages) Understanding Communica

Please add 70p P&P on each book (NO

65p 65p 70p 70p 70p

70p 70p 70p 600p 550p 135p

16p 18p 22p

78HGKC 78H05KC 78MGT2C 79HGKC

ORP60 ORP61 TIL78

0.2"
TIL220 Red
TIL222 Gr
TIL228 Red
Rectangular
LEDs (R, G, Y

TIL311 TIL312/3 TIL321/2 TIL330 7750/60 DRIVERS 9368 9370 UDN6118 UDN6184

BOOKS by TEXAS
INSTRUMENTS
TTL Data Book (700 pages)
Power Semiconductor Data Book (600
\$4.50

pages) Linear Control Oata Book (368 pages) £3.00

(400 pages)
The Great Int'l Maths on Keys (208 pages)
Understanding Microprocessors (240 pages)
\$3.50

400p 120p 500p 400p 300p 225p 450p 375p 900p 350p £1200 400p 325p 400p 325p

700p 225p 350p 650p 650p 650p

1200p 780p £18 650p 600p 950p £20 450p 1100p 1000p £20 800p

800p 450p 650p 825p 375p 340p £16 300p 370p 1100p 200p 275p 250p 5250p 5250p 475p 1000p 480p 960p

TIP30C
TIP31C
TIP31C
TIP31C
TIP31C
TIP32C
TIP32C
TIP32C
TIP32C
TIP32C
TIP33C
TIP33C
TIP33C
TIP33C
TIP33C
TIP33C
TIP35C
TI

(2 minutes Dollis Hill tube station) (ample street parking Tel: 01-452 1500/01-450 6597

Save Over £1200! Logabax DZM180 High Speed Matrix Printers

This must be one of our greatest bulk saving deals this year. This fabulous printer is listed at over £1800 and judging by the quality workmanship we are not surprised. The Logabax DZM180 Matrix printer, capable of printing up to 132 characters per line on any size (via variable tractor unit) sprocket fed fanfold paper. A precision matrix head utilising ruby bearings gives exceptionally clear uniform legible characters via standard ribbon. Many other features include internal buffer, or high throughput, in excess of 180 characters per second, software controlable form and tab functions, standard TTL parallel coentrolics interface, etc. etc.

£499.00 plus VAT*

Optional extras
Floor stand (as picture) £30.00 plus VAT Paper handler £18.00 plus VAT
Carriage — please enquire for specific quote.

THE "MULTIVOLT" MULTI RAIL P.S.U.

This has got to be the power supply to end all your M.P.U./LAB supply requirements. Recently made by the famous "WIER" Co Ltd to the highest professional specifications. With an original cost of over £200 the supply features every possible form of protection, full regulation, over voltage and current limit and just look at these outputs; it may have been made to your specifications!

+ 5 V at 12 Amps + 30 V at 2 Amps + 5 V at 4.5 Amps

+ 5V at 4 Amps

- 12 V at 2.5 Amps

you agreet then order now whilst stocks last.

Supplied BRAND NEW at only £59.99 CARR & INSUR. £6.75

Full range of T.T.L. ex-stock.



Dept. W.W. 64-66 Melfort Rd., Thornton Heath. Croydon, Surrey. Tel: 01-689 7702 or 01-689 6800

MAIL ORDER

Unless otherwise stated all prices inclusive of V.A.T. Cash with order. Minin order value £2.00. Prices and Postage quoted for UK only. Where post and packing not indicated please add 50p per order. Bone Fida account orders minimum £10.00. Export and trade enquiries welcome. Orders despatched same day where possible. Access and Barclaycard Visa welcome.

WW - 077 FOR FURTHER DETAILS



(WW2), 28 St. Jude's Road, Englefield Green, Egham, Surrey (London 87) STD 0784. Phone: 33603 (London 87) STD 0784. Telex 264475

NORTHERN BRANCH (Personal Shoppers Only): 680 Burnage Lane, Burnage Manchester M19 1NA. Phone (061) 432 4945

ELECTROVALUE LTD.

Happy Memories

4116	200ns	£2.95
2114	200ns	£3.45
2708	450ns	£4.75
2114	450ns	£2.95
2716	5 volt	£7.95

Memorex Soft-sectored mini-discs for PET, TRS-80 etc. Supplied in FREE LIBRARY CASE, £19.95 per 100

Low Profile I.C. Sockets by 'Texas'

Pins 8 14 16 18 20 22 24 28 40 Pence 10 11 12 16 17 20 21 28 37

Memory Upgrade Kits for Apple, 2020, TRS-80 etc: from £30, please phone. Quantity prices available on request. Government and Educational Orders welcome Trade accounts opened

All prices include VAT. Postage FREE on orders over £10, otherwise add 30p. Access & Barclaycard welcome

HAPPY MEMORIES, DEPT. W.W. GLADESTRY, KINGTON HEREFORDSHIRE HR5 3NY Tel. (054422) 618

INFRA COMPUTER COMPONENTS LIMITED

Pendorric House 7 Westfield Road **Great Shelford** Cambridge CB2 5JW Telephone: (0223) 841728/843953

EPROMS	MEMORIES	
1702A £4.50	2114 450 ns	£2.10
2708K £3.80	2114 200 ns	£2.80
2716K (+5v) 450ns £5.50	4416 200 ns	£2.40
2532K £15.00	4116 150 ns	£3.75
2732 Intal £18.50	()	

SPECIAL OFFERS

-		-	_		_		- "	_	•	_	•	_					_	-	-	_	
	2732													£	1	4	.5	0	•	ac	:h
	6845													:	£	9	.8	0	8	ac	h
	6809									q				£	1	1	. 5	0	8	ac	h
	6802																				
	4116	2	n	8	X	1	E	6		d		ì					1	£3	8	.0	0

LS SERIES PRICES SLASHED: SOME AT A GLANCE LS 245 = £1.70 each. LS 242 = £1.20 each LS 241 = £1.20 each LS 157 = 50p each LS 240=£1.40 each LS 244=£1.15 each

A WHOLE RANGE MORE ON TRADE REQUEST

Please add 50p postage and 15% VAT

WW -- 027 FOR FURTHER DETAILS

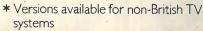
IMMEDIATE DELIVERY ON ALL THESE INSTRUMENTS

PM5519-THE BEST PATTERN GENERATOR

PM 55191 CTV pattern generator

WIRFI ESS WORLD FEBRUARY 1981

- * Over 20 colour and b/w test patterns carefully selected for maximum versatility
- * RF signals available in bands I,III,IV and V
- * Variable video output (with I volt fixed
- * External video and sound modulation
- Composite sync output for triggering includes the line frame and blanking pulses to the local TV standard



Reader inquiry number 220

PM 5326 RF signal generator

- * 100 kHz 125 MHz in nine overlapping
- * Built-in 5 digit counter * 50 mV RF output at 75Ω can be attenuated to over 100 dB
- * Electronically stabilized output level
- * Wobbulator facility

Reader inquiry number 221

PM 2517 digital multimeter

- * Full four digits
- * Choice of LED or LCD display
- * True RMS AC readings



- * Autoranging with manual override
- * Current up to 10 A
- * Options include temperature and data hold probes.

Reader inquiry number 222

PM 3207 dual trace oscilloscope

- * Ideal for service and general purpose applications
- * 15 MHz/5mV



- * Triggering from either channel or external
- * Auto TV triggering
- * Same sensitivity on X and Y channels
- * B-invert facility
- * Full 8 × 10 cm screen

Reader inquiry number 223

PM 6667 and 6668 high resolution counters

- * 1 GHz (PM 6668) or 120 MHz (PM 6667)
- * Microprocessor control with built-in
- * Auto triggering on all waveforms and duty
- * 15 mV RMS sensitivity
- * High stability X-tal oscillators: 10⁷/month
- * Self-diagnosis routine
- * Battery option

Readers inquiry number 224

PHILIPS

Test & Measuring Instruments

NEW PHILIPS CATALOGUE The 300-page 1981 Philips Test and

Measuring Instruments catalogue contains details of the company's full audio and video service equipment capability, as well as of its entire test and measuring range.

Send for your free copy by circling reader inquiry number 225.

WHERE TO BUY YOUR PHILIPS AUDIO AND VIDEO SERVICE EQUIPMENT

The entire range is available from the Philips Electronic Instruments Department (see address below) or from Philips Service Centres ('phone 01-686 0505 for the address of your nearest branch). In addition, the PM 2517 and PM 3207 are available from Wessex Electronics Ltd, 114-116 North Street, Downend, Bristol BS 16 5SE. Tel (0272) 571404.



Use the inquiry service to obtain information about the products which interest you. Alternatively, 'phone Cambridge (0223) 358866 and speak to our Commercial Office on extension 145 or 148.

PM 5519 CTV pattern generator PM 5326 RF signal generator PM 2517 digital multimeter 221 222 PM 3207 I5 MHz oscilloscope PM 6667/6668 frequency counters 1981 Test & Measuring catalogue 224


Pye Unicam Ltd

Philips Electronic Instruments Dept York Street, Cambridge, CB1 2PX, England Tel: Cambridge (0223) 358866 Telex: 817331

Licensee

Join the Professionals...

Crimson modular audio amplifiers feature: \$\prec\$Low values of transient and steadystate distortions \$\prec\$Envelope distortion (below 500 Hz) less than 0.05% \$\prec\$on-board electronic protection \$\prec*P.C.B. pin and edge contentor termination \$\prec*Full range of complimentary components, i.e. P.S.U.'s, heatsinks etc. available from Crimson.



The Crimson range of amplifier modules are built to very high standards and have earned an enviable reputation in every field to which they have been applied. The boards come ready built and tested (guaranteed for two years) and can be used to advantage where high quality signal amplification is required. The power amplifier modules range from 60WRMS to 310WRMS with up to twice this amount in bridge mode. All feature substantial heatsink brackets which can be bolted to any available heatsink or the Crimson purpose designed types. Input sensitivity is set at 775mV and power supply requirements are catered for by one of the three Crimson toroidal power supplies. The Pre-amplifier module (CPR1) is basically a phono amplifier with sophisticated circuitry incorporating R.I.A.A. equalisation. Also on-board is auxiliary amplification for tape and tuner inputs. A separate module (MC1) is also available and gives the required boast for low output moving coil type cartridges. External components required are potentiometers for volume and balance, switches for signal routing and a regulated ±15V D.C. power source (REG1). Complimenting this range, are the electronic crossover modules XO2/XO3 which, with a special muting board (MU1) can be incorporated in all types of active speaker systems.

Numerous applications are possible with Crimson modules. For example, a complete Hi-Fi Pre & Power

Numerous applications are possible with Crimson modules. For example, a complete Hi-Fi Pre & Power amplifier of 40-125WRMS/channel can be built using our Hardware kits (see Hobby Electronics review, August 1980). Alternatively, Mono or Stereo slave amps of up to 500WRMS can be built into proprietory flight cases, while other uses include active loudspeaker systems such as designed by R.I. Harcourt in Wireless World October/November 1980. Further details of how to use the modules are contained in the Users/Application Manual available at £0.50.

PECIFICATIONS

Туре	O/PBohms*	O/P4ohmit*	PSU	H/Sinks	Slew	S/N	Sensitivity	TH.O. (typ)	F.A.	Size
CE 608	38		CPSI	50mm	30V/us	110dB	775mV	0 0035%	1.5Hz-50Khz (-3dB)	80 - 120 - 25
CE1004	44	70	CPS3	100mm	30V/uS	110dB	775mV	0 0035%	1 5Hz-50Khz 1-3dB1	80 - 120 - 25
CE1008	65		CPS3	100mm	30V/uS	110dB	775mV **	0 0035%	1.5Hz-50Khz1-3db1	80 - 120 - 25
CE1704	85	121	CPS6	150mm FM1	30V/uS	110dB	775mV	0.0035%	1.5Hz-50Khz (3dB)	80 - 120 - 25
CE1708 CP3000	125	250	CPS6	150mm/FM1	30V /uS	110dB	. 775mV	₽ 0035%	1.5Hz 50Khz (3dB)	80 - 120 - 25
CPR1(S)	Output	775mV	CPS6 REGI	FM2	30V AS	110dB 70dB	775mV 2.8mV/RMS	0 0035%	1 5Hz 50Khz (3d8)	161 • 102 • 35
MC1(S)	Output	2mV	REGI	1.0	34 903	65dB	70uV 150	0.008%	20Hz 20Khz 20Hz 20Khz	138 · 80 · 35 80 · 120 · 35
XO2 XO3		775-2500mV	REG1		9V uS	9048	775mV	0.01%	X over points	150 - 50 - 20
*Powe	r output is	nunted 1		and is di			odulae run		me power supp	aly Higher
1 0110	Outputie	quoteu		and is gi	VOI TOI	TAGO III	oddies ruii	OII tile sai	He power supp	bry. Frighter

owers are obtainable if using one module per P.S.U. or if using a stabilised P.S.U

PRICES -	- HELI	D FROM N	IAY -	- TO FEB	'81	BARCLAYCA
Power Amplifier	Modules	Power Supply A	Audules	Heatsinks		
CF 608	£21.00	CPS1(80VA)	€19.50	50mm	£1 70	
CE1004	€24.50	CPS3 (150VA)	€23 50	100mm	£2 70	VISA
CE1008	£27 50	CPS6(250VA)	€30 00	150mm	£3 50	MCIA
CE1704	£35.00	REG1	£9.30	FM1	€36.00	
CE1708	€35.00	TR6	£2 50	FM2	€42 00	
· make the second of the second of the		- Address of the				Access
	Modules	Active Crosso	vers	Hardware		
CPR1	£34.00	XO2	£19.00	Pre Amp	€39.80	
CPRIS	€44.50	XO3	€28.35	Power Amp	£38.00	
MC1	£26.00	MU1	£7.50	Thermal Cutouts	£1.90	We welcome to
MC1S	£37.00					

anywheren the UK COD F1.00 extra (Limit £100) Export Payby Access Master@herge Visa Carel or wine the pro-firms

MORE DETAILS

E Crimson Elektrik

LAYMILL ROAD, LEICESTER LE4 7JJ, ENGLAND. Tel. 0533 761920. Telex 34694 Chamco G CRIMLEK

and industrial valves. Quick

High qualitygood value Extensive range of receiving and industrial valves. Quick extensive range of receiving and industrial valves. Quick delivery from stock. Exporters of international repute, delivery from stock. Exporters of international repute, established over 20 years. Direct supplies for OEM, established over 20 years. Direct supplies for OEM, delivery for detail users and wholesalers. Private industrial and TV rental users and wholesalers. Private industrial users please send for list of distributors. Overseas distributor enquiries welcomed.

Overseas distributor enquiries and prices.

Write, ring or telex for details and prices.

Edicron

Edicron Ltd., Redan House, Redan Place, London W2 4SA Telephone: 01-221 4717 4717 Telephone: 01-221 4717 Telephone: 01-221 4717 Telephone

Valves • Tubes • Germanium and Silicon semi-conductors • TV tube guns

WW - 057 FOR FURTHER DETAILS

To obtain further details of any of the coded items mentioned in the Editorial or Advertisement pages of this issue, please complete one or more of the attached cards entering the reference number(s). Your enquiries will be passed on to the manufacturers concerned and you can expect to hear from them direct in due course. Cards posted from abroad require a stamp. These Service Cards are valid for six months from the date of publication.

Please Use Capital Letters

If you are way down on the circulation list, you may not be getting the information you require from the journal as soon as you should. Why not have your own copy?

To start a one year's subscription you may apply direct to us by using the card at the bottom of this page. You may also apply to the agent nearest to you, their address is shown below.

OVERSEAS SUBSCRIPTION AGENTS

Australia: Gordon & Gotch (Australasia) Ltd, 380 Lonsdale Street, Melbourne 3000, Victoria

Belgium: Agence et Messageries de la Presse, 1 Rue de la Petite-ILE Brussels 7

Canada: Davis Circulation Agency, 153 St. Clair Avenue West, Toronto 195,

Cyprus: General Press Agency Ltd, 131 Prodromou Street, P.O. Box 4528, Nicosia

Denmark: Dansk Bladdistribution, Hovedvagtsgade B, Dk. 1103 Kobenhavn.

Finland: Rautakirja OY, Koivuvaarankuja 2, 01640 Vantaa 64, Finland.

France: Dawson-France S.A., B.P.40, F-91121, Palaiseau

Germany: W. E. Saarbach GmbH, 5 Koin 1, Follerstrasse 2

Graece: Hellenic Distribution Agency, P.O. Box 315, 245 Syngrou Avenue, Nee Smyrni, Greece.

Holland: Van Ditmar N.V., Oostelijke Handelskade 11, Amsterdam 1004

India: International Book House, Indian Mercantile Mansion Ext, Madame Cama Road, Bombay 1

Cama Road, Bombay 1

Iran: A.D.A., 151 Khiaban
Soraya, Tehran

Israel: Stelmatzky's Agency Ltd, Citrus House, P.O. Box 628, Tel Aviv

Italy: Intercontinental s.a.s. Via Veracini 9, 20124 Milano Japan: Western Publications Distribution Agency, 170 Nishi-Okubo 4-chome, Shinjuku-Ku, Tokyo 160

Lebanon: Levant Distributors Co., P.Q. Box 1181, Makdesi Street, Halim Hanna Bldg, Berrut

Malaysia: Times
Distributors Sdn. Bhd.,
Times House,
390 Kim Seng Road,
Singapore 9 Malaysia

Malta: W. H. Smith Continental Ltd, 18a Scots Street, Valleta

New Zealand: Gordon & Gotch (New Zealand) Ltd, 102 Adelaide Road, Wellington 2

Nigeria: Daily Times of Nigeria Ltd, 3 Kakawa Street, P.O. Box 139, Lagos

Norway: A/S Narvesens Kioskompani, Bertrand Narvesens vei 2, Oslo 6

Portugal: Livaria Bertrand s.a.r.l Apartado 37, Amadora

South Africa: Central News Agency Ltd, P.O. Box 1033, Johannesburg Spain: Comercial

Atheneum s.a. Consejo de Ciento, 130-136 Barcelona 15

Sweden: Wennegren Williams A B. Fack S-104, 25 Stockholm 30

Switzerland: Naville & Cie SA, Rue Levrier 5-7, CH-1211 Geneve 1 Schmidt Agence AG, Savogelstrasse 34, 4002 Basle

U.S.A.: John Barios, IPC Business Press, 205 East 42nd Street, New York, N.Y. 10017 BUSINESS REPLY SERVICE

WIRELESS WORLD, PRODUCT REPLY SERVICE, 429 BRIGHTON ROAD, SOUTH CROYDON, SURREY CR2 9PS

2

Enquiry Se Readers	ervice for P	rofessional	WIRELESS WORLD	Wireless World, February 1981	WW 16			
	ww		Please arrange for me to receive rurrner details of the products listed, the appropriate reference numbers of which have been entered in the					
	ww							
	ww							
ww	ww	ww	Name of Company					
ww	ww	ww						
ww	ww :	ww :	Address	~·····································				
ww	ww	ww	*					
ww ,								
ww	ww	ww	Total Marine Transcript					
ww	ww	ww	PUBLISHERS USE ONLY	A/E	-			
ww	ww							
	ww		Position in Company					
	ww	ww	Nature of Company/Busin	ess				
	ww,			stablishment				
	ww							
0	ww		I wish to subscribe to Wireless World					
			VALIDI	FOR SIX MONTHS ONLY				

Wireless World: Subscription Order Form

To become a subscriber to Wireless World please complete the reverse side of this form and return it with your remittance to:

Subscription Manager,
IPC Business Press,
Oakfield House, Perrymount Road,
Haywards Heath, Sussex RH16 3DH,
England

Do not affix Postage Stamps if posted in Gt. Britain, Channel Islands or N. Ireland

BUSINESS REPLY SERVICE Licence No. 12045

WIRELESS WORLD, PRODUCT REPLY SERVICE, 429 BRIGHTON ROAD, SOUTH CROYDON. SURREY

Wireless World

Subscription Order Form Wireless World, February 1981 WW 162

UK subscription rates

1 year: £10.00

Overseas 1 year: £13.00

USA & Canada subscription rates

1 year: \$33.80

Please enter my subscription to Wireless World for 1 year

l'enclose remittance value...

.made payable to

IPC BUSINESS PRESS Ltd.

Address

*Also subscription agents

OVERSEAS ADVERTISEMENT

Hungary Mrs. Edit Bajusz, Hungexpo Advertising Agency, Budapest XIV, Varosliget - Telephone: 225 008 -Telex: Budapest 22-4525 INTFOIRE

Italy Sig. C. Epis Etas-Kompass, S.p.a. -Servizio Estero, Via Mantegna 6, 20154 Milan - Telephone 347051 -Telex: 37342 Kompass


Japan Mr. Inatsuki, Trade Media - IBPA (Japan), 8212 Azabu Heights, 1-5-10 Roppongi, Minato-Ku, Tokyo 106-Telephone: (03) 585-0581

United States of America Ray Barnes, *IPC Business Press 205 East 42nd Street, New York, NY 10017 - Telephone: (212) 689 5961 - Telex: 421710 Mr. Jack Farley Jnr., The Farley Co., Suite 1548, 35 East Wacker Drive, Chicago, Illinois 60601 - Telephone: (312) 6 3074 Mr. Victor A Jauch, Elmatex International. P.O. Box 34607. Los Angeles Calif. 90034 U.S.A. Telephone: (213) 821 8581 Telex: 18-1059. Mr. Jack Mentel, The Farley Co., Suite 605, Ranna Building, Cleveland, Ohio 4415 -Telephone: (216) 621 1919 Mr. Ray Rickles, Ray Rickles & Co., P.O. Box 2008, Miami Beach, Florida 33140 - Telephone: (305) 532 7301 Mr. Jim Parks, Ray Rickles & Co., 3116 Maple Drive N.E., Atlanta, Georgia 30305. Telephone: (404) 237. 7432 Mike Loughlin, IPC Business Press, 15055 Memorials, Ste 119, Houston, Texas 77079 - Telephone: (713) 783 8673

Canada Mr. Colin H. MacCulloch, International Advertising Consultants Ltd., 915 Carlton Tower; 2 Carlton Street, Toronto 2 - Telephone (416,) 364 2269

WIRELESS WORLD FEBRUARY 1981

The New Scopex 14D-10



A dual trace 10MHz high sensitivity oscilloscope At a price of £230.00 + VAT. incorporating all the latest high technology. developments to bring you all these outstanding features as standard.

● 10cm x 8cm display.

- 2mV sensitivity on both channels.
- Add and invert facility.
- Probe compensation.
- Push button X Y.
- Trace locate.
- 10MHZ (-3dB) over full display.
- Complete with probes.

Ensures British leadership in the low cost high performance oscilloscope market.

Distributors required in certain countries

COPEX Please send me full details of the 14D10. Pixmore Avenue, Letchworth. Name. Herts SG6 1JJ. Tel: (04626) 72771 BARCLAYCARD # I wish to pay by Barclaycard/Trust Card. Please charge to my account. My Barclaycard/Trust Card No. is

WW - 058 FOR FURTHER DETAILS

B19 1BR

C.MOS (BUFFERED)

CA3046 CA3080E CA3140E CA3140E CA3140E CA3189E LM3014N LM380N LM380N LM380N LM380N NC3403P NE531 NE555N NE555N NE555N NE5570N NE5570N NE571N RC4136 TBA120S TDA1032 TDA1034 TL081CP TL084CN UA741CN UA741CT Zener Diodes

LOW COST — HIGH RESULTS

Major Price Breakthrough on 6 MIL Pink Poly

Why pay more for the same results?

Our Pink Poly bags end the hazard of static spark discharge in handling and packaging of sensitive electronic components.

44 Standard sizes, 15 from Stock

Example:

£111.07/1000 8 × 8 10 × 12 £173.47/1000 13 × 16 £217.78/1000



Other sizes and quantity prices available on request.

Send for full technical information to:



CAVAC SYSTEMS LTD

Unit 15, Suttons Industrial Park London Road, Earley, Reading, RG6 1AZ Tel: (0734) 669663 Telex: 849286



For the vast majority of capacitance, resistance and inductance measurement applications, the Avo Measuring Bridge B151 is ideal. It can be used for production checking, fault finding, development engineering and much more.

True it may not be as elaborate as other measuring bridges, but it's not as pricey either. The B151 offers accuracy at ±0.3% ±1 digit, a high level of sensitivity, a full range

of resistance measurement at dc and of R, L and Cat 1kHz ac. There are also facilities for an external test frequency source and a polarizing voltage for capacitors.


Consider your requirements carefully.

our data sheet. Call us today for your copy.



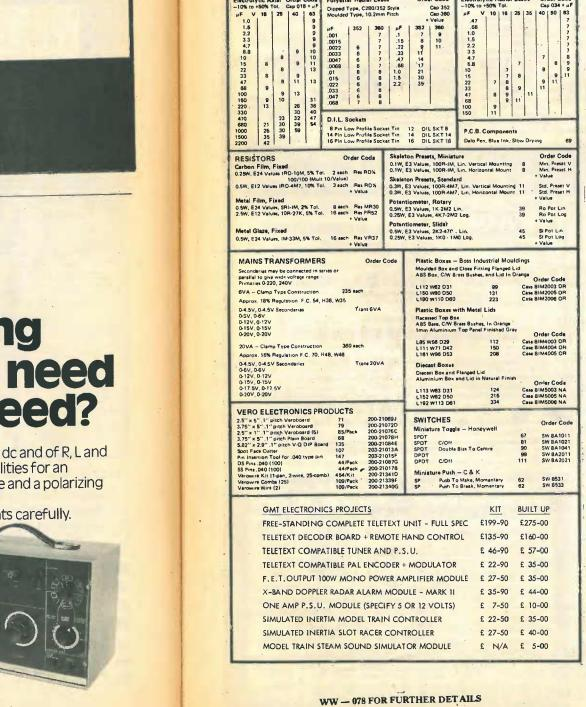
Archcliffe Road, Dover, Kent CT17 9EN Telephone: 0304 202620. Telex: 96283

You'll never meet a better meter



WW - 080 FOR FURTHER DETAILS





EPROM Erasure at low

have been designed primarily for economy in situations that have a low throughput.

Although low cost, they are also the fastest and most efficient erasers of their size.

All models are fitted with 600hour UV tubes, safety interlocks and housed in gold anodised aluminium casings.





prices exclude delivery and VAT



systems users, model PE 24T has a double tube construction and automatic shut-off with 60 minute



Chiptech Limited

Chiptech Limited. Tewin Court, Welwyn Garden City, Herts, AL7 1AU Tel (07073) 32140. Telex 8953451

WW - 081 FOR FURTHER DETAILS

*LBO514 10mHZ, 1mV, (5mV) 5" display
*V152 15mHZ, 1mV, 5" display
*V302 30mHZ, 1mV, 5" display
*V550 50mHZ, 1mV, 10 x 8cm Delay sweep + 3 channel display

SWR/FS AND

POWER METERS 高建學 多基基基

Range in stock covering up to 150mHZ and up to 1K watt power PL259 sockets. Also 250 UHZ

Grid Dipmeter.

SWR9 SWR/S 3-150mHZ£9.50

SWR50 SWR/Power meter.

3½-150mHZ0-1000 watts

£13.95

110 SWR/Power 1½-144mHZ

0/10/100 watts

£11.50

0/10/100 watts £11.50 171 As 110 Twin meter plus E/S £14.50

Plus large range of BNC/PL259/ etc leads plus adaptors/connectors always in stock.

176 SWR/Power/FS 1½144mHZ 5-50 watt Plus 25-

40mHZ ac match £16 KDM6 Gnd Dip 1 1/2-250mHZ

MULTIMETERS (UKc/p 75p)

£35.50

£19.95

£33.00

£51.00

ATM1/LT1 1K/Volt 10 range pocket

ATM1/LT1 1K/Volt 12 range pocket

ATM2/LT1 1K/Volt 12 range pocket

ATM3/LT1 1K/Volt 10 range pocket

ATM3/LK/Volt 12 range pocket de luxe

ATM3/LK/Volt 12 range pocket

ATM3/LK/Volt 12 range pocket

ATM3/LK/Volt 19 range pocket plus hie test

£13.95

AT1020 20K/Volt 19 range de luxe plus hfe test £16.95 7081 50K/Volt 36 range plus 10 amp DC £19.95
TMK500 30K/Volt 23 range plus 12A DC/Cont. test
£21.50

AT20 20K/Volt 21 range de luxe plus 10A DC and 5KV £21.95 DC AT205 50K/Volt 21 range de luxe plus 10A DC £24.95

7080 20K/Volt 26 range large scale, 10A DC plus 5KV

AT2050 50K/Volt 1B range de luxe plus hife test £26.50
AT210 100K/Volt 21 range de luxe 12A AC/DC £29.85

360TR 100K/Volt 23 range plus hie checker and £34.95 AC/DC 10 amps **CHOOSE FROM UK'S**

LARGEST SELECTION TV GENERATORS

LCG-393V PAL 8VHF 6 patts £137.00

PAL B UHF 15 patts

£217.00 FREE CATALOGUE

VISA

Send large SAE (17½p UK) Schools, Companies, etc. free on request.

Dept. WW, 5 STATION ROAD, LITTLEPORT, CAMBS, CB6 1QE Telephone: ELY (0353) 860185 (2 lines) Tuesday to Saturday **B. BAMBER ELECTRONICS**

Two new high-performance mobiles at very com-petitive prices. The C-7800 for 70cm operation, is fully synthesised with five memories, two-speed scan from mic etc, etc, and the C-8800 is the matching unit with the same features covering the 2m band in 5kH or 25kH steps



C-8800



PX402 13.8V DC 3 amp continuous 4 amp max full stabilised power supply £19.95 plus VAT. P&F

RADIO TELEPHONE EQUIPMENT

PYE OLYMPIC M201 high band AM multi-channel sets complete but less loudspeakers and mikes. Few only £100 each + VAT

PYE PFS U.H.F. hand portable complete with leather case but less batteries

Only £40 each + VAT

PYE PF2 U.B.T band ideal for 70cm. These sets are in as new condition. Complete with mike, battery and serial

PYE U.M.F. PAGERS. PG3U. Used condition less batteries, few only £40 each + VAT PYE MF5AM MOTOFONES. Low band, sets complete and is condition £45 each + VAT

in good condition

PYE POCKETPHONE. Base station F450, complete less mike

PYE REPORTER MF6AM. High band sets complete but less cradles, few only

PYE RTC Controller units for remotely controlling V:H.F. or U.H.F. fixed stations, radio telephones, overland lines

£20 each + VAT

£20 each + VAT PYE WESTMINSTER W15AM. High band and low band available. Sets complete and in good condition but are less speakers, mikes, cradles, and L.T. leads (sets only)

PYE BASE STATION F.27. LOW AND HIGH BAND. PYE BASE STATION F30AM. Low and high band with and without T/T. Prices from £220 each + VAT PYE CAMBRIDGE AM108 (boot mount) low band 12.5

KHz sets only no control gear. Good condition £20 each + VAT F30 AM spares: Mod trans Mains trans £5.00 each B0 + 40 uf PYE PC1 PC 906 A controllers £3.00 each £1.00+VAT £150.00+VAT £50.00+VAT PYE F30 FM low band. Local control, mint condition

£400.00+VAT PYE AC 15 PV Mains power unit for W15AM good condition, only PYE T412 U.H.F. base station, one only PYE T150 High band FM transmitter PYE F480/470 U.H.F. base stations from £150+VAT PYE CAMBRIDGE AM 108 high band boot mount sets complete, less control gear PYE CAMBRIDGE AM10 D low band dash mount, fair condition £35.00 each + VAT PACH BIS \$15.00 EACH.

EACH B/S £15.00 EACH.

XTALS 10.7 MHz HC6U Type. Large range in stock £2 each + VAT

IC AUDIO AMP P.C.B. output 2 watts into 3 ohm speaker.

12 voits D.C. supply. Size approx 5½" x 1½" x 1½ high with integral heat sink, complete with circuits £2.00+VAT

NICAD CHARGER CONVERTER P.C.B. (Low power inverter). Size 4" x 1¾" x 1" high 12vdc supply, 60v dc output through pot on P.C.B. for charging portable batteries from mobile supply. Dnly needs an BFY50/51/52 or similar transistor which can be mounted direct on to P.C.B. pins on the board fitted with star-type heatsink (not supplied)

£2.00+VAT

10.7 MHz x TAL FILTERS (2.4 KHz Bandwidth). Low imp type carrier and unwanted sideband rejection min —40dB (needs 10.69835 and 10.70165 XTALS for USB/LSB not supplied). Size approx 2" x 1" x 1" £10.00+VAT LOW PASS FILTERS (low imp type). 2.9 HMz. Small metal encapsulation. Size 1½" x ¾" x ¾" 75 peach + VAT XTALS FOR TY SYNC. GEN. 20.25 KHz for 405 lines. £2.00+VAT B7G glass type
TV OFF AIR RECEIVER KIT. Contains Mullard ELC 1043/05 tuner unit, aerial socket, I.F. amp module, detector module and sound quad coil. Supplied with circuit diagram. Ex-brand new equipment £10.00+VAT

WIRE WOUND RESISTORS 330 ohm 5 watt 5% vertical

WIRE WOUND RESISTORS 330 ohm 5 wait 5% vertical mounting, flame proof, 100 for only 21.00+VAT WIRE WOUND RESISTORS 5K1 7 wait 5% vertical mounting, flame proof 150 for only 21.50+VAT TWIN MAINS LEAD 2 x 0.5mm white 100 metres \$6.00+VAT WIRE WOUND RESISTORS 2R7 10 wait 10% horizontal mounting, flame proof, 80 for CARBON FILM RESISTORS, ½ wait, 8% on bandolier 18 ohm and 330 ohm available only £1.00 per 500 + VAT SKELETON PRESETS, standard type 10K £5.00 per 1,000 + VAT GOULD POWER SUPPLY type MIGS:5 5v at 5A output, 110v and 240v ac input, brand new £25 each + VAT REDWING REFRIGERATED MILK CABINET and dispenser takes 3 x 2p could be used for soft drinks

penser takes 3 x 2p could be used for soft drinks
£25.00 + VAT Buyer collects
GEC PORTABLE TV Featherite LOPT and scan coils, large quantity available, any sensible offers, all brand new.

BARRY MOUNT shock absorbing machine mounts type
GBC-2030-T6, brand new. Size 3" x 3" x 1½" high

4 for £5+VAT

TERMS OF BUSINESS: Cheques or P.O. with order, mad payable to B. Bamber Electronics, or phone your Access or Barclaycard No. Please add

15% VAT on all goods advertised after adding postage as applicable.

CARRIAGE: Orders under £5 nett invoice add 75p. Orders over £5 but less than £20 add 50p. Orders over £20 at cost. Callers welcome Tues.-Sat. 9.30 a.m.-5.30 p.m.

WW - 179 FOR FURTHER DETAILS

TELEVISION SOUND GOOD!

Yes it's true - but you'll need to listen through a Minim Television Sound Tuner to be convinced. Music, wildlife, even the news suddenly comes to life when you can hear all the detail that you expect from High Fidelity equipment. Connect the Minim Television Sound Tuner to the amplifier or music centre or listen directly on headphones so as not to disturb others.

Further information will only cost you 12p - stamp out poor televison sound!

Name

Minim Audio Limited, Lent Rise Road, Burnham

Slough SL1 7NY. Tel: Burnham 63724 MINIM AUDIO

make a note of our name!

EWITCHCRAFT. XLR CONNECTORS Chassis Female D3F 4, 5 and 6 pin versions and large selection audio adaptors available NEUTRIK XLR CONNECTORS

Latchless Chassis Female NC3-FZ **£0.67**PCB Mounting Chassis Female NC3-FD
PCB Mounting Chassis Male NC3-MZ
PCB Mounting Chassis Male NC3-MD £0.95

PCB Mounting Chassis Female NC3-FD £1.12 Please specify horizontal or vertical mounting PCB format

BELCLERE AUDIO TRANSFORMERS

EN6422 Ratio 1 + 1:2 + 2. Freq. 40Hz-35KHz. PCB Mount, PRI 150/600Ω, sec. 600/2.4KΩ £2.90 EN6423 Ratio 1 + 1:6.45 + 6.45, Freq. 40HZ-25KHz, PCB Mount, PRI 150/600Ω, sec. 6, 25K/ 25KΩ

£C.90

\$KT-723 MuMetal Screening can, 39dB reduction 50Hz ext. field

£C.95

Trade enquiries welcome: quantity discounts available. All prices subject to VAT. Call, write or phone. Min. order £10. Please add £1 postage. Access, Amex, Barclaycard.



KELSEY ACOUSTICS LTD. 28 POWIS TERRACE, LONDON W11 1JH 01-727 1046 WW-013 FOR FURTHER DETAILS P.O. BOX 23, 34 SEAFIELD ROAD, COPNOR, PORTSMOUTH, MANTS, PD3 58J

News, full spec, devices

SIMULATED LASER CANNON for spaceman toy, LED on moulded 6in, lead with mini jack plug. Fits socket on Sound Effects Module, Only 15p each.

SOUND EFFECTS MODULE. Brand new, designed for 'Spaceman' toy, Gives 5 audio/visual programs. Requires 8 ohm speaker (not supplied), 85p. Cat. No. 108.

GIANT LED DISPLAY, Common cathode, non-multiplexed super 4 digit LED clock display. Lots of other uses too. Only £3.95 each. Cat. No. 204.

DIGITAL MULTIMETER CHIP. Builds into high accuracy dym or panel meter. Requires additional circuitry. With data and circuit. MM5330. Only £3.25, Cat. No. 404.

DIGITAL ALARM CLOCK MODULE. Complete with joint 0.7 in. LED display. Add transformer and switches for complete clock. With data. Only £4.99. Cat. No. 205.

MINI S DIGIT LED DISPLAY. 8 digit, 7 segment calculator style display. Common cathode, multiplexed, with 0.1 in. high digits 90p each. Cat. No. 312.

20 KEY KEYBOARDS. Calculator keyboards, excellent key action. 20 keys per boards. 2 keyboards for \$90p. Cat. No. 101. DIGITAL ALARM CLOCK CHIP. MM5316 alarm clock chip. With data £2.35. Cat. No. 203. Untested Items

FLUORESCENT CALCULATORS. Manufacturers rejects. Most repairable but no guarantees. 10 function with full memory. With 'repairing calculator' info. £2.25. Cat. No. 107.

Post and Packing please add 40p. (Overseas orders add £1) VAT Please add 15% to the total cost of your order (including post and packing). Lots more goodies in our catalogue, send medium-sized s.a.e. for your FREE copy.

Satisfaction guaranteed on all items or full cash refunded,

WIRELESS WORLD FEBRUARY 1981

• ALL PRICES INCLUDE VAT

• ELECTRONIC TEST

EQUIPMENT

SPECIALISTS

COUNTERS

283158.49

• ORDER BY POST OR TELEPHONE WITH BARCLAYCARD/ACCESS

Portable and Bench LCD and LED Counters up to 600mHZ. Prices include batteries and leads.

HAND HELD (UK post etc 85p) PFM200 20HZ to 200mHZ 8 Digit LED MAX50 100HZ to 50mHZ 6 Digit LED

£61.00 MAX550 30KHZ to 550mHZ 6 Digit LED **BENCH PORTABLES**

(UK c/p £1)
MAX100 8 Digit LED 5HZ to 100mHZ TF200 8 Digit LCD 10HZ to 200mHZ £158.95

7010A 9 Digit LED 10HZ to 600mHZ £169.00 TP600 600mHZ Pre-Scaler for TF200 £41.00

ELECTRONICS Cubegate Limited

301 EDGWARE ROAD, LONDON, W2 1BN, ENGLAND. TELEPHONE 01-724 3564

200SPC 6 Digit 100MHZ LED built into 0.002HZ to 5.5 MHZ Pulse Generator CSCOSINCLAIR OPTOELECTRONICS NEWTRONICS £437.00

INSULATION TESTERS



3101 300 AMPS 600 VAC 1K OHM £32.95 K2803 300 AMPS 600 VAC 2K OHM £53.95 K2903 900 AMPS 750 VAC 2K £77.95 OHM £77.95 K3103 Transistorised insulation/ continuity tester: 100 MEG. 600 VAC 0/2½ k £55.00 M500 Insulation tester 100 MEG. 500 VDLT. 0/200 OHMS continuity £67.50 Also digital and DC types in stock

Stockists of electronic equipment, speakers/kits, PA equipment plus huge range of accessories ● UK carriage / packing as indicated ● Export — prices on request ● All prices correct at 1.1.81 E & OE ● All prices include VAT

OPEN SIX DAYS A WEEK



WW-051 FOR FURTHER DETAILS

Appointments

Advertisements accepted up to 12 noon Monday, 2nd February, for March issue, subject to space being availDISPLAYED APPOINTMENTS VACANT: £12.00 per single col, centimetre (min. 3cm). LINE advertisements (run on): £2.00 per line, minimum three lines.

BOX NUMBERS: £1 extra. (Replies should be addressed to the Box Number in the advertisement, c/o Quadrant House, The Quadrant, Sutton, Surrey SM2 5AS. PHONE: Eddie Farrell, 01-661 3500, Ext. 8158.

Classified Advertisement Rates are currently zero rated for the purpose of V.A.T.

ELECTRONIC OPPORTUNITIES £5.000-£15,000

Microprocessors — Minicomputers — Digital — Analogue — HF — VHF — UHF — Microwave

Where does your skill and interest lie?

Design? Test? Production? Sales? Service? Systems? or perhaps Software?

- * Our clients are drawn from all sectors of industry: There are opportunities at all levels from Technician to Manager
- * Most UK locations and some Overseas
- * Make your first call count Contact MIKE GERNAT on 076-384-676/7 (24 hours)

ELECTRONIC COMPUTER AND MANAGEMENT APPOINTMENTS LTD 148-150 High Street, Barkway, Royston, Herts. SG8 8EG

FIELD SERVICE **ENGINEER**



SOUTH-EAST

Instrumentation Laboratory (UK) Limited is a market leader in the design and manufacture of a range of sophisticated instruments used extensively in clinical and industrial laboratories.

We currently have a vacancy for a Field Service Engineer to cover the S.E. London, Kent, Surrey and Sussex area to install, maintain and repair our range of Biomedical instruments.

Applicants should have a sound background in electronics (C. & G. Final, H.N.C., etc.) and a flair for practical work. A knowledge of microprocessors or computer systems would be an advantage, although not essential. Comprehensive training will be given to the successful applicant on all aspects of the Company's products.

An attractive salary will be offered, together with considerable additional benefits, including Company car, pension scheme, and B.U.P.A. membership.

Applicants who reside within the area or are prepared to move should telephone or write to:

Miss S. M. Houghton INSTRUMENTATION LABORATORY (UK) LIMITED Kelvin Close, Birchwood Warrington, Cheshire, WA3 7PB Tel: 0925 810141

INSTRUCTORS

BROADCAST VTRs AND CAMERAS

The Group Training Department in Reading, England, need Instructors to specialise in training courses in broadcast television colour cameras and videotape recorders. Key

- Experience as (or the personality to become) an expert instructor with the talent to impart technical information to engineers of many nationalities and varying depth of knowledge
- Practical experience of broadcast television or similar equipment
- Theoretical knowledge of advanced electronics (A knowledge of languages is an advantage)

This is an opportunity to join a company in the forefront of technological innovation in a position offering overseas travel and contact with engineers of many countries. Attractive salary, pension, life assurance and permanent health schemes.



Contact: Maureen Brake AMPEX GREAT BRITAIN
Acre Road, Reading, England
Tel: Reading (0734) 85200 AMPEX GREAT BRITAIN LTD.

Broadcast Transmission To ensure that broadcasting services are of consistently high

quality provides far greater challenge than you may have realised. It is essential that viewers and listeners can rely on good television and radio reception and at the IBA we have a firm commitment to achieving these superior standards. We operate a

network of over 570 transmission stations nationwide, servicing Independent Television and Local Radio, services which we are steadily expanding. An increasing number of transmitting stations and the addition of the fourth channel all mean that ours is the environment to assure your future - we can offer both security and scope. We rely greatly on the skills of our highly trained engineers to maintain our Transmitting Stations so that they are reliable in operation and transmit services of the expected high standard.

Trainee Broadcast Transmission Engineers

We have opportunities for Engineers (male or female) ideally at the HNC HTC or equivalent level, to join us on our next training programme which commences this summer. Consideration will also be given to applicants at the City & Guilds Full Tech. to CNAA pass degree level. This comprehensive and carefully devised training, in collaboration with a leading Polytechnic, can result in a nationally recognised diploma, and is a step beyond traditional learning, combining theoretical and practical studies to give you a grounding in broadcast engineering that is second to none. During the course we will pay your fees, accommodation and meals and, if you do not already possess a full driving licence, we will arrange and pay for your instruction. Your salary, on satisfactory completion of the training, will be £6,752, and will then rise annually to £8,372 per

AA STORES

annum, with further progression to £9,433 per annum. Your initial salary while training will be in the range of £5,000/£5,400 per annum. Additionally we offer you a generous range of benefits, including free life assurance and personal accident schemes, a contributory pension scheme, generous relocation expenses and subsidised mortgage facilities.

To receive our illustrated information package and application form please write to or telephone Mike Wright, Personnel Officer – Engineering Regions, IBA, Crawley Court, Winchester, Hants, SO21 2QA. Telephone Winchester 822574 or 822273.



Appointments

Electronics R&D

Join us in the forefront oftechnology

Take your pick

HF-VHF-UHF-Microwave Optics & Acoustics

A challenging and full career in

Government Service. Minimum qualification — HNC. Starting salary up to £6,737 (under review). Please apply for an application form to the Recruitment Officer (Dept. WW9) H.M. Government Communications Centre, Hanslope Park, Milton Keynes MK19 7BH.

NATIONAL HEART AND CHEST HOSPITALS **BROMPTON HOSPITAL**

Medical Physics Technician Grade IV or III

(ELECTRONICS)

which provides a comprehensive medical electronics / physics service

Within the department the technician will be engaged mainly in electronics work but other scientific or engineering skills would be an advantage. In addition the technician will be required to work in clinical areas trouble shooting and advising staff in the use of

Salary within the range of £4931-£7277 inclusive depending on experience. For further information contact Chief Technician, Mr. P.

For application forms and job description contact Personnel Manager, Miss J. A. Jenks, Brompton Hospital, Fulham Road, London, SW3. Tel. 01-352 8121, ext. 4357.

DIGITAL EXPERIENCE?

FIELD, SUPPORT AND PRODUCTION. VACAN-CIES IN COMPUTERS, NC, COMMS, MEDICAL, VIDEO, ETC.

Fore free registration ring 01-464 7714 ext. 502



We require a technician to work in a small but busy department to this leading cardio-thoracic hospital.

LOGIC ENGINEER

We wish to appoint a LOGIC ENGINEER to form a solid state repair department with practical experience of fault finding on microprocessor controlled logic and TV

The position offers interesting and varied work in the leisure field with good prospects for the right person, who would also enjoy the benefits of a good salary plus compar

Please write or telephone for an application

Tavern Automatics 22-24 Bromells Rose Claphem, London, SW4 Telephone: 01-720 1127

CENTRAL SERVICES DEPARTMENT OF THE SCOTTISH

WIRELESS TECHNICIANS

Applications are invited for three posts of Wireless Technician in the Central Services Department of the Scottish Office. The posts are based in Inverness, Edinburgh and Montreathmont, Forfar. Candidates must hold an Ordinary National Certificate in Electronic or Electrical Engineering or a City and Guilds of London Institute Certificate in an appropriate subject or a qualification of a higher or equivalent standard and have three years' appropriate experience.

A clean current driving licence and ability to drive private and commercial vehicles are essential

Application forms and further information are obtainable from Scottish Office Personnel Division, Room 110, 16 Waterloo Place, Edinburgh EH1 3DN (quote ref. PM(PTS) 2/13/80 (031-556 8400 Ext. 4317

Closing date for receipt of completed application forms is 11 February,

APPOINTMENTS ELECTRONICS to £15,000

MICROPROCESSORS COMPUTERS - MEDICAL DATA COMMS - RADIO

Design, test, field and support engineers -- for immediate action on salary and career advancenent, please contact:

lechnomark

11, Westbourne Grove London W2.01-229 9239

PRESTON POLYTECHNIC School of Psychology

SENIOR LABORATORY **TECHNICIAN**

required with an H.N.D. qualification in electronics or related discipline, and experience in the design and construction of novel pieces of apparatus would be useful

Salary Scale: T3/4 £4581-£5784 (pay award pending).
361/4 hour week. Post superannuable

Application forms and further particu lars are obtainable from the Personne Officer, Preston Polytechnic, Corpo ration Street, Preston

Reference No. NT/80/81/49. Closing date: 14 days after appea rance of advert.

Sony Broadcast success story means even more career opportunities!

Tremendous growth and success has created the need for even more first

class staff for one of the world's leaders in professional television broadcast equipment.

During 1981 some 60 to 70 jobs must be filled, most of which are available now and based at our European Headquarters at Basingstoke, plus several more in other parts of our marketing territory.

If you like the thought of enjoying the success of world leadership then write in strict confidence to Barry White, Personnel Manager, Sony Broadcast, now! And please don't forget the c.v.

Regional Sales Manager -Southern Europe

Reporting to the General Manager, Sales, the successful candidate for this substantial assignment will probably be a qualified television engineer with several years experience in Sales, Marketing and allied areas of commercial activity

Working from the Basingstoke H.Q. the position offers extensive travel in the Southern European territory. A knowledge of at least one European language apart from English is desirable This position offers the opportunity for significant career development as part of a talented and highly motivated team.

Sales Manager - Africa

This is a challenging position for an experienced sales engineer or sales manager with a good knowledge of the radio and TV broadcast industry. Knowledge of the African market or other overseas sales territories is highly desirable. The successful candidate, who will be based in Basingstoke, will be expected to spend a substantial part of the time travelling in the territory. The high degree of initiative and self-motivation demanded by this job will be reflected in an above-average salary.

Sales Engineer

We require competent engineers who are experienced in video cameras and/or VTR's to supplement our sales force. A number of vacancies exist in this area, some calling for extensive overseas travel. Successful candidates are likely to be in the age range 25-30 and should be highly motivated and able to work on their own initiative. Experience in selling or dealing with customers would be an advantage but the main requirements are a pleasant personality and ability to get along with people. The salaries will be above average and even better for those willing to travel frequently to West Africa and the Middle East.

Senior Proposals Engineer Reporting to the Sales Operations Manager. The successful applicant will have a technical background in television engineering preferably in the broadcast industry. He will be required to understand individual equipment as well as overall broadcast systems and will enjoy working with the minimum of supervision, often under pressure.

The work will include the assessment of customer's specifications and the preparation of the company's response to both the technical and commercial conditions. A knowledge of foreign languages would be useful although not

Assistant Product Managers and Product Engineers

We have vacancies for Assistant Product Managers and Product Engineers in each of our four equipment groups: TBC and Editing Systems, Cameras, 1 inch VTR's and U-matic VTR's.

Candidates for the Assistant Manager posts will ideally be graduate engineers with some years of experience in video technology, whereas applicants for the Product Engineers vacancies will probably be less experienced. However, at both levels we are willing to consider the right kind of experience in lieu of formal qualifications.

Successful candidates will receive suitable in-house training to enable them to provide technical product support both within Sony Broadcast and externally to

Lecturer

The successful candidate would conduct theoretical and practical training courses on our major products, be able to write circuit descriptions and produce training manuals with lucid block diagrams.

Ideally, candidates should have in-depth experience of video tape recorders, digital circuits and a practical up-to-date knowledge of the broadcast industry, especially measurement techniques. In addition it is essential that he or she can present ideas clearly and answer the most difficult and unexpected questions. Knowledge, or an ability to master the techniques of video cameras, digital audio equipment and the application of microprocessors to broadcast equipment will be an advantage, although we are prepared to provide the necessary additional training. Promising young graduates will be considered.

R & D Engineers

Sony is now established as the world leader in digital video recording technology. Development is still in the formative stages but rapidly progressing to the new era of the 'All Digital Studio', The R & D Section is involved in long term investigations into the application of high speed digital techniques to video processing, and in conventional product design. Being part of an international R & D team, the successful applicant may expect occasional opportunities for overseas travel. Applications are invited from engineers offering experience in high speed digital processing or video engineering. Alternatively, a well qualified recent graduate could be considered.

Project Engineers

For our young and enthusiastic Special Projects Team. They will be involved in the design, manufacture and commissioning of static and mobile television systems, and in modifications and accessories. The successful applicant will have a thorough knowledge of sound and television principles. Ideally he or she should also have experience in operational television or its allied manufacturing industry.

QA Technician

Candidates should be experienced in the repair of modern television equipment and also be familiar with digital circuitry. Activities will include the testing and commissioning of advanced broadcast television equipment. A relevant HNC level qualification is desirable

Service Engineers


Two openings exist, one at a more senior level, for qualified engineers with broadcast television engineering experience in operations and maintenance. The positions will entail responsibility for the repair and test of sophisticated broadcast television equipment, together with minor development work. Some travel within the UK and overseas is anticipated. Candidates for the senior appointment will have had several years experience working in a broadcast environment or for a television broadcast equipment manufacturer, during which time he or she will have worked on VTR and camera equipment. The second position should appeal to engineers with less experience who are now seeking a progressive

Sony Broadcast Ltd.

City Wall House Basing View, Basingstoke Hampshire RG21 2LA United Kingdom

(844)

Professional Careers in Electronics



All the others are measured by us...

At Marconi Instruments we ensure that the very best of innovative design is used on our range of communications test instruments and A.T.E. We have a number of interesting opportunities in our Design. Production and Service Departments and we can offer attractive salaries, productivity bonus, pension and sick pay schemes together with help over relocation. If you are interested to hear more, please fill in the following details:-

Name Address			Age							
Telephone Work/Home (if convenient)										
Years of exper	rience (0-1 1-	3 3-6	Over 6						
Present salary			£5,500 £6,500							
Qualifications	None	C&G	HNC [Degree						
Present job										
				WW1						

Return this coupon to John Prodger, Marconi Instruments Limited, FREEPOST, St. Albans, Herts, AL4 0BR. Tel: St Albans 59292

Instruments

BUILDE (9200) A GEC MARCONI ELECTRONICS COMPANY of Medical Physics and Clinical Engine

Medical Physics

Technician III/IV

Applications are invited from suitably qualified persons for the above post based at the Leicester Royal Infirman

Duties will consist of providing technical assistance throughout the full range of activities of this section of the department including

Ophthlmic Electrodiagnosis
 Audiometric Electrodiagnosis

Blood flow studies

Urodynamic measurements

For appointment at Grade III. 3 years' experience is required in at least two of the above categories, preferably i) and ii).

Further information may be obtained by telephone (Mr. S. Bentley) Laicester 541414, ext. 489.

Medical Physics Technician III/IV

Applications are invited from suitably qualified persons for the above post. The successful applicant will join the servicing section of the Medical Physics Department and will complete a team of five technicians responsible for the repair and maintenance of a wide range of electromedical equipment throughout the Leicestershire Area.

For further information contact Mr. R. V. Foxon on Leicester 541414, ext. 467.

Candidates for both posts should possess O.N.C./H.N.C. (or equivalent) in a relevant subject. For appointment at Grade IV experience, whilst desirable, is not essential as in post training will be provided. Salary scales: IV £4404-£5790

III £5223-£6750 New entrants to the N.H.S. will normally commence on the minimum point.

Application forms are available from the Personnel Department, The Leicester Royal Infirmary, Infirmary Square, Leicester, LE† SWW. Telephone Leicester 541414, ext. 5137/8.

Please quote the relevant reference when applying Closing date for applications; February 4, 1981.



Leicestershire **Health Service**

LEICESTERSHIRE AREA HEALTH AUTHORITY (TEACHING)

ENGINEER FOR VIDEO COMPANY

We are a fast expanding professional video company dealing with a range of specialist products. Currently we require staff with electronics knowledge to act as service/

Contact: Peter Rowsell at Polar Video Ltd., 36-38 Hanway Street, London W1P 90E. Phone: 01-631 4080.

TEST AND COMMISSIONING ENGINEERS. We urgently require engineers to work on our latest range of Numerically Controlled Machine Tools. Suitable applicants should be fully conversant with T.T.L. and CMOS Logic and have had some experience with Micro Processors. Salary, Attendance Bonus, Sick Pay and Subsidised Canteen. For details and application form, contact Brian Warner, Toolmasters Controls Ltd., Perimeter Road, Woodley, Reading, Berks, Telephone: 0734-691919.

TESTERS, TEST TECHNICIAMS, TEST ENGINEERS. Earn what you're really worth in London working for a World Leader in Radio & Telecommunications. Phone Len Porter on 01-874 7281, or write: REDIFON TELECOMMUNICATIONS Ltd., Broomhill Road, Wandsworth, London, SW18.

RADIO SYSTEMS PLANNING ENGINEERS

Salary c £8,500

IAL, based near Heathrow, has a vacancy for a Systems Planning Engineer. Applicants must be suitably qualified and experienced in radio system planning, survey and customer liai-

Salary dependent upon experience and qualifications. Benefits include relocation expenses, pension scheme and four weeks' leave, plus other

Phone or contact Harry Turner, IAL, Aeradio House, Hayes Road, Southall, Middlesex. Tel. 01-574 5134, quoting ref. K/001.

TOP JOBS IN ELECTRONICS

Posts in Computers, Medical, Comms, etc. ONC to Ph.D. Free service:

Phone: 01-906 0251

Telecommunications Manager

Sudan

KENANA SUGAR COMPANY LIMITED, in which the Sudan Government is a major shareholder, is developing Africa's largest sugar estate, including a sugar factory and refinery, on the White Nile some 200 miles south of Khartoum. The company has recently installed a VHF radio system (RCA) with over 300 mobile sets, 18 base stations and 10 channels. Other equipment includes UHF systems and HF with FSK for teleprinter communications. A contract for a microwave and multiplex estate telephone system (1,000 line exchange and 8 PABXs) will be let shortly. A Telecommunications Manager is required to control the Communications Division employing 40 people. He will be responsible for maintaining and servicing the equipment and will work closely with the company's consultants throughout the

An electrical/electronic engineering qualification at least to HNC level, management competence and a minimum of seven years' experience maintaining telecommunication/telephone equipment as specified are essential.

A highly competitive salary will be negotiated plus 15% end of contract gratuity, discretionary bonus and education allowances (where applicable). 60 days' annual leave, passages paid. Free air conditioned accommodation, services and medical attention. Sports and club facilities.

Please send relevant details - in confidence - to R. M. Cooper ref. ZH.60661. Further information will be sent.



installation period.

United Kingdom Australasia Benelux Canada France Germany Ireland Italy Scandinavia South Africa

Management Selection Limited International Management Consultants 474 Royal Exchange Manchester M2 7EJ

(842)

LECTURER GRADE II/SENIOR LECTURER IN ELECTRICAL/ **ELECTRONIC ENGINEERING**

(6012-£10,539 (Bar)-£11,295) Candidates will be concerned with the teaching of:

- Electrical/Electronic Engineering in Mechanical and Production Engineering diploma and degree courses
- Electronics

General Electrical and Electronic Engineering

Relevant industrial experience with an appreciation and/or experience of computer engineering to some branch of electrical/electronic engineering, desirable

Further details and form of application from The Assistant Director (Administration), Trent Polytechnic, Burton Street, Nottingham, NG1 4BU. Forms to be returned as soon as

(903)

POLYTECHNIC NOTTINGHAM UNIVERSITY OF BRISTOL

ELECTRONICS TECHNICIAN

in the Electronics Laboratory of the Department of Physics at the University of Bristol. The parson appointed will work as a member of a group which is responsible for the design, construction and maintenance of electronic equipment used by the research groups and the feaching laboratories in the

appartment.
The appaintment will be made at a level up to, and including, Grade 5 with a starting salary in the renge £4306 to £6129. Grading according to skills, qualifica-

tions and experience.

Applications, giving full details, should be sent to Dr. R. R. Hillier, Department of Physics, University of Bristol, before 30th January, 1961.

TECHNICIAN

(Salary scale £6020-£7191 increasing to £6532-£7802 on 1.7.81) required to provide wide-ranging electronic support maintain and repair sophisticated and complex equipment; design, construct and commission equipment, essign, construct and commission equipment, etc. Applications stating qualifications, age and present salary, and giving the names and addresses of two referees to the Administrator, Depart-ment of Metallurgy and Science of Materials, Parks Road, Oxford OX1 3PH. (901)

WARWICKSHIRE COUNTY COUNCIL COUNTY ENGINEER'S

SALE OF USED **MOBILE RADIO EOUIPMENT**

The following Used Mobile Radio equipment is for sale by tender:

Base station complete. 42 transistorised mobile Trans/Receivers Lowband. 36 Valved mobile Trans/

Receivers Lowband. Plus many other items

Tender documents and appointment to view may be obtained from Mr. T. Inkester, County Engineer's Department, Warwickshire County Council, P.O. Box 50, Shire Hall, Warwick CV34 4RJ. (Telephone Warwick 43431, extension 2373) and tenders should be returned by not later than Monday, 16th March, 1981.

John W. M. Vallis, County Engineer, Shire Hall, Warwick.

ENJOY WORKING WITH PEOPLE?

CRAFT INSTRUCTOR

Salary: £4437-£5808 p.a. incl. Michael Flanders Centre London, W3

A person with enthusiasm and in itiative required to provide instruction and stimulation for physically handi capped and elderly people at this 75-place day centre. Knowledge of basic electronics and

other forms of suitable arts/crafts/ social activities would be useful The initial appointment will be on a temporary basis until September

For further information contact Neville Davenport on 01-993

Application form from the Personnel Office, Room A202, Town Hall Annexe, Ealing W5 2BY. Tel. 01-599 2424 Ext. 3350. Out of hours ansaphone 01-840

Please quote reference No. 416SS. Closing date: 30.1.81.

COMPETENT PART-TIME HOME WORKERS required for PCB assembly. Initially, work will be limited, but will expand. Good rates and confidentiality assured.

— Write, giving telephone number/experience, to Box No. 893. (893)

ARTICLES FOR SALE

CLEARANCE PARCELS: Transistors, resistors, boards, hardware, 10lbs only £5.80: 1,000 Resistors £4.25, 500 Capacitors £3.75. BC 108, BC 108, BC 171, BC 204, BC 230, 2N 5061, CV7497 Transistors, 10-70p, 100-55.80. 2N 3055, 10 for £3.50. S.a.e. lists: W.V.E. (3), 15 High Street, Lydney, Glos.

PROFESSIONAL NAB tapes. Scotch, PROFESSIONAL NAB tapes. Scotch, Racal, etc, on 10½ in spools. Ex local radio. Average of 2000ft of spliced SP tape. Metal spools: 1-9 £2.95 ea; 10+ £2.50 ea. Plastic spools: 1-9 £1.95 ea; 10+ £1.50 ea. P&P all orders £2. M. R. Gastern, 16 Elton Rd, Bishopston, Bristol. Tel. 0272 422532 evenings. (882 SITUATIONS VACANT

DATA COMMUNICATIONS— **ENGINEERS**

c£8,000

RURAL OXON

Our client enjoys a reputation for innovative design in the field of Data Communications and has recently become the U.K. distributor for an International world leader in modems.

With many excellent products "in the pipeline" an exciting expansion programme has been planned for the 1980's, starting with a move into a modern custom-built factory. To accelerate the development of these new products, opportunities now exist for ambitious electronics engineers to supplement the present management team and make an effective contribution towards the continued success of this dynamic young Company.

PRE-PRODUCTION ENGINEER

Aged 28-40 with an Electronics degree you will need to demonstrate a high level of practical expertise in new product

This key position requires a person with the ability to put theoretical ideas into practical, economical production and involves a great deal of liaison with management at all levels. Design or user know-how of modems, line drivers or data communications would be a distinct advantage although extensive in-house training will be given to the successful

TECHNICAL SUPPORT ENGINEER

This new position will ideally suit an experienced engineer used to acting as a technical co-ordinator between the customer and the company. The successful candidate will act as a link-up to all depts and will carry out a troubleshooting role with the end-user.

This diverse role calls for an engineer to co-ordinate the field service function, provide technical specifications and service manuals for company products, in-house and end-user technical troubleshooting as well as a back up to the marketing function. Hence appreciation of user problems in the data

communications-computer data link field would be a great asset. For the successful applicants the rewards will be high, not only in the attractive package and relocation expenses, but also in the opportunities that exist for personal career development in a rapidly expanding company which is geared to extensive, controlled growth in a bouyant market.

Applicants, Male or Female, should telephone Ken Hoare on 021-643 5231 or write to: Gresham Executive Appointments, 5th Floor, New Street Chambers, 67a New Street, Birmingham.

Gresham Executive Appointments



CAPITAL HOUSE 29-30 WINDMILL STREET LONDON W1P 1HG TEL: 01-637 5551

THE UK'S No. 1 ELECTRONICS AGENCY

Design, Dev. and Test to £10,000 Ask for Brian Cornwell

SALES to £12,000 plus car Ask for Ken Sykes

FIELD SERVICE to £10,000 plus car Ask for Maurice Wayne

We have vacancies in ALL AREAS of the UK

Telephone: 01-637 5551 (3 lines)

COLOUR VIDEO AND

ELECTRONICS ENGINEERS Varied work in small experienced team operating broadcast quality studios/copying service, plus research and development.

SENIOR VIDEO ENGINEER

To run development/maintenance sub-section, supporting video player network, broadcast colour recorders, E.N.G. units, etc.

ELECTRONIC ENGINEER

£5952-£7212

Digital and analogue skills for new equipment development and some

Further details and application forms from the Personnel Officer, on Polytechnic, Moulsecoombe, Brighton BN2 4AT. Tel. Brighton ARTICLES FOR SALE

TO MANUFACTURERS, WHOLESALERS & **BULK BUYERS ONLY**

Large quantities of Radio, T.V. and Electronic Compinents.

RESISTORS CARBON & C/F 1/6, 1/4, 1/2, 1/3. 1 Watt from 1 ohm to

RESISTORS WIREWOUND. 11/2, 2, 3, 5, 10, 14, 25 Watt. CAPACITORS. Silver mica, Polystyrene, Polyester, Disc Ceramics, Metalamite, C280, etc.

Convergence Pots, Slider Pots, Electrolytic condensors, Can Types, Axial, Radial, etc.

Transformers, chokes, hopts, tuners, speakers, cables, screened wires, connecting wires, screws, nuts, transistors, ICs, Diodes, etc., etc. All at Knockout prices. Come and pay us a visit. Telephone 445 2713

BROADFIELDS & MAYCO DISPOSALS
21 Lodge Lane, N. Finchley, London, N.12. 5 mins. from Tally Ho Corner (9461)

INVERTERS

High quality DC-AC. Also "no break" (2ms) static switch, 19" rack. Auto Charger.



COMPUTER POWER SYSTEMS Interport Mains-Store Ltd. POB 51, London W11 3BZ Tel: 01-727 7042 or 0225 310916

BRAND NEW Vero packs 19in x 5.2in, complete with 5 "D" range cannon connectors on back panel, guides for 21 cards, and fully stab-lised + 5 volt, 3 amp power supply. Complete unit £22, rack only £15, power supply only £10. YAT and 15 per cent extra. P&P £5 per unit. — Tel: (Rushmore Electronics Ltd) 0252 515373. (868

THE SCIENTIFIC WIRE COMPANY P.O. Box 30, London, E.4 01-531 1568

ENAMELLED COPPER WIRE

1lb. 8oz. 4oz. 2oz. 2.78 1.50 0.80 0.80 3.20 1.80 0.90 0.70 3.40 2.00 1.10 0.80 4.75 2.60 2.00 1.42 6.37 5.32 3.19 2.50 15.96 9.58 8.38 3.89

SILVER-PLATED COPPER WIRE 8.50 3.75 2.20 1.40

3.65 2.36 1.34 0.90 Prices include P & P, VAT and Wire Data. Orders under £2 please add 20p. SAE for List. Dealer enquiries welcome.

GWM RADIO LTD, 40/42 Portland Road, Worthing, Sussex. Tel. 0903 34897. Surplus stocks bought and sold. Good selection of Pye. RT Equipment held. Communications receivers for callers. Many useful items in stock. No lists. 40ft masts £345. AVO7 £32.

SITUATIONS VACANT

Electronic Engineers-What you want, where you want!

TJB Electrotechnical Personnel Services is a specialised appointments service for electrical and electronic engineers. We have clients throughout the UK who urgently need technical staff at all levels from Junior Technician to Senior Management. Vacancies exist in all branches of electronics and allied disciplines - right through from design to marketing - at salary levels from around £4000 to £8000 p.a.

If you wish to make the most of your qualifications and experience and move another rung or two up the ladder we will be pleased to help you. All applications are treated in strict confidence and there is no danger of your present employer (or other companies you specify) being made aware of your application.

TJB ELECTROTECHNICAL PERSONNEL SERVICES,

12 Mount Ephraim, Tunbridge Wells, Kent. TN4 8AS.

Tel: 0892 39388

Please send me a TJB Appointments Registration	***
Name	
Address	
	(9238)

ARTICLES FOR SALE

With 38 years' experience in the design and manufacturing of several hundred thousand transformers we can supply:

AUDIO FREQUENCY TRANSFORMERS OF EVERY TYPE

YOU NAME IT! WE MAKE IT!

OUR RANGE INCLUDES

OUR RANGE INCLUDES

Microphone transformers (all types). Microphone Splitter / Combiner, transformers. Input and Output transformers. Direct Injection transformers for Guitars, Multi-Secondary output transformers. Bridging transformers. Line transformers to G.P.O. Isolating Test Specification. Tapped impedance matching transformers, Gramophone Pickup transformers, Audio Mixing Desk transformers (all types). Miniature transformers, Microminiature transformers for PCB mounting. Experimental transformers, Ultra low frequency transformers. Ultra linear and other transformers for Valve Amplifiers up to 500 watts. Inductive Loop Transformers. Smoothing Chokes. Filter inductors. Amplifier to 100 volt line transformers (from a few watts up to 1000 watts), 100 volt line transformers to speakers. Speaker matching transformers (all powers). Column Loudspeaker transformers up to matching transformers (all powers). Column Loudspeaker transformers up to

We can design for RECORDING QUALITY, STUDIO QUALITY, HI-FI QUALITY, OR P.A. QUALITY OUR PRICES ARE HIGHLY COMPETITIVE AND WE SUPPLY LARGE OR SMALL QUANTITIES AND EVEN SINGLE TRANSFORMERS. Many standard types are in stock and normal dispatch times are short and sensible.

OUR CLIENTS COVER A LARGE NUMBER OF BROADCASTING AUTHORITIES, MIXING DESK MANUFACTURERS, RECORDING STUDIOS, HI-FI ENTHUSIASTS BAND GROUPS, AND PUBLIC ADDRESS

Send for our questionnaire which, when completed, enables us to post quotation by return.

SOWTER TRANSFORMERS

Manufacturers and Designers
E. A. SOWTER LTD. (Established 1941), Reg. No. England 303990

The Boat Yard, Cullingham Road, Ipswich IP1 2EG Suffolk. P.O. Box 36 Ipswich IP1 2EL, England Phone. 0473 52794 & 0473 219390

Specialist in Scientific

LONDON W2 1NP

Phone 402-9176 Closed Sat. 1 p.m.

ARTICLES FOR SALE

EXCLUSIVE OFFER

			OUNTING	CABINET	5
	Ref	Ht	width"	Depth	Price
	PE	10	21	13	£10.00
į	LL10	54	21	18	€20.00
1	Щ10	64	25	26	£45.00
-	SL	71	25	26	£50.00
1	ST	85	22	24	£70.00
1	Racal cabi	nets for RA	17/117		€30.00
1	Uniframe,	single			£30.00
ı	Uniframe.	double			€40.00
į	Uniframe,				£50.00
1	Over 60 ty	pes availat	le from 12	to 90 his	ah.
		triples an		Above are	only a few

AUDIO AND INSTRUMENTATION-TAPE RECORDER-REPRODUCERS

* Ampex PR10 4 track ½

* Ampex FR1300 7 track ½

* Ampex FR1300 7 track ½

* Consolidated 3800 7 track ½

* Plessay 1033 Digital Units. 7 track ½

* Plessay 105500 Digital Unit. 7 track ½

* Ampex FR-1100. 6 speeds, stereo ¼

* Ampex FR600. 4 speeds, 7 track ½

* D.R.I. RC-I. 4 speeds, 4 tracks ½

* Min-com CMP-100. 6 speeds, 7 * Tracks ½

* Min-com CMP-100. 6 speeds, 7 * Tracks ½

* 3M, H. 4 speeds 14 track 1

We have a large quantity of "bits and pieces" we cannot list — please send us your requirements. We can probably help — all enquiries answered.

*	Racal RA 117 Complete stations	£380.00
*	Leak Stereo 20 Amplifiers	€30.00
÷	GEC TT-100 Valves	£48.00
*	Tuk Jet Recorders	£180.00
٠	Racal MA-796 Drive Units	£180.00
÷	Option Optical Encoders	€80.00
	Ampex Bulk Eresers	€85.00
	Eimac 61 56 Valves	€21.00
	Clare Flash testers	£50.00
	Waveguide sets 33/110 GHz	€40.00
	Advance Signal Generators H1E-J1	€30.00
÷	Bradley CT 4718 VT Multi Meters	00.003
	Westrex Multi Cellular H.F. lens Horns	£40.00
	General Electric 200/600 KHz 500 watt tran	s-
_	mitters	€245.00
+	Plessey PR-1556 filter Modulators	£45.00
_	Marconi HR-23 ISB Receivers	£220.00

€60.00

k Tektronix 555 Scopes
k Hell Schriber RC-28
k Hell Schriber RC-28
k Lenkurt Model 26D Date Sets
k Aerial Multicouplers from
k Marconi TF 1168 Disc Oscillators
k Hughes Memoscopes
k Nems Clarks 1306 VHF Receivers
Telefunken Surveillance Receiver
k Helix Aerials 11 & 18 and Reflet
k Textronix 543A Oscilloscopes
k Textronix 545A Oscilloscopes
k Textronix 545A Oscilloscopes

* Textronix 543 A Oscilloscopes
* Textronix 545 A Oscilloscopes
* Solatron 1018 Oscilloscopes
* Solatron 1018 Oscilloscopes
Simon Mobile 80 foot Tower Hydraulic 80ft e
6 closed. Mounted on 4 wheel drive 8e
self levelling, raised and lowered in 10 m
for servicing dish serials.
* Racal RA-17 P Receivers (new)
* Collins KWT 6 Transmitter Receivers SS8
* B & K 2407 Electronic Voltmeters
* Winston "5" Band Spectrum Analysers
* Winston "5" Band Spectrum Analysers
* Almec 352 Sweep Generators D
* Advance Transistor Testers TT-15
* Marconi TF 301 / 01 / 14 M Signal Genera
* Ferranti 7.5 KVA Auto Voltage Regulators
* Marconi TF 301 / 01 / 14 M Signal Genera
* Ferranti 7.5 KVA Auto Voltage Regulators
* Marconi TF 301 / 01 / 14 M Signal Genera
* Ferranti 7.5 KVA Auto Voltage Regulators
* Servomez 2kw Auto regulators
* 125ft. Lattice Masts. 15" sides
* 30ft. Lattice Masts. 15" sides
* 30ft. Lattice Masts. 15" sides
* 10ft Light Lattice Sections, 6" sides
* EMI ½" Audic Tape 3600ft 10½" nab.
D.R. I Model R.C. 1 Professional Ter
Reproducers. 4 tracks ½" 4 speeds. 17
& 15" 4 amplifiers Monitor Scope. All
& Transistorised
* SS4 / 28 C.R.T.s.

C. P. Sandbank Price: £18.60
THE ACTIVE FILTER H/B by F. P. Tedeschi Price: £4.85 INFORMATION TRANS-MISSION MODULATION, & NOISE by M. Schwartz

& Transistorised

& Transistorised

\$ SE4/28 C.R.T.s

\$ Racal 3 & 6 KCS S.S.B. filters

\$ AVO CT 471A Electronic Multimeters

\$ AVO CT 471A Electronic Multimeters

\$ Liniselectors. 10 Bank 25-way

\$ Multi-purpose Trolleys with Jacks 19 x 17

\$ Advance 3KVA CV Transformers

\$ Metal V.D.U. Tables 30" x 36" x 30"

MANUALS

We have a quantity of Technical Manuals and Periodicals of Electronic Equipment, not photostats, 1940 to 1960. British and American. No lists. Enquiries invited.

Price: £8.00 OPERATIONAL AMPLIFIERS by B. G. Clayton Price: £11.70

DESIGN OF TRANSISTOR CIRCUITS WITH EXPERI-MENTS by Dr. K. A. Pullen Jr. Price: £9.15

TOWERS'

INTERNATIONAL

MICROPROCESSOR

SELECTOR

by T. D. Towers Price: £15.70
THE CP/M H/B WITH MP/

M by R. Zaks Price: £9.50

YOUR FIRST COMPUTER

OPTICAL FIBRE COM-

MUNICATION SYSTEMS by

Price: £6.40

DIGITAL ELECTRONICS FUNDAMENTAL CON-CEPTS & APPL. by C. E. Strangio Price: £17.30
RADIO & TELEVISION SERVICING 1979/80 MODELS by R. N. Wainwright Price: £16.50

> * PRICES INCLUDE POSTAGE *

THE MODERN BOOK CO.

& Technical Books 19-21 PRAED STREET

PLEASE ADD CARRIAGE AND V.A.T. P. HARRIS ORGANFORD, DORSET BH16 6BR (0202) 765051

We have a varied assortment of industrial and professional Cathode Ray Tubes available. List on request.

ARTICLES FOR SALE

TELETEXT, TV SPARES & TEST EQUIPMENT. TELETEXT. Latest MK2 external unit kit incl. Mullard Decoder 6101VML and infra-red remote control f258, p/p f2.50 (further details on request). Also MK1 external unit kit incl. Texas XM11 decoder, special offer price f168, p/p f2.50. Both kits incl. UHF modulator, and plug into TV set aerial socket. SPECIAL OFFER TEXAS XM11 Decoder, new and tested, limited quantity at ½ price, f85, p/p f1.40. Stab. power supply (5v) for Teletext decoders, f5.80, p/p f1. Thorn design XM11 interface unit, f1.80, p/p 80p. NEW SAW FILTER IF AMP PLUS TUNER (complete & tested for sound & vision), f28.50, p/p f1. COLOUR BAR & CROSS HATCH GENERATOR KIT (MK4) PAL, UHF aerial input type, 8 vertical colour bars, R-Y, B-Y, grey scale, etc. P/B controls f35. Batt holders £1.50 or stab. mains power supply kit f4.80, Demains power supply kit £4.80, De-luxe case £5.20 or alum. case £2.90, p/p f1.40. Built & tested in De-luxe case (battery) f58, p/p f1.50. CROSS HATCH KIT UHF aerial input type also gives peak white a black levels, batt. op. £11, p/p 45p. Add-on GREY SCALE KIT £2.90. Add-on GREY SCALE KIT £2.90, p/p 35p. De-luxe case £5.20. UHF SIGNAL STRENGTH METER KIT £17.50. Alum. case £1.80. De-luxe case £5.20, p/p £1.40. CRT TEST & MEACTIVATOR KIT for colour & Mono £22.80, p/p £1.70. THORN 9000 Touch Tune Remote control receiver unit plus transmitter mono £22.80, p/p £1.70. THORN 9000 Touch Tune Remote control receiver unit plus transmitter handset £16, p/p £1.40. THORN 9000 Fascia incl. channel select indicator, set controls, speaker, £5.80, p/p £1.60. TV SOUND IF TRANSTD. Tested, £6.80, p/p £5p. BUSH SURPLUS IF PANELS. A816 £1.80, TV312 (single I.C.) £5, Z718/BC6100 £5, A823 (Exp) £2.80, p/p £5p. BUSH Z718/BC6100 Line Time Base Panel Z904, incl. LOPT, EHT stick. Focus, etc., 18in or 22in, £15. p/p £1.60. BUSH 161 series TB panel A634 £3.80, p/p £1.20. DECCA colour TV Thyristor Power supply £3.80, p/p £1.20. DECCA colour TV Thyristor Power supply £3.80, p/p £1.20. DECCA colour TV Thyristor Power supply £3.80, p/p £1.20. DECCA colour TV Thyristor Power supply £3.80, p/p £1.20. BCC 2040 CDA panel £4.50, p/p £1.20. PHILIPS. G6 S/S conv. panel £2.50, p/p £1.20. G8 Decoder panels for spares £1.80, p/p £1.20. G9 Signal panels for small spares £3.80, p/p £1.20. THORN 3500 Line TB panel £5, p/p £1.3000 ex-rental panels IF, VIDEO DECODER, £5, p/p £1.20. \$300/8500 TB salv/spares £4.80. p/p £1. \$900 Line TB (incl. LOPT) salv/spares £7.50, p/p £1.60. COLOUR SCAN COILS (Mullard or Plessey) £6, p/p £1.80. Yoke £2.50, p/p £1. Blue Lat 75p, p/p 35p. Mono Scan Coils (Thorn, Philips, Pye) £2.80, p/p £1. VARICAP UHF TUNERS. Mullard U321 £7.80, ELC1043/05 £5.50. G.1. \$3.50. Salv. (asstid £1.50, p/p 45p. (Thorn, Philips, Pye) £2.80, p/p £1. VARICAP UHF TUNERS. Mullard U321 £7.80, ELC1043/05 £5.50. G.I. £3.50. Salv. (asstd) £1.50, p/p 45p. Varicap UHF/VHF ELC2000S £8.50. Bush (dual) £7.50, p/p 70p. TOUCH TUNE CONTROL units, Bush (6 pos) £4.50, p/p 80p. VARICAP CONTROL UNITS 3 pos. £1.20, 4 pos. £1.50, 5 pos. £1.80, 6 pos. £1.80, 6 pos. \$1.80, 6 pos. \$ 28, 159, 2, 13. Callers welcome. Thousands of additional items not normally advertised available at shop premises. Open daily all week incl. Saturday (Thursday half day). MAIL ORDER: 64 GOLDERS MANOR DRIVE, LONDON NW11 9HT. PLEASE ADD 15% VAT to all prices.

LAB CLEARANCE: Signal Generators; Bridges; Waveform, transistor analysers; calibrators; standards; millivoltmeters; dynamometers; KW meters; oscilloscopes; recorders; Thermal, sweep, low distortion true RMS, audio FR, deviation. Tel. 040-376236. (8250

EURO CIRCUITS

Printed Circuit Boards — Master layouts — Photography — Legend printing — Roller tinning — Gold plating — Flexible films — Conventional fibre glass — No order too large or too small — Fast turnround on prototypes: 4 All or part service available NOW; (9630)

EURO CIRCUITS TD. Highfield House West Kingsdown Nr. Sevenoaks, Kent. WK2344

PCB ASSEMBLY

PCB manufacture

ENDEAN COMMUNICATIONS SERVICES
Bailyes Mill, The Cliff
lock, Derbys. Tel. 0629 4929

(849)

DESIGN SERVICE. Electronic Design Development and Production Service available in Digital and Analogue Instruments, RF Transmitters and Receivers for control of mitters and Receivers for control of any function at any range. Tele-metry, Video Transmitters and Monitors, Motorised Pan and Tilt Heads etc. Suppliers to the Industry for 16 years. Phone or write Mr. Falkner, R.C.S. Electronics, 6 Wol-sey Road, Ashford, Middlesex. Phone Ashford 53661. (8341

TURN YOUR SURPLUS Capacitors. transistors, etc. into cash. Contact COLES-HARDING & Co., 103 South Brink, Wisbech, Cambs. 0945-4188. Immediate settlement. We also welcome the opportunity to quote for complete factory clearance. (9509

ELECTRONIC DESIGN SERVICES.
MICROPROCESSOR HARDWARE and
SOFTWARE design facilities have
now been added to our established
expertise and comprehensive test facilities previously available to you for ANALOGUE and COMMUNI-CATIONS designs. — For fastest results please phone Mr. Anderson, Andertronics Ltd, Ridgeway, Hog's Back, Seale (nr. Farnham), Surrey. 02518-2639. (275)

general front panels chassis, covers, boxes, prototypes. 1 off or batch work, fast turnround. 01-449 2695. M. Gear Ltd., 179A Victoria Road, New Barnet, Herts. (812

P.C.B. PROTOTYPE and small batch production. Design layout, assembly and testing. Fast, relible service. Wye Valley Electronics, 15 High St, Lydney, Glos. Tel: Dean (0594) 41267. (365)

EPROM PROGRAMMING, fastest, cheapest service. Single/triple rail: 2708/16/58/04: 2516/32/08. 1-5 off £3/1K or write for quotation. Petron Electronics, Courtlands Road, New-ton Abbot, Devon. (854)

ARTICLES FOR SALE

CRYSTAL for Scanner and Receiver

10.7 MHz IF £3.50/pcs. from stock or special order We stock over 10,000 pieces.

Oerungs ag Dübendorfstr. 335 CH-8051 Zürich

Write for free documentation.

encapsulating, coils, transformers, components, degassing, silicone rubber, resin, epoxy. Lost wax casting for brass, bronze, silver, etc. Impregnating coils, transformers, components r Vacuum equipment low cost, used and new. Also for CRT regunning metallising. Research & Development. Barratts, Mayo Road, Croydon, CRO 2QP, 01-684 9917. (9678

SERVICES

Mayland Printed Circuit Board Co. Ltd.

PRICE LIST FOR CONVENTIONAL PCBs

Total cost = AxB or (AxB) + C or ((AxB) + C) xE or ((AxB) + C) xE+D, stc.

			Single	Double
١)	Ares Charge	per cm ²	sided £0.004	eided ED.000
	Drilling charge Gold charge	per eq. in. per hole	£0.026 £0,006	£0.062
	Profile charge	per contact rectangle	ED.04 ·	£0.06
		cuts out	Contact individually	

B)	Number of pcbs	1	2-5	6-10	11.20	21.50	51-100
	1 working day	8.6	3.57	3-4	N.A.	N.A.	N.A.
	2 working days	3.03	1.79	1.70	1.61	N.A.	N.A.
	3 working days	2.32	1.86	1.62	1.47	1.43	N.A.
	4 working days	1.77	1.26	1.23	1.20	1.18	1.16
	5 working days	1.66	1.21	1.16	1.15	1.07	1.12
	2 weeks	1.61	1.18	1.15	1.13	1.06	1.03
	4 weeks	1.66	1.14	1.12	1.10	1.03	1.00
	2 weeks	1.44	1.00	1.06	1.02	1.00	1.00

ter than 100 are negotiated, N.A. = Not

£6 standing charge + 15p per print also add one working day.

50% of the total cost, (Very fast turn around)

po bis. All boards are roller tinned. All prices exclude VAT (15%). Example of order: Eurocard size (100 x 160) mm, 100 holes, no legend, 20 off in two weeks.

= £28.76 for 20 off = £29.63 including \ = £25.76 + £3.86 = £29.63 + Poetage

WE ARE ON CALL 24 HOURS A DAY AND 7 DAYS A WEEK
IF WE ARE NOT AVAILABLE LEAVE YOUR NAME AND NUMBER (ANSWERPHONE)

CIRCOLEC

THE COMPLETE ELECTRONIC MANUFACTURING SERVICE

Let us realise all or any part of your project from prototypes to production, from artwork design and component sourcing, through assembly and test to final quality assurance, packing and delivery. We also provide a test, repair and modification service to suit your

individual requirement For competitive prices and fast turnaround contact:

CIRCOLEC, 1 Franciscan Road, Tooting, S.W.17

Telephone: 01-767 1233

SMALL BATCH PCD's produced from your artwork. Also DIALS, PANELS, LABELS. Camera work undertaken. FAST TURNAROUND,—Details: Winston Promotions, 9 Hatton Place, London EC1N 8RV. Tel. 01-405 4127/0960. (9794

EQUIPMENT WANTED

TO ALL MANUFACTURERS AND WHOLESALERS IN THE ELECTRONIC **RADIO AND TV** FIELD

BROADFIELDS & **MAYCO DISPOSALS**

vill pay you top prices for any large stocks of surplus or redundant components which you may wish to clear. We will call anywhere in the United Kingdom.

21 LODGE LANE NORTH FINCHLEY, LONDON N12 8JG Telephone Nos. 01-445 0749 / 445 2713 After office hours 958 7624

(9123)

ARTICLES FOR SALE

FOR SALE

HP175A Scope 1750A dual trace plug-in, not working, but tube o.k. £99.
The following 175A plug-ins are off-

ered in good working condition. 1715A 1-trace £19; 1754A 4-trace £75; 1781B Sweep Delay Gen. £39 MR. TAYLOR 01-446 1381 Ext. 63

RACAL SA505 frequency counter and manual Muirhead D890A decade oscillator and manual £110 pair. Thanet 0843 62952 evenings. (883

DESIGN AND DEVELOPMENT.
ANALOGUE, DIGITAL, RF AND
MICROWAVE CIRCUIT AND SYSTEM DESIGN. Also PCB design, mechanical design and prototype/small batch production. Adenomore Limited, Unit 103 Liscombe. Bracknell, Berks. Tel: Bracknell

MISCELLANEOUS

RACAL COMMUNICATIONS RECEIVERS, 5

—30mc/s in 30 bands 1 MHz wide, RA17 £150,

RA17L £200. Or a few as new £250, RA137E

£300, all air tested, supplied with full manual, dust
covers, in fair condition, new meal fourved case for
sets £25. RA39A \$58-L\$B adaptors, new and boxed
with manual, £75. RA39D used with manual, £75.

RA218 \$58-L\$B adaptors and fine tune units for
RA117 £55. RA217 transistor receiver and remote
control unit (RTA2000). Can tune set over a long
distance £9.0. Phone wire, £350. Without A.T.U.
or £450 with full manual.

TENTRONEX OSCILLOSCOPE. MAIN FRAMES. 531 640, 535 £45, 538 £50, 534A £55, 545 £60, 545 £65, 551 and power unit £85, 551 no P.U. 530, 555 and power unit £70, 585 pius 81 adaptor £90, 549 storage £325, PLUG-IN UNITS, B-D-E-G-H-K, all at £15 each; £ 20, CA £25, M-R2 £50 exch. 1A1 £120, 1A2 £100, 1A4 £140, All above scopes and plug-ins have been tested, in fair working order and condition.

MARCONI TF2333. M.F. transmission measuring set, as new, £250.

MARCONI TF801D/88, £150.

MARCONI R.F. RADIATION & POWER METER. 0A1430 (CT477), as new, in grey metal case with full manual, power meter FX range, 10mc/s to 10gc/s, complete with X-S-L band with KS-L band

COSSOR CDU 150 OSCILLOSCOPE. 25mc/s

MUIRHEAD FACSIMILE EQPT. TX D 901 D/S 550. RX D900 D/S or P/D £75 each.

WEATHER SATELLITE, RX D900 S/tA or S/2A £125 each with manual REDIFON 1111. Trensistor teleprinter terminal unit. 6000 ohms audio input. AC supply 100-240 AC, any speed from 0 to 100 + bauds, internal P. U. for teleprinter magnet coils, with circuit, tested, £25.

All items ere bought direct from H.M. Government, being surplus eqpt. Price is ex-works. S.A.E. all enquiries. Phone for appointment for demonstration of any item. JOHNS RADIO, 424 BRADFORD FOAD, BATLEY, YORKS. TEL: 6924 478155 (9:30 a.m.-1 p.m.). (848)

CAPACITY AVAILABLE

I.H.S. SYSTEMS

Due to expansion of our manufacturing facilities we are able to undertake assembly and testing of circuit boards or complete units in addition to contract development.

We can produce, test and calibrate to a high standard digital analogue and RF equipment in batches of tens to thousands.

WIRELESS WORLD FEBRUARY 1981

Telephone to arrange for one of our engineers to call and discuss your requirements, or send full details for a

TEL, 01-253 4562

or reply to Box No. WW 8237

SMALL BATCH productions wiring assembly to sample or drawings. Specialist in printed circuits as-sembly Rock Electronics, 42 Bissembly, Rock Electronics, 42 Bis hopsfield, Harlow, Essex 0279 33018

PRINTED CIRCUIT BOARDS. Quick deliveries, competitive prices. Quotation on request, roller tinning, drilling, etc. Speciality small batches. Larger quantities available. Boardraven Ltd. Lancaster Road, Carnaby Industrial Estate, Bridlington, North Humberside, YO15 3QY. For the attention of Mr J. Harrison. Tel: (0262) 78788.

ELECTRONIC DESIGN SERVICE.
Immediate capacity available for circuit design and development work, PC artwork, etc. Small batch and prototype production welcome.

— E.P.D.S. Ltd., 93b King Street, MAIDSTONE, Kent. 0622-677916.

(9667

PCB ARTWORK DESIGN SERVICE with component notation masters and assembly drawings. PADS Electrical Ltd, 01-850 6516, 45 504thwood Road, New Eltham SE9.

PCB ASSEMBLY CAPACITY AVAILABLE

Low or high volume, single or double sided, we specialise in flow line

Using the Zevatron flow soldering system and on line cutting, we are able to deliver high quality assemblies on time, and competitively priced.

Find out how we can help you with your production. Phone or write. We will be pleased to call on you and discuss your requirements. TW ELECTRONICS LTD.

120 NEWMARKET ROAD BURY ST. EDMUNDS, SUFFOLK TEL: 0284 3931

Sub-contract assemblers and wirers to the Electronics Industry (9068)

P.C.B. DESIGNS on circuit diagrams, etc. Competitive hourly rates, quotes free cheaper hourly rates for soider resists and legends. — Helstead Designs Ltd. Helstead. Tel: 0787-477408. (869

compare our charges, quality and turnround for printed board artworks, assembly, test and prototype manufacture. Please phone Sharon Halfhide on Chelmsford 357935 or write to H.C.R. Artwork Designs, 1 Bankside, off New Street, Chelmsford, Essex. (557

TV LINE output transformers. We manufacture most types. Return of post service. Barclaycard/Access. SAE all enquiries. Rewind service available. Papworth Transformers, 80 Merton High Street, London SW19 1BE. 01-540 3955. (892

BATCH PRODUCTION wiring and assembly to sample or drawings.
McDeane Electricals 19b Station Parade, Ealing Common, London, Parade, Ealing Comr. W5. Tel. 01-992 8976.

MICROPROCESSOR DESIGN SERVICE

Dept. of Industry Approval. Digital/ Analog Circuitry and Software In-strumentation, Control, Data Loggings INTEL Specialisation. Prototypes, small batch and PCB layout facilities

RED CLIFF MICROSYSTEMS Sandown, I.W. Tel. (0983) 402856

(850)

PRODUCT OR SYSTEM DEVELOP-MENT, Market survey, design, development, organisation of super cheap production, after sale ser-vice, one offs undertaken. Contact: The Park Electronics Co., Park View, Hayters Way, Alderholt, Fordingbridge, Hants SP6 3AX. Tel. (0425) 54282. (890

TAIWAN OFFER PCBs design, manufacture, assembly and electronic components. Specialist in micro-processor boards, quick deliveries, lowest prices, reliable services, easy purchasing, small to large batches. Hu Mou Enterprises Co., Ltd., Room 3, 6th Floor, 306 Kuang Fu S. Rd., Taipei, Taiwan. Cable: Humou Taipei, Telex: 28564 Humou. (851

ARTICLES FOR SALE

PRINTED CIRCUITS. Make your own simply, cheaply and quickly! Golden Fotolak Light Sensitive Lacquer — now greatly improved and very much faster. Aerosol cans with full instructions, £2.25. Developer 35p. Ferric Chloride 55p. Clear Acetate sheet for master 14p. Copper-clad Fibre-glass Board approx. Imm thick £1.75 sq. tt. Post/Packing 60. — White House Electronics, Castle Drive, Praa Sands. Penzance, Cornwall. (714 PRINTED CIRCUITS. Make your

BATCH PRODUCTION

Wiring and assembly to sample

Classified

McDEANE ELECTRICALS LTD. 19B Station Parade

Ealing Common, London, W.5 Tel. 01-992 8976

ARTICLES WANTED

WANTED

Test equipment, receivers, valves, transmit-ters, components, cable and electronic scrap, any quantity. Prompt service and cash. Member of A.R.R.A.

M & B RADIO 86 Bishopsgate Street Leeds LS1 4BB 0532-35649

SPOT CASH

paid for all forms of electronics equipment and components.

> F.R.G. General Supplies 550 Kingston Road London SW20 8DR

Tel: 01-404 5011 Telex: 24224. Quote Ref. 3165

storage space is expensive, why store redundant and obsolete equipment? For fast and efficient clearance of all test gear, power supplies, PC boards, components, etc., regardless of condition or quantities. Call 01-771 9413. (8209

WANTED Tektronix 5000 series dual-beam mainfname oscilloscope, with or without 5A24N. 5B24N. plug-ins. Details to Dr G. Duncan, 0603-56161 ext 2262. (853

CLASSIFIED ADVERTISEMENTS

Use this Form for your Sales and Wants

PLEASE INSERT THE ADVERTISEMENT INDICATED ON FORM BELOW

"Wireless World" Classified Advertisement Dep	, Quadrant House, The Qu	uadrant, Sutton, Surrey SM2 5	AS
---	--------------------------	-------------------------------	----

•	Rate	£2	PER	LINE.	Average	six	words	per	
					FF lines.				

- Name and address to be included in char if used in advertisement.
- Box No. Allow two words plus £1 Cheques etc., payable to "Wireless Wor and cross "& Co.

per	NAME					
rge	ADDRESS					
ld''	*					

		•	
	•		TNG OSED

REMITTANCE VALUE ENCLOSED

PLEASE WRITE IN BLOCK LETTERS. CLASSIFICATION NUMBER OF INSERTIONS



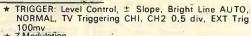
SAFGAN presents DT-400 series from £159 + V.A.T.

HIGH-QUALITY DUAL TRACE OSCILLOSCOPES A BRITISH PRODUCT EVERYONE CAN AFFORD

Model DT-410 DUAL TRACE 5mv/div 10MHz@£159 + VAT Model DT-412 DUAL TRACE 5mv/div 12MHz@£172+VAT Model DT-415 DUAL TRACE 5mv/div 15MHz@£185+VAT

SPECIFICATION FOR ALL MODELS

- * CH1, CH2; 5my/div 20v/div in 12 col 1-2-5-steps. Input impedance 1MΩ + 22pF
- * BANDWIDTH: 10MHz (DT-410), 12MHz (DT-412) 15MHz (DT-415) ★ TIME BASE: 0.5µs/div—200ms/div in 18 cal steps X5 Expansion to 100 ns/div
- X5 Multiplier to 15/div
- ★ XY FACILITY: Matched Inputs X = CHI, Y = CH2



Official Government and Educational Orders accepted. Distributors required - please enquire

- ★ Cal output / probe compensation.
 ★ Graticule blue ruled 8 × 10 div (6.4 × 8cm²)
- * SIZE: H215mm W165mm D280mm Weight 4.5 kg. PROBE (XI—REF—X10) £11.50 + V.A.T.

Orders to: SAFGAN ELECTRONICS LTD. (Goods + 15% + £3 p. & p.)





WW-030 FOR FURTHER DETAILS

INDEX TO ADVERTISERS FEBRUARY

Appointments Vacant Advertisements appear on pages 118-127

PAGE	PAGE	PAGE
Acoustical Mfg 65	GMT Electronics	Pace Musical Equipment Ltd
Aero Elec. Ltd 20	G.P. Industrial Elec. Ltd	Pascal Electronics 98
A. H. Supplies		P.B.R.A. Ltd 95
Ambit International	Happy Memories	P.M. Components 92
Anglia Components	Happy Memories (Landar) I ad	Powertran Electronics 91,93
Aspen Electronics Ltd	Harris Electronics (London) Ltd	Practical Wireless 105 Pye Unicam 18,19, 111
Audio Electronics	Hart Electronics 6	Pype Hayes 90
Avo Ltd	Henrys Radio	rype hayes
	Hilomast Ltd	
Bamber Electronics	,	Racal Recorders
Bang & Olufsen 12		Radio Components Specialists
Barrie Electronics Ltd	ILP Electronics Ltd	Radio Shack
Bayliss, A.D. 90	ILP Transformers Ltd 22	Radio Supplies Ltd. 101
BDS Microsystems Ltd	Infra Computer Comps	RJT Engineering 28 RST Valves 99
BIB Hi-Fi cover iv	Integrex Ltd 109	R\$1 valves 99
Bi-Pak 94	Interface Quartz Devices	
Bull, J 103		Safgan Electronics
		Science of Cambridge
Cambridge Learning	Keithley Instruments Ltd	Scopex Instruments Ltd 113
Carston Electronics Ltd	Kelsey Acoustics	Semiconductor
Catronics 89	KGM Electronics 92	Shure Electronics
Cavac Systems Ltd	Kirkham Amplifier	SME
Chiltmead Ltd		Special Products Ltd
C.I.L	Langrex 99	Strumech Eng'g
Circuit Services 84 Clark Masts Ltd 8	Levell Electronics Ltd	Surrey Electronics Ltd. 98
Codespeed Elec	Lowe Electronics	Swanley Electronics Ltd. 95
Colomor	LOW CHOCK ON THE CONTRACT OF T	Swalley Electronics Bea.
Computer Appreciation		
Continental Specialities	Maplin Electronic Supplies cover iii	Technomatic
Crimson Elektrik	Marshall, A. (London) Ltd	Teleradio Elec
	Martin Associates	Tektronix (UK) Ltd 85
Display Electronics	Mills, W 90	Thurlby Electronics 100
Display Diomonito	Milward, G.F	
Edicron	Minim Audio	Valradio Ltd
Electronic Brokers Ltd 2, 3, 4, 5, 27, 29	MTL Microtesting Ltd	Vero Electronics
Electro-Tech Comps Ltd 106	Multicore Solders Ltd cover iv Mura Electronics	
Electrovalue	Mula Electronics	
Elektor Publishers 26		Walters A.P
	Newtronics (H.L. Audio)	Western-Whybrow Engineering
Faircrest Eng 98	rewironics (n.L. Audio) 104	West London Direct Supplies 106 Wilmslow Audio 83
Ferranti 14, 76		Willinstow Audio
Field Tech 12	OMB Electronics	
Flight Link Control	Orion 106	Zaerix /

OVERSEAS ADVERTISEMENT
AGENTS:
France & Belgium: Norbert Hellin, 50 Rue de Chemin Veat, F-9100, Boulogne, Paris.

Telephone: 225 008 — Telex: Budapest 22-4525

Italy: Sig C. Epis, Etas-Kompass, S.p.a. — Servizio Estero, Via Mantegna 6, 20154 Milan. Telephone: 347051 — Telex: 37342 Kompass

Japan: Mr. Inatsuki. Trade Media — IBPA (Japan), B.212. Azabu Heights, 1-5-10 Roppongi, Minato-ku, Tokyo 106. Telephone: (03) 585 0581.

United States of America: Ray Barnes, IPC Business Press, 205 East 42nd Street, *New York*. NY 10017 — Telephone: (212) 867-2080. Telex: 238327. Mr Jack Farley Jnr., The Farley Co., Suite 1584, 35 East Wacker Drive, *Chicago*. Illinois 60601 — Telephone: (312)

63074. Mr Victor A. Jauch, Elmatex International, P.O. Box 34607 Los Angeles, Calif. 90034, USA — Telephone (213) 821 8581 — Telex; 18-1059. Mr Jack Mentel, The Fartey Co., Suite 650, Ranna Building, Cleveland, Ohio 4415 — Telephone: (216) 621 1919.
Mr Ray Rickles, Ray Rickles & Co., P.O. Box 2028, Miami Beach, Florida 33140 — Telephone (305) 532 7301.
Mr Tim Parks, Ray Rickles & Co., 3116 Maple Drive N.E., Atlanta, Georgia 30305. Telephone: (404) 237 7432.
Mike Loughlin, IPC Business Press, 15055, Memorial Ste 119.
Hauston Taxas 77079 — Telephone (713) 783 8673. Houston, Texas 77079 - Telephone (713) 783 8673.

Canada: Mr Colin H. MacCulloch, International Advertising Consultants Ltd., 915 Carlton Tower, 2 Carlton Street, Toronto 2 — Telephone (416) 364 2269.

*Also subscription agents.

Printed in Great Britain by QB Ltd., Sheepen Place, Colchester, and Published by the Proprietors IPC ELECTRICAL-ELECTRONIC PRESS LTD., Quadrant House, The Quadrant, Sutton, Surrey SM2 5AS, telephone 01-661 3500. Wireless World can be obtained abroad from the following: AUSTRALIA and NEW ZEALAND: Gordon & Gotch Ltd. INDIA: A. H. Wheeler & Co, CANADA: The Wm. Dawson Subscription Service Ltd, Gordon & Gotch Ltd. SOUTH AFRICA: Central News Agency Ltd: William Dawson & Sons (S.A.) Ltd. UNITED STATES: Eastern News Distribution Inc., 14th floor, 111 Eighth Avenue, New York, N.Y. 10011.





Afterthought...or after thought?

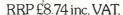
When you think about the adverse effects of your tape head becoming magnetized, as it inevitably will – loss of high frequency response and undue background noise-the solution becomes obvious. Demagnetization.

The Bib Tape Head Demagnetizer is BSI approved, simple to use and suitable for both reel to reel and cassette machines. A probe is merely brought to within a few millimetres of the tape head and held there for about 3 seconds - so there is no risk of damaging the head itself. And, if

used regularly, you can be sure of getting the best possible reproduction from your tape machine.

Don't wait until you can actually hear the problem. Think about preventing it now with a Bib Tape Head Demag-

netizer-part of the Bib Audiophile range of quality audio maintenance products. Displayed in leading department stores and specialist audio dealers, the Bib Audiophile Centre contains all you need to keep your audio equipment in peak condition. Ref. 90-AE.









Bib Hi-Fi Accessories Ltd.,

Kelsey House, Wood Lane End, Hemel Hempstead, Hertfordshire. HP2 4RQ. Telephone: (0442) 61291 Telex: 826437. Bib Hi-Fi Accessories Inc. 1751 Jay Ell Drive, Richardson, Texas 75081 USA. Telephone (214) 238 1224 Telex 792451. Bib Hi-Fi Accessories, 43 Birmingham Street, Alexandria, New South Wales, Australia 2015. Telephone 67 2750 Telex 20779.