MAY 1983

Forth microcomputer UOSAT data and picture decoder

Microprocessor d.v.m. Versatile accelerometer Australia A\$ 2.70 2anada C\$ 3.25 2enmark DKR 33 25 Germany DM. 7.00 Greece DRA. 190.00 freece DRA. 190.00 taly L 37.00 New Zealand NZ\$ 3.00 Verway NKR 26.00 Singapore M3 5.50 Spain PTS 275.00 Switzerland FR. 7.00 J.S.A. \$ 3 [75]

dual trace oscilloscopes

LOW COST, COMPACT BRITISH MANUFACTURED OSCILLOSCOPES FOR TEST, SERVICE OR DEVELOPMENT ENGINEERS



 DT12-5
 Dual trace, 12MHz, general use

 DTV12-14
 As above plus differential mode etc. – useful in any service applications

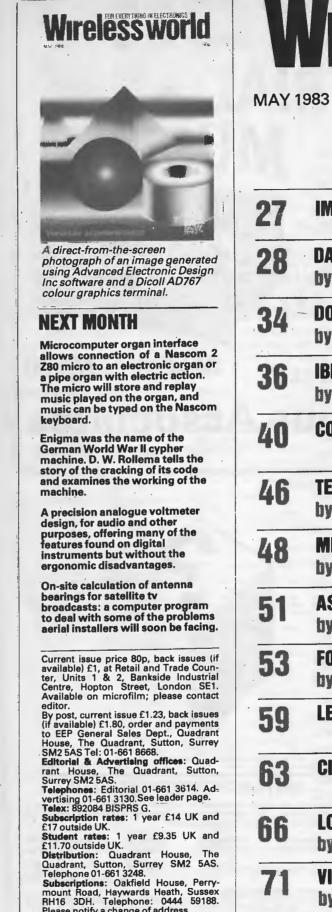
 DTC12
 As above plus component tester – a really versatile 'scope at a bargain price

 DTS12
 Our new digital storage 'scope – at a remarkably low price

 Free colour brochure describes the range. Send for your copy now!



FARNELL INSTRUMENTS LIMITED · WETHERBY · WEST YORKSHIRE LS22 4DH · TEL. (0937) 61961 · TELEX 557294 REGIONAL OFFICE SOUTH: TEL. HARPENDEN (05827) 66123/4 WW-001 FOR FURTHER DETAILS



Please notify a change of address. USA: \$44 surface mail, \$98.30 airmail. Business Press International, Subscriptions Office, 205 E.42nd Street, NY 10017

NY 10017. USA mailing agents: Expediters of the Printed Word Ltd, 527 Madison Avenue, Suite 1217, New York, NY 10022. 2nd class postage paid at New York. © Business Press International Ltd 1983 ISSN 0043 6062.



Wireless world

VOL 89 NO 1568

IMPOSSIBLE LOYALTIES

DATA DECODER FOR UOSAT by J. R. Miller

DOCTRINES OF COPENHAGEN

by W. A. Scott Murray

IBM SELECTRIC-TO-TRS80 INTERFACE by Anthony T. Scarpelli

COMMUNICATIONS

TELETEXT DECODER ENHANCEMENTS

by K. Drew

MICROPROCESSOR VOLTMETER HAS EIGHT CHANNELS by Nigel C. Gardner

ASSEMBLY-LANGUAGE PROGRAMMING

by R. F. Coates

FORTH COMPUTER by Brian Woodroffe

LETTERS TO THE EDITOR

CIRCUIT IDEAS

LOW-COST ACCELEROMETER

by N. Pollock

VIEWDATA DISPLAY MODULE

by K. Drew

DIGITAL FILTER DESIGN EXAMPLES by J. T. R. Sylvester Bradley

NEW PRODUCTS



Telephone: Germee (073-676) 2329

WIRELESS WORLD MAY 1983

. 61/4

THESE DMM'S

ARE LINUSED

www.americanradiohistory.com

90 DA1

WW - 200 FOR FURTHER DETAILS

WARRANT

2

Andersteine

Callers to: 404 EDGWARE ROAD, LONDON W2 1ED ALL MAIL ORDERS/EXPORT ENQUIRIES 11/12 PADDINGTON GREEN, LONDON, W2

14

Electronic Brokers are Europe's leading Second User Equipment Company. We carry large stocks of the very latest test equipment which is refurbished in our own service laboratories and calibrated to meet the manufacturer's sales specifications.

Merconi. TF2000 20Hz-20KHz Low Distortion with 0-111dB Attenuator in 0.1dB steps	TEKTRONIX TV TEST
CFTP10B Accenuator in 0. To b sceps 5375.00 TF2002B with TF2170 Synchronizer 10KHz-8BMHz AM/FM Modulation £1700.00	141A PAL Test Signal Generator
10KHz-88MHz AM/FM Modulation	148 PAL Insertion Test Generator
TF2120 0 0008Hz-100KHz Waveform	1485C PAL/NTSC Dual Standard
Generator. £900.00 TF200B AMI/FM 10KHz.510MHz built in sweeper. Dutput 0.2,4/-200mV253500.00 TF2016A + TF2173 Synchroniser AM/FM 10KHz 10MHz	Waveform Monitor
sweeper. Dutput 0.2µV-200mV£3500.00 TF2016A + TF2173 Synchroniser AM/FM	655HR-1 TV Colour Picture Monitor
10KHz-120MHz £2000.00 TF2169 Pulse Modulator for use with	[NTSC + PAL + RGB]
TF2015 or TF2016 £200.00	1411RTV Generator, Various Systems
Philips. PM6456 Stereo Generator £250.00	availablePOA
Racel	MISCELLANEOUS
9081 AM, FM, Phase and Pulse Synthesized 5-520MHz	Bruel & Kjaer 2209 Sound Level Meter £975.00
Radiometer	Forrograph RTS1 Test Set
SMG1 Stereo Generator £375.00	RTS1 Test Set£295.00
TEKTRONIX PLUG INS	515A Portable Calibrator DC/AC and
We stock a complete range of Plug Ins for use with 7000 and 5000 series	Resistance with DC Resolution 0.2µV £1750.00
Meinframes.	883 AC/DC Differential
TEKTRONIX TM500	3010A Logictester. Self Contained.
SERIES	Portable. Full Spec. on Request . £8500.00 Hewlett Packard.
AM501 Op Amp Gain 10,000 £300.00	5340A Counter 10Hz-18GHz 8 Digit
AF501 Bandpass Filter/Amplifier . £400.00 AM501 0p Amp Gain 10,000 £300.00 AM502 DIFf. Amp Gain 1 — 100K \$500.00 DM502A True R M S 3½ digit DMM	RAD3A Modulator Fitted With 87328 PIN
£250.00	MODULATOR
£250.00 DC503A 125MHz Counter£475.00 DC505A 225MHz Counter£900.00	
FG501 Function Generator 0.001Hz- 1MHz	8745A S Parameter Test Set. Fitted with 11604A Universal Arms 0.1-2GHz
FG501A Function Generator 0.002Hz-	£2750.00 59308A HP-IB Timing Generator. £300.00
2MHz £425.00 FG502 Function Generator 0.1Hz-11MHz	Marconi,
FG503 Function Generator 1Hz-3MHz	TF2162 M.F. Attenuator. 0-111dB
PG505 Pulse Generator 1 Hz-100KHz	Schaffner NSG 509 5KV Insulation Tester £785.00
SC502 15MHz Dual Trace Scope	Tektronix
SC504 80MHz Dual Trace Scope	106 Square Wave Generator 1nS risetime 10Hz-1MHz without accessories. £175.00
SG503 Sinewave Generator 250KHz-	10Hz-1MHz without accessories. £175.00 832 Data Comms. Tester
250MHz	2/UT Step Attenuator 50% 0./9d8 in 1d8
TM515 Mainframe [5 wide] £350.00	steps. DC to 2GHz £295.00 2901 Time-Mark Generator, £185.00
Please note: Prices shown do not inc	lude VAT or carriage.
Electronic Brokers	
Electronic Brok	ers Limited
61/65 Kings Cro	DSS HOad
LONDON WC1X	
Telephone: 01-2	/8 3461
Telex: 298694 E	lienlo G

3



Shop open MonSat. 9 a.m Closed all day Wednesday	5.30 p.m.
nic components, brand nev	and fully guaranteed. Mail
h/Cheque/POs or Banker's Official orders from schoo	v and fully guaranteed. Mail Draft with order, payable to is, colleges and universities 145p to all orders under £10.
rs, using our 24-hr. Ansapho	one service. Please send SAE
VAT - Please add 15% to to ers or books.	tal cost including P.&P.
CRYSTALS	2 × 15V at 100mA 2 × 20V at 67mA 155p
12.768KHz 100p 6.000MHz 180p 0.0000MHz 320p 6.1440MHz 180p 8432MHz 240p 6.880MHz 240p 0.0000MHz 225p 8.000MHz 160p 4576MHz 225p 10.000MHz 170p	6VA 2 × 6V at 500mA 2 × 12V at 250mA 2 × 15V at 200mA
	2 × 20V at 150mA 275p CHASSIS MOUNTING
46576MHz 225p 10.000MHz 170p 10000MHz 240p 16.000MHz 190p 15795MHz 120p 18.432MHz 150p 16864MHz 240p 19.6608MHz 240p	6 0 6V at 100 m A 120 m
1943MHz 190p 27.000MHz 170p	12-0-12V at 100mA 146p 15-0-15V at 0.5A 350p
	12-0-12V at 1A 320p 15-0-15V at 1A 395p
PCB TRANSFERS Make your own Printed Circuit Boards with Alfac Etch Resist	30-0-30V at 0.5A 395p ★ EPSON FX-80 ★
CB Iransters Draw your artwork on 0.1"	We now have in stock the new Epson printer, the FX-80, which replaces the MX80 F/T III. If you
grid Transfer to conner board	replaces the MX80 F/T III. If you thought the MX80 was good, you will agree that the FX-80 is brilliant. All the MX80 features
using carbon paper Burnish the Alfac transfers to the board using a spatula	brilliant. All the MX80 features are there plus the following
using carbon marks to assist in accurate alignment Use Alfac chemical eraser to	extras: 160 cps print speed
correct mistakes	★80 cps special quiet mode ★Program selectable character set which can be downloaded
C900/1 0.1" Edge Connector C902/1 0.156" Edge Connector C908 0.063" Pads	from your computer
C908 0.063'' Pads C910 0.094'' Pads C911 0.189'' Pads	to 1920 dots per line Print styles emphasised, condensed, proportional, elite,
C911 0.189'' Pads C940 0.016'' Lines C941 0.031'' Lines	condensed, proportional, elite, italic and all MX80 styles ★Program control of skip-over perforation, number of
C940 0.016" / Lines C941 0.031" Lines C942 0.039" Lines C943 0.049" Lines	perforation, number of columns, character sets ★Fully compatible with MX80
C944 0.061" Lines C945 0.079" Lines C946 0.100" Lines	control cades £395+VAT
C947 0.120" Lines C947 0.124" Lines C950/1 0.031" 90° Bends C950/2 0.061" 90° Bends C951/1 0.031" 30°, 45°, 60°	SECONICON 26
C950/2 0.061" 90° Bends C951/1 0.031" 30°, 45°, 60° lends	PRINCE MONITOR A 12"monochrome monitor 24MHz video bandwidth ideal for
C952/2 0.061" 30°, 45°, 60° lends	most personal computers, word processing, scientific work etc. INPUT VIDEO
C960/1 TO-5 Transistor Pads C993/1 IC Pads C997/1 IC Pads with tracks be-	INPUT VIDEO 1 volt p-p composite video EXTERNAL CONTROLS
identical sheets in sealed pack	Contrast, brightness, vertical hold, on/off
ndividual sheets 45n	INTERNAL CONTROLS Horizontal width, linearity, frequency, phase, focus, black
Alfac Chemical Eraser 40p	TECHNICAL CHARACTERISTICS
lm, matt finish 0.14mm hickness, 20 lines/in	
A4 100p; A3 195p Double Sided Fibreglass Board /16" thickness, 1oz Copper 5"×4" 35p; 5"×8" 60p	110°, Character display 80 bv 24 lines, Video input PHONO, X-ray radiation to IEC spec no 65 SCREEN PHOSPHORS
alo Etch Regist Pen 85n	Green or orange filters available
erric Chloride Crystals Dissolve n 1/2 Litre Water 85p	to order E98 + VAT SECURICOR ES
RELAYS PCB TYPE	THE COMMODORE 64
licrominiature Printed Circuit elay Single Pole Change-over ontacts rated 2A or 125V maxi-	MEMORY SIZE System memory 20K ROM 3K
un antesta ere Cald en Cilver	RAM User area 38K RAM or 54K if BASIC Interpreter is not used
alladium Pins on 0.1" Grid V dc 560hm, 12V dc 320 ohm, 4V dc 1280 ohm 95p	BASIC Interpreter is not used SCREEN DISPLAY Full colour display 25 by 40
LIQUID CRYSTAL	255 combinations of screen and border colours 16 Text/Character colours
DISPLAY MODULES	displaying alphanumerics or PET graphics Connection to a TV set or a
CIM177 Frequency Counter 5 bigits, 0.35'' FM, SW, MW, MHz, Hz Annunciators, Sample and	Connection to a TV set or a colour or monochrome monitor UHF modulator internal to the
lold Capability, Reset Capability, 5 Selectable IF Offsets, rescaler Available,	computer GRAPHICS
ucandescent Backlighting, supply Voltage 5v, Operating	High resolution graphics 320 × 200 pixels 62 predefined graphic symbola
Urrent 4mA 1715p CIM 176 Digital Voltmeter, 3 1/2 igits, 0.5'', +, - and Decimal oint, 200mV Full Scale Input,	available from the keyboard displayed in normal or reverse in
oint, 200mV Full Scale Input, rue Differential Input, suaranteed 'O' Reading, Single	all 16 colours SPRITE GRAPHICS
V Uperation Power	High resolution moveable object blocks 24 pixels wide by 21 pixels deep
onsumption 20mW, Accuracy 15%, +/- 1 Count, emperature drift 80ppm/C, Low	Up to 8 Sprites which can be layered for 3D effects
attery Indicator 1950p oth Modules are supplied with data sheet.	Sprites can be one of 8 colours or multicolour up to 4 different colours in one sprite
	Sprites can be moved independent of text, graphics or other Sprites
fully self-contained digital tem-	SOUND
erature meter, battery operated ith an LCD display Temperature range 0-99.9°C	Music Synthesis chip provides 3 voices, 8 octaves 4 waveforms – sawtooth, triangle, pulse or noise Programmable attack decay
Temperature range 0-99.9°C rAccuracy 0-40°C +/-0.2°C r 40-70°C +/-0.4°C	Programmable attack, decay, sustain and release Programmable filter – low pass,
70-99.9°C +/-1.0°C Battery 9v alkaline. Lifetime approx. 1 year	band pass, high pass or notch outputs
External temperature probe	Variable resonance and master volume control INPUT/OUTPUT
TRANSFORMERS	User port with RS232C Cartridge port for games and ROM based software
PCB MOUNTING TYPE Il types have dual primaries of 120, 0-120 for inputs of 120V or	2 joystick/paddle/light pen ports LANGUAGE
40V - Primary and Secondary	BASIC interpreter future options are BASIC compiler, Pascal,
ound on a Split Bobbin provid-	COMAL LOCO IFORTH
40V - Primary and Secondary ound on a Split Bobbin provid- ig superior Isolation VA 2 × 6V at 250mA 2 × 12V at 125mA	COMAL, LOGO and FORTH £299 + VAT SECURICOR £5

Buy it with Access

configurations and add-ons. Please let us know your requirements

£13,725

£6320

Letter Quality Printer. Complete with cabinets & full documentation £2950

MOS



WW - 203 FOR FURTHER DETAILS



WIRELESS WORLD MAY 1983

Electronic Brokers Electronic Brokers Ltd, main distributors of Fluke, Hameg and ICE have just published a full colour catalogue containing illustrations, full technical specifications and prices on a wide range full colour catalogue containing liustrations, rui technical specifications and prices on a wide range of electronic test and measurement equipment. technical specifications and prices on a wide range of electronic test and measurement equipment of electronic test and measurement equipment — all of which is ex-stock and available for immediate delivery L Electronic Prokers power establishing is an all of which is ex-stock and available for immediate delivery! Electronic Brokers new catalogue is an obsolute mulet for all engineers decimate absolute must for all engineers, designers and buyers. Send off the coupon

WIRELESS WORLD MAY 1983

WW 5/83 1 10: Electronic Brokers Ltd 1 61/65 Kings Cross Rd London WC1X9LN 1 61/65 Kings 1166 Telex: 298684 Elebro G 1 Tel: 01-833 1166 Telex: Teet I lei: U I-033 I IOD I EIEX. C30004 CI I Please send me the new Test I & Measurement Equipment catalogue Name Company Position Address. for your FREE copy Tel





Portwood Industrial Estate, Church Gresley Burton-on-Trent, Staffs DE11 9PT Burton-on-Trent (0283) 215432. Telex: 377106

www.americanradiohistory.com

Crewkerne (0460) 74433 Telex 46283 inface g

WW - 034 FOR FURTHER DETAILS

4

The Keithley 179A

A MEASURE OF ACHIEVEMENT.

12345

Specification . . . Versatility . . . Accuracy . . . Price. In almost every major area the new $179A - a 4\frac{1}{2}$ digit bench/portable DMM – from Keithley Instruments sets some pretty impressive standards:

• 20 amp capability • Full function: 27 ranges including true RMS AC Measurement • Year's guarantee on spec • 0.04% DC accuracy • IEEE option • Large display and 10μ V dc resolution.

For those requiring 10 times more sensitivity and an analogue output there's the 177, a unit with similar specification to the 179A. Both models are part of a vast range of test equipment from one of the world's leading manufacturers.

For more information fill in the coupon at the bottom of the page.

Alternatively, phone our Instant

Service on 0734 864784 now.

KEITHLEY

Keithley Instruments Ltd 1 Boulton Road Reading Berkshire RG2 0NL Telephone (0734) 861287 Telex 847047

I'd like to know more	
Name	_
Position	_
Company	_
Address	
Telephone	_
	WW/5

WW - 025 FOR FURTHER DETAILS

		BE256B 45 I MPSU56	60 1 7TX451 23 1 2N4286 15 40201 (2 70	DIE SWITCHES VIDROARD 11: VORmet 100 IDC CONNECTORS PANEL DELAYS
Bitude 49 25 A5500 220 Bitude 49 25 A5500 220 Bitude 255 MC1496L 70 TDA1034 350 7441 55 74194 90 5470 325 TDA1034 350 7441 55 74194 90 5470 325 TDA1034 350 7441 55 74194 90 5470 326 TDA1034 350 7441 55 74194 55 741944 55 74194 55 74194 55 74194 55 74194 55 74194 55 7419	<section-header></section-header>	AC126/7 BC259 <	TX TX <thtx< th=""> TX TX TX<!--</td--><td></td></thtx<>	
MVAM2 165 12000 120 12 25 225 TMS9928 220 ICL7611 99 MC1709G 90 TA190 48 547 800 L5190 36 MVAM2 165 120 12 12 13 4539 90 8744 90 74190 48 547 800 L5190 36 8256 235 TMS9929 220 ICL7660 248 S475 55 74191 46 5571 620 L5191 36 4073 15 4541 140 90 7445 55 74191 46 5571 620 L5191 36	MVAM2 165 126000 120 512 25 8255 225 TMS9928 220 ICL7611 95	MC1709G 90 TDA2003 198 7444 90 74190	90 \$470 325 L\$175 36 95 \$471 620 L\$181 90 250 \$472 1150 L\$183 105 48 \$475 800 L\$190 36	4069 16 4534 40 2NS777 46 REFLECTIVE Optical 4070 13 4536 275 BPX25 195 Switch type TIL139 170 4071 13 4538 80 BPW21 295 SLOTTED Optical Switch 4072 13 4538 90 BPW21 295 SLOTTED Optical Switch

www.americanradiohistory.com

WIRELESS WORLD MAY 1983

.

The The

rade Sho

nputer




The Computer Trade Show '83 is the most important annual event of its kind and there could be no better starting point. on the route to achieving bigger profits from this expanding and lucrative market.

Held at one of the most accessible and popular exhibition centres in the United Kingdom and set in the heart of the biggest and most influential market region for computer systems, The Computer Trade Show '83 will provide you with the perfect opportunity to select equipment to meet your individual requirements from a wide selection of products to be shown by the major manufacturers and suppliers of computers and peripherals. First hand knowledge of new product lines will keep you ahead of market trends, and face to face contact with suppliers through a series of daily seminars will greatly assist your current purchasing power and ensure even bigger profits in the future.

Everything for every kind of retail, dealer or distribution outlet will be available at The Computer Trade Show '83 minicomputers, microcomputers, small business systems, word processors and peripherals. Make a date now and complete the coupon below for your free tickets.

Organised by the organisers of COMPEC and sponsored by Computer Weekly, Practical Computing, Systems International, Software, and Micro Business.



Industrial/ Commercial Power SYSTEMS **Amplifiers**



Specifications (Direct Output): BGW Model 620B OUTPUT POWER:

200 watts minimum sine wave continuous power output per channel with both channels driving 8-ohm loads over a power band from 20Hz to 20kHz. The maximum Total Harmonic Distortion at any power level from 250 milliwatts to 200 watts shall be no more than 0.25%. 1kHz Power: 240 watts into 8 ohms per channel, both channels operating, 0.25% Total Harmonic Distortion

ntermodulation Distortion	Less than 0.06% from 250 milliwatts to rated power.			
mall Signal requency Response:	+0, -3dB, 1Hz to 70kHz. +0, -0.25dB, 20Hz to 20kHz.			
lum and Noise Level:	Better than 100dB below 200 watts (unweighted, 20Hz to 20kHz.			
Damping Factor:	Greater than 120 to 1 at 8 ohms and 1kHz.			
D.C. Offset Voltage:	Less than 10 millivolts (at output terminals).			
oad Impedance:	Designed for any load impedance equal to or greater than 4 ohms.			



Specifications (Direct Output): BGW Model 320B OUTPUT POWER:

100 watts minimum sine wave continuous average power output per channel with both channels driving 8-ohm loads over a power band from 20Hz to 20kHz. The maximum Total Harmonic Distortion at any power level from 250 milliwatts to 100 watts shall be no more than 0.2%

1kHz Power: 105 watts into 8 ohms per channel, both channels operating, 0.2% Total Harmonic Distortion.

itermodulation	Less than 0.05% from 250 milliwatts to rated power.
mall Signal requency Response:	+0,3dB, 1Hz to 50kHz. +0, -0.25dB, 20Hz to 20kHz.
lumand Noise Level:	Better than 100dB below 100 watts, (unweighted 20Hz to 20kHz).
Damping Factor:	Greater than 150 to 1 at 8 ohms and 1kHz.
D.C. Offset Voltage:	Less than 10 millivolts (at output terminals).
oad Impedance:	Designed for any load impedance equal to or greater than 4 ohms.



For further information on these and other BGW amplifiers, contact Nikki Antoniou, Theatre Projects, 10 Long Acre, London WC2E 9LN, Tel. 240 5411

WW - 027 FOR FURTHER DETAILS

www.americanradiohistory.com





LOW NOISE GASFET PREAMPLIFIERS

TYPE 9008 in 9010

TWO STAGE GASFET STRIPLINE PREAMPLIFIERS Television bands IV or V. Channel group 'A' 21-34, 'B' 39-51, or 'CD' 48-68

TYPE 9012 Gastet preamplifier mains power supply unit... TYPE 9010 Masthead weatherproof unit£24.50+£2.50 p&p£4.50+£1.50 p&p

TYPE 9026



GASFET/MOSFET RF PREAMPLIFIERS Aligned to your specified frequency in the range 1-250 MHz.

Masthead/local use TYPE 9026 N.F. 1.0 dB. Gain 10-40 dB. variable.... TYPE 9026 FM. As above. Band II 88-108 MHz.... TYPE 9006 Gasfet. N.F. 0.6 dB. Gain 10-40 dB. variable.. TYPE 9035 Mains power supply unit for above..... ..£39.50+£1.50 p&p ..£39.50+£1.50 p&p ..£65.00+£1.50 p&p ..£19.50+£2.50 p&p

TYPE 9031



WIDEBAND RF PREAMPLIFIER 1 KHz-100 MHz without tuning

PLEASE ADD 15% V.A.T.

.....£39.50+£1.50 p&p

RESEARCH COMMUNICATIONS LTD. UNIT 3, DANE JOHN WORKS, GORDON ROAD, CANTERBURY, KENT CT1 3PP TELEPHONE: CANTERBURY (0227) 56489



WW - 049 FOR FURTHER DETAILS



Bubbene Machine.

al scope can put

vour pocket.

This Nice

a wavefor

onal advantages h a compact fiming, precise A/D combine to overcome og oscilloscope. Its high

resolution and 1MHz digitizing rate make it ideal for field calibration, fault diagnosis or transient analysis in mechanical, electrical, accoustical and biological applications. The 3091 is a digital

storage oscilloscope, a transient recorder and a chart recorder all in one, easy-to-use instrument. Important data can be stored on the optional magnetic bubble cassette for instant recall in either your 3091 or someone else's

£3,360





Telephone (0926) 494111 Telex 311135

WW - 050 FOR FURTHER DETAILS

WW - 019 FOR FURTHER DETAILS

WIRELESS WORLD MAY 1983

138 GRAY'S INN ROAD, W.C.1

	TTER COMPANY LIMITED
BBC MICROCOMPUTERS Model B 346.95 Model B +Disc Int. 441.95 BBC MICRO DISC DRIVES	INTERFACE DEVICES 6402 3.80 725 1.60 75107 0.47 741 0.14 75110 0.56 747 0.49 745 0.49 748 0.27
BBC31 Single 100K 229.00 BBC32 Dual 100K 340.00 BBC34 Dual 400K 649.00 Ali disc drives include all Cables, Manual & Utilities Disc. BBCABCOMPLETATOB 44,75 BBCABCOMPLETATOB 44,75 BBC1 6K Memory 18.00	76154 0.77 75160 2.56 75161 2.80 75172 3.95 75173 1.44 75174 1.95 75175 1.44 75176 1.44 75175 1.44 75175 1.44 75175 0.40 75188 0.50 75188 0.50 75188 0.37 75189 0.37 75451 0.42 75451 0.42
BBC2 Disc Plinter 2, 200 BBC2 Analogue 95,00 BBC5 Analogue 6,70 BBC5 Bus 6,70 BBC5 Bus 6,45 Fitting service available. BBC21 Printer Cable 13,00 Inot assembled) BBC22 User Port Connector & Cable 2,46 BBC23 Cessette Lead 3,50	75852 0.22 LM317K 2.40 75453 0.22 LM323K 4.50 75454 0.22 LM328K 6.25 75468 0.88 LM338K 6.25 75491 0.31 DATA CONVERTORS 4/31015 AY31015 D2 3.00 UPD7002 D1 4.26 AY31015 D2 3.00 UPD7002 D1 4.26 AY38010 D6 4.40 ZN426 D1 3.00 AY38910 D6 4.40 ZN426 D1 3.00 DP8304 D1 2.50 ZN428 D1 4.75
BBC24 7 Pin Din Plug 0.60 BBC256 Fin Din Plug 0.60 BBC26 5 Pin Din Plug 0.60 BBC26 5 Pin Din Plug 0.60 BBC45 Joysticks 11.30 BBC67 Eprom Programmer 57.95 BBC MICRO SOFTWARE	MC1488 D1 0.37 ZN429 D1 2.10 MC1488 D1 0.37 ZN429 D1 2.10 NC3420 6.30 ZN432 D1 3.30 MC3446 D1 2.50 ZN449 D1 2.55 MC3446 D1 3.75 CRYSTALS MC3446 MC3446 D1 2.50 MC3480 D5 7.30 CRYSTALS MC3441 D1 7.65 1.8432 MHZ 1.92 MC14411 D1 7.65 1.8432 MHZ 1.92 1.94 1.92 1.94 R032513L D1 6.50 8MHZ 0.86 8MHZ 0.86
View Wordprocessor 52.00 1.0 M.O.S. 36.00 ACORNSOFT Full range avsilable. Please telephone for stock position. MEMORIES 2114L-200NS D1 0.80	UMF MODULATORS DIL SOCKETS UM1111 6MHZ D1 2.60 8 7 16 25 UM1233 8MHZ D1 2.60 8 7 16 25 UM1233 8MHZ D1 3.90 14 10 28 35 BUFFERS 20 15 37 60 8IL596 0.80 22 17 38 65 8IL595 0.80 28 24 55 80 8IL598 0.80 28 24 56 80 8IL598 0.80 28 24 56 80 8IL598 0.80 28 24 56 80
2708 450NS D2 2.95 2716 450NS D1 2.45 2716 350NS D1 4.95 2716 36ail D1 7.26 2532 450NS D1 3.45 2732 350NS D1 3.45 2732 350NS D1 5.45 2746 300NS D1 7.95 4116 150NS D2 0.80 4118 150NS D1 3.25	8726A 0.90 8728A 0.90 8795 0.90 8797A 0.90 8798 0.90 24 Pin 5.75 28 Pin 8.20 40 Pin 9.75 LINEARS 0.55 L203 0.65 L7398N 4.75
5515 200NS D2 9.45 6116 150NS D1 3.30 6116 Low Power 150NS D2 9.45 150NS D1 3.30 D1 3.30 4164 200NS D1 2.4 9.55 4164 200NS NEC D3 3.95 45164 81616 100NS D2 2.25 6800 FAMILY 5000 5000 5000	LM301AN 0.24 temm narked D. LM308N 0.48 Prices are sfollows LM31P 0.50 D2 1.00 Def 3.00 LM324N 0.30 D2 1.00 Def 3.00 LM348N 0.60 D4 2.00 Def 5.00 NE556CP 0.45 D4 2.00 Def 5.00 TL061 0.39 A full range of the following products is carried in stock and TI064
6800 D7 2.25 6802 D5 2.50 6803 D6 6.30 6810 D1 1.15 6821 D3 1.00 6845 D5 6.50 6845 D2 5.10 6848 D2 7.30 68800 D7 5.25 68809 D6 12.00 68810 D1 2.26 68821 D3 2.20	TU066 0.29 74LS Series TTC TU071 0.29 74LS Series CMOS TU072 0.47 4000 Series CMOS TU074 1.00 11. Bipolar Memories TU081 0.26 9300 Series Micros TU082 0.46 • Contats TU084 1.56 • Contats TU081 0.58 • Dip Jumpers TU082 0.58 • Dip Jumpers TU084 1.34 • Monitors (NEC & KAGA) TU883 0.62 • Eprom Programmers & Ensairs
66840 D4 6.00 66850 D2 2.20 280 FAMILY 280 29 280 BCPU D2 2.99 280 BCPU D2 9.00 280 ACTC D1 2.60 280 BCTC D1 9.00 280 ACTC D1 5.50 280 ADART D1 5.50 280 AP10 D1 2.75 280 AP10 D1 2.75 280 AP10 D1 9.00 280 AP10 D1 2.75 280 AP10 D1 9.00 280 AP10 D1 2.75 280 AP10 D1 9.00 280 AP10 D1 9.00	TL496 0.60 • Custom Cable Assemblies SPECIAL OFFER! SPECTRUM 32K UPGRADE KIT £24.95 Carriage Orders up to £199 are sent by 1st class post, and £200 + by Securicor. 0-£100 0.50 0.5100 5.00 Prices quoted (+ carriage charges) are exclusive of VAT and are subject to change without notice. Quantity Discounts are available on many products, please ring for details. Official Orders are welcome from Education Establish-
Z80 AS10 D4 9.00 8080 FAMILY 8085A D4 3.50 8212 1.10 8216 1.00 8224 2.10 8226 3.27 8251A D5 2.55 4.00 8255A D5 2.55 4.00	ments, Government Bodies and Public Companies. Credit Accounts are available to others subject to status. Payment is due strictly nett by the 15th of the month. Credit Cards are accepted (Access and Visa) for telephone and postal order and NO SURCHARGE is made. Out of stock items will follow automatically, at our discretion, or a refund will be given if requested. The ABOVE LIST SHOWS JUST A FEW OF THE ITEMS IN STOCK PLASE THE ABOVE LIST SHOWS JUST A FEW OF THE ITEMS IN STOCK PLASE THE ABOVE LIST SHOWS JUST A FEW OF THE ITEMS IN STOCK PLASE
6500 FAMILY 6502 D3 500 6502A D3 500 6520 D1 250 6520A D1 316 6522 D5 300 6522A D5 550 6532 D2 550 ELOPBY DISC	IELEPHONE TOUR RECLAMENENT 5 - ON BETTER STILL SERVICE OUT OF COMPANY OF THE STILL SERVICE OUT OF COMPANY OF COMPANY.
FLOPPY DISC CONTROLLERS 36.00 8271 36.00 F01771 D5 D5 D6 F01791 D6 D75 D6 F01795 D6 C01797 D6 WD1691 D2 WD2143-01 D2	MIDWICH COMPUTER COMPANY LIMITED RICKINGHALL HOUSE. RICKINGHALL, SUFFOLK IP22 1HI TELEPHONE (0379) DISS 898751

WW - 046 FOR FURTHER DETAILS

EPROM EMULATOR **EP4000** PROGRAMMER

P8000 - THE PRODUCTION PROGRAMMER THAT HANDLES ALL NMOS EPROMS

The microprocessor controlled EP4000 will emulate and program all the popular EPROMs including the 2704, 2708, 2716(3), 2508, 2758, 2516, 2716, 2532 and 2732 de-vices. Personality cards and hardware changes are not required as the machine configures itself for the different devices. Other devices such as bipolar PROMs and 2764 and 2564 EPROMs are programmed with external modules.

The editing and emulation facilities, video output and serial/parallel input/output provided as standard make the EP4000 very flexible to allow its use in three main modes:

- As a stand alone unit for editing and duplicating EPROMs.

Items pictured are: • EP4000 Emulator Programmer - £545 + £12 delivery; • BSC buffered simulator cable - £39; • MESA 4 multi EPROM simulator cable -£98; ● 2732A Programming adaptor – £39; ● 2764 Programming adaptor – £64; 2564 Programming adaptor – £64;

DISTRIBUTORS REQUIRED

GP Industrial Electronics Ltd.

Unit E, Huxley Close, Newnham Industrial Estate, Plymouth PL7 4JN

WW - 039 FOR FURTHER DETAILS

- As a slave programmer used in con-junction with a software development system or microcomputer.
- As a real time EPROM emulator for program debugging and development (standard access time of the emulator is 300ns).

Data can be loaded into the 4k x 8 static RAM from a pre-programmed EPROM, the keypad, the serial or parallel ports and an audio cassette. Keypad editing allows for data entry, shift, move, delete, store, match and scroll, and a 1k x 8 RAM allows temporary block storage. A video output for memory map display, as well as the built-in 8 digit hex display allows full use of the editing facilities to be made.

BP4 (TEXAS) Bipolar PROM Programming module - £190 Also available (not shown): • VM10 Video monitor - £99; • UV141 EPROM Eraser with timer – ± 78 ; • GP100A 80 column Printer – ± 225 ; • PI100 interface for EP4000 to GP100A – ± 65 . VAT should be added to all prices

EXPORT ENOUIRIES WELCOME

Tel: Plymouth (0752) 332961 Telex: 42513

Checks, Programs, Compares up to 8 devices simultaneously Handles all NMOS EPROMS up to projected 128K designs with no personality modules or characterisers - See list

- Easy to use, menu driven operation for blankcheck, program, verify, illegal bit check, checksum, self-test
- Constant display of device type, mode and fault codings Individual socket LED indicators for EPROM status
- Comprehensive EPROM integrity checks Illegal bit check, data and address shorts, constant power line monitoring
- Full safeguard protection on all sockets Automatic machine self-test routine
- Powered down sockets
- Cost effective price $\pm 695 + VAT$
- Available from stock

Write or phone for more details

DISTRIBUTORS REQUIRED GP Industrial Electronics Ltd.

Unit E, Huxley Close, Newnham Industrial Estate, Plymouth PL7 4JN

EXPORT ENQUIRIES WELCOME Tel: Plymouth (0752) 332961

Telex: 42513


WW - 040 FOR FURTHER DETAILS

Advanced fault finding and diagnosis is just one of the many projects undertaken with the ELE microelectronic and microprocessor teaching system.

A complete range of projects can be taught. from building simple electronic circuits to advanced engineering applications such as intelligent robotics.

Features

- Expandable buy what you want when you want
- Modular interchangeable components throughout
- Structured provides a complete educational programme
- Ready to use no extras to buy
- Comprehensive 46 items of equipment in the system



How to find

For further information and a free brochure. contact ELE at the address below:

International Limited

ELE International Eastman Way Hemel Hempstead Hertfordshire HP2 7HB England Tel: (0442) 50221 Telex: 825239

POWER UNITS

3 OUTPUTS

Now available with

WW - 044 FOR FURTHER DETAILS



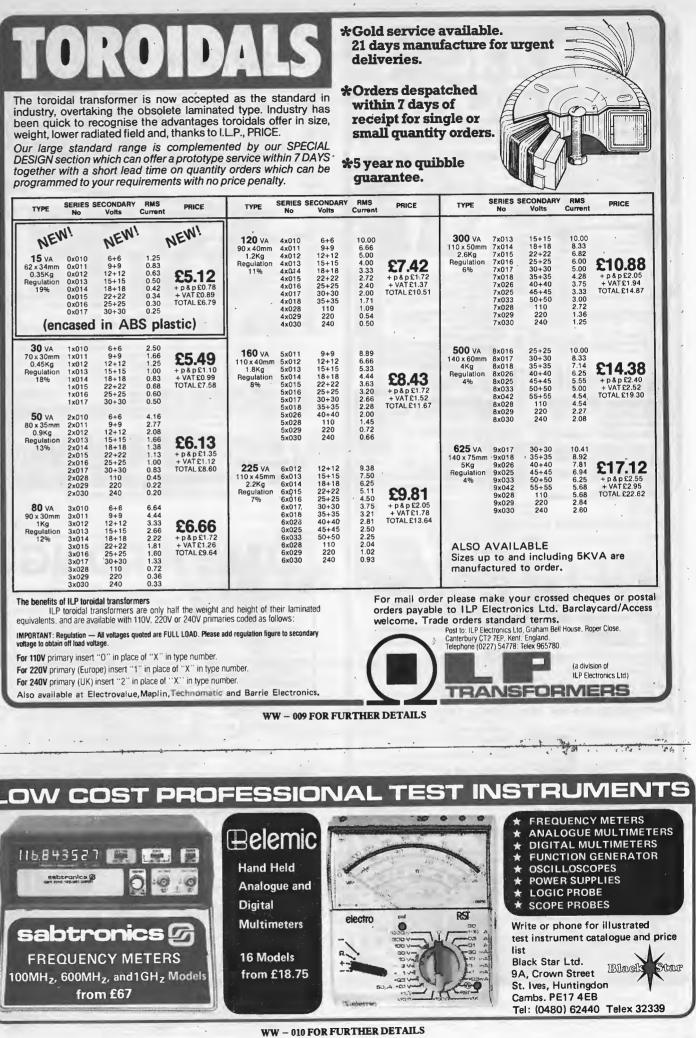
Type 250VRU/30/25 OUTPUT 1: 0-30v, 25A DC OUTPUT 2: 0-70v, 10A AC OUTPUT 3: 0-250v, 4A AC ALL Continuously Variable Valradio VALRADIO LIMITED, BROWELLS LANE, FELTHAM MIDDLESEX TW13 7EN Telephone: 01-890 4242/4837

WW - 045 FOR FURTHER DETAILS

www.americanradiohistory.com

programmed to your requirements with no price penalty.

$\begin{array}{c} \textbf{Heydiaton} \\ \textbf{19\%} \\ \textbf{0x013} \\ \textbf{19\%} \\ \textbf{0x015} \\ \textbf{22+22} \\ \textbf{0x017} \\ \textbf{30} \\ \textbf{0x016} \\ \textbf{22+22} \\ \textbf{0x017} \\ \textbf{30} \\ \textbf{30} \\ \textbf{x017} \\ \textbf{2012} \\ \textbf{101} \\ \textbf{x016} \\ \textbf{25+25} \\ \textbf{x016} \\ \textbf{25+25} \\ \textbf{x016} \\ \textbf{25-25} \\ \textbf{x016} \\ \textbf{27028} \\ \textbf{2x029} \\ \textbf{2200} \\ \textbf{0.22} \\ \textbf$				15 VA 62 x 34mm 0.35Kg Regulation 19% 0.0012 0.0012 0.0012 0.0014 0.0	6+6 9+9 12+12 15+15 18+18 22+22 30+30 d in Al 6+6 9+9 12+12 12+12 12+12 12+12 12+12 12+12 12+12 12+12 12+13 12+15 13+15 12+15	1.25 0.83 0.63 0.50 0.42 0.34 0.30 0.25 35 pla 2.50 1.66 1.25 1.00 0.83 0.68	£5.12 + p&p £0.78 + VAT £0.89 TOTAL £6.79 astic) £5.49 + p&p £1.10	90 x 40mm 1.2Kg Regulation 11%	4x011 4x012 4x013 4x014 4x015 4x016 4x017 4x018 4x028 4x029	
				15 VA 62 x 34mm 0.35Kg Regulation 19% 0.017 (encase 30 VA 70 x 30mm 0.45Kg Regulation 0.45Kg Regulation 0.45Kg 18% 1001 18% 1001 100	6+6 9+9 12+12 15+15 18+18 22+22 30+30 d in Al 6+6 9+9 12+12 12+12 12+12 12+12 12+12 12+12 12+12 12+12 12+13 12+15 13+15 12+15	1.25 0.83 0.63 0.50 0.42 0.34 0.30 0.25 35 pla 2.50 1.66 1.25 1.00 0.83 0.68	£5.12 + p&p £0.78 + VAT £0.89 TOTAL £6.79 astic) £5.49 + p&p £1.10	1.2Kg Regulation 11%	4x012 4x013 4x014 4x015 4x016 4x017 4x018 4x028 4x029	
$\begin{array}{c} \begin{array}{c} 82 \ 34 \ \text{mm} \\ 0.38 \ \text{g} \\ 0.38 \ \text{g} \\ 0.38 \ \text{g} \\ 0.33 \ \text{m} \\ 13\% \ \text{g} \\ 0.33 \ \text{m} \\ 101 \ \text{g} \\ 101 \ \text{g} \\ 30 \ \text{g} \\ 101 \ \text{g} \\ 30 \ \text{g} \\ 30 \ \text{g} \\ 101 \ \text{g} \\ 30 \ \text{g} \ 30 \ $	$\begin{array}{c} \begin{array}{c} \begin{array}{c} 82 \ 34mm \\ 0.35 \ y \ y \ y \ y \ y \ y \ y \ y \ y \ $	$\begin{array}{c} \begin{array}{c} \begin{array}{c} 82 \ 34mm \\ 0.35 \ y \ y \ y \ y \ y \ y \ y \ y \ y \ $	62.536/g 0.0012 1212 0.63 65.12 0.356/g 0.0012 1212 0.63 65.12 13% 0.0014 18+18 0.42 + p.p.p.0.78 0.0016 22+22 0.34 + VATE0.89 0.0017 30+30 0.25 107AL 66.79 0.456/g 1021 1212 125 65.42 0.456/g 1021 1212 126 65.44 0.456/g 1021 1212 125 65.449 0.456/g 1021 1212 125 65.449 13% 1016 6+6 4.66 16 0.456/g 1021 12+12 126 65.449 13% 2011 9+9 2.77 10.467 0.94 2x010 6+6 4.16 10.467 0.943 2x010 6+6 6.64 10.467 13% 2x012 12+12 2.35 10.62 2x016 2x12 1.61 +VATE1.26 160 VA 3x010 6+6 6.64	62 x 34mm 0x011 0.35Kg 0x012 Regulation 0x013 0x014 0x014 0x017 0x017 (encase 30 VA 1x017 70 x 30mm 1x011 0.45Kg 1x012 Regulation 1x017 18% 1x017 18% 1x017 10.45Kg 2x014 1x017 10.45Kg 2x014 1x017 10.45Kg 2x014 1x017 10.45Kg 2x014 1x017 1x0	9+9 12+12 15+15 18+18 22+22 25+25 30+30 d in Al 9+9 12+12 18+18 18+18 22+22 25+25 30+30	0.83 0.63 0.42 0.34 0.30 0.25 BS pla 2.50 1.66 1.25 1.00 0.83 0.68	+ p&p£0.78 + VAT£0.89 TOTAL £6.79 astic) £5.49 + p&p£1.10	Regulation 11%	4x014 4x015 4x016 4x017 4x018 4x028 4x029	
3.5 kg Regulation 19% 0x013 0x013 15+15 12+12 0x015 0x03 25+22 0x03 0x014 15+15 18+18 0x04 0x025 $p \ b \ c \ c \ c \ c \ c \ c \ c \ c \ c$	$0.35kg$ $0x012$ $12+12$ 0.63 $E5.12$ Regulation $0x013$ $5+15$ 0.50 $E5.12$ 19% $0x014$ $18+18$ 0.42 $+pApE0.78$ $0x016$ $25+25$ 0.30 $TOTAL E6.79$ $4x017$ $0x017$ $30+30$ 0.25 $TOTAL E6.79$ $4x018$ $0x017$ $30+30$ 0.25 $TOTAL E6.79$ $4x018$ $0x017$ $30+30$ 0.25 $TOTAL E6.79$ $4x018$ $0x017$ $x012$ $12+12$ 125 80 $8x028$ $0.45kg$ $x012$ $12+12$ 125 80 80 $8x011$ 18% $1x017$ $30+30$ 0.55 $55.4.49$ $110 \times 40mm$ $5x013$ $80x35mm$ $2x012$ $12+12$ 2.08 $70TAL E7.58$ $110 \times 45mm$ $8x028$ $5x028$ $0.9kg$ $2x012$ $12+12$ 2.08 80×12 $110 \times 45mm$ $5x028$ $2x012$ $22+22$ 113 $+pA pE1.12$ 80×128 $5x028$	$0.35kg$ $0x012$ $12+12$ 0.63 $E5.12$ Regulation $0x013$ $5+15$ 0.50 $E5.12$ 19% $0x014$ $18+18$ 0.42 $+pApE0.78$ $0x016$ $25+25$ 0.30 $TOTAL E6.79$ $4x017$ $0x017$ $30+30$ 0.25 $TOTAL E6.79$ $4x018$ $0x017$ $30+30$ 0.25 $TOTAL E6.79$ $4x018$ $0x017$ $30+30$ 0.25 $TOTAL E6.79$ $4x018$ $0x017$ $x012$ $12+12$ 125 80 $8x028$ $0.45kg$ $x012$ $12+12$ 125 80 80 $8x011$ 18% $1x017$ $30+30$ 0.55 $55.4.49$ $110 \times 40mm$ $5x013$ $80x35mm$ $2x012$ $12+12$ 2.08 $70TAL E7.58$ $110 \times 45mm$ $8x028$ $5x028$ $0.9kg$ $2x012$ $12+12$ 2.08 80×12 $110 \times 45mm$ $5x028$ $2x012$ $22+22$ 113 $+pA pE1.12$ 80×128 $5x028$	$ \begin{array}{llllllllllllllllllllllllllllllllllll$	0.35Kg 0.0012 Regulation 0.0013 19% 0.0014 0.0014 0.0014 0.0014 0.0014 0.0014 0.0014 0.0014 0.0014 0.0014 0.0014 1.0014	12+12 15+15 18+18 22+22 25+25 30+30 d in Al 6+6 9+9 12+12 18+18 18+18 18+18 18+18 22+22 25+25 30+30	0.50 0.42 0.34 0.25 BS pla 2.50 1.66 1.25 1.00 0.83 0.68	+ p&p£0.78 + VAT£0.89 TOTAL £6.79 astic) £5.49 + p&p£1.10		4x015 4x016 4x017 4x018 4x028 4x029	
Regulation 19% $0x014$ 15+15 0.50 $4x017$ $4x016$ 19% $0x014$ 18+18 0.42 $+pap E0.78$ $4x016$ $0x016$ 25+25 0.30 $toTAL E6.79$ $4x018$ $0x017$ $39+930$ 0.25 $4x029$ $(encased in ABS plastic)$ $4x028$ $4x029$ $0x017$ 1849 $1x011$ $9+9$ 1.66 2.50 $0x30m$ $1x011$ $9+9$ 1.66 2.549 $110 x 40mm 5x012$ $0x30m$ $1x011$ $9+9$ 1.66 2.549 $110 x 40mm 5x013$ 18% $1x017$ $30 \cdot 30$ 0.50 $110 x 40mm 5x013$ $5x015$ $50 vA$ $2x014$ $18+18$ 1.38 $5x028$ $5x028$ $2x012$ $22+22$ $1.0 + 45$ $x0.66$ $5x017$ $5x028$ $2x012$ $22+22$ $1.0 + 45$ 10×45 $5x028$ $5x028$ $2x013$ $2x028$ $100 - 45$ $2x028$ $5x028$ $5x028$ $2x013$ $2x029$ 220	Regulation 19% 0x014 0x015 15+15 22+22 0.50 0x04 $+ vA p E 0.7a}{+ vA t E 0.89}$ 0x017 4x016 4x017 30 vA 0x017 1x010 0x016 6+6 25+25 0.30 0.25 TOTAL E6.79 0x030 4x018 4x028 30 vA 0x030 1x010 1x013 6+6 1x017 2.50 0x030 E5.499 1x016 180 2x024 180 0x017 5x011 1x05 4x018 4x028 70 x 30mm 18% 1x011 9+9 1x016 1.66 2x222 C.5.499 1x016 18% 2x012 18% 1x016 5x011 2x12 50 vA 0x35m 2x012 2x010 6+6 4.16 80 x35mm 2x011 66 2x029 100 x 40mm 2x013 5x014 8% 5x018 5x026 50 vA 80 x35mm 2x016 2x011 9+9 2x022 2.77 100 + 22+22 0.85 100 707AL 28.60 707AL 28.60 225 VA 5x028 6x012 10 x 45mm 6x013 80 vA 90 x 30mm 3x011 3x011 9+9 9+4.44 1Kg 3x012 2.24 2x03 6x014 86 (x022 3x016 2.25 VA 2x029 6x014 86 (x022 6x033 80 vA 90 x 30mm 3x028 3x016 6.64 6x017 3x017 94 3x030 4.44 10 x 45mm 6x013 2.25 VA 6x033 6x014 86 (x022 6x033 80 vA 90 x 30mm 3x028 3x016 92 x 220 92 0.36 3x016 92 x 220 92 0.36 3x016 92 x 220 92 0.36 3x016 92 x 220 92 0.36 3	Regulation 19% 0x014 0x015 15+15 22+22 0.50 0x04 $+ vA p E 0.7a}{+ vA t E 0.89}$ 0x017 4x016 4x017 30 vA 0x017 1x010 0x016 6+6 25+25 0.30 0.25 TOTAL E6.79 0x030 4x018 4x028 30 vA 0x030 1x010 1x013 6+6 1x017 2.50 0x030 E5.499 1x016 180 2x024 180 0x017 5x011 1x05 4x018 4x028 70 x 30mm 18% 1x011 9+9 1x016 1.66 2x222 C.5.499 1x016 18% 2x012 18% 1x016 5x011 2x12 50 vA 0x35m 2x012 2x010 6+6 4.16 80 x35mm 2x011 66 2x029 100 x 40mm 2x013 5x014 8% 5x018 5x026 50 vA 80 x35mm 2x016 2x011 9+9 2x022 2.77 100 + 22+22 0.85 100 707AL 28.60 707AL 28.60 225 VA 5x028 6x012 10 x 45mm 6x013 80 vA 90 x 30mm 3x011 3x011 9+9 9+4.44 1Kg 3x012 2.24 2x03 6x014 86 (x022 3x016 2.25 VA 2x029 6x014 86 (x022 6x033 80 vA 90 x 30mm 3x028 3x016 6.64 6x017 3x017 94 3x030 4.44 10 x 45mm 6x013 2.25 VA 6x033 6x014 86 (x022 6x033 80 vA 90 x 30mm 3x028 3x016 92 x 220 92 0.36 3x016 92 x 220 92 0.36 3x016 92 x 220 92 0.36 3x016 92 x 220 92 0.36 3	Regulation 19% 0x013 0x015 15+15 22+22 0.50 0.25 $+p x p x 0.78$ + VATE0.89 0x017 4x016 4x017 19% 0x016 0x017 22+22 0.34 0.34 +VATE0.89 0.25 1400 19% 0x017 30+30 0.25 1507ALE8.79 4x016 4x017 0x017 30+30 0.25 0x017 1400 4x028 0x017 30+30 0.25 0x017 1400 4x028 0x017 1010 6+6 2.50 0x017 1400 4x028 0x056 25+25 0.60 100 x0mm 5x011 1860 vA 5x011 100 4x017 1515 22+22 0.88 100 x0mm 5x018 0.96g 2x010 6+6 4.16 100 x0mm 5x018 5x018 0.908 2x012 12+12 2.68 T0TALE8.60 100 x45mm 6x017 12% 3x012 12+12 336 6x6.66 100 x45mm 6x016 12% 3x012 12+12 336 6x6.66 6x016 76 6x016 12% 3x013 </td <td>Solution Ox011 19% Ox014 0x014 Ox014 0x014 Ox014 0x014 Ox014 0x017 (encase 30 VA 1x010 0x058 1x011 0x058 1x011 0x058 1x011 1x011 1x011 0x058 2x011 1x011 1x011 0x058 2x011 1x011 2x012 0x058 2x011 1x011 2x012 1x011 2x012 0x022 2x022 2x022 2x023 80 VA 3x011 1X% 3x011 12% 3x01</td> <td>15+15 18+18 22+22 25+25 30+30 d in Al 9+9 12+12 15+15 18+18 22+22 25+25 30+30</td> <td>0.42 0.34 0.25 BS pla 2.50 1.66 1.25 1.00 0.83 0.68</td> <td>+ p&p£0.78 + VAT£0.89 TOTAL £6.79 astic) £5.49 + p&p£1.10</td> <td></td> <td>4x016 4x017 4x018 4x028 4x029</td> <td></td>	Solution Ox011 19% Ox014 0x014 Ox014 0x014 Ox014 0x014 Ox014 0x017 (encase 30 VA 1x010 0x058 1x011 0x058 1x011 0x058 1x011 1x011 1x011 0x058 2x011 1x011 1x011 0x058 2x011 1x011 2x012 0x058 2x011 1x011 2x012 1x011 2x012 0x022 2x022 2x022 2x023 80 VA 3x011 1X% 3x011 12% 3x01	15+15 18+18 22+22 25+25 30+30 d in Al 9+9 12+12 15+15 18+18 22+22 25+25 30+30	0.42 0.34 0.25 BS pla 2.50 1.66 1.25 1.00 0.83 0.68	+ p&p£0.78 + VAT£0.89 TOTAL £6.79 astic) £5.49 + p&p£1.10		4x016 4x017 4x018 4x028 4x029	
$\begin{array}{c c c c c c c c c c c c c c c c c c c $	$\begin{array}{c c c c c c c c c c c c c c c c c c c $	$\begin{array}{c c c c c c c c c c c c c c c c c c c $		19% 0x014 0x016 0x016 0x017 0x017 (encase 30 vA 1x010 70 x 30mm 1x011 18% 1x012 18% 1x012 18% 2x012 0.45kg 1x012 18% 1x013 18% 2x011 1x014 50 vA 2x011 1x014 2x017 2x012 2x030 80 vA 2x011 1Kg 3x011 1Kg 3x011 1Kg 3x011 12% 3x011 12% 3x014 2x022 2x032 2x032 2x032 2x032 2x034 2x014 2x011 2x014 2x0	22+22 25+25 30+30 d in Al 6+6 9+9 12+12 15+15 18+18 22+22 25+25 30+30	0.34 0.30 0.25 BS pla 2.50 1.66 1.25 1.00 0.83 0.68	+ VAT £0.89 TOTAL £6.79 astic) £5.49 + p& p£1.10		4x017 4x018 4x028 4x029	
$\begin{array}{c} 0.0016 & 25+25 & 0.30 & ToTAL E6.79 \\ 0.017 & 30+30 & 0.25 & ToTAL E6.79 \\ 0.017 & 30+30 & 0.25 & ToTAL E6.79 \\ (encased in ABS plastic) & 4x028 \\ 4x029 \\ 4x030 \\ 4x030 \\ \hline \\ 30 \ VA & 1x010 & 6+6 & 2.50 \\ 0.45 \ Kg & 1x012 & 12+12 & 1.25 \\ 1x011 & 9+9 & 1.66 & \textbf{E5.49} \\ 1x015 & 22+22 & 0.68 & ToTAL E7.58 \\ 1x016 & 25+25 & 0.60 & ToTAL E7.58 \\ 1x016 & 25+25 & 0.60 & ToTAL E7.58 \\ 1x016 & 25+25 & 0.60 & ToTAL E7.58 \\ 1x017 & 30+30 & 0.50 & 5x014 \\ 10x 40 \ mm 5x012 \\ 1.8 \ Kg & 2x011 & 9+9 & 2.77 & 5x016 & 25+25 & 1.00 & + y \ A \ B \ C \ S \ S \ C \ S \ S \ C \ S \ S \ C \ S \ C \ S \ C \ S \ C \ S \ C \ S \ C \ S \ C \ S \ C \ S \ C \ S \ C \ S \ C \ S \ C \ S \ S$	$\begin{array}{c} 0.0016 \\ 0.0016 \\ 25+25 \\ 0.017 \\ 30+30 \\ 0.25 \\ \hline \\ (encased in ABS plastic) \\ \hline \\ 30 \ va \\ 1x017 \\ 10x1 $	$\begin{array}{c} 0.0016 \\ 0.0016 \\ 25+25 \\ 0.017 \\ 30+30 \\ 0.25 \\ \hline \\ (encased in ABS plastic) \\ \hline \\ 30 \ va \\ 1x017 \\ 10x1 $	0x016 25+25 0.30 TOTAL 56.79 0x017 30+30 0.25 TOTAL 56.79 0x017 30+30 0.25 TOTAL 56.79 0x017 30+30 0.25 100 0x17 30+30 0.25 100 0x17 19+9 1.66 2.50 2.54.49 0x16 252+22 0.68 TOTAL 57.58 196 1x013 15+15 1.00 + PA pE 1.10 100 4x018 4x018 5x011 1017 30+30 0.50 50 4x018 50 0x04 2x010 6+6 4.16 0.9Kg 2x012 12+12 2.06 5x017 100 2x016 22+22 1.03 + VATE1.12 2x016 2x026 100 0.22 100 4x018 2x028 100 0.42 100 4x018 2.2Kg 6x017 12% 3x012 12+12 3.68 CAG.66 100×306 6x028 6x028 12% 3x014 18+18 <td< td=""><td>0x016 0x017 (encase 30 vA 1x011 70 x 30mm 1x011 180 x 35mm 1x011 180 x 35mm 2x011 0.9Kg 2x012 13% 2x012 2x022 2x022 2x023 80 vA 2x011 13% 2x011 2x012 2x022 2x022 2x022 2x022 2x022 2x022 2x021 2x011</td><td>25+25 30+30 d in Al 9+9 12+12 15+15 15+15 22+22 25+25 30+30</td><td>0.30 0.25 35 pla 2.50 1.66 1.25 1.00 0.83 0.68</td><td>total £6.79 astic) £5.49 + p&p£1.10</td><td></td><td>4x018 4x028 4x029</td><td></td></td<>	0x016 0x017 (encase 30 vA 1x011 70 x 30mm 1x011 180 x 35mm 1x011 180 x 35mm 2x011 0.9Kg 2x012 13% 2x012 2x022 2x022 2x023 80 vA 2x011 13% 2x011 2x012 2x022 2x022 2x022 2x022 2x022 2x022 2x021 2x011	25+25 30+30 d in Al 9+9 12+12 15+15 15+15 22+22 25+25 30+30	0.30 0.25 35 pla 2.50 1.66 1.25 1.00 0.83 0.68	total £6.79 astic) £5.49 + p&p£1.10		4x018 4x028 4x029	
0x017 30+30 0.25 4x028 (encased in ABS plastic) 4x029 30 va 1x010 6+6 2.50 70 x 30mm 1x011 9+9 1.66 £5.49 0.45kg 1x012 12+12 1.25 £5.49 18% 1x013 15+15 1.00 + p8 pE1.10 18% 1x015 22+22 0.68 TOTAL £7.58 50 va 2x010 6+6 4.16 8% 5x015 50 va 2x011 9+9 2.77 5x018 5x028 2x015 22+22 0.025 2x028 5x029 5x029 2x015 22+22 1.3 + p8 pE1.35 5x028 5x028 2x015 22+22 1.0 4.44 8% 5x028 2x016 25+25 1.00 + VATE1.12 7% 6x017 2x028 110 0.45 2.2Kg 6x017 6x028 3x010 6+6 6.64 90 x 30mm 3x011 9+9 4.44 8% 6x028 6x028 6x028 6x	$\begin{array}{c} \begin{array}{c} \begin{array}{c} 0.0017 & 30+30 & 0.25 \\ \hline \encased in ABS plastic) \end{array} \\ \begin{array}{c} 4x029 \\ 4x030 \end{array} \\ \begin{array}{c} \begin{array}{c} 4x029 \\ 4x030 \end{array} \\ \begin{array}{c} \begin{array}{c} 4x029 \\ 4x030 \end{array} \\ \begin{array}{c} \begin{array}{c} 30 \\ 0.45$	$\begin{array}{c} \begin{array}{c} \begin{array}{c} 0.0017 & 30+30 & 0.25 \\ \hline \encased in ABS plastic) \end{array} \\ \begin{array}{c} 4x029 \\ 4x030 \end{array} \\ \begin{array}{c} \begin{array}{c} 4x029 \\ 4x030 \end{array} \\ \begin{array}{c} \begin{array}{c} 4x029 \\ 4x030 \end{array} \\ \begin{array}{c} \begin{array}{c} 30 \\ 0.45$	0x017 30+30 0.25 4x029 10x017 10x010 6+6 2.50 84x029 0x45kg 1x010 6+6 2.50 85.49 0x45kg 1x012 12+12 1.25 85.49 0x45kg 1x013 15+15 1.00 +VATE0.99 18% 1x014 18+18 0.83 +VATE0.99 18% 1x017 30+30 0.50 50.11 1.8% 50.013 80 v3 35mm 2x010 6+6 4.46 10x40mm 50.013 80 v3 35mm 2x011 9+9 2.77 10x45mm 50.014 80 v3 35mm 2x012 12+12 2.06 86.43 10x45mm 60.012 12x017 30+30 0.22 220 0.22 10x45mm 60.012 2x029 220 0.23 122-45 60.012 12.2kg 60.012 12x0 3x010 22+22 1.01 704.50.012 2.2kg 60.012 12x017 3x013 15+15 2.66 6.646 60.025 60.025	0x017 (encase 30 VA 1x010 70x30mm 1x011 0.45Kg 1x012 18% 1x016 1x011 18% 1x016 1x017 1x01x	30+30 d in Al 9+9 12+12 15+15 18+18 22+22 25+25 30+30	0.25 35 pla 2.50 1.66 1.25 1.00 0.83 0.68	estic)		4x029	
(encased in ABS plastic) $4x030$ 30 VA 0x30mm Pegulation 18% 1x010 1015 1x015 1x015 1x015 1x015 1x015 1x015 1x015 1x015 1x015 1x015 2x222 0x30m 1x017 30+30 $6+6$ 1x017 1x015 1x017 1x0	(encased in ABS plastic)4x030 30 va $70 \times 30mm$ 1x0106+62.50 $1x011$ $9+9$ 1.66 $1x012$ 2.50 $1x012$ 2.50 $1x012$ 2.54 $1x015$ 2.50 $1x012$ 2.54 $1x015$ $2.54.99$ $1x015$ $110 \times 40mm$ $8x012$ $110 \times 40mm$ $1x016$ $5x011$ $1x016$ 18% $1x015$ 22.422 $1x016$ 0.60 2.5425 0.60 $1x016$ $110 \times 40mm$ $1x017$ $3x010$ $5x011$ $8x012$ $1x017$ $3x013$ $5x012$ 50 va $2x012$ $2x010$ $6+6$ 2.522 4.16 2.015 2.77 $2x028$ 2.013 $2x012$ 2.122 2.222 2.08 1.00×45 $2x028$ 2.013 2.2222 100×45 $2x028$ 2.013 2.2222 100×45 $2x028$ 2.022 $2x023$ 2.022 2.022 2.022 2.030 2.026 2.022	(encased in ABS plastic)4x030 30 va $70 \times 30mm$ 1x0106+62.50 $1x011$ $9+9$ 1.66 $1x012$ 2.50 $1x012$ 2.54 $1x012$ 2.54 $1x015$ 2.50 $1x012$ 2.54 $1x012$ 2.54 $1x015$ $2.54.99$ $1x015$ $110 \times 40mm$ $5x012$ 18% $1x015$ $2.2+22$ $1x016$ 0.66 $2.52+22$ 0.60 $1x017$ 1.34% $3x016$ $5x011$ 1.34% $3x016$ $5x011$ 50 va $2x012$ $2x010$ $6+6$ 4.16 4.16 2.802 86.133 1.3% 86.133 1.32% $2x012$ $2x012$ 2.222 1.00 1.34% 1.32% 80 va $2x012$ $2x012$ $2x022$ 100×45 $2x023$ 200×22 $2x023$ 100×45 $2x024$ $102 \times 45mm$ $6x016$ 80 va $2x023$ $2x02$ $2x023$ 100×45 $2x023$ 22.54 4.44 $1x0$ $3x010$ $6+6$ 6.64 $6x015$ $2x023$ $6x014$ $8x012$ $2x023$ 80 va $3x011$ $9+9$ 4.44 $1x0$ $3x016$ 2.242 $2x030$ 4.44 $2x030$ 2.24% $2x030$ $110 \times 43mm$ $2x023$ $3x010$ $2x023$ $6.6.66$ 4.44 $8x012$ $8.0.26$ $8x023$ 12% $2x023$ $3x010$ $3x011$ 6.624 $90 \times 30mm$ $3x011$ 6.646 6.644 $8x012$ $80 va$ $3x010$ 6.5425 1.00×222 1.33 $3x028$ $8.6.666$ 1.33 $3x028$ $110 \times 43mm$ $3x028$ 10×2.222 $3x029$ 2.220 $2x00$ 2.226 $3x030$ <t< td=""><td>(encased in ABS plastic) $4x030$ $\frac{30}{70x30mm}$ $1x010$ $6+6$ 2.50 $\frac{70}{70x30mm}$ $1x011$ $9+9$ 2.50 £5.49 $\frac{10}{186}$ $1x013$ $15+15$ $1x00$ $+WATE0.99$ $\frac{10}{186}$ $1x015$ $22+22$ 0.68 $TOTALE7.58$ $\frac{50}{10x16}$ $25+25$ 0.60 $TOTALE7.58$ $1x016$ $5x017$ $\frac{50}{2x028}$ $2x012$ $2+12$ 2.66 $80x35mm$ $2x013$ $5+15$ 1.66 $\frac{80}{2x015}$ $2x012$ $12+12$ 2.66 $80x35mm$ $2x015$ $22x22$ 100 645 $5x029$ $\frac{2x017}{2x017}$ $9+9$ 2.77 0.50 $70TALE8.60$ $70TALE8.60$</td><td>30 VA 1x011 70 x 30mm 1x011 0.45Kg 1x012 18% 1x012 18% 1x014 1x016 1x016 1x017 50 VA 2x011 180 x 35mm 2x01 0.9Kg 2x012 13% 2x014 2x017 2x022 2x030 80 VA 3x011 90 x 30mm 3x01 1Kg 3x012 12% 3x01 12% 3x01 3x01 3x02 3x024 3x034 e benefits of ILP to ILP toroida uivalents, and are PORTANT: Regulation lage to obtain of Ilado</td><td>6+6 9+9 12+12 15+15 18+18 22+22 25+25 30+30</td><td>2.50 1.66 1.25 1.00 0.83 0.68</td><td>£5.49 + p&p£1.10</td><td></td><td>4x029 4x030</td><td></td></t<>	(encased in ABS plastic) $4x030$ $\frac{30}{70x30mm}$ $1x010$ $6+6$ 2.50 $\frac{70}{70x30mm}$ $1x011$ $9+9$ 2.50 £5.49 $\frac{10}{186}$ $1x013$ $15+15$ $1x00$ $+WATE0.99$ $\frac{10}{186}$ $1x015$ $22+22$ 0.68 $TOTALE7.58$ $\frac{50}{10x16}$ $25+25$ 0.60 $TOTALE7.58$ $1x016$ $5x017$ $\frac{50}{2x028}$ $2x012$ $2+12$ 2.66 $80x35mm$ $2x013$ $5+15$ 1.66 $\frac{80}{2x015}$ $2x012$ $12+12$ 2.66 $80x35mm$ $2x015$ $22x22$ 100 645 $5x029$ $\frac{2x017}{2x017}$ $9+9$ 2.77 0.50 $70TALE8.60$	30 VA 1x011 70 x 30mm 1x011 0.45Kg 1x012 18% 1x012 18% 1x014 1x016 1x016 1x017 50 VA 2x011 180 x 35mm 2x01 0.9Kg 2x012 13% 2x014 2x017 2x022 2x030 80 VA 3x011 90 x 30mm 3x01 1Kg 3x012 12% 3x01 12% 3x01 3x01 3x02 3x024 3x034 e benefits of ILP to ILP toroida uivalents, and are PORTANT: Regulation lage to obtain of Ilado	6+6 9+9 12+12 15+15 18+18 22+22 25+25 30+30	2.50 1.66 1.25 1.00 0.83 0.68	£5.49 + p&p£1.10		4x029 4x030	
70x30mm 1x011 9+9 1.66 £5.49 0.45Kg 1x012 12+12 1.25 £5.49 18% 1x013 15+15 1.00 + p.8.pt.10 18% 1x014 18+18 0.83 + VATE0.99 1x015 22+22 0.68 TOTALE7.58 8% 1x017 30+30 0.50 5x014 80 x35mm 2x010 6+6 4.16 80 x35mm 2x011 9+9 2.77 0.8Kg 2x012 12+12 2.08 80 x35mm 2x015 22+22 1.06 5x026 2x017 30+30 0.83 TOTALE8.60 5x028 2x016 22+22 1.00 +4VATE1.12 2.28 5x030 2x028 100 0.45 2.2017 30+30 0.83 TOTALE8.60 2x028 100 0.45 2.28 6x014 Regulation 6x015 7% 6x014 110x 40mm 6x013 15+15 2.66 6.64 3x015 2.242 1.0x445mm 6x013 2.28 6x028 6x028 <td>TO 30mm ix011 9+9 1.66 £5.49 0.45kg 1x012 12+12 125 £5.49 18% 1x013 15+15 1.00 + p.b.p.t.10 110.x40mm \$x011 18% 1x015 22+22 0.68 TOTAL £7.58 Regulation \$x017 \$x013 \$x014 18+18 0.83 + VAT £0.99 \$x015 \$x015 \$x016 \$x017 \$x017 \$x013 \$x017 \$x013 \$x017 \$x017 \$x012 \$x011 \$x</td> <td>TO 30mm ix011 9+9 1.66 £5.49 0.45kg 1x012 12+12 125 £5.49 18% 1x013 15+15 1.00 + p.b.p.t.10 110.x40mm \$x011 18% 1x015 22+22 0.68 TOTAL £7.58 Regulation \$x017 \$x013 \$x014 18+18 0.83 + VAT £0.99 \$x015 \$x015 \$x016 \$x017 \$x017 \$x013 \$x017 \$x013 \$x017 \$x017 \$x012 \$x011 \$x</td> <td>To 30mm into 1 9-9 1.66 £5.49 0.45kg 1k012 12+12 125 £5.49 18% 1k013 15+15 1.00 + PA p E1.10 10 x 40mm 5x012 18 kg 5x013 10 x 40mm 5x014 10 x 45mm 5x012 10 x 45mm 6x013 10 x 45mm 6x013 12 x 028 100 0.22 2x030 240 0.20 80 vA 3x010 6+6 6.64 10 x 30mm 3x011 9+9 4.44 1kg 3x012 12+12 3.33 Regulation 3x013 15+15 2.66 80 x 30mm 3x011 9+9 4.44 1kg 3x012 12+12 3.33 Regulation 5x014 10 x 45mm 6x013 2.2kg 6x014 Regulation 6x015 76 6x016 6x016 6x016 6x025 6x030 exc28 110 0.22 3x029 220 0.36 3x017 30+30 1.33 3x028 210 0.22 3x029 220 0.36 3x017 30+30 1.33 3x028 210 0.22 3x029 220 0.36 10 x 45mm 6x013 2.2kg 6x014 Regulation 6x015 76 6x016 6x025 6x030 80 x30mm 2x014 18+18 2.22 10 x 45mm 6x013 2.2kg 6x014 Regulation 6x015 76 6x016 6x025 6x030 80 x30mm 2x014 18+18 2.2kg 6x014 Regulation 6x015 76 6x016 6x025 6x030 80 x30mm 2x014 18+18 2.2kg 6x014 Regulation 6x015 76 6x016 6x025 6x030 80 x30mm 2x014 18+18 2.2kg 6x014 Regulation 6x015 76 6x016 6x025 6x030 80 x30mm 2x014 10 x 45mm 6x013 2.2kg 6x014 Regulation 6x015 76 6x016 6x025 6x030 80 x30mm 2x014 10 x 45mm 6x013 2.2kg 6x014 Regulation 6x015 76 6x016 6x025 6x030 80 x30mm 2x014 10 x 45mm 6x013 2.2kg 6x014 Regulation 6x015 76 6x016 76 6x016 78 6x025 6x030 80 x30m 10 x 40 x015 78 80 x225 80 x22 10 x 45mm 6x013 10 x 45mm 6x014 10 x 45mm 6x013 10 x 45mm 6x014 10 x 45mm</td> <td>70 x 30mm 1x011 0.45Kg 1x012 Regulation 1x011 18% 1x012 1x011 1x011 1x011 1x011 1x011 1x011 1x011 1x011 1x011 1x011 1x011 1x011 1x011 1x011 1x011 1x011 1x011 1x011 2x012 2x011 2x012 2x021 2x02</td> <td>9+9 12+12 15+15 18+18 22+22 25+25 30+30</td> <td>1.66 1.25 1.00 0.83 0.68</td> <td>+ p&p£1.10</td> <td>리</td> <td></td> <td></td>	TO 30mm ix011 9+9 1.66 £5.49 0.45kg 1x012 12+12 125 £5.49 18% 1x013 15+15 1.00 + p.b.p.t.10 110.x40mm \$x011 18% 1x015 22+22 0.68 TOTAL £7.58 Regulation \$x017 \$x013 \$x014 18+18 0.83 + VAT £0.99 \$x015 \$x015 \$x016 \$x017 \$x017 \$x013 \$x017 \$x013 \$x017 \$x017 \$x012 \$x011 \$x	TO 30mm ix011 9+9 1.66 £5.49 0.45kg 1x012 12+12 125 £5.49 18% 1x013 15+15 1.00 + p.b.p.t.10 110.x40mm \$x011 18% 1x015 22+22 0.68 TOTAL £7.58 Regulation \$x017 \$x013 \$x014 18+18 0.83 + VAT £0.99 \$x015 \$x015 \$x016 \$x017 \$x017 \$x013 \$x017 \$x013 \$x017 \$x017 \$x012 \$x011 \$x	To 30mm into 1 9-9 1.66 £5.49 0.45kg 1k012 12+12 125 £5.49 18% 1k013 15+15 1.00 + PA p E1.10 10 x 40mm 5x012 18 kg 5x013 10 x 40mm 5x014 10 x 45mm 5x012 10 x 45mm 6x013 10 x 45mm 6x013 12 x 028 100 0.22 2x030 240 0.20 80 vA 3x010 6+6 6.64 10 x 30mm 3x011 9+9 4.44 1kg 3x012 12+12 3.33 Regulation 3x013 15+15 2.66 80 x 30mm 3x011 9+9 4.44 1kg 3x012 12+12 3.33 Regulation 5x014 10 x 45mm 6x013 2.2kg 6x014 Regulation 6x015 76 6x016 6x016 6x016 6x025 6x030 exc28 110 0.22 3x029 220 0.36 3x017 30+30 1.33 3x028 210 0.22 3x029 220 0.36 3x017 30+30 1.33 3x028 210 0.22 3x029 220 0.36 10 x 45mm 6x013 2.2kg 6x014 Regulation 6x015 76 6x016 6x025 6x030 80 x30mm 2x014 18+18 2.22 10 x 45mm 6x013 2.2kg 6x014 Regulation 6x015 76 6x016 6x025 6x030 80 x30mm 2x014 18+18 2.2kg 6x014 Regulation 6x015 76 6x016 6x025 6x030 80 x30mm 2x014 18+18 2.2kg 6x014 Regulation 6x015 76 6x016 6x025 6x030 80 x30mm 2x014 18+18 2.2kg 6x014 Regulation 6x015 76 6x016 6x025 6x030 80 x30mm 2x014 10 x 45mm 6x013 2.2kg 6x014 Regulation 6x015 76 6x016 6x025 6x030 80 x30mm 2x014 10 x 45mm 6x013 2.2kg 6x014 Regulation 6x015 76 6x016 6x025 6x030 80 x30mm 2x014 10 x 45mm 6x013 2.2kg 6x014 Regulation 6x015 76 6x016 76 6x016 78 6x025 6x030 80 x30m 10 x 40 x015 78 80 x225 80 x22 10 x 45mm 6x013 10 x 45mm 6x014 10 x 45mm 6x013 10 x 45mm 6x014 10 x 45mm	70 x 30mm 1x011 0.45Kg 1x012 Regulation 1x011 18% 1x012 1x011 1x011 1x011 1x011 1x011 1x011 1x011 1x011 1x011 1x011 1x011 1x011 1x011 1x011 1x011 1x011 1x011 1x011 2x012 2x011 2x012 2x021 2x02	9+9 12+12 15+15 18+18 22+22 25+25 30+30	1.66 1.25 1.00 0.83 0.68	+ p&p£1.10	리		
70 x 30mm 1x011 9+9 1.66 £5.49 0.45Kg 1x012 12+12 1.25 + p.8 p.51.10 18% 1x013 15+15 1.00 + p.8 p.51.10 1.0x 40mm Sx012 18% 1x014 18+18 0.83 + VATE0.99 1.0k 45 5x016 50 VA 2x010 6+6 4.16 8% 5x016 5x026 0.9Kg 2x012 12+12 2.08 8 F0TAL £7.58 5x028 13% 2x012 12+12 2.08 8 F0A E1.12 5x028 2x014 18+18 1.38 + p.8 p.61.35 5x028 5x028 2x015 22+22 1.3 + p.8 p.61.35 110 x 45mm 6x013 2.2Kg 6x014 2x028 10 0.45 2x014 18+18 2.2Kg 6x014 80 x30mm 3x011 9+9 4.44 10 x 45mm 6x013 2.2Kg 6x015 2x029 220 0.22 2x030 240 0.20 10 X 45mm 6x013 12% 5 x017 3x016 25+25 1.66 5x026 <t< th=""><td>70 x 30mm 1x011 9+9 1.66 £5.49 0.45Kg 1x012 12+12 1.25 $+$ D & p £1.10 18% 1x014 18+18 0.83 $+$ VAT £0.99 TOTAL £7.58 110 x 40mm 5x012 22+22 0.88 TOTAL £7.58 Regulation 50 VA 2x010 6+6 4.16 5x017 5x017 10 x 40mm 2x012 12+12 2.08 For AL £7.58 5x016 70 9 Kg 2x012 12+12 2.08 For AL £7.58 5x028 13% 2x014 18+18 1.38 + D & D £1.35 5x029 2x017 30+30 0.83 - YAT £1.12 10 x 45mm 5x029 2x017 30+30 0.83 - YAT £1.12 110 x 45mm 6x016 2x028 10 0.45 - YAT £1.12 110 x 45mm 6x015 70% 30mm 3x011 18+18 2.26 6x016 6x016 90 x 30mm 3x013 15+15 2.66 6x016 6x015 70% 3x010 22+22 1.81 + VAT £1.26<td>70 x 30mm 1x011 9+9 1.66 £5.49 0.45Kg 1x012 12+12 1.25 $+$ D & p £1.10 18% 1x014 18+18 0.83 $+$ VAT £0.99 TOTAL £7.58 110 x 40mm 5x012 22+22 0.88 TOTAL £7.58 Regulation 50 VA 2x010 6+6 4.16 5x017 5x017 10 x 40mm 2x012 12+12 2.08 For AL £7.58 5x016 70 9 Kg 2x012 12+12 2.08 For AL £1.12 5x028 13% 2x014 18+18 1.38 + D & D £1.12 5x029 2x017 30+30 0.83 - YAT £1.12 10 x 45mm 5x029 2x017 30+30 0.83 - YAT £1.12 110 x 45mm 6x016 2x028 10 0.45 - YAT £1.12 110 x 45mm 6x015 70% 30mm 3x011 18+18 2.26 6x016 6x016 90 x 30mm 3x013 15+15 2.66 6x016 6x015 70% 3x010 22+22 1.81 + VAT £1.26<td>70 x 30mm 1x011 9+9 1.66 £5.49 0.45kg 1x012 12+12 1.25 £5.49 18% 1x013 15+15 1.00 + p&p.1.01 1.0x40mm 5x011 18% 1x015 22+22 0.68 TOTAL £7.58 Regulation 5x016 5x017 18% 1x017 30+30 0.50 5x016 5x016 5x017 0.9kg 2x012 12+12 2.08 £6.13 5x028 5x029 13% 2x014 18+18 1.88 ± pap £1.35 5x028 5x029 2x017 30+30 0.83 ± DA p £1.35 5x028 5x029 5x029 2x012 2x012 12+12 2.33 £0.6.66 6x018 6x018 6x018 6x018 6x018 6x018 6x018 6x025 6x030 6x018 6x025 6x032 6x028 6x022 6x032 6x028 6x028 6x022 6x032 6x028 6x028</td><td>70 x 30mm 1x011 0.45Kg 1x012 Regulation 1x011 18% 1x012 1x011 1x011 1x011 0.9Kg 2x012 Regulation 2x011 1.3% 2x012 2x022 2x032 80 VA 3x010 1Kg 3x011 1Kg 3x011 12% 3x01 12% 3x0</td><td>9+9 12+12 15+15 18+18 22+22 25+25 30+30</td><td>1.25 1.00 0.83 0.68</td><td>+ p&p£1.10</td><td></td><td></td><td></td></td></td></t<>	70 x 30mm 1x011 9+9 1.66 £5.49 0.45Kg 1x012 12+12 1.25 $+$ D & p £1.10 18% 1x014 18+18 0.83 $+$ VAT £0.99 TOTAL £7.58 110 x 40mm 5x012 22+22 0.88 TOTAL £7.58 Regulation 50 VA 2x010 6+6 4.16 5x017 5x017 10 x 40mm 2x012 12+12 2.08 For AL £7.58 5x016 70 9 Kg 2x012 12+12 2.08 For AL £7.58 5x028 13% 2x014 18+18 1.38 + D & D £1.35 5x029 2x017 30+30 0.83 - YAT £1.12 10 x 45mm 5x029 2x017 30+30 0.83 - YAT £1.12 110 x 45mm 6x016 2x028 10 0.45 - YAT £1.12 110 x 45mm 6x015 70% 30mm 3x011 18+18 2.26 6x016 6x016 90 x 30mm 3x013 15+15 2.66 6x016 6x015 70% 3x010 22+22 1.81 + VAT £1.26 <td>70 x 30mm 1x011 9+9 1.66 £5.49 0.45Kg 1x012 12+12 1.25 $+$ D & p £1.10 18% 1x014 18+18 0.83 $+$ VAT £0.99 TOTAL £7.58 110 x 40mm 5x012 22+22 0.88 TOTAL £7.58 Regulation 50 VA 2x010 6+6 4.16 5x017 5x017 10 x 40mm 2x012 12+12 2.08 For AL £7.58 5x016 70 9 Kg 2x012 12+12 2.08 For AL £1.12 5x028 13% 2x014 18+18 1.38 + D & D £1.12 5x029 2x017 30+30 0.83 - YAT £1.12 10 x 45mm 5x029 2x017 30+30 0.83 - YAT £1.12 110 x 45mm 6x016 2x028 10 0.45 - YAT £1.12 110 x 45mm 6x015 70% 30mm 3x011 18+18 2.26 6x016 6x016 90 x 30mm 3x013 15+15 2.66 6x016 6x015 70% 3x010 22+22 1.81 + VAT £1.26<td>70 x 30mm 1x011 9+9 1.66 £5.49 0.45kg 1x012 12+12 1.25 £5.49 18% 1x013 15+15 1.00 + p&p.1.01 1.0x40mm 5x011 18% 1x015 22+22 0.68 TOTAL £7.58 Regulation 5x016 5x017 18% 1x017 30+30 0.50 5x016 5x016 5x017 0.9kg 2x012 12+12 2.08 £6.13 5x028 5x029 13% 2x014 18+18 1.88 ± pap £1.35 5x028 5x029 2x017 30+30 0.83 ± DA p £1.35 5x028 5x029 5x029 2x012 2x012 12+12 2.33 £0.6.66 6x018 6x018 6x018 6x018 6x018 6x018 6x018 6x025 6x030 6x018 6x025 6x032 6x028 6x022 6x032 6x028 6x028 6x022 6x032 6x028 6x028</td><td>70 x 30mm 1x011 0.45Kg 1x012 Regulation 1x011 18% 1x012 1x011 1x011 1x011 0.9Kg 2x012 Regulation 2x011 1.3% 2x012 2x022 2x032 80 VA 3x010 1Kg 3x011 1Kg 3x011 12% 3x01 12% 3x0</td><td>9+9 12+12 15+15 18+18 22+22 25+25 30+30</td><td>1.25 1.00 0.83 0.68</td><td>+ p&p£1.10</td><td></td><td></td><td></td></td>	70 x 30mm 1x011 9+9 1.66 £5.49 0.45Kg 1x012 12+12 1.25 $+$ D & p £1.10 18% 1x014 18+18 0.83 $+$ VAT £0.99 TOTAL £7.58 110 x 40mm 5x012 22+22 0.88 TOTAL £7.58 Regulation 50 VA 2x010 6+6 4.16 5x017 5x017 10 x 40mm 2x012 12+12 2.08 For AL £7.58 5x016 70 9 Kg 2x012 12+12 2.08 For AL £1.12 5x028 13% 2x014 18+18 1.38 + D & D £1.12 5x029 2x017 30+30 0.83 - YAT £1.12 10 x 45mm 5x029 2x017 30+30 0.83 - YAT £1.12 110 x 45mm 6x016 2x028 10 0.45 - YAT £1.12 110 x 45mm 6x015 70% 30mm 3x011 18+18 2.26 6x016 6x016 90 x 30mm 3x013 15+15 2.66 6x016 6x015 70% 3x010 22+22 1.81 + VAT £1.26 <td>70 x 30mm 1x011 9+9 1.66 £5.49 0.45kg 1x012 12+12 1.25 £5.49 18% 1x013 15+15 1.00 + p&p.1.01 1.0x40mm 5x011 18% 1x015 22+22 0.68 TOTAL £7.58 Regulation 5x016 5x017 18% 1x017 30+30 0.50 5x016 5x016 5x017 0.9kg 2x012 12+12 2.08 £6.13 5x028 5x029 13% 2x014 18+18 1.88 ± pap £1.35 5x028 5x029 2x017 30+30 0.83 ± DA p £1.35 5x028 5x029 5x029 2x012 2x012 12+12 2.33 £0.6.66 6x018 6x018 6x018 6x018 6x018 6x018 6x018 6x025 6x030 6x018 6x025 6x032 6x028 6x022 6x032 6x028 6x028 6x022 6x032 6x028 6x028</td> <td>70 x 30mm 1x011 0.45Kg 1x012 Regulation 1x011 18% 1x012 1x011 1x011 1x011 0.9Kg 2x012 Regulation 2x011 1.3% 2x012 2x022 2x032 80 VA 3x010 1Kg 3x011 1Kg 3x011 12% 3x01 12% 3x0</td> <td>9+9 12+12 15+15 18+18 22+22 25+25 30+30</td> <td>1.25 1.00 0.83 0.68</td> <td>+ p&p£1.10</td> <td></td> <td></td> <td></td>	70 x 30mm 1x011 9+9 1.66 £5.49 0.45kg 1x012 12+12 1.25 £5.49 18% 1x013 15+15 1.00 + p&p.1.01 1.0x40mm 5x011 18% 1x015 22+22 0.68 TOTAL £7.58 Regulation 5x016 5x017 18% 1x017 30+30 0.50 5x016 5x016 5x017 0.9kg 2x012 12+12 2.08 £6.13 5x028 5x029 13% 2x014 18+18 1.88 ± pap £1.35 5x028 5x029 2x017 30+30 0.83 ± DA p £1.35 5x028 5x029 5x029 2x012 2x012 12+12 2.33 £0.6.66 6x018 6x018 6x018 6x018 6x018 6x018 6x018 6x025 6x030 6x018 6x025 6x032 6x028 6x022 6x032 6x028 6x028 6x022 6x032 6x028	70 x 30mm 1x011 0.45Kg 1x012 Regulation 1x011 18% 1x012 1x011 1x011 1x011 0.9Kg 2x012 Regulation 2x011 1.3% 2x012 2x022 2x032 80 VA 3x010 1Kg 3x011 1Kg 3x011 12% 3x01 12% 3x0	9+9 12+12 15+15 18+18 22+22 25+25 30+30	1.25 1.00 0.83 0.68	+ p&p£1.10			
Regulation 18% 1.013 1.013 1.014 1.015 1.014 1.015 1.015 1.015 1.015 1.015 1.016 1.017	$\begin{array}{c c c c c c c c c c c c c c c c c c c $	$\begin{array}{c c c c c c c c c c c c c c c c c c c $	$\begin{array}{c} \begin{array}{c} 1 & 1 & 0 & 1 \\ 1 & 1 & 0 & 1 \\ 1 & 1 & 0 & 1 \\ 1 & 1 & 0 & 1 \\ 1 & 1 & 0 & 1 \\ 1 & 1 & 0 & 1 \\ 1 & 1 & 0 & 1 \\ 1 & 1 & 0 & 1 \\ 1 & 1 & 0 & 1 \\ 1 & 0 & 1 & 0 & 0 & 1 \\ 1 & 0 & 1 & 0 & 0 & 1 \\ 1 & 0 & 1 & 0 & 0 & 1 \\ 1 & 0 & 1 & 0 & 0 & 1 \\ 1 & 0 & 1 & 0 & 0 & 1 \\ 1 & 0 & 1 & 0 & 0 & 0 \\ 1 & 0 & 1 & 0 & 0 & 0 \\ 1 & 0 & 1 & 0 & 0 & 0 \\ 1 & 0 & 0 & 0 $	Regulation 1x012 18% 1x014 1011 1x014 1x014 1x014 1x014 1x014 1x014 1x014 1x014 1x014 1x014 1x014 1x017 2x010 0.9Kg 2x011 1x04 2x011 2x012 2x011 2x014 2x011 2x017 2x012 2x012 2x021 2x012 2x021 2x014 2x011 2x012 2x021 2x014 2x011 2x015 2x012 2x021 2x021 2x014 2x011 2x021 2x021 2x021 2x021 2x021 2x021 2x021 2x021 2x021 2x021 2x021 3x011 3x021 3x021 3x033 3x033 12% 3x011 3x021 <td>15+15 18+18 22+22 25+25 30+30</td> <td>1.00 0.83 0.68</td> <td>+ p&p£1.10</td> <td></td> <td></td> <td></td>	15+15 18+18 22+22 25+25 30+30	1.00 0.83 0.68	+ p&p£1.10			
18% 18014 18+18 013 +VATE0.99 Regulation 5x015 18% 1x015 22+22 0.68 TOTAL £7.58 8% 5x015 50 VA 2x010 6+6 4.16 8% 5x015 50 VA 2x010 6+6 4.16 5x014 5x015 60 VA 2x012 12+12 2.08 5x028 5x028 13% 2x013 15+15 1.66 E6.13 5x028 2x016 25+25 1.00 +VATE1.12 707AL £8.60 5x028 2x017 30+30 0.83 TOTAL £8.60 5x028 5x028 2x018 25+25 1.00 +VATE1.12 7% 6x013 2x029 220 0.22 2x030 240 0.20 10x 45mm 6x013 2x030 240 0.20 22Kig 6x016 6x025 3x011 9+9 4.44 6x026 6x025 6x025 12% 3x015 22+22 1.81 +VATE1.26 6x026 3x016 25+25 1.60 <td< th=""><td>18% 18% 18% 18% 18% 18% 18% 18% 18% 18% 18% 18% 1014 18% 1014 18% 1015 22+22 0.68 TOTAL £7.58 Regulation 500 tx 1017 30+30 0.50 500 tx 1017 30+30 0.50 500 tx 1017 1019 10111 10111 10111 1011</td><td>18% 18% 18% 18% 18% 18% 18% 18% 18% 18% 18% 18% 1014 18% 1014 18% 1015 22+22 0.68 TOTAL £7.58 Regulation 500 tx 1017 30+30 0.50 500 tx 1017 30+30 0.50 500 tx 1017 1019 10111 10111 10111 1011</td><td>18% 1014 18+18 0.83 +VATE0.99 Regulation Sx014 1016 22+22 0.88 TOTALE7.58 Regulation Sx015 50 vA 2x010 6+6 4.16 Sx017 Sx018 0.9Kg 2x012 12+12 2.08 For ALE7.58 Sx016 13% 2x012 12+12 2.08 For ALE7.58 Sx028 13% 2x012 12+12 2.08 For ALE7.58 Sx028 13% 2x014 18+18 1.38 E6.13 Sx029 2x017 30+30 0.83 TOTAL E7.58 PAPE1.35 13% 2x012 12+12 3.33 PAPE1.72 2x030 240 0.20 PAPE1.72 Sx018 Sx028 12% 3x011 9+9 4.44 Regulation Sx015 Sx025 3x012 12+12 3.33 For ALE7.28 Sx028 Sx028</td><td>18% 1011 18% 1011 1x011 1x011 1x011 1x011 1x011 1x011 1x011 1x011 1x011 1x011 1x011 1x01 2x01</td><td>18+18 22+22 25+25 30+30</td><td>0.83</td><td>+ Paper 10</td><td>1.8Kg</td><td>5x012</td><td></td></td<>	18% 18% 18% 18% 18% 18% 18% 18% 18% 18% 18% 18% 1014 18% 1014 18% 1015 22+22 0.68 TOTAL £7.58 Regulation 500 tx 1017 30+30 0.50 500 tx 1017 30+30 0.50 500 tx 1017 1019 10111 10111 10111 1011	18% 18% 18% 18% 18% 18% 18% 18% 18% 18% 18% 18% 1014 18% 1014 18% 1015 22+22 0.68 TOTAL £7.58 Regulation 500 tx 1017 30+30 0.50 500 tx 1017 30+30 0.50 500 tx 1017 1019 10111 10111 10111 1011	18% 1014 18+18 0.83 +VATE0.99 Regulation Sx014 1016 22+22 0.88 TOTALE7.58 Regulation Sx015 50 vA 2x010 6+6 4.16 Sx017 Sx018 0.9Kg 2x012 12+12 2.08 For ALE7.58 Sx016 13% 2x012 12+12 2.08 For ALE7.58 Sx028 13% 2x012 12+12 2.08 For ALE7.58 Sx028 13% 2x014 18+18 1.38 E6.13 Sx029 2x017 30+30 0.83 TOTAL E7.58 PAPE1.35 13% 2x012 12+12 3.33 PAPE1.72 2x030 240 0.20 PAPE1.72 Sx018 Sx028 12% 3x011 9+9 4.44 Regulation Sx015 Sx025 3x012 12+12 3.33 For ALE7.28 Sx028	18% 1011 18% 1011 1x011 1x011 1x011 1x011 1x011 1x011 1x011 1x011 1x011 1x011 1x011 1x01 2x01	18+18 22+22 25+25 30+30	0.83	+ Paper 10	1.8Kg	5x012	
80 1x015 22+22 0.68 TOTAL £7.58 8% 5x016 1x017 30+30 0.50 5x016 5x016 5x016 50 VA 2x010 6+6 4.16 5x026 5x028 0.9kg 2x012 12+12 2.08 5x028 5x028 5x029 13% 2x014 18+18 1.38 + p & p & f.135 5x029 5x020 2x015 22+22 1.13 + p & p & f.135 5x029 5x029 2x015 22+22 1.13 + p & p & f.135 5x029 5x020 2x012 2x03 240 0.20 22Kg 6x011 2x029 220 0.22 2x03 240 0.20 80 vA 3x010 6+6 6.64 6x025 6x016 90 x 30mm 3x011 19+9 4.44 10x 45m 6x026 12% 3x016 25+25 1.60 TOTAL £9.64 6x025 3x017 30+30			$ \begin{array}{c} 1000 \\ 1001 \\ 1001 \\ 1001 \\ 1001 \\ 1001 \\ 2003 \\ 3003 \\ 0.9Kg \\ 2001 \\ 2001 \\ 2002 \\ 2002 \\ 2001 \\ 2002 \\ 200 \\ 2002 \\ 200 \\ 2002 \\ 200 \\ 2002 \\ 200 \\ 2002 \\ 200 \\ 20$	10016 10	22+22 25+25 30+30	0.68	+ VA1 LU.99			
1x016 25+25 0.60 5x016 1x017 30+30 0.50 5x017 50 vA 2x010 6+6 4.16 80 x35mm 2x012 12+12 2.08 Regulation 2x015 22+22 1.13 + p8 p £1.35 2x016 25+25 1.00 + VAT£1.12 2x03 2x017 30+30 0.83 TOTAL £8.60 100 x45 2x028 110 0.45 2.245 2.046 2x028 110 0.45 2.028 6x012 2x030 240 0.20 100 x45mm 6x013 2x030 3x010 6+6 6.64 6x014 90 x 30mm 3x011 9+9 4.44 6x015 7%0 6x014 8+18 2.22 + p8 p E1.72 6x033 3x014 18+18 2.22 + p8 p E1.72 6x033 6x028 3x016 25+25 1.60 TOTAL £9.64 6x028 6x028 3x017 30+30 0.33 3x028 100 6x033 6x028 <tr< th=""><td>$\begin{array}{c ccccccccccccccccccccccccccccccccccc$</td><td>$\begin{array}{c ccccccccccccccccccccccccccccccccccc$</td><td>$\begin{array}{c ccccccccccccccccccccccccccccccccccc$</td><td>1x01i 1x01i 1x01i 0.9Kg 2x01i 0.9Kg 2x01i 13% 2x01i 2x01i 2x01i 2x02i 2x02i 2x02i 2x02i 2x03i 80 VA 3x01i 90 x 30mm 3x01i 1Kg 3x01i 3x01i 12% 3x01i 3x01i 12% 3x01i 12% 3x01i 3x01i 3x01i 3x02i 3x02i 3x02i 12% 3x01i 12% 3x01i 13% 3x01i 1</td><td>25+25 30+30</td><td></td><td>TOTAL £7.58</td><td>8%</td><td>5x015</td><td></td></tr<>	$ \begin{array}{c ccccccccccccccccccccccccccccccccccc$	$ \begin{array}{c ccccccccccccccccccccccccccccccccccc$	$ \begin{array}{c ccccccccccccccccccccccccccccccccccc$	1x01i 1x01i 1x01i 0.9Kg 2x01i 0.9Kg 2x01i 13% 2x01i 2x01i 2x01i 2x02i 2x02i 2x02i 2x02i 2x03i 80 VA 3x01i 90 x 30mm 3x01i 1Kg 3x01i 3x01i 12% 3x01i 3x01i 12% 3x01i 12% 3x01i 3x01i 3x01i 3x02i 3x02i 3x02i 12% 3x01i 12% 3x01i 13% 3x01i 1	25+25 30+30		TOTAL £7.58	8%	5x015	
1x017 30+30 0.50 50 VA 2x010 6+6 4.16 80 x3 5mm 2x011 19+9 2.77 0.9kg 2x011 19+9 2.77 13% 2x013 15+15 1.66 5x028 13% 2x014 18+18 1.38 +p&p.fl.35 2x015 22+22 1.3 +p&p.fl.35 5x028 2x028 10 0.45 2x029 220 0.22 2x029 220 0.22 2x03 240 0.20 80 vA 3x010 6+6 6.64 6x018 6x016 90 x 30mm 3x011 9+9 4.44 Regulation 6x016 110 x 45mm 6x017 6x016 6x025 6x017 6x026 3x011 9+9 4.44 6x025 6x025 6x025 6x025 12% 3x015 2:2:22 1.3 +PA p.E1.72 6x030 6x028 3x012 12+12 3.33 \$x028 10 0.72 6x028 6x028 3x017			$ \begin{array}{cccccccccccccccccccccccccccccccccccc$	50 VA 2x010 80 x 35mm 2x011 0.9Kg 2x012 13% 2x017 2x011 2x011 2x011 2x011 2x022 2x022 2x022 2x023 80 VA 3x010 90 x 30mm 3x011 1Kg 3x012 3x011 1Kg 3x012 3x011 3x011 3x02	30+30	0.60			5x016	
50 VA 80 x 35mm 2x010 6+6 4.16 5x028 0.9Kg 2x011 9+9 2.77 5x028 13% 2x013 15+15 1.66 \$£029 2x015 22+22 1.13 +p & p & f.135 5x028 2x015 22+22 1.13 +p & p & f.135 5x028 2x015 22+22 1.13 +p & p & f.135 110 x 45m 5x030 2x029 220 0.22 2x030 240 0.20 2x8 g 6x015 90 x 30mm 3x010 6+8 6.64 6x025 6x016 6x016 90 x 30mx 3x011 9+9 4.44 1Kg 3x015 22+22 1.81 +VXE1.26 6x033 90 x 30mx 3x015 22+22 1.81 +VXE1.26 6x025 6x025 3x016 25+25 1.60 TOTAL £9.64 6x026 6x028 3x028 10 0.72 3x030 2.40 0.33 6x026 6x028				80 x 35mm 2x011 Regulation 2x013 13% 2x014 2x014 2x014 2x017 2x022 2x030 80 VA 3x010 90 x 30mm 3x011 1Kg 3x012 Regulation 3x011 12% 3x014 3x011 3x021 3x022 3x030 Reported to the format of the for	6+6					
80 x 35mm 2x011 9+9 2.77 0.9Kg 2x012 12+12 2.08 80 x35mm 2x013 15+15 1.66 £6.13 13% 2x014 18+18 1.36 £6.13 2x015 22+22 1.13 + p.8 p.E1.35 ± VAT E1.12 2x028 100 0.45 ± VAT E1.12 2.28 2x030 240 0.20 222 200 0.22 2x030 240 0.20 7% 6x014 Regulation 3x011 9+9 4.44 2.8Kg 6x021 1Xg 3x012 12+12 3.33 £6.66 6x025 12% 3x014 18+18 2.22 + p.8 p.E1.72 6x033 3x015 22+22 1.81 + VAT E1.26 6x028 6x029 3x016 25+25 1.60 TOTAL £9.64 6x028 6x030 3x028 110 0.72 3x030 240 0.33 6x029 3	$\begin{array}{cccccccccccccccccccccccccccccccccccc$	$\begin{array}{cccccccccccccccccccccccccccccccccccc$	$\begin{array}{c} \begin{array}{c} \text{Solution} \\ So$	80 x 35mm 2x011 Regulation 2x013 13% 2x014 2x014 2x014 2x017 2x022 2x030 80 VA 3x010 90 x 30mm 3x011 1Kg 3x012 Regulation 3x011 12% 3x014 3x011 3x021 3x022 3x030 Republic of ILP to ILP toroida guivalents, and are PORTANT: Regulation flage to obtain off Iladd wr 110V primary insy wr 220V primary (Ei pr 240V primary (U		4.16				
0.9kg 2012 12+12 2.08 5x029 Regulation 2x013 15+15 1.66 £6.13 13% 2x014 18+18 1.38 + p&p.p1.35 2x015 22+22 1.13 + p&p.p1.35 2x016 25+25 1.00 +VATP1.12 2x029 220 0.22 2x030 240 0.20 2x029 220 0.22 2x030 240 0.20 80 vA 3x010 6+6 664 6k011 Regulation 5x015 12% 3x011 9+9 4.44 6k016 6x025 12% 3x011 9+4.44 6k028 6x025 6x016 12% 3x011 18+15 2.66 6x025 6x025 3x012 12+12 3.3 866.66 6x0225 6x028 3x012 22+22 1.81 +VXE1.26 6x028 6x028 3x016 25+25 1.60 1.72 6x030 6x028	BOX 30mm 2012 12+12 208 5x029 Regulation 2x013 15+15 1.66 5x030 13% 2x014 18+18 1.38 + pk p E1.35 2x015 22+22 1.13 + pk p E1.35 2x016 25+25 1.00 + VX FE1.12 2x017 30+30 0.83 TOTAL E8.60 2x029 220 0.22 2x030 240 0.20 2x030 240 0.20 2x65 100 + X4 FE1.12 12% 3x010 6+6 6.64 6x014 Regulation 6x015 90 x 30mm 3x011 9+9 4.44 1Kg 3x015 22.2Kg 6x014 12% 3x015 22+22 1.81 + VX FE1.26 6x033 6x026 3x016 25+25 1.60 TOTAL E9.64 6x028 6x029 6x033 3x030 240 0.33 15 2.66 6x029 6x030 3x030 240 0.33<	BOX 30mm 2012 12+12 208 5x029 Regulation 2x013 15+15 1.66 5x030 13% 2x014 18+18 1.38 + pk p E1.35 2x015 22+22 1.13 + pk p E1.35 2x016 25+25 1.00 + VX FE1.12 2x017 30+30 0.83 TOTAL E8.60 2x029 220 0.22 2x030 240 0.20 2x030 240 0.20 2x65 100 + X4 FE1.12 3x010 6+6 6.64 6x014 Regulation 6x015 90 x 30mm 3x011 9+9 4.44 1Kg sx011 6x016 12% 3x015 22+22 1.81 + VX FE1.26 6x033 3x017 3x015 22+22 1.81 + VX FE1.26 6x0326 3x028 110 0.72 3x030 240 0.33 6x024 3x030 240 0.33 1240 133 3x030 133 <td>$\begin{array}{c} \begin{array}{c} 0.9 \text{Ng} \\ 20012 & 2012 & 12+12 & 208 \\ \text{Regulation} \\ 13\% & 2013 & 15+15 & 1.66 \\ 13\% & 2014 & 18+18 & 1.38 & + \text{PApE1.35} \\ 2015 & 22+22 & 1.13 & + \text{PApE1.35} \\ 2015 & 22+22 & 1.00 & + \text{VxE1.12} \\ 2017 & 30+30 & 0.83 & \text{TOTAL E8.60} \\ \hline 2029 & 200 & 0.22 & \text{TOTAL E8.60} \\ \hline 80 \text{ va} & 30010 & 6+6 & 6.64 \\ 1\text{ Mg} & 3012 & 12+12 & 3.33 \\ \text{Regulation} & 3011 & 9+9 & 4.44 \\ 1\text{ Kg} & 3012 & 12+12 & 3.33 \\ 3015 & 22+22 & 1.61 & + \text{VAE1.26} \\ 3016 & 25+25 & 1.60 & \text{TOTAL E9.64} \\ \hline 80 \text{ va} & 3013 & 6+5 & 6.64 \\ 3025 & 3016 & 25+25 & 1.60 \\ 3016 & 25+25 & 1.60 & \text{TOTAL E9.64} \\ \hline 80 \text{ va} & 3013 & 6+5 & 5.6 \\ 3028 & 110 & 0.72 \\ 3029 & 220 & 0.36 \\ 3030 & 240 & 0.33 \\ \hline \end{array}$</td> <td>0.9kg 20017 Regulation 2x01 13% 2x014 2x014 2x014 2x017 2x027 2x027 2x027 2x027 2x027 2x027 2x027 2x037 80 VA 3x011 90 x 30mm 3x011 1Kg 3x017 3x011 3x01</td> <td></td> <td>2.10</td> <td></td> <td>1</td> <td>5x028</td> <td></td>	$ \begin{array}{c} \begin{array}{c} 0.9 \text{Ng} \\ 20012 & 2012 & 12+12 & 208 \\ \text{Regulation} \\ 13\% & 2013 & 15+15 & 1.66 \\ 13\% & 2014 & 18+18 & 1.38 & + \text{PApE1.35} \\ 2015 & 22+22 & 1.13 & + \text{PApE1.35} \\ 2015 & 22+22 & 1.00 & + \text{VxE1.12} \\ 2017 & 30+30 & 0.83 & \text{TOTAL E8.60} \\ \hline 2029 & 200 & 0.22 & \text{TOTAL E8.60} \\ \hline 80 \text{ va} & 30010 & 6+6 & 6.64 \\ 1\text{ Mg} & 3012 & 12+12 & 3.33 \\ \text{Regulation} & 3011 & 9+9 & 4.44 \\ 1\text{ Kg} & 3012 & 12+12 & 3.33 \\ 3015 & 22+22 & 1.61 & + \text{VAE1.26} \\ 3016 & 25+25 & 1.60 & \text{TOTAL E9.64} \\ \hline 80 \text{ va} & 3013 & 6+5 & 6.64 \\ 3025 & 3016 & 25+25 & 1.60 \\ 3016 & 25+25 & 1.60 & \text{TOTAL E9.64} \\ \hline 80 \text{ va} & 3013 & 6+5 & 5.6 \\ 3028 & 110 & 0.72 \\ 3029 & 220 & 0.36 \\ 3030 & 240 & 0.33 \\ \hline \end{array} $	0.9kg 20017 Regulation 2x01 13% 2x014 2x014 2x014 2x017 2x027 2x027 2x027 2x027 2x027 2x027 2x027 2x037 80 VA 3x011 90 x 30mm 3x011 1Kg 3x017 3x011 3x01		2.10		1	5x028	
Regulation 13% 2x013 2x014 2x015 2x015 2x016 2x022 15+15 1x06 2x022 1x0 2x024 2x025 1x0 2x024 1x0 2x024 1x0 2x024 1x0 2x022 1x0 2x012 1x0 2x012 1x0 2x012 1x0 2x012 1x0 2x012 1x0 2x012 1x0 2x012 1x0 2x014 1x0 4x4 4x4 1x0 6x012 1x9 3x014 1x+18 2x22 2x02 1x1 2x42 1x0 2x022 1x0 3x014 1x+18 2x24 2x017 6x023 6x023 3x015 2x+22 1x1 3x014 1x+18 2x24 2x22 1x1 2x42 6x023 6x023 3x015 2x+22 1x1 3x029 1x0 2x22 1x1 3x029 6x023 6x023 3x029 2x0 3x030 2x40 0.33 1x1 3x029 1x1 3x029 </th <td>Regulation 13% 2x013 2x014 15+15 12+25 1.66 1.00 2x016 \$C6.13 13, + pApE1.35 2x016 5x030 2x016 25+25 1.00 2x028 + pApE1.35 + VATE1.12 2x030 225 VA 2x029 6x012 110 x 45mm 6x013 2x029 220 0.22 2x030 240 0.20 80 VA 90 x 30mm 3x011 9+9 4.44 1Kg 1.86 3x012 12+12 3.33 2x018 \$C6.666 6x016 110 x 45mm 6x013 5x030 2.2Kg 6x014 6x016 6x016 12% 3x010 6+6 6.64 6x015 6x016 6x016 12% 3x011 5+15 2.66 3x017 + pApE1.72 3x028 + 0.02.6 6x028 6x028 3x012 22+22 1.81 + VATE1.26 4x028 6x028 6x028 3x017 30+30 1.33 3x028 10 0.72 3x029 20 0.36 PDRTANT Regulation - All voltages queted are FULL LOAD. Pease add regulation ligure to seconda tage to obtain off load voltage. FUE providal transformers 110V primary insert "0" in place of "X" in type number. r r 220V primary (UK) insert "2" in place of "X" in type number. r r add regulation ligure to seconda tage to obtain off load voltage.</td> <td>Regulation 13% 2x013 2x014 15+15 12+25 1.66 1.00 2x016 \$C6.13 13, + pApE1.35 2x016 5x030 2x016 25+25 1.00 2x028 + pApE1.35 + VATE1.12 2x030 225 VA 2x029 6x012 110 x 45mm 6x013 2x029 220 0.22 2x030 240 0.20 80 VA 90 x 30mm 3x011 9+9 4.44 1Kg 1.86 3x012 12+12 3.33 2x018 \$C6.666 6x016 110 x 45mm 6x013 5x030 2.2Kg 6x014 6x016 6x016 12% 3x010 6+6 6.64 6x015 6x016 6x016 12% 3x011 5+15 2.66 3x017 + pApE1.72 3x028 + 0.02.6 6x028 6x028 3x012 22+22 1.81 + VATE1.26 4x028 6x028 6x028 3x017 30+30 1.33 3x028 10 0.72 3x029 20 0.36 PDRTANT Regulation - All voltages queted are FULL LOAD. Pease add regulation ligure to seconda tage to obtain off load voltage. FUE providal transformers 110V primary insert "0" in place of "X" in type number. r r 220V primary (UK) insert "2" in place of "X" in type number. r r add regulation ligure to seconda tage to obtain off load voltage.</td> <td>Regulation 13% 2x013 15+15 1.66 2x014 18+18 1.38 1.88 FB & E6.13 FB & E6.13 13% 2x016 25+25 1.00 2x028 +VATE1.12 10 x 45mm 225 vA 6x012 110 x 45mm 2x029 220 0.22 2x030 240 0.20 10 x 45mm 6x014 Regulation 80 vA 90 x 30mm 3x010 6+6 6.64 90 x 30mm 5x013 15+15 2.66 12% 3x014 18+18 2.22 + bAp E1.72 4x015 + bAp E1.72 2x029 6x016 6x015 12% 3x014 18+18 2.22 + bAp E1.72 4x015 + bAp E1.72 4x025 6x028 6x028 12% 3x014 18+18 2.22 + bAp E1.72 5x016 + bAp E1.72 4x025 6x028 6x030 3x017 30+30 1.33 3x028 110 0.72 3x030 - 240V primaries coded as follows: PORTANT: Regulation - Al voltages quoted are FULL LOAD. Please add regulation figure to seconda tage to obtain off load voltage. - 41 voltage. r1DV primary insert "0" in place of "X" in type number. - 20V primary (Europe) insert "1" in place of "X" in type number. r22V primary (Europe) insert "1" in place of "X" in type number. - 20V primary (Europe) insert "1" in place of "X" in</td> <td>Regulation 2x011 13% 2x011 2x011 2x011 2x011 2x011 2x021 2x021 2x022 2x023 2x023 2x021 2x024 2x021 2x025 2x023 2x021 2x023 2x023 2x023 2x024 2x031 90 x 30mm 3x01 1 12% 3x01 3x021 3x031 3x021 3x031 3x031 3x031 3x021 3x031 3x031 3x031 12% 3x011 3x021 3x031 3x031 3x031 3x031 3x031 3x032 3x031 1LP toroida 1LP toroida uivalents, and are PORTANT: Regulation r220V primary insir r r240V primary (Et r</td> <td></td> <td>2.08</td> <td></td> <td></td> <td>5x029</td> <td></td>	Regulation 13% 2x013 2x014 15+15 12+25 1.66 1.00 2x016 \$C6.13 13, + pApE1.35 2x016 5x030 2x016 25+25 1.00 2x028 + pApE1.35 + VATE1.12 2x030 225 VA 2x029 6x012 110 x 45mm 6x013 2x029 220 0.22 2x030 240 0.20 80 VA 90 x 30mm 3x011 9+9 4.44 1Kg 1.86 3x012 12+12 3.33 2x018 \$C6.666 6x016 110 x 45mm 6x013 5x030 2.2Kg 6x014 6x016 6x016 12% 3x010 6+6 6.64 6x015 6x016 6x016 12% 3x011 5+15 2.66 3x017 + pApE1.72 3x028 + 0.02.6 6x028 6x028 3x012 22+22 1.81 + VATE1.26 4x028 6x028 6x028 3x017 30+30 1.33 3x028 10 0.72 3x029 20 0.36 PDRTANT Regulation - All voltages queted are FULL LOAD. Pease add regulation ligure to seconda tage to obtain off load voltage. FUE providal transformers 110V primary insert "0" in place of "X" in type number. r r 220V primary (UK) insert "2" in place of "X" in type number. r r add regulation ligure to seconda tage to obtain off load voltage.	Regulation 13% 2x013 2x014 15+15 12+25 1.66 1.00 2x016 \$C6.13 13, + pApE1.35 2x016 5x030 2x016 25+25 1.00 2x028 + pApE1.35 + VATE1.12 2x030 225 VA 2x029 6x012 110 x 45mm 6x013 2x029 220 0.22 2x030 240 0.20 80 VA 90 x 30mm 3x011 9+9 4.44 1Kg 1.86 3x012 12+12 3.33 2x018 \$C6.666 6x016 110 x 45mm 6x013 5x030 2.2Kg 6x014 6x016 6x016 12% 3x010 6+6 6.64 6x015 6x016 6x016 12% 3x011 5+15 2.66 3x017 + pApE1.72 3x028 + 0.02.6 6x028 6x028 3x012 22+22 1.81 + VATE1.26 4x028 6x028 6x028 3x017 30+30 1.33 3x028 10 0.72 3x029 20 0.36 PDRTANT Regulation - All voltages queted are FULL LOAD. Pease add regulation ligure to seconda tage to obtain off load voltage. FUE providal transformers 110V primary insert "0" in place of "X" in type number. r r 220V primary (UK) insert "2" in place of "X" in type number. r r add regulation ligure to seconda tage to obtain off load voltage.	Regulation 13% 2x013 15+15 1.66 2x014 18+18 1.38 1.88 FB & E6.13 FB & E6.13 13% 2x016 25+25 1.00 2x028 +VATE1.12 10 x 45mm 225 vA 6x012 110 x 45mm 2x029 220 0.22 2x030 240 0.20 10 x 45mm 6x014 Regulation 80 vA 90 x 30mm 3x010 6+6 6.64 90 x 30mm 5x013 15+15 2.66 12% 3x014 18+18 2.22 + bAp E1.72 4x015 + bAp E1.72 2x029 6x016 6x015 12% 3x014 18+18 2.22 + bAp E1.72 4x015 + bAp E1.72 4x025 6x028 6x028 12% 3x014 18+18 2.22 + bAp E1.72 5x016 + bAp E1.72 4x025 6x028 6x030 3x017 30+30 1.33 3x028 110 0.72 3x030 - 240V primaries coded as follows: PORTANT: Regulation - Al voltages quoted are FULL LOAD. Please add regulation figure to seconda tage to obtain off load voltage. - 41 voltage. r1DV primary insert "0" in place of "X" in type number. - 20V primary (Europe) insert "1" in place of "X" in type number. r22V primary (Europe) insert "1" in place of "X" in type number. - 20V primary (Europe) insert "1" in place of "X" in	Regulation 2x011 13% 2x011 2x011 2x011 2x011 2x011 2x021 2x021 2x022 2x023 2x023 2x021 2x024 2x021 2x025 2x023 2x021 2x023 2x023 2x023 2x024 2x031 90 x 30mm 3x01 1 12% 3x01 3x021 3x031 3x021 3x031 3x031 3x031 3x021 3x031 3x031 3x031 12% 3x011 3x021 3x031 3x031 3x031 3x031 3x031 3x032 3x031 1LP toroida 1LP toroida uivalents, and are PORTANT: Regulation r220V primary insir r r240V primary (Et r		2.08			5x029	
13% 2x011 18+18 1.38 P&p p f 1.35 2x015 22+22 1.3 + P&p f f 1.35 2x016 25+25 1.00 + VAT E1.12 2x028 110 0.45 - VAT E1.12 2x030 220 0.22 - VAT E1.12 - 225 VA 2x030 220 0.22 - 225 - 2017 3v030 240 0.20 - 225 - 2017 80 vA 3x010 6+6 6.64 - 205 110 x 45mm 5x012 - 225 - 205 12% 3x011 9+9 4.44 - 6x016 18g 3x012 12+12 3.33 E6.666 12% 3x014 18+18 2.22 + p & p E1.72 3x015 22+22 1.81 + VAT E1.26 - 6x028 3x016 25+25 1.60 TOTAL £9.64 - 6x028 3x028 110 0.72 - 3x030 - 40 - 6x030 3x029 220 0.36 - 3x030 - 40 - 6x030 3x029 220	13% 2x014 18+18 1.38 + p & p & p 1.35 2x015 22+22 1.3 + p & p & p 1.35 2x017 30+30 0.83 + VAT £1.12 2x028 110 0.45 + VAT £1.12 2x030 2200 0.22 + VAT £1.12 2x030 240 0.20 10 x 45mm 6x013 80 vA 3x010 6+6 6.64 90 x 30mm 3x011 9+9 4.44 80 vA 3x012 12+12 3.33 £6.666 12% 3x014 18+18 2.22 + p & p £1.72 3x015 22+22 1.61 + VAT £1.26 6x023 3x016 25+25 1.60 TOTAL £9.64 6x024 3x028 110 0.72 3x030 240 0.33 ebenefits of ILP toroidal transformers ILP toroidal transformers are only half the weight and height of their laminat uivalents, and are available with 110V, 220V or 240V primaries coded as follows: PORTANT: Regulation — Al voltages quoted are FULL LOAD. Please add regulation figure to secondatage to obtain off load voltage. r 110V primary insert "0" in place of "X	13% 2x014 18+18 1.38 + p & p & p 1.35 2x015 22+22 1.3 + p & p & p 1.35 2x017 30+30 0.83 + VAT £1.12 2x028 110 0.45 + VAT £1.12 2x030 2200 0.22 + VAT £1.12 2x030 240 0.20 10 x 45mm 6x013 80 vA 3x010 6+6 6.64 90 x 30mm 3x011 9+9 4.44 80 vA 3x012 12+12 3.33 £6.666 12% 3x014 18+18 2.22 + p & p £1.72 3x015 22+22 1.61 + VAT £1.26 6x023 3x016 25+25 1.60 TOTAL £9.64 6x024 3x028 110 0.72 3x030 240 0.33 ebenefits of ILP toroidal transformers ILP toroidal transformers are only half the weight and height of their laminat uivalents, and are available with 110V, 220V or 240V primaries coded as follows: PORTANT: Regulation — Al voltages quoted are FULL LOAD. Please add regulation figure to secondatage to obtain off load voltage. r 110V primary insert "0" in place of "X	13% 2x014 18+18 1.38 + PA p E 1.35 2x016 25+25 1.00 + VAT E1.12 2x028 100 0.45 + VAT E1.12 2x030 220 0.22 110 x 45mm 6x013 2x030 220 0.22 22.66 6x014 2x030 2x01 0.20 0.22 22.76 6x014 80 vA 3x010 6+6 6.64 90 x 30mm 3x011 9+9 4.44 90 x 30mm 3x011 9+9 4.44 6x012 6x017. 6x016 12% 3x012 22+22 1.81 + VAT E1.26 6x028 6x028 3x015 22+22 1.81 + VAT E1.26 6x033 6x028 6x029 3x017 30+30 1.33 3x029 220 0.36 6x030 6x030 3x029 220 0.36 3x030 240 0.33 6x030 6x030 ebenefits of ILP toroidal transformers ILP toroidal transformers are only half the weight and height of their laminat 6x030 sto29 2200 0.36 3x030 2	13% 2x01 2x01 2x01 2x02 2x02 2x02 2x03 80 VA 3x01 90 x 30mm 3x01 1Kg 3x01 1Kg 3x01 1Kg 3x01 3x01 3x01 3x01 3x01 3x02 3x02 3x02 3x02 4 benefits of ILP to ILP toroida uivalents, and are PORTANT: Regulation tage to obtain of Ilad r 110V primary ins r 220V primary (Et r 240V primary (U	15+15	1.66	\$6 12			
2x016 25+25 1.00 + VA1 E1.12 2x027 2017 30+30 0.83 TOTAL E8.60 2x028 110 0.45 2.2Kg 6x012 2x029 220 0.22 2.2Kg 6x014 2x030 240 0.20 2.2Kg 6x014 90 x 30mm 3x010 6+6 6.64 9x30mm 6x016 1Kg 3x012 12+12 3.3 £6.666 6x026 6x026 12% 3x014 18+18 2.22 + PApE1.72 6x033 6x026 3x015 22+22 1.81 + VATE1.26 6x026 6x028 3x015 22+22 1.81 + VATE1.26 6x030 6x030 3x028 110 0.72 3x030 240 0.33 6x028 9DRTANT: Regulation - All voltages quoted are full. LOAD. Please add regulation fligure to secondary tage to obtain off load voltages. 9DRTANT: Regulation - All voltages quoted are FULL LOAD. Please add regulation fligure to secondary tage to obtain off load voltage. 710 primary insert "0" in place of "X" in type number. <td>2x016 25+25 1.00 + VALET.12 2x017 30+30 0.83 TOTALE8.60 2x028 110 0.45 110 x 45mm 6x013 2x029 220 0.22 2.2Kg 6x014 2x030 240 0.20 110 x 45mm 6x013 80 vA 3x010 6+6 6.64 90 x 30mm 3x011 9+9 4.44 1Kg 3x013 15+15 2.66 12% 3x014 18+18 2.22 6x016 3x015 22+22 1.81 + VATE1.26 6x028 3x017 30+30 1.33 5x028 6x029 3x017 30+30 1.33 5x029 200 0.36 ax029 220 0.36 6x028 6x030 3x030 240 0.33 6x028 6x030 ax029 220 0.36 6x028 6x030 PDRTANT: Regulation</td> <td>2x016 25+25 1.00 + VALET.12 2x017 30+30 0.83 TOTALE8.60 2x028 110 0.45 110 x 45mm 6x013 2x029 220 0.22 2.2Kg 6x014 2x030 240 0.20 110 x 45mm 6x013 80 vA 3x010 6+6 6.64 90 x 30mm 3x011 9+9 4.44 1Kg 3x013 15+15 2.66 12% 3x014 18+18 2.22 6x016 3x015 22+22 1.81 + VATE1.26 6x028 3x017 30+30 1.33 5x028 6x029 3x017 30+30 1.33 5x029 200 0.36 ax029 220 0.36 6x028 6x030 3x030 240 0.33 6x028 6x030 ax029 220 0.36 6x028 6x030 PDRTANT: Regulation</td> <td>2x016 25+25 1.00 +VALET.12 2x027 20+30 0.83 TOTALE8.60 2x028 110 0.45 110 x 45mm 6x013 2x029 220 0.22 110 x 45mm 6x013 2x030 240 0.20 110 x 45mm 6x013 80 vA 3x010 6+6 6.64 90 x 30mm 3x011 9+9 4.44 90 x 30mm 3x011 1+15 2.66 12% 3x014 1+18 2.22 + p3.p £1.72 3x015 22+22 1.81 + VAT £1.26 6x028 3x016 22+25 1.60 TOTAL £9.64 6x028 3x017 30+30 1.33 3x029 220 0.33 3x029 220 0.33 3x030 240 0.33 PORTANT: Regulation - Al voltages quoted are FULL LOAD. Please add regulation figure to seconda tage to obtain off load voltage. 6x028 r1DV primary insert "0" in place of "X" in type number. r r r 220V primary (Europe) insert "1" in place of "X" in type number. r r r 220V primary (UK) insert "2" in place of "X" in ty</td> <td>2x011 2x022 2x023 2x023 2x023 2x023 2x023 2x024</td> <td>18+18</td> <td>1.38</td> <td>20.13</td> <td></td> <td></td> <td></td>	2x016 25+25 1.00 + VALET.12 2x017 30+30 0.83 TOTALE8.60 2x028 110 0.45 110 x 45mm 6x013 2x029 220 0.22 2.2Kg 6x014 2x030 240 0.20 110 x 45mm 6x013 80 vA 3x010 6+6 6.64 90 x 30mm 3x011 9+9 4.44 1Kg 3x013 15+15 2.66 12% 3x014 18+18 2.22 6x016 3x015 22+22 1.81 + VATE1.26 6x028 3x017 30+30 1.33 5x028 6x029 3x017 30+30 1.33 5x029 200 0.36 ax029 220 0.36 6x028 6x030 3x030 240 0.33 6x028 6x030 ax029 220 0.36 6x028 6x030 PDRTANT: Regulation	2x016 25+25 1.00 + VALET.12 2x017 30+30 0.83 TOTALE8.60 2x028 110 0.45 110 x 45mm 6x013 2x029 220 0.22 2.2Kg 6x014 2x030 240 0.20 110 x 45mm 6x013 80 vA 3x010 6+6 6.64 90 x 30mm 3x011 9+9 4.44 1Kg 3x013 15+15 2.66 12% 3x014 18+18 2.22 6x016 3x015 22+22 1.81 + VATE1.26 6x028 3x017 30+30 1.33 5x028 6x029 3x017 30+30 1.33 5x029 200 0.36 ax029 220 0.36 6x028 6x030 3x030 240 0.33 6x028 6x030 ax029 220 0.36 6x028 6x030 PDRTANT: Regulation	2x016 25+25 1.00 +VALET.12 2x027 20+30 0.83 TOTALE8.60 2x028 110 0.45 110 x 45mm 6x013 2x029 220 0.22 110 x 45mm 6x013 2x030 240 0.20 110 x 45mm 6x013 80 vA 3x010 6+6 6.64 90 x 30mm 3x011 9+9 4.44 90 x 30mm 3x011 1+15 2.66 12% 3x014 1+18 2.22 + p3.p £1.72 3x015 22+22 1.81 + VAT £1.26 6x028 3x016 22+25 1.60 TOTAL £9.64 6x028 3x017 30+30 1.33 3x029 220 0.33 3x029 220 0.33 3x030 240 0.33 PORTANT: Regulation - Al voltages quoted are FULL LOAD. Please add regulation figure to seconda tage to obtain off load voltage. 6x028 r1DV primary insert "0" in place of "X" in type number. r r r 220V primary (Europe) insert "1" in place of "X" in type number. r r r 220V primary (UK) insert "2" in place of "X" in ty	2x011 2x022 2x023 2x023 2x023 2x023 2x023 2x024	18+18	1.38	20.13			
2x017 30-30 0.83 TOTAL E8.60 225 VA 6x013 2x028 10 0.45 110 x 45mm 6x013 2.2Kg 6x013 2x030 240 0.20 2.2Kg 6x013 2.2Kg 6x013 90 x 30mm 3x010 6+6 6.64 6x015 7% 6x016 90 x 30mm 3x011 9+9 4.44 6x025 6x016 6x016 12% 3x014 18+15 2.66 44 6x025 6x025 12% 3x015 22+22 1.81 +VXE1.26 6x028 6x028 3x016 25+25 1.60 TOTAL £9.64 6x028 6x028 3x028 110 0.72 3x029 220 0.36 6x030 3x029 220 0.36 3x030 240 0.33 6x030 ebenefits of ILP toroidal transformers ILP toroidal transformers are only half the weight and height of their laminate uivalents, and are available with 110V, 220V or 240V primaries coded as follows: PORTANT: Regulation	2x017 30+30 0.83 TOTAL £8.60 225 VA 6x013 2x028 110 0.45 110 x 45mm 6x013 2.2Kg m 6x013 2x030 240 0.20 110 x 45mm 6x013 2.2Kg m 6x013 80 VA 3x010 6+6 6.64 Regulation 6x015 7% 6x016 90 x 30mm 3x011 9+9 4.44 6x016 6x016 6x016 12% 3 x012 12+12 3.33 £66.66 6x016 6x016 12% 3 x015 22+22 1.81 +XFE1.26 6x033 6x025 3 x015 22+22 1.81 +VFE1.26 6x033 6x028 3 x016 25+25 1.60 TOTAL £9.64 6x029 6x030 3 x028 110 0.72 3x030 240 0.33 6x029 2 x030 240 0.33 5 5 6x029 6x030 3 x030 240 0.33 5 5 6x029 5 PORTANT: Regulation — All voltages quoted are FULL LOAD. Pease add	2x017 30+30 0.83 TOTAL £8.60 225 VA 6x013 2x028 110 0.45 110 x 45mm 6x013 2.2Kg m 6x013 2x030 240 0.20 110 x 45mm 6x013 2.2Kg m 6x013 80 VA 3x010 6+6 6.64 Regulation 6x015 7% 6x016 90 x 30mm 3x011 9+9 4.44 6x016 6x016 6x016 12% 3 x012 12+12 3.33 £66.66 6x016 6x016 12% 3 x015 22+22 1.81 +XFE1.26 6x033 6x025 3 x015 22+22 1.81 +VFE1.26 6x033 6x028 3 x016 25+25 1.60 TOTAL £9.64 6x029 6x030 3 x028 110 0.72 3x030 240 0.33 6x029 2 x030 240 0.33 5 5 6x029 6x030 3 x030 240 0.33 5 5 6x029 5 PORTANT: Regulation — All voltages quoted are FULL LOAD. Pease add	2x017 30+30 0.83 TOTAL £8.60 225 VA 6x013 2x028 10 0.45 10 x 45mm 6x013 2x030 240 0.20 110 x 45mm 6x013 2x030 240 0.20 110 x 45mm 6x016 80 vA 3x010 6+6 6.64 90 x 30mm 3x011 9+9 4.44 1Kg 3x012 12+12 3.33 80 vA 3x011 9+9 4.44 1Kg 3x015 22+22 1.64 12% 3x016 25+25 1.60 TOTAL £9.64 6x025 3x016 25+25 1.60 TOTAL £9.64 6x028 6x029 3x028 110 0.72 3x030 240 0.33 6x030 2x029 220 0.36 3x030 240 0.33 0x028 6x030 1DV primary insert 0.72 3x030 240 0.33 0x028 6x028 10x 220V primary insert 10.72 10.72 10.72 0.72 0.72 0.72 10V primary insert 10 voltages quoted are FULL LO	2x01 2x022 2x023 2x023 2x024 2x024 2x030 90 x 30mm 3x01 1Kg 3x01 12% 3x01 3x01 3x01 3x01 3x02 3x024 3x034 0 ULP toroida uivalents, and are PORTANT: Regulation tage to obtain off lead r 110V primary ins r 220V primary (Et r 240V primary (U	22+22	1.13	+ p&p£1.35			
2x028 110 0.45 110 x 45mm 6x013 2x030 2x030 0.22 2x030 0.22 2x030 2x030 0.20 0.22 2x030 0.20 80 vA 3x010 6+6 6.64 9x30mm 3x011 9+9 4.44 1xg 3x012 12+12 3.33 \$C6.66 6x026 6x027 12% 3x014 18+18 2.22 + p & p & p f.72 6x033 6x028 3x015 22+22 1.81 + VAT £1.26 6x028 6x028 3x016 25+25 1.60 TOTAL £9.64 6x028 6x030 3x028 110 0.72 3x030 240 0.33 6x030 3x029 220 0.36 3x030 240 0.33 6x030 ax029 220 0.36 3x030 240 0.33 6x030 ax020 proridal transformers ILP toroidal transformers are only half the weight and height of their laminate uivalents, and are available with 110V, 220V or 240V primaries coded as follows: <td>2x028 110 0.45 2x030 220 0.22 2x030 240 0.20 80 vA 3x010 6+6 6.64 90 x 30mm 3x011 9+9 4.44 1kg 3x012 12+12 3.33 Regulation 3x013 15+15 2.66 12% 3x014 18+18 2.22 + PA p £1.72 3x015 25+25 1.60 TOTAL £9.64 6x028 3x016 25+25 1.60 TOTAL £9.64 6x028 3x028 110 0.72 3x030 240 0.33 ebenefits of ILP toroidal transformers ILP toroidal transformers are only half the weight and height of their laminat 6x030 xivalents, and are available with 110V, 220V or 240V primaries coded as follows: PORTANT: Regulation - Al voltages quoted are FULL LOAD. Please add regulation figure to secondatage to obtain off load voltage. r 110V primary insert "0" in place of "X" in type number. r r 220V primary (UK) insert "2" in place of "X" in type number. r r 2400 primary (UK) insert "2" in place of "X" in type number.</td> <td>2x028 110 0.45 2x030 220 0.22 2x030 240 0.20 80 vA 3x010 6+6 6.64 90 x 30mm 3x011 9+9 4.44 1kg 3x012 12+12 3.33 Regulation 3x013 15+15 2.66 12% 3x014 18+18 2.22 + PA p £1.72 3x015 25+25 1.60 TOTAL £9.64 6x028 3x016 25+25 1.60 TOTAL £9.64 6x028 3x028 110 0.72 3x030 240 0.33 ebenefits of ILP toroidal transformers ILP toroidal transformers are only half the weight and height of their laminat 6x030 xivalents, and are available with 110V, 220V or 240V primaries coded as follows: PORTANT: Regulation - Al voltages quoted are FULL LOAD. Please add regulation figure to secondatage to obtain off load voltage. r 110V primary insert "0" in place of "X" in type number. r r 220V primary (UK) insert "2" in place of "X" in type number. r r 2400 primary (UK) insert "2" in place of "X" in type number.</td> <td>2x028 110 0.45 2x029 220 0.22 2x030 2240 0.20 80 vA 3x010 6+6 6.64 90 x 30mm 3x011 9+9 4.44 90 x 30mm 3x012 12+12 3.33 C6.66 12% 3x014 18+18 2.22 + pAp £1.72 3x015 22+22 1.81 + VAT £1.26 6x033 3x016 25+25 1.60 TOTAL £9.64 6x029 3x017 30+30 1.33 3x029 220 0.36 3x029 220 0.33 ebenefits of ILP toroidal transformers ILP toroidal transformers are only half the weight and height of their laminat uivalents. and are available with 110V. 220V or 240V primaries coded as follows: PPORTANT: Regulation – All voltages PORTANT: Regulation – All voltages quotage of "X" in type number. r 220V primary (Europe) insert "0" in place of "X" in type number. r 220V primary (Europe) insert "1" in place of "X" in type number. rso available at Electrovalue, Maplin, Technomatic and Barrie Electronic</td> <td>2:022 2:030 90 x 300m 3:001 1Kg 3:012 12% 3:011 3:011 3:011 3:011 3:012 3:0210</td> <td></td> <td></td> <td></td> <td>225 VA</td> <td>6x012</td> <td></td>	2x028 110 0.45 2x030 220 0.22 2x030 240 0.20 80 vA 3x010 6+6 6.64 90 x 30mm 3x011 9+9 4.44 1kg 3x012 12+12 3.33 Regulation 3x013 15+15 2.66 12% 3x014 18+18 2.22 + PA p £1.72 3x015 25+25 1.60 TOTAL £9.64 6x028 3x016 25+25 1.60 TOTAL £9.64 6x028 3x028 110 0.72 3x030 240 0.33 ebenefits of ILP toroidal transformers ILP toroidal transformers are only half the weight and height of their laminat 6x030 xivalents, and are available with 110V, 220V or 240V primaries coded as follows: PORTANT: Regulation - Al voltages quoted are FULL LOAD. Please add regulation figure to secondatage to obtain off load voltage. r 110V primary insert "0" in place of "X" in type number. r r 220V primary (UK) insert "2" in place of "X" in type number. r r 2400 primary (UK) insert "2" in place of "X" in type number.	2x028 110 0.45 2x030 220 0.22 2x030 240 0.20 80 vA 3x010 6+6 6.64 90 x 30mm 3x011 9+9 4.44 1kg 3x012 12+12 3.33 Regulation 3x013 15+15 2.66 12% 3x014 18+18 2.22 + PA p £1.72 3x015 25+25 1.60 TOTAL £9.64 6x028 3x016 25+25 1.60 TOTAL £9.64 6x028 3x028 110 0.72 3x030 240 0.33 ebenefits of ILP toroidal transformers ILP toroidal transformers are only half the weight and height of their laminat 6x030 xivalents, and are available with 110V, 220V or 240V primaries coded as follows: PORTANT: Regulation - Al voltages quoted are FULL LOAD. Please add regulation figure to secondatage to obtain off load voltage. r 110V primary insert "0" in place of "X" in type number. r r 220V primary (UK) insert "2" in place of "X" in type number. r r 2400 primary (UK) insert "2" in place of "X" in type number.	2x028 110 0.45 2x029 220 0.22 2x030 2240 0.20 80 vA 3x010 6+6 6.64 90 x 30mm 3x011 9+9 4.44 90 x 30mm 3x012 12+12 3.33 C6.66 12% 3x014 18+18 2.22 + pAp £1.72 3x015 22+22 1.81 + VAT £1.26 6x033 3x016 25+25 1.60 TOTAL £9.64 6x029 3x017 30+30 1.33 3x029 220 0.36 3x029 220 0.33 ebenefits of ILP toroidal transformers ILP toroidal transformers are only half the weight and height of their laminat uivalents. and are available with 110V. 220V or 240V primaries coded as follows: PPORTANT: Regulation – All voltages PORTANT: Regulation – All voltages quotage of "X" in type number. r 220V primary (Europe) insert "0" in place of "X" in type number. r 220V primary (Europe) insert "1" in place of "X" in type number. rso available at Electrovalue, Maplin, Technomatic and Barrie Electronic	2:022 2:030 90 x 300m 3:001 1Kg 3:012 12% 3:011 3:011 3:011 3:011 3:012 3:0210				225 VA	6x012	
2x029 220 0.22 2.2Kg 6x015 80 va 3x010 6+6 6.64 Regulation 6x015 90 x 30mm 3x011 9+9 4.44 Regulation 6x017 1Kg 3x012 12+12 3.33 £6.666 6x017 6x018 1Kg 3x013 15+15 2.66 + p&p.E1.72 6x038 6x028 3x016 25+25 1.60 TOTAL £9.64 6x028 6x028 6x029 3x017 30+30 2.20 0.36 3x030 240 0.33 ebenefits of ILP toroidal transformers ILP toroidal transformers are only half the weight and height of their laminate uivalents, and are available with 110V. 220V or 240V primarise coded as follows: PORTANT: Regulation — All voltages quoted are FULL LOAD. Please add regulation figure to secondary tage to obtain off load voltage. r 10V primary insert "0" in place of "X" in type number. r r20V primary (Europe) insert "1" in place of "X" in type number. r r 20V primary (UK) insert "2" in place of "X" in type number. "10V primary (UK) insert "2" in place of "X" in type number. r "10V primary (UK) insert "2" in place of	2x029 220 0.22 2x030 240 0.20 80 vA 3x010 6+6 6.64 90 x 30mm 3x011 9+9 4.44 1Kg 3x012 12+12 3.33 \$£6.66 12% 3x015 25+25 1.60 TOTAL £9.64 3x017 30+30 1.33 3x030 240 0.33 e benefits of ILP toroidal transformers ILP toroidal transformers are only half the weight and height of their laminat 6x029 12% 3x030 240 0.33 240 0.33 e benefits of ILP toroidal transformers ILP toroidal transformers are only half the weight and height of their laminat uivalents. and are available with 110V. 220V or 240V primaries coded as follows: PORTANT: Regulation — All voltages quoted are FULL LOAD. Please add regulation figure to secondatage to obtain off load voltage. r 110V primary insert "0" in place of "X" in type number. r 220V primary (UK) insert "2" in place of "X" in type number. r 240V primary (UK) insert "2" in place of "X" in type number. rs oavailable at Electrovalue, Maplin, Technomatic and Barrie Electronoid <td>2x029 220 0.22 2x030 240 0.20 80 vA 3x010 6+6 6.64 90 x 30mm 3x011 9+9 4.44 1Kg 3x012 12+12 3.33 \$£6.66 12% 3x015 25+25 1.60 TOTAL £9.64 3x017 30+30 1.33 3x030 240 0.33 e benefits of ILP toroidal transformers ILP toroidal transformers are only half the weight and height of their laminat 6x029 12% 3x030 240 0.33 240 0.33 e benefits of ILP toroidal transformers ILP toroidal transformers are only half the weight and height of their laminat uivalents. and are available with 110V. 220V or 240V primaries coded as follows: PORTANT: Regulation — All voltages quoted are FULL LOAD. Please add regulation figure to secondatage to obtain off load voltage. r 110V primary insert "0" in place of "X" in type number. r 220V primary (UK) insert "2" in place of "X" in type number. r 240V primary (UK) insert "2" in place of "X" in type number. rs oavailable at Electrovalue, Maplin, Technomatic and Barrie Electronoid <td>2x029 220 0.22 2x030 240 0.20 80 vA 3x010 6+6 6.64 90 x 30mm 3x011 9+9 4.44 1Kg 3x012 12+12 3.33 £6.66 80 vA xx013 15+15 2.66 + pAp E1.72 1Kg 3x014 18+18 2.22 + pAp E1.72 6x033 12% 3x016 25+25 1.60 TOTAL E9.64 6x029 3x028 110 0.72 3x030 240 0.33 x028 10 0.72 3x030 240 0.33 x0302 240 0.33 240 0.34 x0302 240 0.33 240 0.34 x0302 240 0.33 240 260 r1DV primary insert "0" in place of "X" in type number. r r 270V primary (Eur</td><td>80 VA 3x010 90 x 30mm 3x011 1Kg 3x011 12% 3x011 3x011 3x011 3x011 3x011 3x011 3x021</td><td>110</td><td></td><td></td><td>110 x 45mm</td><td>6x013</td><td></td></td>	2x029 220 0.22 2x030 240 0.20 80 vA 3x010 6+6 6.64 90 x 30mm 3x011 9+9 4.44 1Kg 3x012 12+12 3.33 \$£6.66 12% 3x015 25+25 1.60 TOTAL £9.64 3x017 30+30 1.33 3x030 240 0.33 e benefits of ILP toroidal transformers ILP toroidal transformers are only half the weight and height of their laminat 6x029 12% 3x030 240 0.33 240 0.33 e benefits of ILP toroidal transformers ILP toroidal transformers are only half the weight and height of their laminat uivalents. and are available with 110V. 220V or 240V primaries coded as follows: PORTANT: Regulation — All voltages quoted are FULL LOAD. Please add regulation figure to secondatage to obtain off load voltage. r 110V primary insert "0" in place of "X" in type number. r 220V primary (UK) insert "2" in place of "X" in type number. r 240V primary (UK) insert "2" in place of "X" in type number. rs oavailable at Electrovalue, Maplin, Technomatic and Barrie Electronoid <td>2x029 220 0.22 2x030 240 0.20 80 vA 3x010 6+6 6.64 90 x 30mm 3x011 9+9 4.44 1Kg 3x012 12+12 3.33 £6.66 80 vA xx013 15+15 2.66 + pAp E1.72 1Kg 3x014 18+18 2.22 + pAp E1.72 6x033 12% 3x016 25+25 1.60 TOTAL E9.64 6x029 3x028 110 0.72 3x030 240 0.33 x028 10 0.72 3x030 240 0.33 x0302 240 0.33 240 0.34 x0302 240 0.33 240 0.34 x0302 240 0.33 240 260 r1DV primary insert "0" in place of "X" in type number. r r 270V primary (Eur</td> <td>80 VA 3x010 90 x 30mm 3x011 1Kg 3x011 12% 3x011 3x011 3x011 3x011 3x011 3x011 3x021</td> <td>110</td> <td></td> <td></td> <td>110 x 45mm</td> <td>6x013</td> <td></td>	2x029 220 0.22 2x030 240 0.20 80 vA 3x010 6+6 6.64 90 x 30mm 3x011 9+9 4.44 1Kg 3x012 12+12 3.33 £6.66 80 vA xx013 15+15 2.66 + pAp E1.72 1Kg 3x014 18+18 2.22 + pAp E1.72 6x033 12% 3x016 25+25 1.60 TOTAL E9.64 6x029 3x028 110 0.72 3x030 240 0.33 x028 10 0.72 3x030 240 0.33 x0302 240 0.33 240 0.34 x0302 240 0.33 240 0.34 x0302 240 0.33 240 260 r1DV primary insert "0" in place of "X" in type number. r r 270V primary (Eur	80 VA 3x010 90 x 30mm 3x011 1Kg 3x011 12% 3x011 3x011 3x011 3x011 3x011 3x011 3x021	110			110 x 45mm	6x013	
2x030 240 0.20 Regulation 6x016 80 vA 3x010 6+6 6.64 6x017. 90 x 30mm 3x011 9+9 4.44 6x018 1Kg 3x012 12+12 3.33 £6.666 6x028 Regulation 3x014 18+18 2.22 1.81 +VATE1.26 6x028 3x015 22+22 1.81 +VATE1.26 6x028 6x028 6x028 3x016 22+22 1.81 +VATE1.26 6x028 6x030 6x030 3x028 110 0.72 3x030 240 0.33 6x030 6x030 3x029 220 0.36 3x030 240 0.33 6x030 ebenefits of ILP toroidal transformers ILP toroidal transformers are only half the weight and height of their laminate uivalents. and are available with 110V, 220V or 240V primaries coded as follows: PORTANT: Regulation — All voltage. 6x030 r10V primary insert "0" in place of "X" in type number. r r 70" in type number. r 20V primary (Europe) insert "1" in place of	2x030 240 0.20 Regulation 6x016 6x016 80 VA 3x010 6+6 6.64 1Kg 3x011 9+9 4.44 1Kg 3x012 12+12 3.33 Regulation 3x011 15+15 2.66 12% 3x014 18+18 2.22 3x015 22+22 1.81 +VATE1.26 3x016 52+25 1.60 TOTAL £9.64 3x028 10 0.72 3x029 220 3x030 240 0.33 6x028 e benefits of ILP toroidal transformers ELP toroidal transformers are only half the weight and height of their laminat uivalents. and are available with 110V. 220V or 240V primaries coded as follows: PORTANT: Regulation — All voltages quoted are FULL LOAD. Please add regulation ligure to seconda tage to obtain off load voltage. r 110V primary insert "O" in place of "X" in type number. r 220V primary (UK) insert "2" in place of "X" in type number. r 240V primary (UK) insert "2" in place of "X" in type number. so available at Electrovalue, Maplin, Technomatic and Barrie Electronic	2x030 240 0.20 Regulation 6x016 6x016 80 VA 3x010 6+6 6.64 1Kg 3x011 9+9 4.44 1Kg 3x012 12+12 3.33 Regulation 3x011 15+15 2.66 12% 3x014 18+18 2.22 3x015 22+22 1.81 +VATE1.26 3x016 52+25 1.60 TOTAL £9.64 3x028 10 0.72 3x029 220 3x030 240 0.33 6x028 e benefits of ILP toroidal transformers ELP toroidal transformers are only half the weight and height of their laminat uivalents. and are available with 110V. 220V or 240V primaries coded as follows: PORTANT: Regulation — All voltages quoted are FULL LOAD. Please add regulation ligure to seconda tage to obtain off load voltage. r 110V primary insert "O" in place of "X" in type number. r 220V primary (UK) insert "2" in place of "X" in type number. r 240V primary (UK) insert "2" in place of "X" in type number. so available at Electrovalue, Maplin, Technomatic and Barrie Electronic	2x030 240 0.20 80 vA 3x010 6+6 6.64 90 x 30nm 3x011 9+9 4.44 1Kg 3x012 12+12 3.33 Regulation 3x013 15+15 2.66 12% 3x014 8+18 2.22 + pAp E1.72 3x015 22+22 1.81 + VAT E1.26 6x036 3x016 25+25 1.60 TOTAL E9.64 6x038 3x028 110 0.72 3x032 240 0.33 e benefits of ILP toroidal transformers ILP toroidal transformers are only half the weight and height of their laminat uivalents, and are available with 110V. 220V or 240V primaries coded as follows: PORTANT: Regulation — Al voltages quoted are FULL LOAD. Please add regulation figure to seconda tage to obtain off lad voltage. r 110V primary insert "0" in place of "X" in type number. r 220V primary (Europe) insert "1" in place of "X" in type number. r 220V primary (Europe) insert "1" in place of "X" in type number. r 240V primary (UK) insert "2" in place of "X" in type number. r 240V primary (UK) insert "2" in place of "X" in type number. rso available at Electrovalue, Maplin, Technomatic and Barrie Electronic <td>80 VA 3x010 90 x 30mm 3x011 1Kg 3x012 12% 3x011 3x011 3x011 3x011 3x021</td> <td>220</td> <td>0.22</td> <td></td> <td>2.2Kg</td> <td>6x014</td> <td></td>	80 VA 3x010 90 x 30mm 3x011 1Kg 3x012 12% 3x011 3x011 3x011 3x011 3x021	220	0.22		2.2Kg	6x014	
80 VA 3x010 6+6 6.64 6x017 90 x 30mm 3x011 9+9 4.44 6x018 1Kg 3x011 14+9 4.44 6x016 1Kg 3x011 12+12 3.33 £6.666 6x028 1280 3x014 18+18 2.22 1.81 + VATE1.26 6x028 3x015 22+22 1.81 + VATE1.26 6x028 6x028 3x017 30+30 1.33 3x028 10 0.72 3x029 220 0.36 3x028 110 0.72 3x030 240 0.33 6x030 6x030 e benefits of ILP toroidal transformers ILP toroidal transformers are only half the weight and height of their laminate uivalents. and are available with 110V, 220V or 240V primaries coded as follows: PORTANT: Regulation — All voltages quoted are FULL LOAD. Please add regulation figure to secondary tage to obtain off load voltage. r 110V primary insert "0" in place of "X" in type number. r 20V primary (Europe) insert "1" in place of "X" in type number. r 20V primary (UK) insert "2" in place of "X" in type number. "10V primary (UK) insert "2" in place of "X" in type nu	80 VA 3x010 6+6 6.64 6x017. 90 x 30mm 3x011 9+9 4.44 6x017. 1Kg 3x012 12+12 3.33 \$£6.666 6x025 12% 3x014 15+15 2.66 4x4 6x027. 3x015 22+22 1.81 + VAT£1.26 6x028 3x016 52+25 1.60 TOTAL£9.64 6x029 3x017 30+30 1.33 3x028 210 0.72 3x029 220 0.36 6x030 6x030 3x030 240 0.33 6x030 6x030 e benefits of ILP toroidal transformers ILP toroidal transformers are only half the weight and height of their laminat 0x028 exode as follows: PORTANT: Regulation — All voltages quoted are FULL LOAD. Please add regulation figure to seconda 100 exode as follows: PORTANT: Regulation — All voltages quoted or "X" in type number. r r r 220V primary insert "O" in place of "X" in type number. r r r 220V primary (UK) insert "2" in place of "X" in type number. r	80 VA 3x010 6+6 6.64 6x017. 90 x 30mm 3x011 9+9 4.44 6x017. 1Kg 3x012 12+12 3.33 \$£6.666 6x025 12% 3x014 15+15 2.66 4x4 6x027. 3x015 22+22 1.81 + VAT£1.26 6x028 3x016 52+25 1.60 TOTAL£9.64 6x029 3x017 30+30 1.33 3x028 210 0.72 3x029 220 0.36 6x030 6x030 3x030 240 0.33 6x030 6x030 e benefits of ILP toroidal transformers ILP toroidal transformers are only half the weight and height of their laminat 0x028 exode as follows: PORTANT: Regulation — All voltages quoted are FULL LOAD. Please add regulation figure to seconda 100 exode as follows: PORTANT: Regulation — All voltages quoted or "X" in type number. r r r 220V primary insert "O" in place of "X" in type number. r r r 220V primary (UK) insert "2" in place of "X" in type number. r	80 VA 3x010 6+6 6.64 6x017. 90 x 30nm 3x011 9+9 4.44 6x018. 1Kg 3x012 12+12 3.33 8c6.666 6x028. 1280 3x014 18+18. 2.22 + b&p E1.72. 6x033. 1280 3x014 18+18. 2.22 + b&p E1.72. 6x033. 3x015 22+22 1.81. + VAT E1.26. 6x028. 6x030. 3x016 25+25. 1.60. TOTAL E9.64. 6x030. 3x028 110 0.72. 3x032. 240. 0.33. ax023 240 0.33. 0.36. 3x030. 240. 0.33. ebenefits of ILP toroidal transformers ILP toroidal transformers are only half the weight and height of their laminatuivalents. and are available with 110V. 220V or 240V primaries coded as follows: PORTANT: Regulation - Ali voltages quoted are FULL LOAD. Please add regulation figure to seconda tage to obtain off load voltage. r110V primary insert "0" in place of "X" in type number. r 220V primary (Europe) insert "1" in place of "X" in type number. r 220V primary (Europe) insert "1" in place of "X" in type number. so available at Electrovalue, Maplin, Techomatic and Barrie Electronic	90 x 30mm 3x01 1Kg 3x01 2% 3x01 12% 3x01 3x02 3x0	240	0.20		Regulation	6x015	
90 x 30mm 3x011 3+9 4.44 6x018 1Kg 3x012 12+12 3.33 86.666 6x028 12% 3x013 15+15 2.66 +p.8.p.B1.72 6x028 12% 3x014 18+18 2.22 +p.8.p.B1.72 6x028 6x028 3x015 22+22 1.81 +VATE1.26 6x028 6x029 3x016 25+25 1.60 TOTAL £9.64 6x029 6x028 3x028 110 0.72 3x029 220 0.36 6x030 3x028 220 0.33	90 x 30mm 3x011 9+9 4.44 1Kg 3x012 12+12 3.33 80 x 30mm 3x013 15+15 2.66 12% 3x014 18+18 2.22 + p & p & F.7.2 12% 3x014 25+25 1.60 TOTAL £9.64 6x028 3x017 30+30 1.33 3x032 240 0.33 2 benefits of ILP toroidal transformers ILP toroidal transformers are only half the weight and height of their laminat uivalents, and are available with 110V, 220V or 240V primaries coded as follows: PORTANT: Regulation — All voltages quoted are FULL LOAD. Please add regulation figure to secondariage to obtain off load voltage. r 110V primary insert "0" in place of "X" in type number. r 220V primary (Europe) insert "1" in place of "X" in type number. r 220V primary (UK) insert "2" in place of "X" in type number. r 240V primary (UK) insert "2" in place of "X" in type number. r 240V primary (UK) insert "2" in place of "X" in type number. s available at Electrovalue, Maplin, Technomatic and Barrie Electronic	90 x 30mm 3x011 9+9 4.44 1Kg 3x012 12+12 3.33 80 x 30mm 3x013 15+15 2.66 12% 3x014 18+18 2.22 + p & p & F.7.2 12% 3x014 25+25 1.60 TOTAL £9.64 6x028 3x017 30+30 1.33 3x032 240 0.33 2 benefits of ILP toroidal transformers ILP toroidal transformers are only half the weight and height of their laminat uivalents, and are available with 110V, 220V or 240V primaries coded as follows: PORTANT: Regulation — All voltages quoted are FULL LOAD. Please add regulation figure to secondariage to obtain off load voltage. r 110V primary insert "0" in place of "X" in type number. r 220V primary (Europe) insert "1" in place of "X" in type number. r 220V primary (UK) insert "2" in place of "X" in type number. r 240V primary (UK) insert "2" in place of "X" in type number. r 240V primary (UK) insert "2" in place of "X" in type number. s available at Electrovalue, Maplin, Technomatic and Barrie Electronic	90 x 30mm 3x011 9+9 4.44 1Kg 3x012 12+12 3.33 \$£6.66 \$x028 Regulation 3x013 15+15 2.66 + PAPE1.72 \$x028 3x014 18+18 2.22 + PAPE1.72 \$x028 \$x028 3x015 22+22 1.81 + YXE1.26 \$x028 \$x028 3x016 25+25 1.60 TOTALE9.64 \$x029 \$x029 3x028 10 0.72 \$x030 \$x029 \$x030 \$x029 3x029 220 0.33 \$x029 \$x030 \$x029 \$x030 \$x029 90rTANT: Regulation -All voltages quoted are FULL LOAD. Please add regulation ligure to seconda age to obtain off load voltages. \$x020 primary insert "0" in place of "X" in type number. \$x20V primary (Europe) insert "1" in place of "X" in type number. \$x020V primary (UK) insert "2" in place of "X" in type number. \$x020V primary (UK) insert "2" in place of "X" in type number. \$x020V primary (UK) insert "2" in place of "X" in type number. \$x020V primary (UK) insert "2" in place of "X" in type number. \$x020V primary (UK) insert "2" in place of "X" in type number. \$x020V primary (UK) insert "2" in place of "X" in type number. \$x020V primary (UK) insert "2" in place of	90 x 30mm 3x01 1Kg 3x01 Regulation 3x01 12% 3x01 3x02 3				7%		
Trg 3x012 12+12 3.33 \$6.66 \$6x025 Regulation 3x013 15+15 2.66 \$4x025 \$6x025 12% 3x014 18+18 2.22 + p&p f1.72 \$6x025 \$6x025 3x015 22+22 1.81 + VATE1.26 \$6x025 \$6x025 3x016 22+22 1.81 + VATE1.26 \$6x029 \$6x020 3x017 30+30 1.33 \$3x028 10 0.72 \$3x028 \$6x030 3x028 10 0.72 \$3x030 240 0.33 \$6x030 e benefits of ILP toroidal transformers ILP toroidal transformers are only half the weight and height of their laminate uivalents, and are available with 110V, 220V or 240V primaries coded as follows: PORTANT: Regulation — All voltages quoted are FULL LOAD. Please add regulation figure to secondary tage to obtain of load voltage. r 110V primary insert "0" in place of "X" in type number. r 220V primary (Europe) insert "1" in place of "X" in type number. r 240V primary (UK) insert "2" in place of "X" in type number.	Trig 3x012 12+12 3.33 \$6.6.66 6x025 Regulation 3x013 15+15 266 + pA pE1.72 6x033 12% 3x014 18+18 2.22 + VATE1.26 6x025 3x015 22+22 1.81 + VATE1.26 6x028 3x016 22+22 1.81 + VATE1.26 6x028 3x017 30+30 1.33 3x028 10 0.72 3x029 220 0.36 6x029 6x030 3x030 240 0.33 6x028 6x030 9200 0.36 9 9 9 9 9210 0.36 9 9 9 9 9 920 0.33 9 <t< td=""><td>Trig 3x012 12+12 3.33 \$6.6.66 6x025 Regulation 3x013 15+15 266 + pApE1.72 6x033 12% 3x014 18+18 2.22 + VATE1.26 6x025 3x015 22+22 1.81 + VATE1.26 6x028 3x016 22+22 1.81 + VATE1.26 6x028 3x017 30+30 1.33 3x028 10 0.72 3x029 220 0.36 6x029 6x030 3x030 240 0.33 6x028 6x030 9200 0.36 9 9 9 9 921 0.36 9 9 9 9 9 920 0.33 9</td><td>The guidation 3x012 12+12 3.33 \$66.66 6x025 Regulation 3x0112 12+15 2.66 + PAp E1.72 6x033 12% 3x014 18+18 2.22 + PAp E1.72 6x033 3x015 22+22 1.81 + VAT E1.26 6x025 3x016 22+22 1.81 + VAT E1.26 6x029 3x017 30+30 1.33 5x028 10 0.72 3x029 220 0.36 6x030 6x030 3x029 220 0.36 6x030 6x030 ax029 220 0.36 6x030 6x030 ebenefits of ILP toroidal transformers ILP toroidal transformers are only half the weight and height of their laminat uivalents, and are available with 110V, 220V or 240V primaries coded as follows: PORTANT: Regulation — All voltages quoted are FULL LOAD. Please add regulation ligure to seconda tage to obtain off load voltage. ************************************</td><td>1Kg 3x013 Regulation 3x01 12% 3x01 3x01 3x01 3x01 3x02 3x02 3x02 3x02 3x03 e benefits of ILP to ILP toroida uivalents, and are PORTANT: Regulation tage to obtain off load r 110V primary (Et r 220V primary (U</td><td></td><td>0.04</td><td></td><td></td><td></td><td></td></t<>	Trig 3x012 12+12 3.33 \$6.6.66 6x025 Regulation 3x013 15+15 266 + pApE1.72 6x033 12% 3x014 18+18 2.22 + VATE1.26 6x025 3x015 22+22 1.81 + VATE1.26 6x028 3x016 22+22 1.81 + VATE1.26 6x028 3x017 30+30 1.33 3x028 10 0.72 3x029 220 0.36 6x029 6x030 3x030 240 0.33 6x028 6x030 9200 0.36 9 9 9 9 921 0.36 9 9 9 9 9 920 0.33 9	The guidation 3x012 12+12 3.33 \$66.66 6x025 Regulation 3x0112 12+15 2.66 + PAp E1.72 6x033 12% 3x014 18+18 2.22 + PAp E1.72 6x033 3x015 22+22 1.81 + VAT E1.26 6x025 3x016 22+22 1.81 + VAT E1.26 6x029 3x017 30+30 1.33 5x028 10 0.72 3x029 220 0.36 6x030 6x030 3x029 220 0.36 6x030 6x030 ax029 220 0.36 6x030 6x030 ebenefits of ILP toroidal transformers ILP toroidal transformers are only half the weight and height of their laminat uivalents, and are available with 110V, 220V or 240V primaries coded as follows: PORTANT: Regulation — All voltages quoted are FULL LOAD. Please add regulation ligure to seconda tage to obtain off load voltage. ************************************	1Kg 3x013 Regulation 3x01 12% 3x01 3x01 3x01 3x01 3x02 3x02 3x02 3x02 3x03 e benefits of ILP to ILP toroida uivalents, and are PORTANT: Regulation tage to obtain off load r 110V primary (Et r 220V primary (U		0.04				
Regulation 3x013 15+15 2.66 £0.00 6x023 12% 3x014 18+18 2.22 + p&p E1.72 6x033 3x014 18+18 2.22 + p&p E1.72 6x033 3x015 22+22 1.81 + VATE1.26 6x028 3x016 25+25 1.80 TOTAL £9.64 6x029 3x028 110 0.72 5x030 6x030 3x028 120 0.36 6x030 6x030 3x030 240 0.33 6x030 6x030 ebenefits of ILP toroidal transformers ILP toroidal transformers are only half the weight and height of their laminate uivalents, and are available with 110V. 220V or 240V primaries coded as follows: PORTANT: Regulation — All voltages quoted are FULL LOAD. Pease add regulation figure to secondaring tage to obtain off lead voltage. r 10V primary insert "0" in place of "X" in type number. r 220V primary (Europe) insert "1" in place of "X" in type number. r 240V primary (UK) insert "2" in place of "X" in type number.	Regulation 12% 3x013 3x014 15+15 18+18 2.26 2.22 + pApE1.72 + pApE1.72 6x033 6x028 3x016 25+25 3x016 1.81 + NE1.26 6x028 6x028 6x029 3x017 30+30 1.33 3x028 10 0.72 3x030 240 ebenefits of ILP toroidal transformers ILP toroidal transformers are only half the weight and height of their laminat uivalents, and are available with 110V, 220V or 240V primaries coded as follows: PORTANT: Regulation — All voltages quoted are FULL LOAD. Please add regulation figure to seconda tage to obtain off load voltage. r 110V primary insert "0" in place of "X" in type number. r 220V primary (Europe) insert "1" in place of "X" in type number. r 240V primary (UK) insert "2" in place of "X" in type number. so available at Electrovalue, Maplin, Technomatic and Barrie Electronic	Regulation 12% 3x013 3x014 15+15 18+18 2.26 2.22 + pApE1.72 + pApE1.72 6x033 6x028 3x016 25+25 3x016 1.81 + NE1.26 6x028 6x028 6x029 3x017 30+30 1.33 3x028 10 0.72 3x030 240 ebenefits of ILP toroidal transformers ILP toroidal transformers are only half the weight and height of their laminat uivalents, and are available with 110V, 220V or 240V primaries coded as follows: PORTANT: Regulation — All voltages quoted are FULL LOAD. Please add regulation figure to seconda tage to obtain off load voltage. r 110V primary insert "0" in place of "X" in type number. r 220V primary (Europe) insert "1" in place of "X" in type number. r 240V primary (UK) insert "2" in place of "X" in type number. so available at Electrovalue, Maplin, Technomatic and Barrie Electronic	Regulation 3x013 15+15 2.66 \$20,00 \$0,033 12% 3x014 18+18 2.22 + PAp E1.72 \$x033 3x015 22+22 1.81 + VAT E1.26 \$x028 3x016 25+25 1.60 TOTAL £9.64 \$x030 3x028 110 0.72 \$x030 \$x029 3x029 220 0.36 \$x030 \$x029 3x030 240 0.33 \$x029 \$x030 ebenefits of ILP toroidal transformers ILP toroidal transformers are only half the weight and height of their laminat uivalents, and are available with 110V, 220V or 240V primaries coded as follows: PORTANT: Regulation — All voltages quoted are FULL LOAD. Pease add regulation figure to seconda tage to obtain off load voltage. r 110V primary insert "0" in place of "X" in type number. r 220V primary (Europe) insert "1" in place of "X" in type number. r 240V primary (UK) insert "2" in place of "X" in type number. iso available at Electrovalue, Maplin, Technomatic and Barrie Electronic WW - 009 I I	Regulation 3x01: 12% 3x01 3x01 3x01 3x01 3x02 3x02 3x02 3x02 3x02 3x02 3x02 1x			00 00			
12% 3x014 18+18 2.22 + p k p k1.72 6x032 3x015 22+22 1.81 + VXF1.26 6x028 3x016 25+25 1.60 TOTAL £9.64 6x029 3x017 30+30 1.33 6x030 3x028 110 0.72 6x030 6x028 3x029 220 0.36 6x030 6x030 3x030 240 0.33 6x030 6x030 ebenefits of ILP toroidal transformers ILP toroidal transformers are only half the weight and height of their laminate uivalents, and are available with 110V, 220V or 240V primaries coded as follows: PORTANT: Regulation — All voltages quoted are FULL LOAD. Please add regulation figure to secondaminge to obtain off load voltage. r r 10V primary insett "0" in place of "X" in type number. r r20V primary (Europe) insert "1" in place of "X" in type number. r 20V primary (Europe) insert "1" in place of "X" in type number. r r r40V primary (UK) insert "2" in place of "X" in type number.	12% 3x014 18+18 2.22 + PAPE1.72 6x028 3x015 22+22 1.81 + VLF1.26 6x028 3x016 25+25 1.60 TOTAL £9.64 6x029 3x017 '30+30 1.33 6x029 20 3x030 240 0.33 6x029 6x029 2x030 240 0.33 6x030 6x029 PDRTANT: Regulation — All voltages quoted are FULL LOAD. Please add regulation fligure to secondatage to obtain off load voltage. r10V primary insert "0" in place of "X" in type number. r r 220V primary (Europe) insert "1" in place of "X" in type number. r r r r 2400 primary (UK) insert "2" in place of "X" in type number. so available at Electrovalue, Maplin, Technomatic and Barrie Electronic	12% 3x014 18+18 2.22 + PAPE1.72 6x028 3x015 22+22 1.81 + VLF1.26 6x028 3x016 25+25 1.60 TOTAL £9.64 6x029 3x017 '30+30 1.33 6x029 20 3x030 240 0.33 6x029 6x029 2x030 240 0.33 6x030 6x029 PDRTANT: Regulation — All voltages quoted are FULL LOAD. Please add regulation fligure to secondatage to obtain off load voltage. r10V primary insert "0" in place of "X" in type number. r r 220V primary (Europe) insert "1" in place of "X" in type number. r r r r 2400 primary (UK) insert "2" in place of "X" in type number. so available at Electrovalue, Maplin, Technomatic and Barrie Electronic	12% 3x014 18+18 2.22 + PAPET./2 6x028 3x015 22+22 1.81 + VAF1.26 6x028 3x016 25+25 1.60 TOTAL £9.64 6x029 3x017 30+30 1.33 3x029 220 0.36 3x030 240 0.33 6x030 6x028 ebenefits of ILP toroidal transformers ILP toroidal transformers are only half the weight and height of their laminat uivalents, and are available with 110V, 220V or 240V primaries coded as follows: PORTANT: Regulation — All voltages queted are FULL LOAD. Please add regulation ligure to secondatage to obtain off lead voltage. r 110V primary insert "0" in place of "X" in type number. r r 220V primary (Europe) insert "1" in place of "X" in type number. so available at Electrovalue, Maplin, Technomatic and Barrie Electronic wWW - 009 I WW - 009 I F	12% 3x01 3x01 3x01 3x01 3x02 3x02 3x02 3x03 ULP toroida uivalents, and are PORTANT: Regulation tage to obtain off lead r 110V primary ins r 220V primary (Et r 240V primary (U	15+15	2.66				
3x016 25+25 1.60 TOTAL £9.64 6x029 3x017 30+30 1.33 6x030 3x028 110 0.72 6x030 3x029 220 0.36 6x030 3x030 240 0.33 0.33 e benefits of ILP toroidal transformers ILP toroidal transformers are only half the weight and height of their laminate uivalents, and are available with 110V, 220V or 240V primaries coded as follows: PORTANT: Regulation — All voltages quoted are FULL LOAD. Please add regulation figure to secondary tage to obtain off load voltage. r 110V primary insert "0" in place of "X" in type number. r 200V primary (Europe) insert "1" in place of "X" in type number. r 200V primary (UK) insert "2" in place of "X" in type number.	3x016 25+25 1.60 TOTAL £9.64 6x029 3x017 '30+30 1.33 6x030 6x030 3x028 110 0.72 6x030 6x030 3x029 220 0.36 6x030 6x030 3x030 240 0.33 6x029 6x030 e benefits of ILP toroidal transformers ILP toroidal transformers are only half the weight and height of their laminativity allots, and are available with 110V, 220V or 240V primaries coded as follows: PDRTANT: Regulation — All voltages quoted are FULL LOAD. Please add regulation ligure to secondating to obtain off load voltage. 710V primary insert "0" in place of "X" in type number. r 220V primary (Europe) insert "1" in place of "X" in type number. r r r 240V primary (UK) insert "2" in place of "X" in type number. so available at Electrovalue, Maplin, Technomatic and Barrie Electronic	3x016 25+25 1.60 TOTAL £9.64 6x029 3x017 '30+30 1.33 6x030 6x030 3x028 110 0.72 6x030 6x030 3x029 220 0.36 6x030 6x030 3x030 240 0.33 6x029 6x030 e benefits of ILP toroidal transformers ILP toroidal transformers are only half the weight and height of their laminativity allots, and are available with 110V, 220V or 240V primaries coded as follows: PDRTANT: Regulation — All voltages quoted are FULL LOAD. Please add regulation ligure to secondating to obtain off load voltage. 710V primary insert "0" in place of "X" in type number. r 220V primary (Europe) insert "1" in place of "X" in type number. r r r 240V primary (UK) insert "2" in place of "X" in type number. so available at Electrovalue, Maplin, Technomatic and Barrie Electronic	3x016 25+25 1.60 TOTAL £9.64 6x029 3x017 30+30 1.33 6x030 3x028 110 0.72 6x030 3x030 220 0.36 6x030 3x030 240 0.33 0.33 e benefits of ILP toroidal transformers ILP toroidal transformers are only half the weight and height of their laminat uivalents, and are available with 110V, 220V or 240V primaries coded as follows: PORTANT: Regulation — All voltages quoted are FULL LOAD. Please add regulation ligure to secondating to tobian off load voltage. 7 r 120V primary insert "0" in place of "X" in type number. 7 r 220V primary (Europe) insert "1" in place of "X" in type number. 8 r 240V primary (UK) insert "2" in place of "X" in type number. 8 rso available at Electrovalue, Maplin, Technomatic and Barrie Electronic WW - 009 I	3x011 3x021 3x021 3x031 e benefits of ILP to ILP toroida uivalents, and are PORTANT: Regulation lage to obtain off lead r 110V primary insur r 220V primary (Et r 240V primary (U	18+18		+p&p£1.72			
3x017 30-30 1.33 6x030 3x028 110 0.72 3x029 220 0.36 3x029 220 0.36 3x030 240 0.33 e benefits of ILP toroidal transformers ILP toroidal transformers are only half the weight and height of their laminate uivalents. and are available with 110V, 220V or 240V primaries coded as follows: PORTANT: Regulation — All voltages quoted are FULL LOAD. Please add regulation figure to secondary lage to obtain off load voltage. r 110V primary insert "0" in place of "X" in type number. r 220V primary (Europe) insert "1" in place of "X" in type number. r 240V primary (UK) insert "2" in place of "X" in type number.	3x017 '30+30 1.33 6x030 3x028 110 0.72 3x029 100 0.32 3x029 220 0.36 3x030 240 0.33 e benefits of ILP toroidal transformers ILP toroidal transformers are only half the weight and height of their laminal uivalents, and are available with 110V, 220V or 240V primaries coded as follows: PORTANT: Regulation — All voltages quoted are FULL LOAD. Pease add regulation figure to secondatage to obtain off lead voltage. r 110V primary insert "0" in place of "X" in type number. r 220V primary (Europe) insert "1" in place of "X" in type number. r 2400 primary (UK) insert "2" in place of "X" in type number. so available at Electrovalue, Maplin, Technomatic and Barrie Electronic	3x017 '30+30 1.33 6x030 3x028 110 0.72 3x029 120 3x029 220 0.36 3x030 240 0.33 e benefits of ILP toroidal transformers ILP toroidal transformers are only half the weight and height of their laminal uivalents, and are available with 110V, 220V or 240V primaries coded as follows: PORTANT: Regulation — All voltages quoted are FULL LOAD. Pease add regulation figure to secondatage to obtain off lead voltage. r 110V primary insert "0" in place of "X" in type number. r 220V primary (Europe) insert "1" in place of "X" in type number. r 240V primary (UK) insert "2" in place of "X" in type number. so available at Electrovalue, Maplin, Technomatic and Barrie Electronic	3x017 '30+30 1.33 6x030 3x028 10 0.72 3x029 10.0 3x029 220 0.36 3x030 240 0.33 e benefits of ILP toroidal transformers ILP toroidal transformers are only half the weight and height of their laminat uivalents, and are available with 110V, 220V or 240V primaries coded as follows: PORTANT: Regulation — All voltages quoted are FULL LOAD. Please add regulation figure to secondatage to obtain off load voltage. r110V primary insert "0" in place of "X" in type number. r 220V primary (Europe) insert "1" in place of "X" in type number. r 220V primary (Europe) insert "1" in place of "X" in type number. r 240V primary (UK) insert "2" in place of "X" in type number. so available at Electrovalue, Maplin, Technomatic and Barrie Electronic WW - 009 E	3x01 3x02 3x02 3x03 e benefits of ILP to ILP toroida uivalents. and are PORTANT: Regulation fload r 110V primary ins r 220V primary (Eu r 240V primary (U	22+22	1.81			6x028	
3x028 110 0.72 3x029 220 0.36 3x030 240 0.33 e benefits of ILP toroidal transformers ILP toroidal transformers are only half the weight and height of their laminate uivalents. and are available with 110V. 220V or 240V primaries coded as follows: PORTANT: Regulation — All voltages quoted are FULL LOAD. Please add regulation figure to secondary tage to obtain off load voltage. r 10V primary insert "0" in place of "X" in type number. r 220V primary (Europe) insert "1" in place of "X" in type number. r 240V primary (UK) insert "2" in place of "X" in type number.	3x028 110 0.72 3x029 220 0.36 3x030 240 0.33 e benefits of ILP toroidal transformers ILP toroidal transformers are only half the weight and height of their laminat uivalents, and are available with 110V, 220V or 240V primaries coded as follows: PDRTANT: Regulation — All voltages quoted are FULL LOAD. Please add regulation ligure to seconda tage to obtain off load voltage. r 110V primary insert "0" in place of "X" in type number. r 220V primary (Europe) insert "1" in place of "X" in type number. r 240V primary (UK) insert "2" in place of "X" in type number. so available at Electrovalue, Maplin, Technomatic and Barrie Electronic	3x028 110 0.72 3x029 220 0.36 3x030 240 0.33 e benefits of ILP toroidal transformers ILP toroidal transformers are only half the weight and height of their laminat uivalents, and are available with 110V, 220V or 240V primaries coded as follows: PDRTANT: Regulation — All voltages quoted are FULL LOAD. Please add regulation ligure to seconda tage to obtain off load voltage. r 110V primary insert "0" in place of "X" in type number. r 220V primary (Europe) insert "1" in place of "X" in type number. r 240V primary (UK) insert "2" in place of "X" in type number. so available at Electrovalue, Maplin, Technomatic and Barrie Electronic	3x028 110 0.72 3x029 220 0.36 3x030 240 0.33 e benefits of ILP toroidal transformers ILP toroidal transformers are only half the weight and height of their laminat uivalents, and are available with 110V, 220V or 240V primaries coded as follows: PORTANT: Regulation — Al voltages quoted are FULL LOAD. Please add regulation ligure to seconda tage to obtain off load voltage. r 110V primary insert "0" in place of "X" in type number. r 220V primary (Europe) insert "1" in place of "X" in type number. so available at Electrovalue, Maplin, Technomatic and Barrie Electronic WW – 009 E	3x02 3x02 3x02 3x03 LP toroida uivalents, and are PORTANT: Regulation PORTANT: Regulation of Inad r 110V primary ins- r 220V primary (Et r 240V primary (U			101AL £9.64			
3x029 220 0.36 axoso 240 0.33 e benefits of ILP toroidal transformers ILP toroidal transformers are only half the weight and height of their laminate uivalents, and are available with 10V, 220V or 240V primaries coded as follows: PORTANT: Regulation — All voltages quoted are FULL LOAD. Please add regulation figure to secondam tage to obtain off load voltage. r 110V primary insert "0" in place of "X" in type number. r 220V primary (Europe) insert "1" in place of "X" in type number. r 240V primary (UK) insert "2" in place of "X" in type number.	3x029 220 0.36 3x030 240 0.33 e benefits of ILP toroidal transformers ILP toroidal transformers are only half the weight and height of their laminat uivalents, and are available with 110V, 220V or 240V primaries coded as follows: PORTANT: Regulation — All voltages quoted are FULL LOAD. Please add regulation figure to second tage to obtain off load voltage. r110V primary insert "O" in place of "X" in type number. r 220V primary (Europe) insert "1" in place of "X" in type number. r 240V primary (UK) insert "2" in place of "X" in type number. so available at Electrovalue, Maplin, Technomatic and Barrie Electronic	3x029 220 0.36 3x030 240 0.33 e benefits of ILP toroidal transformers ILP toroidal transformers are only half the weight and height of their laminat uivalents, and are available with 110V, 220V or 240V primaries coded as follows: PORTANT: Regulation — All voltages quoted are FULL LOAD. Please add regulation figure to second tage to obtain off load voltage. r110V primary insert "O" in place of "X" in type number. r 220V primary (Europe) insert "1" in place of "X" in type number. r 240V primary (UK) insert "2" in place of "X" in type number. so available at Electrovalue, Maplin, Technomatic and Barrie Electronic	3x029 220 0.36 3x030 240 0.33 e benefits of ILP toroidal transformers ILP toroidal transformers are only half the weight and height of their laminat uivalents, and are available with 110V, 220V or 240V primaries coded as follows: PORTANT: Regulation — All voltages quoted are FULL LOAD. Please add regulation ligure to seconda tage to obtain off load voltage. r 110V primary insert "0" in place of "X" in type number. r 220V primary (Europe) insert "1" in place of "X" in type number. r 240V primary (UK) insert "2" in place of "X" in type number. so available at Electrovalue, Maplin, Technomatic and Barrie Electronic WW – 009 E	3x02 3x030 ILP toroida uivalents. and are PORTANT: Regulation tage to obtain off load r 110V primary insu r 220V primary (Eu r 240V primary (U					0.030	
3x030 240 0.33 e benefits of ILP toroidal transformers ILP toroidal transformers are only half the weight and height of their laminate uivalents, and are available with 110V. 220V or 240V primaries coded as follows: PORTANT: Regulation — All voltages quoted are FULL LOAD. Please add regulation figure to secondam age to obtain off load voltage. r 110V primary insert "0" in place of "X" in type number. r 220V primary (Europe) insert "1" in place of "X" in type number. r 240V primary (UK) insert "2" in place of "X" in type number.	3x030 240 0.33 e benefits of ILP toroidal transformers ILP toroidal transformers are only half the weight and height of their laminat uivalents. and are available with 110V, 220V or 240V primaries coded as follows: PORTANT: Regulation — All voltages quoted are FULL LOAD. Please add regulation figure to seconda age to obtain off load voltage. r 110V primary insert "0" in place of "X" in type number. r 220V primary (Europe) insert "1" in place of "X" in type number. r 240V primary (UK) insert "2" in place of "X" in type number. so available at Electrovalue, Maplin, Technomatic and Barrie Electronic	3x030 240 0.33 e benefits of ILP toroidal transformers ILP toroidal transformers are only half the weight and height of their laminat uivalents. and are available with 110V, 220V or 240V primaries coded as follows: PORTANT: Regulation — All voltages quoted are FULL LOAD. Please add regulation figure to seconda age to obtain off load voltage. r 110V primary insert "0" in place of "X" in type number. r 220V primary (Europe) insert "1" in place of "X" in type number. r 240V primary (UK) insert "2" in place of "X" in type number. so available at Electrovalue, Maplin, Technomatic and Barrie Electronic	3x030 240 0.33 e benefits of ILP toroidal transformers ILP toroidal transformers are only half the weight and height of their laminat uivalents, and are available with 110V, 220V or 240V primaries coded as follows: PORTANT: Regulation — All voltages quoted are FULL LOAD. Please add regulation figure to seconda age to obtain of Ibad voltage. r 110V primary insert "0" in place of "X" in type number. r 220V primary (Europe) insert "1" in place of "X" in type number. r 240V primary (UK) insert "2" in place of "X" in type number. so available at Electrovalue, Maplin, Technomatic and Barrie Electronic WW – 009 I	3x030 e benefits of ILP to ILP toroida uivalents, and are PORTANT: Regulation age to obtain off load r 110V primary insur 220V primary (Eu r 240V primary (U						
ILP toroidal transformers are only half the weight and height of their laminate uivalents, and are available with 110V. 220V or 240V primaries coded as follows: PORTANT: Regulation — All voltages quoted are FULL LOAD. Please add regulation figure to secondar age to obtain off load voltage. r 110V primary insert "0" in place of "X" in type number. r 220V primary (Europe) insert "1" in place of "X" in type number. r 240V primary (UK) insert "2" in place of "X" in type number.	ILP toroidal transformers are only half the weight and height of their laminat uivalents, and are available with 110V, 220V or 240V primaries coded as follows: PORTANT: Regulation — All voltages quoted are FULL LOAD. Please add regulation figure to second age to obtain off load voltage. r 110V primary insert "0" in place of "X" in type number. r 220V primary (Europe) insert "1" in place of "X" in type number. r 240V primary (UK) insert "2" in place of "X" in type number. so available at Electrovalue, Maplin, Technomatic and Barrie Electronic	ILP toroidal transformers are only half the weight and height of their laminat uivalents, and are available with 110V, 220V or 240V primaries coded as follows: PORTANT: Regulation — All voltages quoted are FULL LOAD. Please add regulation figure to second age to obtain off load voltage. r 110V primary insert "0" in place of "X" in type number. r 220V primary (Europe) insert "1" in place of "X" in type number. r 240V primary (UK) insert "2" in place of "X" in type number. so available at Electrovalue, Maplin, Technomatic and Barrie Electronic	ILP toroidal transformers are only half the weight and height of their laminat uivalents, and are available with 110V, 220V or 240V primaries coded as follows: PORTANT: Regulation — All voltages quoted are FULL LOAD. Please add regulation ligure to seconda age to obtain off load voltage. r 120V primary (Europe) insert "0" in place of "X" in type number. r 220V primary (Europe) insert "1" in place of "X" in type number. r 240V primary (UK) insert "2" in place of "X" in type number. so available at Electrovalue, Maplin, Technomatic and Barrie Electronic WW - 009 F	ILP toroida uivalents, and are PORTANT: Regulation age to obtain off load r 110V primary insu r 220V primary (Eu r 240V primary (U		0.33				
	the second s	the second s	WW - 009 F		240 240 roidal transformers available with All voltages voltage. ert "0" in plac rrope) insert " (x) insert "2" in	0.33 mers are only 110V, 220 quoted are F ce of "X" i '1" in place in place of	OV or 240V prima FULL LOAD. Please in type number. ce of "X" in type i "X." in type nur	rries coded as to add regulation figu number. mber.	illows : ire to secon	ıdarı
W COST PROFESSIC	W COST PROFESSIO	W COST PROFESSIO		-	os					C



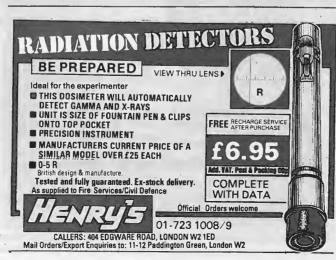


Keep those Contacts CLEAN BY USING A DIACROM **SPATULA** Manufactured in France British Patents applied for No other cleaner has all these advantages: 1. Only 100% pure, natural diamond grains are utilised Blades are treated with hard chrome to reinforce the setting of the diamond grains, to obviate loosening or breakaway during use. This process also prevents clogging of the surface by residues resulting from use unded blades are rectified to ensure an ab surface by eliminating diamond grains which may rise above the surface. This eliminates all excessive scratching during use. All diamond grains are rigidly calibrated to ensure a perfectly uniform grain size of either 200, 300 or 400. 5. The chrome gives a very weak co-efficient of friction and the rigidity of the nylon handle i calculated to permit proper utilisation and yet pliant enough to avoid undue pressures on highly delicate relays Grain size 200, thickness 55/100 mm., both faces diamonded. For quick cleaning of inc relays and switching equipment, etc.
 Grain size 300, thickness 55/100mm., both faces dian Grain size 400, trickness by roomal, each talephone relays, computer relays, etc.
 Grain size 400, thickness 25/100 mm, one face diamonded. For sensitive relays and tiny face of the spatula is abrasive Sole Distributors for the United Kingdom SPECIAL PRODUCTS (DISTRIBUTORS) LTD 81 Piccadilly, London W1V OHL. Phone: 01-629 9556 supplied to the M.O.D., U.K.A.E.A., C.E.G.B. British Rail and other Public Au also major industrial and electronic users throughout the United Kingdon WW - 029 FOR FURTHER DETAILS **IME WRON** MSF CLOCK is ALWAYS CORRECT – never gains or loses, SELF SETTING at switch-on, 8 digits show Date, Hours, Minutes and Seconds, 24-hour format, larger digit Hours and Minutes for easy QUICK-GLANCE time, auto GMT/BST and leap year, can expand to Years, Months and Milliseconds and work as STOPCLOCK, parallel BCD (including Weekday) output for alarm, etc. and audio to record and show time on playback, receives Rugby 60KHz atomic time singer line on playback, 1000Km range, GET the TIME RIGHT, £69.60.

60KHz RUGBY RECEIVER, as in MSF Clock, serial data output for computer, decoding details and Basic listings, £22.20. Each fun-to-build kit (ready made to order) includes all parts,

printed circuit, case, instructions, by-return postage, etc, money back assurance so GET yours NOW.

CAMBRIDGE KITS 45 (WS) Old School Lane, Milton, Cambridge Telephone: 860150







Name Address

www.americanradiohistory.com

Telex: 817477.

G.S.C. (UK) Limited, Dept. 7L,

Unit 1. Shire Hill Industrial Estate,

Saffron Walden, Essex CB11 3AQ.

GLOBAL SPECIALTIES CORPORATION

Telephone: Saffron Walden (0799) 21682.

operation is simplicity itself.

Take the logical course of action - fill in the coupon now.

* Price excluding P&P and 15% VAT G.S.C. (UK) Ltd., Dept 7L, Unit 1, Shire Hill Industrial Estate, Saffron Walden, Essex CB11 3AQ Model LM2A LOGIC MONITOR Unit price inc. P & P 15% VAT £102.35 Onty. or debit by Barclaycard/Access I enclose cheque/P.O. for £ ... _exp. date_ American Express card no. . FOR IMMEDIATE ACTION - The G.S.C. 24 hour, 5 day a week service. For FREE Telephone (0799) 21682 and give us your Barclaycard, Access, American catalogu Express number and your order will be in the post immediately tick box

WW - 007 FOR FURTHER DETAILS

BIG POWER

I P Modular Amplifiers the third generation

Due to continous improvements in components and design ILP now launch the largest and most advanced generation of modules ever.

WE'RE INSTRUMENTAL **IN MAKING A LOT OF POWER**

In keeping with ILP's tradition of entirely self-contained modules featuring, integral heatsinks, no external components and only 5 connections required, the range has been optimized for efficiency, flexibility, reliability, easy usage, outstanding performance, value for money.

With over 10 years experience in audio amplifier technology ILP are recognised as world leaders.

Module	Output	Load	DIST	ORTION	Supply	Size	WT	Price
Number	Power Watts rms	Impedance 	T.H.D. Typ at 1KHz	1.M.D. 60Hz/ 7KHz 4:1	Voltage Typ	mm	gms -	inc. VAT
HY30	15	4.8	0.015%	<0.006%	± 18	76 x 68 x 40	240	£8.40
HY60	30	4-8	0.015%	<0.006%	± 25	76 x 68 x 40	240	£9.55
HY6060	30 + 30	4-8	0,015%	< 0.006%	± 25	120 x 78 x 40	420	£18,69
HY124	60	4	0,01%	< 0.006%	± 26	120 x 78 x 40	410	£20.75
HY128	60	8	0.01%	< 0.006%	± 35	120 x 78 x 40	410	£20,75
HY244	120	4	0.01%	< 0.006%	± 35	120 x 78 x 50	520	£25.47
HY248	120	8	0.01%	< 0.006%	± 50	120 x 78 x 50	520	£25.47
HY364	180	4	0.01%	< 0.006%	± 45	120 x 78 x 100	1030	£38.41
HY368	180	8	0.01%	< 0.006%	± 60	120 x 78 x 100	1030	£38.41

 $\label{eq:protection: Full load line. Slew Rate: 15v/µs. Risetime: 5µs. S/N ratio: 100db. Frequency response (-3dB) 15Hz - 50KHz. Input sensitivity: 500mV rms. Input Impedance: 100K <math display="inline">\Omega$, Damping factor: 100Hz >400.

Module Number	Module	Functions	Current Required	Price inc VAT
HY6	Mono pre amp	Mic/Mag. Cartridge/Tuner/Tape/ Aux + Vol/Bass/Treble	10mA	£7.60
HY66	Stereo pre amp	Mic/Mag, Cartridge/Tuner/Tape/ Aux + Vol/Bass/Treble/Balance	20mA	£14.32
HY73	Guitar pre amp	Two Guitar (Bass Lead) and Mic + separate Volume Bass Treble + Mix	20mA	£15.36
HY78	Stereo pre amp	As HY66 less tone controls	20mA	£14.20

Most pre-amp modules can be driven by the PSU driving the main power amp. A separate PSU 30 is available purely for pre amp modules if required for E547 (inc. VAT). Pre-amp and mixing modules in 18 different variations. Please send for details.

ounting Boards For ease of construction we recommend the B6 for modules HY6-HY13 £1.05 (inc. VAT) and the B66 for modules HY66-HY78 £1.29 (inc. VAT).

POWER SUPPLY UNITS (Incorporating our o

Module	Output	, Load		RTION	Supply	Size	WT	Price
Number	Power Watts rms	Impedance	T.H.D. Typ at 1KHz	1,M.D. 60Hz/ 7KHz 4:1	Voltage Typ	mm	gms	inc. VAT
MOS 128	60	4-8	<0.005%	< 0.006%	± 45	120 x 78 x 40	420	£30.4
MOS 248	120	4-8	<0.005%	< 0.006%	± 55	120 x 78 x 80	850	£39.8
MOS 364	180	4	<0.005%	<0.006%	± 55	120 x 78 x 100	1025	£45.5

Input impedance: $100K \Omega_{-}$ Damping factor: 100Hz > 400.

'NEW to ILP' In Car Entertainments


C15	
Mono Power Booster Amplifier to increase t	
or cassette player to a nominal 15 watts rms	5.
Very easy to use.	
Robust construction.	£9.14 (inc. VAT)
Mounts any where in car.	
Automatic switch on.	
Output power maximum 22w peak into 4Ω	L
Frequency response (3dB) 15Hz to 30KHz	z, T.H.D. 0,1% at 10w 1KHz
S/N ratio (DIN AUDIO) 80dB, Load Impeda	ance 3 Ω.
Input Sensitivity and impedance (selectable)	700mV rms into 15K Ω 3V rms into 8 Ω
Size 95 x 48 x 50mm, Weight 256 gms,	

£17.19 (inc. VAT)

C1515

Stereo version of C15 Size 95 x 40 x 80. Weight 410 gms.

For Use With For Use With Price inc. VAT Model



CAN HANDLE.... Unicase

Over the years ILP has been aware of the need for a complete packaging system for it's products, it has now developed a unique system which meets all the requirements for ease of assembly, adaptability, ruggedness, modern styling and above all price.

Each Unicase kit contains all the hardware required down to the last nut and bolt to build a complete unit without the need for any special tools.

Because of ILP's modular approach, "open plan" construction is used and final assembly of the unit parts forms a compact aesthetic unit. By this method construction can be achieved in under two hours with little experience of electronic wiring and mechanical assembly.

Hi Fi Separates

UC1 PRE AMP UNIT: Incorporates the HY78 to provide a "no frills", low distortion, (<0.01%), stereo control unit, providing inputs for magnetic cartridge, tuner, and tape/ monitor facilities. This unit provides the heart of the hi fi system and can be used in conjunction with any of the UP Unicase series of power amps. For ultimate hum rejection the UC1 draws its power from the power amp unit.

POWER AMPS: The UP series feature a clean line front panel incorporating on/off switch and concealed indicator. They are designed to compliment the style of the UC1 pre-amp. Performance for each unit which includes the appropriate power supply, is as specified on the facing page.

Power Slaves

Our power slaves, which have numerous uses i.e. instrument, discotheque, sound reinforcement, feature in addition to the hi fi series, front panel input jack, level control, and a carrying handle. Providing the smallest, lowest cost, slave on the market in this format.

HIFI Sep	arates				Price inc VAT
UC1	Preamp				£29.95
UP1X	30 + 30W/4-8Ω	Bipolar	Stereo	HiFi	£54,95
UP2X	60W/4Ω	Bipolar	Мопо	HiFi ,	'£54,95
UP3X ·	60W/8Ω	Bipolar	Mono	HiFi	£54.95
UP4X	120W/4Ω	Bipolar	Mono	HiFi	£74.95
UP5X	120W/8Ω	Bipolar	Моло	HiFi	£74,95
UP6X	60W/4-80	MOS	Mono	HiFi	£64.95
UP7X	120W/4-8Ω	MOS	Mono	HiFi	£84.95
Power SI	aves				
US1X	60W/4 Ω	Bipolar	Power	Slave	£59.95
US2X	120W/4 Ω	Bipolar	Power	Slave	£79.95
US3X	60W/4-80	MOS	Power	Slave	£69,96
US4X	120W/4-8	MOS	Power	Slave	£89.95

Please note X in part number denotes mains voltage. Please insert 'O' in place of X for 110V, '1' in place of X for 220V (Europe), and '2' in place of X for 240V (U,K,) All units except UC1 incorporate our own toroidal transformers.

WIRELESS WORLD MAY 1983

WIRELESS WORLD MAY 1983

www.americanradiohistory.com

WITH A LOT OF HELP FROM () LL IP ELECTRONICS LTD

PROFESSIONAL HI-FI THAT EVERY ENTHUSIAST

TO ORDER USING OUR FREEPOST FACILITY

Fill in the coupon as shown, or write details on a separate sheet of paper, quoting the name and date of this journal. By sending your order to our address as shown at the bottom of the page opposite, with FREEPOST clearly shown on the envelope, you need not stamp it. We pay postage for you. Cheques and money orders must be crossed and made payable to I.L.P. Electronics Ltd, if sending cash, it must be by registered post. To pay C.O.D. please add £1 to TOTAL value of order.

PAYMENT MAY BE MADE BY ACCESS OR BARCLAYCARD IF REQU'RED

	Post to: ILP Electronics Ltd., Freepost, 5 Graham Bell House, Roper Close. Canterbury, CT2 7EP, Kent, England Telephone: (0227) 54778. Technical: (0227) 64723. Telex: 965780.
Please send me the following	
Total purchase price	
I enclose Cheque Postal	Orders Int. Money Order
Please debit my Access/Barcla	ycard No
Name	
Address	
Signature	

WW - 008 FOR FURTHER DETAILS



WW - 011 FOR FURTHER DETAILS

Happy	y Me		dri	es	
Part type 4116 200ns 4116 250ns 4116 250ns 4816 100ns For BBC comp 4164 200ns 2114 200ns Low power 2114 250ns 2114 250ns 4118 250ns 6116 150ns CMOS 2708 450ns 2716 450ns three rail 2732 450ns Intel type 2522 450ns Texas type		1 off 90 .2.20 3.99 1.15 95 3.35 3.35 3.35 2.60 2.35 5.75 3.50 3.70	25-99 .81 .63 1.95 3.56 1.00 .85 3.00 3.00 2.25 2.10 5.00 3.15 3.30 4.35	100 up .78 .60 1.85 3.42 .90 .80 2:85 2.85 2.85 2.10 2.02 4.65 3.00 3.00 4.20	
6522 PIA£4.90 88LS120£2.20 Low-profile IC sockets: P	Z80A-P10 7002 A-D 7805 reg Pins 8 14 1	E2.99 Z8 E4.60 36 50 78	0A-CTC 91 12 reg 22 24	£2.99 £2.75 50 28 40	
Soft-sectored floppy discs 5-inch SSSD £17.00 8-inch SSSD £19.25 74LS series TTL, large sto	s per 10 in plasti 5-inch SSDD £ 5-inch DSQD £ 8-inch SSDD £ bocks at low price	19.25 5- 26.35 23.65 8- es with DIY	se: inch DSDD inch DSDD discounts	£25.50	
at a mix of just 25 pieces. Write or 'phone for list. Please add 50p post & packing to orders under £15 and VAT to total Access & Visa welcome. 24-hr service on (054 422) 618 Government & Educational orders welcome, £15 minimum Trade accounts operated, 'phone or write for details HAPPY MEMORIES (WWW)					
HAPPY MEMORIES (WW) Gladestry, Kington Herefordshire HR5 3NY Telephone: (054 422) 618 or 628					

RECHARGEABLE BATTERIES

PRIVATE & TRADE ENQUIRIES WELCOME

Full range available to replace 1.5 volt dry cells and 9 volt PP type batteries, SAE for lists and prices. £1.45 for booklet, "Nickel Cadmium Power," plus catalogue. ★ New sealed lead range now available ★ Write or call at:

SANDWELL PLANT LTD.

2 Union Drive, Boldmere Sutton Coldfield, West Midlands, 021-354 9764 Southern Office: 0462 733254

WW - 032 FOR FURTHER DETAILS

RADFORD

Audio Measuring Instruments, Audio Amplifiers, Loudspeakers and Loudspeaker Components for the professional and enthusiast

RADFORD AUDIO LTD.

10 BEACH ROAD WESTON-S-MARE, AVON BS23 2AU TEL. 0934 416033

WW - 022 FOR FURTHER DETAILS

WIRELESS WORLD MAY 1983

PRINTED CIRCUITS

Audio compressor / limiter - Dec. 1975-1 s.s. (stereo)	. £4.25
Cassette recorder-May 1976-1 s.s.	£5.00
Audio compander-July 1976-1 s.s.	
Audio preamplifier—November 1976—2 s.s.	£8.50
Additional circuits-October 1977-1 s.s.	
Stereo coder-April 1977-1 d.s. 2 s.s.	. £8.50
Low distortion disc amplifier (stereo)-September 1977-1 s.s.	
Low distortion audio oscillator-September 1977-1 s.s.	
Synthesized f.m. transceiver-November 1977-2 d.s. 1 s.s.	
Morsemaker-June 1978-1 d.s.	
Metal detector—July 1978—1 d.s	
Regulator for car alternator—August 1978—1 s.s.	
Wideband noise reducer—November 1978—1 d.s.	
Versatile noise generator-January 1979-1 s.s.	
200MHz frequency meter-January 1979-1 d.s.	
High performance preamplifier-February 1979-1 s.s.	
Distortion meter and oscillator-July 1979-2 s.s.	
Moving coil preamplifier-August 1979-1 s.s.	
Multi-mode transceiver-October 1979-10 d.s.	
Amplification system-Oct. 1979-3 preamp 1 poweramp	E4.20 each
Digital capacitance meter-April 1980-2 s.s.	£7.50
Colour graphics system - April 1980-1 d.s.	£18.50
Audio spectrum analyser-May 1980-3 s.s.	£10.50
Multi-section equalizer—June 1980—2 s.s.	. £8.00
Floating-bridge power amp - Oct. 1980 - 1 s.s. (12V or 40V) .	£4.00
Nanocomp 6802 or 6809 - Jan., July, 1981 - 1 d.s. 1 s.s.	£9.00
Cassette interface - July, 1981 - 1 s.s.	£1.50
Eprom programmer - Jan., 1982 - 1 d.s.	
Logic probe Feb., 1981 2 d.s.	
Modular frequency counters - March, 1981 - 8 s.s.	
Opto electronic contact breaker (Delco) - April, 1981 - 2 s.s.	
CB synthesiser - Sept 1 d.s.	
Electronic ignition - March, 1982 - 1 s.s.	

Boards and glassfibre roller-tinned and drilled. Prices include. VAT and UK postage. Airmail add 30%, Europe add 10%. Insurance 10%. Remittance with order to:

M. R. SAGIN, NANCARRAS MILL, THE LEVEL CONSTANTINE, FALMOUTH, CORNWALL

WW - 013 FOR FURTHER DETAILS

Toroidal Transformers

THE COTSWOLD "BUDGET RANGE" OFFERS BUILT-IN QUALITY COUPLED TO A RELIABLE DELIVERY SERVICE MOST TYPES

FROM STOCK

IEC 65 VDE 0550 BS 415 TO ORDER

PHONE TELEX, WRITE FOR DATA SHEET AND PRICE LIST

Cotswold Electronics LTD. Unit T1, Kingsville Road, Kingsditch Trading Estate, Cheltenham GL51 9NX Tel: 0242-41313 Telex: 897106

Sales Office in U.S.A. AVEL LINDBERG INC. Peacock Alley 116, 1 Padanaram Road, Danbury, CT 06810 U.S.A. 203-797-8698. Telex: 710-456-9984

WW - 053 FOR FURTHER DETAILS

.

WIRELESS WORLD MAY 1983



£250,000 OF COMPONENTS FOR SALE BY TENDER AS ONE LOT

BY STRATFORD AUCTIONS by order of the Liquidator A. P. WAITSMAN, ESQ

RE: C.T. ELECTRONICS (ACTON) LTD (IN LIQUIDATION) 270 ACTON LANE, CHISWICK, LONDON W4 5DG

AT THE PREMISES OF THE ABOVE ON MONDAY, 18th, TUESDAY, 19th WEDNESDAY, 20th APRIL, 1983

VIEWING FROM 10 a.m. to 4 p.m. AT 270 ACTON LANE W4 OR BY APPOINTMENT (Unless previously sold)

Closing date of tender forms: 22nd April, 1983

CONSISTING OF THE ENTIRE STOCK AT THE WAREHOUSE, i.e.:

CONNECTORS SWITCHES ASSORTED FUSES VARIOUS TV TUBES CABLE TRANSFORMERS RESISTORS NETWORKS

D TO A CONVERTERS

RELAYS MAINS FILTERS SLOW MOTORS DIGITAL MULTIMETERS CAR SPEAKERS

STABILISED POWER SUPPLIES

VERO PRODUCTS

SEMICONDUCTORS

ETC, ETC

THIS IS JUST AN EXAMPLE OF THE LARGE AMOUNT OF STOCK TO BE DISPOSED OF TENDER FORMS and all further information from:

THE AUCTIONEER: A. HOLLAND, ESO STRATFORD AUCTIONS 174 THE GROVE, STRATFORD, LONDON E15 1NS

TELEPHONE: 01-555 6149/6163

PLEASE NOTE BANKERS DRAFT OR CASH ONLY

TENDER FORM 50p

Wire everything in electronics world

Editor: PHILIP DARRINGTON 01-661 3128

Deputy Editor: GEOFFREY SHORTER, B.Sc. 01-661 8639

Technical Editor: MARTIN ECCLES 01-661 8638

News Editor: DAVID SCOBIE 01-661 8632

Drawing Office Manager: ROGER GOODMAN 01-661 8690

Technical Illustrator: BETTY PALMER

Advertisement Manager: BOB NIBBS, A.C.I.I. 01-661 3130

BARBARA MILLER 01-661 8640

JULIAN BIDLAKE 01-661 8641

Northern Sales: HARRY AIKEN 061-872 8861

Midland Sales: BASIL McGOWAN 021-356 4838

Classified Manager: BRIAN DURRANT 01-661 3106

IAN FAUX 01-661 3033

Production: BRIAN BANNISTER (Make-up and copy) 01-661 8648

Publishing Director DAVID MONTGOMERY 01-661 3241

Impossible loyalties

A common assertion by those who have a vested interest in the retention by a company of engineering knowledge and skills is that engineers owe allegiance to the organization that employs them. Engineers, it is said, should preserve company secrets, even when it would be to the public good to disclose them, and should not behave in any way which would damage the organization, though it may be acting in an impossible manner. Engineers, in short, must be loyal to their organization.

organization. This is a curious use of the world 'loyal'. Two prerequisites must be present in a relationship before loyalty can enter – the two parties concerned must be people and the loyalty must work both ways – neither of which conditions can apply between an employee and his organization.

Loyalty is normally regarded as existing between friends or among people who work together. It may be possible to display loyalty to a football team or to a school or any other group, but it is to the people in the groups that the loyalty is shown. An organization consists of people, but in the sense in which employees are exhorted to be loyal, it is the organization itself which claims the loyalty. In such a relationship, there is no personal link to stimulate loyalty, which is a moral attitude, impossible to attribute to an organization. Loyalty to an organization is rendered more meaningless by the lack of any return in the attitude. An organization does whatever it must do in its own best interests, heedless of any benefits or harm to anyone. It is completely impersonal and cannot display loyalty to any person. The link between organization and employee is therefore one-way only and loyalty cannot exist.

Loyalty is considered to be a praiseworthy attitude, and it makes little sense to describe as loyal a person who acts in a less than praiseworthy manner to demonstrate his loyalty. Could one be loyal to a mass murderer, or to a group of terrorists? How, then, could an employee be loyal, even if one is to disregard all the foregoing, to an organization which makes profits from the sale of offensive weapons, or seeks to work in any way against the common good?

It is in this area, of the direction of responsibility, that engineering professionalism needs a close look. A professional considers the interests of his client (employer) before those of the rest of society, regarding, in the process, the results of his work as being the responsibility of his employer.

This is an anti-social attitude of mind, which in the perilous 1980s should be closely re-examined, particularly when the professionals concerned are engineers.

Data decoder for UOSAT

This high-performance correlation demodulator can decode data or picture information from the UOSAT spacecraft either directly off-air or from tape-recordings. It may be connected to a printer, v.d.u. or computer as the user wishes.

Since UOSAT's digital data is sent as 1200Hz or 2400Hz tones, a possible method of decoding it is to time the zerocrossings of the signal. Decoders based on this principle, however, are highly susceptible to noise and interference. Their performance depends on the audible signal-to-noise ratio, which is in turn directly dependent on the audio bandwidth; and the bandwidth cannot be reduced indefinitely without also attenuating the signal.

A more promising approach is to use a correlation decoder: this matches the incoming signal against synthesised replicas and in doing so extracts information much more effectively. In consequence its error performance is dependent only on the energy-density of the noise, which is independent of the audio bandwidth. In this way a signal can be decoded uncorrupted even though it seems to be buried in noise: for example, 45 baud data signals can be decoded without errors at a noise-to-signal ratio as poor as 5:1. This type of system is known as a matched filter.

The decoder described in this article comprises a channel filter, a 1200 baud demodulator, a 300 baud demodulator, a lock detector and a line-synchronization detector for the image data from UOSAT's c.c.d. television camera. Of these, the 1200 baud demodulator is central to the design; the other circuits may be omitted if the user does not require them. Alternative data-rates can be effected by changing timing components. The system does not include image display circuits since a design for these is available from AMSAT-UK¹.

Decoder outline

The decoder's task is to distinguish in the presence of noise between the two tones. possible within a bit-period. The essential tool for this job is a correlator (Fig. 3). The signal to be detected is multiplied by its replica and the product is accumulated over a signal interval. Maximum output indicates a perfect match, zero output no match. Now, since 0 and 1 signals are mutually exclusive, the output of two such correlators may be compared to find the better match at the end of each bit-interval (Fig. 4). This is the matched filter. For timing, a bit rate clock is required, and must be extracted from the incoming sig-

by J. R. Miller, B.Sc.

nal; this rate may be either 1200 or 300 baud. The video line-sync code may best be detected using a window correlator. As the name suggests, this inspects a short sequence of the data-stream as it passes by, looking for a particular pattern. In the case of the line-sync code, the window would

Data transmissions from UOSAT

The satellite can transmit a variety of data formats at a number of popular speeds, as directed by ground-station command. The data includes telemetry, news bulletins and camera images.

Telemetry Information is sent in 12bitASCII code: one start-bit, seven data, one even-parity and three stop-bits. A sample block is reproduced in Fig. 1. The first two lines are the 45 spacecraft status bits; the next six lines display 60 telemetry values, prefixed with identifiers 00-59. Translation of the three information digits is simple. For example, the right hand column gives temperatures of the six faces of the spacecraft. which convert as T=0.2×(474-N) degrees Celsius. A complete list is avail-able through AMSAT-UK¹. There are occasional variations to this format; explanations then accompany the data. The data rate is usually 1200 or 300 baud, although 45.45 baud (Baudot code), Morse code and 'Digitalker' synthetic speech are sometimes used. News bulletins are sent as text and typically contain operational information, orbital data and acknowledgements of reception reports. The format is 11-bit ASCII with two stop-bits.

Image transmissions from the spacecraft's c.c.d. camera experiment have a 256×256 pixel format with a 16-level grey-scale (four bits). The ground area seen in an image is about 500km square⁵.

The transmitted sequence is illustrated in Fig. 1b, and is sent in a linesynchronous manner, i.e. 256×4 bits for each line, and 256 lines. Each line is preceded by a line-sync code, and each frame by a frame header. The line-sync code is 32 bits,

01011011101001000101101110100100

be 32 bits long with the correlator threshold set perhaps slightly below 32 'votes', giving some immunity from occasional corrupted bits.

Processing

Since the signal carries virtually no information in its amplitude, hard-limiting it will allow subsequent multiplications to be carried out by exclusive-or gates (Fig. 5). The two accumulators and the decisiontester described above are reconfigured

(hex 5BA45BA4). Thus a line is 1056 bits long. The frame header consists of a shortened line composed of 31 line-sync codes, preceded by normal line-sync, and is 1024 bits long. Pixels are coded 0000 = black. 1111=white. MSB is sent first. A complete frame comprises 271360 bits, and at 1200 baud is transmitted in about 3.77 minutes.

Fig. 1a. Typical telemetry block from UOSAT. The two identical lines of status bits are followed by 50 telemetry values. These values may easily be decoded using the published calibration equations

 ARSAT
 10100
 10000
 00000
 00000
 00100
 00000
 10101
 11100
 00000

 ARSAT
 10100
 10000
 00000
 00000
 00100
 00000
 10101
 11100
 00000

 0440
 01060
 02698
 03000
 04000
 0555
 04750
 07555
 08447
 04447

 0140
 11200
 12000
 10000
 10407
 12047
 18448
 19444

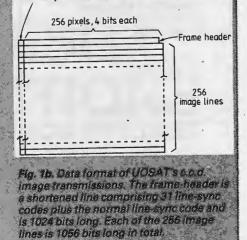
 0170
 21672
 23005
 24007
 25418
 24422
 27266
 28445
 24452

 30330
 31210
 22655
 32206
 34013
 33301
 33747
 34511
 39442

 91104
 1520
 42697
 3173
 4401
 45000
 4603
 47463
 48466
 47541

 91180
 51090
 52283
 33428
 34609
 55441
 56015
 57430
 58507
 59427

Line-sync code, 32 bits = hex 5BA45BA4



WIRELESS WORLD MAY 1983

www.americanradiohistory.com

Binary two-tone encoding

Data at 1200 bits per second is encoded as synchronous audio frequency-shift keying (a.f.s.k.) with one cycle of 1200Hz for 'mark' and two cycles of 2400Hz for 'space' (Fig. 2). This audio then frequency modulates the RF carrier, and may be detected using an ordinary emateur n.b.f.m. receiver, preferably with the de-emphasis reduced to about 50 microseconds so as to preserve correct phase relationships. Other baud rates use the same coherent tones, but bit transitions occur asynchronously: the modulation is inverted with respect to that used for 1200 baud.

Note that the ASCII polarities are: space=start=data 0, and mark=stop =data 1. For the c.c.d. image, 0=1200Hz and 1=2400Hz. The f.m. deviation is quite small: at 145MHz it is 600 and

here as a subtractor followed by a single accumulator. At the end of each bit-interval the decision is clocked into an output buffer and the integrator's output is zeroed in readiness for the next bit.

To generate the tone replicas (which may now be square waves) and to provide timing signals, a 1200Hz clock is extracted from the input signal using a phase-locked loop (p.1.1.). This acts on both tones, the contribution from the 2400 product being weighted half that of the 1200 product. A loop-gain of 1500 ensures that static phase errors are kept to a minimum; these might otherwise be troublesome because of oscillator drift or because of speed variations when decoding data recorded on tape. This gain corresponds to a voltagecontrolled oscillator swing of 750Hz with respect to a nominal frequency of 1200Hz. With off-air signals the loop-bandwidth can be as little as 2Hz before acquisition of lock becomes inconveniently slow. However, during tape replay the bandwidth must be narrow enough to minimise the effects of signal noise though wide enough to accommodate speed variations in the tape machine, especially wow. With a cheap cassette machine the figure is likely to be about 20Hz.

A p.l.l. is merely a continuous correlator with feedback arranged to drive the phase of its replica to yield an average correlation of zero. This condition also occurs when the input is random noise; so it is useful to include a lock-detector. Lock can be indicated by a meter.

In synchronous 1200 baud mode, the bit-rate clock is by definition provided by the signal tones; however, at asynchronous rates (e.g. 300 baud) the clock must be extracted from the data itself. The data must therefore be detected first in some non-synchronous way, and for this a simple RC filter is sufficient (Fig. 6). The spectrum of this random data signal has a null at the bit-rate, but it does have energy at half the bit-rate. Thus if the data is squared, a spectral component will appear at the bit-rate with constant phase, which is what is required. A suitable way of doing this is to exclusive-or the data with itself delayed by half a bit-period. This generates a single cycle of bit clock for each data transition. This signal can be made contin-



435 025MHz

Dass

uous by another p.l.l., which can then be used to operate the data-correlator's dump-reset and so provide coherent detection.

Image line sync detection is effected by clocking the detected 1200 baud data into a 32-bit shift register (Fig. 7). The output from each stage is added or subtracted in an analogue summing circuit, according to whether the bit to be tested is a 1 or a 0. When all 32 bits are nestling in the 'memory' maximum output is obtained from the summation. A clipping threshold set at, say, 30 'votes' allows for up to two



Input signal + noise

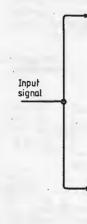


Fig. 4. A matched filter. The output of a pair of correlators is tested to find the better of the two matches. In the practical circuit, this decision is effected by a subtraction operation.

Space Fig. 2. Synchronous two-tone a.f.s.k. encoding. At 1200 baud, as shown here. data is synchronous. At other speeds, data is asynchronous and transitions occur at random phase angles within the tones. These audio-frequency tones modulate UOSAT's cerrier on 145.825MHz or 1200Hz for the two tones, although at 435MHz it is somewhat wider. The maximum doppler shift for the 145MHz transmission is ±3.5kHz, with a rate-ofchange reaching 50Hz/s on an overhead

bit errors. It should be noted that since the line-sync code contains 16 bits repeated, there will be a half-amplitude correlation peak 16 time slots before and after the main peak. This is caused by the first block of code (hex 5BA4) passing through and matching the template provided for the second block, and vice-versa. If this peak were not present then the voting threshold could be set even lower. The code is not ideal.

Circuit notes

The complete circuit diagram is shown in Fig. 11. Although the system was designed for 12V operation, it will work with supplies between 6V and 18V. (For supplies above 15V, cmos devices numbered with a 'B' suffix should be used.) A half-V_{DD} bias is incorporated to 'float' the op-amps. Wire-wrap construction was used for the prototype, with components mounted on dil headers for easy experimentation. Layout is not particularly critical, though it would be prudent to keep the input circuits and the two p.l.ls apart to minimise stray pick-up.

The channel filter has a 3dB cut-off at 3000Hz and is a fifth-order Bessel type, with a very flat group delay (about 135 microseconds) which introduces no ringing or phase-distortion. Interstage a.c. coupling reduces the response below 300Hz. Equivalent noise bandwidth is

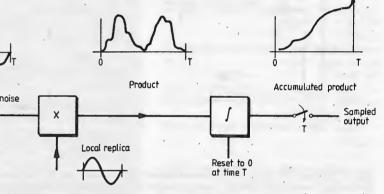
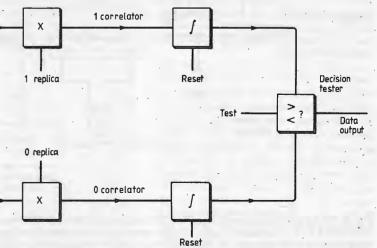


Fig. 3. Basic elements of a correlator. A (noisy) incoming signal is multiplied by a perfect local replica and the product is integrated. At the end of the data interval the resulting accumulation is tested. The accumulator is then usually reset and the process repeated. If the signal exactly matches the replica, the output is at a maximum.



3300Hz. The filter is not essential when using de-emphasised signals from a typical f.m. receiver. However it must be used if wide-band noise is present during, for example, performance testing or with signals direct from the receiver's f.m. discriminator.

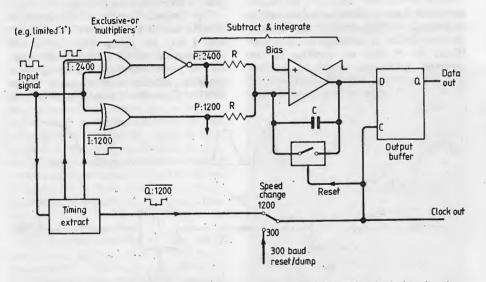
The limiter (IC_{1c}) will operate on a few millivolts of signal. The input polarityinvert switch S₂ is needed as receivers and tape-recorders will have arbitrary inversions built in, and the polarity of 1200 and 300 baud signals differs. The signal presented to the multipliers must be in the correct sense.

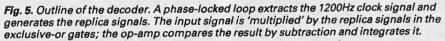
The main p.l.l. (IC₂, IC₃) operates at 19 200Hz. It is followed by a four-bit divider and some logic to generate the replicas I:1200, I:2400, Q:1200 and Q:2400 together with the synchronous integrateand-dump timing. The circuit has a loop bandwidth of 20Hz.

An inspection of the waveforms entering the integrator (Fig. 8) shows that accumulation occurs only during the second and third quarters of the basic 1200Hz rhythm. (Because the tones have lost their sinusoidal character through limiting, it is only during this period that they differ.) Thus in synchronous 1200 baud operation the decision 'transfer to output buffer' can take place at the 3T/4 point, and the capacitor can be reset at leisure during the succeeding fourth and first periods. During asynchronous operation, however, 'dump-and-reset' can occur at random times and must be accomplished rapidly.

Acquisition of lock in the main p.l.l. is detected by summing the product of the signal with I:1200 and I:2400. Lock information is available during the first and fourth quarters; the analogue switch IC7c admits only this energy to the op-amp RC smoother IC_{8b}. The circuit has a gain of 10 to emphasise marginal lock conditions and will 'end-stop' otherwise. A bistable output buffer (IC9b) is used as, being on the same chip as the data output buffer, it will have the same threshold.

Extraction of non-coherent data is effected by the continuous correlator R23, R24, C14. The time-constant or 'memory' should be short enough to avoid excessive inter-bit interference but long enough to





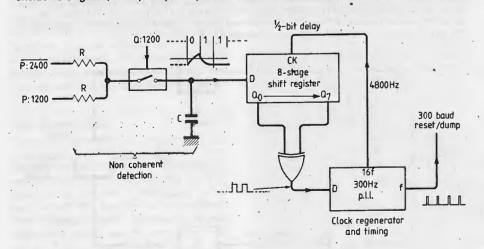


Fig. 6. 300 baud bit-clock extraction. The 300 baud signals are asynchronous and data transitions do not necessarily occur at zero-crossings of the transmitted tones. The data is multiplied by itself delayed, to give one cycle of 300Hz for each data transition. A narrowbandwidth p.l.l. regenerates from this a steady 300Hz bit-clock which is used to drive the reset-dump section of the coherent detector in Fig. 5. Note that the non-coherent detector effectively is the same as the integrator of Fig. 5, with R replacing the reset switch.



James Miller, who is 38, pitched into electronics at an early age with a crystal set. Later he obtained a B:Sc.(Hons) in electronic engineering and then worked for Marconi and Sperry Gyroscope. Seven years ago he joined Cambridge Consultants to work on design and development in signal processing, electronics, computing, optics, non-impact printing and manufacturing technology. His interest in wireless continues through amateur radio (G3RUH), and a passion for satellites has to be shared with cooking and eating, opera and Wagner, the City of Cambridge and other fine things. He does not own a ZX81.

smooth out noise. A value of a quarter to a half of a bit period is usual. The time-constant used introduces a quarter-bit lag, which is convenient for subsequent timing requirements. The asynchronous data may be used directly from this point if required, though its timing will be very ragged and the error rate somewhat high. The analogue switch IC7b is only 'on' during the second and third quarters of each 1/1200s period: this keeps out non-information during the first and fourth quarters and at the same time prevents decay of the capacitor voltage and hence loss of information already stored.

To extract the asynchronous bit clock from the 300 baud stream, an eight-bit shift register IC10 is clocked at sixteen times the bit rate to provide a half-bit delay. The first and last stages are exclusive-or gated to generate a noisy bit clock which then feeds the second p.l.l., IC11 and IC12 (another correlator). A four-bit divider and logic provide the bit clock replica I:300 and the carry is used to reset the data correlator as described above. Circuit values shown are for 300 baud; other rates require the values of C12, C14, C15, C₁₆ to be changed pro rata. The p.l.l. bandwidth is about 1Hz. A lock indication is obtained by multiplying the noisy bit clock by Q:300 and smoothing the result.

The c.c.d. line-sync detector is a 32-bit shift register and consists of IC9a for the first bit and IC14-IC17 for the remaining 31. On the circuit diagram, bits are shifted from right to left.

No output buffering is shown in the diagram: the user should add it as required. At the output, ASCII start-bit polarity and data 0 are high, stop and data

www.americanradi

1 are low; image bits from the c.c.d. camera are 1 high and 0 low; data clock is significant on high-to-low transitions; lock and line-sync are high true and are synchronous with data output.

Setting up

An accurate audio generator, oscilloscope and multi-meter will be needed, as well as a telemetry test data tape. To set up the line-sync detector it is necessary to have a c.c.d. data tape. These signal sources may be either recorded off-air or obtained via AMSAT-UK. (The data on the latter's tapes differs slightly from the format now transmitted by UOSAT. However, this does not affect their use.)

Main p.1.1.: apply noise to the signal input (noise from the receiver will do). Using R₆₆, adjust the v.c.o. of IC₂ to 19200Hz. If this cannot be effected change the timing capacitor C10. Do not change resistors, as this will affect the p.l.l. performance characteristics. A 4:1 spread in nominal oscillation frequency of a 4046 chip is quite typical. Applying 0V and then VDD to pin 9 of the p.l.l. chip IC₂ should result in a total frequency swing at the divide-by-16 output (IC₃ pin 15) of about 700Hz.

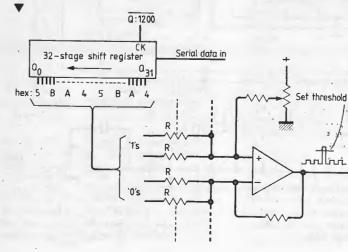
300 baud p.1.1.: adjust the centre frequency to 4800Hz with R₆₇; if necessary alter C16 to achieve this. Total frequency swing should be 600Hz at the divider output (IC12 pin 15).

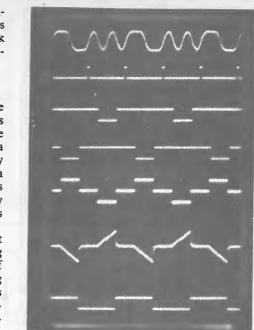
Half supply voltage: still with noise applied to the input, switch to 1200 baud operation and adjust the half-supply-voltage control R₆₅ until the output buffer bistable yields 1 and 0 with equal frequency. This may be easily observed by connecting an analogue voltmeter between the Q and \overline{Q} outputs of IC_{9a}, pins 1 and 2. It should read zero.

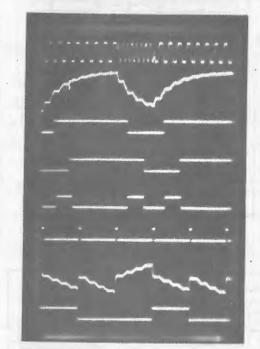
Performance checks: apply a 2400Hz tone to the input and verify that the main p.l.l. locks and continuous 1 data is output. Repeat for 1200Hz and observe continuous 0 data. Flip the input invert switch. There

Fig. 7. Line-synchronisation detector for UOSAT's c.c.d. image transmissions. A 32bit window-correlator offers excellent immunity from corrupted code bits. When the code to be detected (hexadecimal 5BA45BA4) arrives in the shift-register, the output of the analogue summer reaches a maximum. If the threshold is set at, say, 30 votes out of the possible 32, errors in up to two bits will be tolerated.

WIRELESS WORLD MAY 1983







(a) Input signal: (1)01010, IC1 pin 10 (b) Extracted 1200Hz clock, IC3 pin 15 (c) Signal \times 0 replica, IC₅ pin 10 (P:1200) (d) Signal \times 1 replica, IC₅ pin 11 (P:2400) (e) P:2400 minus P:1200

(f) Integrator output, IC8 pin 1

(g) Data out, 101010, ICg pin 1

Fig. 8. 1200 baud waveforms. Traces a to g show 5-bit noise-free signals from a test source. The horizontal scale is 417µs per division. When noise is present, the triangles in trace f become ragged and diminished.

(a) Input signal, (1)00100, IC1 pin 10

(b) Incoherently-detected signal, IC10 pin 7

(c) Half-bit delay, first stage, IC 10 pin 5

(d) Half-bit delay, last stage, IC₁₀ pin 2

(e) After the exclusive-or gate, IC13 pin 3

(f) The extracted 300 baud clock, IC₁₂ pin 15

(g) Output of the integrator, IC8 pin 1

(h) Data output, 10010(0), ICg pin 1

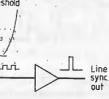
Fig. 9. 300 baud waveforms. Horizontal scale is 1.67ms per division. Note that signal transitions of the input data are asynchronous with respect to the tones. Each transition in trace b gives rise to one proto-cycle of 300 baud clock, which is regenerated by a p.l.l. as in trace f. The total data-processing delay is equivalent to one bit-period.

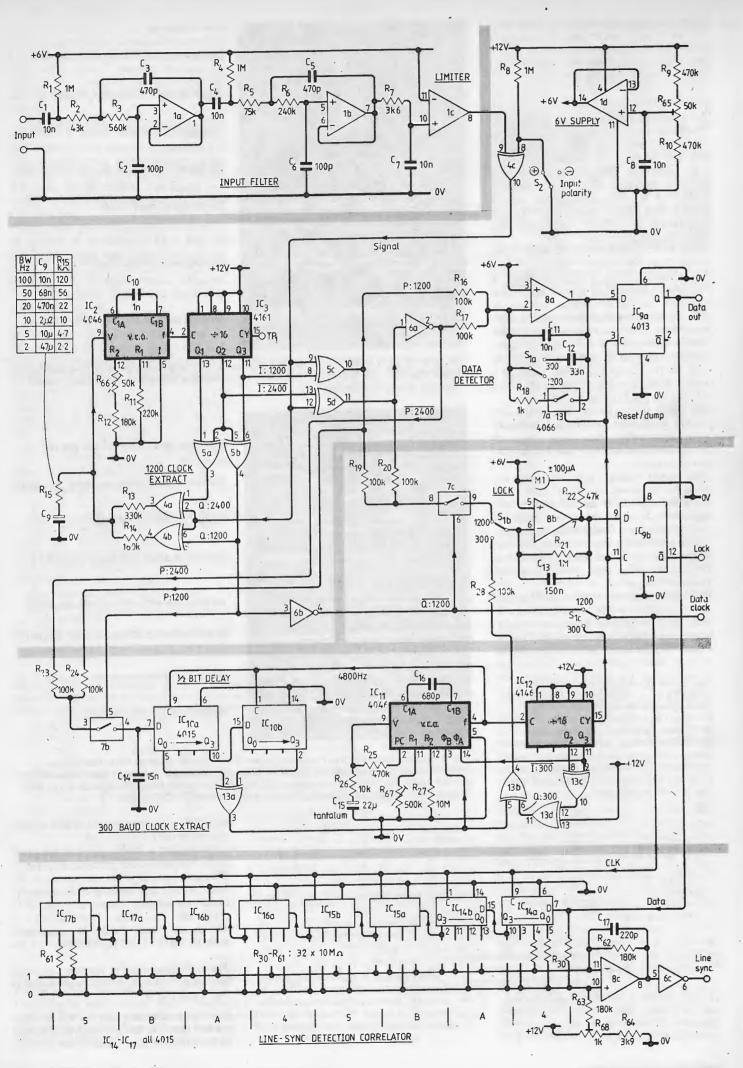
> should be a momentary loss of lock-indication while the p.l.l. recovers.

> Now inject a 150Hz signal at the input to the 300 baud clock extractor IC10 pin 7. This simulates 101010.... reversals at 300 baud. Verify that the loop locks properly. Check for similar operation using 75Hz (11001100....), 50Hz (11100011100....), and so on. Lock should be maintained with 18.75Hz (1111111100000000....) input.

> The system can now be checked out using test tapes, referring to the waveforms in Fig. 8 and Fig. 9.

> Line-sync detector: play the c.c.d. camera test tape into the system, which should be set to 1200 baud. Observe the bit sync





32

www ame

◄ Fig. 11. The complete data demodulator. 1200 baud or 300 baud decoding is selected by S1. Op-amps are TL084 or equivalent, exclusive-or gates are all 4070 and inverters 4069. C2, C3, C5-C7, C10, and C16 are polystyrene, 5% tolerance.

correlator output IC₈ pin 8. At the end of each line the 'peak' will be clearly visible, as will minor peaks. Now add noise to the input signal, sufficient to start creating data errors. The peak will be seen occasionally to drop by one or two votes as the noise is increased.

Adjust the threshold control Ree so that the peak just crosses the output buffer threshold on 32, 31 and 30 votes, but not on 29. (This is easier to do than describe!) There is little point in going lower: at a biterror rate of 1 in 12 the image would be useless yet there would still be an even chance of sync detection.

Main p.l.l. loop bandwidth: the aim in selecting the loop bandwidth is to minimise the combined effect of noise and tape-recorder wow. To achieve this, record about ten minutes of 2400Hz sinewave tone on the recorder. An initial loop bandwidth of 20Hz should be used. Replay the tape and, triggering off the p.1.1. output, estimate the peak-to-peak timing jitter T_j seen on the input signal. Now input the 2400Hz tone directly from the audio oscillator. Gradually add noise until the data output at 1200 baud begins to give spurious zeros at a rate of about one per second. Measure the peak to peak jitter once again, T_n. The optimum bandwidth is roughly equal to $20 \times T_j/T_n$. Use the

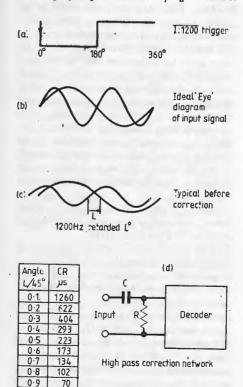


Fig. 10. At the input, the 1200Hz tone will probably be retarded with respect to the 2400Hz tone. A suitable CR phasecompensation network can be selected from the table. If instead the 1200Hz tone is found to be advanced, R and C should be interchanged to give a low-pass network. The left-hand column of the table would then have to be re-labelled "1-L/45".

WIRELESS WORLD MAY 1983



The amateur scientific satellite UOSAT. built at the University of Surrey, was launched by NASA on 6 October 1981. Its 515km-high polar orbit has a period of approximately 95 minutes. UOSAT's two main data beacons transmit on 145.825MHz and 435.025MHz: reception is possible during favourable passes on an ordinary amateur two-metre receiver with a quarter-wave whip aerial. A recorded news bulletin which also gives orbital predictions is available by telephone on Guildford (0483) 61202.

will be degraded.

Phase problems

A correlation decoder is only as good as the assumptions implicit in its design. Most fundamentally, the input signal (limited) and the replicas should be identical. During the passage through the transmitter, receiver i.f., f.m. discriminator, de-emphasis, audio amplifier and possibly a tape recorder some relative phase shift of the 1200 and 2400Hz tones is inevitable. Full performance will only be realised if this is corrected.

To examine this, trigger the oscilloscope from the main p.1.1. I:1200 signal, one sweep per bit, and examine the input signal where 0 and 1 tones will be seen superimposed. The ideal is depicted (noiseless) in Fig. 10b; note the equal amplitudes and the crossover exactly in the middle.

Most likely it will be found that the 1200Hz tone is of larger amplitude, and slightly retarded (Fig. 10c). This can usually be cured with a CR high pass network at the system input (Fig. 10d). Adjust components until the crossover sits on the zero line as in Fig. 10b. If the 1200Hz tone is advanced than an RC low-pass network should be used.

Any problems (such as ringing) should be investigated and the source located. It may be found advantageous to bypass the receiver's audio stages. Signals could also be taken directly from the f.m. discriminator and separately de-emphasised.



table to select new components for R15 and C9. Replay the tape; peak to peak jitter should be less than about 40µs. If it is significantly larger, then the performance

Performance

If we define 'negligible errors' as an error rate of 1 in 105, for a data rate of 1200 bit/s and bandwidth 3300Hz the 'audible' signal to noise ratio should exceed 7.3:1, a signal at the receiver r.f. input of about 0.2 uV into 50 Ω . So far as it is possible to measure this with precision, the figure is borne out in practice.

Excessive noise such as vehicle ignition spikes are a nuisance on weak 1200 baud signals; since they are typically of 1ms duration they can obliterate a whole bit. No add-on decoder can cope with this situation - it is a receiver problem, created in the f.m. de-emphasis network, which stretches noise that in the i.f. bandwidth once had a harmless duration of a few tens of microseconds. The problem is much reduced by taking signals direct from the discriminator.

At 300 baud the expected 6dB noise performance improvement over 1200 baud operation is realised (though at a quarter of the information rate). The decoder is virtually immune to ignition spikes, since a 1ms pulse will only squash about one-third of a bit, leaving the other two-thirds unaffected (albeit 2dB more vulnerable to other noises). The bit sync extractor will work quite satisfactorily on signals of only one bit in eight, at signal-to-noise ratios too small to be useful.

It should be remarked that the decoded data can be further processed by computer before display by a v.d.u. or printer. 12-bit ASCII (for example) contains five or six redundant bits, yet an error in any of these will cause a misprint of the true character. In fact, of the 6336 bits in a telemetry frame only 765 are information-bearing. Post-detection processing could obviate the effect of errors in the other 5571 bits.

For displaying the image data on a television screen, a converter design is available from AMSAT-UK; printed circuit boards will be offered when the commissioning of the c.c.d. camera has been completed.

WAXA77

References

1. AMSAT-UK, London E12 5EQ, England: UOSAT technical handbook, £3.00; 1200/300 baud data test tape, £3.50; c.c.d. camera simulation tape £3.50. Prices include packing and UK postage; overseas postage extra. A stamped addressed envelope should accompany enquiries. AMSAT-UK depends on donations. 2. Viterbi, A., "Principles of coherent communication". (McGraw-Hill, 1966). 3. Sweeting M. N., "UOSAT, an investigation into cost effective spacecraft engineering". The Radio and Electronic Engineer vol. 52 No. 8/9,. August-September 1982 pp. 363-378. Whole issue devoted to UOSAT systems. 4. Mansi L. S. A. and Clarke R. A., "UOSAT telemetry system", ibid pp. 417-424. 5. Trayner C. P. and Jeans, T. G., "The development of a satellite-borne Earth imaging system for UOSAT", ibid pp. 398-402.

Acknowledgements

Thanks are due to my colleague Philip Howarth for his comments and co-operation during the evolution of this decoder, to Steve Temple for image processing, the University of Surrey spacecraft team, Cambridge Consultants Ltd for their indulgence, and to UOSAT itself.

WIRELESS WORLD MAY 1983

- 1 Theories and miracles 2 Electromagnetic analogy 3 Impact of the photon 4 A more realistic duality? 5 Quantization and quantization
- 6 Waves of improbability 7 Limitation of indeterminacy
- 8 Haziness and its applications
- ▶9 Doctrines of Copenhagen 10 Judgment and prognosis

A Hereite's Guide, es The doctrines of Copenhagen

The doctrines (literally, teachings) of the Copenhagen School served to detach the modern quantum theory from common sense. The key to the aberration was the diehard refusal to admit that the traditional field-theory concept of continuity, on which the wave theories are based, is incompatible with discrete and discontinuous quanta, or particles.

I have called much evidence in the cause célèbre of Physical Realism versus the Copenhagen School, but the evidence I have called is only a very small fraction of the physical evidence available. I have called no mathematical evidence at all, and indeed I have been careful to avoid mathematical argument of any kind. It is true, as Galileo said, that mathematics is the language of physics, but as far as I am concerned that is as far as it goes. It is not a particularly good language from a physicist's point of view and sometimes, as for instance when it is asked to handle simple matters like Fresnel diffraction or the length of the circumference of a planet's orbit, it can prove distinctly awkward and inelegant. Certainly Sir James Jeans was over-enthusiastic when he created God in his own image by claiming Him to have been a mathematician, but his attitude was perhaps not extreme for the 1930s era when most of the dubious doctrines were propounded. A prime difference between physics and mathematics is that physics is, or should be, subject to the strict discipline of the experimental method, whereas mathematics is not. The case that I must now summarize on behalf of the prosecution is a case in physics, not mathematics.

I believe there can be little doubt but that modern physics took a wrong turning in the 1930s. The outward and visible sign of the trouble was a denial of realism in natural philosophy and the espousal of a particular mysticism in its place. As far as I have been able to discern it was the result of a purely human whim, odd perhaps but understandable in that post-war period; for none of the reasons commonly advanced as causes of the philosophical revolution can stand up to a cold, scientific inquisition either together or severally. We can be reasonably sure, at any rate, that the real causes were not technical- It would therefore seem unprofitable to hazard guesses as to why it all happened, which is a question more for a psychologist or comparative theologian than for a physicist. Closer to home we can examine what went wrong and how it went wrong, as steps from which we may obtain hints toward our aim of eventual counter-revolution - that is, of trying to put modern physics back onto the intellectually honest philosophical road.

I have said enough about the three really glaring philosophical crimes of the Copenhagen School, their confusions of matterwaves with probability theory, of meta-

by W. A. Scott Murray B.Sc., Ph.D.

physics with physics, and of measurement with fact, not to have to rediscuss them here. They were outstanding. However, there has always been a tendency to allocate to physical theories an importance of a more fundamental kind than they really warrant. One instance of this is the doctrinaire concept of the physical reality of the electromagnetic field. If we take note of what experiment actually says, as opposed to what we might prefer it to say, we find that light in vacuo is not influenced by electric or magnetic forces, and we may deduce from this that neither light waves nor photons can be of electromagnetic origin; it is electrons which are affected by such forces, not photons! The great Electromagnetic Theory appears as an analogy of Nature, sometimes as a very useful and accurate analogy, sometimes as a definite failure, but at no time does it seem to afford us a sound conceptual model of the working of the real, physical world.

Conceptual models are, in fact, of very great importance in physics. They enable one experience to be correlated with another so that the whole becomes greater than the sum of its parts and scientific progress is thereby made. Such models enable us to visualize the concepts within theories: the earth rotating, not the heavens; planetary electrons orbiting an atomic nucleus; the electron itself, a tiny torus of energy spinning mechanically at the speed of light. But during the 1930s there grew up a doctrine that the "master texts" of modern physics must lie in one or other of the differential equations of the quantum mechanics, and that one need never expect to be able to translate those equations into conceptual models - indeed, any attempt to do so tended to be derided as mechanistic and old-fashioned. (The real reason why such models cannot be built is that the mathematical concepts they would have to express, such as "symmetric and asymmetric wave functions", are neither physically plausible nor credible, in their application.)

In its most extreme form this doctrine of mathematical supremacy claims that the unprovable mathematics of the wave theory represents reality and that the physical world of our senses - and of our scientific instruments - is an illusion, a set of moving shadows on the wall of Plato's cave. Some people do actually believe this, but I assure you there is no experimental evidence of any kind to support it and it is the purest fancy. Its appeal is to the innate mysticism which haunts the depths of every human mind. In more practical form, but still fanciful, it becomes the doctrine of the New Mechanics, which says that the old-style mechanics of Newton and Galileo has been proved wrong and must be replaced by a new and correct mechanics, namely the "wave" or "quantum" mechanics. Two comments

may be offered in reply to that self-aggrandising claim. The first is that experiments in microphysics have not shown the older mechanics to be wrong, but merely to be incomplete - and correctably so. The second is that according to the proposed new mechanics the motion of the earth in its yearly journey around the sun is not controlled by a force of gravity (Newton) or by spacetime curvature (Einstein), but by a system of matter-waves of frequency "perhaps" -10⁶⁶ cycles per second - yes, negative, going the opposite way! - which maintains its coherence precisely all around the orbit. You and I do not have to believe such far-fetched imaginings.

In a way it is to our advantage to have such an obvious example of failure of the wave theory in front of us, because it encourages us to go ahead and to question some of its other doctrines. I would like to spend a few moments now on the doctrine of the Observer. This arose, you may recall, in an attempt to evade the consequences inter alia of the infinite phase velocity of de Broglie or Schrodinger-type "matter-waves" by declaring them to be "unobservable". It was argued that a physicist should not ask questions about anything that he could not observe, and in due course the doctrine became enshrined as a Principle of modern physics: "No quantity which cannot be 'observed' is of any concern to science".

Now that statement has a fine, "fundamental" ring to it, but its true meaning was that the physicists of the Copenhagen School were preparing to shirk some of the duties of their profession. It leads straight to the following:

"An electron can be observed only when it interacts with matter or radiation: therefore it is of no concern to physics while it is in empty space"

The quotation is from Dirac, I believe; Bohr agreed with him. The argument was actually advanced to evade the problem of the indivisible electron in a "diffraction" experiment - ignore it and it may go away! A more conscientious view is that physics is the study of the workings of inanimate Nature, and that it should be concerned with all physical phenomena whether we can observe them or not. On this view the previous statement might read, with a more graceful humility:

"We infer that an electron in free translational motion obeys the conservation laws, although we accept that we cannot confirm experimentally that it does so". (In fact, of course, within certain limits we can.)

The real danger of this doctrine of the observer does not lie in its assertion of the irrelevance to physics of "unobservable" fundamentals such as, for example, the mechanical structure of an electron as a physical particle, although by categorising them as improper questions it has in practice inhibited discussion of them for fifty years. Much more serious philosophically is the assertion that since we cannot "observe" an electron (or any other particle) between its interactions with other particles or radiation, the electron may go wherever it pleases between such interactions. The argument runs that as we cannot observe it during the interval we

cannot prove that it obeys the conservation laws during the interval - or, more to the point, we cannot disprove the contrary, as in article 8 (page 62, April issue).

This has two very important illogical consequences. First, it renders the Copenhagen concepts of microphysics unimpeachable on internal grounds, because whenever these concepts call for violation of the conservation laws (as they frequently do) the defence has only to cry 'unobservable" and the prosecution, however valid, must then collapse -if one accepts the magnificent, self-sustaining doctrine of the observer. The second consequence is that the

disciplines of physics and logic can now be bypassed with impunity: anybody henceforward can advance any "theory" without deference to physical discipline, except perhaps in the form of polite lipservice; for he has only to include one "unobservable" (or "virtual") quantity to ensure that his proposal cannot be disproved, either theoretically or experimentally. And if, like any other article of faith, it cannot be disproved, then one cannot in logic deny that it might be true. I am sure that my physicist colleagues will be able to call to mind at least half-a-dozen such pseudotheories in "modern physics" without assistance from me.

This variant of the observer doctrine is highly mystical, as it declares that a particle may pass from observed point A to observed point B without ever having to traverse the "unobservable" region in between. (The hard-headed layman will scarcely credit that this is the established doctrine of our modern physics, but I promise I'm telling the truth). The idea was first used publicly by Dirac in a mystical attempt to "explain" the positron (or positive electron), which did not require explanation anyway so much as acceptance. Dirac's proposal originated the "negative matter" concept which appears in some science fiction. (But if the mass of a positron were negative, as he was suggesting, then the energy released on "annihilation" would not be 2mc² but zero!). A less

34

A catalogue of error and failure

"Mathematics is the language of physics", but it is not subject to the discipline of verification by physical experiment and it can indulge its fancies ad libitum among the "unobservables". Realistic physics may not. Confusions of matter-waves with probability theory, of metaphysics with physics, and of measurement with fact, lie at the root of our serious problems today. Physical theories are not to be regarded as expressions of Revealed Truth but as anelogies, sometimes useful and almost correct, sometimes so badly wrong as to be positively misleading. Conceptual models also are important in physics; an inability to support a credible conceptual model may be taken as an indication of the imminent failure of a theory. The doctrine of the New Mechanics fails in this way. The doctrine of the Observer is particularly insidious because in fact, (if not explicitly) it removes from any new theory,

startling application of the doctrine is found in the so-called tunnel effect, which is instructive enough to warrant an examination here. The story goes like this:

"Potential barriers", which prevent the free passage of electrons and other particles, seem to exist in a variety of situations in physics - surrounding the atomic nucleus, for example, or at a point of bad electrical contact between two conductors. A sheet of ordinary insulating material can be said to be a potential barrier in this sense. On the face of it no electron should be able to pass such a barrier unless it has enough energy - say several hundred electron-volts - to pass "over" it, as it were, by breaking down its insulation; yet experiments indicate that low-energy electrons, admittedly in very small numbers, do regularly appear at the far sides of such barriers. They must "tunnel" through them. How?

The wave theory waffles speciously about matter-waves which are in an "evanescent mode" while inside the barrier and which therefore (so conveniently!) are not quite like the waves of "real" particles; it does not explain how the electrons can appear at the far side of the barrier without having passed through it, but merely asserts that they do, "take it or leave it". We need not take it, because this is not just another Copenhagen non-sequitur but a simpler matter, more subtle and more significant. Consider the sand-fort built by children on the beach. Father fills it with sea-water for them from a bucket to within a few inches of its top. They paddle in it carefully for a while, without splashing. The energy of the water molecules is never sufficient to allow an appreciable number of them to pass over the barrier wall; yet half-an-hour later the outside of the wall is damp and the interior of the fort is empty. The principle is the same whether the process takes a microsecond or a thousand vears

The fallacy of the tunnel effect resides in the field-theory-type assumption that a potential barrier can properly be represented continued on page 65

hypothesis or postulate the need to comply with physical discipline; a fine example of the kind of error which ensues is afforded by the conventional, artificial argument of the "tunnel effect". The most glaring of the philosophical errors of the Copenhagen School was concerned with self-justification and the "completeness" of its pet theory: it was claimed that because its own particular, illogical amalgam of matter-waves and statistics could not cope with individual microphysical particles, it was impossible that any other theory could. That was an excessive claim, for there are alternative possibilities of a less mystical and more realistic kind. If Copenhagen cannot deliver the goods, let us shop around for another paradigm that can. (See "The structure of scientific revolutions" by Thomas S. Kuhn. Chicago 1970.)

IBM Selectric to TRS80 interface

This assembly language program, together with the inexpensive circuitry given in the April issue and a second-hand IBM Selectric typewriter, are all that is needed to produce a low-cost letter-quality printer

If you are not into assembly language programming then just skip this explanation, unless you want to learn a little about this powerful method of controlling your computer. I had to use assembly language because of the speed necessary in such a process as printing. Any other language would be out of the question. So let's jump right in.

Lines 100 to 330 as shown in the listing, which by the way is how the TRS editor-/assembler assembles a machine-language program, give some useful information. If you use this program alone, you have to be sure that the line printer control block is initialized to point to this particular program. Locations 16422 and 16423 can point to anywhere in memory, and it usually points to the print routine in rom, but we definitely want it to point to where our prgram starts. So we have to initialize it to point to where we want. Lines 240 and 250 show what to poke where. If your own program is in a different part of memory, you'll have to change these two bytes. I have some other programs running at the same time as this one, such as a keyboard debounce routine. What I usually do is to have these other small programs initialize these locations for me when I first load them. It is simple to do and you don't have to remember to do it all the time.

Line 330 indicates that this program uses an ANSI typing element, or typeball. This element has the special symbols 'greater than' and 'less than' as well as the crossed zero. The parts list gives the number of this unit, and can be ordered from IBM for around \$20. If you use a standard element, the modified listing shows what lines have to be changed to get upper and lower case.

So now we can really get to the meat of the program. Line 360 tells the editor/assembler where the origin or beginning of this program is to be assembled from. If all the addresses that will be referred to in the program, such as absolute or relative jumps and subroutine addresses, are given symbolic names, then to assemble this program in a different location, the ORG is the only address that need be changed; a very handy feature. However, if you jump to a location in rom, you either have to give

36

the address specifically or define a special word for it; but that is part of the assemblers job and we won't go into that now.


The rom has already put the character to be printed into the C register, so in line 370 the first thing to do is to put it into the A register, or accumulator, so that it can be worked on. The next instruction clears the flag register in case any computations have to be made. In line 390 we check for the ASCII character for top of form. This character can allow us to get to the top of a

by Anthony T. Scarpelli

form or page. It isn't used in our printing process, but is there just in case we need to use it some day. If it was that character, the program will jump to line 460. If not, we go to the next line, 410, which will check for a form-feed character. A form feed will allow line feeds to the end of a page. If it wasn't a form feed then the program will jump to line 530 which will output the character. Let's say it was a form feed, then in line 430 you see a fast way to zero the accumulator.

The line printer control block is initialized by rom. It normally puts the value 67 into the lines per page location at 16424. This is alright for continuous paper, but not very useful for single sheets of typing paper. So instead we have either poked the value 54 here, or have had another assembly language program initialize this section. The rom has also placed the printer control block address into the IX register, so in line 440, IX+3, which is the lines/page value, is or-ed with the accumulator to be sure there is something there, if not, a null is printed. As there is something there, in line 460 this value is put into the accumulator and subtracted with the line counter, which has been incremented by one for each carriage return. The result is put into the B register. Next, in line 490, the character for a line feed is put into the accumulator and printed by calling the print subroutine. Line 510 is a very useful instruction which will decrement the B register and jump to the indicated address as long as the B register is not zero. All we are doing is to output line feeds until the end of the page, and when it is all finished the program jumps to line 610 which calls the change-page subroutine.

Line 530 prints the character, of course, and the next line checks for a carriage return. If it was some other character, this section of the program is finished, and then we can return to the rom program. If



WIRELESS WORLD MAY 1983

WIRELESS WORLD MAY 1983

INTERFACE PROGRAM FOR TRS-80 AND IBM SELECTRIC I/C PRINTER CONVERTS ASCII CODE TO IBM CORRESPONDENCE CODE USES HARDWARE TO DRIVE SOLENOIDS FROM VARIOUS PORTS LISTED BELOW THE FOLLOWING MEMORY LOCATIONS MUST BE INITIIALIZED PRIOR TO USE: POKE 16422,φ -- φ0H (ORIGIN LO) POKE 16423,126 -- 7EH (ORIGIN HI) PROGRAM CONTAINS & SUBROUTINE TO ALLOW A CONNER COPARER ATTER 54 LINES, BUT BE SURE TO INITIALIZE LINE, COUNTER BEFORE LISTING: POKE 16425,0 AND LINES/PAGE: POKE 16424,54 MHEN PRINTING STOPS, PRESS 'P' TO CONTINUE
 0
 200
 3

 0
 300
 ; C

 0
 300
 ; C

 0
 330
 ; H

 0
 40
 ; H

 0
 40
 ; H

 0
 40
 ; H

 0
 40
 ; H

 0
 50
 THIS PROGRAM USES ANSI ELEMENT 7 EØØH A,C A ØBH Z,L2 ØCH NZ,L3 ;32256D ;CHAR IS IN C-REG ;TOP OF FORM? ;JUMP IF SO ;FORM FEED? ;JUMP IF NOT JUMP IF NOT JERO ACC. JIX=4025H:LP CONT BLOCK JIX=4025H:LP CONT BLOCK JINTO ACC. SUBTRACT LINE COUNTER JINTO B-REG JUTPUT LINE FEED JOUTPUT LINE FEED JCONT. UNTIL FINISHED A (IX+Ø3H) Z/L3 A/(IX+Ø3H) (IX+Ø4H) B/A A/ØAH ENTRY L2 ENTRY L5 ENTRY ØDH N2 (IX+Ø4H) A,(IX+Ø4H) (IX+Ø3H) A,C NZ CHGPG ;OUTPUT CHAR ;CHECK FOR CARR. RET. ;RETURN IF NOT ;INC LINE COUNT IF CR ;INTO ACC. ;CHECK END OF PAGE ;GET CHARACTER AGAIN ;RETURN IF NOT END OF ;STOP TO CHANGE PAPER 7E35 C9 RET PORTS AND DELAY TIME 00650 ; PORTS 00660 ; 00670 CHRPRT 00680 CMPRT 00690 PNTPRT 00700 SHFPRT 00710 CRPORT 00720 INDPRT ;CHARACTER PORT ;CARR. MOVE. PORT ;PRINT PORT ;SHIFT PORT ;CARR. RET. PORT ;INDEX PORT ;SPACE PORT 00F7 00F8 00F9 00FA 00FB 00FC 00FC 00FD EQU EQU EQU EQU EQU EQU EQU ØF7H ØF8H ØF9H ØF8H ØF8H ØF8H ØF8H 00730 00740 00750 00760 PCPRT 00700 ; 00770 DEL1 EQU 00780 DEL2 EQU 00790 DELTIM DEFS 00FF 0005 0001 DELAY TIMES ØFFH Ø5H Ø1H
 00770
 DEL1
 EQU
 0FFH

 00780
 DEL2
 EQU
 05H

 00790
 DELTIN
 DEFS
 01H

 00850
 J
 008510
 JASCIITO

 008510
 JASCIITO
 CORRESPONDENCE TABLE

 00820
 JEFS
 0FFH

 00820
 DEFB
 0FFH

 00920
 <t DELAY TEMP STORAGE ;NUL (NULL) ;SOH (START OF HEADING) ;STX (START OF TEXT) ;ETX (END OF TEXT) ;EOT (END OF TEXT) ;EOT (END OF TRANSMISSION) ;ACK (ACKNOWLEDGE)
 7213
 8

 7233
 8

 7233
 8

 7235
 6

 7235
 6

 7235
 6

 7235
 6

 7235
 6

 7235
 6

 7235
 6

 7235
 7

 7235
 7

 7243
 7

 7243
 7

 7243
 7

 7243
 7

 7243
 7

 7244
 7

 7243
 7

 7244
 7

 7243
 7

 7244
 7

 7244
 7

 7243
 7

 7244
 7

 7244
 7

 7244
 7

 7
 7

 7
 7

 7
 7

 7
 7

 7
 7

 7
 7

 7
 7

 7</t JEELL JES (GACKSPACE) JHT (HORIZONTAL TA3) JLF (LINE FEED) (INDEX) JVT (VERT TAB) (TOP OF FORM) JFF (FORM FEED) FF (FORM FEED)
;CR (CARR RET) (CR/LF)
;S0 (SHIFT DUT)
;SI (SHIFT DUT)
;SI (SHIFT IN)
;DLE (DELTEN)
;DC1 (DEVICE CONTROL)
;DC2
;DC3 JDC3 JDC4 JNAK (BEGATIVE ACKNOWLEGE) JSVN (SYNCHRONOUS IDLE) JETE (END OF TRANS BLOCK) JEK (CHO OF MEDIUM) JEK (END OF MEDIUM) JESC (ESCAPE) JFS ;FS ;GS ;RS ;US ;SPACE

PROGRAM NAME -- INTER

it was a carriage return, the line count is incremented, and we get the line count and compare it to the lines/page value. In this case it is 54, either placed in this line as an assembly language instruction, or the value poked in the control block before the program was run. If the result turned out to be zero, the zero flag was set, then in line 590 we put the character back into the A register, because this is where the rom expects it to be. The next line will return to rom only if the zero flag was not set, otherwise we jump to the change page subroutine. Line 620 is skipped and we can now return; this part of the program is finished. All this was just to print one character, and it only takes a few hundred milliseconds. Any language other than assembly language simply would take forever.

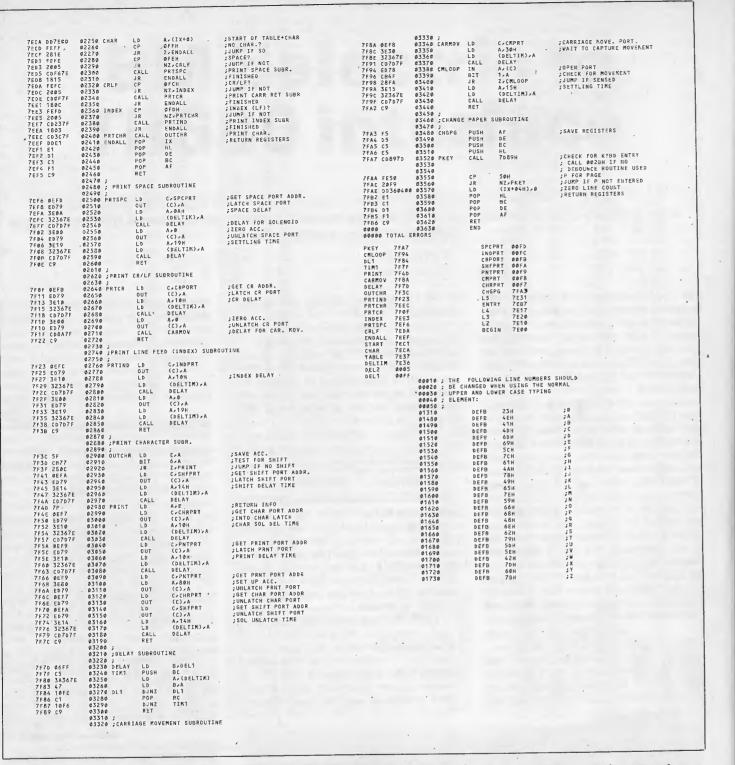
Now let's continue with the rest of the program and see how it works. This first part, by the way, is basically the same as the program in rom, with a few of our own modifications so it will work for us. The rest of it comes partly from Mr Bateman's program, and from my own efforts. Lines 650 to 790 lists the names and numbers of the ports used, and the delay times for the delay sub-routines used in the program. Line 790 is the delay work area.

The ASCII correspondence table, from lines 830 to 2100, is a list of values that is to be interpreted by the program to be output to the printer. We'll see how that's done shortly. The table starts at address 7E37H. Remember, H means hexadecimal. Each address position from that point represents an ASCII character. AS-CII character values go from 00H to 7FH,

7E59 6A	01170	DEF8	6AH	;"
7E5A 5F	07180	DEFB	5.FH	;#
7E5B 67 7E5C 6B	Ø1190 Ø1200	DEFB	67H 68H	29
7E5D 6F	°ø121ø	DEFB	65H	24
7E5E 2A	01220	DEFE	ZAH	
7E5F 43	01230	DEFP	43H	; (
7E60 63 7E61 4F	Ø124Ø Ø1250.	DEFB DEF8	63H 4FH	;)
7E62 58	01260	DEFB	47 H 58 H]* }+
7E63 ØC	01270	DEFE	Ø C H	;,
7664 00	01280	DEFB	ØØH	;-
7665 1A 7666 24	01290 01300	DEFB	1AH 24H	;;; ;; ;1
7E67 66	01310	DEFB	66H	:0
7E68.3F	Ø132Ø	DEFE	3 F H	;1
7E69 7B 7E6A 1F	Ø1330 Ø134Ø	DEFE	198	;2
7668 27	01350	DEFB	1FH 27H	;3 ;4
7E6C 2B	ø136ø	DEFE	· 20H	:5
7E6D 0B	Ø137Ø	DEFD	ØBH	; 6 ; 7
7E6E 2F 7E6F ØF	0138ø 01390	DEFB	2 F H Ø F H	
7E7Ø Ø3	01400	DEFB	¢3H	;8
7E71 6C	01410	DEFR	6CH	;9
7E72 2C	01420	DEFB	2 C H	;;;
7E73 6D 7E74 18	Ø143Ø Ø144Ø	DEFE	6DH 15H	;<
7E75 5C	01450	DEFB	5CH)= ;>
7E76 64	01460	DEFB	64 H	;?
7E77 5B	01470	DEFB	5EH	; 2
7E78 ØE 7E79 Ø1	Ø1480 Ø1490	DEFE	0 E H 0 1 H	; A
7E7A ØD	Ø1490 Ø1500	DEFB	ØTH ØDH	; B ; C
7E78 20	01510	DEFB	2 D H	; D
7E7C 29	01520	DEFB	29H	; E
7E70 1C 7E7E 3C	01530 01540	DEFE DEFE	100	; F
7E7F 21	01550	DEFE	3CH 21H	;G ;H
7E8Ø ØA	01560	DEFR	ØAH	;I
7E81 38	01570	ÞEFB	38H	: J
7E82 Ø9 7E83 25	Ø158Ø Ø159Ø	DEFB	09H 25H	;K
7E84 3E	01600	DEFE	20H 3EH	;L ;K
7E85 19	01610	DEFE	19H	: N
7E86 26 7E87 28	@162@	DEFB	26H	;0
7E88 Ø8	Ø163Ø Ø164Ø	DEFB DEFB	28H ØSH	:P
7E89 2E	\$1650	DEFB	2EH	;Q ;R
7E8A 22	01660	DEFB	22H ,	; S
7E8B 39	01670	DEFB	39H	τ,]
7E8C 1D 7E8D 1E	Ø1680 Ø1690	DEFB DEFB	1 D H 1 E H	; U
7E8E Ø2	01700	DEFB	Ø2H	;V ;W
7E8F 3D 7E9Ø 2Ø	01710	DEFB	3DH	; X
7E9Ø 2Ø	01720	DEFE	2ØH	jŶ
7=04 7=				
7E91 3B	Ø1730	DEFB	3BH	; Z
7E91 3B 7E92 79 7E93 42	Ø1730 01740	DEFB DEFB	79H	Z LEFT BRACKET, UP ARROW
7E91 3B 7E92 79 7E93 42 7E94 6E	Ø1730 01740 Ø1750 Ø1760	DEFB DEFB DEFB DEF9	38H 79H 42H 6EH	;Z ;LEFT BRACKET, UP ARROW ;BACK SLASH, DOWN, ARROW
7E91 3B 7E92 79 7E93 42 7E94 6E 7E95 69	Ø1730 01740 Ø1750 Ø1760 Ø1770	DEFB DEFB DEFB DEFB DEFE	79H 42H 6EH 69H	;Z ;LEFT BRACKET, UP ARROW ;BACK SLASH, DOWN, ARROW ;RIGHT BRACKET, LEFT ARROW ;UP ARROW, RIGHT ARROW
7E91 3B 7E92 79 7E93 42 7E94 6E 7E95 69 7E95 40	Ø1730 01740 Ø1750 Ø1760 Ø1770 Ø1780	DEFB DEFB DEFB DEFB DEFE DEFE	79H 42H 6EH 69H 4ØH	;Z ;LEFT BRACKET, UP ARROW ;BACK SLASH, DOW, ARROW ;RIGHT BRACKET, LEFT ARROW ;UP ARROW, RIGHT ARROW ;LEFT ARROW, UNDERLINE
7E91 3B 7E92 79 7E93 42 7E94 6E 7E95 69 7E96 4ø 7E97 5A	Ø1730 01740 Ø1750 Ø1760 Ø1770 Ø1780 Ø1790	DEFB DEFB DEFB DEFB DEFC DEFC DEFB	79H 42H 6EH 69H 4ØH 5AH	;Z ;LEFT ERACKET, UP ARROW ;GACK SLASH, DOW, ARROW ;RIGHT ERACKET, LEFT ARROW ;UP ARROW, RIGHT ARROW ;LEFT ARROW, UNDERLINE ;ACCENT
7E91 3B 7E92 79 7E93 42 7E94 6E 7E95 69 7E96 40 7E97 5A 7E98 0E 7E99 01	Ø1730 01740 Ø1750 Ø1760 Ø1770 Ø1780	DEFB DEFB DEFB DEFC DEFC DEFB DEFR DEFR DEFB	79H 42H 6EH 69H 40H 5AH 0EH	;Z ;LEFT BRACKET, UP ARROW ;EACK SLASH, DOW, ARROW ;RIGHT ERACKET, LEFT ARROW ;UP ARROW, RIGHT ARROW ;LEFT ARROW, UNDERLINE ;ACCENT ;A LOWER CASE ;R
7E91 38 7E92 79 7E93 42 7E94 6E 7E95 69 7E96 40 7E97 5A 7E98 0E 7E99 01 7E99 01	01730 01740 01750 01760 01770 01780 01780 01790 01800 01810 01810 01820	DEFB DEFB DEFB DEFB DEFB DEFB DEFB DEFB	79H 42H 66H 69H 40H 58H 06H 01H 01H	;Z ;LEFT BRACKET, UP ARROW ;EACK SLASH, DOW, ARROW ;RIGHT ERACKET, LEFT ARROW ;UP ARROW, RIGHT ARROW ;LEFT ARROW, UNDERLINE ;ACCENT ;A LOWER CASE ;R
7E91 38 7E92 79 7E93 42 7E95 69 7E95 69 7E95 69 7E97 5A 7E98 0E 7E99 01 7E99 01 7E94 0D	01730 01740 01750 01760 01770 01780 01780 01800 01810 01810 01830 01830	DEFB DEFB DEFB DEFB DEFB DEFB DEFB DEFB	79H 42H 6EH 69H 5AH 0EH 01H 01H 2DH	JZ JLEFT BRACKET, UP ARROW JRACK SLASH, DOW, ARROW JR GMT BRACKET, LEFT ARROW JUP ARROW, RIGHT ARROW JLEFT ARROW, UNDERLINE JCCUT A LUWER CASE JC L JD L
7E91 38 7E92 79 7E93 42 7E94 6E 7E95 69 7E97 5A 7E97 5A 7E98 0E 7E99 01 7E94 0D 7E98 2D 7E99 2D	01730 01740 01750 01760 01770 01780 01790 01800 01810 01810 01820 01830 01820 01840	DEFB DEFB DEFB DEFB DEFB DEFB DEFB DEFB	79H 42H 68H 69H 40H 5AH 06H 01H 00H 20H 29H	;Z ;LEFT BRACKET, UP ARROW ;RIGHT BRACKET, LEFT ARROW ;UP ARROW, RIGHT ARROW ;UP ARROW, RIGHT ARROW ;LEFT ARROW, UNDERLINE ;A LOUVER CASE ;B L ;C L ;D L ;E L
7E91 3B 7E92 79 7E93 42 7E95 69 7E95 69 7E95 69 7E97 5A 7E98 01 7E98 01 7E98 2D 7E90 1C 7E95 1C 7E95 1C	01730 01740 01750 01760 01770 01770 01780 01790 01810 01810 01810 01820 01840 01850 01850	DEFB DEFB DEFB DEFB DEFB DEFB DEFB DEFB	79H 42H 6EH 69H 5AH 0EH 01H 01H 2DH	;Z ;LET BRACKET, UP ARROW ;DEACK SLASH, DOX, ARROW ;RIGHT BRACKET, LEFT ARROW ;UP ARROW, RIGHT ARROW ;LEFT ARROW, UNDERLINE ;A LOWER CASE ;A LOWER CASE ;C L ;C L ;E L ;F L ;E L ;F L
7E91 3B 7E92 79 7E93 42 7E94 6E 7E95 69 7E96 60 7E97 5A 7E97 5A 7E97 60 7E99 61 7E99 61 7E96 2D 7E96 1C 7E96 21	01730 01740 01750 01750 01770 01770 01790 01810 01810 01810 01830 01830 01830 01850 01850 01860 01860	DEFB DEFB DEFB DEFB DEFB DEFB DEFB DEFB	79H 42H 6EH 69H 5AH 0EH 0EH 01H 02H 2DH 2DH 2CH 2CH 22H 22H 22H 22H 22H 22H 22H 22	JZ JLEFT BRACKET, UP ARROW JRACH SLASH, DOW, ARROW JUP ARROW, RIGHT ARROW JUP ARROW, RIGHT ARROW JLEFT ARROW, UNDERLINE JACCENT JA LOWER CASE JC L JC L JG L JG L JG L JH L
7E91 3B 7E92 79 7E93 42 7E95 69 7E95 69 7E96 64 7E97 5A 7E97 5A 7E97 5A 7E99 0E 7E99 0E 7E90 1C 7E90 1C 7E90 1C 7E90 1C 7E90 1C	01730 01740 01750 01760 01770 01770 01780 01790 01810 01820 01830 01850 01850 01850 01850 01850 01850	DEFB DEFB DEFB DEFB DEFB DEFB DEFB DEFB	79H 42H 66H 69H 58H 00H 90H 20H 20H 20H 1CH 3CH 21H 0AH	;Z ;LET BRACKET, UP ARROW ;DEACK SLASH, DOX, ARROW ;RIGHT BRACKET, LEFT ARROW ;UP ARROW, RIGHT ARROW ;UP ARROW, UNDERLINE ;A LOWER CASE ;B L ;C L ;D L ;E L ;F L ;G L ;H L ;I L
7E91 3B 7E92 79 7E93 42 7E94 6E 7E95 69 7E95 64 7E97 54 7E97 56 7E97 56 7E97 56 7E97 56 7E97 50 7E99 10 7E90 20 7E99 10 7E99 20 7E99 10 7E96 20 7E99 21 7E40 6A 7E44 6A	01730 01740 01750 01750 01750 01770 01770 01790 01800 01820 01820 01820 01820 01850 01850 01850 01850 01850	DEFB DEFB DEFB DEFB DEFB DEFB DEFB DEFB	79H 42H 65H 69H 5AH 05H 05H 20H 20H 29H 1CH' 3CH 21H 84H 38H	JZ JLEFT BRACKET, UP ARROW JRACH SLASH, DOW, ARROW JUP ARROW, RIGHT ARROW JUP ARROW, RIGHT ARROW JLET ARROW, UNDERLINE JACCENT JA LUVER CASE JB L JC L JG L JG L JH L JI L JJ L
7E91 3B 7E92 79 7E93 42 7E95 69 7E95 69 7E96 40 7E98 6E 7E98 6E 7E98 6E 7E98 6E 7E98 2D 7E90 2D 7E90 1C 7E96 2D 7E90 1C 7E96 21 7E44 6A 7E44 6A 7E44 3B 7E44 3B 7E44 25	01730 01740 01750 01750 01770 01770 01780 01780 01780 01810 01810 01820 01820 01820 01820 01820 01820 01850 01850 01850 01850 01850 01850 01850 01850 01850 01850 01850	DEFB DEFB DEFB DEFB DEFB DEFB DEFB DEFB	79H 42H 66H 69H 58H 00H 90H 20H 20H 20H 1CH 3CH 21H 0AH	;Z ;LEFT BRACKET, UP ARROW ;RIGHT BRACKET, LEFT ARROW ;UP ARROW, RIGHT ARROW ;UP ARROW, RIGHT ARROW ;LEFT ARROW, UNDERLINE ;A LUMER CASE ;P L ;C L ;C L ;G L ;G L ;G L ;G L ;J L ;J L ;J L ;J L ;L
7E91 3B 7E92 79 7E93 42 7E95 69 7E95 69 7E96 64 7E97 5A 7E97 5A 7E97 5A 7E98 0E 7E99 0E 7E90 1C 7E90 1	01730 01740 01750 01760 01770 01770 01780 01780 01810 01820 01820 01820 01820 01820 01820 01820 01820 01830 01820 01830 01830 01830 01830 01830 01830 01830 01830 01830 01830 01830 01900 01970	DEFB DEFB DEFS DEFS DEFS DEFS DEFS DEFS DEFS DEFS	794 42H 65H 669H 960H 96H 96H 20H 20H 229H 10CH 29H 10CH 29H 10CH 29H 10CH 29H 10CH 28AH 38AH 38AH 25H 35CH 25SH 35CH	;Z ;LET BRACKET, UP ARROW ;RIGHT BRACKET, LEFT ARROW ;UP ARROW, RIGHT ARROW ;UP ARROW, RIGHT ARROW ;LEFT ARROW, UNDERLINE ;A LOWER CASE ;B L ;C L ;D L ;E L ;F L ;G L ;H L ;J L ;J L ;K L ;K L ;K L
7E91 3B 7E92 79 7E93 42 7E95 69 7E95 69 7E95 64 7E95 66 7E95 66 7E95 66 7E95 66 7E95 60 7E95 60 7E95 80 7E95 90 7E90 10 7E90 10 7E90 20 7E90 21 7E90 21 7E94 64 7E44 64 7E44 39 7E44 39	61736 61746 61756 61776 61776 61786 61786 61786 61886 61886 61826 61826 61826 61826 61826 61826 61856 619566 619566 619566 619566 619566 619566 619566 619566 6	DEFB DEFB DEFR DEFR DEFR DEFR DEFR DEFR DEFB DEFB DEFB DEFB DEFB DEFS DEFS DEFS DEFS DEFS DEFS	794 424 654 694 584 064 064 204 204 204 204 204 204 204 204 204 20	;Z ;LEFT BRACKET, UP ARROW ;RIGHT BRACKET, LEFT ARROW ;UP ARROW, RIGHT ARROW ;UP ARROW, RIGHT ARROW ;LEFT ARROW, UNDERLINE ;A LUMER CASE ;P L ;C L ;D L ;G L ;G L ;G L ;J L ;K L ;J L ;K L ;N L
$\begin{array}{c} 7 E91 & 3 B \\ 7 E92 & 79 \\ 7 E93 & 42 \\ 7 E94 & 6 E \\ 7 E95 & 69 \\ 7 E96 & 60 \\ 7 E97 & 5A \\ 7 E97 & 5A \\ 7 E97 & 5A \\ 7 E97 & 60 \\ 7 E97 & 60 \\ 7 E97 & 60 \\ 7 E97 & 10 \\ 7 E4A & 30 \\ 7 EAA & 3E \\ 7 EAA & 3E \\ 7 EAA & 26 \\ \end{array}$	01730 01740 01750 01770 01770 01770 01700 01800 01810 01820 01810 01820 01830 01830 01850 01950 00	DEFB DEFB DEFR DEFR DEFR DEFR DEFR DEFR DEFR DEFR	794 421 651 691 400 584 061 801 201 201 201 201 201 201 201 201 201 2	JZ JLEFT BRACKET, UP ARROW JRIGHT BRACKET, LEFT ARROW JUP ARROW, RIGHT ARROW JUP ARROW, RIGHT ARROW JLEFT ARROW, UNDERLINE JACCENT JC LUVER CASE JB JC L JF L JG L JF L JG L JK L
7E91 38 7E92 79 7E93 42 7E93 69 7E93 64 7E93 64 7E93 64 7E93 61 7E93 61 7E93 61 7E93 61 7E93 61 7E93 61 7E93 61 7E93 61 7E94 63 7E95 20 7E96 32 7E96 30 7E43 43 7E43 45 7E43 45 7E43 45 7E43 48 88	61736 61756 61776 617776 617776 61776 61866 61816 61816 61826 61826 61826 61826 61826 61826 61826 61826 61826 61826 61826 61926	DEFB DEFB DEFR DEFR DEFR DEFR DEFR DEFR DEFB DEFB DEFB DEFB DEFB DEFS DEFS DEFS DEFS DEFS DEFS	794 421 6EH 694 494 404 2544 0EH 004 294 204 204 204 204 364 294 364 384 384 384 384 384 384 254 384 254 254 254 264 264 264	JZ JLEFT BRACKET, UP ARROW JRIGHT BRACKET, LEFT ARROW JUP ARROW, RIGHT ARROW JUP ARROW, RIGHT ARROW JLEFT ARROW, UNDERLINE JACCENT JC LUVER CASE JB JC L JG L JF L JG L JK L
7E91 3B 7E92 79 7E93 42 7E95 69 7E95 69 7E95 69 7E95 60 7E95 60 7E95 60 7E95 60 7E95 60 7E95 20 7E95 2	61736 61746 61776 61776 61770 61780 61806 61806 61816 61826 61826 61826 61826 61826 61826 61826 61826 61826 61826 61826 61926 61926 61926 61976	DEFB DEFFB DEFFB DEFFC DEFFC DEFFC DEFFC DEFFB DEFFC DEFFB DEFFC DEFFB DEFFC DEFFB DEFFC DEFFB DEFFC D	794 42H 6EH 69H 40M 55AH 00EH 20H 20H 20H 20H 20H 20H 20H 20H 20H 20	JZ JLEFT BRACKET, UP ARROW JRIGHT BRACKET, LEFT ARROW JUP ARROW, RIGHT ARROW JUP ARROW, RIGHT ARROW JLEFT ARROW, UNDERLINE JACCEHT JA LUMER CASE JE L JE
7E91 3B 7E92 79 7E93 42 7E95 69 7E95 69 7E95 64 7E95 64 7E95 64 7E95 65 7E95 62 7E95 62 7E95 62 7E95 20 7E96 21 7E43 25 7E43 25	01730 01740 01750 01770 01770 01780 01780 01810 01810 01810 01810 01820 01810 01820 01810 01820 01950 00	DEFFB DEFFB	794 421 6EH 694 494 964 495 496 964 294 2264 2294 3264 234 3264 254 254 254 264 2264 2264 2264 2264	JZ JLEFT BRACKET, UP ARROW JRIGHT BRACKET, UP ARROW JUP ARROW, RIGHT ARROW JUP ARROW, RIGHT ARROW JLEFT ARROW, UNDERLINE JACCENT A LOWER CASE B D JE JE JE JE JE JE JE JE JE JE
7E91 3B 7E92 79 7E93 42 7E95 69 7E95 69 7E97 5A 7E97 5A 7E47 5A 7E42 49 7E43 55 7E43 59 7E43 59 7E43 59 7E43 59	61736 61746 61776 61776 61770 61780 61806 61806 61816 61826 61826 61826 61826 61826 61826 61826 61826 61826 61826 61826 61926 61926 61926 61976	DEFB DEFFE DEFFE DEFFE DEFFE DEFFE DEFFE DEFFB DEFFB DEFFB DEFFB DEFFB DEFFB DEFFB DEFFB DEFFB DEFFE DEFFE DEFFE DEFFE DEFFE DEFFE DEFFE DEFFE DEFFE DEFFE DEFFE DEFFE DEFFE DEFFE DEFFE DEFFE DEFFE DEFFB DEFFE	794 421 6E1 691 404 204 204 204 204 204 204 204 204 204	;Z ;LEFT BRACKET, UP ARROW ;RIGHT BRACKET, LEFT ARROW ;UP ARROW, RIGHT ARROW ;UP ARROW, RIGHT ARROW ;LEFT ARROW, UNDERLINE ;A LUMER CASE ;E L ;C L ;G L ;G L ;G L ;G L ;J L ;J L ;K L ;K L ;R L ;F L ;G L ;K L ;K L ;K L ;F L ;G L ;Z L ;S L ;S L ;T L
7E91 3B 7E92 79 7E93 42 7E95 69 7E95 69 7E97 5A 7E97 5A 7E97 5A 7E97 5A 7E97 5A 7E97 5B 7E97 7B 7E97 5B 7E97 7B 7E97 7	61736 61746 61776 61776 61779 61788 61886 61816 61828 61828 61828 61828 61828 61828 61828 61828 61828 61828 61828 61828 61828 61828 61928 62868 61928 61928 61928 62868 61928 61928 62868 61928 61928 62868 61928 61928 62868 61928 62868 61928 62868 61928 62868 61928 62868 62868 62988 62988 628888 628888 628888 628888 628888 628888 628888 6298888 629888 629888 629888888 6298888 6298888888 6298888	DEFFB DEFFB	794 421 6EH 694 494 964 495 496 964 294 2264 2294 3264 234 3264 254 254 254 264 2264 2264 2264 2264	;Z ;LEFT BRACKET, UP ARROW ;RIGHT BRACKET, LEFT ARROW ;UP ARROW, RIGHT ARROW ;UP ARROW, RIGHT ARROW ;LEFT ARROW, UNDERLINE ;A LOWER CASE ;E L ;F L ;G L ;J L ;J L ;J L ;K L
7E91 3B 7E92 79 7E93 42 7E95 69 7E95 69 7E95 68 7E95 68 7E95 68 7E95 68 7E95 68 7E95 68 7E95 68 7E95 82 7E96 20 7E96 2	61736 61746 61756 61760 61776 61739 61739 61739 61739 61739 61818 61829 61829 61826 61826 61826 61826 61826 61826 61920 6200 62	D EFB D EFB D EFFB D EFFB	794 42H 6EH 65H 69H 40M 58A 06H 20H 20H 22H 22H 22H 22H 22H 22H 33CH 36H 99H 32H 39H 39H 22H 22H 22H 22H 22H 22H 22H 22H 22H 2	<pre>;Z ;LEFT BRACKET, UP ARROW ;BACK SLASH, DOW, ARROW ;RIGHT ERACKET, LEFT ARROW ;UP ARROW, RIGHT ARROW ;UP ARROW, RIGHT ARROW ;LET ARROW, UNDERLINE ;ACCENT ;A LOWER CASE ;E L ;G L ;F L ;G L ;F L ;G L ;F L ;J L ;K L ;L ;K L ;L ;K L ;S L ;F L ;G L ;S L ;F L ;G L ;F L ;G L ;F L ;G L ;F L ;G L ;F L ;G L ;F L ;G L ;F L ;F L ;G L ;F L ;F L ;G L ;F L ;F L ;F L ;F L ;F L ;F L ;F L ;F</pre>
7E91 3B 7E92 79 7E93 42 7E95 69 7E95 69 7E97 5A 7E97 5A 7E98 6E 7E97 5A 7E98 6E 7E97 5A 7E98 6E 7E98 2D 7E98 2D 7E98 2D 7E98 2D 7E98 2C 7E98 2C 7E98 2C 7E44 3E 7E44 3E	61736 61746 61776 61776 61779 61788 61886 61816 61826 61826 61826 61826 61826 61826 61826 61926 61926 61926 61978 61926 62826 62826	DEFFB DEFFB	794 421 6E1 691 404 914 406 914 914 914 924 104 294 104 294 104 294 104 294 204 254 254 254 254 254 254 254 254 254 25	;Z ;LEFT BRACKET, UP ARROW ;RIGHT BRACKET, LEFT ARROW ;UP ARROW, RIGHT ARROW ;UP ARROW, RIGHT ARROW ;LEFT ARROW, UNDERLINE ;A LUMER CASE ;E L ;C L ;C L ;G L ;G L ;F L ;G L ;H L ;K L ;K L ;K L ;K L ;R L ;S L ;F L ;G L ;F L ;G L ;J L ;L ;K L ;K L ;K L ;Y L ;X L ;X L
7E91 3B 7E92 79 7E93 42 7E95 69 7E95 64 7E95 64 7E97 64 7E97 64 7E97 64 7E97 64 7E97 64 7E97 20 7E97 20 7E97 20 7E97 20 7E97 20 7E97 21 7E44 20 7E44 32 7E44 32 7E44 32 7E44 32 7E44 32 7E46 20	61736 61746 61756 61760 61770 61786 61826 61826 61826 61826 61826 61826 61826 61826 61826 61826 61826 61826 61920 6200 620	D EFB D EFFB D EFFB	794 42H 6EH 65H 69H 58A 06H 06H 00H 29H 22H 22H 22H 22H 22H 33CH 90H 25H 36H 26H 22H 28H 39H 19H 10H 28H 39H 10H 22H 22H 39H 11H 20H 22H 30H	<pre>;Z ;LEFT BRACKET, UP ARROW ;BACK SLASH, DOW, ARROW ;RIGHT BRACKET, LEFT ARROW ;UP ARROW, RIGHT ARROW ;LEFT ARROW, UNDERLINE ;ACCENT ;A LOWER CASE ;C ;C ;C ;C ;C ;C ;C ;C ;C ;C ;C ;C ;C</pre>
7E91 3B 7E92 79 7E94 6E 7E95 69 7E97 5A 7E97 5A 7E97 5A 7E98 6E 7E97 5A 7E98 6E 7E97 5A 7E98 6E 7E97 5A 7E98 6E 7E97 5A 7E98 6E 7E96 22 7E96 3C 7E97 5A 7E84 6A 7E44 3E 7E44 3E	61736 61746 61756 61760 61770 61786 61886 61826 61826 61826 61826 61826 61826 61826 61826 61826 61826 61826 61906 6206 6206 6206 6205 6	DEFF8 DEFF8	794 421 6E1 691 404 914 406 914 914 914 924 104 294 104 294 104 294 104 294 204 254 254 254 254 254 254 254 254 254 25	<pre>;Z ;LEFT BRACKET, UP ARROW ;BACKT SLASH, DOW, ARROW ;RIGHT BRACKET, LEFT ARROW ;UP ARROW, RIGHT ARROW ;LEFT ARROW, UNDERLINE ;ACCENT ;A LUMER CASE ;B L ;J L ;F L ;G L ;F L ;Z L ;Z L ;Z L ;Z L ;Z L ;Z L ;Z L ;Z</pre>
$\begin{array}{c} 7 E91 & 3 B \\ 7 E92 & 42 \\ 7 E93 & 42 \\ 7 E93 & 42 \\ 7 E93 & 69 \\ 7 E97 & 56 \\ 7 E97 & 56 \\ 7 E97 & 56 \\ 7 E97 & 50 \\ 7 E43 & 50 \\ 7 E44 & 5$	61736 61746 61756 61776 61776 61766 61766 61766 61816 61816 61826 61816 61826 61826 61826 61826 61826 61826 61826 61826 61826 61976 61976 61976 61976 61976 61976 61976 61976 61976 61976 61976 61976 61976 61976 61976 61976 61976 61976 61976 61826 61926 61926 61926 61926 61926 61926 61926 61926 61926 61926 61926 62866 62	DEFB DEFFB D	794 421 421 421 421 421 421 421 42	;Z ;LEFT BRACKET, UP ARROW ;RIGHT BRACKET, LEFT ARROW ;UP ARROW, RIGHT ARROW ;UP ARROW, RIGHT ARROW ;LEFT ARROW, UNDERLINE ;A LOWHER CASE ;E L ;C L ;C L ;E L ;F L ;G L ;H L ;K L ;K L ;K L ;K L ;K L ;K L ;F L ;S L ;F L ;Z L
$\begin{array}{c} 7 \ \mbox{Ferr} 8 \ \mb$	61736 61746 61756 61760 61760 61780 61886 61826 61826 61826 61826 61826 61826 61826 61826 61826 61826 61826 61826 61926 62666 62676 62666 62676 62666 62676 62666 62676 62666 62676 62666 62676 62666 62676 62666 62676 62666 62676 62666 62676 62666 62676 62666 62676 62666 62676 62666 62766 62666 62676 62666 62676 62666 62676 62666 62676 62666 62766 62666 62676 62666 62766 62666 62676 62666 62766 62766 62666 62766 62766 62766 62666 62766 62766 62766 62766 62766 62766 62666 62766 62766 62766 62666 62766 62	DEFF8 DEFF8	794 421 6EH 664 694 490 354 490 204 204 204 204 204 204 204 204 204 20	<pre>;Z ;LEFT BRACKET, UP ARROW ;BAGKT ERACKET, UP ARROW ;UP ARROW, RIGHT ARROW ;UP ARROW, RIGHT ARROW ;UP ARROW, UNDERLINE ;ACCENT ;A LUMER CASE ;B L ;f L ;f L ;f L ;f L ;f L ;f L ;f L ;f</pre>
$\begin{array}{c} 7 \ \mbox{Ferry} & 6 \ \mbox{Ferry} & 7 \ \m$	61736 61746 61756 61776 61776 61766 61766 61766 61816 61816 61826 61816 61826 61826 61826 61826 61826 61826 61826 61826 61826 61976 61976 61976 61976 61976 61976 61976 61976 61976 61976 61976 61976 61976 61976 61976 61976 61976 61976 61976 61826 61926 61926 61926 61926 61926 61926 61926 61926 61926 61926 61926 62866 62	DEF8 DEF8	794 421 421 421 421 421 421 421 42	<pre> 2Z 2LEFT BRACKET, UP ARROW 2BACK SLASH, DOW, ARROW 2RIGHT BRACKET, LEFT ARROW 2UP ARROW, NIGHT ARROW 2UP ARROW, NUBERLINE 7ACUUT ARUWER CASE 7B L 7A L 7A L 74 L 74 L 74 L 74 L 75 L 75</pre>
$\begin{array}{c} 7 \ \mbox{Ferr} 8 \ \mb$	<pre>d1730 d1748 d1758 d1776 d17769 d17779 d17769 d17769 d1780 d1818 d1820 d1818 d1820 d1818 d1820 d1858 d1858 d1858 d1858 d1858 d1858 d1858 d1858 d1958 d19</pre>	DEFFERENCE DEFERENCE DEFERENC	794 421 6EH 664 694 490 354 490 204 204 204 204 204 204 204 204 204 20	<pre>;Z ;LEFT BRACKET, UP ARROW ;BACK SLASH, DOW, ARROW ;RIGHT ERACKET, LEFT ARROW ;UP ARROW, RIGHT ARROW ;UP ARROW, RIGHT ARROW ;LET ARROW, UNDERLINE ;ACCENT ;A LOWER CASE ;C L ;C L ;C L ;F L ;G L ;F L ;G L ;F L ;G L ;F L ;J L ;K L ;L ;K L ;K L ;Z L ;Z L ;Y L ;Y L ;Y L ;Y L ;Y L ;Z L ;Z L ;Z L ;Z L ;Z L ;Z L ;Z L ;Z</pre>
$\begin{array}{c} 7 \ \mbox{Ferry} & 6 \ \mbox{Ferry} & 7 \ \m$	61736 61746 61756 61776 61776 61780 61886 61816 61836 61836 61836 61836 61836 61836 61836 61856 61856 61856 61856 61856 61856 61856 61856 61856 61856 61996 62056 62	DEFFERENCE DEFERENCE DEFERENC	794 421 421 421 421 421 421 421 42	<pre> 2Z 2LEFT BRACKET, UP ARROW 2BACK SLASH, DOW, ARROW 2RIGHT BRACKET, LEFT ARROW 2UP ARROW, NIGHT ARROW 2UP ARROW, NUBERLINE 7ACUUT ARUWER CASE 7B L 7A L 7A L 74 L 74 L 74 L 74 L 75 L 75</pre>
$\begin{array}{c} 7 E91 & 3 B \\ 7 E92 & 42 \\ 7 E93 & 42 \\ 7 E95 & 69 \\ 7 E97 & 69 \\ 7 E43 & 25 \\ 7 E43 & 26 \\ 7 E43 & 27 \\ 7 E43 & 27 \\ 7 E43 & 26 \\ 7 E44 & 2$	61736 61746 61756 61767 61767 61768 61768 61818 61826 61818 61826 61826 61826 61826 61826 61826 61826 61826 61826 61926 62876 62	PEFB PEFB DEFFBB DEFFB DEFFBBB	794 421 421 421 421 421 401 584 401 401 401 401 401 401 401 40	<pre> 2Z 2LEFT BRACKET, UP ARROW 2DACK SLASH, DOW, ARROW 2RIGHT BRACKET, LEFT ARROW 2UP ARROW, NIGHT ARROW 2UEFT ARROW, UNDERLINE 7ACCENT 7A LOUGHER CASE 7B 7C 1 7L 7L 7C 1 7L 7L</pre>
7E91 3B 7E92 79 7E93 42 7E95 69 7E95 69 7E95 69 7E95 60 7E95 60 7E95 60 7E95 60 7E95 60 7E95 60 7E95 21 7E90 3C 7E90 3C 7E90 3C 7E90 3C 7E90 3C 7E90 3C 7E90 3C 7E93 25 7E44 3B 7E44 3B 7E43 29 7E44 3C 7E44 3C 7E45 3C 7E55 3	61736 61748 61758 61776 61770 61788 61886 61818 61828 61910 61928 61928 61928 61928 61928 61928 61928 61928 61928 61928 61928 61928 61928 61928 61928 61928 61928 628588 628588 628588 628588 628588 628588 628588 628588 6	DEFFERENCE DEFERENCE DEFERENC	7994 421 6E1 6E1 691 400 554 400 011 400 101 100 101 100 101 100 101 100 101 100	<pre>;Z ;LEFT BRACKET, UP ARROW ;BAGKT ERACKET, UP ARROW ;RIGHT ERACKET, LEFT ARROW ;UP ARROW, RIGHT ARROW ;LEFT ARROW, UNDERLINE ;ACCENT ;A LUHER CASE ;E L ;C L ;E L ;G L ;F L ;F L ;G L ;F L ;F L ;G L ;F L ;F L ;F L ;F L ;F L ;F L ;F L ;F</pre>
7E91 3B 7E92 79 7E93 42 7E95 69 7E95 69 7E95 60 7E95 60 7E95 60 7E95 60 7E95 60 7E95 60 7E95 60 7E95 21 7E95 10 7E90 10 7E90 10 7E90 10 7E90 21 7E90 21 7E94 60 7E94 20 7E44 32 7E44 32 7E45 320 7E93 48 7E83 48 7E84 48 7E84 48 7E85	61736 61746 61775 61776 61777 61786 61786 61836 61836 61836 61836 61856 61956 61956 62056 62	DEFB DEFFB D	794 42H 6EH 66H 60H 5AH 00H 5AH 00H 20H 20H 20H 20H 20H 20H 20	<pre>jZ jLEFT BRACKET, UP ARROW jBACK SLASH, DOW, ARROW JR GAT BRACKET, LEFT ARROW JUEFT ARROW, UNDERLINE jA LUWER CASE JB L JD L JD L JD L JD L JE L JF L JG L JF L JF L JG L JF L JF L JF L JF L JF L JF L JF L JF</pre>
7E91 3B 7E92 79 7E93 42 7E93 6E 7E95 69 7E95 68 7E95 68 7E97 68 7E97 68 7E97 68 7E97 61 7E97 62 7E97 10 7E97 10 7E97 10 7E97 10 7E97 10 7E48 28 7E48 44 7E48 57 7E57 F5 7E68 520C72 7E68 520C72	61736 61746 61756 61776 61776 61776 61786 61786 61816 61826 61826 61826 61826 61826 61826 61826 61826 61826 61826 61826 61906 61906 61906 61926 61	DEFB DEFFBB DEFFB DEFFBB DE	794 421 6EH 66H 60H 5AA 0EH 60H 20H 20H 20H 20H 20H 20H 25H 3EH 19H 26H 22H 28H 3EH 19H 26H 22H 30H 10H 4EH 6EH 6BH 28H 3AH 4EH 6BH 3AH 4EH 6BH 3AH 4EH 6BH 3AH 4EH 6BH 3AH 4EH 6BH 3AH 4EH 6BH 3AH 4EH 6BH 3AH 4EH 6BH 6BH 6BH 6BH 6BH 6BH 6BH 6B	<pre> 2Z 2LEFT BRACKET, UP ARROW 2DACK SLASH, DOW, ARROW 2RIGHT BRACKET, LEFT ARROW 2UP ARROW, NIGHT ARROW 2UEFT ARROW, UNDERLINE 7ACCENT 7A LOUGHER CASE 7B 7C 1 7L 7L 7C 1 7L 7L</pre>
7E91 3B 7E92 79 7E93 42 7E93 69 7E93 64 7E97 64 7E97 64 7E97 65 7E97 65 7E97 60 7E97 60 7E97 60 7E97 60 7E97 60 7E97 61 7E97 61 7E97 61 7E97 61 7E43 63 7E43 63 7E43 65 7E43 65 7E44 55 7E45 7E5 7E66 FF 7E68 32CC7C 7E68 7E1	e173e e174e e175e e1776 e1776 e1776 e1776 e1776 e181e e182e e181e e182e e192e	DEFB DEFFB D	794 421 6EH 664 664 604 406 554 406 10 406 10 406 10 406 10 406 10 406 10 10 20 10 10 10 10 10 10 10 10 10 1	<pre>jZ jLEFT BRACKET, UP ARROW jBACK SLASH, DOW, ARROW JR GAT BRACKET, LEFT ARROW JUEFT ARROW, UNDERLINE jA LUWER CASE JB L JD L JD L JD L JD L JE L JF L JG L JF L JF L JG L JF L JF L JF L JF L JF L JF L JF L JF</pre>
7E91 3B 7E92 79 7E93 42 7E93 69 7E95 69 7E95 69 7E95 69 7E95 69 7E97 60 7E99 2D 7E99 2D 7E99 2D 7E90 2D 7E90 2D 7E90 2D 7E90 2D 7E90 2D 7E90 2D 7E90 2D 7E92 2D 7E42 2D 7E42 20 7E43 20 7E45 20 7E57 7E57 7E57 7E577 7E5777777777777777	61736 61746 61756 61776 61776 61769 61788 61828 61828 61828 61828 61828 61828 61828 61828 61828 61828 61828 61828 61828 61828 61828 61828 61828 619288 619288 619288 619288 619288 619288 619288 61	DEFB DEFFBB DEFFB DEFFBB DE	794 421 6EH 66H 66H 60H 5AH 0EH 6DH 20H 20H 22H 22H 32H 32H 26H 22H 28H 28H 28H 28H 38H 49H 48H 49H 49H 38H 49H 49H 38H 49H 38H 49H 49H 38H 49H 49H 49H 38H 49H 38H 49H 38H 49H 38H 49H 38H 49H 38H 49H 38H 49H 38H 49H 38H 49H 58H 58H 58H 58H 58H 58H 58H 58	<pre>2Z LEFT BRACKET, UP ARROW PACK SLASH, DOW, ARROW UP ARROW, RIGHT ARROW UP ARROW, RIGHT ARROW UP ARROW, RIGHT ARROW ULET ARROW, UNDERLINE PACCENT 7A LOWER CASE 1 L 1 C 1 C 1 C 1 C 1 C 1 C 1 C 1 C</pre>
7E91 3B 7E92 79 7E93 42 7E93 69 7E95 69 7E95 69 7E95 69 7E95 69 7E97 60 7E99 2D 7E99 2D 7E99 2D 7E90 2D 7E90 2D 7E90 2D 7E90 2D 7E90 2D 7E90 2D 7E90 2D 7E92 2D 7E42 2D 7E42 20 7E43 20 7E45 20 7E57 7E57 7E57 7E577 7E5777777777777777	61736 61746 61756 61776 61776 61769 61788 61788 61828 61828 61828 61828 61828 61828 61858 61858 61858 61858 61858 61988 61998 61928 61	DEFB DEFFBB DEFFBBB DEFFBB DEFFBB DEFFBB DEFFBB DEFFBBB DEFFBB DE	794 421 6EH 66H 60H 5AA 0EH 60H 20H 20H 20H 20H 20H 20H 25H 3EH 19H 26H 22H 28H 3EH 19H 26H 22H 30H 10H 4EH 6EH 6BH 28H 3AH 4EH 6BH 3AH 4EH 6BH 3AH 4EH 6BH 3AH 4EH 6BH 3AH 4EH 6BH 3AH 4EH 6BH 3AH 4EH 6BH 3AH 4EH 6BH 6BH 6BH 6BH 6BH 6BH 6BH 6B	<pre>jZ jLEFT BRACKET, UP ARROW jBACK SLASH, DOW, ARROW JR GAT BRACKET, LEFT ARROW JUEFT ARROW, UNDERLINE jA LUWER CASE JB L JD L JD L JD L JD L JE L JF L JG L JF L JF L JG L JF L JF L JF L JF L JF L JF L JF L JF</pre>
7E91 3B 7E92 79 7E93 42 7E93 69 7E95 69 7E95 69 7E95 69 7E97 64 7E97 64 7E97 65 7E97 20 7E96 20 7E96 20 7E96 20 7E96 20 7E96 21 7E40 0A 7E42 25 7E44 24 7E44 24 7E44 25 7E44 24 7E44 25 7E44 25 7E44 26 7E44 25 7E44 25 7E44 26 7E47 28 88 7E47 28 7E47 28 7E47 28 7E47 28 7E47 28 7E47 28 7E47 20 7E47 28 7E47 20 7E47 20 7E4	61736 61746 61756 61776 61776 61776 61766 61706 61816 61826 61816 61826 61826 61826 61826 61826 61826 61826 61826 61826 61826 61826 61826 61926 62926 62866 62826 62866 62826 62866 62766 62	DEFB DEFFBB DEFFBB D	794 421 6EH 661 601 601 601 601 601 601 802 400 201 101 201 201 201 201 201 2	<pre>2Z LEFT BRACKET, UP ARROW PACK SLASH, DOW, ARROW UP ARROW, RIGHT ARROW UP ARROW, RIGHT ARROW UP ARROW, RIGHT ARROW ULET ARROW, UNDERLINE PACCENT 7A LOWER CASE 1 L 1 C 1 C 1 C 1 C 1 C 1 C 1 C 1 C</pre>
Te91 3B Te92 79 Te93 42 Te93 42 Te95 69 Te95 64 Te97 54 Te97 54 Te97 54 Te97 54 Te97 55 Te97 50 Te97 50 Te97 20 Te97 20 Te97 20 Te97 20 Te97 20 Te97 20 Te44 3B TE44 3B TE45 5C TE85 5	01730 01740 01750 01770 01770 01770 01780 01780 01780 01830 01830 01830 01830 01830 01850 01850 01850 01850 01850 01850 01850 01850 01850 01850 01850 01850 01850 01850 01850 01850 01850 01850 01950 000 000 000 000 000 000 000 000 000	DEFB DEFFBB DEFFBBB DEFFBB DEF	79H 42H 6EH 66H 66H 60H 20H 20H 10CH 20H 10CH 20H 10CH 20H 10CH 20H 10CH 20H 10CH 20H 20H 20H 20H 20H 20H 20H 20	JZ LEFT BRACKET, UP ARROW JGACK SLASH, DOW, ARROW JUP ARROW, RIGHT ARROW JUP ARROW, RIGHT ARROW JUP ARROW, RIGHT ARROW JLET ARROW, UNDERLINE ACCENT A LOWER CASE J L J L J L J L J L J L J L J L
7E91 3B 7E92 79 7E93 42 7E93 69 7E95 69 7E95 69 7E95 69 7E97 64 7E97 64 7E97 65 7E97 20 7E96 20 7E96 20 7E96 20 7E96 20 7E96 21 7E40 0A 7E42 25 7E44 24 7E44 24 7E44 25 7E44 24 7E44 25 7E44 25 7E44 26 7E44 25 7E44 25 7E44 26 7E47 28 88 7E47 28 7E47 28 7E47 28 7E47 28 7E47 28 7E47 28 7E47 20 7E47 28 7E47 20 7E47 20 7E4	01730 01740 01750 01770 01770 01770 01780 01780 01780 01830 01830 01830 01830 01830 01850 01850 01850 01850 01850 01850 01850 01850 01850 01850 01850 01850 01850 01850 01850 01850 01850 01850 01950 000 000 000 000 000 000 000 000 000	DEFB DEFFBB DEFFBB D	794 421 6EH 661 601 601 601 601 601 601 802 400 201 101 201 201 201 201 201 2	<pre>2Z LEFT BRACKET, UP ARROW PACK SLASH, DOW, ARROW UP ARROW, RIGHT ARROW UP ARROW, RIGHT ARROW UP ARROW, RIGHT ARROW ULET ARROW, UNDERLINE PACCENT 7A LOWER CASE 1 L 1 C 1 C 1 C 1 C 1 C 1 C 1 C 1 C</pre>
Te91 3B Te92 79 Te93 42 Te93 42 Te95 69 Te95 64 Te97 54 Te97 54 Te97 54 Te97 54 Te97 55 Te97 50 Te97 50 Te97 20 Te97 20 Te97 20 Te97 20 Te97 20 Te97 20 Te44 3B TE44 3B TE45 5C TE85 5	01730 01740 01750 01770 01770 01770 01780 01780 01780 01830 01830 01830 01830 01830 01850 01850 01850 01850 01850 01850 01850 01850 01850 01850 01850 01850 01850 01850 01850 01850 01850 01850 01950 000 000 000 000 000 000 000 000 000	DEFB DEFFBB DEFFBBB DEFFBB DEF	794 421 6EH 66H 60H 60H 20H 20H 20H 20H 20H 20H 20H 2	<pre>2Z LEFT BRACKET, UP ARROW PACK SLASH, DOW, ARROW UP ARROW, RIGHT ARROW UP ARROW, RIGHT ARROW UP ARROW, UNDERLINE ACCENT AC</pre>
Te91 3B Te92 79 Te93 42 Te93 42 Te95 69 Te95 64 Te97 54 Te97 54 Te97 54 Te97 54 Te97 55 Te97 50 Te97 50 Te97 20 Te97 20 Te97 20 Te97 20 Te97 20 Te97 20 Te44 3B TE44 3B TE45 5C TE85 5	01730 01740 01750 01770 01770 01770 01780 01780 01780 01830 01830 01830 01830 01830 01850 01850 01850 01850 01850 01850 01850 01850 01850 01850 01850 01850 01850 01850 01850 01850 01850 01850 01950 000 000 000 000 000 000 000 000 000	DEFB DEFFBB DEFFBBB DEFFBB DEF	794 421 6EH 66H 60H 60H 20H 20H 20H 20H 20H 20H 20H 2	<pre>¿Z ;LEFT BRACKET, UP ARROW ;BACK SLASH, DOW, ARROW ;RIGHT BRACKET, LEFT ARROW ;UP ARROW, RIGHT ARROW ;UP ARROW, RIGHT ARROW ;LET ARROW, UNDERLINE ;ACCENT ;A LUMER CASE ;C L ;C L ;C L ;F L ;G L ;F L ;G L ;F L ;G L ;F L ;F L ;G L ;F L ;F L ;C L ;F L ;F L ;C L ;F L ;F L ;C L ;C L ;C L ;C L ;C L ;C L ;C L ;C</pre>

but we need to translate this into a value our printer can use, which is IBMs own peculiar code. So let's go to line 2140 where it all starts. This is the ENTRY subroutine that was called from the other part of the program, remember?

We start by saving the AF register pair, becuase these registers are to be used by this subroutine and so are PUSHed onto the stack. They will be retrieved just before this subroutine RETurns. Line 2150 needs some explanation. Look at line 2250. This address is labelled CHAR. Now look at the address 7ECAH, and notice that the hex number at this address is DD, 7ECB is 7E, and 7ECC is 00. Back to line 2150 and see that we are to load the ASCII character in the accumulator into CHAR+2, or in other words, 7ECA+2 or 7ECC. Thus, we have installed the ASCII



character into the byte that represents the IX register's offset. Back to line 2160 for a minute. Here, we add a value to the accumulator that will be sure it is indeed an ASCII character, and if not, will return. Lines 2200 to 2230 make sure that nothing that was in the registers will be affected by our program, and then we are at line 2250.

This line will load the accumulator with whatever is at the address formed by adding the IX register with its offset, in this case the address of the table, 7E37H, and the value of the ASCII character. Now the accumulator holds the value of the correspondence code. Line 2260 checks to see ifthe accumulator holds a character we don't want to print, that is, an FFH. If it is, the program branches to line 2410. Line 2280 checks for a space and will jump to line 2320 it isn't, otherwise it will call the print

space subroutine. The rest of this part of the program works the same, checking for various characters and then branching if it's not the right one. Lines 2410 to 2460 will return all of the registers to their original values and then return.

The print space subroutine at line 2500 is the first of our subroutines that actually will send something out to the printer. Here, in line 2500, we get the address of the port labled SPCPRT, and put it into the C register. The next line will then output whatever value is in the accumulator, in this case FEH, 1111 1110 in binary, to the port whose address is in the C register. This merely turns on the solenoid driver transistor, as indicated in the hardware section. Next, in line 2520, we load a delay value into the accumulator and then jump to the delay subroutine. On return, we zero-out the accumulator to release the solenoid in line 3560. Next we implement another delay so that solenoid has time to go back to a resting position. These delay times were chosen for my particular printer so that a firm pull-in is realized without multiple spaces being printed.

The next subroutine, print carriage return/line feed, is very similar, except that we jump to the carriage movement detection subroutine. Also, the print line feed subroutine works the same. IBM calls a line feed an index. The print character subroutine is a little more involved, so let's examine it. First, in line 2900, we save the character in the E register, then we test the sixth bit of the character to find out if it has a 1 or 0. A 1 indicates an upper-case letter. So in the next line, 2920, we will

jump to line 2980 if there was no shift. Lines 2930 to 2970 is how we output a shift, which by the way has to stay latched until the printing of the character is completed. Now get our character back, line 2980, and latch the character-select solenoids on, 2990-3030, turn on the print solenoid, 3040-3080, turn off the print solenoid, 3100-3110, turn off the characterselect solenoids, 3120-3130, and finally turn off the shift solenoid and add a delay, 3140-3190.

The delay subroutine is very simple, and is very handy, so let's look at it. First load into the B register a delay value of FFH, or 255D. This is temporarily PUSHed onto the stack, and then get the value we have been holding in our delay work area, and put it into the accumulator, line 3250. Transfer that value into the B register, and use that handy instruction to decrement the B register as many times as was in the DELTIM address. When that part is finished, POP out of the stack the DEL1 time, decrement it by one, and then jump back to do the whole thing over again. The delay times can be varied, and multiple delays can be implemented to give almost any delay that one desires. A very useful subroutine.

The carriage movement subroutine at line 3340 is used to check what is happening with the carriage movement detector. First get the port address, and then implement a short delay to give the detector a chance to operate; remember, the program goes through the instructions in microseconds, and the analogue operating detector takes time. Line 3380 inputs the data on the data bus into the accumulator from the port that is addressed by the C register. Line 3390 then tests bit number one, which was D1 in the hardware section, and if this line was low, inverted through the buffer, jump back to test the bit again to line 3380. As soon as a one is detected, we get another short delay and continue.

The change-paper subroutine shows that we can use some of the subroutines in rom if we want to. Lines 3480 to 3510 again saves our registers, and in line 3520 we jump to a subroutine which will input a character from the keyboard. This subroutine is located at 002BH in rom, but I have a subroutine that debounces my keyboard located in another section of memory, so this is where I have to access this subroutine. It deposites the character into the accumulator, so in line 3550 check to see if it is a P. If it isn't, jump back to line 3520 again and again until we have a chance to change the paper. As soon as we input the P from our keyboard, we zero the line counter in line 3570, and finish this part of the program.

That's the whole ball of wax, friends. You can now LLIST those Basic programs in letter-quality printing. However, to use this printer to its fullest, you have to be able to list assembly language programs from the editor/assembler, and do word processing. To do the first you have to modify the editor/assembler's print routine, and to do the second you have to have lower-case capability which means you have to modify your computer. You will

I want to make one last point about this interface. If you were to go out and purchase a word-processing system, you would surely spend around three to four thousands of dollars. A hobbyist usually can't justify spending this amount, so a lot of time, a desire to know your computer and the programs that make it work, and the perseverence to stay up 'til late at night chasing bugs, will reward you with a system that has many of the capabilities of the higher priced systems at a fraction of the price. It also can be the way to develop a little income for your efforts. This is helpful when you must justify your expensive hobby. When you have a typewriter that spouts poetry and love letters, you have a cupids arrow, right to your lover's heart.

Generally this interface can easily be used on other computers, but you need to know your system. You must be able to access the address and data bus of your computer as well as the signals that can produce the equivalent of an out, in, and reset. The out and in signals are usually a combination of the i/o signal and a read or write signal. You will also have to find a five volt supply, either in the computer or by purchasing or building one. A Z80-based computer has these signals

on, the hardware is the same.

The software may be more difficult to convert. If you are not an assembly language programmer, you may have to find a friend who is. You should also have an editor/assembler program; without one, conversion may be a long process. A Z80 or 8080 computer will have little problems in conversion. But again, you should be familiar with your own system.

You should know where your normal printer driver is located, and it is essential that your computer is able to use another printer driver. If it can't, only with extreme difficulty and probably with much convoluted coding will you be able to use this interface. So the location that points to your present driver will have to be changed

www.americanradiohistory.com

also need a word-processor program. (I wrote this article using such a program in Basic which can be purchased from Computronics; it's free if you subscribe to their magazine.) The lower-case modification has been presented in a number of articles. and I won't repeat it here. The program modifications needed to debounce and modify the editor/assembler's print routine, and to allow normal typewriter-like input when using the lower-case modification, can be purchased from me for \$3 to cover printing and mailing.

Converting to other computers

at the microprocessor as IORO, RD and WR; they may or may not be combined and named as out or in. Other microprocessors have them as well, but their names may be different - check with your computer manual to find out where they are located. The printer port usually has data lines and some control signals, but generally they don't have address lines. Once you know the locations, the next step is to find a connector that will connect to your computers interface port. From this point

to point to this new one. If your system has a printer control block which holds this information, the driver address, lines per page count, etc., then there is no problem. If not, you'll have to create one.

Next you will have to be sure that the port addresses in the program will not conflict with any existing ports in your own system. If so, you will have to change some of the hardware logic decoding, but this is easy to do.

Next you'll have to find the routine that checks the keyboard. If you don't know where it is, you'll also have to create its equivalent. This is why you should be very familiar with the inner workings of your system, as well as be able to program in assembly language.

To use other microprocessor based computers requires re-writing all the code to do the same functions as the Z80 code. Here you need to know not only your own microprocessor's assembly language, but also the Z80 code.



Gould Activair have issued data sheets describing a range of zinc-air button cells which are said to offer long life, high energy density, constant output and extended shelf-life. Suggested uses range from hearing-aids to security systems. Gould Activair UK, 11 Ash Road, Wrexham Industrial Estate, Wrexham, Clwyd LL139UF. WW400

The 1983 catalogue from Lambda describes the company's range of power semiconductors and d.c. power supplies. There are many pages of application notes. Lambda Electronics Co., Abbey Barn Road, High Wycombe, Buckinghamshire. WW401

The Zevac range of desoldering tools incuudes hand-held tools capable of removing multipin devices even from multi-layer printed circuit boards. For static-sensitive mos devices there is a low-voltage model powered via an isolating transformer. Further information from Tony Chapman Electronics, Electron House, Hemnell Street, Epping, Essex CM16 4LS. WW402

The latest edition of the RS Components catalogue has over 400 pages. Among many new products are a speechsynthesis system, a 13A mains plug incorporating an earth leakage circuit-breaker, ferrite cores for switch-mode power transformers, a wideband 50 ohm r.f. amplifier i.c. and an insulation-displacement wiring system. RS Components Ltd, P.O. Box 427, 13-17 Epworth Street, London EC2P 2HA. WW403

MMUNICATIONS

Cellular satellite

While the UK is planning the introduction of terrestrial, mobile, cellular-radio systems for areas of high population density, NASA has been petitioning the FCC to reserve frequencies and define conditions for a satellite-assisted cellular system that would be capable of covering large, thinly-populated rural areas using frequencies between 800 and 900 MHz. NASA, in association with the Canadian government, plans to launch an experimental MSAT-X in 1987 using 821-825 MHz and 866-870 MHz. This would have a 10-metre u.h.f. aerial providing six spot beams, four directed at Canada and Alaska, two at the USA

The satellite would augment urban terrestrial cellular-type systems, but it would be used only by mobiles outside the range of ground-based transmitters. The main data base in which mobile locations are stored would direct calls via satellite where appropriate. Terrestrial networks would have microwave feeder links with the satellite.

Japanese firms are beginning production of 900 MHz compact transceivers for the new "personal radio service", and one way and another it looks as though 800-900 MHz will soon be heavily used for mobile and personal radio systems.

Microwave or u.h.f.?

Where does the "microwave" spectrum begin? It is agreed internationally that the boundary between v.h.f. and u.h.f. falls at 300 MHz (1-metre), but most of us would consider that only systems above 1000 MHz (1 GHz or 30 cm wavelength) should be described as microwave systems.

My reason for raising this subject is not purely academic: I notice that Marconi Communications Systems proclaimed February 11, 1983 as the Golden Jubilee of "the world's first commercial microwave communications link". This was the 15mile link between the Vatican and the summer residence of Pope Pius XI at Castel Gandolfo, opened in February 1933, following several years of investigation by Marconi of duplex telephony systems working on wavelengths below one metre.

This pioneering work was undoubtedly important and a notable world "first". But it has always been my understanding that these systems used wavelengths of about 50 cm, in other words about 600 MHz. Hence my quibble about "microwave", particularly in view of the similar anniversary two years ago of the STC (ITT)

"microray" link across the English Channel. This was demonstrated in March 1931 using a wavelength of about 18 cm (about 1.7 GHz) - admittedly an "experimental" link. Perhaps, also, we should not forget that it was Barkhausen and Kurz whose work on electronic oscillators resulted in the early magnetrons that pioneered centimetric radio from about 1919. Nevertheless, in 1933 Marconi did achieve another "first" that proved of great importance in the study of v.h.f. and u.h.f. propagation. This was when he received 57 cm (525 MHz) transmissions at a distance of 168 miles and so conclusively demonstrated that tropospheric bending meant that signals on these frequencies were not, as previously believed, limited to the optical line-of-sight.

Higher radar

Today, for some applications, interest has shifted from microwave to millimetric systems. The ability to achieve highly directional beams with aerials only a few inches in diameter is leading to the development of 94 GHz radar systems for missile guidance, although details of American and British systems tend to be restricted. The attraction of frequencies between about 80 and 110 GHz is that they fall in the low-attenuation "window", and can penetrate fog and dusty atmospheres. But the hardware is not easy or cheap.

The U.S. services are also currently making a great bid for "new technology" in the form of multi-mode airborne radar that could be used as an advanced allweather guidance control ("Joint Stars") for both fighter aircraft and multiple missiles for attacking scattered armoured formations. However US Congress has denied further funds for the tactical commu-, nications system "Seek Talk" claiming it overlapped with the alternative multi-billion-dollar (JTIDS) (Joint. Tactical Information Display System).

Early digits

Most of us consider "spread-spectrum" techniques using digitally-encoded speech as one of the main communications development areas of the past few years. Spread-spectrum can offer anti-jamming, anti-interference, anti-intercept properties as well as selective addressing, accurate timing and high-resolution radar. It came as something of a shock, therefore, to read a recent account by William R. Bennett ("Secret telephony as a historical example of spread-spectrum communications" IEE Trans on Communications Vol Com 31, No 1, January 1983) of the American wartime system known as "Green Hornet" or Sigsaly" which provided secure digital speech over long-distance h.f. radio links during the latter part of World War 2. In this system, the bandwidth of the basic speech signal was first reduced by a vocoder, then the vocoder output was sampled and quantized to base six and a random, one-time, six-valued key stream added modulo six to obtain a public message that was conditionally secure against anyone not in possession of the key sources. The coding and decoding key sources consisted of identical disc records used once only and then destroyed. Each disc provided 15-minutes of speech and was delivered by courier. The terminals included a self-destruct feature and were installed at Washington DC, London, Paris and in North Africa, Hawaii, Australia and the Philippines. It was well known that German cryptanalysts succeeded in breaking the more conventional transatlantic scrambling system and listened to some of the Churchill/Roosevelt conversations, but Green Hornet was totally secure though clearly a costly system with its couriers and random, rather than pseudo-random, key streams.

Nevertheless Bennett shows that this 50 year-old system developed by Bell Telephone Laboratories achieved a remarkable string of "firsts": first unbreakable enciphered telephone; first quantized speech; first p.c.m. speech; first multilevel f.s.k.; first useful realisation of speech bandwidth compression; first use of f.s.k./f.d.m. as a viable transmission method over a fading medium; first use of multilevel "eye pattern" to adjust sampling intervals.

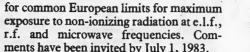
The vocoder was designed for male voices but the system coped with Eisenhower talking to his wife, though one notes from the transcripts that Winston Churchill was sometimes eager to hand over the phone to his secretary on the grounds of his increasing deafness!



Hazards?

The National Radiological Protection Board has recently published a new Consultative Document containing proposals

www.americanradiohistory.com



Brian Johnson, G3LOX, has drawn attention to a potential fire hazard arising from the ageing of tightly-laced, multicable wiring harnesses using p.v.c.-insulated wires. It appears that after 15 to 20 years there is a tendency for the p.v.c. insulation to dry out, harden and become brittle with the result that the lacing may bite into the p.v.c. In this case, this caused a short-circuit of the 12-volt heater supply leads in a 1960s h.f. transceiver. This resulted in a small fire. Although this was quickly extinguished it could have been much more serious if the equipment had been unattended at the time. It is not uncommon practice, with older equipment, to switch on some time before it is used in order to overcome the initial, warm-up, frequency drift. There is still a lot of equipment in use over 15 years old.

Man-made problems

It is not only in the UK that amateurs are finding that the problem of operating a radio station in a residential or urban area appears to be returning to the levels experienced in the days of v.h.f. television in the 1950s and 1960s, with all the consequent social problems that ensue. The poor electromagnetic characteristics of the combined television set and video recorder, of unit audio, the greater sensitivity of viewers in the face of the large number of cases of interference caused by c.b. transmitters (still not far short of a 1000 per week), leaky cable tv systems, the difficulty of obtaining planning permission for aerial masts in some areas; all such factors are contributing to a growing feeling of unease. A recent editorial in the ARRL journal OST comments: "increasingly radio amateurs find themselves embroiled in legal action arising from zoning and radio interference conflicts. Within the past decade the number of local statutes seeking to restrict our right to erect antennas - and in some cases to operate at all has increased manifold."

Some American amateurs are finding it necessary to resort to "invisible" or hidden aerials. One technique is to use thin (24 to 26 gauge) enamelled wire supported by nylon kite string to provide "hard to see" aerials. An alternative technique is to use a wire concealed in an innocent-looking clothesline or in a flag pole, or to use a

WIRELESS WORLD MAY 1983

The Home Office is seeking to reduce the chances of successful impersonation of candidates taking the amateur Morse test. whereby an experienced operator presents himself as the candidate. In future all candidates will be required to show a valid passport or produce some other positive means of identification when taking the test. That some other curious practices are coming into the hobby became apparent in 1981 when a much-publicised "DX-pedi tion" by an American amateur to St Felix Island (during which 800 contacts were made) has since been proved to have been an elaborate spoof, although supported by a number of carefully forged documents. It is now known that the amateur concerned never set foot on the island but operated from the Chilean mainland.

The use of lead-acid car batteries to power 12V solid-state transceivers from a fixed location normally involves the risk of damage caused by acid-spillage, as well as being a rather messy business. Many of the problems may be overcome when the Chloride company markets their Exide Torquestarter range of batteries in the U.K. These batteries, with built-in carrying handle, are already marketed in Australia and South Africa but seem unlikely to be available in the U.K. until next year. They are totally sealed, do not require topping up and cannot spill or leak acid. They use a "recombination electrolyte" with no free acid and with the electrolyte held in submicron glass wool. Frank Harris, G4IEY has been using one acquired in Australia and finds it a satisfactory, house-trained power source at lower cost than a heavy current mains power supply unit. It is kept charged from a simple, low-cost mains charger. There were about 45,000 amateur

licences in force in the UK at the end of 1982, compared with about 18,500 at the end of 1972. Main increase has come in the form of Class B v.h.f. only licences which do not require a Morse test. Whereas in 1972 there were approximately four Class A licences to every one Class B, there now appear to be significantly more Class B than Class A, and the gap is widening all the time. In South Africa it has been the practice to restrict new amateurs to the use of c.w.

for the first year of operation (as was done in the UK some thirty years ago). This rule is now being amended so that an amateur



television or v.h.f. aerial and its associated feeder cable as a long-wire aerial.

Here and there

can use telephony after furnishing proof of establishing 200 contacts using Morse.

In brief

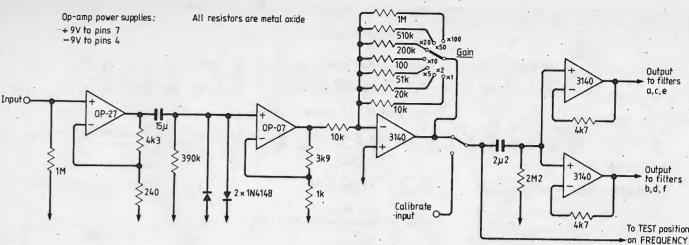
The newsletter of the "DX-TV" group of enthusiasts interested in long-distance television reception has been revived by Dave Launder (18 Burnside Close, Barnet, Herts EN5 5LN) and a copy is available on request provided that a stamped addressed envelope is sent to him. Among the topics covered in the Winter issue are the problem of interference to Band 1 reception caused by visual display units, the question of the future use of Band 1 frequencies, auroral propagation and the use of monitor receivers with scanning facilities A terrestrial linear transposer repeater,

similar to those used on amateur satellites, has been tried at Dunedin, New Zealand. It can cope with several transmissions simultaneously (but involves power sharing) and is reported to result in less flutter on f.m. signals as well as handling s.s.b. transmissions The number of stations equipped for 144MHz earthmoon-earth "moonbounce" operation is increasing with contacts being made by stations having output down to about 100 watts. Clive Penna, G3POI recently became the second station in England to "work all continents" on 144 MHz as a result of using this mode The FCC is considering the elimination of all licensing for c.b. operation Trans-equatorial propagation during August 1982 result in a 144MHz two-way contact between ZC4G0 in Cyprus and Z22JV in Harare, Zimbabwe, a distance of about 4000 miles. Power at the Cyprus end was only 60 watts

.... A new beacon on 28.208MHz with the callsign WA1IOB is located at Marlborough, Mass., U.S.A. and has an output of 20 watts to an omni-directional aerial . . . Mobile rallies in May include: Maidstone Y Sportscentre, Melrose Close, Cripple Street, Loose Road, Maidstone on May 1; Lincolnshire Showground, 4 miles north of Lincoln (A15) on May 8; Northern Mobile Rally, Great Yorkshire Showground, Harrogate and the Swindon rally at Park School, Marlowe Avenue, Swindon both on May 15; Welsh Amateur Mobile Rally, Memorial Hall, Barry on May 22; East Suffolk Wireless Revival, Civil Service Sports Ground, Bucklesham, near Ipswich on May 29 The US Congress finally approved Treaty Document 97-21 at the end of 1982 thus making possible the ratification of the Radio Regulations as agreed at W.A.R.C. 1979.

PAT HAWKER, G3VA

-9V to pins 4



Semiconductor noise analyser

Measures voltage and current noise densities of devices from 0.1Hz in decades to 10Khz.

A brief summary of the noise sources is given here; for more detailed information the reader is referred to the literature contained in References 1 to 5. The three main sources are:

- Johnson noise, which arises from the thermal agitation of the charge carriers and leads to a noise voltage $v_n = \sqrt{4kTBR}$ in a bandwidth B across resistance R:

- shot noise, which is brought about by the discrete nature of the charge carriers giving rise to a noise current $i_n = \sqrt{2eIB}$ where e is the electronic charge and I is the mean current flow;

- flicker (1/f) noise, which dominates the low-frequency behaviour, its spectral noise density increasing as 1/f. It is largely due to surface defects in semiconductors.

In junction fets (Fig. 1(a)), there is Johnson noise in the resistive (sourcedrain) channel, of order $\sqrt{4kT/g_m}$ per root Hertz. There will also be shot noise in the gate current, $i_n = \sqrt{2eIg}$. Since Ig is typically a few pA, in is extremely small (0.01pA).

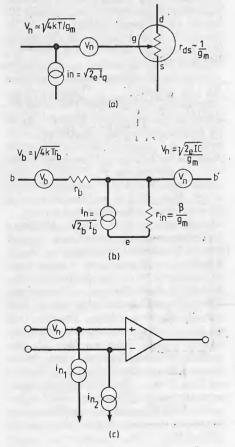


Fig. 1. Noise models of a fet(A), a bipolar transistor(b) and an op-am(c).

42

by Ian Marshall and John Brydon

In bipolar transistors (Fig. 1(b)), shot noise in the base current is developed across the input resistance ($r_{in} = \beta/g_m$ $=\beta r_e$) Shot noise in the collector current is represented by an equivalent noise voltage at the base $(v_n = i_n/g_m)$, and there is a further contribution from Johnson noise in the base resistance rb. At low frequencies (<100Hz) flicker noise becomes significant.

All resistors generate Johnson noise, and, apart from wirewound and bulk metal types, there is an additional contribution arising from the granular nature of the

Both authors are in the Department of Medical Physics and Medical Engineering, Edinburgh Royal Infirmary,

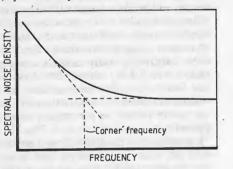
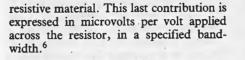


Fig. 2. Spectral noise density of typical opamn



Noise characterization

The information required for a full noise characterization of a semiconductor device is the spectral density as a function of frequency. The total noise is then found by integration of the spectral density over the relevant bandwidth. Unfortunately, these figures are not always readily available from manufacturers' data sheets. For example, it is quite common for a noise figure (in dB) to be given without clearly specifying the bandwidth or source impedance appropriate to the measurement.

Furthermore, a broadband figure intended for audio-frequency users can be highly misleading for low frequency (<100Hz) design calculations, as Fig. 2 illustrates.

This shows the form of the voltage (or current) spectral noise density (s.n.d.) of a typical op-amp (see also Fig. 1(c)). At higher frequencies, the s.n.d. is independent of frequency and relatively low in amplitude; this is referred to as the "white noise" region. However, at lower frequencies the s.n.d. rises as the frequency decreases, following a 1/f law. The intersection of the asymptotes, the "corner" frequency, should usually fall below the signal frequency: otherwise noise can become troublesome in critical applications. The lower the s.n.d. amplitude in the "white noise" region, and the lower the corner frequency, the better the op-amp can perform as a low-level amplifier.

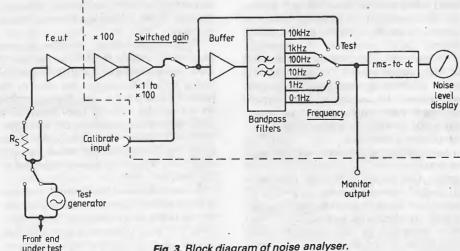
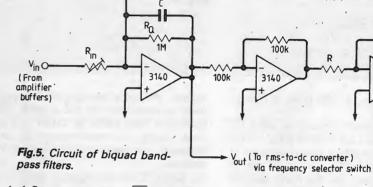


Fig. 3. Block diagram of noise analyser.

www.americanradichistory.com



Typical figures are $20nV/\sqrt{Hz}$ and 30Hz(quoted by Signetics for the 741)⁷ compared with 3nV/VHz and 2.7Hz (the manufacturer's noise voltage for the OP-27)8,9

The noise analyser enables the s.n.d. to be measured at spot frequencies of 0.1Hz and decades to 10kHz. The circuit under test can be configured to allow its voltage noise and current noise to be studied separately.

Figure 3 shows the noise analysis system. Connected to the circuit under test, it consists of a low-noise preamplifier stage with fixed gain, followed by a switchable gain stage and a bank of bandpass filters feeding the r.m.s.-to-d.c. converter circuitry. The source resistance R_s may be shorted out to allow measurement of the front end noise voltage. With Rs in circuit, the resulting noise is the r.m.s. sum of voltage, current and resistor noise .

 $V_r^2 = V_n^2 + i_n^2 R_r^2 + V_{P_r}^2$ (1)

Circuit function

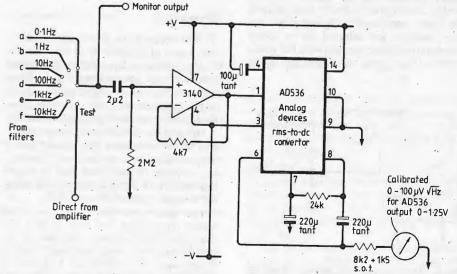
WIRELESS WORLD MAY 1983

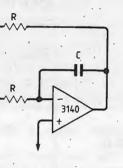
The test circuit output is taken to a preamp, shown in Fig. 4, which has as its first stage an OP-27 ultra-low-noise op-amp. This is followed by two further gain stages and buffers, which altogether provide a voltage gain switchable from 100 to 10,000 in 1,2,5 steps.

The amplified noise "signal" from the front end is passed to six "biquad" bandpass filters, having centre frequencies of 0.1 Hz, 1Hz and successive decades to 10 kHz. The bandwidths and passband gains of the filters are scaled such that the gains

decrease as the square root of bandwidth: the requirement for equal amplitude outputs when fed with broadband white noise. To arrive at spectral noise density figures it is thus possible to divide all six outputs by the same constant and obtain directly readings in terms of nV/\sqrt{Hz} .

input socket.





The filter outputs are selected as required by a rotary switch and applied to an r.m.s.-to-d.c. converter which drives a meter calibrated directly in spectral noise density, with a full scale of $100\mu V/\sqrt{Hz}$. This reading is divided by the gain switched in (between 1 and 100) to arrive at the noise present at the noise analyser

A seventh position (TEST) of the frequency selector switch allows the noise from the preamplifier to pass directly to

Fig.4. Three-stage preamplifier, gain switchable from 100 to 10,000. the r.m.s.-to-d.c. converter, bypassing the

selector switch

filters. A monitor output socket is provided to enable viewing, with an oscilloscope, of the signal reaching the meter drive circuitry.

Circuit description

Preamplifier. The first stage in Fig. 4 uses an OP-27 low-noise amplifier which, together with its input bias resistor, is the limiting factor in the measurement of test circuit noise. Its "white noise" voltage spectral density is typically 3nV/VHz, extending right down to 2.7 Hz, whilst the integrated low-frequency voltage noise from 0.1 to 10 Hz is typically 90nV. To this must be added the current noise developed across the input bias resistance (Rin), and the thermal noise of the resistor itself. The $1M\Omega$ resistor will normally be shunted by the (low) value of the output impedance of the front end; and the specification gives the equivalent noise for a grounded input.

In the second stage, a low-noise buffer with a gain of 5 is a.c.-coupled to the first stage and thus allows input offsets of up to ±250mV from the test circuit. The diodes limit excessive voltage swings and allow it to come out of saturation more quickly.

Type 3140 op-amps are used for the rest of the circuitry, the preamplifier being

Fig.6. R.m.s-to-d.c. converter. Response is flat within 2% from 0.1Hz to 60kHz.

	Specification	
Input range for full output	100µV-10mV rms	broadband noise
Maximum input offset	±250mV	
Input impedance	1MO hard-wired; normally shunted	see text
Output reading	Full scale 100µV/VHz (r.m.s.)	Divide by gain setting
Switchable gain	1,2,5,10,20,50,100	
Calibration input	(unity gain)	a.ccoupled
Measurement frequencies	0.1 Hz and decades to 10kHz TEST: Broadband (-3dB at 21 kHz) " (Full scale 1.25V r.m.s. in this mode)	
Monitor output	input to r.m.sto-d.c. convertor brought out	
Internal preamp noise, input grounded	6nV/√Hz 8nV/√Hz 20nV/√Hz 80nV/√Hz	100Hz 10Hz 1Hz 0.1Hz
Power supply	Two "PP9" batteries	Current drain $\sim \pm 100 \text{mA}$

completed by an inverting stage with gain switchable from 1 to 100 in 1,2,5 steps, and dual buffers after further a.c.-coupling to remove any d.c. offsets.

Bandpass filters. The biquad type of filter allows the various parameters to be easily selected. Referring to Fig. 5, the centre frequency, ω_0 , is $\omega_0 = 1/RC$, the Q (-3dB) is R_Q/R and the passband gain G is R_Q/R_{in}. Each of the six filters comprises two integrators and an inverter in a loop, which combination behaves as a parallel tuned circuit with an artificial inductance L given by R^2C . The calculated Q (R_0/R) gives the -3dB bandwidth as f_0/Q , and the effective bandwidth for white noise is $\pi/2$ times this (found by integration of the filter transfer function over all frequencies).10

Filter gains are set to assist in making spectral noise density measurements. The product of passband gain and square root of effective bandwidth is set at $100\sqrt{\pi/2} =$ 125 for all six filters.

R.m.s.-to-d.c. converter. This is based around an Analog Devices AD536 chip, which contains all the active circuitry needed to compute the true r.m.s. value of the input waveform¹¹. Signals from the filter outputs are selected by a rotary switch and buffered before being fed to the AD536. The circuit used here has a flat

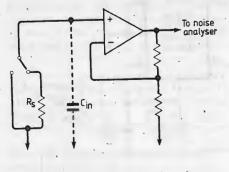


Fig.7. Measuring noise density of an opamp.

response within ± 2% from 0.1Hz to 60kHz.

The meter reads directly in $\mu V/\sqrt{Hz}$ true r.m.s. with a full scale of $100\mu V/\sqrt{Hz}$ r.m.s. Output levels at the frequencies of interest are divided by the overall gain of the circuit on test and the noise analyser switched-gain stage (1 to 100), to arrive at the equivalent input noise density of the device under test (usually expressed in nV/\sqrt{Hz} for voltage noise and pA/\sqrt{Hz} for current noise).

Calibration

Each filter input resistor (Rin in Fig. 5) is made variable to aid calibration. If a broadband noise generator of known spectral noise density is available, then this can be used to set up the filters. Otherwise, the best method is to measure the -3dB points and then scale the peak gains accordingly: that is, Gain = $100/\sqrt{B}_{-3dB}$ The "CAL IN" socket provides buffered unity gain to the filters, the gain control being inoperative if this is selected.

Operation

(1) The device to be investigated is set up with a gain of typically 20 to 100. (see Fig. 7). For op-amps, the non-inverting configuration is most convenient since the source reistance (R_s) can be varied independently of the gain. As with any amplifier stage, the following precautions must be taken: - the gain-bandwidth product of the device should not affect the selected gain at the measurement frequencies of interest; - screening of the front end is recommended for all measurements, and essen-

tial for high values of R_s (>100k Ω); - the input capacitance of the circuit layout (typically a few tens of pF) may limit the high-frequency response of the circuit under test when very high values of R_s are used. This effect can be tested by applying a sinusoidal signal in series with

R_s, and sweeping through the frequency range to investigate the fall in gain. This factor can then either be taken into account during noise measurements, or measurements can be restricted to lower frequencies.

(2) Select $R_s=0$ by shorting the source resistor to ground. This enables the input noise voltage to be measured.

(3) To avoid overloading the first stage of the noise analyser, check with an oscilloscope that the broadband noise output is in the range 100µV-10mV (r.m.s.), and that the d.c. offset at the output is less than ±250mV.

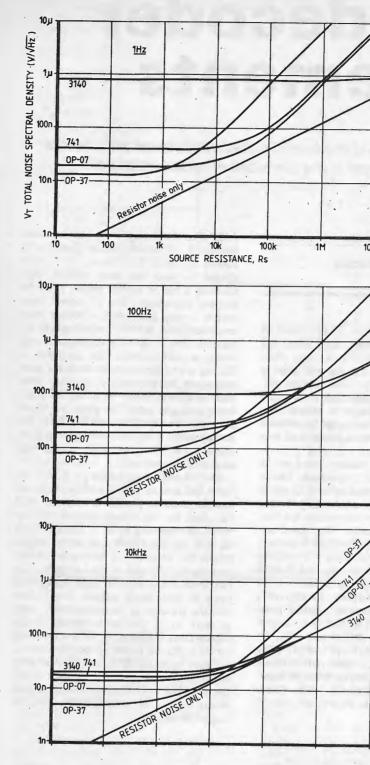
(4) Connect the test circuit to the Input socket of the noise analyser, and switch the gain control to the minimum.

(5) At each selected frequency, the gain control is adjusted until the Monitor Output signal is in the range 1-4V pk-pk. It will then be necessary to wait about 20 seconds, the time constant of the AD536 circuit, before a reading can be taken. At 10Hz and below the reading will be seen to fluctuate due to the lower frequency components of the noise, and an average must be taken "by eye".

(6) This completes the readings necessary for an analysis of the noise voltage.

(7) Now switch in a source resistor R_s to obtain noise levels at least twice as large as before, and so enable separation of the voltage and current contributions: 100kΩ is suggested as an initial value. Devices with very low current noise (e.g. fet opamps) will require larger values (but see precautions above regarding input capacitance). Wirewound resitors are recommended as they produce no significant component noise above the thermal contribution. The front end output offset should always be less then $\pm 250 \text{mV}$, and it should be shielded to eliminate mains interference.

(8) Step 5 is repeated with R_s in circuit. (9) Steps 7 and 8 can be repeated with different values of Rs as required.



Analysis

Each meter reading of spectral noise density is referred to the input of the device under test by division by the noise analyser switched gain (1 to 100) and by the test circuit gain itself. For an example, an OP-37 with circuit gain 50, noise analyser gain 100, gave a reading of $20\mu V/\sqrt{Hz}$ at 10kHz.

 V_n for OP-37 at 10kHz=

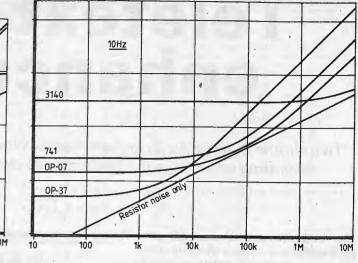
 $\frac{20\mu V/\sqrt{Hz}}{50\times 100} = 4nV/\sqrt{Hz}$

This division is carried out on each of the readings made, to arrive at the spectral

WIRELESS WORLD MAY 1983

noise densities. The results with $R_s=0$ give the input noise voltage (v_n) directly*. With R_s switched in, the observed s.n.d. (v_T) is the r.m.s. sum of the voltage noise (v_n) , the source noise (v_{Rs}) and the current noise (in) developed across Rs.

*Neglecting the input noise of the noise analyser itself, which can be taken into account using the specification, if so desired, for critical measurements



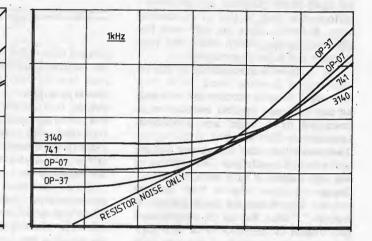


Fig. 8. Spectral noise densities of four opamps and a resistor plotted at frequencies from 1Hz to 10kHz.

We take as the source noise (v_{Rs}) the thermal noise of a resistance, namely $\sqrt{4kTR_s}$ per root Hertz. At room temperature the following figures apply: 10kohm, $13nV/\sqrt{Hz}$: 100k-ohm, $41nV/\sqrt{Hz}$: 1M-ohm, $130nV/\sqrt{Hz}$. Hence for a given

R_s we perform the calculation $i_n = (v_T 2 - v_2 n - v_{R_s}^2)^{\frac{1}{2}} / R_s$

at each frequency to find the appropriate current noise spectral density.

Tabulated values of v_n and i_n may be plotted as in Fig. 1, or as described below under Results.

Results

The noise analyser has been used to characterise several commonly-used operational amplifers. Values of vn and in are measured as a function of frequency for each device.

One of the most useful forms of presentation of the results is as log-log graphs showing total noise voltage (v_T) versus continued on page 47

Teletext decoder enhancements

Two simple modifications to the Wireless World decoder are described which enhance its operation and brings the performance closer to the standard of commercial units.

The W.W. Teletext Decoder still gives good service and, to those who have added the subsequent modifications to provide the more recent facilities, has provided a performance close to that of commercial units. However, there are still some features outstanding which could ease page selection and improve acquisition.

Fig. 1 shows a modification to the remote control decoding board (W.W. May '79) which simply removes the necessity for any new page number selection to be preceeded by a 'Page' key depression. Operation is then identical to that of the Time mode (in terms of numeric key entry) which is unaffected. The number of key depressions is thus reduced and, to change magazine number only involves two key depressions e.g. from 100 to 200 requires '2' then 'Reveal'. A 4 input nand gate detects the presence of the first digit (i.e. magazine number) of the new page number and simulates the reception of a 'Page' command by taking 314(6) high via 323(2) for the duration of the Data Allow clock pulse at 314(6). At the end of the pulse this condition is clocked into IC310 by the negative edge of the simulated e.o.c. pulse present at 323(6) which increments the write-address from 00 to 01. This is then followed by a pulse at 304(22) which clocks the received digit into IC312,. and finally the e.o.c. pulse at 304(24) increments the write-address in the normal way. Thus reception of the first digit, say 1, gives rise to a display of P1XX and the next two digits are entered in the normal way. The two additional ICs required are IC322 (74LS20) and IC323 (74LS00) and are most conveniently mounted between the first two rows of ICs on the remote control board.

Fig. 2 shows a simple addition to the remote control decoding board which generates the following functions:-

(i) a 10 second cut-box pulse during row 0 following either any key depression (with the exception of TV) or upon detection of the selected (sub) page. This eases page selection since the normal tv picture may still be viewed whilst a new page or time is keyed in, and an indication is given when the page has been acquired. Also, by pressing 'Spare' for example, the status of the selected page, or real time clock, may be observed without intruding unduly into the ty picture.

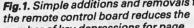
(ii) a clear-page pulse is generated following the initial detection of a newly

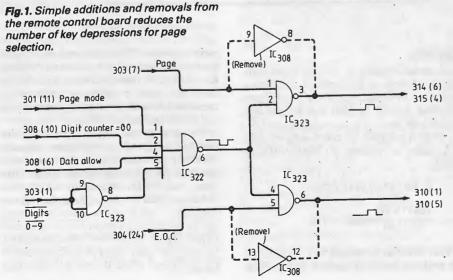
by K. Drew

selected time-coded page. This is based on the general requirement that when the page headers stop rolling a clear cycle should take place before the new page is written into memory. This strategy enables us to initiate a page clear cycle in the time mode which cannot be simply provided by the normal clear page bit detector and is most useful when being used as a sub-page selector.

(iii) a sound mute facility, based on the remote control 'Spare' command. This is gated with the 10 second pulse of (i) which minimises the risk of accidentally muting the sound as two key depressions are then required for this function. The 'Spare' key may then be labelled 'S' which is pressed once for 'Status' (revealing the cut-box information of (i)) and twice for 'Sound Mute' which has a toggling action.

Operation is as follows. Receipt of a correctly decoded remote control command triggers the 10 second timer output (403,6) via (305,3), (402,3) and (401,10). Triggering also occurs via (402,2) when (78,6) goes high (i.e. stop roll headers), indicating that the newly selected page/time has been detected. The timer output is gated with Row 0 at (402,10)







www.americanradiohistory.com

and, after buffering, sets the 'cut-box'

latch at (51,10) which enables Row 0 to be

viewed in the tv/Text mode. Tr 1 is in-

cluded to reset the timer period, thus

allowing a full 10 second display from the

last key depression. The 10 second timer

output is also gated with a 100ms spare

command pulse at (402,4) which clocks the

bistable (404,3). A buffered output is pro-

vided at (401,15) with the capability of

driving a t.t.l input. In the author's unit,

two spare open collector invertors were

used to drive a green 'Mute on' led and a

spare analogue gate. The pulse at (401,6)

also sets the clear page latch (78,10) fol-

lowing either a remote control Clear com-

mand at (307,9) or when (78,6) goes high

If a 556 dual timer is used for IC403, the

spare half may be usefully employed in the

astable mode to provide a constant 1600

Hz clock for the remote control decoder

board, as suggested by R. T. Russell. Note

the use of the 4049B hex buffer which

avoids the necessity of having to replace

existing IC's 51 and 78 by l.s types. The

circuit of Fig 2 may be built on a small

piece of vero board approx. 5cm×10cm

and the number of interconnection, may

be kept to 13 (including power) if the

diodes from IC20 and IC306 are mounted

I have found the WW Teletext decoder a

useful and challenging project and would

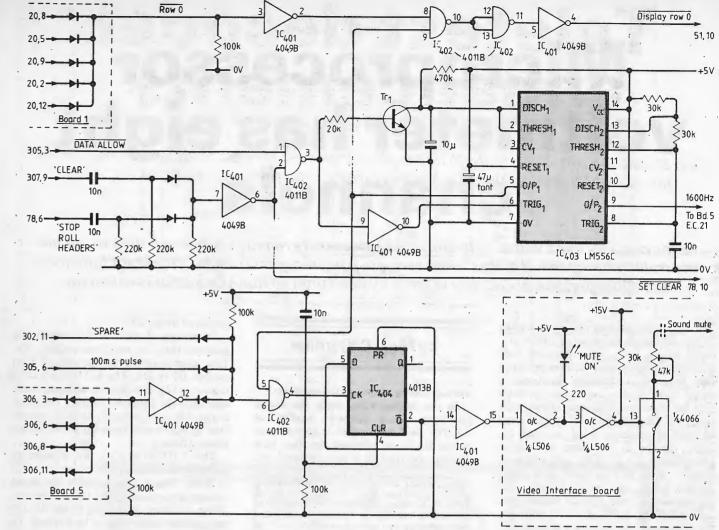
like to thank J. F. Daniels for the original

design and all the other authors for their

on the underside of their respective i.cs.

as described previously.

contributions.



All diodes 1N4148 Fig.2. On the same board as Fig.1., these additions enable the viewing of the tv picture while the page is being selected; the generation of a clear-page pulse when the selected page is detected and the choice of a sound mute facility.

continued from page 45

source resistance (Rs). One such graph is prepared for each measurement frequency, with v_T being calculated from the measured values of v_n and i_n using (1). Immediate comparisons are possible if the results from several devices are plotted on the same graph.

Reproduced below is a selection of graphs covering 1Hz to 10kHz, and comparing the following op-amps:

741, "Industry standard" bipolar input type

3140, fet-input type. Very low current noise but poor voltage noise. OP-07, low-noise bipolar type.

OP-37, ultra-low voltage noise, but poor current noise.

Using the graphs readily allows the best device to be chosen for a particular application (all other considerations being equal), or to see what trade-offs result from using alternative devices.

Specimen graphs

At low frequencies, the OP-37 has the lowest noise (approximately $10nV/\sqrt{Hz}$) for source resistances up to a few kilohms.

Above this, the OP-07 is best until around 100 kilohms, when the 741 almost matches its performance. For Rs greater than 1Megohm, the 3140 fet-input comes into its own, contributing the lowest noise (~ $800 nV/\sqrt{Hz}$).

There is less difference between the various devices at frequencies of 1kHz and above. The OP-37 still provides the best performance for R_s up to $20k\Omega$, after which the OP-07 and 741 are about equally good up to $R_s = 200 k\Omega$. For source resistance greater than a few hundred kilohms, the 3140 once again becomes the best device, adding little significant noise to the thermal noise of the source itself.

vides the best performance.

For applications requiring low source resistances, say less than $10k\Omega$, the OP-37 can be used to advantage. For source resistances higher than a few $100k\Omega$, the 3140 has the best noise characteristic because of its fet input. Overall, the 741 performs

WIRELESS WORLD MAY 1983

At 10kHz, the OP-37 is still the lowest noise op-amp studied for Rs less than $20k\Omega$. The other three devices are all comparable for R_s up to 200k Ω , above which the fet-input of the 3140 once again pro-

very well, being almost as good as the OP-07 "low-noise" op-amp except at low frequencies. WAXAY

References

I. Fisher, P. S. Electronic Noise. Clarendon Laboratory, University of Oxford (unpublished manuscript). January 1979.

2. Sherrin, J. Noise Specs Confusing? National Semiconductor Application Note 104, May 1974.

3. Soderquist, D. Minimization of Noise in op amp applications. Precision Monolithics Inc. Application Note 15, November 1979.

4. Bernardi, T. S. Designing low noise op-amp based systems. Electronic Engineering,

July/August 1982.

5. Foord, A. Introduction to low-noise amplifier design. Wireless World, April 1982.

6. Instrumentation Amplifier-Resistor testing. Electronic Design, 10 June 1982.

 7. 741 op-amp. Signetics Analogue Databook.
 8. OP-27/OP-37 Data Sheet. Precision Monolithics Inc.

9. Op Amps tackle noise. Electronic Design, 20 Dec 1980.

10. Smith, K. L. Noise-confusion in more ways than one. Appendix B, Wireless World, April 1975

11. AD536 Data Sheet. Analog Devices.

Microprocessor voltmeter has eight channels

Some circuitry used with single-chip microprocessors requires processor time to enable controlling functions. It makes more sense to use processor time for important functions and allow peripheral circuitry to work by itself until an input or output is called on.

The single chip microprocessor is finding its way into more and more of todays products and as such, some circuitry used with the microprocessor requires processor time to enable controlling functions. It would make more sense to use processor time for important functions, allowing the peripheral circuitry to work by itself until an input or output is called on. Such circuitry can be in the form of latching multiplexers, d.v.m. chips, and telephone diallers. With this in mind, this eightchannel d.v.m. was designed using a Z8 microprocessor with DG528 multiplexers and an LD120, LD121A d.v.m. chip set, the last-mentioned two chips relieving the

by Nigel C. Gardner

microprocessor of the a to d conversion.

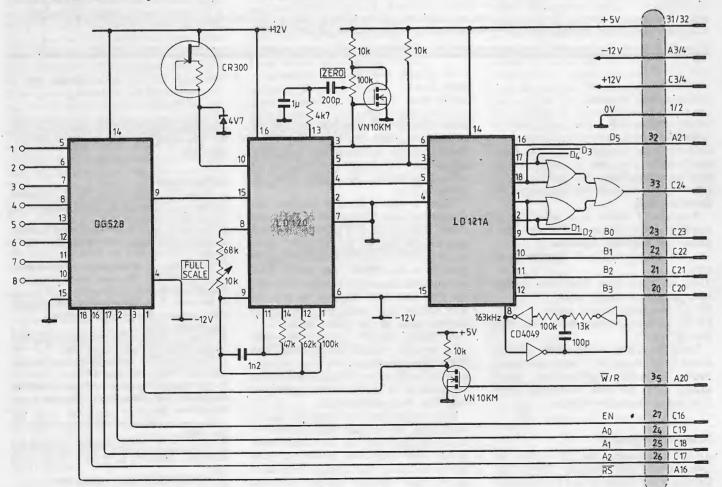
In the configuration used, the digital voltmeter has a full-scale reading of 1.9999V, but even when it over-ranges, indicated by a blinking on the local display, the reading is still obtained and

Nigel Gardner has an HNC in electrical/electronic engineering. After 71/2 years with British Telecom, he joined Siliconix in 1979, initially as applications engineer on telecoms, but he's currently handling l.s.i. and r.f. as well.

displayed by the Z8.

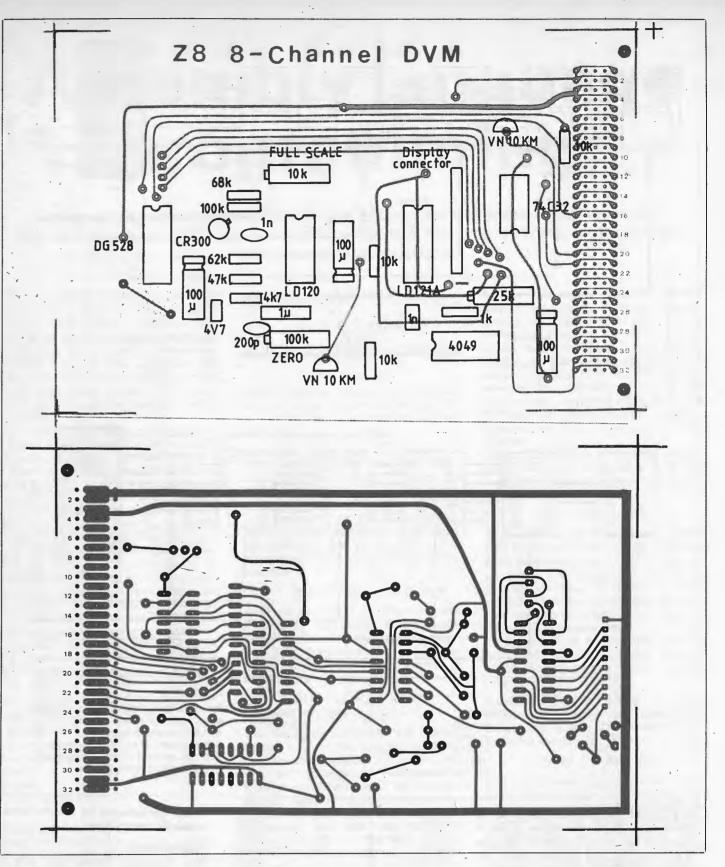
Interfacing of the LD121A to the Z8 is achieved with the use of one or-gate, IC5. This gates together the outputs of digit strobes D1 to D4. The LD120, LD121A require $\pm 12V$ and $\pm 5V$ to operate, available from the Z8 power supply. The clock required is approximately 163kHz, generated by IC4 to save tying up one of the Z8 internal timers.

The LD120/LD121A are allowed to free-run and the start conversion pin is left to float. The d.v.m. samples the input voltage approximately ten times a second. When a reading is required by the Z8, the appropriate channel has to be selected. To



WIRELESS WORLD MAY 1983

www.americanradidh



do this the channel number is sent via port 2, bits 4-7, to the address and enable lines of the DG528 (IC1). This information can only be written into the DG528 when W/Ris low. This is implemented by port 35 and the inverter. The sequence for the channel selection output information is:

50 @ 2 = (channel number 0=0, 8-F=1-

- 8) 55 @ 3 = A0 (sets W/R (L)) 55 @ 3 = 00 (resets W/R (H))
- 60 @ 2 = 00 (clears reg. 2 for input of
- W = W+L: | F W <15 then 70 (de-70

80 reading)

The machine code routine was loaded at %1400, but could be moved to another location if required. This machine code routine was required to enable the data from the LD121A to be loaded into the Z8 synchronously and at a higher speed than Basic will allow. The D5 pulse on port 3_2 signifies the start of data output to the display. The D0 to D4 pulses on port 33 signify the subsequent digits. Only when

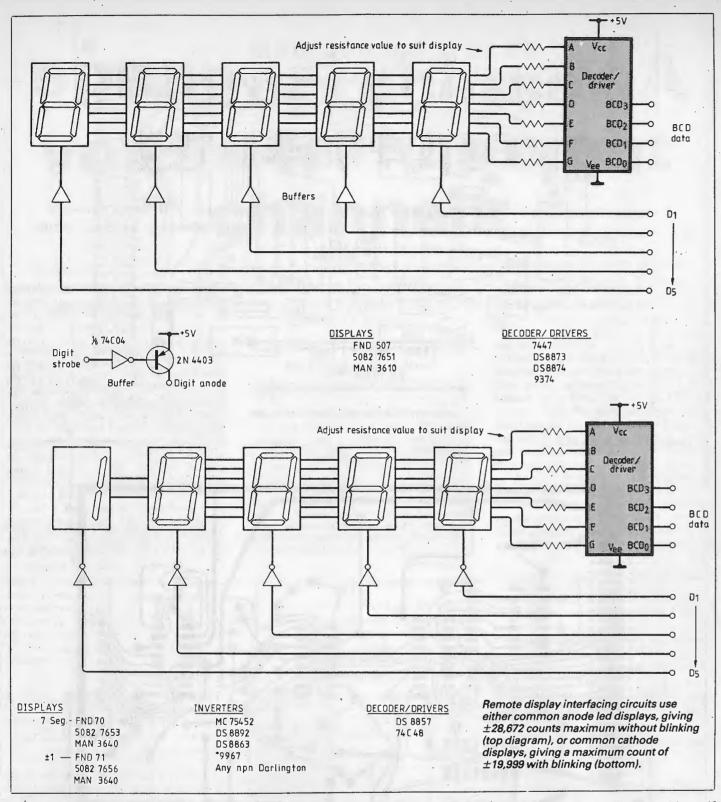
WIRELESS WORLD MAY 1983

lay to allow reading to stabilize) W = 0: GO @ %1400 (then take

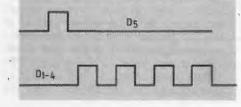
the D0 to D5 lines are high will data be read off the lines B0 to B3.

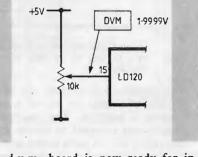
Setting up and testing

With only the d.v.m. board plugged into the backplace, check that the voltages are correct on board. If so, switch power off and place a short link between pin 15 of IC₂ and ground. With the remote display connected, reconnect power and a low value should show on the display. The 100k Ω potentiometer is then adjusted to give all zeros on the display. With the



shorting link removed and the circuit as shown below, adjust the voltage on pin 15 to as close to 1.9999V as possible (the loan of a d.v.m. will help here) and adjust the $10k\Omega$ preset to give the same reading on the remote display. If there is access to a scope, check the clock frequency, which should be approximately 163kHz, and also the waveforms on pin 6 of IC₅ and pin 16 of IC₃, should be as shown.





The d.v.m. board is now ready for interfacing to the Z8.

The appropriate Basic program can now be entered with the machine-code program, which when run will display the

voltage appearing on the selected input if outside the preset values.

Applications

The application shown here uses the d.v.m. board to monitor eight channels, each given a fixed minimum and maximum in the program. This could be modified to allow the user to input the values when the program is executed. When a reading falls out of range, the minimum and maximum values are displayed on the terminal. An additional program for dialling up on a telephone line when the minimum and maximum values are exceeded could be incorporated, to send an alarm message to a host computer.

continued on page 58

Assembly language programming

Before writing assembly-language programs one must understand microprocessor instructions; but only a few of these need be learnt to start programming, as Bob Coates illustrates in his third tutorial.

This section looks at 6805 microprocessor instructions and how they are represented. Each assembly-language instruction consists of an operation-code mnemonic, of which there are 61, which produces one machine-code byte when assembled. The instruction indicates the addressing mode to be used (which modifies the op-code byte) and may also require an operand giving either data or an address.

A one or two-byte data or address in the operand is added to the op-code to complete the instruction hence each assembled instruction will be between one and three bytes long. To be able to program in assembly language one has to learn how to use the various instructions and this is best done by trying them out in small programs on the Picotutor and seeing how the operations modify data. But it is not essential that you become familiar with every instruction before starting out; programs can be written using a small proportion of the instructions. Some instructions are used more than others, and some hardly at all. Emphasis here is placed on the most commonly used instructions; instruction tables published in the April issue of Wireless World or by Motorola in the MC68705P3 data sheet and MC68705P3(AC1) reference card are needed. Instruction functions fall into one of five categories.

register/memory read/modify/write control branch bit manipulation

Register/memory instructions

Instructions used in our previous example, LDA, STA, ADD and JMP, all fall into this category. With the exception of store and jump-type instructions, six different addressing modes can be used with each instruction mnemonic. The load accumulator instruction LDA is used here to demonstrate addressing modes; the principles are the same for all the other instructions.

Each addressing mode in the table has three columns indicating the op-code, which is machine code of the instruction mnemonic for the addressing mode specified, the number of bytes required (one for the op-code, any others for the

WIRELESS WORLD MAY 1983

as follows.

Immediate. Here the accumulator is loaded with a specified data byte which will follow the op-code byte in the machine-code instruction. This is written in assembly language as LDA #\$F, the hash sign in the operand field indicating immediate addressing mode and the dollar sign indicating that the data byte 2F is hexadecimal. When assembled the instruction reads

and 6F).

A62F 83

The interrupt instruction SWI passes control back to the monitor when the program run is completed in the same way as the IMP 80 instruction used earlier but it also places the contents of the processor A and X registers, condition codes and the address of the instruction following SWI in a temporary store called the stack. This information may then be retrieved and displayed on the Picotutor using the register function (reg) which is especially useful for program debugging since SWI interrupts may be placed anywhere in the program allowing the register status to be examined at each point.

Pressing the register key after such a break has passed control back to the monitor will display the condition codes as five bits (H, I, N, Z and C). If the letter is displayed the bit is set (1); if a dash is displayed on the bottom line the bit is clear (0). Pressing the step-up key will now result in the accumulator being displayed and pressing it again will display the index

by R. F. Coates

operand) and the number of microprocessor clock cycles required to carry out the instruction. The six versions of LDA are

A62F LDA #\$2F

After the instruction is carried out the accumulator will contain 2F. With the addition of a software interrupt instruction, SWI, this program can be tried out on the Picotutor (use addresses between 24

register indicated by letter H. Another step up will show the three-digit program counter value indicating the address of the instruction following the SWI interrupt which caused the break. A final step up returns the stack-pointer position which indicates the position before the interrupt was encountered*. This is because the stack pointer is moved down when the SWI interrupt stacks the c.p.u. registers. Pressing any key will return the dash prompt.

Direct. This version of the LDA instruction loads the accumulator with the contents of a memory location between 000 and OFF as in

B680 LDA \$80

In this example the accumulator is loaded with the contents of address 80. Again two bytes are required, one for the op-code and one for the two hexadecimal digits of the page-zero address. The absence of a hash symbol or X in the operand field indicates that direct (or extended) addressing is to be used. Try running this instruction followed by SWI on the Picotutor, and the accumulator should be loaded with CC which is part of the eprom monitor program.

Extended. This is similar to direct addressing except that two address bytes are required to allow access to any location in the full memory map of 000 to 7FF, e.g.

C60080 LDA \$80

is the same instruction as in the directmode example above. As extended-mode addressing expects two bytes following the op-code byte, the full address must be specified. The assembly-language mnemonic and address are written in the same way for both direct and extended modes.

A computer assembler will look at the source code instruction to see first if direct addressing can be used. If it cannot, i.e. the address is above 0FF, extended-mode addressing will be used. The same principle applies when assembling by hand.

^{*}If Picotutor does not display the stack pointer but returns the dash prompt after the program counter you have an early version of the software which only displays registers if SWI is not placed in a subroutine

Table 1. A program for adding two 16bit numbers on the Picotutor using assembly-language mnemonics devised for the 6805 microprocessor.

automatically converts decimal numbers to

hexadecimal hence either of the following

LDA 255.X

LDA \$FF,X

LDX #0

SWI

It should give the same results as the

The indexed, 16bit-offset mode operates

in a similar way to the 8bit-offset one but

two extra bytes are required after the op-

code to contain the 16bit offset, making

three-bytes. A 16bit offset allows access to

D60700 LDA \$700,X

SWI

should load the accumulator with AE, the

contents of memory location 700+85 or

785 which is in the mask-programmed rom

of the 68705P3 (programmed by the manu-

used is not indicated directly in the assem-

bly-language source code; which is used is

determined by the offset size. A computer

assembler will choose the mode which re-

quires the least number of bytes and this

applies when assembling by hand. The

main use of the two indexed-with-offset

addressing modes is when scanning tables

of data in memory. Normally the base

address of the table is the value of the

offset and initially, zero is loaded into the

index register to point to the first value in

the table. If the index register is incre-

mented repeatedly, access can be gained to

the successive values of tables up to

256byte long. This now covers the six

addressing modes that can be used with

The same basic principles apply to other

instructions in section one of the instruc-

tion set, so for the other instructions we

will just use one of the addressing modes to

demonstrate their operation. LDX, the

instruction for loading the index register,

Store accumulator, STA. This stores the

Which of the three indexed modes to be

LDX #\$85

any location in the memory, e.g.

LDA \$80,X

	• •			
030	B651	LDA	\$51	Add least sig. bytes of the
032	BB53	ADD	\$53	2 numbers, result in 55.
034	B755	STA	\$55	
036	B650	LDA	\$50	Add most sig. bytes of the
038	B952	ADC	\$52	2 numbers and carry from
03A	B754	STA	\$54	addition of least sig., result in 54.
03C	83	SWI	-	Return to monitor:

Table 2. Program for subtracting two 16bit numbers using 6805 mnemonics may be expanded to subtract numbers of any length in multiples of eight bits.

may be used

or

E6FF

E6FF

AE00

E680

83

previous example.

AE85

83

facturer).

LDA.

Other instructions

has already been covered.

Try this example.

030	B651	LDA	\$51	Subtract least sig. bytes of
032	B053	SUB	\$53	the 2 numbers, result in 55.
034	B755	STA	\$55	
036	B650	LDA	\$50	Subtract most sig. bytes of
038	B252	SBC	\$52	the 2 numbers and borrow from
03A	B754	STA	\$54	1st operation, result in 54.
03C	83	SWI		Return to monitor.

Use direct mode wherever possible because it uses one less byte of memory space. In the previous example direct mode would be used although extended mode would work but with this example extended mode must be used

C607FE \$7FE

Try running this (followed by SWI) and it will load the accumulator with 02, again part of the monitor program.

Three remaining addressing modes are all indexed types so to demonstrate their use with LDA we must first load the index register, X, using LDX. This operates in exactly the same way as LDA so

AE80 LDX #\$80

will load the index register with 80. The operand for indexed addressing modes is written as (offset) ,X where ',X' indicates indexed addressing; which of the three variants is used is determined by the size of the offset. If no offset is required this assembles as

F6 LDA 0.X

Indexed, no-offset mode requires only the op-code byte, the effective address of the data or argument being held in the 8bit index register. This mode gives access to the first 256 memory locations from 000 to 0FF. It is often used to move a pointer through a table or to hold the address of a frequently used i/o location. Run this example,

AE80	LDX	#\$80
F6	LDA	0,X
83	SWI -	

and then examine the registers. Index register X should contain 80 and the accumulator CC, the contents of memory location 80.

In the indexed, 8bit-offset mode the effective address is the sum of the contents of the index register and the offset byte following the op-code. This allows access to the first 511 memory locations from 000 to 0FE and two bytes are required for each instruction, e.g.

E601 LDA 1,X

The offset may be specified in the operand field as a decimal (1 to 255) or in hexadecimal (01 to FF). A computer assembler

52

tion programs for 6800/6809 microprocessors. By coincidence, machine code for direct addressing on the 6805 processor is the same as for extended addressing on the 6800/6809 types. 16bit addition

030	B61051 LDAA \$1051
033	BB1053 ADDA \$1053
036	B71055 STAA \$1055
039	B61050 LDAA \$1050
03C	B91052 ADCA \$1052
03F	B71054 STAA \$1054
042	7E7D97 JMP START

Table 3. 16bit addition and subtrac-

16bit subtraction

1030	B61051 LDAA \$1051	
1033	B01053 SUBA \$1053	
1036	B71055 STAA \$1055	
1039	B61050 LDAA \$1050	
103C	B21052 SBCA \$1052	
103F	B71054 STAA \$1054	
1042	7E7D97 JMP START	

Table 4. 16bit addition and subtraction programs written in assembly language for the Z80 microprocessor. Add and subtract instructions cannot operate on memory directly so the HL register pair is used as a pointer.

16bit addition 2000 2003 2006 2007 200A 200B 200E 200E 200F 2012	215320 LD 3A5120 LD 86 ADD 325520 LD 28 DEC 3A5020 LD 8E ADC 325420 LD C30000 JP	HL,\$2053 A,(\$2051) A, (HL) (\$2055) ,A HL A, (\$2050) A, (HL) (\$2054) ,A START
16bit subtraction		

2000	215320	LD	HL, \$2053	
2003	3A5120	LD	A, (\$2051)	
2006	96	SUB	(HL)	
2007	325520	LD	(\$2055),A	
200A	2B	DEC	HL	
200B	3A5020	LD	A, (\$2050)	
200E	9E	SBC	A, (HL)	
200F	325420	LD	(\$2054),A	
2012	C30000	JMP	START	

contents of the accumulator in a memory location dictated by the addressing mode used, e.g.

AE40	LDX	#\$40	
E707	STA	\$7,X	

will store the accumulator contents in address location 40+7. The only exception is that immediate addressing cannot be used as this would imply storing in the byte following the op-code which is part of the program.

Store index register, STX. Identical to STA but used for the index register.

Add memory to accumulator, ADD. Contents of the accumulator are added to a memory location (or an immediate byte) according to the addressing mode, placing the result in the accumulator. If the result is greater than 8bit the carry bit (C) in the condition-code register (CCR) is set, if not the bit is cleared.

Continuing the instruction-set description, the next article covers logical functions, leading to the next group - read/ modify/write instructions.

WIRELESS WORLD MAY 1983

Forth computer

Today a home or personal computer can more than match at lower cost the performance of a typical mid-1970s minicomputer. Then a minicomputer costing tens of thousands of pounds would have a memory of less than 32K words with a cycle time of about a microsecond and a Teletype terminal capable of ten characters per second. Disc-drive memory was rare and expensive and double-precision/floating-point instructions would be executed by software. This microcomputer design costing a few hundred pounds has a 48K read/write memory operating at 666ns, further 8Kbyte rom containing the operating system, a 100-character-per-second terminal and a 200Kbyte disc memory.

	Forth computer	1970s minicom- puter
Memory size	56K (48K ran	n,
	8K rom)	64K ram
Memory		
speed	666ns	960ns
C.p.u. 16-bit		
add time	4.6µs	1.96µs
Output	2	
peripherals	composite	
F	video	·
	RS232	
	RS232	64 ports
Input		64 ports
Input peripherals	RS232 8 ports	64 ports standard
Input peripherals	RS232 8 ports parallel	
	RS232 8 ports	standard
	RS232 8 ports parallel keyboard RS232	standard
peripherals	RS232 8 ports parallel keyboard RS232 8 ports	standard
	RS232 8 ports parallel keyboard RS232	standard peripherals
peripherals Disc storage	RS232 8 ports parallel keyboard RS232 8 ports 200Kbyte/ drive	standard
peripherals	RS232 8 ports parallel keyboard RS232 8 ports 200Kbyte/	standard peripherals 5Mbyte/driv

The cost of developing control software and language application packages is the main reason why low-cost microprocessors have not destroyed the minicomputer industry. It will be a long time before any microprocessor has the software support of the PDP11! Further, when designing a home computer from the i.cs upwards one does not have the support of other computers to develop the software on and one cannot afford to develop the software alone. For these reasons the control program was chosen from those already available. This also applied to the choice of language; I was not willing to start from the bottom with machine code, for one sees too little reward for the effort of keying in programs on a hexadecimal keypad, nor was I prepared to design a 'bootstrap' rom that loaded the operating system in from disc, for I felt it an unnecessary com-

WIRELESS WORLD MAY 1983

unproven.

Language/operating-system choice

The most popular operating system and language in the microcomputer field are CP/M and Basic respectively. Although Basic is readily available, in for example the INS8298 rom for the 8080, I was not prepared to use the language for reasons too many to mention but summed up by Dijkstra¹ who said "It is practically impossible to teach good programming to students that have had prior exposure to Basic." He seems equally impressed by most other languages, including Fortran, PL/1, Cobol, APL and Ada.

My first choice would have been Pascal but for this application Forth appeared to be the best choice. Besides being a language, Forth forms the basis of an operat-

ing system and the Forth Interest Group² have made FIG Forth a public-domain product. The language is efficient, which is important when using a processor with a limited address range of 64K and it is interactive, avoiding the traps of edit-compile/load-run phases which are a left over of batch-processing systems. FIG Forth is a single-operator, single-task operating system but it has 'hooks' which allow it to be expanded into a multi-operator, multitask system. It promotes good programming habits in that its programs are structured in blocks and work from top to bottom.

The language has drawbacks - unfamiliar notation, no file structure and poor data structures - but it is readily available and has more advantages than disadvantages. The power and flexibility in Forth allows the operator to expand the language and add any desired feature, and a new version of Forth may be placed on disc by editing and compiled using the resident language to give a completely user-defined version.

Forth

Details of Forth and how it operates are available (ref. 3) and the following is a brief summary. Forth uses 16bit arithmetic and reverse Polish notation, which implies the use of a data stack. Control between executable statements, referred to

With applications ranging from video games to research and process control this microcomputer combines the powers of Forth, a fast, threaded computer language/operating system, with an eight-bit processor having 16 bit internal architecture.

mitment while the rest of the system was

by Brian Woodroffe

as a word, is accomplished by the use of indirect-threaded code and a control stack which is separate from the data stack. Features of Forth not found in Basic are virtual memory, compiling, extensibility and vocabularies. These features make better use of the processor resources and a program written in Forth will use less memory and run faster than its Basic equivalent, often by a factor of ten or more in both cases. As Forth compiles the 'English' program into a form readable by the processor (threaded code) the operating speed will always be faster than when using Basic which stores the program as text. Memory space taken up by compiled code is much smaller than would be taken up by its equivalent in English text so larger programs are possible in a limited memory space.

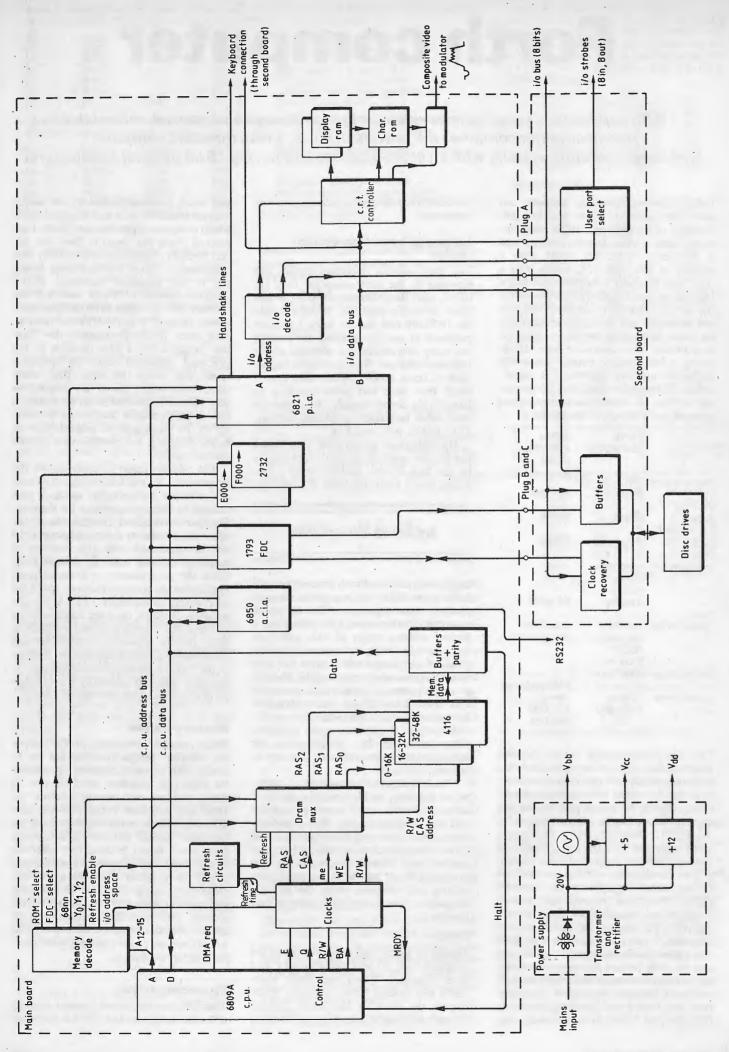
The virtual-memory feature allows the programmer to treat disc storage as processor memory so memory space is not limited by the processor but by the disc. Data is moved to and from the disc by the operating system so the programmer need not be concerned with the problem of mapping the disc memory. Vocabularies allow the programmer to keep different application programs in memory which are physically concurrent but logically separate. Further, there are features found in Forth that are not generally available in Basic such as recursion, extensibility and self-compiling. Recursion allows a portion of the code to use itself more than once at the same time and extensibility is the ability of Forth to define new control words.

Memory choice

Before selecting a processor for the computer, another design decision has to be made. This concerns memory, in particular what type and how much to use. In time, memory will always become too small and too slow because of the programmer's rising expectations of what the computer should do4, so 4116 dynamic rams were chosen because they offer the best performance in terms of cost, size and power consumption when compared with static rams such as the 2114. This decision does present some problems in that refresh circuits and three-rail supplies are required. Because dynamic rams are prone to 'soft' errors, parity-checking circuits are included in the design.

Processor choice

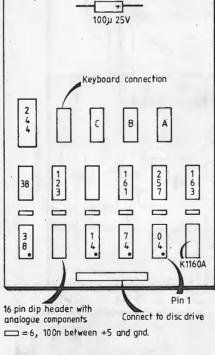
The Z80 microprocessor contains dynamic ram refresh circuits and CP/M is written in



WIRELESS WORLD MAY 1983

.280 27 x 4116 £1 хx -1 [3 2 100n " -5V gnd RS232 out Video out 16 dip header with analogue components

Pin 1 all i.cs =



Complete Forth computer system has a 48K memory, floppy disc storage and memory-data parity checking but the system may be used with 16K ram and without disc storage and parity checking to reduce costs. Wire wrapping allows the computer to be built on one relatively small board with a minimum of bus buffering. A further small board holds the disc controller and i/o-port hardware. The system can be set to read most disc formats.

CLC LDA ADC STA LDA 8088 0,X POP 2,X POP 2,X ADD 1,X PUSH 3,X 3,X ADC STA INX INX

54

www.americanradiohistory.com

WIRELESS WORLD MAY 1983

Having worked in Hewlett Packard's

production and systems-engineering departments, Brian Woodroffe currently works with the company's South Queensferry research and development group and has recently been involved with designing the microprocessor control section of the HP3724/25/26A baseband analyser. Brian obtained a BA degree in engineering and economics at Downing College, Cambridge in 1970 and an MA in 1975. His computing interests include real-time control, languages and microprocessor graphics but outside electronics, his main interest - rifle shooting, in which he has represented Scotland in full bore - has been curtailed through part-time studies for an M.Sc degree in computer systems engineering at Edinburgh University.

Machine code in the computer emulates Forth operation, the Y register taking on the role of the Forth program counter, and the Forth instruction-fetch cycle is a 'next' machine-code routine. So you can see that the processor choice is dominated by the speed and memory cost of the 'next' operation. Equivalent Forth 'next' operations for some microprocessors are listed below. Because the 6809 'next' operation is so short, it may be copied in line as required resulting in improved performance through avoiding the JMP NEXT instruction required for most processors.

6809	8088	6502
LDX 0,Y++	IMP NEXT	JMP NEXT
IMP [0,X]	LODS AX	LDY #1
(4.11)	MOV BX,AX	LDY [IP],Y
	MOV DX,BX	STAW+1
Z80/8085	INC DX	DEY
IMP NEXT	JMP WORD	LDY (IP),Y
LDAX B	PTR (BX)	STA W
INX B	(3.19)	CLC
MOV L,A	6800	LDA IP
LDAX B	JMP NEXT	ADC #2
INX B	LDX IP	STA IP
MOV H,A	INX	BCC \$+4
MOV E,M	INX	INC IP+1
INX H	STX IP	JMP W-1
MOV D,M	LDX 0,X	(1.25)
XCHG	STX W	
PCHL	LDX 0,X	
(1.37)	JMP 0,X	
	(1)	

C1 10µ 25V Al +12V supply (4 places)

C2 10µ 25V At -5V supply (4 places)

C3 100µ 25V Al +5V supply (2 places)

C4 || 100n between +5V/gnd (8 places)

x x 100n between +12V/gnd and 100n between - 5V/gnd (in 27 places)

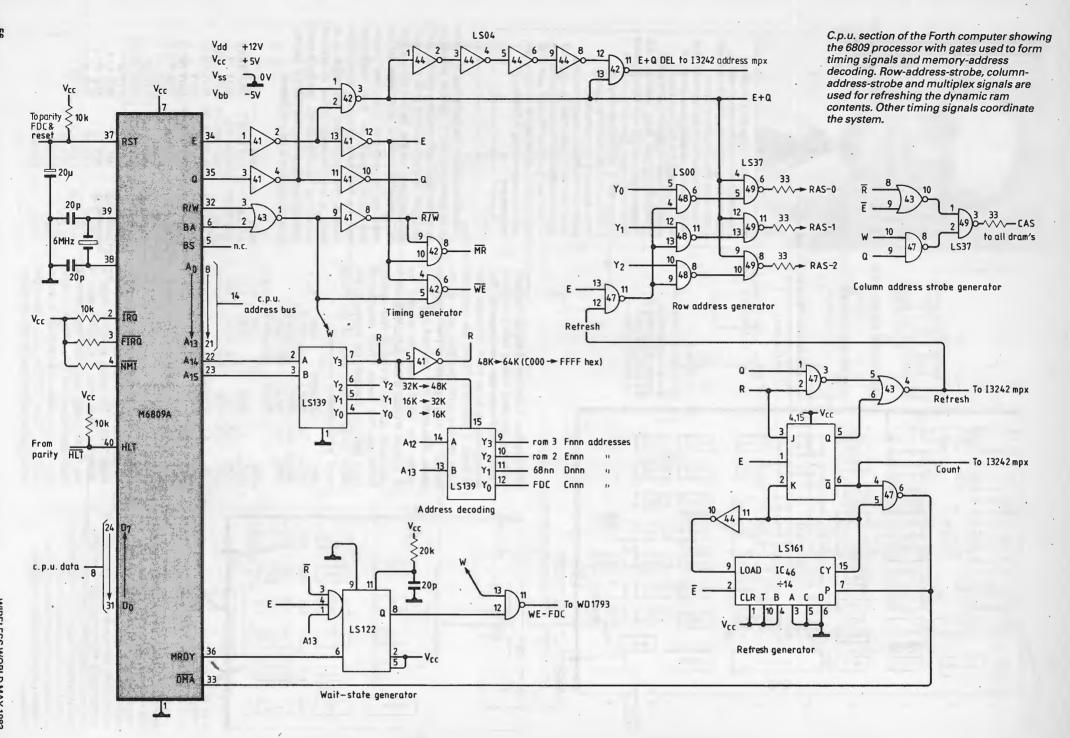
z Single in line 10k pullups (in 2 places)

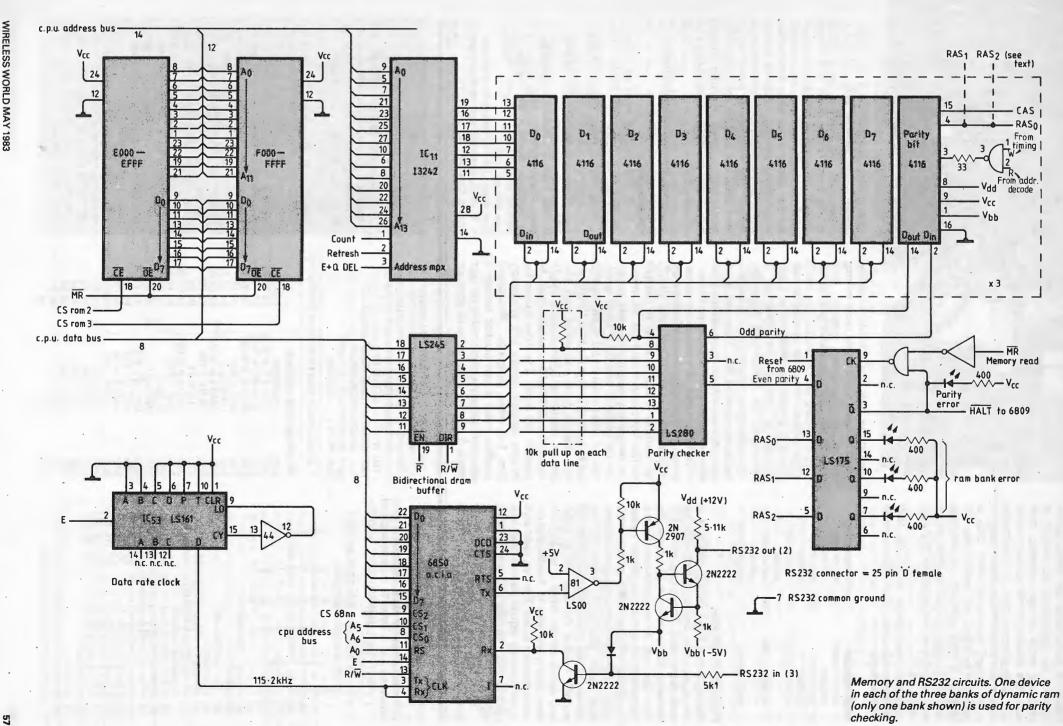
ics are numbered as tollows, IC43 means 4th row down 3rd one in i.e. IC43 is an LS02

Z80 machine code which surely explains why it is the most widely sold processor, but to use Forth, the most suitable 8bit microprocessor is the 6809. Although most of Forth is written in Forth, the computer must execute some machine code to interpret the most primitive Forth instructions. The 6809 has indexed addressing modes (see "6809 evaluation system" by R. Coates, Wireless World July 1980) which suit stack operations and as said earlier, Forth uses two stacks. These examples of stack addition illustrate the merits of the 6809; they represent code of the Forth word '+' for various processors.

			_		
6809		Z80/808	5	6800	
PULU	D	POP	D	PULB	
ADDD	0,U	POP	H	PULA	
STD	0,U	DAD	D	TSX	
		PUSH	H	ADDB	1,X
6502				ADCA	0,X
CLC		8088		STB	1,X
LDA	0,X	POP	AX	STA	0,X
ADC	2,X	POP	BX		
STA	2,X	ADDAX	K,BX		
LDA	1,X	PUSH	AX		

Secondly, the 6809 instruction set is particularly suited to code the crucial Forth word 'next'. The speed at which 'next' is executed determines the performance of the Forth system since this word controls the indirect-threaded code. 'Next' is called the inner (or address) interpeter to distinguish it from Forth's text interpreter which performs the function of a compiler.





WIRELESS WORLD MAY 1983

WIRELESS WORLD MAY 1983

Values in parentheses are merit figures obtained by multiplying the number of processor cycles by the processor cycle time then dividing by the memory-access time in the processor cycle. It is interesting to note that the 6809 fares better than the more recently introduced 8088. This is especially so when one realises that the 8088 has a 16bit arithmetic unit whereas the 6809 in common with the other processors noted has an 8bit arithmetic and logic unit (a.l.u.).

Finally, the register set of the 6809 exactly matches that which is required to operate Forth.

6809 register		Forth operation			
S		RP	return stack pointer		
	user stack pointer	SP	data stack pointer		
Y	index register	IP	instruction pointer		
Х	index register	w	code field pointer		
D	accumulator		accumulator		

Peripheral devices


Having chosen Forth and the processor to run it on, other design requirements are easily determined. These were selected to maximize the number of peripheral devices that can be easily driven. First a floppy disc was included to provide a modest amount of non-volatile memory with much faster operation than tape recorders. Mini floppy discs were chosen for two reasons, firstly because they are cheap and secondly because the data rate of eightinch double-density drives is too high for most microprocessors to handle without direct-memory access. Further, eight-inch drives normally require phase-locked loop clock-recovery circuits and also a mains supply.

Three-inch disc drives from Sony were investigated but the data transfer rate is

continued from page 50

Z8 Basic listing for eight-channel a to d converter (@ = byte, % = hexadecimal)

1 PRINT "SILICONIX LD120/121A TO Z8
INTERFACE"
2 PRINT "HIT ANY KEY TO RUN";: GO @%61,%07:R=USR(%54)
5 A = () : B = () 10 C = () : D = ()
15 E = : F =
$15 E = 20 G = 2000 \text{ see}^{*}$ $(15 F = 2000 \text{ see}^{*})$ $(15 F = 2000 \text{ see}^{*})$
25 =) (: J =) (
30 K = : L = .
35 M = : N =
$40 \ 0 = 1 \ 1 : P = 1 \ 1$
45 N =1 : Z=%80
50 @2=Z 55 @3=%A0:03=00
60 @2 = %00
70 W = W+1:IFW<15 THEN 70
80 W =0:GO@%1400 (m.c. routine for
collection of data)
85 IF N=1 THEN X=A: Y=B: GO TO 130
90 IF N=2 THEN X=C: Y=D: GO TO 130
95 IF N=3 THEN X=E: Y=F: GO TO 130
100 IF N=4 THEN X=G: Y=H: GO TO 130 105 IF N=5 THEN X=I: Y=J: GO TO 130
110 IF N=6 THEN X=K: Y=L: GO TO 130
115 IF N=7 THEN X=M: Y=N: GO TO 130
120 IF N=8 THEN X=0: Y=P: GO TO 130
125 GO TO 45
130 Z=Z+%10
135 V=@%26+@%25×10+@%24×100
+@%23×1000+@%22×10000



high so that only single-density recording could be used, which would mean wasting half of the data-storage capacity. Both these drives and eight-inch types can be used with the system, provided they run in single density. Processor memory in this system is greater than 40Kbyte so a disc capacity of greater than 400Kbyte is reasonable; one double-sided floppy-disc drive meets this requirement. It is interesting to note that the BBC Micro and Atom computer can only use single-density 51/4in disc drives because of data-rate problems.

Different types of terminal are accommodated. Operating-system words for terminals, KEY, TERMINAL and EMIT. are vectored so that they may be changed on-line between terminal types. At switchon the system automatically sets vectors for the available terminals. These terminals are either serial RS232 or 8bit parallel for a keyboard such as the RCA VP601/611 and integral video compatible with 625line tv, displaying 1,024 characters in 16 lines (the EF96364B controller may be used for 525 lines). The video section has its own memory, leaving 48K of memory free for other programs. Bit-mapped graphics video is best handled through a secondary processor connected to the user ports. A number of definable i/o ports are

140 IF V>X THEN PRINT "CHANNEL";

145 IF V<Y THEN PRINT "CHANNEL":

1000 GO@%61,%07:PRINT @%22;".";

Assembler

JRZ, * 220 LD % 22, 2

CLR % 21

JRZ, * 270

INC % 21 CP % 21, # 4 JRZ 2, * 350

AND 3, # 08

JR N2 * 320

JR * 270

POP % 26

POP % 25 POP % 24

POP % 23

RET

PUSH 2

LD % F7, # % 41

LD % F6, # % OF

AND 3, # % 04

AND 3 # % 04 JR N2, * 250

AND 3 # % 08

150 N=N+1: GO TO 50

1020 N=N+1 : GOTO50

Machine code routine

Line

200 210

410

@%24;@%25;@%26; 1010 PRINT"MAX";X;"MIN";Y

N;"OVERRANGE";:GO TO 1000

N;"UNDERRANGE";:GO TO 1000

*Limits entered here for process monitoring.

Hex

E6 F7 41

E6 F7 0F

56 03 04

6B FB E4 02 22

56 03 04

56 03 08

A6 21 04

56 03 08

EB FB

B0 21

6B FB

70 02

20 21

6B 07

EB FB

8BEB

50 26

50 25

50 24 50 23

ΔF

spare to allow for expansion of the system. Certain design features were included to reduce cost. By keeping the computer system down to one board, bus drivers necessary to overcome capacitance encountered in larger systems are avoided. Another reason for avoiding these buffers is that they cause delays which eat into the access time available from communicating devices. The switch-mode power supply used means that a readily obtainable transformer with a single secondary winding may be used to provide all three rails (+12,+5 and -5V). WAYAAN

Next article describes computer circuitry.

References

1. E. W. Diikstra, How do we tell truths that might hurt? ACM Sigplan notices, vol. 17 no 5, May 1982, p.14.

2. Forth Interest Group (FIG), PO Box 1105, San Carlos, CA94070, USA.

3. L. Brodie, Starting Forth. Prentice Hall, 1981.

B. Allan, Forth: a threaded interpretive language, Wireless World Nov. 1982 p.74. G. Feierbach, Forth – the language of machine independance, Computer Design, June 1981 pp.117-121.

Byte, August 1980 for various Forth articles. 4. W. Wulf, Compilers and Computer Architecture, Computer, July 1981 p.41.

The potential of the Zilog Z8

Using the Z8 microprocessor

microcomputer for low-volume or one-off applications has not been well publicised. Introduced in 1981, the chip includes all the blocks that you would find in a standard computer system including c.p.u., ram, i/o and a rom containing Tiny Basic. In addition there are two timers, one for serial i/o, the other available to the user. External memory of 60K can be added for program storage together with 60K of data storage. The evaluation kit used in this was supplied by Ambit International and posesses a comprehensive monitor, enabling machine-code routines to be written in Assembler and stored in eprom. The Tiny Basic name does not reveal the full potential of itself, and with an 8MHz clock driving the Z8, it executes most of the instructions in 1.5 to 2.5 µs.

WIRELESS WORLD MAY 1983



CABLE AND AMATEURS

As our very good friend Pat Hawker (G3VA) has mentioned on more than one occasion the question of cable ty (c.a.t.v.) being installed for ty links and its possible QRM (interference) to the amateur bands between 5MHz and possible infinity (GHz?) is looming.

With the notification of the RFI Bill 5.929 last September, it would appear that 'we' as the amateur population are dragging our feet somewhat.

Hopefully, as I ask you to publish these few words, someone somewhere, here in the UK at least, will take note to realise that if c.a.t.v. is to progress without (?) problems then parties must get together quickly.

It not only affects the amateur and/or industry-at-large but in some cases the s.w.l. and domestic listener/viewer.

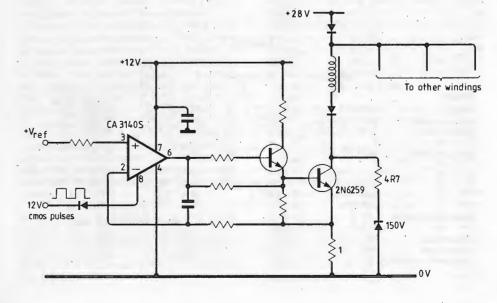
Bear in mind that radio amateurs throughout the world form a substantial part of the balance of payments of varying countries, and after all, not every firm depends on MOD contracts. The naive idea that amateurs 'do not count' according to some professional engineers must be looked at in the light of future and past developments in both radio and tv. In short, what works in theory doesn't always work in practice, so consequently the need for liaison between interested parties, notably the RSGB on the one hand and industry and the Home Office on the other. The RSGB and others are aware of this problem regarding c.a.t.v. and it should not be allowed to drift.

J. A. Holmes, G4LRS Chingford London

STEPPER MOTOR DRIVE

The 'Stepper motor driver circuit' article (WW February 1983) describes as novel a system which is certainly not new. A t.t.l. chopper drive circuit, while efficient, was found to cause excessive radiated interference (up to 400MHz) when fitted to an aircraft, so I designed a pulsed constant-current circuit using exactly the same principles as in Mr Bailey's article. A simplified

and asks "what is the physical mechanism which produces the first term?". The "physical mechanism" is the velocity, v. J. K says that if the wave propagation velocity is the same to both observers then the only possible variable is time. I don't understand why I.K. says this. If two objects are travelling away from each other then the distance between them is increasing.



B. S. Beddoe

cannot all be right.

P. C. Smethurst,

Wimborne

Dorset

circuit is shown below; it is a standard highpower current sink set at one amp. per volt of V_{ref}., and gated by the pulse train to pin 8. One circuit is required for each phase of the motor which in this case is a large V.R. type.

This circuit has been in use since early 1977: I had no reason to suppose it was novel then.

HERETICAL PHYSICS

Those of us who are approaching the age of 80 can hardly bear to wait a month to find out what kind of Newer Physics is going to turn up in the WW "Letters". Some of the ideas are so oddly fascinating that it seems a real pity that they

Attractive though this is, I cannot help remembering the professor of physics who reminded his students that what happened on the lab. bench was real, whereas what went on inside human heads was mostly fantasy, and often pathological fantasy at that.

Bishop's Stortford, Herts.

ELECTROMAGNETIC DOPPLER

In your March 1983 issue, your correspondant J. Kennaugh asks how the Doppler shift is produced in electromagnetic waves. Specifically he quotes the relaticistic Doppler equation as:

$$\frac{f_{o}}{f_{s}} = \left(\frac{c-v}{c}\right) \left(\frac{1}{\sqrt{1-v^{2}/c^{2}}}\right)$$

If one of these objects generates something say "wave crests" - at regular intervals, and if these wave crests travel through space to the other object, then each successive crest has further to travel and consequently takes longer over the journey. The frequency of arrival is lower than the frequency of departure. If we take the transmission frequency to be fs and the received frequency to be fo, the relative velocity between the objects as v and the propagation velocity as c, then for "modest" v a moment's work with pencil and paper gives:

$$\frac{f_o - v}{f_s - c}$$

In this equation fo, fs, c and v are all measured by the same observer. J.K. says that (c-v) is the velocity of light relative to the observer. Not true. (c-v) is the difference between the rate at which light (or radio waves) cross the gap (c) and the rate at which the gap is increasing (v).

Note that this last equation arises naturally from the definitions of velocity and frequency - no obscure "physical mechanism" is needed.

Another point. If both objects transmit at identical tramsmitter frequency then each will receive a lower frequency (Doppler shifted) than they transmit. At object A, the transmitter frequency fA is higher than the received frequency from B $(f_B) - f_A > f_B$; at B, by the same process $f_B > f_A$. There is a sense in which $f_A > f_B$ and f_A<f_B. If you think that this "doesn't conform to the laws of mathematics" then you have three (not two) choices: reject the Doppler effect; reject maths; or find an error in your "deduction".

S. Hobson Hampton Middlesex

I have been unable to find the answer to what is superficially a straightforward question: what is the mechanism by which Doppler shift is produced in the case of electromagnetic waves?

In acoustics, when two observers in relative motion observe the same sound wave they measure different frequencies because the wave is passing each at a different relative velocity. If V_{R1} and V_{R2} represent the velocities of observers 1 and 2 relative to the wave then

$$f_1 \lambda = f_2 \lambda$$
 (1)

or
$$\frac{f_1 = VR_1 = V-v_1}{f_2 = VR_2 = V-v_2}$$
 (2)

Equation (2) is the derivation of the more familiar form of the equation where the relative velocity of wave and observer is expressed in terms of the velocity of propagation in the medium V, and the velocity of the observers relative to the medium V_1 and V_2 .

The e.m. Doppler shift equation (3) can be verified experimentally to a high degree of accuracy.

$$\frac{f_{o} = c - v}{f_{s} = c}$$
(3)

Now if, as I have seen stated, "similar principles apply" one can deduce two things.

- (1) that the velocity of light relative to the observer is c-v, which is in direct opposition to the postulate of relativity which insists that the velocity of light is always c independent of relative motion between source and observer:
- (2) that the velocity of light is constant relative to the source, which would provide an ade-

quate explanation of the null result of the Michelson-Morley experiment and would support the corpuscular/photon model of light, photons being "shot" out of matter at constant "muzzle" velocity.

ETTERS

A further piece of evidence supporting (2) is that of star aberration. In 1729 Bradley showed that the apparent direction of a star is actually the vector sum of velocity of the light from the star and that of the earth. It would seem that there is at least some evidence to support the view that the velocity of light is constant with respect to the source and that this would resolve the dilemma presented to physics by the Michelson-Morley experiment. As physics has not accepted this path one can logically assume that there must be overwhelming evidence to the contrary which supports the postulate that the velocity of light is always constant independent of the velocity of the source. I have looked in vain for such evidence: most books seem to manage without any, the only evidence I have found being de Sitters' observation of double stars. If the whole of modern physics is based only on that I think we should all be worried.

The standard technique seems to be to ignore Doppler and aberration, to fudge the evidence in respect of the postulate and dive straight into the mathematics of relativity.

From this appear the relativistic Doppler shift equation and aberration equation. Thus having shown that both are embraced by relativity one never has to ask the questions I have raised. Now the relativistic Doppler equation may be written.

 $\frac{f_{o}}{f_{s}} = \left(\frac{c-v}{c}\right) \left(\frac{1}{\sqrt{1-v^{2}/c^{2}}}\right)$

The second term is time dilation, which for modest values of v is equal to unity. My question is what is the physical mechanism which produces the first term which appears to be the ratio of two velocities. If the velocity of the wave is the same to both observers there is effectively only one other possible variable and that is time (note distance can be defined as the distance travelled by a light beam in unit time) so that if the first term is not due to a difference in velocity of wave it must be due to a time difference or time dilation. Both observers observe the same wave. They both observe that it is travelling at the same velocity yet they disagree as to its frequency because their clocks are ticking at a different rate. But whose clock is ticking faster. It depends on which observer is sourcing the beam of light. If both send a beam to the other simultaneously then we get the mathematical absurdity.

$T_A > T_B$ and $T_A < T_B$ - both true.

This type of "paradox" has been mentioned in WW before, but surely either the result must be rejected because it doesn't conform to the laws of mathematics, or the laws of mathematics are wrong, in which case the derivation of the result must be rejected as being based on faulty mathematical laws.

I would welcome any suggestions as to where I am going wrong.

Appendix Double Stars

For those unfamiliar with this piece of evidence the idea is that if the velocity of light was constant with respect to the source then the light from a star in a binary system which is travelling towards us would tend to overtake that from the

star going away from us with the result that their observed orbits would seem irregular. De Sitter observed double stars and no orbital irregularity. I have yet to find out when or where these observations took place, the magnitude of the expected irregularity, de Sitter's measurement accuracy, and why he didn't get a Nobel prize for this obviously vital work. I. Kennaugh

DIMENSIONS

Cornwall

The arguments which appear in the letters to Wireless World month by month on the validity and meaning (if any), of D and B, E and H, the products of μ and ϵ and the ratio of μ and ϵ , seem never ending. As a student in the late 1940s I was obliged to learn such formulae and their "dimensions" in e.m. units, e.s. units and Gaussian units from the famous text books of S. G. Starling. The apparent duality of e.m.u. and e.s.u. systems and their quaint skew symmetry appealed to the mystics who mused on the inner meaning of the symmetries. At that time the main practical use to me was as a means of checking half-remembered formulae in examinations!

With the introduction of S.I. units, the theory of dimensions seems to have fallen into disuse or was considered 'not quite decent', except in the pages of Wireless World.

In the early 1950s, while designing and testing waveguide components, I was very impressed with the frequency with which the expression $(\sqrt{\mu/\epsilon}) = Z_0$ appeared in texts dealing with waveguides and aerials and the concept that Zo was the characteristic impedance of free space for plane e.m. waves appealed to me. I remember noticing that if one listed such properties as charge, "magnetic pole", electric field, B and D, E and H and so on, with their e.m.u. and e.s.u. dimensions in separate columns, most of the e.m.u. dimensions occured in powers of $\epsilon^{\frac{1}{2}}$ or $\epsilon^{-\frac{1}{2}}$ while the e.s.u. dimensions of that property was usually expressed in corresponding powers of $\mu^{-1/2}$ or $\mu^{-1/2}$

I then made up a third column in which the dimensions were the geometric means of the dimensions in the e.m.u. and e.s.u. columns, expecting to find an inconsistency, but to my surprise I found this was also a self-consistant system of dimensions in which the "4th dimension" was $(\sqrt{\mu/\epsilon})$, which I have denoted by Z in Table 1. Symmetry was greatly improved. The skew symmetry between e.m.u. and e.s.u. dimensions of analogous magnetic and electric properties had now vanished, so far as ML and T were concerned, and only appeared as opposite sign in the index of Z. I therefore added a 4th column in M,L,T and Y, where $Y=Z^{-1}$. The skew symmetry now reappears, but with no mystery, as WW readers have been considering the duality of networks expressed in terms of impedance and admittance for a very long time!

It would now seem that the duality of magnetic phenomena and electric phenomena has a very close affinity to that duality used in networks expressed in Z and Y. At this stage, I discovered that Fitzgerald had known about the M,L,T,Z system of dimensions in the late 19th Century but was unable to identify Z which he regarded as a "slowness" or "retardation" of some kind. So Fitzgerald abandoned the concept. The Z system of dimensions does not derive logically from inverse square laws of forces between magnetic poles and electric charges which many people regard as impossible experiments, anyway.

So far, I have never found any inconsistencies in the Z system outlined here and would be obliged to readers who can point any out to me. I have unfortunately now lost the reference to Fitzgerald's paper which may have appeared in an early series of Proc. Roy. Soc. or Phil. Mag. in the 1890s. Can anyone help?

It is well-known that despite similarity in the mathematical methods from which they are derived, resistance and reluctance are not analogous electric and magnetic phenomena. This is demonstrated in Table 1 in e.m.u., e.s.u. and also in Z systems of dimensions. I am inclined to believe that more attention should be paid to the nature of Z and the dynamic properties of e.m. radiation, following Maxwell, rather than tackling static properties like $\mu + \epsilon$, derived from impractical hypothetical experiments. A change from mass to 'spin' or 'action' is also interesting for simplifying charge and 'magnetic pole', B + D and flux.

Whether the Z system will throw any light on the problems of your correspondents is incalculable; all I can hope is that by throwing yet another pebble into the pond perhaps some other obscuring ripple may be temporarily cancelled out, allowing a momentary glimpse of the underlying physics before too much mud is stirred up! E. F. Dawson

Melton Mowbray Leicestershire

TABLE 1

Property	Dimensions in ESU	Dimensions in EMU	Geometric mean of ESU & EMU Z=√ ^µ / _€	Y=Z ⁻¹
charge magnetic pole electric field	$\begin{array}{c} M^{\frac{1}{2}}L^{\frac{3}{2}}T^{-1}\varepsilon^{\frac{1}{2}}\\ M^{\frac{1}{2}}L^{\frac{1}{2}}T^{0}\varepsilon^{-\frac{1}{2}}\\ M^{\frac{1}{2}}L^{-\frac{1}{2}}T^{-1}\varepsilon^{-\frac{1}{2}} \end{array}$	$\begin{array}{l} M^{1/2}L^{1/2}T^{0}\mu^{-\frac{1}{2}} \\ M^{1/2}L^{3/2}T^{-1}\mu^{1/2} \\ M^{1/2}L^{1/2}T^{-2}\mu^{1/2} \end{array}$	$\begin{array}{l} M^{3/2}L^{1}T^{-1/2}Z^{-1/2} \\ M^{3/2}L^{1}T^{-1/2}Z^{1/2} \\ M^{3/2}L^{0}T^{-3/2}Z^{1/2} \end{array}$	$\begin{array}{c} M^{1\!2}L^{1}T^{-1\!2}Y^{1\!2} \\ M^{1\!2}L^{1}T^{-1\!2}Y^{-1\!2} \\ M^{1\!2}L^{0}T^{-3\!/2}Y^{-1\!2} \end{array}$
E magnetic field	$M^{1/2}L^{1/2}T^{-2}e^{1/2}$	$M^{1/2}L^{-1/2}T^{-1}\mu^{-1/2}$	M ^{1/2} L ⁰ T ^{-3/2} Z ^{-1/2}	M ^{1/2} L ⁰ T ^{-3/2} Y ^{1/2}
H B D H	$\begin{array}{l} M^{1/2}L^{-3/2}T^0\varepsilon^{-1/2}\\ M^{1/2}L^{-1/2}T^{-1}\varepsilon^{1/2}\\ M^0L^{-2}T^2\varepsilon^{-1}\\ M^0L^0T^0\varepsilon^1 \end{array}$	$\begin{array}{c} M^{\frac{1}{2}}L^{-\frac{1}{2}}T^{-1}\mu^{\frac{1}{2}} \\ M^{\frac{1}{2}}L^{-3/2}T^{0}\mu^{-\frac{1}{2}} \\ M^{0}L^{0}T^{0}\mu^{1} \\ M^{0}L^{-2}T^{2}\mu^{-1} \end{array}$	$\begin{array}{c} M^{\frac{1}{2}}L^{-1}T^{-\frac{1}{2}}Z^{\frac{1}{2}} \\ M^{\frac{1}{2}}L^{-\frac{1}{2}}T^{-\frac{1}{2}}Z^{-\frac{1}{2}} \\ M^{\nu}L^{-\nu}T^{\nu}Z^{1} \\ M^{0}L^{-1}T^{1}Z^{-1} \end{array}$	M ^{1/2} L ⁻¹ T ^{-1/2} Y ^{-1/2} M ^{1/2} L ⁻¹ T ^{-1/2} Y ^{1/2} M ⁰ L ⁻¹ T ¹ Y ⁻¹ M ⁰ L ⁻¹ T ¹ Y ¹
electric resistance R capacitance inductance magnetic reluctance	$\begin{array}{c} M^{0}L^{-1}T^{1}\epsilon^{-1} \\ M^{0}L^{1}T^{0}\epsilon^{1} \\ M^{0}L^{-1}T^{2}\epsilon^{-1} \\ M^{0}L^{1}T^{-2}\epsilon^{1} \end{array}$	$\begin{array}{c} M^{0}L^{1}T^{-1}\mu^{1} \\ M^{0}L^{-1}T^{2}\mu^{-1} \\ M^{0}L^{1}T^{0}\mu^{1} \\ M^{0}L^{-1}T^{0}\mu^{-1} \end{array}$	$M^{0}L^{0}T^{0}Z^{1}$ $M^{0}L^{0}T^{1}Z^{-1}$ $M^{0}L^{0}T^{1}Z^{1}$ $M^{0}L^{0}T^{-1}Z^{-1}$	M ⁰ L ⁰ T ⁰ Y ⁻¹ M ⁰ L ⁰ T ¹ Y ¹ M ⁰ L ⁰ T ¹ Y ⁻¹ M ⁰ L ⁰ T ⁻¹ Y ¹

WIRELESS WORLD MAY 1983

AERIALS AT SEA

Regarding Wiseman's articles on marine radio, it is unfair to compare Soviet merchant practice with the West's since all Soviet ships are quasimilitary and under strict government control, hence "proper" aerials.

I agree that some of the installations are quite appallingly bad and have been neglected, but the root cause is the short aerial, and lack of radiation resistance. Since we cannot emulate the BBC's "big T" at Droitwich within the confines of a ship another solution must be found, and I suggest that the helically loaded glass-fibre whip is the answer. Glass-fibre poles are freely available (pole vaulters use them). Such poles are about twenty feet long and would accommodate around one hundred metres of 16 s.w.g. copper wire. Since these aerials could be manufactured to have a driving-point impedance equal to that of the feeder, insulation losses would be minimal.

Regarding the durability of glass-reinforced plastics, cheap g.r.p. is based on polyester resin, which is hygroscopic and does deteriorate in the space of a few years. G.r.p. reinforced with epoxy resin does not appear to suffer in this way although it is more costly.

Finally if anyone is enterprising enough to make such an aerial, he must be sure to avoid a carbon fibre reinforced pole. D. Benyon

Bude Cornwall

HERETICS GUIDE TO **MODERN PHYSICS**

I would have thought that authors prepared to advertise their Ph.D., B.Sc., and so on would show a more up-to-date knowledge and greater scientific integrity than that displayed in October 1982 WW by Dr Scott Murray.

The 'Photon' article revolves round and leads to a conclusion that a special test experiment on counting single photons should be done, and the author confidently predicts the result that individual photons passing through an apparatus would not show interference. I'm afraid that Scott Murray is out of date by 50 years or more; the experiment has been done many times, since photon counters (able to detect single photons) have been available for a long time. And the result - individual photons produce interference fringes just as more intense light does.

I cannot offer an explanation, since apart from using quantum mechanics (which is a mathematical description) there is no explanation in mechanistic terms of what happens. The problem strains our imagination to its limits, but explanation or not, it is a hard experimental fact. I do not think that this can be passed off as a subjective assessment as implied by John W. T. Smith, September, 1982 WW letters), since the photomultiplier either does, or does not register photons at certain position along the interference fringe pattern. This experiment has been repeated by many workers, since the topic is of great significance, yet always the same result.

I think therefore Scott Murray should review the contents of any subsequent articles on this theme if they rely on his incorrect anticipation of the photon experiment. A good description of this experiment occurs in Richard Feynman's Book - The Character of Physical Law (BBC Publications 1966).

WIRELESS WORLD MAY 1983

Feynman's book.

and invent his own 'nature'. B. J. C. Burrows Benson Oxford

In the article from the series by Dr Murray which appeared in the December issue he refers to Compton's calculation of the way in which the energy of a gamma ray scattered by a free electron varies with the angle of scattering, though for some reason he describes the scattered gamma ray as a second gamma radiated from the point of impact. He claims correctly that Compton's calculation was based on the model of a billiard ball collision between the gamma ray photon and the electron, but neglects to mention that this model is quite unable to account for the experimental observations of the angular distribution of the scattered photons about the direction of the incident photons. Eventually Klein and Nishina succeeded in deriving an expression for this distribution which is accurate up to and beyond energies of 10 MeV, but they made use of wave mechanics. So much for his assertion that there is 'no indication of wavelike properties of either electrons or photons'.

He goes on to discuss the photo-electric effect. This effect, in which an incoming gamma ray is completely absorbed by a single atom, which then emits a single electron carrying the excess energy, has been studied for many years. Characteristically the electron has a distribution about the direction of the gamma ray which extends over a wide range of angles, and an energy which falls short of that of the gamma ray by an amount which has a series of discrete values determined by the atom from which it is ejected1. Thus the process observed experimentally bears little resemblance to the results of Dr Murray's calculation, since according to him 'the direction of the electron's motion must be at right angles to the incident photon's path to within a few hundredths of an angular degree'. Even if one were to take Dr Murray's calculations at their face value, and to accept that they would apply to the photons associated with electromagnetic waves, a 'Murray photon' hitting a vertical dipole aerial would be equally likely to eject an electron from its parent atom so that it moved towards the top, bottom, or sides of the aerial rod, giving zero net induced current!

144

To further confound Scott Murray, electrons also show wave/particle duality and give interference fringes too; this is also described in

One further point, articles of a scientific nature, whether 'heretical' or not, are improved by less use of emotive terms like 'dogma', 'mysticism' 'doctrine'. It would seem that the only person with a dogmatic view is Scott Murray himself who has decided to shun the facts

In general a photon will interact collectively with electrons in an area of the wave front with linear dimensions of at least one wavelength. For the optical photo-effect, in which a photon of visible light ejects a single electron from a suitably prepared surface, the wavelength is some tens of interatomic spacings, so that despite the end result the effect cannot be explained in terms of the interaction of the photon with an isolated electron or atom. A 300 MHz photon, whose energy is some 10⁻⁹ eV only, would interact collectively with electrons over the whole length of a dipole aerial tuned to that frequency, though I doubt whether individual quantum phenomena as such have been ob-

served at frequencies below 300 GHz. This is hardly the behaviour of a classical particle, and it is not surprising that Dr Murray turned his discussion rather quickly from photons and electromagnetic waves to the consideration of much higher energy photons.

The articles in the series so far have either been written tongue in cheek, or betray a failure to grasp the basic ideas of quantum mechanics and a very limited knowledge of the experimental results which confirm some of its most radical predictions. It is rather unfortunate that Wireless World should be propagating this 'disinformation' at the very time when experiments are coming down solidly in favour of one of the most mind-blowing of these predictions, one which is at variance even with the simpler versions of Special Relativity².

C. F. Coleman Grove Nr. Wantage

Oxfordshire

References

1. C. M. Davisson, 'Interaction of y-Radiation with Matter', from 'Alpha-, Beta-, and Gamma-Ray Spectroscopy', Ed K. Siegbahn, North Holland, Amsterdam 1965.

2. A. Aspect, P. Grangier and C. Roger, Phys. Rev. Letters 47 (1981) 460. R. D. Mattuck, Eur. Jrn. Phys. 3 (1982) 107.

Dr Scott Murray (Quantization and quantization, Jan. 83) regards the idea that light seems to consist sometimes of waves and sometimes of particles to be mysticism of the most blatant kind. Indeed it would be if one believes that light 'consists' of waves and particles, since these two entities have mutually exclusive properties.

The idea that any physical phenomenon 'is' or 'consists' of either waves or particles is surely the root of the problem. The concept of wave and of particle are pure abstractions. They summon up in each case a set of mathematical relationships which define what we mean by these abstractions. A bullet or a billiard ball do not 'consist' of particles, nor do ripples on a pond or vibrations in a plank of wood 'consist' of waves. That the abstract set of ideas associated with waves is useful in describing and predicting certain physical events, like the movement of a violin string is true. Similarly, the set of ideas associated with particles is clearly of value in other areas. That light has some properties for which the wave concept is more useful, and other properties for which the particle concept is of greater value presents no contradiction. It simply demonstrates that we have yet to devise a unified, internally consistent set of ideas which are paralleled in the physical world by all of light's manifestations. M. M. Gleave

Whitstable

Kent

I have an increasing sense of bewilderment on reading Dr W. A. Scott Murray's series of articles so far.

I may be simple-minded, but I am unable to see that certain of Dr Murray's remarks have the remotest connexion with any physical phenomena (". . . prediction is foreign to Nature . . ". . . living matter . . . does this (build

enzymes etc. for its own convenience) by decreasing entropy locally . . . ").

Now Dr Murray unveils what seems to be his fundamental physical paradigm, of "discrete



physical entities having real, free-standing existence independently of each other and of any observer, human or deputy." Such a paradigm fails to provide any account even of the simplest interactions between such "entities", and I am afraid it suffers the same fate as all other attempts to explain the obscure in terms of the more obscure.

Indeed, this must be the fate of all attempted explanations which may be produced in accordance with Dr Murray's own criterion of demarcation between physics and mysticism (physical phenomena to be physically explained). Thus, any such attempted physical explanation will involve physical phenomena; but the criterion demands that these be explained physically, and so we either end up with an infinite regress (or a circularity) of physical explanations, or finish after all with something that is not explained at all, or at least not physically! I think we need a better criterion than what Dr Murray has proposed!

In summary, I am afraid that Dr Murray seems to show basic confusion about what is and is not capable of being meant and explained by a physical theory. I am unable to say what is the essence of a better approach to making, using and understanding theories, but anybody who would like to arrive at such an approach could do very well, I believe, to consider the views of Sir Isaac Newton. I quote his refusal to speculate on the nature and origin of the interactions involved in the phenomena of universal gravitation, for which he had provided his celebrated mathematical account: (Concerning such matters) 'I frame no hypotheses; for whatever is not implied by the phenomena is to be called an hypothesis; and hypotheses, whether physical or metaphysical, whether of occult things or mechanical, have no place in experimental philosophy."

Newton's 'experimental philosophy' is none other than what we now call science. I suggest that 'hypotheses, whether physical or metaphysical . . .' also have no place in a scientific journal such as Wireless World. **Terry Stancliffe** Wimbledon

London SW19

The author replies:

Readers' letters in response to the "Heretic's Guide" series so far have fallen into two categories: the interested and constructive ones have mostly been addressed to me privately and some of them have initiated encouraging correspondence, while the critical and sometimes personally-abusive ones have tended to be addressed to the Editor of Wireless World occasionally even taking him to task too for allowing such nonsense to be published in his magazine! That pattern was predictable and I have no fault to find with it.

One of the recurring topics is the suggestion that the interference of light might disappear at a sufficiently low light level or photon density. What is a "low" photon density? How long is a photon? (A. H. Winterfield, Letters, January). I know of several standard "experimental" answers to that second question, all of them wrong in that they are in conflict with other experimental results. Mr B. J. C. Burrows' letter may be quoted as representing the majority view on this issue. He says that "Scott Murray is out of date by 50 years or more . . . individual photons produce interference fringes just as more intense light does . . . This experiment has been repeated by many workers, always with the same result.

Now the interesting point about this quote is that what Mr Burrows says, although straight down the centre of the established duality doctrine, is not in fact true. Two Russian experimenters, Dontsov and Baz' (Soviet Physics JETP, translated, 25, pp. 1-5, 1967) reported that "photons in light beams are correlated to a considerable degree and cannot be considered statistically independent as a rule . . . the impinging beams contained 'bunches' of photons"; and after they had dealt with this bunching (their choice of word, independently of mine), "the beam of statistically independent photons passed through the interferometer without producing an interference pattern."

One part of this experiment was quickly repeated by G. T. Reynolds of Princeton and reported at a symposium at Imperial College in 1969. Revnolds did not observe any deterioration of his interference fringes, but although he had attempted to reproduce the Russians' apparatus exactly he used a different kind of light source and his experiment was not performed in quite the same way. The most important difference was that Dontsov and Baz' had taken particular care to quantify photon bunching and to minimize its incidence, but Reynolds and his colleagues simply assumed that their photons were statistically independent at the light levels they used.

Therefore, despite Mr Burrows' disagreement, in view of this conflict of experimental findings I still feel that it would be worthwhile to perform at least one more experiment of this general type, taking special anti-bunching precautions and using photon-detection techniques effectively 100 times more sensitive than those of Dontsov and Baz', and Reynolds.

To reply fully to Mr C. F. Coleman would require a letter of at least article length, so instead let me pick out one representative passage for comment. In his third paragraph he says,

"In general a photon will interact collectively with electrons in an area of wave front with linear dimensions of at least one wavelength. For the optical photo-effect, in which a photon of visible light ejects a single electron from a suitably prepared surface, the wavelength is some tens of interatomic spacings, so that despite the end result the effect cannot be explained in terms of the interaction of the photon with an isolated electron or atom

Once more this is ex cathedra doctrine, faithfully reproduced.

Comment one. The terms photon, wave-front and wavelength appear without differentiation in that single first sentence. Here we have Duality supreme: none of the "sometimes behaves like particles" and "sometimes behaves like a wave system" of the doctrine's more cautious apologists. Here light is both at the same time. Even among Copenhagen's adherents, not every one will support this extremist line in public.

Comment two. The photon is said to interact collectively with electrons over a linear dimension of at least 10 inter-atomic spacings; given one free electron per lattice atom there will be 100 of them per square wavelength, or up to 1000 of them would be involved if the photon were to penetrate into the material to a depth of just one wavelength. Now, if some 100 to 1000 electrons are interacting with one incoming photon, why is it that only one of these electrons is ejected by the photon's impact - and what

physical mechanism determines which of the electrons is to be ejected? (Please don't tell me that it is ejected from the material by a "probability"!) This was the very argument that in Einstein's hands in 1905 denied the possibility of a statistical mechanism for the photoelectric effect and led directly to the photon hypothesis. Are we to go back on that hypothesis now? (I don't say we shouldn't - I just ask the question)

Comment three. The first sentence in the quotation makes a flat statement of what happens in a photon/photocell interaction, all cut and dried as if it were factually true. How wide is a photon, please? If we knew the answer to that we might be able to "explain the effect" in line with "the end result". Many answers have been proposed to that question, all different and mutually conflicting: it is conventional nowadays to regard the question as "improper" and refuse to recognise it. But in that case perhaps I may reasonably ask instead for a reference to the report of the experiment which measured the diameter of a photon and supports the statement that it is "at least one wavelength" across? I believe there is no such reference; that is one of the fundamental experiments that I have suggested ought now to be done.

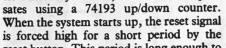
Other comments could be made, but perhaps I have said enough. There are many things in the arena of modern physics that none of us understand, and it doesn't help progress for people to insist that we know it all when in fact we don't. It is more seemly to be humble when discussing such difficult problems. Several correspondents such as N. M. Gleave, John W. T. Smith and Professor D. A. Bell have written in a very civilized way on the theme that ". . . we have yet to devise a unified, internally consistent set of ideas which are paralleled in the physical world . . ." (with which I wholeheartedly agree), and that it may never prove possible to devise one because the scope of human thought-processes may be too limiting. There is as yet no evidence of this either way, but it suits my temperament to be optimistic. What I don't go along with is the idea that one should give up trying to understand such things simply because the Copenhagen School, having themselves failed to reach understanding of them, arrogantly pronounced them to be non-questions, unsuitable for the attention of physicists. It is just possible that the Copenhagen School and their followers may have been wrong on that point, as they have been on quite a few others.

I move that we should re-examine our current physical concepts carefully and conscientiously in the light of a few realistic principles ("acceptable paradigms", if you will, pace Mr Terry Stancliffe!), and go on trying.

SATELLITE TV SYSTEM

Dr Tomlinson, no doubt, will correct me if I am wrong but his "original method" of digital/analogue modulation (WW January 83, pp28,29) seems to me to be a development of the ADAM modem which Freddie Court of SRDE devised, in 1971/72, during his work on SKYNET.

Working from memory, I believe ADAM stood for "Amplitude, Dipolar Angle Modulation". G. R. Miller



reset button. This period is long enough to allow 16 clock pulses (\$1 t.t.l.) to be passed to the C_U input of the 74193 counter if the carry input of the counter is in the high state, i.e. the data output is not in the F (hexadecimal) state. These clock pulses drive the counter to

Forcing the 8080A microprocessor to enter

an adjustable wait state when addressing

slow memory devices, this circuit compen-

Using the 8080 with

slow memories

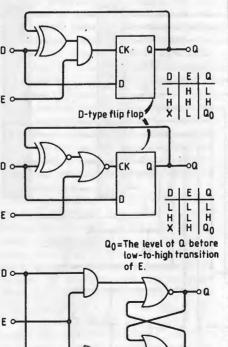
the F state when the carry output goes low. This sends the counter CII input low and sets the ready signal to the 8080. Clocking the counter while resetting the system gives the same results as starting up the system with F as the counter-data output.

When the 8080A c.p.u addresses slow memory devices, the address is sent during the first state of the current machine cycle

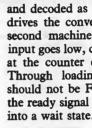
Alternative latches

Logic circuits often have spare gates. Where latches are required, these two circuits may help to reduce the number of i.cs in a given design. Their standard equivalent is also shown.





Reset Addre

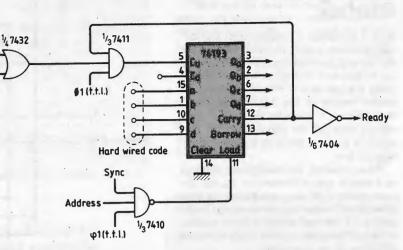


RYS

0Vo

www.americanradiohistory.com

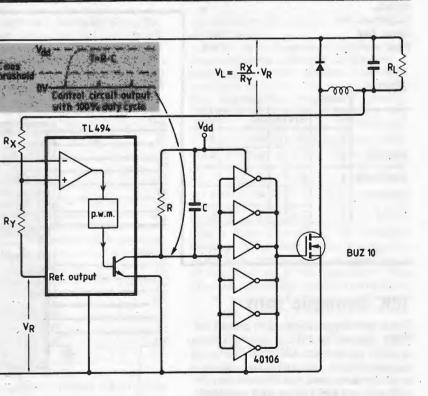




and decoded as an active-high line which drives the converter. At the start of the second machine cycle, the counter load input goes low, causing a hard-wired word at the counter data input to be loaded. Through loading of this word (which should not be F) C_U goes high, resetting the ready signal and driving the processor into a wait state. From the third machine

cycle, the counter is incremented by one until the output is F, when carry goes low and sets the ready line. Depending on the hard-wired word, the wait state can be extended between one and 15 machine cvcles.

G. A. M. Labib Heliopolis Egypt



Switching regulator with 0-100% duty cycle

Designed for low-voltage battery-powered systems, this efficient switching regulator relies on a power mosfet's low drain-source resistance. Controllers available have duty cycles less than 95% so the switching element cannot fully conduct with low input voltages. This circuit uses an RC pulse stretcher to give a 100% duty cycle.

Multiple cmos gates provide sufficient power to drive an n-channel fet with low Rds(on). To include this device, the standard switch-mode circuit is inverted. Care must be taken not to exceed the commonmode range of the control-circuit op-amp. **Bryan Inkster** Egersund Norway

RCUIT IDEAS

Sound-generator interface

With a minimum of components, this circuit produces signals required to interface the General Instruments AY-3-8910 sound i.c. to standard 8bit microprocessor buses using a single m.s.i. - t.t.l. device, The output enable of the 74153 dual 4-to-1 multiplexer i.c. provides an inactive buscontrol state for the sound-generator i.c., which is disabled when its bus-control inputs are low.

When selected, the multiplexer behaves as a simple rom addressed by Ao and the state of the R/W line, producing outputs determined by the logic levels on the 74153 inputs. In use, one writes the port address to an odd location and one reads or writes data from an even location.

Resistors shown are pull-downs required if a 74LS253 is used, as this is a three-state output device. A version using a 74LS253 has successfully been used on a 4MHz Z80A system where it was mapped as an i/o port, the auto-wait state feature of the Z80 i/o request ensuring that the timing of signals is longer than the minimum specified in the data sheet. Another has been built into an M6809 system. M. James

Herne Bay Kent

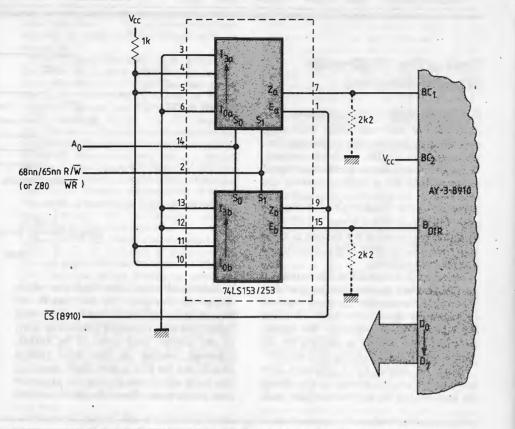
	INPU1	ſS		OUTPU	TS
	<u>cs</u>	R/W	A	BC ₁	BDIR
	1	X	Х	0 ·	0
Write date	0	0	0	0	1
Write address	0	0	1	1	1
Read data	0	1	0	1	/ 0
Inactive	0	1	1	0	0

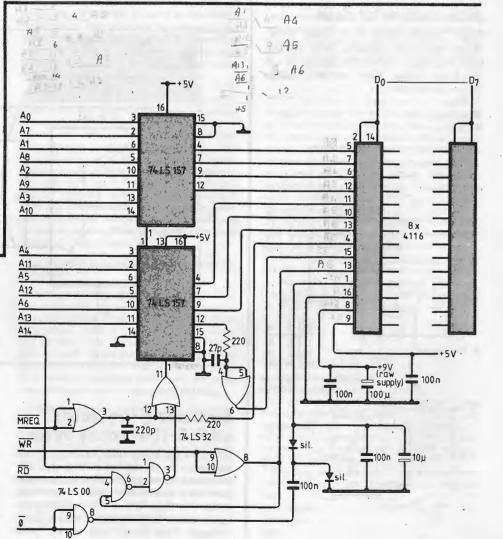
16K dynamic ram

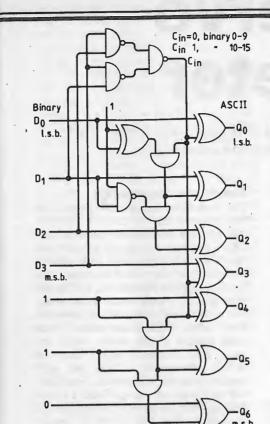
Cost of this circuit, designed to expand the ZX81 memory by 16K, is around £10 as opposed to between £25 and £50 for a commercial unit. Illustrating how easy it is to use dynamic ram, this memory may be used with any Z80 system with only slight modifications. I did not need a case since my computer is in a large box.

Negative bias, generated by a NAND gate, capacitor and diodes, is only around 3V but this is sufficient. Positive supply to pin 8 of the 4116 rams is taken from the raw supply, hence the 100µF smoothing capacitor.

D. G. Iones Leamington Spa Warwickshire







0=0 0 $\Omega = \Omega + 1$ 0 = 0 - 1

Cascadable one-bit arithmetic module

The module shown adds one, subtracts one or transfers the input to the output. Cascaded modules, with Cout connected to Cin of a more-significant module, operate with binary-weighted inputs giving

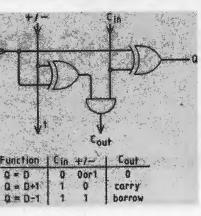
continued from page 35

in terms of continuity - that the potential can always be described in terms of position by means of a smooth, broadly-generalized mathematical curve. A barrier of this type must obviously be completely leak-proof, but this is not what is observed in Nature. The concept may sometimes suffice to describe the behaviour of matter in bulk, but it fails to take into account the essential granularity of matter on the microphysical scale. These barriers are composed of particles. The often-quoted tunnel effect is not to be explained as a manifestation of matter waves, mystically, but by a down-to-earth study of the physical properties of the particles involved as particles, and of the real, physical forces that act between them. The insulator is not quite impervious to current, nor the radioactive nucleus quite stable, given time. That is what the quantum hypothesis implies, and its realisation defines the coverage required of any successful quantum theory of matter.

Now the failure of the wave theory which is evidenced here is a conceptual failure, far more serious than any expositional or mathematical failure. Instead of being just wrong the theory is seen to be utterly wrong, because it is based on the concept of continuity in microphysics which although mathematically convenient is by experiment a false concept. It has failed, in fact, for the same reason that caused electromagnetic theory to fail when faced with Planck's quantization (type one) and its obverse, the photoelectric effect. Moreover there would seem to be no prospect of recovery in either case, because continuity and discontinuity are diametrically opposed in logic: any true quantum theory must therefore be the antithesis of any field theory.* But whereas electromagnetic theory often provides good and useful analogies, the wave theory of matter consistently offers bad ones. Over and over again we have been misled by it. It has proved to be a bad habit. Should we not consider giving it up? * + *

Probably the most insidious of all Copenhagen doctrines is the doctrine of Completeness, which was concocted from the doctrine of the Observer with the aid of a liberal sprinkling of Indeterminacy. The idea was that as Nature is indeterminate and essentially statistical, and as (quoting Landé before his conversion) it is "unphysical" to dwell on situations that can never be observed, it followed that the Copenhagen quantum theory, which incorporates these restrictions, must be "complete" the Ultimate Theory of microphysics. Einstein challenged this doctrine on general grounds on its first formulation, but the argument was side-tracked by Bohr into a discussion of the "correctness" of the wave-mechanics (which we can now see to have been an irrelevant issue), and *The point may be paraphrased and repeated in view of its philosophical importance. The socalled quantum theory of Copenhagen, involving as it does the concept (and mathematical equations) of waves in a continuous medium, is essentially a field theory. As such, it can by approximation describe the behaviour of matter in bulk, but it is intrinsically unable to cope with any discontinuity or "quantum" - electron or photon. This logical contradiction, both as an expression of and as the root of the duality concept of Niels Bohr, lies at the very heart of the Copenhagen abberration.

WIRELESS WORLD MAY 1983



 $Q_0 2^0 + \dots Q_Z 2^Z = D_0 2^0 + \dots D_Z 2^Z + N$

where N is plus one, minus one or zero.

There are two control inputs, Cin which selects add/subtract or transfer, and +/which selects add or subtract. When operation is limited to +/- = 1, gate₁ may be any inverter and when +/- is limited to zero, gate, may be omitted. The binaryto-ASCII circuit uses +/- = 1 for bits zero to two and +/- = zero for bits four to six.

R. Merson Taunton Somerset

Dividing by fractions. Some readers have found the 4722 timer used in this circuit idea (Jan 1983) difficult to obtain. The 4722 may be replaced by an XR-2240 (Exar) or a µA2240 (Texas) without circuit modifications. An XR2212, XR215 or NE565 may be used in place of the p.l.l.

the challenge, thus evaded, was eventually allowed to drop.

Earlier in the present sequence, and from a different standpoint to Einstein, I have argued that the premise of the indeterminacy of Nature was almost certainly false and that the observability premise was never more than a doctrinaire, and arbitrary, attitude of mind. Nevertheless, on those very dubious premises the Copenhagen doctrine of completeness claimed, grandiosely, that as this particular, peculiar, probabilistic "quantum theory" cannot explain the fundamental phenomena in microphysics, no theory can. Pulling itself up by its own bootstraps, it had the gall to offer a "logical proof" of this arrogance based on its own misguided self-restriction to statistical treatments. (I am referring to an argument by J. von Neumann). The One True Faith being unable to pronounce on the structure of the electron, it would be sacrilegious for any other theory to presume to try. Such effrontery was amazing, especially when one remembers that Niels Bohr himself had been forced to admit,

"The quantum mechanics deals not with the properties of micro-objects as such but, rather, with nothing more than the relationships between the observable, largescale phenomena".

One can only suggest, with moderate diffidence, that a theory which was not confined essentially to macroscopic, statistical relationships might be better able to handle the encounters of individual microobjects, while a theory that took the reality of the physical world more seriously might prove more successful in describing it. This cannot be the end of the road.

Low-cost servo accelerometer

A design simple enough for home construction, yet capable of an accuracy better than 0.1% of full-scale. It can also be used as a precision force balance

In recent years analogue and digital electronics have advanced very rapidly and it is now possible to perform complex manipulations of electrical signals at low cost. Unfortunately these advances in electronics have not been paralleled by similar advances in the design of the transducers required to convert other physical quantities into electrical signals. It is particularly frustrating for an amateur to have a project which he can easily handle electronically but which is stopped by the high cost of suitable transducers.

The acceleration transducer described here was developed as part of an automotive acceleration and braking performance measuring instrument. Other potential uses include an angle-of-heel indicator for a yacht, a precision level, an earthquake detector, a vibration-type car theft alarm and a home intruder-alarm based on measuring the deflections and accelerations of the floor structure. The transducer can also be used to measure forces up to 0.1 newton (0.02lb) directly, or higher values if a suitable lever system is added. In addition to the obvious application to weighing machines the force measurement capability could also be useful for the measurement of low velocity air flows, where the drag of a small vane could be sensed, and for pressure measurements, where a flexible diaphragm could be used to convert the pressure to a force.

Operating principle

The accelerometer described is based on the servo-balance or force-balance principle. A mass is suspended by a system of flexures which constrain it to move relative to the transducer body only in the direction of the acceleration to be measured (Fig. 1). When the transducer body is accelerated along the sensitive direction the mass will obey Newton's first law of motion and remain at rest. This will produce a relative movement between the mass and the body which is sensed by the displacement detector. The detector output is amplified and applied to an electromagnetic force generator which returns the relative movement between mass and body to zero. The net effect of this feedback loop is that the force generator always applies the appropriate force to the mass to produce an acceleration which is identical to that of the transducer body. Since, according to Newton's second law of motion, the acceleration is directly proportional to the force producing it, the force output of the

by Neil Pollock

electromagnetic generator will be an accurate measure of the acceleration. Further, since for small displacements a moving coil force generator exhibits a highly linear relationship between current and force, the current flowing in the coil will be an accurate measure of the acceleration. This current is conveniently measured by sensing the voltage drop across a resistor in series with the coil. It can be seen that an external force applied directly to the moving mass will be measured in exactly the same way as an applied acceleration.

This simple system would tend to oscillate at a frequency determined by the size of the mass and the effective stiffness of the feedback system. To ensure stability it is necessary to include some mechanical or electrical damping. It is common practice to produce at least some of the damping electrically by incorporating a phase-lead network in the servo amplifier. The servo loop should have the highest possible gain to produce the greatest effective stiffness and therefore the highest frequency response and smallest movement of the suspended mass. Minimum movement of the mass is important because the linearity of all practical force generators deteriorates with displacement. The highest gain that can be used is usually limited by stability considerations.

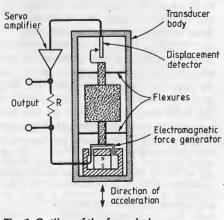


Fig. 1. Outline of the force-balance accelerometer. The e.m.f. generator acts to cancel movement of the mass resulting from acceleration of the transducer body.

Transducer construction

The transducer design was prompted by the realisation that the magnet and voicecoil out of a loudspeaker make an ideal force generator. An optical isolator/interrupter of the type used for limit switches and end-of-tape indicators was selected for the displacement detector and the flexures were fabricated from a steel guitar string. The remainder of the transducer was made from scraps of aluminium sheet, double sided printed circuit board, solder and epoxy glue. Figures 2 and 3 show the overall arrangement. Since the loudspeakers available to potential constructors will vary in size and design detail, a general description of the construction process will be given rather than a set of detailed drawings.

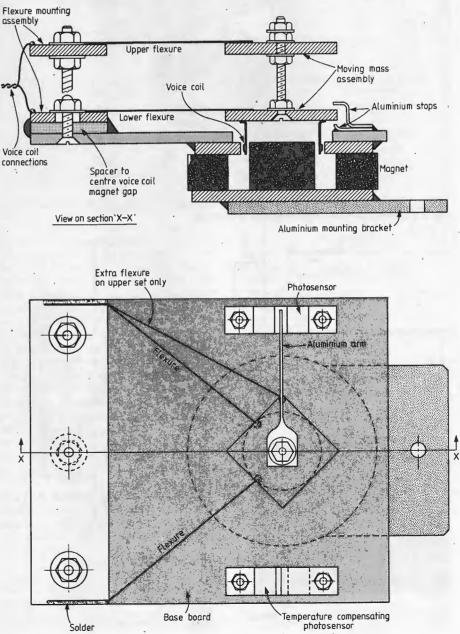
The most suitable type of loudspeaker is the sort used in pocket transistor radios. The one chosen for the various prototypes had a cone diameter of about 56mm (2.25 inch), a voice coil diameter of 13mm (0.5 inch) and a resistance of 8Ω . In preparing it for use, the first step is to dismember the speaker to obtain an undamaged voice coil and magnet (Fig. 4). To do this, the braided connecting leads should be unsoldered from the voice coil leads where they join the cone. Then the majority of the cone can be cut away using a razor blade and small nail scissors. The corrugated diaphragm normally hidden by the cone can then be cut with a sharp razor blade. The voice-coil can then be lifted clear of the magnet and the remains of the cone and diaphragm cut away. If drilling or cutting is necessary to separate the magnet from the speaker frame, it is a good idea to stick adhesive tape over the magnet gap to prevent the ingress of metal chips. When the magnet is removed all the metal chips, filings and whiskers which will inevitably find their way into the gap must be carefully cleaned out using a needle and a compressed air hose. If everything has been done correctly the voice-coil should drop cleanly into and out of the magnet without sticking.

The next step is to construct the flexure assembly (Fig. 2 and Fig. 5). The moving mass consists of two squares of doublesided printed circuit board slightly larger than the voice-coil diameter, joined together with a countersunk brass screw. For the flexure mounting, two rectangular pieces of the same board are joined with two screws. A clearance hole for fixing is drilled in the centre of the lower piece of

WIRELESS WORLD MAY 1983

board. On the upper surface of both boards of the moving mass and mounting assembly, the copper coating should be cut back from the screw holes and insulating washers used under the nuts so that the two surfaces are isolated from each other. Next, the moving mass and mounting assemblies should be placed face down on a flat surface so that the flexures, which are cut from a 0.2mm (0.008 inch) steel guitar string, can be soldered in place. The voicecoil can then be glued to the bottom of the moving mass and its two leads connected to the same surfaces as the flexures.

The base board is cut from double sided printed circuit board. This board requires a clearance hole for the voice-coil, a hole for the flexure assembly attaching screw and holes for the mounting screws and lead wires of the two opto-interrupters (Fig. 2 and Fig. 3). The magnet can then be glued to the base board with the magnet gap concentric with the voice-coil clearance hole. The flexure assembly can now be mounted with a spacer of appropriate thickness between it and the base board so that the voice coil is axially centred in the



WIRELESS WORLD MAY 1983

Fig. 3. Completed servo accelerometer. Potential uses include precision levels, earthquake detectors, car theft alarms and home intruder alarms. Opto-interrupter on right acts as a displacement detector; the other is for temperature compensation.

magnet gap with the flexures undeflected. The spacer thickness may be determined by measuring the various pieces prior to assembly.

Mating the flexure assembly to the base is the most critical operation in the transducer construction and the following instructions should be followed closely. Glue the spacer to the base board, then carefully lower the coil into the magnet gap. Insert the screw which secures the flexure assembly to the base and tighten it just enough to prevent the two parts sliding with respect to one another. Make small movements of the flexure mounting until the coil moves freely in the magnet without scraping. When the correct setting is achieved the moving mass will vibrate freely when the base board is stood vertically and gently shaken. At this stage the flexure mounting and base are permanently fixed together by applying a nonshrinking glue around the edges, not by tightening the screw because this will inevitably spoil the alignment and probably damage the coil.

At this stage the hardest part is over and final assembly can proceed. Two stops bent from thin aluminium sheet should be glued in place to limit the movement of the mass to about ± 0.5 mm (± 0.02 inch) from the flexure-undeflected position. A suitable mounting bracket can be glued to the bottom of the magnet and then the two


Fig. 2. Mechanical arrangement of transducer. The e.m.f. generator is adapted from a cheap loudspeaker unit of the type used in pocket radio sets.


opto-interrupters can be fitted. The temperature compensation opto-interrupter is screwed to the base board with a presettable cut-off shutter made from thin aluminium sheet (Fig. 3). The active optointerrupter is mounted on long screws so that its height above the base board can be altered easily. A thin aluminium flag attached to the centre screw of the moving mass (by tightening the nut gently and then glueing it) extends to the gap in the active sensor. When in use the transducer should be enclosed in a box, both to exclude ambient light and to prevent metal particles finding their way into the magnet gap.


Circuit description

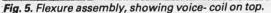
The circuit diagram for the servo-amplifier is shown in Fig. 6. The two opto-interrupter outputs are applied to unity gain buffers which drive a unity-gain differential amplifier. This amplifier feeds a passive lead-lag compensation network formed by C1; R8, C2 and R9 which in turn feeds a variable gain (0 to 30) amplifier. The output from this amplifier passes via Link 1 to a bridge-connected power stage. By removing Link 1 and adding Link 2, an additional amplifier can be brought into the circuit: the function of this amplifier is described below in the section on compensation. A circuit board pattern and component layout are presented in Fig. 7 and Fig. 8. It is possible to mount the circuit board either adjacent to or remote from the transducer, according to the requirements of the application. The system output, which is the voltage drop across R₂₂, is

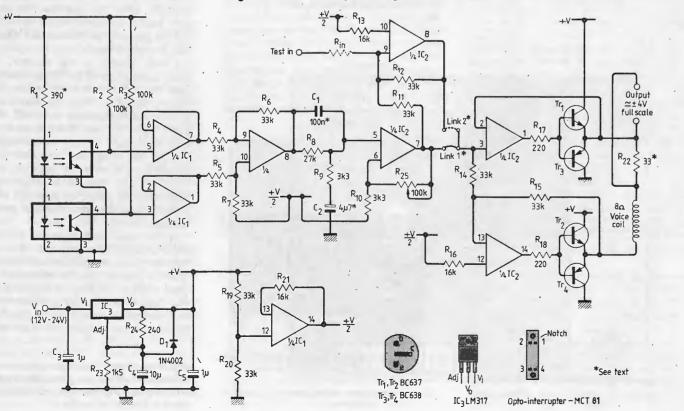
Fig. 6. Circuit diagram of the servoamplifier. IC1 and IC2 are quad op-amps, type LM324 or equivalent. Suitable alternatives for opto-interrupter include TIL143, TIL144 and MCT8. C2-C5 are tantalum types.

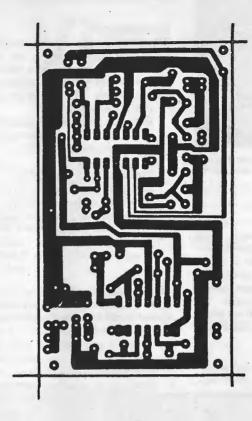












floating and not referenced to ground; a floating meter or a differential amplifier must therefore be used to measure this voltage.

5

Since the opto-interrupters have widely varying current gains it is necessary to select the value of R1 for the specific components used. To do this connect the optointerrupters as shown in Fig. 6 before mounting them on the transducer. With the optical path of the sensors unobstructed, find the maximum value of R1 for which the output voltage on pin 4 of the less sensitive of the two sensors is less than 0.3V (measured with a meter with an input impedance of at least $1M\Omega$). The value of R1 found in this way is the appropriate one to use. The output voltage of the more sensitive sensor will be lower than the less sensitive one. To avoid damage to the sensors R_1 should not be less than 200 Ω . The sensor with the higher gain should be used as the temperature compensator and the one with the lower gain, and therefore the greater linear range of operation, for the moving mass position sensor.

When R1 has been selected the two sensors can be mounted on the transducer and connected to the servo-amplifier. The cutoff of the temperature compensation sensor should be adjusted so that the voltage on pin 4 is near 4V. The height of the position sensor above the base-board can then be adjusted so the voltage on pin 4 is approximately 4V at mid-travel of the moving mass.

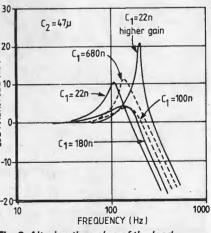
With R25 set to zero, connect the voicecoil and then slowly increase R25. If the mass moves to either stop and stays there, the sign of the feedback is incorrect and the voice-coil connections must be reversed. If all is well the mass will assume a

WIRELESS WORLD MAY 1983

amplifier, viewed from track side. amplifier.

(B)

90



system



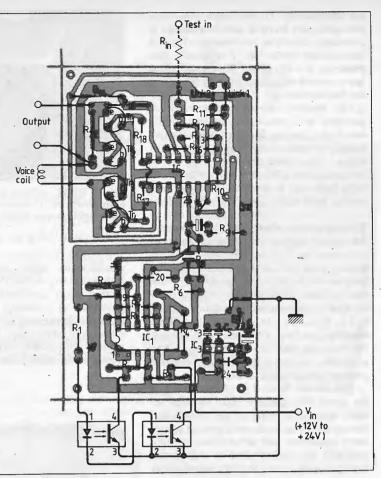


Fig. 7. Circuit-board pattern for servo-Fig. 8. Component layout for servo-

Fig. 9. Altering the value of the leadcompensation capacitors affects the stability and frequency-response of the

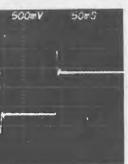


Fig. 10. Step-response of the system with C1=180nF. A degree of overshoot is visible.

stable position between the two stops. As R₂₅ is further increased the moving mass will probably start to oscillate, emitting an audible tone at 100 to 200Hz. R25 should then be reduced until the oscillation just ceases and then approximately halved in value. If necessary the height of the position sensor can be adjusted to centre the moving mass between its stops. If the arrangement of the transducer is similar to the one described this procedure should produce a system with good stability and performance. If the design is altered significantly the compensation network may require changing.

The prototype transducer had a full scale range of $\pm 2G$, or ± 0.1 newton $(\pm 0.021b)$ when used to measure forces. This range was selected so that accelerations of $\pm 1G$ could be measured while allowing reasonable headroom to accommodate the electrical damping introduced by the phase-lead network. To increase the transducer range R22 should be reduced, taking care not to exceed the voice-coil dissipation limit. To reduce the transducer range R₂₂ can be increased or the moving mass increased in size.

Compensation

The stability of a transducer such as this depends critically on the gain and phaseangle versus frequency characteristics of the servo-amplifier. This problem is dealt with in great detail by books on control system theory. In simple terms the amplifier must produce a phase-lead near the transducer resonant frequency to produce damping. Unfortunately all the networks which produce a phase-lead also introduce a rising gain with increasing frequency and this can lead to unacceptably low gain at

low frequencies. To overcome this problem some gain boost at low frequencies is provided, inevitably accompanied by a destabilizing phase-lag. Fortunately this phase-lag is not critical since the system has a considerable margin of stability at low frequencies.

The desired lead-lag compensation is provided by C_1 and R_8 for the lead and C_2 and R₉ for the lag. Two methods of arriving at appropriate compensation networks will be described, the first of which is suitable for constructors without access to test equipment. Leaving Rs and Ro at their normal values set C_1 to a low value (22nF) to provide some minimal damping and C2 to a large value (47µF) so the lag compensation only has effect at very low frequencies. Increase R25 until audible oscillation occurs, or if it fails to do so increase the gain further by reducing R₁₀. When oscillation occurs determine its frequency by comparing the note with a piano. Select C_1 and C₂ such that $1/2\pi R_8 C_1$ is about half the observed resonant frequency and R₉C₂ is between six and ten times R₈C₁. Then adjust R25 to about half the value which produces the onset of oscillation.

The second method of compensation is for those who desire a more detailed insight into the stability of the system and have access to an audio oscillator or square wave generator and an oscilloscope. To optimize the performance of a feedback system it is necessary to apply sinusoidal or step inputs and observe the system response. A summing amplifier has been provided which can be inserted before the power stage by removing link 1 and inserting link 2 (Fig. 6). Since this amplifier inverts, the connections to the voice coil must be reversed when it is in circuit. Any signal (Test in) applied to this amplifier through a suitable resistor (Rin) will force a current in the voice coil which will have an identical effect to an applied acceleration. Under these circumstances the voltage 'Test in' can be regarded as an input acceleration, and the system output effectively appears at pin 7 of IC₂. With the aid of an oscillator and an a.c. voltmeter or oscilloscope it is possible to measure the system frequency response. To examine the step response of the system, a square-wave generator and oscilloscope are needed. Frequency response measurements carried out on the prototype system with various values of lead-compensation capacitor C1 are plotted in Fig. 9. For comparison the step response for two of the cases shown in Fig. 9 are reproduced in Fig. 10 and Fig. 11. The aim is to select a value for C_1 which produces an acceptable response overshoot at the highest possible frequency. When changing C_1 it will be necessary to vary R25, remembering that increasing gain increases the resonant frequency and reduces the effective damping of the resonance. When a suitable value of C₁ has been determined, C₂ (which should have been initially set to a large value) should be reduced until the measured response just starts to deteriorate. The effect of large excursions of the moving mass should be checked by deflecting it to one of its stops and then releasing it. This is necessary because it is possible to have a

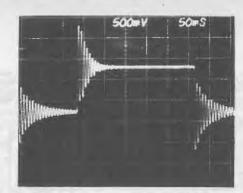


Fig. 11. With $C_1 = 680 nF$ the servo is grossly under-damped. The value of C1 selected for the prototype was 100nF.

conditionally stable arrangement which bursts into stop-to-stop low frequency oscillation when disturbed. There is also a possibility of instability if the mechanical resonant frequency of any part of the transducer structure falls within the operating frequency range. All these problems can be sorted out with the aid of

careful measurements, time, and a good book on control system theory.

Performance

The following performance measurements have been carried out on two prototype transducers using precision masses to apply forces and a digital voltmeter to measure the output. The results obtained are:

Full scale output ±4V Full scale input $\pm 2G$, acceleration ± 0.1 newton, force

Resonant frequency 150Hz Damping ratio ≈0.3 Linearity better than 0.1% Zero drift ≈0.01%/°C Sensitivity drift <0.01%/°C Resolution (set by output noise) with d.c.-100Hz filter 0.03% of full scale with d.c.-10Hz filter 0.003% of full scale

Background reading

H. K. P. Neubert, Instrument Transducers. Oxford at the Clarendon Press 1963, pp.363-381

DESIGN COMPETITION

This is the third month of our competition 'Design an electronic device to help the disabled'. Already, registrations are coming in, and the competition seems certain to bring out some extremely useful equipment to enable physically handicapped people to lead a more independent and fuller life.

This is a worthwhile spare-time activ-

ity. The prizes are attractive and the outcome could be more than just a clever design exercise: it could be the means of assisting someone to speak, read, move about or even 'see'.

The rules are set out on page 88: they

are few and quite simple. All you need to do in the first place is to register with WW your intention to enter the competition. Think about it - but not for too long, because time is running out.

Viewdata display module

Colour text and graphics in 'level one' teletext format are provided and the display is controlled by either a serial or parallel link from the host computer. With the addition of a modem, the display module can be programmed to display data directly from a viewdata computer.

Information received by the display module can be divided into two categories: the first is data transferred directly to one of the rams for immediate display, and the second is data decoded as a command to the display processor.

As the module is software-controlled there is great flexibility in its mode of operation. For this reason the following descriptions of the commands available and software required only apply to my prototype where the module was designed to be connected to a host computer and receive/send data serially at 4800baud. This should demonstrate the capabilities of the module and provide sufficient detail for it to be adapated to other applications.

In the prototype therefore when a data word is received from the host computer, its most significant bit is examined. If it is logic one then the data is treated as a command, if it is logic zero the data is stored directly in the current cursor location of the currently addressed store (which is not necessarily the one being displayed at that instant), and the cursor is moved to the next location in the store. Thus ordinary strings of characters for display (including teletext control commands such as colour/graphics controls) can be sent to the module without intervening commands and will be stored correctly, ready for display.

For commands (most significant bit=1) the first five bits of the data are decoded. with the aid of a look-up table, and the particular command is then executed. This gives 32 possible commands some of which use the two remaining spare bits of the data word (bits 5 and 6) to provide variations in the particular command.

To preserve compatibility with the codes used in viewdata transmissions, commands such as carriage return and line feed have their usual ASCII codes (only. the most significant bit, 7, is set to 1 to indicate a command). Table 1 lists the commands implemented in the prototype. The software required for these fits neatly into the 1K of program rom available in the 8048 processor. Notice that some of the commands require a second or third data word from the host processor before the command can be executed. Notice also that some commands produce output data

WIRELESS WORLD MAY 1983

to be sent to the host computer, although the module will never output data unless instructed to do so. The commands shown demonstrate the sort of functions that can be performed within the display module to reduce the need of the host computer from having to perform some of the more common display processes.



Scroll or

nome cursor

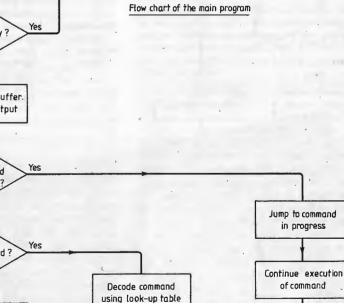
if necessary)

ww.americanradiohistory.com

by Dennis N. Pim

For specific applications, there are many other display functions that could be implemented in the display module, such as a simple block move routine. This is of course at the expense of some of the other

Photograph shows display module described in April and May issues together with ViCom experimental videotex computer by Deaconhouse Ltd. In its teletext application GIM decoder chip AY-3-7910 is added to the display module. Telesoftware can then be captured into one of the page stores and "dumped" using command 28 to the host computer for execution/processing. The display module is suitable for the 'level one' standard of Prestel, but other display standards can be catered for by changing the display module as appropriate chips become available.



Execute command

commands as only 1K of program rom is available.

Software

It would not be instructive to provide a complete assembly language listing of the program as it stands in the prototype; not only is it very lengthy and it contains many complicated programming tricks to reduce the memory requirement to fit into the 1K of program rom available, but it has also been specifically developed to meet my requirements. The software must be tailored to each individual application. However, it is worth explaining the subroutines which access the display rams and send commands to the video generator, as these would be required in any implementation of the display module. A knowledge of 8048 assembly language is assumed in the explanation of these routines.

Firstly though, consider the overall structure of the whole program, see flowchart. When idling, the processor continually looks at the input buffer waiting for commands or display data. This buffer, consisting of 24 of the ram locations within the 8048, is supplied with data as it arrives from the host processor by the interrupt routine which decodes the serial/parallel data and stores it in the next free buffer location. (Software decodes the serial data stream.)

When the main program detects that a new data word is available it is loaded from

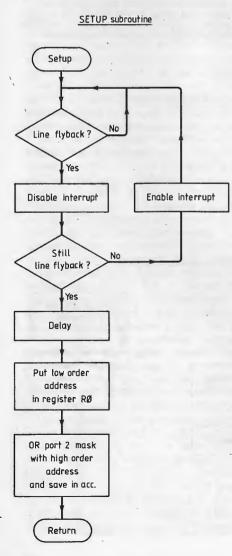
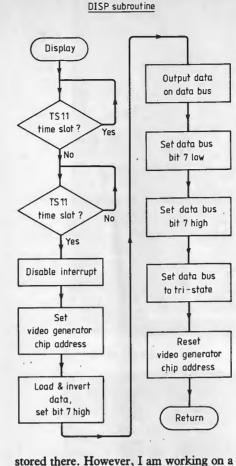


	Table 1 Commonda	wailable in pro	totype
	Table 1. Commands a	available in pro	
Command	Function		tings of bits 5 & 6 in com-
0 Send status	The flag status register in		mand word.
o dena status	the display module is	15 Set display	Next data word received
	transmitted. Eight bits in-	controls	sent to display controller to
	terpreted as 0 - scrolling		provide half-page expan-
	on/off, 1 - scrolling down/		sion and other display op-
	up, 2 & 3 - currently		tions (see Table 2).
	addressed store, 4 - cur-	16 Set	Scrolling up and down and
	sor on/off, 5 - reveal/con-	scrolling	on/off flags set. Bits 5 & 6
	ceal control codes at the		determine new settings.
	cursor position ¹ , 6 & 7 -	17 Cursor on	Flashing underline cursor
	currently-displayed store.		displayed.
1 Scroll	Currently-addressed store	18	No action.
	scrolled (if scrolling is on).	19	No action.
2 Reset	Display module reset and	20 Cursor off	Flashing underline cursor
	screen cleared.		not displayed.
3 Read display	Current cursor row and co-	21 22 Set any red	No action.
address	lumn position transmitted.	22 Set reveal	Reveal control-codes flag
4 Read display	Character at cursor posi-	22.	set or reset. No action.
memory	tion in currently-addressed	23 ° 24 Cancel	The current row is cleared
	store transmitted.	24 Cancel	from and including cursor
5 Write to	Next data word received		position to end of row.
display	stored at the current/cursor	25	No action.
memory	position (cursor not incre-	25	No action.
	mented).	20	No action.
	mented).	28 Dump	Portions of the currently-
6 Read port	Current state of parallel	20 Dump	addressed page store are
	port (port 1 in the 8048)		transmitted from cursor
	transmitted.		position
7 Write port	Next data word received		- to end of page
	used to set 8 bits of parallel		- to end of current row
0.0.1	port (serial input only).		- until match is found
8 Backspace	Cursor moved one location		with next data word re-
	backwards ² .		ceived (or end of page if
9 Cursor	Cursor moved one location forward ² .		encountered first).
forward			- until number of bytes
10 Cursor down	Cursor moved one row downwards ² .		specified in next data word
11 Cumor up	Cursor moved one row		received have been sent
11 Cursor up	upward ² .		(or end of page if encoun-
12 Clear screen	Two variations:		tered first).
12 Clear Screen	- whole screen cleared	29	No action.
	and cursor homed	30 Cursor	Cursor moved to row 1
	- screen cleared from and	home	column 1.
	including cursor position	31 Set cursor	Next two data words re-
	to end of screen (cursor		ceived define new row and
	position unchanged).		column position of cursor.
13 Carriage	Cursor moved to the start		
return	of current row.	1. This func	tion involves replacing a
14 Select	Next data word received	control code	by a space character whilst
store	determines new store to be		mains positioned on such a
	addressed, displayed or	character.	
	addressed and displayed.	2. Scrolling, if	required, is performed auto-
	Options determined by set-	matically.	

the buffer. If this data is not the second or third byte of a multiple byte command, in which case execution of the command in progress continues using the new data recived, its most significant bit is tested. If this is zero, the data is assumed to be a character for display and is therefore directly stored at the cursor position in the currently-addressed page store. The cursor position is then incremented by one, which may involve homing the cursor or scrolling the display if the cursor was positioned in column 40 of row 24. If the most significant bit of the data word is set to one, it is a command and the first five bits of this word are used in a look-up table to transfer processing to the required command execution routine. After execution of the command, or displaying the character and incrementing the cursor as necessary, processing is returned to the start of the main program again.

Apart from the scrolling operation, and the clear page function (which requires at least one video frame of 20ms), most of the commands and data display are executed within 800µs. This time is less than the stop bit time of serial data at 1200baud so the module can directly display data from a viewdata computer if required.

I didn't specifically consider the execution time of the program during development and it seems likely that the 800µs time could be reduced by careful program design. There is, however, some unavoidable time wastage of up to 64µs (the time for one video line) each time the processor has to access the display memories. This occurs three times each time a character is stored, once to store the character and clear the cursor bit, once to read the data at the new cursor position, and once to add the cursor bit at this new location without altering the character



version which combines the last two operations into one line-flyback interval. In any implementation of the display

module, the subroutines to read and write to the page stores during line flyback, and the subroutine to send commands to the video generator will be required. So the operation of these is described next; refer to assembly language subroutine illustration.

The setup subroutine performs two functions. Firstly, it finds the next line sync pulse and secondly it sets up the various registers required for the read or write operations. The timing of this subroutine is carefully arranged so that the next line flyback interval (56µs after the start of the previous line sync pulse, the time at which the video generator frees the address and data buses) occurs immediately after execution of the RET instruction.

On entry into the subroutine, the current cursor address is held in the two memory locations addressed by the contents of registers R0 and R1 (low-order eight bits addressed by R0). Register R6 contains the port 2 mask so that when the high-order address lines are set up on bits 0 and 1 of port 2, the currently-addressed page bits (port 2 bits 2 & 3) are set up correctly, the address latch output is enabled (port 2 bit 4 is set low) and none of the other bits of port 2 are altered.

The flow chart of the subroutine describes its operation. The second test for the line sync pulse is required in case an interrupt occurred after the first test and before the interrupt was disabled (a time window of about $5\mu s$). If this happens the interrupt is enabled again and the processor waits for the next line sync pulse after servicing the interrupt. For the processor

Components	R ₁₃ 10kΩ
IC1 8048 microcomputer (8748 eprom	$R_{14} 4.7 k\Omega$
version)	R ₁₅ 10kΩ
IC2 74LS123	R ₁₆ 22kΩ
IC3 74LS373	R ₁₇ to R ₁₉ 100Ω†
IC4, IC5 2K×8 static ram (e.g. Fujitsu	R ₂₀ 10kΩ
MB8416)	R ₂₁ 330Ω
IC6 74LS125	$R_{22} 100\Omega^{\dagger}$
IC ₇ 74LS04	C ₁ 0.1μF
IC ₈ .9735 video generator*	C ₂ 1µF 10V electrolytic
D 1N4148	C ₃ 220pF
R1, R2 1kΩ all 5%, ¼ watt	C ₄ 1nF
$R_3 27k\Omega$	C_5 to $C_9 0.1 \mu F$
R_4 , $R_5 1 k\Omega$	* GIM tell us they are unable to supply the
R ₆ , R ₇ 10kΩ	video generator i.c. An equivalent device,
R ₈ , R ₉ 10kΩ	type MR9735, should be available through
R_{10} to $R_{12} 22k\Omega$	Plessey distributors or from Deaconhouse † Incorrectly labelled in circuit diagram.

to execute past the second line sync test, the pulse must be 10us wide, set by the monostable timing components R3 and C4. If the host processor starts to send a data word during a read or write operation there may be up to 64µs delay before the 8048 responds, as the interrupt has to be disabled. This won't affect the correct decoding of data at 4800 baud or less and the possibility has been accounted for in the arrangement of the sampling points of the decoding software. Alternatively, for faster rates, or parallel input, the data output line (port 2 bit 7) can be set low during a read or write operation to indicate that the 8048 is busy and cannot accept a new data word. Operation of the read and write subroutines is comparatively straightforward. After calling the setup subroutine, the read subroutine sets the address, page and address latch output enable outputs on port 2 (data and address buses are now free) and uses an external move instruction (MOVX) to read the currently-addressed display ram (the low-order display address held in R0 is automatically latched in IC₃ during execution of the MOVX instruction). Bits 0 to 4 of port 2 are then set to their high impedance state again so that the video generator can have access to the data and address buses again. The resulting data is then inverted, as the video gen-

erator uses inverted logic data, the in-




WIRELESS WORLD MAY 1983

Table 2. Video generator command words - see AY-3-9735 data sheet for full list.

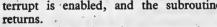
Display function PICTURE ON & PAGE 0 TEXT & SYNC ON (These commands should be sent in this order on	Hex value C8 D1
power-up) CURSOR ON CURSOR OFF CLEAR ADDRESSED PAGE HALF-PAGE EXPANSION (Cycles top, full, bottom, full etc)	A1, B1* A1, B4* 94† D3
DISPLAY FUNCTION REVEAL/CONCEAL MIX mode ROUNDING (in interlace mode) & FLASHING OFF	HEX VALUE D2 E2
(for printing etc) SELECT DISPLAYED PAGE SELECT ADDRESSED PAGE	D9 C0 to C3 (page 0 to 3) 80 to 83 (page 0 to 3)

* These two command words must be sent in the given order in the same TS11 time slot (the DISP subroutine has a second entry point which bypasses the TS11 tests so that the second word can be sent in the same time slot).

t The display rams should not be accessed for one video frame after this command has been sent.



	,,,,,,,,,	,,,,,,,,,		. *		;;;;;;;;			,,,,,,,,,,,,,,,,,,,,,,,,,,,,,,,,,,,,,,,
;	RÉAD SU	BROUTINE				1; ;	SETUP S	SUBROUTIN	E ye
·		RENTLY A	CTER FROM DDRESSED	*	• .	;	PULSE A ADDRESS CURSOR	AND SETS LOW IN ADDRESS	HIGH AND
;	ON ENTR	(R1)=	=CURSOR ADDRESS LOW =CURSOR ADDRESS HIGH =PORT 2 MASK	58 2010 -		; ; ; · · ·	IN ACCU AT THE	MULATOR	SSED PAGE AND RETURNS THE NEXT TERVAL
	ON EXIT	- (A)=(CHARACTER READ FROM	RAM		,,,,,,,,	,,,,,,,,,,,,,,,,,,,,,,,,,,,,,,,,,,,,,,,		
,,,,,,,	,,,,,,,,,	,,,,,,,,,,	,,,,,,,,,,,,,,,,,,,,,,,,,,,,,,,,,,,,,,,	,		SETUP1:		I	ENABLE INTERRUPT AGAIN
READ	CALL	SETUP	FIND LINE SYNC EDG			SETUP:		SETUP	;WAIT UNTIL NEXT LINE ;SYNC PULSE ;DISABLE INTERRUPT
	OUTL ,	F2,A	;SET ADDRESS HIGH, ;OUTPUTS & ENABLE A ;OUTPUTS			SETUP2:	DIS JTO MOV	I SETUP1 A,£3	; JUMP IF LINE SYNC ; PULSE NOT STILL THERE ; SET DELAY
	MQVX ORL:		READ DISPLAY RAM			SETUP3:		A	; DECREMENT ACCUMULATOR ; JUMP, UNTIL (A) =0
	EN	I	;ENABLE INTERRUPT (DISABLED IN SETUP) ;RETURN		:		MOV MÓV	A, CRO RO, A	;LOAD CURSOR ADDRESS LOW ;SAVE IN RO
	** **	e.	, inclusion		ry F		MOV ORL RET	A,R6 A,@R1	:LOAD PORT 2 MASK :ADD CURSOR ADDRESS HIGH :RETURN
::::::: ;				٢	*.				
;	WRITE S	UBROUTIN	E		-				
;	CURSOR	POSITION	ACTER AT THE IN THE CURRENTLY	e		;	SUBROUT	TINE DISP	· · ·
;		ED DISPL	,			1 S		A DISPLAY SENERATOR	COMMAND TO THE
;	UN ENTE	- (R1)	=CURSOR ADDRESS LOW =CURSOR ADDRESS HIGH =CHARACTER FOR DISPL			;	ON ENTR	RY - (A)≈	COMMAND CODE TO BE SENT
; ; ; ; ; ; ; ; ; ; ; ; ; ; ; ; ; ; ; ;			=PORT 2 MASK	· · · · ·		;	COMMAN	D TO BE S	SP2" ALLOWS A . ENT DIRECTLY FOR THE NEXT
WRITE:		A A,R3	; INVERT DATA FOR VI ; GENERATOR ; SAVE CHARACTER IN			*	TS11 T		- USED FOR
	CALL	SETUP	FIND LINE SYNC EDG	ISTERS		,,,,,,,,	,,,,,,,,	, , , , , , , , , , , , , , , , , , , 	,,,,,,,,,,,,,,,,,,,,,,,,,,,,,,,,,,,,,,,
	OUTL '	P2,A	SET ADDRESS HIGH, OUTPUTS AND ENABLE			DISP:	JT1	DISP	;WAIT UNTIL NOT TS11 ;TIME SLOT
	MOV	A,R3 @R0,A	;OUTPUTS ;LOAD CHARACTER FRO ;STORE CHARACTER IN			DISP1:		DISP1	WAIT UNTIL START OF NEXT TS11 TIME SLOT
	ORL EN		RESET PORT 2 OUTPU ENABLE INTERRUPT DISABLED IN SETUP	ITS INTERRUPT		DISP2:		P2,£0DF	;DISABLE INTERRUPT H ;SET VIDEO GENERATOR ;ADDRESS OUTPUT
	RET		RETURN	• • •	۶.		CFL	A	; (PORT 2 BIT 5 LOW) ; INVERT COMMAND CODE ;FOR VIDEO GENERATOR
							ORL OUTL	A,£80H BUS,A	SET BIT 7 HIGH SET COMMAND ON DATA BUS
Chertse	ey, Surrey	/ (tel 0932	uildford Street, 8 66015) say they m double-sided				ANL OUTL ORL	A,£07FH BUS,A A,£80H	SET BIT 7 LOW SET STROBE BIT LOW ON DATA BUS RESET BIT 7 HIGH
		own opp					OUTL ORL OUTL ORL	BUS, A A, OFFH BUS, A A, £20H	SET STROBE BIT HIGH ON DATA BU SET ALL BITS HIGH SET DATA BUS TO TRI-STATE AGAI RESET VIDEO GENERATOR
			the subroutine				EN '	I	; ADDRESS OUTPUT ; ENABLE INTERRUPT



The write subroutine operates in a similar fashion except the character to be displayed (held in the accumulator on entry) is inverted and stored in register R3 before execution of the setup subroutine. It is then loaded into the accumulator again just before execution of the MOVX instruction to store the character.

The subroutine to send commands to the video generator, called DISP, operates as follows; the first two instructions find the rising edge of the 8048 T1 input - this represents the start of the TS11 time slot when the video generator can receive commands. The interrupt is disabled and bit 5 of port 2 is set low to complete the 1111XX0XXXX address required for the video generator to respond to a command. The command data to be sent to the video generator, held in the accumulator, is then inverted for the DATA bus of the display chip. The most significant bit which acts as a strobe is set high and the data placed on the bus by the OUTL BUS, A instruction. The most significant data bit is then pulsed low (minimum pulse width 4µs) to strobe the data into the video generator.

module.

The data bus then returns to the high impedance state, bit 5 of port 2 is set high impedance again, the interrupt is enabled, and the subroutine returns. Table 2 shows the hex values of the command data required by the video generator to achieve the various display facilities.

These three subroutines are the only ones that would have to be used in any application of the display module. The rest of the program is determined by the application and the functions required of the

Constructional notes

The original was constructed on a half-Eurocard prototype wiring board. Apart from the usual considerations as to the placement of the decoupling capacitors no special precautions were taken with either the component or the wiring layouts. The only hardware problem met so far is that


the video generator i.c. sometimes does not power-up correctly. On the software side, I recently used different versions of the display generator - one which automatically displays the cursor when initially set to the text mode and one which does not. Both problems appear to stem from the use of pre-production prototype display generators, and I do not envisage these occurring with production i.cs.


Stand-alone viewdata decoder

The following notes are intended as a guide to those who wish to use the module to directly decode the 1200baud serial data arriving from a viewdata computer. I have not tried these modifications.

The first consideration is whether the module can be constructed and programmed to transmit 75baud data to the viewdata computer as well as receive the

WIRELESS WORLD MAY 1983





1200baud data. It is possible to connect a keyboard with a parallel ASCII output to the parallel port on the module, and use the data out line (port 2, bit 7) as the 75baud data line. The most significant bit of the parallel port could be used as a keyboard strobe (the strobe pulse width should be arranged to be less than the transmit time of one 75baud character, but longer than the transmit time of one 1200baud character, i.e. between about 10ms and 100ms. This ensures that the strobe will be recognised even if it occurs whilst a character is being received). The problem with this method is that if a character is received whilst one is being transmitted, the transmitted character will be corrupted because the processor will be interrupted by the incoming character. To ensure full duplex operation therefore, it

may be wiser to employ a separate uart to generate the 75baud signal. On the software side, the following changes would have to be made.

rather than 4800. - Change the serial transmit routine delays to send 75baud data (if port 1 is used to connect the keyboard). - Perform a parity check on the incoming data using the most significant bit and display the parity error character (7F hex) if an error occurs. - Change the command look-up table to

perform only the required viewdata cursor controls (such as back space, carriage return, clear screen, etc). - Set a flag on receipt of an ESC code.

- Change the software delays in the interrupt routine to decode 1200 baud data

- If the ESC flag is set convert the next received character (if it is between 40 hex and 60 hex) to a teletext control code (clear bit 7 of the character) and display it, or ignore it if it is not in the above range. The ESC flag is then cleared.

- On receipt of the ENQ character (05 hex) to send the required log-on data (which should be programmed into the 8748 rom).

To have enough program space to incorporate these changes would require the deletion of some of the editing facilities described in Table 1, such as scrolling, part clear, or dump.

A modem would of course be required in any stand-alone application of the display module to transmit/receive the correct f.s.k. signals. WAXA?

Digital filter design procedure

These examples of the design of a simple digital filter and, in contrast, that of a digital version of a fourth-order Butterworth filter, show how laborious mathematics may be simplified and the "recurrence formula" for the filter written without having to solve a fourth order equation.

Many digital filters can be designed simply on their own merits. But in the case of the digital equivalent of an analogue filter, such as the Butterworth filter, the situation is complicated by the need to use a bilinear transformation, resulting in laborious algebra. This can be largely avoided for a fourth-order filter by following this procedure, substituting cut-off and sampling frequency values, and by using the tabular form suggested.

The end product of filter design procedure is the recurrence formula in a form which can readily be entered into the computer or micro processor program that constitutes the filter. In addition it is desirable to plot the i ω frequency spectrum in terms of the sampling frequency to check that the filter has the desired characteristics.

Two starting points are considered:

where the z-transfer function and hence the z-plane diagram can be formulated from a comparatively simple requirement. The example described is the digital equivalent of a simple tuned circuit.

- where the z-transfer function and the z-plane diagram have to be derived from an analogue filter using a bilinear transformation. The example chosen is

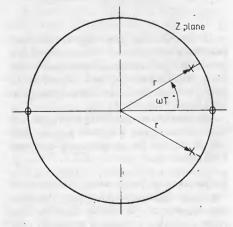


Fig. 1. Z-plane diagram of the digital equivalent of a tuned circuit. Angle represents the resonant frequency and is 1/12 of the sampling frequency, which is represented by one revolution round the unit circle.

by J. T. R. Sylvester Bradley

the digital equivalent of a Butterworth low-pass filter.

The two examples are worked in full. In the second example the algebra is laborious and unavoidable but some short cuts are

designed as an equivalent to an analogue filter, coefficients are generated which in most cases require sophisticated arithmetic in the microprocessor. It is often preferable to design a digital filter so that the coefficients can be kept as simple as thehardware requires. (In the Butterworth filter fractional coefficients with a required accuracy of 3 decimal places are unavoidable.)

suggested. It shows that if a digital filter is

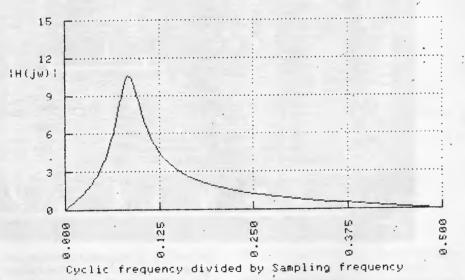


Fig. 2. Response $|H(j\omega)|$ of the filter in Fig. 1 is plotted against frequency divided by sampling frequency

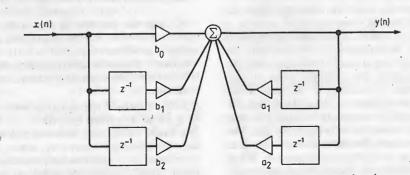


Fig. 3. Realization diagram shows how the microprocessor performs the signal processing. Boxes labelled z⁻¹ are delays of one clock pulse and the small triangles are multipliers (or dividers) by the coefficients shown. x(n) is the input sample at the instant "now" or "n", and y(n) is the output sample at the same instant.

www.americanradiohistory.com

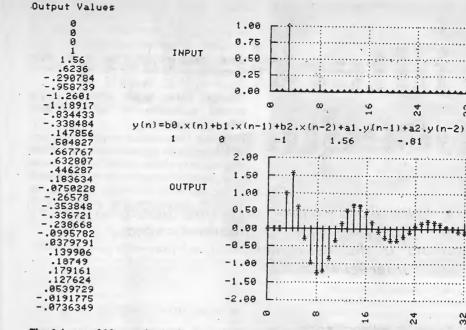


Fig. 4. Input of 32 samples is shown with the corresponding output as (a) a column of values on the left and (b) as a diagram, for the filter whose recurrence formula is shown between the input and output diagrams. A single pulse is shown as the input, resulting in a decaying oscillation at 1/12 of the sampling frequency.

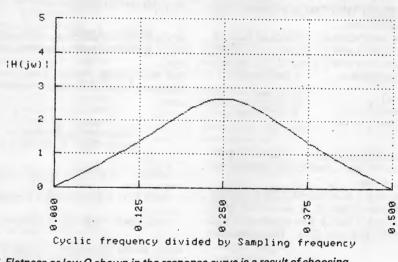


Fig. 7. Flatness or low Q shown in the response curve is a result of choosing very simple arithmetic.

Method

The process for the design of a digital filter is

- choose a suitable transfer function

- derive the recurrence formula from the transfer function

- write the recurrence formula into the program for the relevant hardware (computer or microprocessor) that will be used to make the filter.

Of these it is the choice of transfer function that causes difficulty. Often a z-plane diagram can be drawn as a step toward the choice of transfer function. In addition a $j \omega$ frequency spectrum is needed so that one can see whether the filter will meet the requirements of bandwidth and so on; this is derived from the z-plane diagram. In the first, simple case the design almost begins and ends with the z-plane equivalent of an analogue circuit, whereas in the second example, in which a digital version of But-

WIRELESS WORLD MAY 1983

terworth filter is designed, the z-plane diagram and frequency spectrum are derived from a Butterworth s-plane diagram involving a bilinear transformation, and the algebra is more involved.

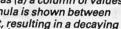
The recurrence formula is usefully illustrated as a realization diagram, shown for each example. Finally, in each case the operation of each filter is demonstrated by generating the impulse response using a desk-top computer and a simple Basic program to give input and output signal diagrams.

Design digital filter equivalent to a parallel tuned circuit

The tuned circuit will have one pole-pair only, at its resonant frequency, and we can assume zeros at zero frequency and at infinity. To be stable, the poles must lie within the unit circle on the z-plane. (In other words the analogue circuit must contain some resistance.) The position of the

76





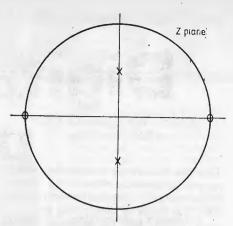


Fig. 5. Z-plane diagram has been chosen with very simple ratios to simplify arithmetic in the microprocessor.

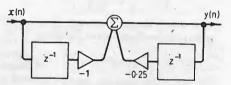


Fig. 6. Realization diagram only contains one multiplier with a coefficient of 1/4, so the arithmetic in the microprocessor is very simple.

poles is dictated by the resonant frequency in relation to the sampling frequency, and to the Q required.

Two examples are worked, one with pole positions chosen arbitrarily with the resonant frequency any value less than half the sampling frequency, and the other with pole positions chosen for arithmetic simplicity with a simple microprocessor in mind (e.g. the MMD1).

Step 1 - draw the z-plane diagram. Suppose the sampling frequency has already been chosen as $12 \times f_0$, where f_0 is the required resonant frequency of the tuned circuit. The digital filter is designed by locating a pole on the z-plane at an angle of 1/12 of a revolution, as one complete revolution of the z phasor represents the sampling frequency. There will automatically be another pole at an angle of $-\frac{1}{12}$ of a revolution, as the poles come in conjugate pairs. The radius of the poles (exp σ T) has been chosen arbitrarily as 0.9 to give an adequately peaky response, without instability. Two zeros are added, at zero frequency and at maximum frequency (1/2 the sampling frequency) to correspond with zeros at zero frequency and infinite frequency for the analogue circuit, Fig. 1. The jw spectrum or cyclic frequency response $|\dot{H}(j\omega)|$ is found directly from the z-plane diagram and is shown at Fig. 2.

Because the transfer function H(z) is zero when z=+1 or -1 (the zeros) and is infinite where z=r. exp j ωT (the poles), the transfer function can be written down directly as

$$H(z) = \frac{(z+1)(z-1)}{(z-r \exp j\omega T)(z-r \exp -j\omega T)}.$$

Step 2 - find the recurrence formula.

 $H(z) = \frac{Y(z)}{X(z)} = \frac{z^2 - 1}{z^2 - 2r z \cos \omega T + r^2}$

\therefore Y(z).z²-Y(z).2rzcos α T+Y(z).r² $=\mathbf{X}(\mathbf{z})\cdot\mathbf{z}^2-\mathbf{X}(\mathbf{z}).$

This can be directly transformed to the recurrence formula, since if the present output sample is y(n) then the next sample y(n+1) is found by multiplying by z (one clock pulse), and the previous sample y(n-1) by dividing by z. Thus

Y(z)	y(n)
Y(z) . z	y(n+1)
$Y(z) \cdot z^2$	y(n+2)
$\mathbf{Y}(\mathbf{z}) \cdot \mathbf{z}^{-1}$	y(n-1)

and so on. So the equation becomes

 $y(n+2)-2r.\cos\omega T.y(n+1)+r^2.y(n)$

=z(n+2)-x(n).

The present output sample y(n) in terms of present and previous input samples, x(n), x(n-1) etc can be found by dividing z^2 , and putting r=0.9 and $\omega T=30^{\circ}$ gives y(n)=

1.56.y(n-1) - 0.81.y(n-2) + x(n) - x(n-2).

The recurrence formula in this form can be used as the digital filter within a suitable program.

The general form of the recurrence formula for a second-order filter is

 $y(n)=b_0.x(n)+b_1.x(n-1)+b_2 \times$ $x(n-2)+a_1.a_1y(n-1)+a_2.y(n-2)$

Its realization diagram is shown in Fig. 3, and in this example the coefficients are

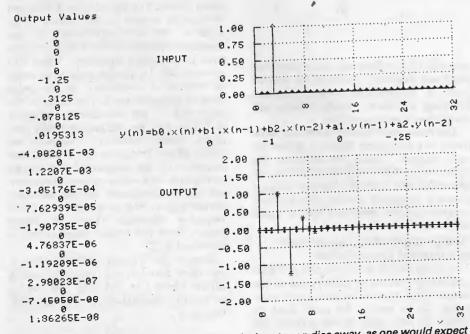


Fig. 8. Oscillation caused by the impulse at the input soon dies away, as one would expect from a low-Q circuit.



J. T. R. S. Bradley is currently principal lecturer and head of the telecommunications technology group in the School of Signals, Blandford Camp, a post he has held since 1975. Graduating from Corpus Christi College, Cambridge, he served in the Royal Corps of Signals from 1942 to 1966, when he retired (as a major) to become a lecturer at the School of Signals, then at Catterick Camp in Yorkshire.

x coefficients	y coefficients
$b_0 = 1$ $b_1 = 0$ $b_2 = -1$	$a_1 = 1.56$ $a_2 = -0.81$

The x-coefficients relate to the zero positions, while the y coefficients relate to the pole positions.

The output is of course a list of sample values, which has to be converted to an output signal with a d-to-a convertor and (usually) a low-pass filter. The values and output signal in sampled data form are shown at Fig. 4 for a single unit input, and is the impulse response of the filter. As expected, the output oscillates at 1/12 of the sampling frequency and decays exponentially.

Design filter with simple arithmetic suitable for a primitive microprocessor

Sampling frequency, resonant frequency, and damping factor must be chosen so that they relate by simple ratios. In this case the pole positions are chosen so that they are at 1/2 the maximum frequency (i.e. at an angle of 90 degrees) and at a radius of 1/2, Fig. 5. The poles are at +j0.5 and -j0.5, the zeros are at +1 and -1.

$$H(z) = \frac{z^2 - 1}{z^2 - 2r^2 z \cdot \cos(\omega T)}$$

as before but r=0.5 and $\cos\omega T=\cos 90^{\circ}=0$

$$H(z) = \frac{z^2 - 1}{z^2 + .25}$$

Alternatively this could be found by describing the transfer function in terms of the poles and zeros as follows:

 $H(z) = \frac{\text{position of zeros}}{\text{position of poles}} = \frac{(z+1)(z-1)}{(z+j0.5)(z-j0.5)}$

and multiplying it out. The recurrence

$$H(z) = \frac{Y(z)}{X(z)} = \frac{z^2 - 1}{z^2 + 0.25}$$

tion:

formula is obtained from the transfer func-

 \therefore Y(z).z²+0.25Y(z)=X(z).z²-X(z)

 $(x_{n+2}) + 0.25y(n) = x(n+2) - x(n)$

y(n) = x(n) - x(n-2) - 0.25y(n-2).

Fig. 6 shows the realization diagram, Fig. 7 the spectrum and Fig. 8 the impulse response. The filter was designed with the very simple arithmetic of a primitive microprocessor in mind, limiting the processes to addition, subtraction and multiplication or division by two only. The result is a response curve which is too flat, Fig. 7. Of course a sharper response can be obtained with only a modest improvement in the arithmetic, as in the first example in which the coefficients are 1.56 and -0.81.

To be concluded with fourth-order Butterworth filter design.



P

POWER ANALYSIS

Three displays are available on the 636 multifunction power analyser. The first two display voltage and current but the third shows a function selected from a push-button panel. The selected function may be watts, watthours, vars, varhours, volt-ams, power factor, phase angle and frequency.

The resolution of the instrument is 0.01% of full scale with an error of $\pm 0.05\%$ of full scale. It will give true r.m.s. readings of sinusoidal or distorted waveforms at a frequency range of 40 to 400Hz.

Voltage and current inputs are fully isolated with voltage ranges from 15 to 600V in six ranges with five significant figures; current is measured in nine ranges from 25mA to 55A.

A wide range of applications are possible with the instrument. They include calibration standards for meters and transducers; measurement of losses in transformers, inductors and motors; non-destructive testing of soft magnetic materials; power factor measurement in reactive loads; measuring phase; checking linefrequency stability; measuring the efficiency of lighting and heating circuits. Wessex Electronics Ltd. 114-116 North Street, Downend, Bristol BS16 5SE. WW301

LIGHTNING ARRESTED

According to many sources, lightning strikes can generate up to 200A of surge current lasting for, typically 5us to 1ms, in an overhead line. The SA series of surge arrestors form Telematic are capable of withstanding 5kA peaks for over 10ms. While this is happening at the 'line' side of the arrestor, the 'safe' end remains at predetermined levels, safe for semiconductor circuitry. In the event of a surge greater than the design of the device, a 'fail-safe' mechanism will short circuit the input and isolate any series elements.

Thus modems, duplexers, twowire transmitters, control loops, exchanges and all data transmission



tory com

4956

British Telecom equipment. Physically small, 168mm long, the arrestor is bolted to an earthed busbar by a single bolt. Several arrestors can be mounted together and for outdoor use, weatherproof boxes are available. Telematic Ltd. 49 Hazelwood Drive, St Albans, Herts AL4 OUP. WW302

TAPE NOISE REDUCTION

A tape compatibility unit, the TCU 3000a, is the first product of a new British company, Tardis Ltd. It claims to eliminate tape hiss entirely. The circuit is a two-to-one compander using an averaging system with treble pre- and deemphasis. It is based around the Signetics NE570N dual compander chip, which can be switched to

encode or decode. High-frequency noise pumping, which is a problem with most compansion systems, is minimized by boosting the components of the signal above 2kHz by 12dB prior to encoding. Low-frequency pumping is reduced by a -12dB attenuation filter in series with the variable gain cell

Tape saturation is avoided both by the two-to-one compansion system and by the introduction of a bandpass filter.

The performance figures claimed for the machine include a 40dB noise reduction, total harmonic distortion of 0.1% over the whole

encode/decode cycle with a frequence response level between 30Hz and 30kHz. The dynamic range is claimed to be doubled.

The unit is connected between an amplifier and a tape recorder by phono plugs and it is not suitable for DIN level machines. It may only be used in one direction at a time either record or replay - and so may not be used in a monitor mode for, say, a three-head recorder. The manufacturers have said that a twoway unit is to be made. Input from the amplifier is preset through a hole in the back of the case and once set does not need to be adjusted further.

www.americanradiohis





In the other direction there is no input control for the level from the tane deck, so it is necessary to use a deck with an output level control. Input and output levels are indicated on two p.p.ms, one for each channel. After the input level is set the only controls used are three push buttons on the front panel: power switch, record or replay and unit switched in or out. This last control by-passes the unit so that the amplifier is connected directly to the tape deck.

Auditioning a pre-production unit, we found that the unit worked very well on music with no audible background noise at all. Some pumping was discernible on speech which was not evident as noise as much as a peculiar change in perspective between presence or absence of sound. The unit costs £149.50 inclusive and is available from the manufacturer, Tardis Ltd. Unit 3, Sunningdale Road, South Park Industrial Estate, Scunthorpe, South Humberside. WW303

MULTI-WAVE GENERATOR

A number of user-defined waveforms may be stored in the memory of the waveform generator from 3D. Function generators can normally supply square, sinusoidal, triangular or other regular waveforms but if any special function is required, it may take much adaptation of filters and shaping circuitry to get the required form. This generator interfaces with a microcomputer which can store up to 32 different waveforms. The frequency can be easily controlled up to 500kHz., with an output voltage of up to 10V r.m.s. and frequency sweeps, amplitude or frequency modulation are possible. A number of standard waveforms; sine, triangular, square, pulse etc. are already programmed into the generator's internal rom; others can be programmed and stored in eprom if they are to be used regularly. Applications cited by the

manufacturer include component testing, vibration testing and the

testing of the reaction to stimulus of muscles and nerve tissue subject to the influence of various medicines. The generator is one of a series of Inlab modules and shares the same interface system which can be connected to a wide range of microcomputers through the IEEE 488 instrumentation bus, or may be configured to work with many others. Digital Design and Development, 18-19 Warren Street, London W1P 5DB WW304

UV FOR P.C.Bs

An exposure unit for photosensitive coated copper boards or labels from Electronic Assistance includes four 15V actinic u.v. fluorescent tubes controlled by a precision timer. The UV-800 has an exposure area of 800cm² and boards are clamped against the exposure window by a flame-retardant foam pressure pad in



the lid. A microswitch prevents u.v. emission reaching the operator when the lid is raised. The exposure unit costs £85 (+ v.a.t.) and there is a smaller unit, UV-300, without the timer but with the same safety features, for £35 (+ v.a.t.). Electronic Assitance Ltd, Unit 1. Brunberth Industrial Estate, Rhayader, Powys LD6 5EN.

WW305

LCDs WORK IN THE COLD

Operating temperatures of -45° up to +85°C are claimed for the Survivor range of liquid crystal displays. At the lowest temperature there is a response time of 1.1s. The l.c.ds are sealed with contact protection to allow the displays to work in 95% relative humidity and are also protected against shock and vibration to make them suitable for all sorts of hostile environments. Manufactured in Canada by Data Images Inc, they are available in the UK through Antech Electronics Ltd, Grenfell Place, Maidenhead, Berks SL6 1HL WW306

NEW PRODUCTS

UNINTERRUPTABLE SWITCH-MODE POWER


Pmos high-speed switching transistors are used in a range of 125W power units, the SMM series from Elba Electric GMBH. Several models are available with up to five isolated outputs. One output may be used to charge a 24V battery, which can take over the power supply in the event of a mains failure.

Inputs may be 115 or 230V alternating or 24V direct. Outputs offered are 5V at 20A, 5 to 18V at 3A, -5 to -15V at 1A, 12 to 24V at 2.5A and 24 to 27.5V at 1A for battery charging. Outputs are short circuit protected. All this fits into a space $300 \times 125 \times 75$ mm. The units comply with standard safety regulations and are available in the UK through Dome Electronics, 1A Junction Road, Andover, Hants. WW307

FORTH COMPUTER ON A BOARD

Designed for system control applications, the TDS 900 is based on the Hitachi HD6301P 8/16-bit microprocessor and has an on-board Forth interpreter. Fitting on a standard Eurocard, the TDS900 is provided with 10K of ram and 8K of rom. Either or both of these can be easily extended by the addition of TDS940 extension cards to give 160K-bytes of ram or 640K-bytes of rom. An RS232C connector is incorporated and can be connected to a v.d.u. and to an eprom programmer.

The computer is intended chiefly for installing into equipment and a typical development cycle is to programme the computer using a v.d.u. with the full-screen editor



included in the on-board software. The program is entered in Forth, which is then compiled into the Forth dictionary format. The program may be run and tested (debugging is inherent in the Forth language) and then output to a prom programmer. The eprom may then be plugged in to the computer which thus becomes dedicated to that task. Even when it is installed in the equipment, the computer can be connected to a v.d.u. and its operation may be monitored and corrected if necessary.

A large variety of input/output interfaces may be connected to the computer including a-to-d or d-to-a converters, control signals to triacs or other switches, printers, keyboards, or displays.

Standard Fig-Forth language is used with additional commands for the screen editor and for some functions, for example timing. Any function not included can, of course, be added by the user.

One application developed by the manufacturer was a sound-operated switch which could be used by the severely handicapped to operate up to ten appliances such as switching on or off lighting, the tv, radio, etc. or for summoning assistance.

The computer is produced in different versions: cmos for batterypowered operation or the cheaper nchannel version: there are also lower cost versions with less ram. The full memory cmos model costs £179.95 for one-off, less for quantity orders. Triangle Digital Services Ltd, 23


Campus Road, London E17 8PG. WW308



p.c.b. can have the flat cable inserted with no force. The housing is then pushed down to effect the connection. No special tools or cable preparation are necessary with the Snap-mate connectors and the cables may be easily released by lifting the housing. Connectors are available for 2, 3, 4, 5 and 6-conductor cables. The gas-tight high-pressure contact principle used in the terminals is claimed to offer as reliable connections as in gold-plated contacts while using the lower cost tin alloy plating. Burndy Ltd, Connector House, Colney Street, St Albans, Herts AL2 2ED. WW309

Connectors which are soldered to a

If you would like more information on any of the items featured here, enter the appropriate WW reference number(s) on the mauve reply-paid card.



WW309

D.C. TO D.C.

WW311

The first of a series of d.c.-to-d.c.

power in both regulated and

unregulated versions. Output

derived from models with input


voltages nominally of 5, 12, 24, 28

and 48V. The makers claim that the

converters are thick-film hybrids in

24-pin d.i.ps with up to 4W of output

voltages of 5, 12, 15, -12 and -15V are



EDUCATIONAL KIT

Thirty-one different experiments and applications are possible with the experimental electronics kit from Cambion. Two years of planning have gone into the development of the kit which comes complete with teacher's notes and a series of worksheets. The electronic components plug into a breadboard and may be re-used in different configurations.

Designed for use in schools, the kit **WW311**



the reliability and provides twice as component versions of a similar size. Powerline Electronics Ltd, 5 Nimrod WW310

is equally useful in industrial schemes for training apprentices. It costs just under £30 from Cambion Electronics Products Division, Midland Ross Corporation, Cambion Works, Castleton, Sheffield S30





Superior finish with space and panel for £5 small amplifier. Board is cut for B.S.R. 18¾in.×14¼in.×4in. Black/chrome facia trim: Also with boards cut out for Garrard £3. Tinted plastic cover £5 TINTED DI ASTIC COVERC

1111120120110000	VLING .		FUSLE
171/8×131/8×31/4in	£5	181/4×121/2×3in.	f
171/4×93/8×31/2in.	£3	143/8×121/2×27/8i	n. £
161/2×15×41/2in.	£5	165/8×13×4in.	
17×121/8×31/2in.	£5	141/2×131/8×23/4i	n. 🖡
225/8×137/8×3in.	£5	171/4×133/4×41/8i	
211/2×141/4×21/2in.	£5	21×137/8×41/sin.	
233/4×14×37/8in.	£5	303/4×133/8×31/4i	
THE "INSTANT" BUL			Post 95
Suitable for cassette	s and a	Il sizes of tape	_
reels. AC mains 200/	250V.	Hand held size	0.0
with switch and lead	(120 vo	It to order).	Sec.
Will also demagnetis			- HERELON

and computer tapes. Head Demagnetiser only £5.

BATTERY ELIMINATOR MAINS to 9 VOLT D.C.

DRILL SPEED CONTROLLER/LIGHT DIMMER KIT. Easy build kit. Controls up to 480 watts AC mains, £3. PP 65p. DE LUXE MODEL READY.BUILT 800 watts. Front plate

EMI 131/2x8in. LOUDSPEAKERS

POTENTIOMETERS Carbon Track 5kΩ to 2MΩ. LOG or LIN. L/S 50p. DP 90p. Stereo L/S £1.10. DP £1.30. Edge Pot 5K. SP 45p.

WIRELESS WORLD MAY 1983

12/0.



WW-038 FOR FURTHER DETAILS

WIRELESS WORLD MAY 1983

www.americanradiohistory.com

WIRELESS WORLD MAY 1983

82

Pye AC power supply unit AC25PU, specially designed for use with the Europa series mobiles, power output 13.2 volt 5 amp. New condition. £45 each plus £5 p.p. plus

Oscilloscope Type CT436, valved, DC to 6 MHz th. £50 plus VAT.

Mains isolating transformer, 500VA 240V input, 240V C.T. output, housed in metal box. £15 each plus £6 p.p. plus VAT.

Mains isolating transformer, 240V tapped input, 240V 3 amp, plus 12V 0.5 amp output. £20 each plus £6 p.p. plus VAT.

VAI. Advance Volstat transformers, type CVN200/5, input 24 or 28V DC via inverter, output 220 or 240V RMS 150 watt, 50Hz. £10 each plus £4 p.p. plus VAT.

Marconi AM/FM signal generator, type TF995A/3/S (CT402), 1.5-220 MHz, good condition with copy of service manual. **595 each plus £15 p.p. plus VAT**. Airmec millivolt meter, Type 301. **550 plus £2 p.p. plus**

Advance signal generator Type C2. £25 plus £5 p.p. plus VAT. Airmec modulation meter, Type 210. £75 plus £5 p.p. plus

VAT. Marconi HF Spectrum analyser, Type OA1094A/S 0-30 MHz. £100 plus VAT (buyer collects). Eddystone receiver, Type 770U 144-500 MHz. £155 plus £5 p.p. plus VAT.

P.p. plus VAT. Servomex AC voltage stabiliser, type AC2, 240V @ 9 amp. **£45** each plus £15 p.p. plus VAT. Servomex AC voltage stabiliser, type AC7, 240V @ 20 amp. £75 each plus £15 p.p. plus VAT. Samwell & Hutton T.V. Wobbulator, type 78M, 16-230 MHz, £35 each plus £15 p.p. plus VAT. Rhode & Schwarz power signal generator 0.1 to 30 MHz, Type BN41001. £50 plus £10 p.p. plus VAT. Rhode & Schwarz wide band signal generator 10 Hz to 10 MHz, Type BN40861. £50 plus VAT. Rhode & Schwarz sweep signal generator, 50 KHz to 12 MHz, Type BN4242/2. £50 plus VAT.

Meguro signal generator, type MSG-230E, 16 KHz-50 MHz, £130 plus £10 p.p. plus VAT.

MHz, £130 plus £10 p.p. plus VAT. Rhode & Schwarz Polyskop Type SWOB BN4244, 0.5 MHz to 400 MHz. £150 plus VAT. Computer-grade electrolytic capacitors, screw terminals, 25,000mfd., 33 volts, brand new. £1 each plus 50p p.p. plus VAT.

pus VA1. 60 amp alternator and general noise filters for use in vehicles. £1 each plus 50p p.p. plus VAT. Modern telephones, type 746, with dials, colour grey, used but good condition. £8 plus £1 p.p. plus VAT. Cigar lighter plug with lead. £1 each plus 30p p.p. plus VAT.

IC test clips, 28-way and 40-way, gold plated. £2 each plus 30p p.p. plus VAT. Equipment wice clips

30p p.p. plus VAT. Equipment wire, size 7/0.2mm, colour yellow, 500-metre reels. £4 plus £1 p.p. plus VAT. Scotch video tape, 1" × 10" (25.40mm × 910mm), brand new. £5 each plus £2 p.p. plus VAT. Power units, 70 volt @ 8 amp, 20 volt @ 3 amp. Brand new but no details. £20 each plus £8 p.p. plus VAT. Beryllium block mounts for CCS1 valves, etc. £10 each plus £1 p.p. plus VAT.

B. BAMBER ELECTRONICS GOVERNMENT AND MANUFACTURERS' SURPLUS

ELECTRONIC COMPONENTS TELECOMMUNICATION EQUIPMENT TEST GEAR



WW - 065 FOR FURTHER DETAILS

PRACTICALLY ALL THE PARTS FOR WIRELESS

and Computing, Electronics, Audio & Video Enthusiasts too!!

The Spring '83 catalogue continues to expand to meet the needs of the electronics user - from the novice enthusiast to the professional aerospace designer.

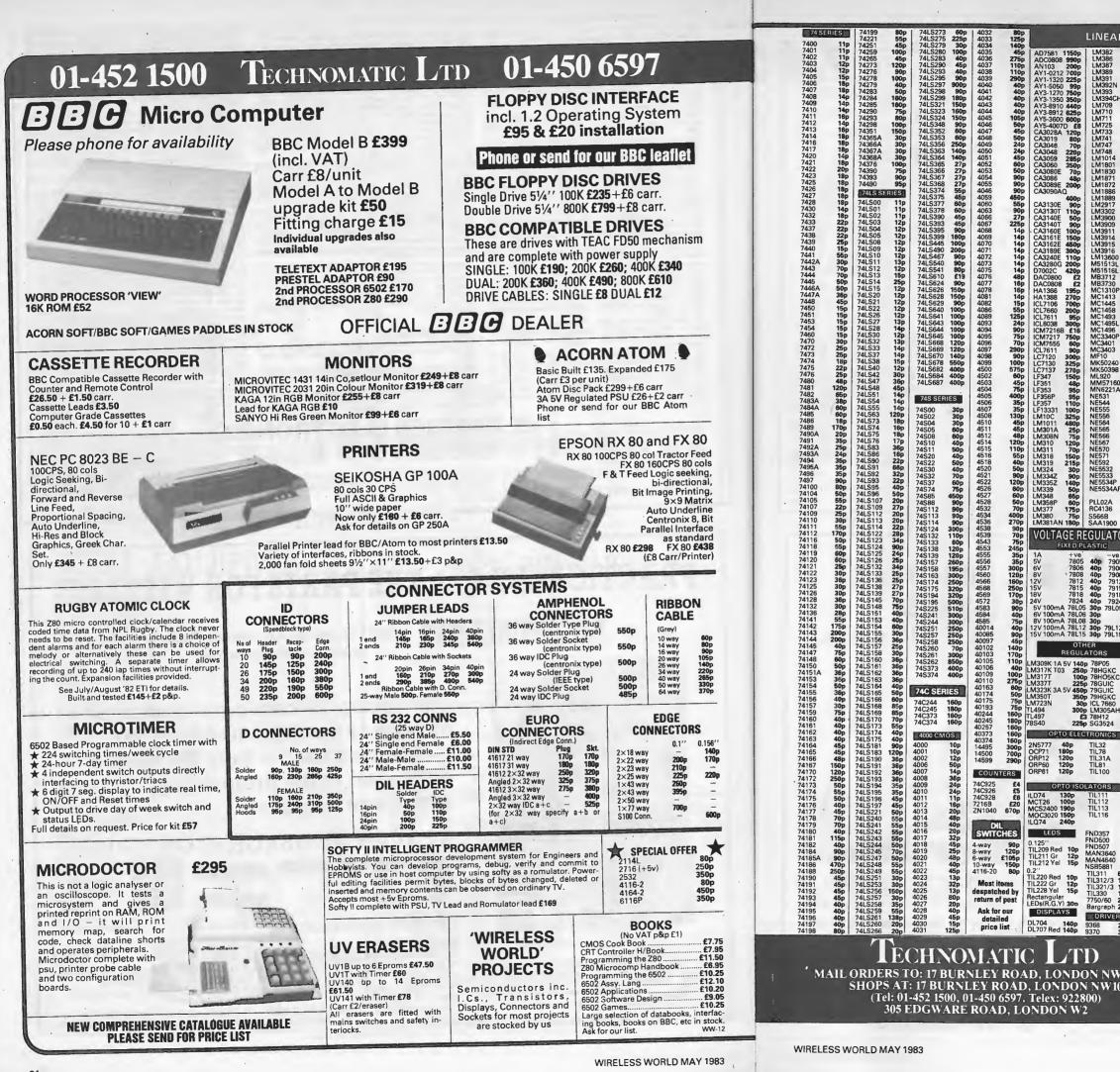


order Orders submitted using Ambit Stock

Codes will be processed first Orders for in-stock items processed

same dav Hours - (consumer sales) 8am-7pm Mon-Sat: (Industrial) 8am-6pm (Mon-Fri)

WW - 057 FOR FURTHER DETAILS



www.americanradiohistory.com

| -

 | | - | - |

 | | - | |
 | | - |
 | |

--|---|--|---
--
--	---	--
--	---	---
ARIC		

 | | | |

 | MPUT | - | - | and the second division of the second divisio
 | | | MODULA
6MHz UH | IF |
| 2 120p
6 90p
7 120p

 | SAD1024
SFF96364
SN76131 | 800p
125p | CP
1802CE | 650p

 | 8288
8755
9902 | £11
£16
£3 | CR | OLLER
 | 81LS95/9
81LS97/9
88LS120 | 98 80p
350p | 8MHz UH
 | 3750 |
| 9 95p
1 150p
2N 60p

 | SN76477
SN76488
SN76660 | 450p
450p
120p | 2650A
6502
6502A | £12
350p
500p

 | TMS450
TMS992
Z80P10 | 8 £30
250p | CRT654
CRT502
CRT503 | 7 £18
 | 9602
9637AP
ZN425E- | 220p
160p
8 350p | CRYST
 | ALS |
| 3 100p
4CH 300p
36p

 | SN87489
SN76495
SP8515 | 400p
400p
750p | 6800
6802
6805E2L | 225p
250p
£18

 | 280AP10
280CTC
280ACT | 250p | EF9365
EF9366
MC6845 | £45
£45
 | ZN426E-
ZN427E
ZN428E- | £6 | 32.768KI
100KHz
 | 100p
250p |
| 50p
70p
300p

 | TA7120
TA7130
TA7204 | 150p
160p
200p | 6809
68B09
6809E | 650p
£12
£12

 | Z80ADA
Z80ADN | 700p | MC6845
MC6847 | SP £12
650p
 | DIS | С | 200KHz
Freq in N
1.0
 | 290p |
| 60p
1 18p

 | TA7205
TA7222 | 90p
150p | 8035
8039 | 350p
300p

 | Z80SI 0/ | 1/2 £9 | SFF963
TMS99
TMS992 | 18 £60
27 £18
 | CONT
IC: | | 1.008
1.8432
2.00
 | 275p
210p
225p |
| 70p
35p
4 150p

 | TA7310
TBA6418)
TBA800 | 80p | 8080A
8085A
8088 | 250p
350p
£18

 | 2101-4A | 400p | TMS992
TMS992 |
 | 8271
8272 | £26
£20 | 2.45760
2.5
 | 210p
250p
250p |
| 1 300p
30 250p
1 450p

 | TBA810
TBA820
TBA920 | 100p
80p
200p | 8748
INS8060
TMS160 | 1800p
£11
1 £12

 | 2102-3L
2107B
2111A | 120p
500p
300p | INTER |
 | FD1771
FD1791
FD1793 | £20
£22
£23 | 2.662
3.276
3.5795
 | 150p |
| 2 450p
6 700p
9 350p

 | TBA950
TC9109
TCA210 | 225p
900p
350p | TMS998
TMS999
Z8 | 0 £20

 | 21.12-A
2114-2L
2147 | 300p
100p
450p | AD558C
AD561J | -
 | FD1795
FD1797
FD2793 | £28
£28
£42 | 3.686
4.00
4.194
 | 300p
150p
200p |
| 7 200p
12 75p
10 50p

 | TCA220
TCA270
TCA940 | 350p
350p
175p | Z80
Z80A
Z80B | 250p
320p

 | 4027-3
4116-15
4116-20 | 300p
120p
90p | AD7581
AM25S1
AM25LS | 1150p
0 350p
 | FD2797
WD1691 | £42
£15
550p | 4.43
4.608
4.915
 | 110p
250p
250p |
| 9 85p
1 125p
4 200p

 | TCA965 | 120p | SUPP | _

 | 4118-3
4164-2 | 450p
400p | AM26LS | £2
 | WD2143
CHARA | | 5.0
5.068
6.0
 | 175p
£2
150p |
| 5 200p
6 225p

 | TDA1010
TDA1022 | 200p | DEVIC | CES

 | 4816AP-
5101
5516 | 300p
750p | AM26LS | 125p
 | GENERA | | 6.144
7.0
7.168
 | 150p
150p
175p |
| 00 110p
3L 230p
6L 500p

 | TDA2003 | 120p
300p
325p | 3242
3245
6520 | 800p
450p
280p

 | 6116-3
6116LP-
6514-45 | 200p | D7002
DAC80
DM8131 | 480p
£28
275p
 | RO3-251:
U.C.
L.C. | 750p
700p | 8.00
8.86
 | 175p
175p |
| 2 200p
0 400p
0P 150p

 | TDA2006
TDA2020
TLO64 | 350p
320p
100p | 6522
6522A
6532 | 350p
550p
550p

 | 6810
74S189
74S201 | 120p
150p
350p | DP8304
DS3691
DS8830 | 250p
300p
140p
 | DM86564
MC66760
SN74S26 | £12 | 10.00
10.5
10.7
 | 175p
250p
150p |
| 3 75p
5 250p
8 36p

 | TL071/81
TL072/82
TL074 | 25p
45p
100p | 6551
6821
68B21 | 650p
100p
220p

 | 74S289
93415
93425 | 150p
600p
600p | DS8831
DS8832
DS8833 | 140p
250p
225p
 | KEYBO | £10 | 12.00
14.318
14.756
 | 150p
175p
250p |
| 3 100p
5L 350p
6 70p

 | TL083
TL084
TL094 | 75p
90p
200p | 6829 9
6840
68840 | £12.50
375p
600p

 | ROM | - | DS8836
DS8838
LF13201 | 150p
225p
450p
 | ENCO | | 15.00
16.00
17.7
 | 200p
200p
200p |
| OP 120p
1 50p
3 75p

 | TL170 | 50p
70p
1200p | 6850
68850
6852 | 110p
220p
250p

 | PRO | Ms | MC1488
MC1489
MC3418 | 55p
55p
 | AY5-2370
74C922
74C923N | 500p | 18.00
18.432
19.968
 | 200p
150p
150p |
| 250p
40 900p
98 700p

 | UA1003-3 | 935p
150p | 6854
68B54
6875 | 700p
600p

 | 74S188
74S287
74S288 | 325p
350p
225p | MC3446
MC3480
MC3486 | 950p
250p
850p
 | BAUDR | ATE | 20.00
24.00
26.690
 | 200p
£2
150p |
| 800p
160 620p

 | ULN2003A | 75p | 8154
8155
8156 | 570p
950p
350p

 | 74S387
74S471
74S473 | 325p
650p
850p | MC3487
MC4024 | 500p
300p
325p
 | GENERA
MC14411
COM8116 | 700p | 27.145
38.6667
48.0
 | 200p
175p
175p |
| 140p
150p

 | ULN2802
ULN2804 | 290p
200p
150p | 8205
8212 | 350p
225p
110p

 | 74S474
74S570
74S571 | 650p
650p
650p | MC4044
MC1441
MC1441 | 2 750p
 | 4702B | 750p | 55.5
116
 | 400p
300p |
| 16p
45p
420p

 | UPC592H | 275p
200p
£3 | 8216
8224
8226 | 100p
110p
250p

 | 74\$573 | 950p | 75107
75110/12
75114/15 |
 | UAR
AY-3-101 | 5P | 145.80
REAL
 | |
| 120p
155p
140p

 | XR2207 | 300p
375p | 8228
8243
8250 | 270p
280p
850p

 | EPR0
2516(+5 | v) | 75121/22
75150P
75154 | 2 140p
120p
140p
 | AY-5-101 | 300p | CLO
MK3805
MM5817
 | ETBA |
| 410p
400p
60p

 | XR2211
XR2216 | 575p
675p
120p | 8251
8253
8255 | 250p
390p
250p

 | 2532
2532-30 | 250p
375p
700p | 75182
75365
75451/2 | 90p
150p
72p
 | COM8017
IM6402
TR1602 | 300p
450p
300p | MSM583
 | 2500p |
| 2 130p
3 140p
4P 110p

 | ZN134
ZN414 | £23
80p
180p | 8256
8257
8259 | £36
400p
400p

 | 2564
2708
2716(+5) | £8
250p | 75453/4
75491/2
8T26 | 72p
65p
120p
 | ZIFSK | | DECO
 | DER |
| 120p

 | ZN423E
ZN424E | 130p
130p
350p | 8271
8279
8284 | £36
440p
350p

 | 2764-25
TMS2716 | 250p
£5 | 8T28
8T95/96
8T97/98 | 120p
90p
90p
 | (TEX TOO
24 pin
28 pin | 600p
800p | SAA5020
SAA5030
SAA5041
 | 700p
£16 |
| 60p

 | ZN426E | 300p | OLOT | ocop

 | 1 Halozy is | | 1013/130 | Joh
 | 40 pin | £10 | SAA5050
 | 900p |
| 225p

 | | 590p | LOW | PROFI

 | LE SOCK | ETS B | | WI
 | | PSOC | KETS B
 | Y TI |
| 00 £16

 | ZN428E
ZN1034E
ZN1040E | 590p
410p
200p
670p | 8 pin | 9p 1

 | LE SOCK | 24 pin
28 pin | 24p
26p | 8 pin
 | 25p 18 1 | in 50 | p 24 pin
 | 70p |
| TORS

 | ZN428E
ZN1034E
ZN1040E
ZNA234 | 590p
410p
200p
670p
850p | 8 pin
14 pin 1
16 pin 1
BFX29 | 9p 1
0p 2
1p 2
40p

 | 8 pin 16p
0 pin 18p
2 pin 22p
TIP33C | 24 pin
28 pin
40 pin | 24p
26p | 8 pin
14 pin
16 pin
250p
 | | pin 50
pin 60
pin 65 | p 24 pin
p 28 pin
ip 40 pin
 | 70p
80p
100p |
| V8
905 45p
906 45p
908 45p

 | ZN428E
ZN1034E
ZN1040E
ZNA234
TRANSIST(
AD161/2 | 590p
410p
200p
670p
850p | 8 pin
14 pin 1
16 pin 1 | 9p 1
0p 2
1p 2
40p
27p
40p

 | 8 pin 16p
0 pin 18p
2 pin 22p
TIP33C
TIP34A
TIP34A
TIP35A | 24 pin
28 pin
40 pin
80 p
90 p
120 p
120 p | 24p
26p
30p
ZN3584
2N3643/
2N3702/ | 8 pin
14 pin
16 pin
250p
4 48p
3 10p
 | 25p 18 p
35p 20 p
40p 22 p | oin 50
oin 60
oin 65 | p 24 pin
p 28 pin
 | 70p
80p
100p |
| 00 £16
TORS
9905 45p
9906 45p
9908 45p
9908 45p
912 45p
915 45p
918 45p

 | ZN428E
ZN1034E
ZN1040E
ZNA234
TRANSIST(
AD161/2
BC107/8
BC109C
BC117 | 590p
410p
200p
670p
850p
DRS
45p
13p
14p
20p | 8 pin
14 pin
16 pin
16 pin
17
16 pin
17
16 pin
17
16 pin
17
17
16 pin
17
16 pin
17
17
16 pin
17
17
17
17
17
17
17
17
17
17 | 9p 1
0p 2
1p 2
40p
27p
40p
27p
27p
180p
24p

 | 8 pin 16p
0 pin 18p
2 pin 22p
TIP33C
TIP34A
TIP34C
TIP35C
TIP35C
TIP36A
TIP36C | 24 pin
28 pin
40 pin
80p
90p | 24p
26p
30p
ZN3584
2N3584 | 8 pin
14 pin
16 pin
250p
4 48p
3 10p
5 10p
7 10p
10p
200p
 | 25p 18 g
35p 20 g
40p 22 g
40p73 | pin 50
pin 60
pin 65 | 24 pin
28 pin
40 pin
TRIA
PLAS
3A 400V
6A 400V
 | 70p
80p
100p
CS
TIC
60p
70p |
| ve
905 45p
906 45p
912 45p
915 45p
915 45p
918 45p
918 45p

 | ZN428E
ZN1034E :
ZN1040E i
ZNA234
TRANSIST(
AD161/2
BC107/8
BC109C
BC117
BC147/8
BC149 | 590p
410p
200p
670p
850p
0RS
45p
13p
14p
90
90
90
90
90
90
90
90
90
90
90
90
90 | 8 pin 1
14 pin 1
16 pin 1
16 pin 1
BFX29
BFX30
BFX84/5
BFX88
BFX89
BFX89
BFY50
BFY51/2
BFY56 | 9p 1
0p 2
1p 2
40p
27p
40p
27p
27p
180p
24p

 | 8 pin 16p
0 pin 18p
2 pin 22p
TIP33C
TIP34A
TIP35A
TIP35C
TIP35A
TIP36A
TIP36C
TIP41A
TIP41A | 24 pin
28 pin
40 pin
90p
120p
120p
140p
140p
150p
550p | 24p
26p
30p
ZN3584
2N3643/
2N3704/
2N3706/
2N3706
2N3708
2N3773
2N3819
2N3820 | 8 pin
14 pin
16 pin
250p
4 48p
3 10p
5 10p
5 10p
7 10p
200p
20p
20p
30n
 | 25p 18 g
35p 20 g
40p 22 g
40p73 | pin 50
pin 60
pin 65 | 24 pin
28 pin
40 pin
TRIA
PLAS
3A 400V
6A 400V
6A 400V
8A 400V
8A 500V
 | 70p
80p
100p
CS
TIC
60p
70p
88p
75p
95p |
| ve ve 9005 45p 9006 45p 9008 45p 9012 45p 912 45p 915 45p 915 45p 915 45p 915 45p 915 45p 914 45p 105 45p 104 45p

 | ZN428E
ZN1034E
ZN1040E
ZNA234
TRANSIST(
AD161/2
BC107/8
BC109C
BC117
BC147/8
BC159
BC159
BC169C | 590p
410p
200p
670p
850p
0RS
45p
13p
14p
20p
9p
10p
10p
11p
12p | 8 pin 1
14 pin 1
16 pin 1
16 pin 1
BFX30
BFX84/5
BFX86/7
BFX88
BFX89
BFY50
BFY50
BFY51/2
BFY56
BFY90
BRY39
BSX19/20 | 9p 1
0p 2
1p 2
40p
27p
27p
27p
27p
27p
27p
24p
24p
24p
33p
80p

 | 8 pin 16p
0 pin 18p
2 pin 22p
TIP33C
TIP34A
TIP34C
TIP35A
TIP35C
TIP36A
TIP36C
TIP36A
TIP41A
TIP41C
TIP42A
TIP42A | 24 pin
28 pin
40 pin
80 p
90 p
120 p
120 p
120 p
120 p
120 p
120 p
120 p
150 p
55 p
60 p
65 p
160 p | 24p
26p
30p
2N3584
2N3643/
2N3702/
2N3706/
2N3706/
2N3708
2N3773
2N3820
2N3823
2N3823
2N3866
2N3902 | 8 pin
14 pin
16 pin
250p
4 48p
3 10p
5 10p
7 10p
200p
200p
200p
40p
30p
90p
700p
 | 25p 18 g
35p 20 g
40p 22 g
40p73 | oin 50
oin 60
oin 65
75p
100p | 24 pin
28 pin
28 pin
40 pin
TRIA
PLAS
3A 400V
6A 400V
6A 400V
8A 400V
8A 500V
12A 400V
12A 400V
12A 400V
16A 400V
 | 70p
80p
100p
CS
TIC
60p
70p
88p
75p
95p
/ 85p
/ 105p |
| 00 £16
TORS
905 45p
906 45p
908 45p
908 45p
912 45p
913 45p
914 45p
915 45p
915 45p
1.12 60p
L15 60p

 | ZN428E
ZN1034E
ZN1040E
ZNA234
TRANSIST(
AD161/2
BC107/8
BC107/8
BC169C
BC17/8
BC159
BC169C
BC17/8
BC159
BC169C
BC177/8
BC177/8 | 590p
410p
200p
850p
850p
13p
13p
14p
20p
9p
10p
10p
11p
12p
12p
17p | 8 pin 1
14 pin 1
16 pin 1
8FX29
8FX30
8FX84/5
8FX84
8FX88
8FX50
8FY50
8FY50
8FY50
8FY50
8FY50
8FY50
8FY50
8FY50
8FY50
8FY50
8FY50
8FY50
8FY50
8FY50
8FY50
8FY50
8FY50
8FY50
8FY50
8FY50
8FY50
8FY50
8FY50
8FY50
8FY50
8FY50
8FY50
8FY50
8FY50
8FY50
8FY50
8FY50
8FY50
8FY50
8FY50
8FY50
8FY50
8FY50
8FY50
8FY50
8FY50
8FY50
8FY50
8FY50
8FY50
8FY50
8FY50
8FY50
8FY50
8FY50
8FY50
8FY50
8FY50
8FY50
8FY50
8FY50
8FY50
8FY50
8FY50
8FY50
8FY50
8FY50
8FY50
8FY50
8FY50
8FY50
8FY50
8FY50
8FY50
8FY50
8FY50
8FY50
8FY50
8FY50
8FY50
8FY50
8FY50
8FY50
8FY50
8FY50
8FY50
8FY50
8FY50
8FY50
8FY50
8FY50
8FY50
8FY50
8FY50
8FY50
8FY50
8FY50
8FY50
8FY50
8FY50
8FY50
8FY50
8FY50
8FY50
8FY50
8FY50
8FY50
8FY50
8FY50
8FY50
8FY50
8FY50
8FY50
8FY50
8FY50
8FY50
8FY50
8FY50
8FY50
8FY50
8FY50
8FY50
8FY50
8FY50
8FY50
8FY50
8FY50
8FY50
8FY50
8FY50
8FY50
8FY50
8FY50
8FY50
8FY50
8FY50
8FY50
8FY50
8FY50
8FY50
8FY50
8FY50
8FY50
8FY50
8FY50
8FY50
8FY50
8FY50
8FY50
8FY50
8FY50
8FY50
8FY50
8FY50
8FY50
8FY50
8FY50
8FY50
8FY50
8FY50
8FY50
8FY50
8FY50
8FY50
8FY50
8FY50
8FY50
8FY50
8FY50
8FY50
8FY50
8FY50
8FY50
8FY50
8FY50
8FY50
8FY50
8FY50
8FY50
8FY50
8FY50
8FY50
8FY50
8FY50
8FY50
8FY50
8FY50
8FY50
8FY50
8FY50
8FY50
8FY50
8FY50
8FY50
8FY50
8FY50
8FY50
8FY50
8FY50
8FY50
8FY50
8FY50
8FY50
8FY50
8FY50
8FY50
8FY50
8FY50
8FY50
8FY50
8FY50
8FY50
8FY50
8FY50
8FY50
8FY50
8FY50
8FY50
8FY50
8FY50
8FY50
8FY50
8FY50
8FY50
8FY50
8FY50
8FY50
8FY50
8FY50
8FY50
8FY50
8FY50
8FY50
8FY50
8FY50
8FY50
8FY50
8FY50
8FY50
8FY50
8FY50
8FY50
8FY50
8FY50
8FY50
8FY50
8FY50
8FY50
8FY50
8FY50
8FY50
8FY50
8FY50
8FY50
8FY50
8FY50
8FY50
8FY50
8FY50
8FY50
8FY50
8FY50
8FY50
8FY50
8FY50
8FY50
8FY50
8FY50
8FY50
8FY50
8FY50
8FY50
8FY50
8FY50
8FY50
8FY50
8FY50
8FY50
8FY50
8FY50
8FY50
8FY50
8FY50
8FY50
8FY50
8FY50
8FY50 | 9p 1
0p 2
1p 2
1p 2
1p 2
1p 2
1p 2
27p 2
7p 27p 27p 24p 24p 24p 24p 24p 24p 24p 24p 24p 24

 | 8 pin 16p
0 pin 18p
2 pin 22p
TIP33C
TIP34A
TIP35A
TIP35A
TIP35A
TIP36A
TIP36A
TIP36A
TIP41C
TIP41C
TIP42C
TIP54
TIP120
TIP121
TIP122 | 24 pin
28 pin
40 pin
80 p
90 p
120p
140p
140p
140p
55p
60p
65p
65p
75p
75p
75p
80p | 24p
26p
30p
28n
203643/
2N3702/
2N3706/
2N3706
2N3706
2N3708
2N3708
2N3819
2N3866
2N3823
2N3866
2N3904
2N3904
2N4037
2N4123/ | 8 pin
14 pin
15 pin
250p
4 48p
3 10p
5 10p
7 10p
200p
200p
200p
30p
90p
700p
15p
4 27p
4 27p
 | 25p 18 35p 20 9
40p 22 1
40673
40871/2
DIOD
BY127
BYX36300 | ES
12p
20p | 24 pin
28 pin
28 pin
40 pin
TRIA
PLAS
3A 400V
6A 400V
6A 400V
8A 400V
8A 400V
8A 400V
12A 400V
12A 400V
 | 70p
80p
100p
CS
TIC
60p
70p
88p
75p
95p
/ 85p
/ 105p |
| 00 £16
TORS
9905 45p
9906 45p
9908 45p
9908 45p
912 45p
915 45p
915 45p
915 45p
915 45p
915 45p
924 45p
LD5 45p

 | 2N428E
2N1034E
2N1034E
2N104E
2NA234
Charlen
2NA234
Charlen
2NA234
Charlen
2NA234
Charlen
2NA234
Charlen
2NA234
Charlen
2NA234
Charlen
2NA234
Charlen
2NA234
Charlen
2NA234
Charlen
2NA234
Charlen
2NA234
Charlen
2NA234
Charlen
2NA234
Charlen
2NA234
Charlen
2NA234
Charlen
2NA234
Charlen
2NA234
Charlen
2NA234
Charlen
2NA234
Charlen
2NA234
Charlen
2NA234
Charlen
2NA234
Charlen
2NA234
Charlen
2NA234
Charlen
2NA234
Charlen
2NA234
Charlen
2NA234
Charlen
2NA234
Charlen
2NA234
Charlen
2NA234
Charlen
2NA234
Charlen
2NA234
Charlen
2NA234
Charlen
2NA234
Charlen
2NA234
Charlen
2NA234
Charlen
2NA234
Charlen
2NA234
Charlen
2NA234
Charlen
2NA234
Charlen
2NA234
Charlen
2NA234
Charlen
2NA234
Charlen
2NA234
Charlen
2NA234
Charlen
2NA234
Charlen
2NA234
Charlen
2NA234
Charlen
2NA234
Charlen
2NA234
Charlen
2NA234
Charlen
2NA234
Charlen
2NA234
Charlen
2NA234
Charlen
2NA234
Charlen
2NA234
Charlen
2NA234
Charlen
2NA234
Charlen
2NA234
Charlen
2NA234
Charlen
2NA234
Charlen
2NA234
Charlen
2NA234
Charlen
2NA234
Charlen
2NA234
Charlen
2NA234
Charlen
2NA234
Charlen
2NA234
Charlen
2NA234
Charlen
2NA234
Charlen
2NA234
Charlen
2NA234
Charlen
2NA234
Charlen
2NA234
Charlen
2NA234
Charlen
2NA234
Charlen
2NA234
Charlen
2NA234
Charlen
2NA234
Charlen
2NA234
Charlen
2NA234
Charlen
2NA234
Charlen
2NA234
Charlen
2NA234
Charlen
2NA234
Charlen
2NA234
Charlen
2NA234
Charlen
2NA234
Charlen
2NA234
Charlen
2NA234
Charlen
2NA234
Charlen
2NA234
Charlen
2NA234
Charlen
2NA234
Charlen
2NA234
Charlen
2NA234
Charlen
2NA234
Charlen
2NA234
Charlen
2NA234
Charlen
2NA234
Charlen
2NA234
Charlen
2NA234
Charlen
2NA234
Charlen
2NA234
Charlen
2NA234
Charlen
2NA234
Charlen
2NA234
Charlen
2NA234
Charlen
2NA234
Charlen
2NA234
Charlen
2NA234
Charlen
2NA234
Charlen
2NA234
Charlen
2NA234
Charlen
2NA234
Charlen
2NA234
Charlen
2NA234
Charlen
2NA234
Charlen
2NA234
Charlen
2NA234
Charlen
2NA234
Charlen
2NA234
Charlen
2NA234
Charlen
2NA234
Charlen
2NA234
Charlen
2NA234
Charlen
2NA234
Charlen
2NA234
Charlen
2NA234
Charlen
2NA234
Charlen
2NA234
Charlen
2NA234
Charlen
2NA234
Charlen
2NA234 | 590p
410p
200p
670p
850p
45p
13p
14p
20p
9p
10p
11p
12p
12p
12p
17p
18p
10p
130p | 8 pin 1
14 pin 1
16 pin 1
8FX29
8FX30
8FX84/5
8FX86
8FX86
8FX50
8FX50
8FY56
8FY56
8FY59
8FY56
8FY59
8SX19/20
8U105
8U108
8U105
8U108
8U108
8U126
8U1804
8U1805
8U1805
8U1805
8U1805
8U1805
8U1805
8U1805
8U1805
8U1805
8U1805
8U1805
8U1805
8U1805
8U1805
8U1805
8U1805
8U1805
8U1805
8U1805
8U1805
8U1805
8U1805
8U1805
8U1805
8U1805
8U1805
8U1805
8U1805
8U1805
8U1805
8U1805
8U1805
8U1805
8U1805
8U1805
8U1805
8U1805
8U1805
8U1805
8U1805
8U1805
8U1805
8U1805
8U1805
8U1805
8U1805
8U1805
8U1805
8U1805
8U1805
8U1805
8U1805
8U1805
8U1805
8U1805
8U1805
8U1805
8U1805
8U1805
8U1805
8U1805
8U1805
8U1805
8U1805
8U1805
8U1805
8U1805
8U1805
8U1805
8U1805
8U1805
8U1805
8U1805
8U1805
8U1805
8U1805
8U1805
8U1805
8U1805
8U1805
8U1805
8U1805
8U1805
8U1805
8U1805
8U1805
8U1805
8U1805
8U1805
8U1805
8U1805
8U1805
8U1805
8U1805
8U1805
8U1805
8U1805
8U1805
8U1805
8U1805
8U1805
8U1805
8U1805
8U1805
8U1805
8U1805
8U1805
8U1805
8U1805
8U1805
8U1805
8U1805
8U1805
8U1805
8U1805
8U1805
8U1805
8U1805
8U1805
8U1805
8U1805
8U1805
8U1805
8U1805
8U1805
8U1805
8U1805
8U1805
8U1805
8U1805
8U1805
8U1805
8U1805
8U1805
8U1805
8U1805
8U1805
8U1805
8U1805
8U1805
8U1805
8U1805
8U1805
8U1805
8U1805
8U1805
8U1805
8U1805
8U1805
8U1805
8U1805
8U1805
8U1805
8U1805
8U1805
8U1805
8U1805
8U1805
8U1805
8U1805
8U1805
8U1805
8U1805
8U1805
8U1805
8U1805
8U1805
8U1805
8U1805
8U1805
8U1805
8U1805
8U1805
8U1805
8U1805
8U1805
8U1805
8U1805
8U1805
8U1805
8U1805
8U1805
8U1805
8U1805
8U1805
8U1805
8U1805
8U1805
8U1805
8U1805
8U1805
8U1805
8U1805
8U1805
8U1805
8U1805
8U1805
8U1805
8U1805
8U1805
8U1805
8U1805
8U1805
8U1805
8U1805
8U1805
8U1805
8U1805
8U1805
8U1805
8U1805
8U1805
8U1805
8U1805
8U1805
8U1805
8U1805
8U1805
8U1805
8U1805
8U1805
8U1805
8U1805
8U1805
8U1805
8U1805
8U1805
8U1805
8U1805
8U1805
8U1805
8U1805
8U1805
8U1805 | 9p 1
0p 2
1p 2
40p 2
7p 40p 2
7p 180p 2
40p 2
7p 180p 2
40p 2
24p 2
24p 2
24p 2
250p 2
50p 2
500
 | 8 pin 16p
0 pin 18p
2 pin 22p
11P33C
11P34C
11P34C
11P35C
11P36A
11P36A
11P36C
11P41A
11P42A
11P42A
11P42C
11P42
11P122
11P122
11P147
11P295
 | 24 pin
28 pin
40 pin
120p
120p
140p
150p
50p
65p
160p
75p
75p
80p
120p
120p | 24p
26p
300
2N3584
2N3584
2N3702/
2N3702/
2N3706
2N3706
2N3706
2N3706
2N3706
2N3706
2N3706
2N3706
2N3706
2N3902
2N3804
2N3906
2N3902
2N3904
2N4037
2N4123/
2N4123/
2N4123/ | 8 pin
14 pin
16 pin
250p
4 48p
3 10p
5 10p
7 10p
200p
200p
200p
200p
30p
90p
700p
15p
65p
4 27p
3 25p
90p | 25p 18 p
35p 20 p
40p 22 p
40673 40671/2
D10D
BY127
BY127
BY127
BY127
DA47
OA30/91
OA95
 | ES
12p
9p | pp 24 pin pp 28 pin pp 40 pin TRIA PLAS 3A 400V 6A 400V 6A 500V 8A 400V 8A 500V 12A 500V 12A 500V 12A 500V 16A 400V 16A 500V | 70p
80p
100p
CS
TIC
60p
70p
88p
75p
88p
75p
88p
75p
105p
110p
130p |
| 00 £16
TORS
905 45p
9905 45p
9906 45p
9908 45p
9912 45p
915 45p
9112 45p
9114 45p
9115 60p
L12 60p
L15 60p
L15 60p
C 600p
KC 550p
C 2000

 | 2N428E
2N1034E
2N1034E
2N1040E
2NA234
TRANSIST(
AD161/2
BC107/8
BC107/8
BC169/
BC169/
BC169/
BC169/
BC169/
BC169/
BC169/
BC169/
BC169/
BC169/
BC169/
BC169/
BC169/
BC169/
BC169/
BC169/
BC169/
BC169/
BC169/
BC169/
BC169/
BC169/
BC169/
BC169/
BC169/
BC169/
BC169/
BC169/
BC169/
BC169/
BC169/
BC169/
BC169/
BC169/
BC169/
BC169/
BC169/
BC169/
BC169/
BC169/
BC169/
BC169/
BC169/
BC169/
BC169/
BC169/
BC169/
BC169/
BC169/
BC169/
BC169/
BC169/
BC169/
BC169/
BC169/
BC169/
BC169/
BC169/
BC169/
BC169/
BC169/
BC169/
BC169/
BC169/
BC169/
BC169/
BC169/
BC169/
BC169/
BC169/
BC169/
BC169/
BC169/
BC169/
BC169/
BC169/
BC169/
BC169/
BC169/
BC169/
BC169/
BC169/
BC169/
BC169/
BC169/
BC169/
BC169/
BC169/
BC169/
BC169/
BC169/
BC169/
BC169/
BC169/
BC169/
BC169/
BC169/
BC169/
BC169/
BC169/
BC169/
BC169/
BC169/
BC169/
BC169/
BC169/
BC169/
BC169/
BC169/
BC169/
BC169/
BC169/
BC169/
BC169/
BC169/
BC169/
BC169/
BC169/
BC169/
BC169/
BC169/
BC169/
BC169/
BC169/
BC169/
BC169/
BC169/
BC169/
BC169/
BC169/
BC169/
BC169/
BC169/
BC169/
BC169/
BC169/
BC169/
BC169/
BC169/
BC169/
BC169/
BC169/
BC169/
BC169/
BC169/
BC169/
BC169/
BC169/
BC169/
BC169/
BC169/
BC169/
BC169/
BC169/
BC169/
BC169/
BC169/
BC169/
BC169/
BC169/
BC169/
BC169/
BC169/
BC169/
BC169/
BC169/
BC169/
BC169/
BC169/
BC169/
BC169/
BC169/
BC169/
BC169/
BC169/
BC169/
BC169/
BC169/
BC169/
BC169/
BC169/
BC169/
BC169/
BC169/
BC169/
BC169/
BC169/
BC169/
BC169/
BC169/
BC169/
BC169/
BC169/
BC169/
BC169/
BC169/
BC169/
BC169/
BC169/
BC169/
BC169/
BC169/
BC169/
BC169/
BC169/
BC169/
BC169/
BC169/
BC169/
BC169/
BC169/
BC169/
BC169/
BC169/
BC169/
BC169/
BC169/
BC169/
BC169/
BC169/
BC169/
BC169/
BC169/
BC169/
BC169/
BC169/
BC169/
BC169/
BC169/
BC169/
BC169/
BC169/
BC169/
BC169/
BC169/
BC169/
BC169/
BC169/
BC169/
BC169/
BC169/
BC169/
BC169/
BC169/
BC169/
BC169/
BC169/
BC169/
BC169/
BC169/
BC169/
BC169/
BC169/
BC169/
BC169/
BC169/
BC169/
BC169/
BC169/
BC169/
BC169/
BC169/
BC169/
BC169/
BC169/
BC169/
BC169/
BC169/
BC169/
BC169/
BC169/
BC169/
BC169/
BC169/
BC169/
BC169/
BC169/
BC169/
BC169/
BC169/
BC169/
BC169/ | 590p
410p
410p
670p
850p
9850p
9850p
10p
113p
114p
20p
110p
110p
110p
112p
112p
112p
112p | 8 pin 1
14 pin 1
16 pin 1
8FX20
8FX20
8FX30
8FX84/5
8FX88
8FY50
8FY50
8FY50
8FY50
8FY50
8FY50
8FY50
8FY50
8FY50
8FY50
8FY50
8FY50
8FY50
8FY50
8FY50
8FY50
8FY50
8FY50
8FY50
8FY50
8FY50
8FY50
8FY50
8FY50
8FY50
8FY50
8FY50
8FY50
8FY50
8FY50
8FY50
8FY50
8FY50
8FY50
8FY50
8FY50
8FY50
8FY50
8FY50
8FY50
8FY50
8FY50
8FY50
8FY50
8FY50
8FY50
8FY50
8FY50
8FY50
8FY50
8FY50
8FY50
8FY50
8FY50
8FY50
8FY50
8FY50
8FY50
8FY50
8FY50
8FY50
8FY50
8FY50
8FY50
8FY50
8FY50
8FY50
8FY50
8FY50
8FY50
8FY50
8FY50
8FY50
8FY50
8FY50
8FY50
8FY50
8FY50
8FY50
8FY50
8FY50
8FY50
8FY50
8FY50
8FY50
8FY50
8FY50
8FY50
8FY50
8FY50
8FY50
8FY50
8FY50
8FY50
8FY50
8FY50
8FY50
8FY50
8FY50
8FY50
8FY50
8FY50
8FY50
8FY50
8FY50
8FY50
8FY50
8FY50
8FY50
8FY50
8FY50
8FY50
8FY50
8FY50
8FY50
8FY50
8FY50
8FY50
8FY50
8FY50
8FY50
8FY50
8FY50
8FY50
8FY50
8FY50
8FY50
8FY50
8FY50
8FY50
8FY50
8FY50
8FY50
8FY50
8FY50
8FY50
8FY50
8FY50
8FY50
8FY50
8FY50
8FY50
8FY50
8FY50
8FY50
8FY50
8FY50
8FY50
8FY50
8FY50
8FY50
8FY50
8FY50
8FY50
8FY50
8FY50
8FY50
8FY50
8FY50
8FY50
8FY50
8FY50
8FY50
8FY50
8FY50
8FY50
8FY50
8FY50
8FY50
8FY50
8FY50
8FY50
8FY50
8FY50
8FY50
8FY50
8FY50
8FY50
8FY50
8FY50
8FY50
8FY50
8FY50
8FY50
8FY50
8FY50
8FY50
8FY50
8FY50
8FY50
8FY50
8FY50
8FY50
8FY50
8FY50
8FY50
8FY50
8FY50
8FY50
8FY50
8FY50
8FY50
8FY50
8FY50
8FY50
8FY50
8FY50
8FY50
8FY50
8FY50
8FY50
8FY50
8FY50
8FY50
8FY50
8FY50
8FY50
8FY50
8FY50
8FY50
8FY50
8FY50
8FY50
8FY50
8FY50
8FY50
8FY50
8FY50
8FY50
8FY50
8FY50
8FY50
8FY50
8FY50
8FY50
8FY50
8FY50
8FY50
8FY50
8FY50
8FY50
8FY50
8FY50
8FY50
8FY50
8FY50
8FY50
8FY50
8FY50
8FY50
8FY50
8FY50
8FY50
8FY50
8FY50
8FY50
8FY50
8FY50
8FY50
8FY50
8FY50
8FY50
8FY50
8FY50
8FY50
8FY50
8FY50
8FY50
8FY50
8FY50
8FY50
8FY50
8FY50
8FY50
8FY50
8FY50
8FY50
8FY50
8FY50
8FY50
8FY50
8FY50
8FY50 | 9p 1
0p 2
1p 2
7p 40p 27p 27p 27p 27p 27p 24p 24p 24p 24p 24p 24p 24p 24p 24p 24

 | 8 pin 16p
0 pin 18p
2 pin 22p
TIP33C
TIP34A
TIP34C
TIP35A
TIP35C
TIP36C
TIP36C
TIP36C
TIP34C
TIP34C
TIP41C
TIP42C
TIP42C
TIP54
TIP120
TIP121
TIP122
TIP147
TIP225
TIP4055
TIS33 | 24 pin
28 pin
40 pin
120p
120p
140p
150p
55p
65p
65p
65p
75p
800p
120p
120p
120p
120p
120p
120p
120p | 24p
25p
30p
2N3643/
2N3702/
2N3704/
2N3706/
2N3706
2N3706
2N3705
2N3820
2N3820
2N3820
2N3820
2N3904
2N3904
2N3904
2N3904
2N4037/
2N4125//
2N44125//
2N4427
2N4427
2N4427
2N4427
2N4457 | 8 pin
14 pin
15 pin
250p
4 48p
3 10p
5 10p
7 10p
200p
200p
40p
30p
90p
40p
30p
90p
40p
30p
90p
5
27p
5 27p
27p
27p | 25p 18 p
35p 20 p
40p 22 p
40p 22 p
40871/2
BY127
BYX36300
OA47
OA30/91
OA95
OA200 | ES
100p
200p
80p
90p
90p | p 24 pin p 28 pin p 28 pin p 40 pin TRIA PLAS 3A 400V 6A 500V 6A 400V 6A 500V 8A 400V 8A 500V 12A 500V 12A 500V 12A 500V 12A 500V 12A 500V 12800D THYRIS 3A 400V 9A 600V 9A 600V
 | 70p
80p
100p
CS
TIC
60p
70p
88p
75p
95p
/ 105p
/ 110p
130p
130p |
| 00 £16
TORS
9905 45p
9906 45p
9906 45p
9908 45p
9912 45p
9115 45p
9115 45p
9115 45p
1125 45p
 |
2N428E
2N1034E
ZN1034E
ZN1040E
ZNA234
AD161/2
BC109/2
BC117
BC109/2
BC147/8
BC149/8
BC147/8
BC149/8
BC159/BC159/
BC159/BC159/
BC159/BC159/
BC172/3
BC169/
BC179/S
BC179/S
BC179/S
BC179/S
BC179/S
BC179/S
BC179/S
BC179/S
BC179/S
BC179/S
BC179/S
BC179/S
BC179/S
BC179/S
BC179/S
BC179/S
BC179/S
BC179/S
BC179/S
BC179/S
BC179/S
BC179/S
BC179/S
BC179/S
BC179/S
BC179/S
BC179/S
BC179/S
BC179/S
BC179/S
BC179/S
BC179/S
BC179/S
BC179/S
BC179/S
BC179/S
BC179/S
BC179/S
BC179/S
BC179/S
BC179/S
BC179/S
BC179/S
BC179/S
BC179/S
BC179/S
BC179/S
BC179/S
BC179/S
BC179/S
BC179/S
BC179/S
BC179/S
BC179/S
BC179/S
BC179/S
BC179/S
BC179/S
BC179/S
BC179/S
BC179/S
BC179/S
BC179/S
BC179/S
BC179/S
BC179/S
BC179/S
BC179/S
BC179/S
BC179/S
BC179/S
BC179/S
BC179/S
BC179/S
BC179/S
BC179/S
BC179/S
BC179/S
BC179/S
BC179/S
BC179/S
BC179/S
BC179/S
BC179/S
BC179/S
BC179/S
BC179/S
BC179/S
BC179/S
BC179/S
BC179/S
BC179/S
BC179/S
BC179/S
BC179/S
BC179/S
BC179/S
BC179/S
BC179/S
BC179/S
BC179/S
BC179/S
BC179/S
BC179/S
BC179/S
BC179/S
BC179/S
BC179/S
BC179/S
BC179/S
BC179/S
BC179/S
BC179/S
BC179/S
BC179/S
BC179/S
BC179/S
BC179/S
BC179/S
BC179/S
BC179/S
BC179/S
BC179/S
BC179/S
BC179/S
BC179/S
BC179/S
BC179/S
BC179/S
BC179/S
BC179/S
BC179/S
BC179/S
BC179/S
BC179/S
BC179/S
BC179/S
BC179/S
BC179/S
BC179/S
BC179/S
BC179/S
BC179/S
BC179/S
BC179/S
BC179/S
BC179/S
BC179/S
BC179/S
BC179/S
SC19/S
SC19/S
SC19/S
SC19/S
SC19/S
SC19/S
SC19/S
SC19/S
SC19/S
SC19/S
SC19/S
SC19/S
SC19/S
SC19/S
SC19/S
SC19/S
SC19/S
SC19/S
SC19/S
SC19/S
SC19/S
SC19/S
SC19/S
SC19/S
SC19/S
SC19/S
SC19/S
SC19/S
SC19/S
SC19/S
SC19/S
SC19/S
SC19/S
SC19/S
SC19/S
SC19/S
SC19/S
SC19/S
SC19/S
SC19/S
SC19/S
SC19/S
SC19/S
SC19/S
SC19/S
SC19/S
SC19/S
SC19/S
SC19/S
SC19/S
SC19/S
SC19/S
SC19/S
SC19/S
SC19/S
SC19/S
SC19/S
SC19/S
SC19/S
SC19/S
SC19/S
SC19/S
SC19/S
SC19/S
SC19/S
SC19/S
SC19/S
SC19/S
SC19/S
SC19/S
SC19/S
SC19/S
SC19/S
SC19/S
SC19/S
SC19/S
SC19/S
SC19/S
SC19/S
SC19/S
SC19/S
SC19/S
SC19/S
SC19/S
SC19/S
SC19/S
SC19/S
SC19/S
SC19/S
SC19/S
SC19/S
SC19/S
SC19/S
SC19/S
SC19/S
SC19/S
SC19/S
SC19/S
SC19/S | 590p
410p
200p
670p
850p
850p
13p
14p
20p
9p
14p
10p
11p
12p
11p
12p
11p
11p
11p
11p
11p
11 | 8 pin 1
14 pin 1
16 pin 1
8FX29
8FX30
8FX30
8FX86/7
8FX86/7
8FX88
8FY50
8FY50
8FY50
8FY50
8FY50
8X19/20
8U105
8U108
8U108
8U108
8U108
8U108
8U108
8U108
8U108
8U108
8U108
8U108
8U108
8U108
8U108
8U108
8U108
8U108
8U108
8U108
8U108
8U108
8U108
8U108
8U108
8U108
8U108
8U108
8U108
8U108
8U108
8U108
8U108
8U108
8U108
8U108
8U108
8U108
8U108
8U108
8U108
8U108
8U108
8U108
8U108
8U108
8U108
8U108
8U108
8U108
8U108
8U108
8U108
8U108
8U108
8U108
8U108
8U108
8U108
8U108
8U108
8U108
8U108
8U108
8U108
8U108
8U108
8U108
8U108
8U108
8U108
8U108
8U108
8U108
8U108
8U108
8U108
8U108
8U108
8U108
8U108
8U108
8U108
8U108
8U108
8U108
8U108
8U108
8U108
8U108
8U108
8U108
8U108
8U108
8U108
8U108
8U108
8U108
8U108
8U108
8U108
8U108
8U108
8U108
8U108
8U108
8U108
8U108
8U108
8U108
8U108
8U108
8U108
8U108
8U108
8U108
8U108
8U108
8U108
8U108
8U108
8U108
8U108
8U108
8U108
8U108
8U108
8U108
8U108
8U108
8U108
8U108
8U108
8U108
8U108
8U108
8U108
8U108
8U108
8U108
8U108
8U108
8U108
8U108
8U108
8U108
8U108
8U108
8U108
8U108
8U108
8U108
8U108
8U108
8U108
8U108
8U108
8U108
8U108
8U108
8U108
8U108
8U108
8U108
8U208
8U208
8U38
8U38
8U38
8U38
8U38
8U38
8U38
8U38
8U38
8U38
8U38
8U38
8U38
8U38
8U38
8U38
8U38
8U38
8U38
8U38
8U38
8U38
8U38
8U38
8U38
8U38
8U38
8U38
8U38
8U38
8U38
8U38
8U38
8U38
8U38
8U38
8U38
8U38
8U38
8U38
8U38
8U38
8U38
8U38
8U38
8U38
8U38
8U38
8U38
8U38
8U38
8U38
8U38
8U38
8U38
8U38
8U38
8U38
8U38
8U38
8U38
8U38
8U38
8U38
8U38
8U38
8U38
8U38
8U38
8U38
8U38
8U38
8U38
8U38
8U38
8U38
8U38
8U38
8U38
8U38
8U38
8U38
8U38
8U38
8U38
8U38
8U38
8U38
8U38
8U38
8U38
8U38
8U38
8U38
8U38
8U38
8U38
8U38
8U38
8U38
8U38
8U38
8U38
8U38
8U38
8U38
8U38
8U38
8U38
8U38
8U38
8U38
8U38
8U38
8U38
8U38
8U38
8U38
8U38
8U38
8U38
8U38
8U38
8U38
8U38
8U38
8U38
8U3 | 9p 1
0p 2
1p 2
1p 2
1p 2
1p 2
1p 2
1p 2
1p 2
1
 | 8 pin 16p
0 pin 18p
2 pin
22p
TIP33C
TIP34A
TIP34A
TIP35A
TIP35A
TIP35A
TIP35A
TIP35A
TIP34C
TIP34C
TIP34C
TIP34C
TIP34C
TIP34C
TIP32C
TIP34C
TIP32C
TIP34C
TIP32C
TIP33C
TIP33C
TIP33C
TIP33C
TIP33C
TIP33C
TIP33C
TIP33C
TIP33C
TIP33C
TIP33C
TIP33C
TIP33C
TIP33C
TIP33C
TIP33C
TIP33C
TIP33C
TIP33C
TIP33C
TIP33C
TIP33C
TIP33C
TIP33C
TIP33C
TIP33C
TIP33C
TIP33C
TIP33C
TIP33C
TIP33C
TIP33C
TIP33C
TIP33C
TIP33C
TIP33C
TIP33C
TIP33C
TIP33C
TIP33C
TIP33C
TIP33C
TIP33C
TIP33C
TIP33C
TIP33C
TIP33C
TIP33C
TIP33C
TIP33C
TIP33C
TIP33C
TIP33C
TIP33C
TIP33C
TIP33C
TIP33C
TIP33C
TIP33C
TIP33C
TIP33C
TIP33C
TIP33C
TIP33C
TIP33C
TIP33C
TIP33C
TIP33C
TIP33C
TIP33C
TIP33C
TIP33C
TIP33C
TIP33C
TIP33C
TIP33C
TIP33C
TIP33C
TIP33C
TIP33C
TIP33C
TIP33C
TIP33C
TIP33C
TIP33C
TIP33C
TIP33C
TIP33C
TIP33C
TIP33C
TIP33C
TIP33C
TIP33C
TIP33C
TIP33C
TIP33C
TIP33C
TIP33C
TIP33C
TIP33C
TIP33C
TIP33C
TIP33C
TIP33C
TIP33C
TIP33C
TIP33C
TIP33C
TIP33C
TIP33C
TIP33C
TIP33C
TIP33C
TIP33C
TIP33C
TIP33C
TIP33C
TIP33C
TIP33C
TIP33C
TIP33C
TIP33C
TIP33C
TIP33C
TIP33C
TIP33C
TIP33C
TIP33C
TIP33C
TIP33C
TIP33C
TIP33C
TIP33C
TIP33C
TIP33C
TIP33C
TIP33C
TIP33C
TIP33C
TIP33C
TIP33C
TIP33C
TIP33C
TIP33C
TIP33C
TIP33C
TIP33C
TIP33C
TIP33C
TIP33C
TIP33C
TIP33C
TIP33C
TIP33C
TIP33C
TIP33C
TIP33C
TIP33C
TIP33C
TIP33C
TIP33C
TIP33C
TIP33C
TIP33C
TIP33C
TIP33C
TIP33C
TIP33C
TIP33C
TIP33C
TIP33C
TIP33C
TIP33C
TIP33C
TIP33C
TIP33C
TIP33C
TIP33C
TIP33C
TIP33C
TIP33C
TIP33C
TIP33C
TIP33C
TIP33C
TIP33C
TIP33C
TIP33C
TIP33C
TIP33C
TIP33C
TIP33C
TIP33C
TIP33C
TIP33C
TIP33C
TIP33C
TIP33C
TIP33C
TIP33C
TIP33C
TIP33C
TIP33C
TIP33C
TIP33C
TIP33C
TIP33C
TIP33C
TIP33C
TIP33C
TIP33C
TIP33C
TIP33C
TIP33C
TIP33C
TIP33C
TIP33C
TIP33C
TIP33C
TIP33C
TIP33C
TIP33C
TIP33C
TIP33C
TIP33C
TIP33C
TIP33C
TIP33C
TIP33C
TIP33C
TIP33C
TIP33C
TIP33C
TIP33C
TIP33C
TIP33C
TIP33C
TIP33C
TIP33C
TIP33C
TIP33C
TIP33C
TIP33C
TIP33C
TIP33C
TIP33C
TIP33C
TIP33C
TIP33C
TIP33C
TIP33C
TIP33C
TIP33C
TIP33C
TIP33C
TIP33C
TIP33C
TIP33C
TIP33C
TIP33C
TIP33C
TIP33C
TIP33C
TIP33C
TIP33C
TIP33C
TIP33C
TIP33C
TIP33C | 24 pin
28 pin
40 pin
90p
120p
120p
140p
140p
150p
55p
60p
65p
150p
75p
75p
75p
75p
75p
75p
75p
75p
120p
120p
120p | 24p
26p
26p
27N3584
2N33643/
2N33643/
2N33643/
2N33064
2N33704
2N33704
2N33704
2N33705
2N3820
2N3820
2N3820
2N3904
2N4027
2N4125/
2N4125/
2N44871
2N4687
2N4089
2N5425
2N5089
2N51911
2N5245 | 8 pin
14 pin
15 pin
16 pin
250p
4 48p
3 10p
5 10p
7 10p
200p
4 00p
30p
10p
200p
4 00p
30p
15p
6 27p
3 25p
9 0p
5 27p
27p
9 0p
9 0p
 | 25p 18 p
35p 20 p
40p 22 p
40871/2
DIOD
BY127
BY13630
OA30/0
A47
OA39/0
DA35
OA300
OA200
DA310
BY15
BY361
DA35
OA200
DA35
OA200
DA35
DA35
DA35
DIOD | 50
510 50
510 65
75p
100p
100p
ES
12p
20p
8p
9p
9p
10p
4p
77p | p 24 pin p 24 pin p 40 pin TRIA PLAS 3A 400V 6A 500V 6A 500V 8A 400V 8A 400V 8A 500V 12A 400V 8A 500V 12A 400V 8A 500V 12A 400V 8A 500V 12A 400V 8A 600V 12A 400V 8A 600V 12A 400V 8A 600V 12A 400V 18A 100V 16A 400V 18A 400V
 | 70p
80p
100p
CS
TIC
60p
70p
75p
95p
75p
105p
130p
130p |
| 00 £16
TORS
1905 45p
1905 45p
1906 45p
1906 45p
1912 45p
1912 45p
1912 45p
1912 45p
1912 45p
105 45p
 | 2N428E
2N1034E
2N1034E
2N1040E
2NA241
AD161/2
BC107/8
BC109C
BC117/8
BC147/8
BC147/8
BC147/8
BC147/8
BC147/8
BC147/8
BC167
BC167
BC12/3
BC147
BC142
BC12/3
BC147
BC147
BC214
BC212/3
BC214
BC214
BC214
BC214
BC214
BC214
BC214
BC214
BC214
BC214
BC214
BC214
BC214
BC214
BC214
BC214
BC214
BC214
BC217/8
BC217
BC237
BC237
BC237
BC237
BC237
BC237
BC237
BC237
BC237
BC237
BC237
BC24
BC24
BC24
BC24
BC24
BC24
BC24
BC24
 | 590p
410p
200p
670p
850p
850p
13p
13p
13p
14p
20p
9p
10p
10p
10p
11p
12p
11p
12p
11p
15p
15p
15p
25p
30p | 8 pin 1
14 pin 1
16 pin 1
16 pin 1
BFX29
BFX30
BFX84/5
BFX84/5
BFX86/7
BFX86
BFX950
BFY56
BFY56
BFY56
BFY56
BY120
BFY57
BU104
BU105
BU105
BU105
BU105
BU105
BU105
BU105
BU105
BU105
BU105
BU105
BU105
BU105
BU105
BU105
BU105
BU105
BU105
BU105
BU105
BU105
BU105
BU105
BU105
BU205
BU205
BU205
BU205
BU205
BU205
BU205
BU205
BU205
BU205
BU205
BU205
BU205
BU205
BU205
BU205
BU205
BU205
BU205
BU205
BU205
BU205
BU205
BU205
BU205
BU205
BU205
BU205
BU205
BU205
BU205
BU205
BU205
BU205
BU205
BU205
BU205
BU205
BU205
BU205
BU205
BU205
BU205
BU205
BU205
BU205
BU205
BU205
BU205
BU205
BU205
BU205
BU205
BU205
BU205
BU205
BU205
BU205
BU205
BU205
BU205
BU205
BU205
BU205
BU205
BU205
BU205
BU205
BU205
BU205
BU205
BU205
BU205
BU205
BU205
BU205
BU205
BU205
BU205
BU205
BU205
BU205
BU205
BU205
BU205
BU205
BU205
BU205
BU205
BU205
BU205
BU205
BU205
BU205
BU205
BU205
BU205
BU205
BU205
BU205
BU205
BU205
BU205
BU205
BU205
BU205
BU205
BU205
BU205
BU205
BU205
BU205
BU205
BU205
BU205
BU205
BU205
BU205
BU205
BU205
BU205
BU205
BU205
BU205
BU205
BU205
BU205
BU205
BU205
BU205
BU205
BU205
BU205
BU205
BU205
BU205
BU205
BU205
BU205
BU205
BU205
BU205
BU205
BU205
BU205
BU205
BU205
BU205
BU205
BU205
BU205
BU205
BU205
BU205
BU205
BU205
BU205
BU205
BU205
BU205
BU205
BU205
BU205
BU205
BU205
BU205
BU205
BU205
BU205
BU205
BU205
BU205
BU205
BU205
BU205
BU205
BU205
BU205
BU205
BU205
BU205
BU205
BU205
BU205
BU205
BU205
BU205
BU205
BU205
BU205
BU205
BU205
BU205
BU205
BU205
BU205
BU205
BU205
BU205
BU205
BU205
BU205
BU205
BU205
BU205
BU205
BU205
BU205
BU205
BU205
BU205
BU205
BU205
BU205
BU205
BU205
BU205
BU205
BU205
BU205
BU205
BU205
BU205
BU205
BU205
BU205
BU205
BU205
BU205
BU205
BU205
BU205
BU205
BU205
BU205
BU205
BU205
BU205
BU205
BU205
BU205
BU205
BU205
BU205
BU205
BU205
BU205
BU205
BU205
BU205
BU205
BU205
BU205
BU205
BU205 | Sp 1 0p 2 1p 2 40p 27p 40p 27p 180p 24p 233p 24p 225p 190p 2250p 225p 120p 225p 120p 2200p 145p 600p 350p 50p 400p 225p 90p 90p
 | 8 pin 16p
0 pin 18p
2 pin
22p
11P33C
11P34A
11P34A
11P35A
11P35C
11P36C
11P36C
11P36C
11P36C
11P41C
11P42C
11P42
11P121
11P122
11P142
11P142
11P142
11P142
11P142
11P142
11P142
11P142
11P142
11P142
11P142
11P142
11P142
11P142
11P142
11P142
11P142
11P142
11P142
11P142
11P142
11P142
11P142
11P142
11P142
11P142
11P142
11P142
11P142
11P142
11P142
11P142
11P142
11P142
11P142
11P142
11P142
11P142
11P142
11P142
11P142
11P142
11P142
11P142
11P142
11P142
11P142
11P142
11P142
11P142
11P142
11P142
11P142
11P142
11P142
11P142
11P142
11P142
11P142
11P142
11P142
11P142
11P142
11P142
11P142
11P142
11P142
11P142
11P142
11P142
11P142
11P142
11P142
11P142
11P142
11P142
11P142
11P142
11P142
11P142
11P142
11P142
11P142
11P142
11P142
11P142
11P142
11P142
11P142
11P142
11P142
11P142
11P142
11P142
11P142
11P142
11P142
11P142
11P142
11P142
11P142
11P142
11P142
11P142
11P142
11P142
11P142
11P142
11P142
11P142
11P142
11P142
11P142
11P142
11P142
11P142
11P142
11P142
11P142
11P142
11P142
11P142
11P142
11P142
11P142
11P142
11P142
11P142
11P142
11P142
11P142
11P142
11P142
11P142
11P142
11P142
11P142
11P142
11P142
11P142
11P142
11P142
11P142
11P142
11P142
11P142
11P142
11P142
11P142
11P142
11P142
11P142
11P142
11P142
11P142
11P142
11P142
11P142
11P142
11P142
11P142
11P142
11P142
11P142
11P142
11P142
11P142
11P142
11P142
11P142
11P142
11P142
11P142
11P142
11P142
11P142
11P142
11P142
11P142
11P142
11P142
11P142
11P142
11P142
11P142
11P142
11P142
11P142
11P142
11P142
11P142
11P142
11P142
11P142
11P142
11P142
11P142
11P142
11P142
11P142
11P142
11P142
11P142
11P142
11P142
11P142
11P142
11P142
11P142
11P142
11P142
11P142
11P142
11P142
11P142
11P142
11P142
11P142
11P142
11P142
11P142
11P142
11P142
11P142
11P142
11P142
11P142
11P142
11P142
11P142
11P142
11P142
11P142
11P142
11P142
11P142
11P142
11P142
11P142
11P142
11P142
11P142
11P142
11P142
11P142
11P142
11P142
11P142
11P142
11P142
11P142
11P142
11P142
11P142
11P142
11P142
11P142
11P142
11P142
11P142
11P142
11P142
11P142
11P142
11P142
11P142
11P142
11P142
11P142
11P142
11P142
11P142
11P142
11P142
1 | 24 pin
28 pin
40 pin
90p
120p
120p
140p
140p
150p
55p
60p
150p
55p
665p
160p
75p
120p
75p
120p
120p
120p
120p
120p
120p
120p
120 | 24p
26p
26p
26p
2703764
2N3764
2N37064
2N37064
2N37064
2N37064
2N37064
2N3706
2N3706
2N3819
2N3862
2N3902
2N3862
2N3902
2N4123/
2N4125/
2N44037
2N4125/
2N4427
2N4427
2N4427
2N4427
2N4427
2N4427
2N4427
2N4427
2N4568
2N5172
2N5687
2N5545
2N5459
2N5459 | 8 pin
14 pin
15 pin
250p
4 48p
3 10p
5
10p
200p
200p
200p
200p
200p
200p
200p
200p
200p
200p
200p
200p
200p
200p
200p
200p
200p
200p
200p
200p
200p
200p
200p
200p
200p
200p
200p
200p
200p
200p
200p
200p
200p
200p
200p
200p
200p
200p
200p
200p
200p
200p
200p
200p
200p
200p
200p
200p
200p
200p
200p
200p
200p
200p
200p
200p
200p
200p
200p
200p
200p
200p
200p
200p
200p
200p
200p
200p
200p
200p
200p
200p
200p
200p
200p
200p
200p
200p
200p
200p
200p
200p
200p
200p
200p
200p
200p
200p
200p
200p
200p
200p
200p
200p
200p
200p
200p
200p
200p
200p
200p
200p
200p
200p
200p
200p
200p
200p
200p
200p
200p
200p
200p
200p
200p
200p
200p
200p
200p
200p
200p
200p
200p
200p
200p
200p
200p
200p
200p
200p
200p
200p
200p
200p
200p
200p
200p
200p
200p
200p
200p
200p
200p
200p
200p
200p
200p
200p
200p
200p
200p
200p
200p
200p
200p
200p
200p
200p
200p
200p
200p
200p
200p
200p
200p
200p
200p
200p
200p
200p
200p
200p
200p
200p
200p
200p
200p
200p
200p
200p
200p
200p
200p
200p
200p
200p
200p
200p
200p
200p
200p
200p
200p
200p
200p
200p
200p
200p
200p
200p
200p
200p
200p
200p
200p
200p
200p
200p
200p
200p
200p
200p
200p
200p
200p
200p
200p
200p
200p
200p
200p
200p
200p
200p
200p
200p
200p
200p
200p
200p
200p
200p
200p
200p
200p
200p
200p
200p
200p
200p
200p
200p
200p
200p
200p
200p
200p
200p
200p
200p
200p
200p
200p
200p
200p
200p
200p
200p
200p
200p
200p
200p
200p
200p
200p
200p
200p
200p
200p
200p
200p
200p
200p
200p
200p
200p
200p
200p
200p
200p
200p
200p
200p
200p
200p
200p
200p
200p
200p
200p
200p
200p
200p
200p
200p
200p
200p
200p
200p
200p
200p
200p
200p
200p
200p
200p
200p
200p
200p
200p
200p
200p
200p
200p
200p
200p
200p
200p
200p
200p
200p
200p
200p
200p
200p
200p
200p
200p
200p
200p
200p
200p
200 | 25p 18 p
35p 20 p
40p 22 p
40871/2
DIOD
BY127
BYX36300
OA47
OA95
OA200
OA47
OA95
OA201
N916
IN4148
IN4001/4
IN4003/4 | bin 505
75p
100p
ES
12p
22p
8p
9p
9p
9p
9p
9p
9p
9p
6p
6p | p 24 pin p 28 pin PLAS 28 SA 400V 84 500V 12A 500h 12A 500h 12A 400h 16A 400V 12A 400V 12A 400V SA 400V 8A 600V 12A 400V 16A 400V <
 | 70p
80p
100p
CS
TIC
60p
70p
88p
75p
95p
75p
105p
130p
130p
130p
130p
130p
130p
130p
130 |
| 00 £16
TORS
1905 45p
1905 45p
1905 45p
1908 45p
1908 45p
1912 45p
1912 45p
1912 45p
1012 45p
1024 45p
1025 45p
1026 45p
10
 |
2N428E
2N1034E
2N1034E
2N1040E
2N1040E
2N124
2N234
2N234
2N234
2N234
2N122
2N234
2N122
2N122
2N122
2N122
2N122
2N122
2N122
2N122
2N122
2N122
2N122
2N122
2N122
2N122
2N122
2N122
2N122
2N122
2N122
2N122
2N122
2N122
2N122
2N122
2N122
2N122
2N122
2N122
2N122
2N122
2N122
2N122
2N122
2N122
2N122
2N122
2N122
2N122
2N122
2N122
2N122
2N122
2N122
2N122
2N122
2N122
2N122
2N122
2N122
2N122
2N122
2N122
2N122
2N122
2N122
2N122
2N122
2N122
2N122
2N122
2N122
2N122
2N122
2N122
2N122
2N122
2N122
2N122
2N122
2N122
2N122
2N122
2N122
2N122
2N122
2N122
2N122
2N122
2N122
2N122
2N122
2N122
2N122
2N122
2N122
2N122
2N122
2N122
2N122
2N122
2N122
2N122
2N122
2N122
2N122
2N122
2N122
2N122
2N122
2N122
2N122
2N122
2N122
2N122
2N122
2N122
2N122
2N122
2N122
2N122
2N122
2N122
2N122
2N122
2N122
2N122
2N122
2N122
2N122
2N12
2N12
2N12
2N12
2N12
2N12
2N12
2N12
2N12
2N12
2N12
2N12
2N12
2N12
2N12
2N12
2N12
2N12
2N12
2N12
2N12
2N12
2N12
2N12
2N12
2N12
2N12
2N12
2N12
2N12
2N12
2N12
2N12
2N12
2N12
2N12
2N12
2N12
2N12
2N12
2N12
2N12
2N12
2N12
2N12
2N12
2N12
2N12
2N12
2N12
2N12
2N12
2N12
2N12
2N12
2N12
2N12
2N12
2N12
2N12
2N12
2N12
2N12
2N12
2N12
2N12
2N12
2N12
2N12
2N12
2N12
2N12
2N12
2N12
2N12
2N12
2N12
2N12
2N12
2N12
2N12
2N12
2N12
2N12
2N12
2N12
2N12
2N12
2N12
2N12
2N12
2N12
2N12
2N12
2N12
2N12
2N12
2N12
2N12
2N12
2N12
2N12
2N12
2N12
2N12
2N12
2N12
2N12
2N12
2N12
2N12
2N12
2N12
2N12
2N12
2N12
2N12
2N12
2N12
2N12
2N12
2N12
2N12
2N12
2N12
2N12
2N12
2N12
2N12
2N12
2N12
2N12
2N12
2N12
2N12
2N12
2N12
2N12
2N12
2N12
2N12
2N12
2N12
2N12
2N12
2N12
2N12
2N12
2N12
2N12
2N12
2N12
2N12
2N12
2N12
2N12
2N12
2N12
2N12
2N12
2N12
2N12
2N12
2N12
2N12
2N12
2N12
2N12
2N12
2N12
2N12
2N12
2N12
2N12
2N12
2N12
2N12
2N12
2N12
2N12
2N12
2N12
2N12
2N12
2N12
2N12
2N12
2N12
2N12
2N12
2N12
2N12
2N12
2N12
2N12
2N12
2N12
2N12
2N12
2N12
2N12
2N12
2N12
2N12
2N12
2N12
2N12
2N12
2N12
2N12
2N12
2N12
2N12
2N12
2N12
2N12
2N12
2N12
2N12
2N12
2N12
2N12
2N12
2N12
2N12
2N12
2N12
2N12
2N12
2N12
2N12
2N12
2N12
2N12
2N12
2N12
2N12
2N12
2N12
2N12
2N12
2N12
2N12
2N12
2N12
2N12
2N12
2N12
2N12
2N12
2 | 590p
410p
200p
670p
850p
850p
950
13p
14p
90
10p
11p
12p
12p
12p
12p
12p
12p
12p
15p
16p
16p
16p
16p
16p
16p
16p | 8 pin 1
14 pin 1
16 pin 1
BFX29
BFX30
BFX84/5
BFX84/5
BFX88
BFX88
BFX88
BFX88
BFY50
BFY56
BFY56
BFY56
BU106
BU106
BU106
BU106
BU108
BU108
BU108
BU108
BU108
BU108
BU108
BU108
BU108
BU108
BU108
BU108
BU108
BU108
BU108
BU108
BU108
BU108
BU108
BU108
BU108
BU108
BU108
BU108
BU108
BU108
BU108
BU108
BU108
BU108
BU108
BU108
BU108
BU108
BU108
BU108
BU108
BU108
BU108
BU108
BU108
BU108
BU108
BU108
BU108
BU108
BU108
BU108
BU108
BU108
BU108
BU108
BU108
BU108
BU108
BU108
BU108
BU108
BU108
BU108
BU108
BU108
BU108
BU108
BU108
BU108
BU108
BU108
BU108
BU108
BU108
BU108
BU108
BU108
BU108
BU108
BU108
BU108
BU108
BU108
BU108
BU108
BU108
BU108
BU108
BU108
BU108
BU108
BU108
BU108
BU108
BU108
BU108
BU108
BU108
BU108
BU108
BU108
BU108
BU108
BU108
BU108
BU108
BU208
BU208
BU208
BU208
BU208
BU208
BU208
BU208
BU208
BU208
BU208
BU208
BU208
BU208
BU208
BU208
BU208
BU208
BU208
BU208
BU208
BU208
BU208
BU208
BU208
BU208
BU208
BU208
BU208
BU208
BU208
BU208
BU208
BU208
BU208
BU208
BU208
BU208
BU208
BU208
BU208
BU208
BU208
BU208
BU208
BU208
BU208
BU208
BU208
BU208
BU208
BU208
BU208
BU208
BU208
BU208
BU208
BU208
BU208
BU208
BU208
BU208
BU208
BU208
BU208
BU208
BU208
BU208
BU208
BU208
BU208
BU208
BU208
BU208
BU208
BU208
BU208
BU208
BU208
BU208
BU208
BU208
BU208
BU208
BU208
BU208
BU208
BU208
BU208
BU208
BU208
BU208
BU208
BU208
BU208
BU208
BU208
BU208
BU208
BU208
BU208
BU208
BU208
BU208
BU208
BU208
BU208
BU208
BU208
BU208
BU208
BU208
BU208
BU208
BU208
BU208
BU208
BU208
BU208
BU208
BU208
BU208
BU208
BU208
BU208
BU208
BU208
BU208
BU208
BU208
BU208
BU208
BU208
BU208
BU208
BU208
BU208
BU208
BU208
BU208
BU208
BU208
BU208
BU208
BU208
BU208
BU208
BU208
BU208
BU208
BU208
BU208
BU208
BU208
BU208
BU208
BU208
BU208
BU208
BU208
BU208
BU208
BU208
BU208
BU208
BU208
BU208
BU208
BU20 | Sp 1 2 40p 2 2 40p 27p 2 27p 27p 2 180p 24p 2 225p 33p 250p 2250p 200p 200p 200p 200p 200p 225p 90p 225p 90p 225p 90p 225p 90p 600p
 | 8 pin 16p
0 pin 18p
2 pin 22p
TIP33C
TIP34A
TIP35A
TIP35A
TIP35C
TIP35C
TIP36C
TIP41C
TIP41A
TIP422A
TIP41A
TIP422A
TIP41A
TIP422A
TIP421
TIP422
TIP47
TIP425
TIP4055
TIS33
ZTX502
ZTX502
ZTX502
ZTX502
ZTX502
ZTX502
 | 24 pinia
28 pinia
290p
120p
120p
150p
550p
550p
160p
75p
120p
150p
150p
150p
120p
150p
150p
150p
150p
150p
150p
150p
15 | 24p
26p
26p
26p
270
203702
203702/
203706/
203706/
203706/
203706/
203706/
203706/
203706/
203706/
203802/
203806/
203806/
204027/
204027/
204027/
204027/
204027/
204027/
204027/
204027/
204027/
204027/
204027/
204027/
204027/
204027/
204027/
204027/
204027/
204027/
204027/
204027/
204027/
204027/
204027/
204027/
204027/
204027/
204027/
204027/
204027/
204027/
204027/
204027/
204027/
204027/
204027/
204027/
204027/
204027/
204027/
204027/
204027/
204027/
204027/
204027/
204027/
204027/
204027/
204027/
204027/
204027/
204027/
204027/
204027/
204027/
204027/
204027/
204027/
204027/
204027/
204027/
204027/
204027/
204027/
204027/
204027/
204027/
204027/
204027/
204027/
204027/
204027/
204027/
204027/
204027/
204027/
204027/
204027/
204027/
204027/
204027/
204027/
204027/
204027/
204027/
204027/
204027/
204027/
204027/
204027/
204027/
204027/
204027/
204027/
204027/
204027/
204027/
204027/
204027/
204027/
204027/
204027/
204027/
204027/
204027/
204027/
204027/
204027/
204027/
204027/
204027/
204027/
204027/
204027/
204027/
204027/
204027/
204027/
204027/
204027/
204027/
204027/
204027/
204027/
204027/
204027/
204027/
204027/
204027/
204027/
204027/
204027/
204027/
204027/
204027/
204027/
204027/
204027/
204027/
204027/
204027/
204027/
204027/
204027/
204027/
204027/
204027/
204027/
204027/
204027/
204027/
204027/
204027/
204027/
204027/
204027/
204027/
204027/
204027/
204027/
204027/
204027/
204027/
204027/
204027/
204027/
204027/
204027/
204027/
204027/
204027/
204027/
204027/
204027/
204027/
204027/
204027/
204027/
204027/
204027/
204027/
204027/
204027/
204027/
204027/
204027/
204027/
204027/
204027/
204027/
204027/
204027/
204027/
204027/
204027/
204027/
204027/
204027/
204027/
20407/
20407/
20407/
20407/
20407/
20407/
20407/
20407/
20407/
20407/
20407/
20407/
20407/
20407/
20407/
20407/
20407/
20407/
20407/
20407/
20407/
20407/
20407/
20407/
20407/
20407/
20407/
20407/
20407/
20407/
20407/
20407/
20407/
20407/
20407/
20407/
20407/
20407/
20407/
20407/
20407/
20407/
20407/
20407/
20407/
20407/
20407/
20407/
204 | 8 pin
14 pin
15 pin
250p
4 48p
3 10p
4 48p
3 10p
4 250p
4 250p
7 10p
90p
90p
90p
4 27p
27p
27p
27p
27p
27p
27p
27p
27p
27p
 | 25p 18 p
35p 20 p
40p 22 p
40871/2
DIOD
BY127
BY127
BY127
BY127
BY127
BY127
BY127
DA30/9
DA47
OA30/9
DA47
OA30/9
DA47
OA30/9
DA49
OA30/9
DA400
DA400
DA400
DA400
DA400
DA400
DA400
DA400
DA400
DA400
DA400
DA400
DA400
DA400
DA400
DA400
DA400
DA400
DA400
DA400
DA400
DA400
DA400
DA400
DA400
DA400
DA400
DA400
DA400
DA400
DA400
DA400
DA400
DA400
DA400
DA400
DA400
DA400
DA400
DA400
DA400
DA400
DA400
DA400
DA400
DA400
DA400
DA400
DA400
DA400
DA400
DA400
DA400
DA400
DA400
DA400
DA400
DA400
DA400
DA400
DA400
DA400
DA400
DA400
DA400
DA400
DA400
DA400
DA400
DA400
DA400
DA400
DA400
DA400
DA400
DA400
DA400
DA400
DA400
DA400
DA400
DA400
DA400
DA400
DA400
DA400
DA400
DA400
DA400
DA400
DA400
DA400
DA400
DA400
DA400
DA400
DA400
DA400
DA400
DA400
DA400
DA400
DA400
DA400
DA400
DA400
DA400
DA400
DA400
DA400
DA400
DA400
DA400
DA400
DA400
DA400
DA400
DA400
DA400
DA400
DA400
DA400
DA400
DA400
DA400
DA400
DA400
DA400
DA400
DA400
DA400
DA400
DA400
DA400
DA400
DA400
DA400
DA400
DA400
DA400
DA400
DA400
DA400
DA400
DA400
DA400
DA400
DA400
DA400
DA400
DA400
DA400
DA400
DA400
DA400
DA400
DA400
DA400
DA400
DA400
DA400
DA400
DA400
DA400
DA400
DA400
DA400
DA400
DA400
DA400
DA400
DA400
DA400
DA400
DA400
DA400
DA400
DA400
DA400
DA400
DA400
DA400
DA400
DA400
DA400
DA400
DA400
DA400
DA400
DA400
DA400
DA400
DA400
DA400
DA400
DA400
DA400
DA400
DA400
DA400
DA400
DA400
DA400
DA400
DA400
DA400
DA400
DA400
DA400
DA400
DA400
DA400
DA400
DA400
DA400
DA400
DA400
DA400
DA400
DA400
DA400
DA400
DA400
DA400
DA400
DA400
DA400
DA400
DA400
DA400
DA400
DA400
DA40
DA4 | bin 505
55
75p
100p
20p
55
100p
55
55
100p
55
55
100p
55
55
100p
55
55
100p
55
55
100p
55
55
100p
55
55
55
55
55
55
55
55
55
5 | p 24 pin p 24 pin p 28 pin p 40 pin FILA PLAS A 400V 6A 400V 6A 400V 8A 400V 8A 400V 8A 400V 8A 400V 8A 400V 12A 5000 THYRIS 3A 400V 8A 600V 12A 5000 THYRIS 3A 400V 8A 600V 12A 400V 16A 400V 12A 400V 16A 400V 12A 400V 12A 400V 8A 400V 8A 600V 12A 400V 12A 400V 12A 400V 12A 400V 12A 400V 12A 400V 12A 400V 12A 400V 12A 401 12A 400V 12A 402V 12A 400V 2N3525 2N4444 2N5060 144444 | 70p
80p
100p
CS
TIC
60p
75p
95p
105p
110p
130p
130p
140p
140p
140p
140p
140p
140p
140p
14 |
| 00 £16 TORS 1905 1905 45p 1906 45p 1906 45p 1906 45p 1912 45p 1913 45p 1914 45p 105 45p 112 60p 115 60p C 200p C 200p AH 250p 200p 4 300p 5 300p 600p 4 4 300p

 | 2N428E
2N1034E
2N1034E
2N1040E
2NA24
4D1617/2
BC109/C
BC117/2
BC109/C
BC149/
BC149/
BC149/
BC149/
BC149/
BC149/
BC149/
BC149/
BC149/
BC149/
BC149/
BC149/
BC149/
BC149/
BC149/
BC149/
BC149/
BC149/
BC149/
BC149/
BC149/
BC149/
BC149/
BC149/
BC149/
BC149/
BC149/
BC149/
BC149/
BC149/
BC149/
BC149/
BC149/
BC149/
BC149/
BC149/
BC149/
BC149/
BC149/
BC149/
BC149/
BC149/
BC149/
BC149/
BC149/
BC149/
BC149/
BC149/
BC149/
BC149/
BC149/
BC149/
BC149/
BC149/
BC149/
BC149/
BC149/
BC149/
BC149/
BC149/
BC149/
BC149/
BC149/
BC149/
BC149/
BC149/
BC149/
BC149/
BC149/
BC149/
BC149/
BC149/
BC149/
BC149/
BC149/
BC149/
BC149/
BC149/
BC149/
BC149/
BC149/
BC149/
BC149/
BC149/
BC149/
BC149/
BC149/
BC149/
BC149/
BC149/
BC149/
BC149/
BC149/
BC149/
BC149/
BC149/
BC149/
BC149/
BC149/
BC149/
BC149/
BC149/
BC149/
BC149/
BC149/
BC149/
BC149/
BC149/
BC149/
BC149/
BC149/
BC149/
BC149/
BC149/
BC149/
BC149/
BC149/
BC149/
BC149/
BC149/
BC149/
BC149/
BC149/
BC149/
BC149/
BC149/
BC149/
BC149/
BC149/
BC149/
BC149/
BC149/
BC149/
BC149/
BC149/
BC149/
BC149/
BC149/
BC149/
BC149/
BC149/
BC149/
BC149/
BC149/
BC149/
BC149/
BC149/
BC149/
BC149/
BC149/
BC149/
BC149/
BC149/
BC149/
BC149/
BC149/
BC149/
BC149/
BC149/
BC149/
BC149/
BC149/
BC149/
BC149/
BC149/
BC149/
BC149/
BC149/
BC149/
BC149/
BC149/
BC149/
BC149/
BC149/
BC149/
BC149/
BC149/
BC149/
BC149/
BC149/
BC149/
BC149/
BC149/
BC149/
BC149/
BC149/
BC149/
BC149/
BC149/
BC149/
BC149/
BC149/
BC149/
BC149/
BC149/
BC149/
BC149/
BC149/
BC149/
BC149/
BC149/
BC149/
BC149/
BC149/
BC149/
BC149/
BC149/
BC149/
BC149/
BC149/
BC149/
BC149/
BC149/
BC149/
BC149/
BC149/
BC149/
BC149/
BC149/
BC149/
BC149/
BC149/
BC149/
BC149/
BC149/
BC149/
BC149/
BC149/
BC149/
BC149/
BC149/
BC149/
BC149/
BC149/
BC149/
BC149/
BC149/
BC149/
BC149/
BC149/
BC149/
BC149/
BC149/
BC149/
BC149/
BC149/
BC149/
BC149/
BC149/
BC149/
BC149/
BC149/
BC149/
BC149/
BC149/
BC149/
BC149/
BC149/
BC149/
BC149/
BC149/
BC149/
BC149/
BC149/
BC149/
BC149/
BC149/
BC149/
BC149/
BC149/
BC149/
BC149/
BC149/
BC149/
BC149/
BC149/
BC149/
BC149/
BC149/
BC149/
BC149/
BC149/
BC | 5300 5500 5500 5700 5700 5700 5700 5700 | 8 pin 1
14 pin 1
16 pin 1
16 pin 1
BFX29
BFX30
BFX845
BFX86/7
BFX86
BFX950
BFY56
BFY56
BFY56
BFY56
BY1920
BV104
BU105
BU105
BU105
BU105
BU105
BU105
BU105
BU105
BU105
BU105
BU105
BU105
BU105
BU105
BU105
BU105
BU105
BU105
BU105
BU105
BU105
BU105
BU105
BU105
BU105
BU105
BU205
BU206
BU206
BU206
BU206
BU206
BU206
BU206
BU206
BU206
BU206
BU206
BU206
BU206
BU206
BU206
BU206
BU206
BU206
BU206
BU206
BU206
BU206
BU206
BU206
BU206
BU206
BU206
BU206
BU206
BU206
BU206
BU206
BU206
BU206
BU206
BU206
BU206
BU206
BU206
BU206
BU206
BU206
BU206
BU206
BU206
BU206
BU206
BU206
BU206
BU206
BU206
BU206
BU206
BU206
BU206
BU206
BU206
BU206
BU206
BU206
BU206
BU206
BU206
BU206
BU206
BU206
BU206
BU206
BU206
BU206
BU206
BU206
BU206
BU206
BU206
BU206
BU206
BU206
BU206
BU206
BU206
BU206
BU206
BU206
BU206
BU206
BU206
BU206
BU206
BU206
BU206
BU206
BU206
BU206
BU206
BU206
BU206
BU206
BU206
BU206
BU206
BU206
BU206
BU206
BU206
BU206
BU206
BU206
BU206
BU206
BU206
BU206
BU206
BU206
BU206
BU206
BU206
BU206
BU206
BU206
BU206
BU206
BU206
BU206
BU206
BU206
BU206
BU206
BU206
BU206
BU206
BU206
BU206
BU206
BU206
BU206
BU206
BU206
BU206
BU206
BU206
BU206
BU206
BU206
BU206
BU206
BU206
BU206
BU206
BU206
BU206
BU206
BU206
BU206
BU206
BU206
BU206
BU206
BU206
BU206
BU206
BU206
BU206
BU206
BU206
BU206
BU206
BU206
BU206
BU206
BU206
BU206
BU206
BU206
BU206
BU206
BU206
BU206
BU206
BU206
BU206
BU206
BU206
BU206
BU206
BU206
BU206
BU206
BU206
BU206
BU206
BU206
BU206
BU206
BU206
BU206
BU206
BU206
BU206
BU206
BU206
BU206
BU206
BU206
BU206
BU206
BU206
BU206
BU206
BU206
BU206
BU206
BU206
BU206
BU206
BU206
BU206
BU206
BU206
BU206
BU206
BU206
BU206
BU206
BU206
BU206
BU206
BU206
BU206
BU206
BU206
BU206
BU206
BU206
BU206
BU206
BU206
BU206
BU206
BU206
BU206
BU206
BU206
BU206
BU206
BU206
BU206 | 3p 1 0p 2 1p 2 27p 2 40p 2 27p 2 24p 2 22 2 200p 2 2 3 30p 2 2 3 2 3 2 3 2 3 3 3 3 3 <td>8 pin 16p
0 pin
18p
2 pin 22p
11P33C
11P34A
11P35A
11P35C
11P36C
11P36C
11P41C
11P42C
11P42C
11P42
11P42C
11P42
11P42
11P42
11P121
11P42
11P142
11P142
11P142
11P142
11P142
11P142
11P142
11P142
11P142
11P142
11P142
11P142
11P142
11P142
11P142
11P142
11P142
11P142
11P142
11P142
11P142
11P142
11P142
11P142
11P142
11P142
11P142
11P142
11P142
11P142
11P142
11P142
11P142
11P142
11P142
11P142
11P142
11P142
11P142
11P142
11P142
11P142
11P142
11P142
11P142
11P142
11P142
11P142
11P142
11P142
11P142
11P142
11P142
11P142
11P142
11P142
11P142
11P142
11P142
11P142
11P142
11P142
11P142
11P142
11P142
11P142
11P142
11P142
11P142
11P142
11P142
11P142
11P142
11P142
11P142
11P142
11P142
11P142
11P142
11P142
11P142
11P142
11P142
11P142
11P142
11P142
11P142
11P142
11P142
11P142
11P142
11P142
11P142
11P142
11P142
11P142
11P142
11P142
11P142
11P142
11P142
11P142
11P142
11P142
11P142
11P142
11P142
11P142
11P142
11P142
11P142
11P142
11P142
11P142
11P142
11P142
11P142
11P142
11P142
11P142
11P142
11P142
12P144
12P144
12P144
12P144
12P144
12P144
12P144
12P144
12P144
12P144
12P144
12P144
12P144
12P144
12P144
12P144
12P144
12P144
12P144
12P144
12P144
12P144
12P144
12P144
12P144
12P144
12P144
12P144
12P144
12P144
12P144
12P144
12P144
12P144
12P144
12P144
12P144
12P144
12P144
12P144
12P144
12P144
12P144
12P144
12P144
12P144
12P144
12P144
12P144
12P144
12P144
12P144
12P144
12P144
12P144
12P144
12P144
12P144
12P144
12P144
12P144
12P144
12P144
12P144
12P144
12P144
12P144
12P144
12P144
12P144
12P144
12P144
12P144
12P144
12P144
12P144
12P144
12P144
12P144
12P144
12P144
12P144
12P144
12P144
12P144
12P144
12P144
12P144
12P144
12P144
12P144
12P144
12P144
12P144
12P144
12P144
12P144
12P144
12P144
12P144
12P144
12P144
12P144
12P144
12P144
12P144
12P144
12P144
12P144
12P144
12P144
12P144
12P144
12P144
12P144
12P144
12P144
12P144
12P144
12P144
12P144
12P144
12P144
12P144
12P144
12P144
12P144
12P144
12P144
12P144
12P144
12P144
12P144
12P144
12P144
12P144
12P144
12P144
12P144
12P144
12P144
12P144
12P144
12P144
12P144
12P144
12P144
12P144
12P144
12P144
12P14</td> <td>24 pinia
28 pinia
29 pinia
20 pinia
20</td> <td>24p
26p
26p
26p
26p
27N3584
2N37064
2N37064
2N37064
2N37064
2N37064
2N37064
2N37064
2N37064
2N37064
2N37064
2N37064
2N3823
2N3866
2N3902
2N38064
2N4037
2N4125/4
2N44037
2N4125/4
2N44037
2N4125/4
2N44037
2N4125/4
2N44037
2N4125/4
2N4407
2N4427
2N4427
2N4407
2N4427
2N4407
2N45459
2N5175
2N5605
2N5455
2N5605
2N5605
2N6059
2N5110
2N5605</td> <td>8 pin
14 pin
16 pin
250p
4 48p
3 5 10p
3 5 10p
3 5 10p
7 10p
200p
7 10p
90p
90p
90p
90p
90p
90p
90p
90p
227p
27p
27p
27p
27p
30p
30p
30p
30p
30p
30p
30p
325p</td> <td>25p 18 p
35p 20 p
40p 22 p
40673
40871/2
DIOD
BY127
BYX36300
CA47 p
0A95791
CA4574
DA3572
BYX36300
CA47 p
0A95791
CA4575
DY40024
DIOD
BY127
BYX36300
CA47 p
20 p
20 p
20 p
20 p
20 p
20 p
20 p
20</td> <td>bin 505
75p
100p
20p
8p
9p
9p
9p
9p
9p
9p
9p
9p
9p
9p
9p
9p
7p
10p</td> <td>р 24 ріп
р 28 ріп
40 ріп
40 ріп
54 оріл
54 оріл
55 оріл
56 оріл
56</td> <td>70p
80p
100p
CS
TIC
60p
70p
88p
75p
85p
105p
130p
130p
130p</td> | 8 pin 16p
0 pin 18p
2 pin 22p
11P33C
11P34A
11P35A
11P35C
11P36C
11P36C
11P41C
11P42C
11P42C
11P42
11P42C
11P42
11P42
11P42
11P121
11P42
11P142
11P142
11P142
11P142
11P142
11P142
11P142
11P142
11P142
11P142
11P142
11P142
11P142
11P142
11P142
11P142
11P142
11P142
11P142
11P142
11P142
11P142
11P142
11P142
11P142
11P142
11P142
11P142
11P142
11P142
11P142
11P142
11P142
11P142
11P142
11P142
11P142
11P142
11P142
11P142
11P142
11P142
11P142
11P142
11P142
11P142
11P142
11P142
11P142
11P142
11P142
11P142
11P142
11P142
11P142
11P142
11P142
11P142
11P142
11P142
11P142
11P142
11P142
11P142
11P142
11P142
11P142
11P142
11P142
11P142
11P142
11P142
11P142
11P142
11P142
11P142
11P142
11P142
11P142
11P142
11P142
11P142
11P142
11P142
11P142
11P142
11P142
11P142
11P142
11P142
11P142
11P142
11P142
11P142
11P142
11P142
11P142
11P142
11P142
11P142
11P142
11P142
11P142
11P142
11P142
11P142
11P142
11P142
11P142
11P142
11P142
11P142
11P142
11P142
11P142
11P142
11P142
11P142
11P142
11P142
11P142
11P142
12P144
12P144
12P144
12P144
12P144
12P144
12P144
12P144
12P144
12P144
12P144
12P144
12P144
12P144
12P144
12P144
12P144
12P144
12P144
12P144
12P144
12P144
12P144
12P144
12P144
12P144
12P144
12P144
12P144
12P144
12P144
12P144
12P144
12P144
12P144
12P144
12P144
12P144
12P144
12P144
12P144
12P144
12P144
12P144
12P144
12P144
12P144
12P144
12P144
12P144
12P144
12P144
12P144
12P144
12P144
12P144
12P144
12P144
12P144
12P144
12P144
12P144
12P144
12P144
12P144
12P144
12P144
12P144
12P144
12P144
12P144
12P144
12P144
12P144
12P144
12P144
12P144
12P144
12P144
12P144
12P144
12P144
12P144
12P144
12P144
12P144
12P144
12P144
12P144
12P144
12P144
12P144
12P144
12P144
12P144
12P144
12P144
12P144
12P144
12P144
12P144
12P144
12P144
12P144
12P144
12P144
12P144
12P144
12P144
12P144
12P144
12P144
12P144
12P144
12P144
12P144
12P144
12P144
12P144
12P144
12P144
12P144
12P144
12P144
12P144
12P144
12P144
12P144
12P144
12P144
12P144
12P144
12P144
12P144
12P144
12P144
12P144
12P144
12P144
12P144
12P144
12P144
12P144
12P144
12P144
12P144
12P144
12P144
12P144
12P144
12P14 | 24 pinia
28 pinia
29 pinia
20 | 24p
26p
26p
26p
26p
27N3584
2N37064
2N37064
2N37064
2N37064
2N37064
2N37064
2N37064
2N37064
2N37064
2N37064
2N37064
2N3823
2N3866
2N3902
2N38064
2N4037
2N4125/4
2N44037
2N4125/4
2N44037
2N4125/4
2N44037
2N4125/4
2N44037
2N4125/4
2N4407
2N4427
2N4427
2N4407
2N4427
2N4407
2N45459
2N5175
2N5605
2N5455
2N5605
2N5605
2N6059
2N5110
2N5605
 | 8 pin
14 pin
16 pin
250p
4 48p
3 5 10p
3 5 10p
3 5 10p
7 10p
200p
7 10p
90p
90p
90p
90p
90p
90p
90p
90p
227p
27p
27p
27p
27p
30p
30p
30p
30p
30p
30p
30p
325p | 25p 18 p
35p 20 p
40p 22 p
40673
40871/2
DIOD
BY127
BYX36300
CA47 p
0A95791
CA4574
DA3572
BYX36300
CA47 p
0A95791
CA4575
DY40024
DIOD
BY127
BYX36300
CA47 p
20 p
20 p
20 p
20 p
20 p
20 p
20 p
20 | bin 505
75p
100p
20p
8p
9p
9p
9p
9p
9p
9p
9p
9p
9p
9p
9p
9p
7p
10p | р 24 ріп
р 28 ріп
40 ріп
40 ріп
54 оріл
54 оріл
55 оріл
56 | 70p
80p
100p
CS
TIC
60p
70p
88p
75p
85p
105p
130p
130p
130p
 |
| 00 £16 TORS 1 1990 45p 100 116 111 80p 111 </td <td>2N428E
2N1034E
2N1034E
2N1040E
2N1034E
2N1040E
2N124
2N124
2N124
2N124
2N124
2N124
2N124
2N124
2N124
2N124
2N124
2N124
2N124
2N124
2N124
2N124
2N124
2N124
2N124
2N124
2N124
2N124
2N124
2N124
2N124
2N124
2N124
2N124
2N124
2N124
2N124
2N124
2N124
2N124
2N124
2N124
2N124
2N124
2N124
2N124
2N124
2N124
2N124
2N124
2N124
2N124
2N124
2N124
2N124
2N124
2N124
2N124
2N124
2N124
2N124
2N124
2N124
2N124
2N124
2N124
2N124
2N124
2N124
2N124
2N124
2N124
2N124
2N124
2N124
2N124
2N124
2N124
2N124
2N124
2N124
2N124
2N124
2N124
2N124
2N124
2N124
2N124
2N124
2N124
2N124
2N124
2N124
2N124
2N124
2N124
2N124
2N124
2N124
2N124
2N124
2N124
2N124
2N124
2N124
2N124
2N124
2N124
2N124
2N124
2N124
2N124
2N124
2N124
2N124
2N124
2N124
2N124
2N124
2N124
2N124
2N124
2N124
2N124
2N124
2N124
2N124
2N124
2N124
2N124
2N124
2N124
2N124
2N124
2N124
2N124
2N124
2N124
2N124
2N124
2N124
2N124
2N124
2N124
2N124
2N124
2N124
2N124
2N124
2N124
2N124
2N124
2N124
2N124
2N124
2N124
2N124
2N124
2N124
2N124
2N124
2N124
2N124
2N124
2N124
2N124
2N124
2N124
2N124
2N124
2N124
2N124
2N124
2N124
2N124
2N124
2N124
2N124
2N124
2N124
2N124
2N124
2N124
2N124
2N124
2N124
2N124
2N124
2N124
2N124
2N124
2N124
2N124
2N124
2N124
2N124
2N124
2N124
2N124
2N124
2N124
2N124
2N124
2N124
2N124
2N124
2N124
2N124
2N124
2N124
2N124
2N124
2N124
2N124
2N124
2N124
2N124
2N124
2N124
2N124
2N124
2N124
2N124
2N124
2N124
2N124
2N124
2N124
2N124
2N124
2N124
2N124
2N124
2N124
2N124
2N124
2N124
2N124
2N124
2N124
2N124
2N124
2N124
2N124
2N124
2N124
2N124
2N124
2N124
2N124
2N124
2N124
2N124
2N124
2N124
2N124
2N124
2N124
2N124
2N124
2N124
2N124
2N124
2N124
2N124
2N124
2N124
2N124
2N124
2N124
2N124
2N124
2N124
2N124
2N124
2N124
2N124
2N124
2N124
2N124
2N124
2N124
2N124
2N124
2N124
2N124
2N124
2N124
2N124
2N124
2N124
2N124
2N124
2N124
2N124
2N124
2N124
2N124
2N124
2N124
2N124
2N124
2N124
2N124
2N124
2N124
2N124
2N124
2N124
2N124
2N124
2N124
2N124
2N124
2N124
2N124
2N124
2N124
2N124
2N124
2N124
2N124
2N124
2N124
2N124
2N124
2N124
2N124
2N124
2N124
2N124
2N124
2N124
2N124
2N124
2N124
2N124
2N124
2N124
2</td> <td>5300 + 140 -</td> <td>8 pin 1
14 pin 1
16 pin 1
BFX29
BFX80/5
BFX86/7
BFX86/7
BFX88
BFX88
BFX88
BFX88
BFX88
BFX88
BFX88
BFX88
BFX88
BFX88
BFX88
BFX88
BFX88
BFX88
BFX88
BFX88
BFX88
BFX88
BFX88
BFX88
BFX88
BFX88
BFX88
BFX88
BFX88
BFX88
BFX88
BFX88
BFX88
BFX88
BFX88
BFX88
BFX88
BFX88
BFX88
BFX88
BFX88
BFX88
BFX88
BFX88
BFX88
BFX88
BFX88
BFX88
BFX88
BFX88
BFX88
BFX88
BFX88
BFX88
BFX88
BFX88
BFX88
BFX88
BFX88
BFX88
BFX88
BFX88
BFX88
BFX88
BFX88
BFX88
BFX88
BFX88
BFX88
BFX88
BFX88
BFX88
BFX88
BFX88
BFX88
BFX88
BFX88
BFX88
BFX88
BFX88
BFX88
BFX88
BFX88
BFX88
BFX88
BFX88
BFX88
BFX88
BFX88
BFX88
BFX88
BFX88
BFX88
BFX88
BFX88
BFX88
BFX88
BFX88
BFX88
BFX88
BFX88
BFX88
BFX88
BFX88
BFX88
BFX88
BFX88
BFX88
BFX88
BFX88
BFX88
BFX88
BFX88
BFX88
BFX88
BFX88
BFX88
BFX88
BFX88
BFX88
BFX88
BFX88
BFX88
BFX88
BFX88
BFX88
BFX88
BFX88
BFX88
BFX88
BFX88
BFX88
BFX88
BFX88
BFX88
BFX88
BFX88
BFX88
BFX88
BFX88
BFX88
BFX88
BFX88
BFX88
BFX88
BFX88
BFX88
BFX88
BFX88
BFX88
BFX88
BFX88
BFX88
BFX88
BFX88
BFX88
BFX88
BFX88
BFX88
BFX88
BFX88
BFX88
BFX88
BFX88
BFX88
BFX88
BFX88
BFX88
BFX88
BFX88
BFX88
BFX88
BFX88
BFX88
BFX88
BFX88
BFX88
BFX88
BFX88
BFX88
BFX88
BFX88
BFX88
BFX88
BFX88
BFX88
BFX88
BFX88
BFX88
BFX88
BFX88
BFX88
BFX88
BFX88
BFX88
BFX88
BFX88
BFX88
BFX88
BFX88
BFX88
BFX88
BFX88
BFX88
BFX88
BFX88
BFX88
BFX88
BFX88
BFX88
BFX88
BFX88
BFX88
BFX88
BFX88
BFX88
BFX88
BFX88
BFX88
BFX88
BFX88
BFX88
BFX88
BFX88
BFX88
BFX88
BFX88
BFX88
BFX88
BFX88
BFX88
BFX88
BFX88
BFX88
BFX88
BFX88
BFX88
BFX88
BFX88
BFX88
BFX88
BFX88
BFX88
BFX88
BFX88
BFX88
BFX88
BFX88
BFX88
BFX88
BFX88
BFX88
BFX88
BFX88
BFX88
BFX88
BFX88
BFX88
BFX88
BFX88
BFX88
BFX88
BFX88
BFX88
BFX88
BFX88
BFX88
BFX88
BFX88
BFX88
BFX88
BFX88
BFX88
BFX88
BFX88
BFX88
BFX88
BFX88
BFX88
BFX88
BFX88
BFX88
BFX88
BFX88
BFX88
BFX88
BFX88
BF</td> <td>3pp 1 0pp 2 1pp 2 27pp 27pp 27pp 24pp 27pp 24pp 24pp 24pp 24pp 24pp 24pp 224pp 224p 225pp 224p 225pp 2250p 2200pp 225p 90p 90p 90p 90p 225p 90p 30p 300p 30p</td> <td>8 pin 16p
0 pin 18p
2 pin
22p
TIP33C
TIP34A
TIP34A
TIP35A
TIP35A
TIP36A
TIP36A
TIP41C
TIP41C
TIP422A
TIP41A
TIP422A
TIP422A
TIP422A
TIP422A
TIP422A
TIP422
TIP422
TIP422
TIP422
TIP422
TIP422
TIP422
TIP422
TIP422
TIP422
TIP422
TIP422
TIP422
TIP422
TIP422
TIP425
TIS93
ZTX500
ZTX500
ZTX502
ZTX502
ZTX502
ZTX502
ZTX502
ZTX502
ZTX502
ZTX502
ZTX502
ZTX502
ZTX502
ZTX502
ZTX502
ZTX502
ZTX502
ZTX502
ZTX502
ZTX502
ZTX502
ZTX502
ZTX502
ZTX502
ZTX502
ZTX502
ZTX502
ZTX502
ZTX502
ZTX502
ZTX502
ZTX502
ZTX502
ZTX502
ZTX502
ZTX502
ZTX502
ZTX502
ZTX502
ZTX502
ZTX502
ZTX502
ZTX502
ZTX502
ZTX502
ZTX502
ZTX502
ZTX502
ZTX502
ZTX502
ZTX502
ZTX502
ZTX502
ZTX502
ZTX502
ZTX502
ZTX502
ZTX502
ZTX502
ZTX502
ZTX502
ZTX502
ZTX502
ZTX502
ZTX502
ZTX502
ZTX502
ZTX502
ZTX502
ZTX502
ZTX502
ZTX502
ZTX502
ZTX502
ZTX502
ZTX502
ZTX502
ZTX502
ZTX502
ZTX502
ZTX502
ZTX502
ZTX502
ZTX502
ZTX502
ZTX502
ZTX502
ZTX502
ZTX502
ZTX502
ZTX502
ZTX502
ZTX502
ZTX502
ZTX502
ZTX502
ZTX502
ZTX502
ZTX502
ZTX502
ZTX502
ZTX502
ZTX502
ZTX502
ZTX502
ZTX502
ZTX502
ZTX502
ZTX502
ZTX502
ZTX502
ZTX502
ZTX502
ZTX502
ZTX502
ZTX502
ZTX502
ZTX502
ZTX502
ZTX502
ZTX502
ZTX502
ZTX502
ZTX502
ZTX502
ZTX502
ZTX502
ZTX502
ZTX502
ZTX502
ZTX502
ZTX502
ZTX502
ZTX502
ZTX502
ZTX502
ZTX502
ZTX502
ZTX502
ZTX502
ZTX502
ZTX502
ZTX502
ZTX502
ZTX502
ZTX502
ZTX502
ZTX502
ZTX502
ZTX502
ZTX502
ZTX502
ZTX502
ZTX502
ZTX502
ZTX502
ZTX502
ZTX502
ZTX502
ZTX502
ZTX502
ZTX502
ZTX502
ZTX502
ZTX502
ZTX502
ZTX502
ZTX502
ZTX502
ZTX502
ZTX502
ZTX502
ZTX502
ZTX502
ZTX502
ZTX502
ZTX502
ZTX502
ZTX502
ZTX502
ZTX502
ZTX502
ZTX502
ZTX502
ZTX502
ZTX502
ZTX502
ZTX502
ZTX502
ZTX502
ZTX502
ZTX502
ZTX502
ZTX502
ZTX502
ZTX502
ZTX502
ZTX502
ZTX502
ZTX502
ZTX502
ZTX502
ZTX502
ZTX502
ZTX502
ZTX502
ZTX502
ZTX502
ZTX502
ZTX502
ZTX502
ZTX502
ZTX502
ZTX502
ZTX502
ZTX502
ZTX502
ZTX502
ZTX502
ZTX502
ZTX502
ZTX502
ZTX502
ZTX502
ZTX502
ZTX502
ZTX502
ZTX502
ZTX502
ZTX502
ZTX502
ZTX502
ZTX502
ZTX502
ZTX502
ZTX502
ZTX502
ZTX502
ZTX502
ZTX502
ZTX502
ZTX502
ZTX502
ZTX502
ZTX502
ZTX502
ZTX502
ZTX502
ZTX502
ZTX502
ZTX502
ZTX502
ZTX502
ZTX502
ZT</td> <td>24 pini
28 pini
30 p
30 p
30 p
30 p
30 p
30 p
30 p
30 p</td> <td>24p
26p
26p
26p
26p
20302
2N37064
2N37064
2N37064
2N3706
2N3706
2N3706
2N3706
2N3706
2N3706
2N3706
2N3706
2N3902
2N3806
2N3902
2N4123/
2N44037
2N44037
2N44037
2N44037
2N44037
2N44037
2N44037
2N44037
2N44037
2N44037
2N44037
2N44037
2N44037
2N44037
2N44037
2N44037
2N44037
2N44037
2N44037
2N44037
2N44037
2N44037
2N44037
2N44037
2N44037
2N44037
2N44037
2N44037
2N44037
2N44037
2N44037
2N44037
2N44037
2N44037
2N44037
2N44037
2N44037
2N44037
2N44037
2N44037
2N44037
2N44037
2N44037
2N44037
2N44037
2N44037
2N44037
2N44037
2N44037
2N44037
2N44037
2N44037
2N44037
2N44037
2N44037
2N44037
2N44037
2N44037
2N44037
2N44037
2N44037
2N44037
2N44037
2N44037
2N44037
2N44037
2N44037
2N44037
2N44037
2N44037
2N44037
2N44037
2N44037
2N44037
2N44037
2N44037
2N44037
2N44037
2N44037
2N44037
2N44037
2N44037
2N44037
2N44037
2N44037
2N44037
2N44037
2N44037
2N44037
2N44037
2N44037
2N44037
2N44037
2N44037
2N44037
2N44037
2N44037
2N44037
2N44037
2N44037
2N44037
2N44037
2N44037
2N44037
2N44037
2N44037
2N44037
2N44037
2N44037
2N44037
2N44037
2N44037
2N44037
2N44037
2N44037
2N44037
2N44037
2N44037
2N44037
2N44037
2N44037
2N44037
2N44037
2N44037
2N44037
2N44037
2N44037
2N44037
2N44037
2N44037
2N44037
2N44037
2N44037
2N44037
2N44037
2N44037
2N44037
2N44037
2N44037
2N44037
2N44037
2N44037
2N44037
2N44037
2N44037
2N44037
2N44037
2N44037
2N44037
2N44037
2N44037
2N4405
2N4405
2N4405
2N4405
2N4405
2N4405
2N4405
2N4405
2N4405
2N4405
2N4405
2N4405
2N4405
2N4405
2N4405
2N4405
2N4405
2N4405
2N4405
2N4405
2N4405
2N4405
2N4405
2N4405
2N4405
2N4405
2N4405
2N4405
2N4405
2N4405
2N4405
2N4405
2N4405
2N4405
2N4405
2N4405
2N4405
2N4405
2N4405
2N4405
2N4405
2N4405
2N4405
2N4405
2N4405
2N4405
2N4405
2N4405
2N4405
2N4405
2N4405
2N4405
2N4405
2N4405
2N4405
2N4405
2N4405
2N4405
2N4405
2N4405
2N4405
2N4405
2N4405
2N4405
2N4405
2N4405
2N4405
2N4405
2N4405
2N4405
2N4405
2N4405
2N4405
2N4405
2N4405
2N4405
2N4405
2N4405
2N4505
2N4505
2N4505
2N4505
2N4505
2N4505
2N4505
2N4505
2N4505
2N4505
2N4505
2N4505
2N4505
2N4505
2N4505
2N4505
2N4505
2N4505
2N4505
2N4505
2N4505
2N4505
2N5</td> <td>8 pin
14 pin
250p
4 48p
5 10p
200p
200p
200p
200p
30p
30p
30p
30p
30p
30p
30p</td> <td>25p 18 p
35p 20 p
40p 22
p
40871/2
DIOD
BY127
BY127
BY127
BY127
BY127
BY127
BY127
DA30/0
A47
OA30/0
A47
OA30/0
A47
OA30/0
A47
OA30/0
A47
OA30/0
A47
OA30/0
A47
OA30/0
A47
OA30/0
A47
OA30/0
A47
OA30/0
A47
OA30/0
A47
OA30/0
A47
OA30/0
A47
OA30/0
A47
OA30/0
A47
OA30/0
A47
OA30/0
A47
OA30/0
A47
OA30/0
A47
OA30/0
A47
OA30/0
A47
OA30/0
A47
OA30/0
A47
OA30/0
A47
OA30/0
A47
OA30/0
A47
OA30/0
A47
OA30/0
A47
OA30/0
A47
OA30/0
A47
OA30/0
A47
OA30/0
A47
OA30/0
A47
OA30/0
A47
OA30/0
A47
OA30/0
A47
OA30/0
A47
OA30/0
A47
OA30/0
A47
OA30/0
A47
OA30/0
A47
OA30/0
A47
OA30/0
A47
OA30/0
A47
OA30/0
A47
OA30/0
A47
OA30/0
A47
OA30/0
A47
OA30/0
A47
OA30/0
A47
OA30/0
A47
OA30/0
A47
OA30/0
A47
OA30/0
A47
OA30/0
A47
OA30/0
A47
OA30/0
A47
OA30/0
A47
OA30/0
A47
OA30/0
A47
OA30/0
A47
OA30/0
A47
OA30/0
A47
OA30/0
A47
OA30/0
A47
OA30/0
A47
OA30/0
A47
OA30/0
A47
OA30/0
A47
OA30/0
A47
OA30/0
A47
OA30/0
A47
OA30/0
A47
OA30/0
A47
OA30/0
A47
OA30/0
A47
OA30/0
A47
OA30/0
A47
OA30/0
A47
OA30/0
A47
OA30/0
A47
OA30/0
A47
OA30/0
A47
OA30/0
A47
OA30/0
A47
OA30/0
A47
OA30/0
A47
OA30/0
A47
OA30/0
A47
OA30/0
A47
OA30/0
A47
OA30/0
A47
OA30/0
A47
OA30/0
A47
OA30/0
A47
OA30/0
A47
OA30/0
A47
OA30/0
A47
OA30/0
A47
OA30/0
A47
OA30/0
A47
OA30/0
A47
OA30/0
A47
OA30/0
A47
OA30/0
A47
OA30/0
A47
OA30/0
A47
OA30/0
A47
OA30/0
A47
OA30/0
A47
OA30/0
A47
OA30/0
A47
OA30/0
A47
OA30/0
A47
OA30/0
A47
OA30/0
A47
OA30/0
A47
OA30/0
A47
OA30/0
A47
OA30/0
A47
OA30/0
A47
OA30/0
A47
OA30/0
A47
OA30/0
A47
OA30/0
A47
OA30/0
A47
OA30/0
A47
OA30/0
A47
OA30/0
A47
OA30/0
A47
OA30/0
A47
OA30/0
A47
OA30/0
A47
OA30/0
A47
OA30/0
A47
OA30/0
A47
OA30/0
A47
OA30/0
A47
OA30/0
A47
OA30/0
A47
OA30/0
A47
OA30/0
A47
OA30/0
A47
OA30/0
A47
OA30/0
A47
OA30/0
A47
OA30/0
A47
OA30/0
A47
OA30/0
A47
OA30/0
A47
OA30/0
A47
OA30/0
A47
OA30/0
A47
OA30/0
A47
OA30/0
A47
OA30/0
A47
OA30/0
A47
OA30/0
A47
OA30/0
A47
OA30/0
A47
OA30/0
A47
OA30/0
A47
OA30/0
A47
OA30/0
A47
OA30/0
A47
OA30/0
A47
OA30/0
A47
OA30/0
A47
OA30/0
A47
OA30/0
A40/0
A40/0
A40/0
A40/0
A40/0
A40/0
A40/0
A40/0
A40/0
A40/0
A40/0
A40/0
A40/0
A40/0
A40</td> <td>bin 505
55
75p
100p
20p
55
100p
55
55
100p
55
55
100p
55
55
100p
55
55
100p
55
55
100p
55
55
100p
55
55
55
55
55
55
55
55
55
5</td> <td>p 24 pin p 24 pin p 28 pin p 40 pin FILA PLAS A 400V 6A 400V 6A 400V 8A 400V 8A 400V 8A 400V 8A 400V 8A 400V 12A 5000 THYRIS 3A 400V 8A 600V 12A 5000 THYRIS 3A 400V 8A 600V 12A 400V 16A 400V 12A 400V 16A 400V 12A 400V 12A 400V 8A 400V 8A 600V 12A 400V 12A 400V 12A 400V 12A 400V 12A 400V 12A 400V 12A 400V 12A 400V 12A 401 12A 400V 12A 402V 12A 400V 2N3525 2N4444 2N5060 144444</td> <td>70p
80p
100p
CS
TIC
60p
70p
88p
75p
95p
105p
130p
130p
130p
140p
140p
140p
140p
140p
140p
140p
14</td> | 2N428E
2N1034E
2N1034E
2N1040E
2N1034E
2N1040E
2N124
2N124
2N124
2N124
2N124
2N124
2N124
2N124
2N124
2N124
2N124
2N124
2N124
2N124
2N124
2N124
2N124
2N124
2N124
2N124
2N124
2N124
2N124
2N124
2N124
2N124
2N124
2N124
2N124
2N124
2N124
2N124
2N124
2N124
2N124
2N124
2N124
2N124
2N124
2N124
2N124
2N124
2N124
2N124
2N124
2N124
2N124
2N124
2N124
2N124
2N124
2N124
2N124
2N124
2N124
2N124
2N124
2N124
2N124
2N124
2N124
2N124
2N124
2N124
2N124
2N124
2N124
2N124
2N124
2N124
2N124
2N124
2N124
2N124
2N124
2N124
2N124
2N124
2N124
2N124
2N124
2N124
2N124
2N124
2N124
2N124
2N124
2N124
2N124
2N124
2N124
2N124
2N124
2N124
2N124
2N124
2N124
2N124
2N124
2N124
2N124
2N124
2N124
2N124
2N124
2N124
2N124
2N124
2N124
2N124
2N124
2N124
2N124
2N124
2N124
2N124
2N124
2N124
2N124
2N124
2N124
2N124
2N124
2N124
2N124
2N124
2N124
2N124
2N124
2N124
2N124
2N124
2N124
2N124
2N124
2N124
2N124
2N124
2N124
2N124
2N124
2N124
2N124
2N124
2N124
2N124
2N124
2N124
2N124
2N124
2N124
2N124
2N124
2N124
2N124
2N124
2N124
2N124
2N124
2N124
2N124
2N124
2N124
2N124
2N124
2N124
2N124
2N124
2N124
2N124
2N124
2N124
2N124
2N124
2N124
2N124
2N124
2N124
2N124
2N124
2N124
2N124
2N124
2N124
2N124
2N124
2N124
2N124
2N124
2N124
2N124
2N124
2N124
2N124
2N124
2N124
2N124
2N124
2N124
2N124
2N124
2N124
2N124
2N124
2N124
2N124
2N124
2N124
2N124
2N124
2N124
2N124
2N124
2N124
2N124
2N124
2N124
2N124
2N124
2N124
2N124
2N124
2N124
2N124
2N124
2N124
2N124
2N124
2N124
2N124
2N124
2N124
2N124
2N124
2N124
2N124
2N124
2N124
2N124
2N124
2N124
2N124
2N124
2N124
2N124
2N124
2N124
2N124
2N124
2N124
2N124
2N124
2N124
2N124
2N124
2N124
2N124
2N124
2N124
2N124
2N124
2N124
2N124
2N124
2N124
2N124
2N124
2N124
2N124
2N124
2N124
2N124
2N124
2N124
2N124
2N124
2N124
2N124
2N124
2N124
2N124
2N124
2N124
2N124
2N124
2N124
2N124
2N124
2N124
2N124
2N124
2N124
2N124
2N124
2N124
2N124
2N124
2N124
2N124
2N124
2N124
2N124
2N124
2N124
2N124
2N124
2N124
2N124
2N124
2N124
2N124
2N124
2N124
2N124
2N124
2N124
2N124
2N124
2N124
2N124
2N124
2N124
2N124
2N124
2N124
2N124
2N124
2N124
2N124
2N124
2N124
2N124
2N124
2 | 5300 + 140 -
140 - 140 - 140 - | 8 pin 1
14 pin 1
16 pin 1
BFX29
BFX80/5
BFX86/7
BFX86/7
BFX88
BFX88
BFX88
BFX88
BFX88
BFX88
BFX88
BFX88
BFX88
BFX88
BFX88
BFX88
BFX88
BFX88
BFX88
BFX88
BFX88
BFX88
BFX88
BFX88
BFX88
BFX88
BFX88
BFX88
BFX88
BFX88
BFX88
BFX88
BFX88
BFX88
BFX88
BFX88
BFX88
BFX88
BFX88
BFX88
BFX88
BFX88
BFX88
BFX88
BFX88
BFX88
BFX88
BFX88
BFX88
BFX88
BFX88
BFX88
BFX88
BFX88
BFX88
BFX88
BFX88
BFX88
BFX88
BFX88
BFX88
BFX88
BFX88
BFX88
BFX88
BFX88
BFX88
BFX88
BFX88
BFX88
BFX88
BFX88
BFX88
BFX88
BFX88
BFX88
BFX88
BFX88
BFX88
BFX88
BFX88
BFX88
BFX88
BFX88
BFX88
BFX88
BFX88
BFX88
BFX88
BFX88
BFX88
BFX88
BFX88
BFX88
BFX88
BFX88
BFX88
BFX88
BFX88
BFX88
BFX88
BFX88
BFX88
BFX88
BFX88
BFX88
BFX88
BFX88
BFX88
BFX88
BFX88
BFX88
BFX88
BFX88
BFX88
BFX88
BFX88
BFX88
BFX88
BFX88
BFX88
BFX88
BFX88
BFX88
BFX88
BFX88
BFX88
BFX88
BFX88
BFX88
BFX88
BFX88
BFX88
BFX88
BFX88
BFX88
BFX88
BFX88
BFX88
BFX88
BFX88
BFX88
BFX88
BFX88
BFX88
BFX88
BFX88
BFX88
BFX88
BFX88
BFX88
BFX88
BFX88
BFX88
BFX88
BFX88
BFX88
BFX88
BFX88
BFX88
BFX88
BFX88
BFX88
BFX88
BFX88
BFX88
BFX88
BFX88
BFX88
BFX88
BFX88
BFX88
BFX88
BFX88
BFX88
BFX88
BFX88
BFX88
BFX88
BFX88
BFX88
BFX88
BFX88
BFX88
BFX88
BFX88
BFX88
BFX88
BFX88
BFX88
BFX88
BFX88
BFX88
BFX88
BFX88
BFX88
BFX88
BFX88
BFX88
BFX88
BFX88
BFX88
BFX88
BFX88
BFX88
BFX88
BFX88
BFX88
BFX88
BFX88
BFX88
BFX88
BFX88
BFX88
BFX88
BFX88
BFX88
BFX88
BFX88
BFX88
BFX88
BFX88
BFX88
BFX88
BFX88
BFX88
BFX88
BFX88
BFX88
BFX88
BFX88
BFX88
BFX88
BFX88
BFX88
BFX88
BFX88
BFX88
BFX88
BFX88
BFX88
BFX88
BFX88
BFX88
BFX88
BFX88
BFX88
BFX88
BFX88
BFX88
BFX88
BFX88
BFX88
BFX88
BFX88
BFX88
BFX88
BFX88
BFX88
BFX88
BFX88
BFX88
BFX88
BFX88
BFX88
BFX88
BFX88
BFX88
BFX88
BFX88
BFX88
BFX88
BFX88
BFX88
BFX88
BFX88
BFX88
BFX88
BFX88
BFX88
BFX88
BFX88
BFX88
BFX88
BFX88
BFX88
BFX88
BF | 3pp 1 0pp 2 1pp 2 27pp 27pp 27pp 24pp 27pp 24pp 24pp 24pp 24pp 24pp 24pp 224pp 224p 225pp 224p 225pp 2250p 2200pp 225p 90p 90p 90p 90p 225p 90p 30p 300p 30p
 | 8 pin 16p
0 pin 18p
2 pin 22p
TIP33C
TIP34A
TIP34A
TIP35A
TIP35A
TIP36A
TIP36A
TIP41C
TIP41C
TIP422A
TIP41A
TIP422A
TIP422A
TIP422A
TIP422A
TIP422A
TIP422
TIP422
TIP422
TIP422
TIP422
TIP422
TIP422
TIP422
TIP422
TIP422
TIP422
TIP422
TIP422
TIP422
TIP422
TIP425
TIS93
ZTX500
ZTX500
ZTX502
ZTX502
ZTX502
ZTX502
ZTX502
ZTX502
ZTX502
ZTX502
ZTX502
ZTX502
ZTX502
ZTX502
ZTX502
ZTX502
ZTX502
ZTX502
ZTX502
ZTX502
ZTX502
ZTX502
ZTX502
ZTX502
ZTX502
ZTX502
ZTX502
ZTX502
ZTX502
ZTX502
ZTX502
ZTX502
ZTX502
ZTX502
ZTX502
ZTX502
ZTX502
ZTX502
ZTX502
ZTX502
ZTX502
ZTX502
ZTX502
ZTX502
ZTX502
ZTX502
ZTX502
ZTX502
ZTX502
ZTX502
ZTX502
ZTX502
ZTX502
ZTX502
ZTX502
ZTX502
ZTX502
ZTX502
ZTX502
ZTX502
ZTX502
ZTX502
ZTX502
ZTX502
ZTX502
ZTX502
ZTX502
ZTX502
ZTX502
ZTX502
ZTX502
ZTX502
ZTX502
ZTX502
ZTX502
ZTX502
ZTX502
ZTX502
ZTX502
ZTX502
ZTX502
ZTX502
ZTX502
ZTX502
ZTX502
ZTX502
ZTX502
ZTX502
ZTX502
ZTX502
ZTX502
ZTX502
ZTX502
ZTX502
ZTX502
ZTX502
ZTX502
ZTX502
ZTX502
ZTX502
ZTX502
ZTX502
ZTX502
ZTX502
ZTX502
ZTX502
ZTX502
ZTX502
ZTX502
ZTX502
ZTX502
ZTX502
ZTX502
ZTX502
ZTX502
ZTX502
ZTX502
ZTX502
ZTX502
ZTX502
ZTX502
ZTX502
ZTX502
ZTX502
ZTX502
ZTX502
ZTX502
ZTX502
ZTX502
ZTX502
ZTX502
ZTX502
ZTX502
ZTX502
ZTX502
ZTX502
ZTX502
ZTX502
ZTX502
ZTX502
ZTX502
ZTX502
ZTX502
ZTX502
ZTX502
ZTX502
ZTX502
ZTX502
ZTX502
ZTX502
ZTX502
ZTX502
ZTX502
ZTX502
ZTX502
ZTX502
ZTX502
ZTX502
ZTX502
ZTX502
ZTX502
ZTX502
ZTX502
ZTX502
ZTX502
ZTX502
ZTX502
ZTX502
ZTX502
ZTX502
ZTX502
ZTX502
ZTX502
ZTX502
ZTX502
ZTX502
ZTX502
ZTX502
ZTX502
ZTX502
ZTX502
ZTX502
ZTX502
ZTX502
ZTX502
ZTX502
ZTX502
ZTX502
ZTX502
ZTX502
ZTX502
ZTX502
ZTX502
ZTX502
ZTX502
ZTX502
ZTX502
ZTX502
ZTX502
ZTX502
ZTX502
ZTX502
ZTX502
ZTX502
ZTX502
ZTX502
ZTX502
ZTX502
ZTX502
ZTX502
ZTX502
ZTX502
ZTX502
ZTX502
ZTX502
ZTX502
ZTX502
ZTX502
ZTX502
ZTX502
ZTX502
ZTX502
ZTX502
ZTX502
ZTX502
ZTX502
ZTX502
ZTX502
ZTX502
ZTX502
ZTX502
ZTX502
ZTX502
ZTX502
ZTX502
ZTX502
ZTX502
ZTX502
ZTX502
ZTX502
ZTX502
ZTX502
ZTX502
ZTX502
ZTX502
ZTX502
ZTX502
ZTX502
ZTX502
ZTX502
ZTX502
ZTX502
ZTX502
ZTX502
ZT | 24 pini
28 pini
30 p
30 p
30 p
30 p
30 p
30 p
30 p
30 p
 | 24p
26p
26p
26p
26p
20302
2N37064
2N37064
2N37064
2N3706
2N3706
2N3706
2N3706
2N3706
2N3706
2N3706
2N3706
2N3902
2N3806
2N3902
2N4123/
2N44037
2N44037
2N44037
2N44037
2N44037
2N44037
2N44037
2N44037
2N44037
2N44037
2N44037
2N44037
2N44037
2N44037
2N44037
2N44037
2N44037
2N44037
2N44037
2N44037
2N44037
2N44037
2N44037
2N44037
2N44037
2N44037
2N44037
2N44037
2N44037
2N44037
2N44037
2N44037
2N44037
2N44037
2N44037
2N44037
2N44037
2N44037
2N44037
2N44037
2N44037
2N44037
2N44037
2N44037
2N44037
2N44037
2N44037
2N44037
2N44037
2N44037
2N44037
2N44037
2N44037
2N44037
2N44037
2N44037
2N44037
2N44037
2N44037
2N44037
2N44037
2N44037
2N44037
2N44037
2N44037
2N44037
2N44037
2N44037
2N44037
2N44037
2N44037
2N44037
2N44037
2N44037
2N44037
2N44037
2N44037
2N44037
2N44037
2N44037
2N44037
2N44037
2N44037
2N44037
2N44037
2N44037
2N44037
2N44037
2N44037
2N44037
2N44037
2N44037
2N44037
2N44037
2N44037
2N44037
2N44037
2N44037
2N44037
2N44037
2N44037
2N44037
2N44037
2N44037
2N44037
2N44037
2N44037
2N44037
2N44037
2N44037
2N44037
2N44037
2N44037
2N44037
2N44037
2N44037
2N44037
2N44037
2N44037
2N44037
2N44037
2N44037
2N44037
2N44037
2N44037
2N44037
2N44037
2N44037
2N44037
2N44037
2N44037
2N44037
2N44037
2N44037
2N44037
2N44037
2N44037
2N44037
2N44037
2N44037
2N44037
2N44037
2N44037
2N44037
2N44037
2N44037
2N44037
2N44037
2N44037
2N44037
2N44037
2N4405
2N4405
2N4405
2N4405
2N4405
2N4405
2N4405
2N4405
2N4405
2N4405
2N4405
2N4405
2N4405
2N4405
2N4405
2N4405
2N4405
2N4405
2N4405
2N4405
2N4405
2N4405
2N4405
2N4405
2N4405
2N4405
2N4405
2N4405
2N4405
2N4405
2N4405
2N4405
2N4405
2N4405
2N4405
2N4405
2N4405
2N4405
2N4405
2N4405
2N4405
2N4405
2N4405
2N4405
2N4405
2N4405
2N4405
2N4405
2N4405
2N4405
2N4405
2N4405
2N4405
2N4405
2N4405
2N4405
2N4405
2N4405
2N4405
2N4405
2N4405
2N4405
2N4405
2N4405
2N4405
2N4405
2N4405
2N4405
2N4405
2N4405
2N4405
2N4405
2N4405
2N4405
2N4405
2N4405
2N4405
2N4405
2N4505
2N4505
2N4505
2N4505
2N4505
2N4505
2N4505
2N4505
2N4505
2N4505
2N4505
2N4505
2N4505
2N4505
2N4505
2N4505
2N4505
2N4505
2N4505
2N4505
2N4505
2N4505
2N5 | 8 pin
14 pin
250p
4 48p
5 10p
200p
200p
200p
200p
30p
30p
30p
30p
30p
30p
30p | 25p 18 p
35p 20 p
40p 22 p
40871/2
DIOD
BY127
BY127
BY127
BY127
BY127
BY127
BY127
DA30/0
A47
OA30/0
A47
OA30/0
A47
OA30/0
A47
OA30/0
A47
OA30/0
A47
OA30/0
A47
OA30/0
A47
OA30/0
A47
OA30/0
A47
OA30/0
A47
OA30/0
A47
OA30/0
A47
OA30/0
A47
OA30/0
A47
OA30/0
A47
OA30/0
A47
OA30/0
A47
OA30/0
A47
OA30/0
A47
OA30/0
A47
OA30/0
A47
OA30/0
A47
OA30/0
A47
OA30/0
A47
OA30/0
A47
OA30/0
A47
OA30/0
A47
OA30/0
A47
OA30/0
A47
OA30/0
A47
OA30/0
A47
OA30/0
A47
OA30/0
A47
OA30/0
A47
OA30/0
A47
OA30/0
A47
OA30/0
A47
OA30/0
A47
OA30/0
A47
OA30/0
A47
OA30/0
A47
OA30/0
A47
OA30/0
A47
OA30/0
A47
OA30/0
A47
OA30/0
A47
OA30/0
A47
OA30/0
A47
OA30/0
A47
OA30/0
A47
OA30/0
A47
OA30/0
A47
OA30/0
A47
OA30/0
A47
OA30/0
A47
OA30/0
A47
OA30/0
A47
OA30/0
A47
OA30/0
A47
OA30/0
A47
OA30/0
A47
OA30/0
A47
OA30/0
A47
OA30/0
A47
OA30/0
A47
OA30/0
A47
OA30/0
A47
OA30/0
A47
OA30/0
A47
OA30/0
A47
OA30/0
A47
OA30/0
A47
OA30/0
A47
OA30/0
A47
OA30/0
A47
OA30/0
A47
OA30/0
A47
OA30/0
A47
OA30/0
A47
OA30/0
A47
OA30/0
A47
OA30/0
A47
OA30/0
A47
OA30/0
A47
OA30/0
A47
OA30/0
A47
OA30/0
A47
OA30/0
A47
OA30/0
A47
OA30/0
A47
OA30/0
A47
OA30/0
A47
OA30/0
A47
OA30/0
A47
OA30/0
A47
OA30/0
A47
OA30/0
A47
OA30/0
A47
OA30/0
A47
OA30/0
A47
OA30/0
A47
OA30/0
A47
OA30/0
A47
OA30/0
A47
OA30/0
A47
OA30/0
A47
OA30/0
A47
OA30/0
A47
OA30/0
A47
OA30/0
A47
OA30/0
A47
OA30/0
A47
OA30/0
A47
OA30/0
A47
OA30/0
A47
OA30/0
A47
OA30/0
A47
OA30/0
A47
OA30/0
A47
OA30/0
A47
OA30/0
A47
OA30/0
A47
OA30/0
A47
OA30/0
A47
OA30/0
A47
OA30/0
A47
OA30/0
A47
OA30/0
A47
OA30/0
A47
OA30/0
A47
OA30/0
A47
OA30/0
A47
OA30/0
A47
OA30/0
A47
OA30/0
A47
OA30/0
A47
OA30/0
A47
OA30/0
A47
OA30/0
A47
OA30/0
A47
OA30/0
A47
OA30/0
A47
OA30/0
A47
OA30/0
A47
OA30/0
A47
OA30/0
A47
OA30/0
A47
OA30/0
A47
OA30/0
A47
OA30/0
A47
OA30/0
A47
OA30/0
A47
OA30/0
A47
OA30/0
A47
OA30/0
A47
OA30/0
A47
OA30/0
A47
OA30/0
A47
OA30/0
A47
OA30/0
A47
OA30/0
A47
OA30/0
A47
OA30/0
A47
OA30/0
A47
OA30/0
A47
OA30/0
A47
OA30/0
A47
OA30/0
A47
OA30/0
A47
OA30/0
A40/0
A40/0
A40/0
A40/0
A40/0
A40/0
A40/0
A40/0
A40/0
A40/0
A40/0
A40/0
A40/0
A40/0
A40 | bin 505
55
75p
100p
20p
55
100p
55
55
100p
55
55
100p
55
55
100p
55
55
100p
55
55
100p
55
55
100p
55
55
55
55
55
55
55
55
55
5
 | p 24 pin p 24 pin p 28 pin p 40 pin FILA PLAS A 400V 6A 400V 6A 400V 8A 400V 8A 400V 8A 400V 8A 400V 8A 400V 12A 5000 THYRIS 3A 400V 8A 600V 12A 5000 THYRIS 3A 400V 8A 600V 12A 400V 16A 400V 12A 400V 16A 400V 12A 400V 12A 400V 8A 400V 8A 600V 12A 400V 12A 400V 12A 400V 12A 400V 12A 400V 12A 400V 12A 400V 12A 400V 12A 401 12A 400V 12A 402V 12A 400V 2N3525 2N4444 2N5060 144444 | 70p
80p
100p
CS
TIC
60p
70p
88p
75p
95p
105p
130p
130p
130p
140p
140p
140p
140p
140p
140p
140p
14 |
| 00 £16
TORS
98
905 45p
906 45p
908 45p
908 45p
908 45p
912 45p
915 45p
915 45p
915 45p
915 45p
915 45p
924 45p
925 45p
927 45p
928 45p
929 75p
929 75p
700p
700p
700p
700p
700p

 | 2N428E
2N1034E
2N1034E
2N1040E
2NA24
4D161/2
8C107/8
BC107/8
BC147/8
BC147/8
BC147/8
BC147/8
BC147/8
BC147/8
BC147/8
BC147/8
BC147/8
BC147/8
BC147/8
BC147/8
BC147/8
BC147/8
BC147/8
BC147/8
BC147/8
BC147/8
BC147/8
BC147/8
BC147/8
BC247/8
BC247/8
BC247/8
BC247/8
BC247/8
BC377
BC337
BC347
BC347
BC347
BC347
BC347
BC347
BC347
BC347
BC347
BC347
BC347
BC347
BC347
BC347
BC347
BC347
BC347
BC347
BC347
BC347
BC347
BC347
BC347
BC347
BC347
BC347
BC347
BC347
BC347
BC347
BC347
BC347
BC347
BC347
BC347
BC347
BC347
BC347
BC347
BC347
BC347
BC347
BC347
BC347
BC347
BC347
BC347
BC347
BC347
BC347
BC347
BC347
BC347
BC347
BC347
BC347
BC347
BC347
BC347
BC347
BC347
BC347
BC347
BC347
BC347
BC347
BC347
BC347
BC347
BC347
BC347
BC347
BC347
BC347
BC347
BC347
BC347
BC347
BC347
BC347
BC347
BC347
BC347
BC347
BC347
BC347
BC347
BC347
BC347
BC347
BC347
BC347
BC347
BC347
BC347
BC347
BC347
BC347
BC347
BC347
BC347
BC347
BC347
BC347
BC347
BC347
BC347
BC347
BC347
BC347
BC347
BC347
BC347
BC347
BC347
BC347
BC347
BC347
BC347
BC347
BC347
BC347
BC347
BC347
BC347
BC347
BC347
BC347
BC347
BC347
BC347
BC347
BC347
BC347
BC347
BC347
BC347
BC347
BC347
BC347
BC347
BC347
BC347
BC347
BC347
BC347
BC347
BC347
BC347
BC347
BC347
BC347
BC347
BC347
BC347
BC347
BC347
BC347
BC347
BC347
BC347
BC347
BC347
BC347
BC347
BC347
BC347
BC347
BC347
BC347
BC347
BC347
BC347
BC347
BC347
BC347
BC347
BC347
BC347
BC347
BC347
BC347
BC347
BC347
BC347
BC347
BC347
BC347
BC347
BC347
BC347
BC347
BC347
BC347
BC347
BC347
BC347
BC347
BC347
BC347
BC347
BC347
BC347
BC347
BC347
BC347
BC347
BC347
BC347
BC347
BC347
BC347
BC347
BC347
BC347
BC347
BC347
BC347
BC347
BC347
BC347
BC347
BC347
BC347
BC347
BC347
BC347
BC347
BC347
BC347
BC347
BC347
BC347
BC347
BC347
BC347
BC347
BC347
BC347
BC347
BC347
BC347
BC347
BC347
BC347
BC347
BC347
BC347
BC347
BC347
BC347
BC347
BC347
BC347
BC347
BC347
BC347
BC347
BC347
BC347
BC347
BC347
BC347
BC347
BC347
BC347
BC347
BC347
BC347
BC347
BC347
BC347
BC347
BC347
BC347
BC347
BC347
BC347
BC347
BC347
BC347
BC347
BC347
BC347
BC347
BC347
BC347
BC347
BC347
BC347
BC347
BC347
BC347
BC347
B | 5300 5300 5300 5300 5300 5300 5300 5300 | 8 pin 1
14 pin 1
16 pin 1
BFX29
BFX80/5
BFX86/7
BFX88
BFX88
BFX88
BFX88
BFX88
BFX88
BFX88
BFY50/2
BHY80
BHY80
BU108
BU108
BU108
BU108
BU108
BU108
BU108
BU108
BU108
BU108
BU108
BU108
BU108
BU108
BU108
BU108
BU108
BU108
BU108
BU108
BU108
BU108
BU108
BU108
BU108
BU108
BU108
BU108
BU108
BU108
BU108
BU108
BU108
BU108
BU108
BU108
BU108
BU108
BU108
BU108
BU108
BU108
BU108
BU108
BU108
BU108
BU108
BU108
BU108
BU108
BU108
BU108
BU108
BU108
BU108
BU108
BU108
BU108
BU108
BU108
BU108
BU108
BU108
BU108
BU108
BU108
BU108
BU108
BU108
BU108
BU108
BU108
BU208
BU208
BU208
BU208
BU208
BU208
BU208
BU208
BU208
BU208
BU208
BU208
BU208
BU208
BU208
BU208
BU208
BU208
BU208
BU208
BU208
BU208
BU208
BU208
BU208
BU208
BU208
BU208
BU208
BU208
BU208
BU208
BU208
BU208
BU208
BU208
BU208
BU208
BU208
BU208
BU208
BU208
BU208
BU208
BU208
BU208
BU208
BU208
BU208
BU208
BU208
BU208
BU208
BU208
BU208
BU208
BU208
BU208
BU208
BU208
BU208
BU208
BU208
BU208
BU208
BU208
BU208
BU208
BU208
BU208
BU208
BU208
BU208
BU208
BU208
BU208
BU208
BU208
BU208
BU208
BU208
BU208
BU208
BU208
BU208
BU208
BU208
BU208
BU208
BU208
BU208
BU208
BU208
BU208
BU208
BU208
BU208
BU208
BU208
BU208
BU208
BU208
BU208
BU208
BU208
BU208
BU208
BU208
BU208
BU208
BU208
BU208
BU208
BU208
BU208
BU208
BU208
BU208
BU208
BU208
BU208
BU208
BU208
BU208
BU208
BU208
BU208
BU208
BU208
BU208
BU208
BU208
BU208
BU208
BU208
BU208
BU208
BU208
BU208
BU208
BU208
BU208
BU208
BU208
BU208
BU208
BU208
BU208
BU208
BU208
BU208
BU208
BU208
BU208
BU208
BU208
BU208
BU208
BU208
BU208
BU208
BU208
BU208
BU208
BU208
BU208
BU208
BU208
BU208
BU208
BU208
BU208
BU208
BU208
BU208
BU208
BU208
BU208
BU208
BU208
BU208
BU208
BU208
BU208
BU208
BU208
BU208
BU208
BU208
BU208
BU208
BU208
BU208
BU208
BU208
BU208
BU208
BU208
BU208
BU208
BU208
BU208
BU | 3p 1 0p 2 1p 2 27p 27p 27p 27p 27p 27p 27p 27p 280p 24p 24p 24p 225p 225p 30p 30p 30p 30p 30p 30p 30p 30p 30p 30p 30p 50p
 | 8 pin 16p
0 pin 18p
2 pin
22p
TIP33C
TIP34A
TIP35A
TIP35C
TIP36C
TIP36C
TIP41C
TIP42C
TIP42C
TIP42C
TIP42
TIP42
TIP121
TIP121
TIP122
TIP142
TIP142
TIP142
TIP142
TIP142
TIP142
TIP142
TIP142
TIP142
TIP142
TIP142
TIP142
TIP142
TIP142
TIP142
TIP142
TIP142
TIP142
TIP142
TIP142
TIP142
TIP142
TIP142
TIP142
TIP142
TIP142
TIP142
TIP142
TIP142
TIP142
TIP142
TIP142
TIP142
TIP142
TIP142
TIP142
TIP142
TIP142
TIP142
TIP142
TIP142
TIP142
TIP142
TIP142
TIP142
TIP142
TIP142
TIP142
TIP142
TIP142
TIP142
TIP142
TIP142
TIP142
TIP142
TIP142
TIP142
TIP142
TIP142
TIP142
TIP142
TIP142
TIP142
TIP142
TIP142
TIP142
TIP142
TIP142
TIP142
TIP142
TIP142
TIP142
TIP142
TIP142
TIP142
TIP142
TIP142
TIP142
TIP142
TIP142
TIP142
TIP142
TIP142
TIP142
TIP142
TIP142
TIP142
TIP142
TIP142
TIP142
TIP142
TIP142
TIP142
TIP142
TIP142
TIP142
TIP142
TIP142
TIP142
TIP142
TIP142
TIP142
TIP142
TIP142
TIP142
TIP142
TIP142
TIP142
TIP142
TIP142
TIP142
TIP142
TIP142
TIP142
TIP142
TIP142
TIP142
TIP142
TIP142
TIP142
TIP142
TIP142
TIP142
TIP142
TIP142
TIP142
TIP142
TIP142
TIP142
TIP142
TIP142
TIP142
TIP142
TIP142
TIP142
TIP142
TIP142
TIP142
TIP142
TIP142
TIP142
TIP142
TIP142
TIP142
TIP142
TIP142
TIP142
TIP142
TIP142
TIP142
TIP142
TIP142
TIP142
TIP142
TIP142
TIP142
TIP142
TIP142
TIP142
TIP142
TIP142
TIP142
TIP142
TIP144
TIP144
TIP144
TIP144
TIP144
TIP144
TIP144
TIP144
TIP144
TIP144
TIP144
TIP144
TIP144
TIP144
TIP144
TIP144
TIP144
TIP144
TIP144
TIP144
TIP144
TIP144
TIP144
TIP144
TIP144
TIP144
TIP144
TIP144
TIP144
TIP144
TIP144
TIP144
TIP144
TIP144
TIP144
TIP144
TIP144
TIP144
TIP144
TIP144
TIP144
TIP144
TIP144
TIP144
TIP144
TIP144
TIP144
TIP144
TIP144
TIP144
TIP144
TIP144
TIP144
TIP144
TIP144
TIP144
TIP144
TIP144
TIP144
TIP144
TIP144
TIP144
TIP144
TIP144
TIP144
TIP144
TIP144
TIP144
TIP144
TIP144
TIP144
TIP144
TIP144
TIP144
TIP144
TIP144
TIP144
TIP144
TIP144
TIP144
TIP144
TIP144
TIP144
TIP144
TIP144
TIP144
TIP144
TIP144
TIP144
TIP144
TIP144
TIP144
TIP144
TIP144
TIP144
TIP144
TIP144
TIP144
TIP144
TIP144
TIP144
TIP144
TIP144
TIP144
TIP144
TIP144
TIP144
TIP144
TIP144
TIP144
TI | 24 pini
28 pini
30 p
30 p
120 p
120 p
120 p
120 p
120 p
120 p
120 p
30 p
30 p
30 p
30 p
30 p
30 p
30 p
3 | 24p
25p
30p
21302
213702
213702
213706
213706
213706
213706
213706
213706
213706
213706
213706
213706
213706
213706
213826
213904
213904
214125
214125
214125
214125
214125
214125
214515
214515
214515
214515
214515
214515
214515
214515
214515
214515
214515
214515
214515
214515
214515
214515
214515
214515
214515
214515
214515
214515
214515
214515
214515
214515
214515
214515
214515
214515
214515
214515
214515
214515
214515
214515
214515
214515
214515
214515
214515
214515
214515
214515
214515
214515
214515
214515
214515
214515
214515
214515
214515
214515
214515
214515
214515
214515
214515
214515
214515
214515
214515
214515
214515
214515
214515
214515
214515
214515
214515
214515
214515
214515
214515
214515
214515
214515
214515
214515
214515
214515
214515
214515
214515
214515
214515
214515
214515
214515
214515
214515
214515
214515
214515
214515
214515
214515
214515
214515
214515
214515
214515
214515
214515
214515
214515
214515
214515
214515
214515
214515
214515
214515
214515
214515
214515
214515
214515
214515
214515
214515
214515
214515
214515
214515
214515
214515
214515
214515
214515
214515
214515
214515
214515
214515
214515
214515
214515
214515
214515
214515
214515
214515
214515
214515
214515
214515
214515
214515
214515
214515
214515
214515
214515
214515
214515
214515
214515
214515
214515
214515
214515
214515
214515
214515
214515
214515
214515
214515
214515
214515
214515
214515
214515
214515
214515
214515
214515
214515
214515
214515
214515
214515
214515
214515
214515
214515
214515
214515
214515
214515
214515
214515
214515
214515
214515
214515
214515
214515
214515
214515
214515
214515
214515
214515
214515
214515
214515
214515
214515
214515
214515
214515
214515
214515
214515
214515
214515
214515
214515
214515
214515
214515
214515
214515
214515
214515
214515
214515
214515
214515
214515
214515
214515
214515
214515
214515
214515
214515
214515
214515
214515
214515
214515
214515
214515
214515
214515
214515
214515
214515
214515
214515
214515
214515
214515
214515
214515
214515
214515
214515
214515
214515
214515
214515
21451 | 8 pin
14 pin
250p
4 48p
5 10p
200p
200p
200p
200p
30p
30p
30p
30p
30p
30p
30p
 | 25p 18 p
35p 20 p
40p 22 p
409 22 p
40871/2
BY127
BYX3600
OA47
OA30/9
DA200
OA200
OA202
IN914
IN916
IN916
IN916
IN916
IN916
IN916
IN916
IN916
IN916
IN916
IN916
IN916
IN916
IN916
IN916
IN916
IN916
IN916
IN916
IN916
IN916
IN916
IN916
IN916
IN916
IN916
IN916
IN916
IN916
IN916
IN916
IN916
IN916
IN916
IN916
IN916
IN916
IN916
IN916
IN916
IN916
IN916
IN916
IN916
IN916
IN916
IN916
IN916
IN916
IN916
IN916
IN916
IN916
IN916
IN916
IN916
IN916
IN916
IN916
IN916
IN916
IN916
IN916
IN916
IN916
IN916
IN916
IN916
IN916
IN916
IN916
IN916
IN916
IN916
IN916
IN916
IN916
IN916
IN916
IN916
IN916
IN916
IN916
IN916
IN916
IN916
IN916
IN916
IN916
IN916
IN916
IN916
IN916
IN916
IN916
IN916
IN916
IN916
IN916
IN916
IN916
IN916
IN916
IN916
IN916
IN916
IN916
IN916
IN916
IN916
IN916
IN916
IN916
IN916
IN916
IN916
IN916
IN916
IN916
IN916
IN916
IN916
IN916
IN916
IN916
IN916
IN916
IN916
IN916
IN916
IN916
IN916
IN916
IN916
IN916
IN916
IN916
IN916
IN916
IN916
IN916
IN916
IN916
IN916
IN916
IN916
IN916
IN916
IN916
IN916
IN916
IN916
IN916
IN916
IN916
IN916
IN916
IN916
IN916
IN916
IN916
IN916
IN916
IN916
IN916
IN916
IN916
IN916
IN916
IN916
IN916
IN916
IN916
IN916
IN916
IN916
IN916
IN916
IN916
IN916
IN916
IN916
IN916
IN916
IN916
IN916
IN916
IN916
IN916
IN916
IN916
IN916
IN916
IN916
IN916
IN916
IN916
IN916
IN916
IN916
IN916
IN916
IN916
IN916
IN916
IN916
IN916
IN916
IN916
IN916
IN916
IN916
IN916
IN916
IN916
IN916
IN916
IN916
IN916
IN916
IN916
IN916
IN916
IN916
IN916
IN916
IN916
IN916
IN916
IN916
IN916
IN916
IN916
IN916
IN916
IN916
IN916
IN916
IN916
IN916
IN916
IN916
IN916
IN916
IN916
IN916
IN916
IN916
IN916
IN916
IN916
IN916
IN916
IN916
IN916
IN916
IN916
IN916
IN916
IN916
IN916
IN916
IN916
IN916
IN916
IN916
IN916
IN916
IN916
IN916
IN916
IN916
IN916
IN916
IN916
IN916
IN916
IN916
IN916
IN916
IN916
IN916
IN916
IN916
IN916
IN916
IN916
IN916
IN916
IN916
IN916
IN916
IN916
IN916
IN916
IN916
IN916
IN916
IN916
IN916
IN916
IN916
IN916
IN916
IN916
IN916
IN916
IN916
IN916
IN916
IN916
IN916
IN916
IN916
IN916
IN916
IN916
IN916
IN916
IN916
IN916
IN916
IN916
IN916
IN916
IN | in 50
in 60
75p
100p
ES
122p
220p
95p
95p
95p
95p
95p
95p
95p
95p
95p
95 | Imp 24 pin Imp 28 pin Imp 28 pin Imp 40 pin Imp 28 pin Imp 40 pin Imp 24 pin PLAS 3A 400V SA 400V 8A 400V Imp 12A 400V Imp 12A 500V Imp 12A 500V Imp 12A 500V Imp 12A 400V Imp 12A 500V Imp 12A 400V Imp 12A 500V Imp 12A 400V Imp 12A 400V I | 70p
80p
100p
CS
TIC
60p
70p
88p
75p
95p
105p
110p
130p
130p
130p
140p
140p
140p
140p
140p
140p
140p
14
 |
| 00 £16
TORS
1905 45p
908 45p
908 45p
908 45p
908 45p
915 45p
915 45p
915 45p
924 45p
900 700 500
900 700 700 500
900 700 700 700 700
900 700 700 700 700 700
900 700 700 700 700 700 700 700 700 700

 | 2N428E
2N1034E
2N1034E
2N1040E
2NA2434
AD161/2
BC107/8
BC109C
BC117/8
BC147/8
BC147/8
BC147/8
BC147/8
BC147/8
BC147/8
BC147/8
BC147/8
BC147/8
BC147/8
BC147/8
BC147/8
BC147/8
BC147/8
BC147/8
BC147/8
BC147/8
BC147/8
BC147/8
BC147/8
BC147/8
BC147/8
BC237
BC237
BC237
BC237
BC237
BC237
BC337
BC348
BC481
BC482
BC557B
BC559C
BC559C
BC559C
BC571
BD132
BD132/8
BD133/6
BD133/8
BD132/8
BD133/8
BD140
BD189
BD140
BD189
BC142
BC142
BC142
BC142
BC142
BC142
BC142
BC142
BC142
BC142
BC142
BC142
BC142
BC142
BC142
BC142
BC142
BC142
BC142
BC142
BC142
BC142
BC142
BC142
BC142
BC142
BC142
BC142
BC142
BC142
BC142
BC142
BC142
BC142
BC142
BC142
BC142
BC142
BC142
BC142
BC142
BC142
BC142
BC142
BC142
BC142
BC142
BC142
BC142
BC142
BC142
BC142
BC142
BC142
BC142
BC142
BC142
BC142
BC142
BC142
BC142
BC142
BC142
BC142
BC142
BC142
BC142
BC142
BC142
BC142
BC142
BC142
BC142
BC142
BC142
BC142
BC142
BC142
BC142
BC142
BC142
BC142
BC142
BC142
BC142
BC142
BC142
BC142
BC142
BC142
BC142
BC142
BC142
BC142
BC142
BC142
BC142
BC142
BC142
BC142
BC142
BC142
BC142
BC142
BC142
BC142
BC142
BC142
BC142
BC142
BC142
BC142
BC142
BC142
BC142
BC142
BC142
BC142
BC142
BC142
BC142
BC142
BC142
BC142
BC142
BC142
BC142
BC142
BC142
BC142
BC142
BC142
BC142
BC142
BC142
BC142
BC142
BC142
BC142
BC142
BC142
BC142
BC142
BC142
BC142
BC142
BC142
BC142
BC142
BC142
BC142
BC142
BC142
BC142
BC142
BC142
BC142
BC142
BC142
BC142
BC142
BC142
BC142
BC142
BC142
BC142
BC142
BC142
BC142
BC142
BC142
BC142
BC142
BC142
BC142
BC142
BC142
BC142
BC142
BC142
BC142
BC142
BC142
BC142
BC142
BC142
BC142
BC142
BC142
BC142
BC142
BC142
BC142
BC142
BC142
BC142
BC142
BC142
BC142
BC142
BC142
BC142
BC142
BC142
BC142
BC142
BC142
BC142
BC142
BC142
BC142
BC142
BC142
BC142
BC142
BC142
BC142
BC142
BC142
BC142
BC142
BC142
BC142
BC142
BC142
BC142
BC142
BC142
BC142
BC142
BC142
BC142
BC142
BC142
BC142
BC142
BC142
BC142
BC142
BC142
BC142
BC142
BC142
BC142
BC142
BC142
BC142
BC142
BC142
BC142
BC142
BC142
BC142
BC142
BC142
BC142
BC142
BC142
BC142
BC142
BC142
BC142
BC142
BC142
BC142
BC142
BC142
BC142
BC142
BC142
BC142
BC142
BC1 | 5300 5300 5300 5300 5300 5300 5300 5300 | 8 pin 1
14 pin 1
16 pin 1
BFX29
BFX80
BFX847
BFX88
BFX88
BFX88
BFX88
BFY50
BFY51/2
BFY56
BFY93
BU106
BU109
BU126
BU108
BU108
BU108
BU108
BU108
BU108
BU108
BU108
BU108
BU109
BU126
BU108
BU109
BU126
BU208
BU406
BU406
BU406
BU406
BU406
BU406
BU406
BU406
BU406
BU406
BU406
BU406
BU406
MJ2501
MJ2501
MJ2502
MJ2501
MJ2502
MJ2502
MJ2502
MJ2502
MJ2502
MJ2502
MJ2502
MJ2502
MJ2502
MJ2502
MJ2502
MJ2502
MJ2502
MJ2502
MJ2502
MJ2502
MJ2502
MJ2502
MJ2502
MJ2502
MJ2502
MJ2502
MJ2502
MJ2502
MJ2502
MJ2502
MJ2502
MJ2502
MJ2502
MJ2502
MJ2502
MJ2502
MJ2502
MJ2502
MJ2502
MJ2502
MJ2502
MJ2502
MJ2502
MJ2502
MJ2502
MJ2502
MJ2502
MJ2502
MJ2502
MJ2502
MJ2502
MJ2502
MJ2502
MJ2502
MJ2502
MJ2502
MJ2502
MJ2502
MJ2502
MJ2502
MJ2502
MJ2502
MJ2502
MJ2502
MJ2502
MJ2502
MJ2502
MJ2502
MJ2502
MJ2502
MJ2502
MJ2502
MJ2502
MJ2502
MJ2502
MJ2502
MJ2502
MJ2502
MJ2502
MJ2502
MJ2502
MJ2502
MJ2502
MJ2502
MJ2502
MJ2502
MJ2502
MJ2502
MJ2502
MJ2502
MJ2502
MJ2502
MJ2502
MJ2502
MJ2502
MJ2502
MJ2502
MJ2502
MJ2502
MJ2502
MJ2502
MJ2502
MJ2502
MJ2502
MJ2502
MJ2502
MJ2502
MJ2502
MJ2502
MJ2502
MJ2502
MJ2502
MJ2502
MJ2502
MJ2502
MJ2502
MJ2502
MJ2502
MJ2502
MJ2502
MJ2502
MJ2502
MJ2502
MJ2502
MJ2502
MJ2502
MJ2502
MJ2502
MJ2502
MJ2502
MJ2502
MJ2502
MJ2502
MJ2502
MJ2502
MJ2502
MJ2502
MJ2502
MJ2502
MJ2502
MJ2502
MJ2502
MJ2502
MJ2502
MJ2502
MJ2502
MJ2502
MJ2502
MJ2502
MJ2502
MJ2502
MJ2502
MJ2502
MJ2502
MJ2502
MJ2502
MJ2502
MJ2502
MJ2502
MJ2502
MJ2502
MJ2502
MJ2502
MJ2502
MJ2502
MJ2502
MJ2502
MJ2502
MJ2502
MJ2502
MJ2502
MJ2502
MJ2502
MJ2502
MJ2502
MJ2502
MJ2502
MJ2502
MJ2502
MJ2502
MJ2502
MJ2502
MJ2502
MJ2502
MJ2502
MJ2502
MJ2502
MJ2502
MJ2502
MJ2502
MJ2502
MJ2502
MJ2502
MJ2502
MJ2502
MJ2502
MJ2502
MJ2502
MJ2502
MJ2502
MJ2502
MJ2502
MJ2502
MJ2502
MJ2502
MJ2502
MJ2502
MJ2502
MJ2502
MJ2502
MJ2502
MJ2502
MJ2502
MJ2502
MJ2502 | 3p 1 0p 2 1p 2 27p 27p 27p 27p 180p 27p 24p 24p 24p 27p 180p 24p 24p 24p 200p 20p 200p 20p 2250 50p 50p 50p 50p 50p 50p 50p 50p 50p 50p 50p
 | 8 pin 16p
0 pin 18p
2 pin
22p
11P33C
11P34A
11P35A
11P35C
11P36C
11P36C
11P41C
11P42C
11P42C
11P42C
11P42
11P42
11P422
11P142
11P121
11P121
11P121
11P122
11P142
11P142
11P142
11P142
11P142
11P142
11P142
11P142
11P142
11P142
11P142
11P142
11P142
11P142
11P142
11P142
11P142
11P142
11P142
11P142
11P142
11P142
11P142
11P142
11P142
11P142
11P142
11P142
11P142
11P142
11P142
11P142
11P142
11P142
11P142
11P142
11P142
11P142
11P142
11P142
11P142
11P142
11P142
11P142
11P142
11P142
11P142
11P142
11P142
11P142
11P142
11P142
11P142
11P142
11P142
11P142
11P142
11P142
11P142
11P142
11P142
11P142
11P142
11P142
11P142
11P142
11P142
11P142
11P142
11P142
11P142
11P142
11P142
11P142
11P142
11P142
11P142
11P142
11P142
11P142
11P142
11P142
11P142
11P142
11P142
11P142
11P142
11P142
11P142
11P142
11P142
11P142
11P142
11P142
11P142
11P142
11P142
11P142
11P142
11P142
11P142
11P142
11P142
11P142
11P142
11P142
11P142
11P142
11P142
11P142
11P142
11P142
11P142
11P142
11P142
11P142
11P142
11P142
11P142
11P142
11P142
11P142
11P142
11P142
11P142
11P142
11P142
11P142
11P142
11P142
11P142
11P142
11P142
11P142
11P142
11P142
11P142
11P142
11P142
11P142
11P142
11P142
11P142
11P142
11P142
11P142
11P142
11P142
11P142
11P142
11P142
11P142
11P142
11P142
11P142
11P142
11P142
11P142
11P142
11P142
11P142
11P142
11P142
11P142
11P142
11P142
11P142
11P142
11P142
11P142
11P142
11P142
11P142
11P142
11P142
11P142
11P142
11P142
11P142
11P142
11P142
11P142
11P142
11P142
11P142
11P142
11P142
11P142
11P142
11P142
11P142
11P142
11P142
11P142
11P142
11P142
11P142
11P142
11P142
11P142
11P142
11P142
11P142
11P142
11P142
11P142
11P142
11P142
11P142
11P142
11P142
11P142
11P142
11P142
11P142
11P142
11P142
11P142
11P142
11P142
11P142
11P142
11P142
11P142
11P142
11P142
11P142
11P142
11P142
11P142
11P142
11P142
11P142
11P142
11P142
11P142
11P142
11P142
11P142
11P142
11P142
11P142
11P142
11P142
11P142
11P142
11P142
11P142
11P142
11P142
11P142
11P142
11P142
11P142
11P142
11P142
11P142
11P142
11P142
11P142
11P142
11P142
11P142
11P142
11P142
11P142
11P142
11P142
11P142
11P142
11 | 24 pini
28 pini
80p
30p
30p
320p
120p
120p
30p
55p
55p
80p
75p
80p
120p
120p
120p
120p
120p
120p
120p
12 | 24p
26p
26p
26p
26p
26p
280
20302
203702/
203702/
203706/
203706/
203706/
203706/
203706/
203706/
203706/
203706/
203706/
203802
203806/
204037
204037
204037
204037
204037
204037
204037
204037
204037
204037
204037
204037
204037
204037
204037
204037
204037
204037
204037
204037
204037
204037
204037
204037
204037
204037
204037
204037
204037
204037
204037
204037
204037
204037
204037
204037
204037
204037
204037
204037
204037
204037
204037
204037
204037
204037
204037
204037
204037
204037
204037
204037
204037
204037
204037
204037
204037
204037
204037
204037
204037
204037
204037
204037
204037
204037
204037
204037
204037
204037
204037
204037
204037
204037
204037
204037
204037
204037
204037
204037
204037
204037
204037
204037
204037
204037
204037
204037
204037
204037
204037
204037
204037
204037
204037
204037
204037
204037
204037
204037
204037
204037
204037
204037
204037
204037
204037
204037
204037
204037
204037
204037
204037
204037
204037
204037
204037
204037
204037
204037
204037
204037
204037
204037
204037
204037
204047
204037
204047
204037
204047
204047
204047
204047
204047
204047
204047
204047
204047
204047
204047
204047
204047
204047
204047
204047
204047
204047
204047
204047
204047
204047
204047
204047
204047
204047
204047
204047
204047
204047
204047
204047
204047
204047
204047
204047
204047
204047
204047
204047
204047
204047
204047
204047
204047
204047
204047
204047
204047
204047
204047
204047
204047
204047
204047
204047
204047
204047
204047
204047
204047
204047
204047
204047
204047
204047
204047
204047
204047
204047
204047
204047
204047
204047
204047
204047
204047
204047
204047
204047
204047
204047
204047
204047
204047
204047
204047
204047
204047
204047
204047
204047
204047
204047
204047
204047
204047
204047
204047
204047
204047
204047
204047
204047
204047
204047
204047
204047
204047
204047
204047
204047
204047
204047
204047
204047
204047
204047
204047
204047
204047
204047
204047
204047
204047
204047
204047
204047
204047
204047
204047
204047
204047
204047
204047
204047
204047
204047
20407
20407
20407
20407
20407
200 | 8 pin
14 pin
250p
4 48p
5 10p
200p
200p
200p
200p
200p
30p
30p
30p
30p
30p
30p
30p
 | 25p 18 p
35p 20 p
40p 22 c
40871/2
DIOD
BY127
BYX36300
OA47
OA47
OA47
OA47
OA47
OA47
OA47
OA47 | oin 500
500
550
550
550
550
550
550 | p 24 pin p 24 pin p 28 pin q 40 pin Adovid 40 pin FILA PLAS 3A 400V 6A 400V 6A 500V 8A 400V 8A 400V 8A 400V 8A 400V 8A 500V 12A 500O THYRIS 3A 400V 16A 500V 12A 500D THYRIS 3A 400V 12A 600V 12A 500D THYRIS 3A 400V 12A 500C 12A 500D THYRIS 3A 400V 12A 500C 12A 500C 2N5064 PCI MOUNT A00V 12A 500C 2N5060 PCI MOUNT RELA 6 or 12V [Coil SPD] 24V DC
 | 70p
80p
100p
CS
TIC
60p
70p
88p
75p
85p
105p
130p
130p
130p
130p
130p
130p
130p
130 |
| 00 £16
TORS
1905 45p
1905 45p
1906 45p
1908 45p
1908 45p
1912 45p
1912 45p
1915 45p
1914 45p
1924 45p
1915 45p
1915 45p
100 550p
100 70p
100 70p
100 90p
100 90p
100 900
100 9000
100 9000
100 9000
100 9000
100 9000
100 90
 |
2N428E
2N1034E
2N1034E
2N1040E
2NA234
2N1034E
2N124
2N124
2N124
2N124
2N127
2N127
2N127
2N127
2N127
2N127
2N127
2N127
2N127
2N127
2N127
2N127
2N127
2N127
2N127
2N127
2N127
2N127
2N127
2N127
2N127
2N127
2N127
2N127
2N127
2N127
2N127
2N127
2N127
2N127
2N127
2N127
2N127
2N127
2N127
2N127
2N127
2N127
2N127
2N127
2N127
2N127
2N127
2N127
2N127
2N127
2N127
2N127
2N127
2N127
2N127
2N127
2N127
2N127
2N127
2N127
2N127
2N127
2N127
2N127
2N127
2N127
2N127
2N127
2N127
2N127
2N127
2N127
2N127
2N127
2N127
2N127
2N127
2N127
2N127
2N127
2N127
2N127
2N127
2N127
2N127
2N127
2N127
2N127
2N127
2N127
2N127
2N127
2N127
2N127
2N127
2N127
2N127
2N127
2N127
2N127
2N127
2N127
2N127
2N127
2N127
2N127
2N127
2N127
2N127
2N127
2N127
2N127
2N127
2N127
2N127
2N127
2N127
2N127
2N127
2N127
2N127
2N127
2N127
2N127
2N127
2N127
2N127
2N127
2N127
2N127
2N127
2N127
2N127
2N127
2N127
2N127
2N127
2N127
2N127
2N127
2N127
2N127
2N127
2N127
2N127
2N127
2N127
2N127
2N127
2N127
2N127
2N127
2N127
2N127
2N127
2N127
2N127
2N127
2N127
2N127
2N127
2N127
2N127
2N127
2N127
2N127
2N127
2N127
2N127
2N127
2N127
2N127
2N127
2N127
2N127
2N127
2N127
2N127
2N127
2N127
2N127
2N127
2N127
2N127
2N127
2N127
2N127
2N127
2N127
2N127
2N127
2N127
2N127
2N127
2N127
2N127
2N127
2N127
2N127
2N127
2N127
2N127
2N127
2N127
2N127
2N127
2N127
2N127
2N127
2N127
2N127
2N127
2N127
2N127
2N127
2N127
2N127
2N127
2N127
2N127
2N127
2N127
2N127
2N127
2N127
2N127
2N127
2N127
2N127
2N127
2N127
2N127
2N127
2N127
2N127
2N127
2N127
2N127
2N127
2N127
2N127
2N127
2N127
2N127
2N127
2N127
2N127
2N127
2N127
2N127
2N127
2N127
2N127
2N127
2N127
2N127
2N127
2N127
2N127
2N127
2N127
2N127
2N127
2N127
2N127
2N127
2N127
2N127
2N127
2N127
2N127
2N127
2N127
2N127
2N127
2N127
2N127
2N127
2N127
2N127
2N127
2N127
2N127
2N127
2N127
2N127
2N127
2N127
2N127
2N127
2N127
2N127
2N127
2N127
2N127
2N127
2N127
2N127
2N127
2N127
2N127
2N127
2N127
2N127
2N127
2N127
2N127
2N127
2N127
2N127
2N127
2N127
2N127
2N127
2N127
2N127
2N127
2N127
2N127
2N127
2N127
2N127
2N127
2N127
2N127
2N127
2N127
2N127
2N127
2N127
2N127
2N127
2N127
2N | 5300 5300 5300 5300 5300 5300 5300 5300 | 8 pin 1
14 pin 1
16 pin 1
BFX29
BFX847
BFX84
BFX86/7
BFX86/7
BFX86
BFY56
BFY56
BFY56
BFY57
BFY57
BFY57
BFY57
BFY57
BFY57
BFY57
BFY57
BFY57
BFY57
BFY57
BFY57
BFY57
BFY57
BFY57
BFY57
BFY57
BFY57
BFY57
BFY57
BFY57
BFY57
BFY57
BFY57
BFY57
BFY57
BFY57
BFY57
BFY57
BFY57
BFY57
BFY57
BFY57
BFY57
BFY57
BFY57
BFY57
BFY57
BFY57
BFY57
BFY57
BFY57
BFY57
BFY57
BFY57
BFY57
BFY57
BFY57
BFY57
BFY57
BFY57
BFY57
BFY57
BFY57
BFY57
BFY57
BFY57
BFY57
BFY57
BFY57
BFY57
BFY57
BFY57
BFY57
BFY57
BFY57
BFY57
BFY57
BFY57
BFY57
BFY57
BFY57
BFY57
BFY57
BFY57
BFY57
BFY57
BFY57
BFY57
BFY57
BFY57
BFY57
BFY57
BFY57
BFY57
BFY57
BFY57
BFY57
BFY57
BFY57
BFY57
BFY57
BFY57
BFY57
BFY57
BFY57
BFY57
BFY57
BFY57
BFY57
BFY57
BFY57
BFY57
BFY57
BFY57
BFY57
BFY57
BFY57
BFY57
BFY57
BFY57
BFY57
BFY57
BFY57
BFY57
BFY57
BFY57
BFY57
BFY57
BFY57
BFY57
BFY57
BFY57
BFY57
BFY57
BFY57
BFY57
BFY57
BFY57
BFY57
BFY57
BFY57
BFY57
BFY57
BFY57
BFY57
BFY57
BFY57
BFY57
BFY57
BFY57
BFY57
BFY57
BFY57
BFY57
BFY57
BFY57
BFY57
BFY57
BFY57
BFY57
BFY57
BFY57
BFY57
BFY57
BFY57
BFY57
BFY57
BFY57
BFY57
BFY57
BFY57
BFY57
BFY57
BFY57
BFY57
BFY57
BFY57
BFY57
BFY57
BFY57
BFY57
BFY57
BFY57
BFY57
BFY57
BFY57
BFY57
BFY57
BFY57
BFY57
BFY57
BFY57
BFY57
BFY57
BFY57
BFY57
BFY57
BFY57
BFY57
BFY57
BFY57
BFY57
BFY57
BFY57
BFY57
BFY57
BFY57
BFY57
BFY57
BFY57
BFY57
BFY57
BFY57
BFY57
BFY57
BFY57
BFY57
BFY57
BFY57
BFY57
BFY57
BFY57
BFY57
BFY57
BFY57
BFY57
BFY57
BFY57
BFY57
BFY57
BFY57
BFY57
BFY57
BFY57
BFY57
BFY57
BFY57
BFY57
BFY57
BFY57
BFY57
BFY57
BFY57
BFY57
BFY57
BFY57
BFY57
BFY57
BFY57
BFY57
BFY57
BFY57
BFY57
BFY57
BFY57
BFY57
BFY57
BFY57
BFY57
BFY57
BFY57
BFY57
BFY57
BFY57
BFY57
BFY57
BFY57
BFY57
BFY57
BFY57
BFY57
BFY57
BFY57
BFY57
BFY57
BFY57
BFY57
BFY57
BFY57
BFY57
BFY57
BFY57
BFY57
BFY57
BFY57
BFY57
BFY57
BFY | Spp 1 00p 2 01p 2 02p 3 02p
 | 8 pin 16p
0 pin 18p
2 pin
22p
11P33C
11P34A
11P35A
11P35A
11P35A
11P35C
11P36A
11P36A
11P36A
11P41C
11P42C
11P42
11P42
11P422
11P42
11P42
11P42
11P42
11P42
11P42
11P42
11P42
11P42
11P42
11P42
11P42
11P42
11P42
11P42
11P42
11P42
11P42
11P42
11P42
11P42
11P42
11P42
11P42
11P42
11P42
11P42
11P42
11P42
11P42
11P42
11P42
11P42
11P42
11P42
11P42
11P42
11P42
11P42
11P42
11P42
11P42
11P42
11P42
11P42
11P42
11P42
11P42
11P42
11P42
11P42
11P42
11P42
11P42
11P42
11P42
11P42
11P42
11P42
11P42
11P42
11P42
11P42
11P42
11P42
11P42
11P42
11P42
11P42
11P42
11P42
11P42
11P42
11P42
11P42
11P42
11P42
11P42
11P42
11P42
11P42
11P42
11P42
11P42
11P42
11P42
11P42
11P42
11P42
11P42
11P42
11P42
11P42
11P42
11P42
11P42
11P42
11P42
11P42
11P42
11P42
11P42
11P42
11P42
11P42
11P42
11P42
11P42
11P42
11P42
11P42
11P42
11P42
11P42
11P42
11P42
11P42
11P42
11P42
11P42
11P42
11P42
11P42
11P42
11P42
11P42
11P42
11P42
11P42
11P42
11P42
11P42
11P42
11P42
11P42
11P42
11P42
11P42
11P42
11P42
11P42
11P42
11P42
11P42
11P42
11P42
11P42
11P42
11P42
11P42
11P42
11P42
11P42
11P42
11P42
11P42
11P42
11P42
11P42
11P42
11P42
11P42
11P42
11P42
11P42
11P42
11P42
11P42
11P42
11P42
11P42
11P42
11P42
11P42
11P42
11P42
11P42
11P42
11P42
11P42
11P42
11P42
11P42
11P42
11P42
11P42
11P42
11P42
11P42
11P42
11P42
11P42
11P42
11P42
11P42
11P42
11P42
11P42
11P42
11P42
11P42
11P42
11P42
11P42
11P42
11P42
11P42
11P42
11P42
11P42
11P42
11P42
11P42
11P42
11P42
11P42
11P42
11P42
11P42
11P42
11P42
11P42
11P42
11P42
11P42
11P42
11P42
11P42
11P42
11P42
11P42
11P42
11P42
11P42
11P42
11P42
11P42
11P42
11P42
11P42
11P42
11P42
11P42
11P42
11P42
11P42
11P42
11P42
11P42
11P42
11P42
11P42
11P42
11P42
11P42
11P42
11P42
11P42
11P42
11P42
11P42
11P42
11P42
11P42
11P42
11P42
11P42
11P42
11P42
11P42
11P42
11P42
11P42
11P42
11P42
11P42
11P42
11P42
11P42
11P42
11P42
11P42
11P42
11P42
11P42
11P42
11P42
11P42
11P42
11P42
11P42
11P42
11P42
11P42
11P42
11P42
11P42
11P42
11P42
11P42
11P42
11P42
11P42
11P42
11P42
11P42
11P42
11P42
11P42
11P42
11P42
11P42
11P42
11P42
11P42
11P42
11P42
11P42
11P42
11P42 | 24 pini
28 pini
30 p
120 | 24p
26p
26p
26p
26p
26p
280
20302
203702/
203702/
203706/
203706/
203706/
203706/
203706/
203706/
203706/
203706/
203706/
203802
203806/
204037
204037
204037
204037
204037
204037
204037
204037
204037
204037
204037
204037
204037
204037
204037
204037
204037
204037
204037
204037
204037
204037
204037
204037
204037
204037
204037
204037
204037
204037
204037
204037
204037
204037
204037
204037
204037
204037
204037
204037
204037
204037
204037
204037
204037
204037
204037
204037
204037
204037
204037
204037
204037
204037
204037
204037
204037
204037
204037
204037
204037
204037
204037
204037
204037
204037
204037
204037
204037
204037
204037
204037
204037
204037
204037
204037
204037
204037
204037
204037
204037
204037
204037
204037
204037
204037
204037
204037
204037
204037
204037
204037
204037
204037
204037
204037
204037
204037
204037
204037
204037
204037
204037
204037
204037
204037
204037
204037
204037
204037
204037
204037
204037
204037
204037
204037
204037
204037
204037
204037
204037
204037
204037
204037
204037
204037
204047
204037
204047
204037
204047
204047
204047
204047
204047
204047
204047
204047
204047
204047
204047
204047
204047
204047
204047
204047
204047
204047
204047
204047
204047
204047
204047
204047
204047
204047
204047
204047
204047
204047
204047
204047
204047
204047
204047
204047
204047
204047
204047
204047
204047
204047
204047
204047
204047
204047
204047
204047
204047
204047
204047
204047
204047
204047
204047
204047
204047
204047
204047
204047
204047
204047
204047
204047
204047
204047
204047
204047
204047
204047
204047
204047
204047
204047
204047
204047
204047
204047
204047
204047
204047
204047
204047
204047
204047
204047
204047
204047
204047
204047
204047
204047
204047
204047
204047
204047
204047
204047
204047
204047
204047
204047
204047
204047
204047
204047
204047
204047
204047
204047
204047
204047
204047
204047
204047
204047
204047
204047
204047
204047
204047
204047
204047
204047
204047
204047
204047
204047
204047
204047
204047
204047
204047
204047
204047
204047
204047
204047
20407
20407
20407
20407
20407
200 | 8 pin
14 pin
250p
4 48p
5 10p
200p
200p
200p
200p
200p
30p
30p
30p
30p
30p
30p
30p | 25p 18 p
35p 20 p
40p 22 p
409 22 p
40871/2
DIOD
BY127
BYX3830
OA47
OA90
71
OA95
OA200
OA200
OA200
OA200
OA200
OA200
OA200
OA200
OA200
OA200
OA200
OA200
OA200
OA200
OA200
OA200
OA200
OA200
OA200
OA200
OA200
OA200
OA200
OA200
OA200
OA200
OA200
OA200
OA200
OA200
OA200
OA200
OA200
OA200
OA200
OA200
OA200
OA200
OA200
OA200
OA200
OA200
OA200
OA200
OA200
OA200
OA200
OA200
OA200
OA200
OA200
OA200
OA200
OA200
OA200
OA200
OA200
OA200
OA200
OA200
OA200
OA200
OA200
OA200
OA200
OA200
OA200
OA200
OA200
OA200
OA200
OA200
OA200
OA200
OA200
OA200
OA200
OA200
OA200
OA200
OA200
OA200
OA200
OA200
OA200
OA200
OA200
OA200
OA200
OA200
OA200
OA200
OA200
OA200
OA200
OA200
OA200
OA200
OA200
OA200
OA200
OA200
OA200
OA200
OA200
OA200
OA200
OA200
OA200
OA200
OA200
OA200
OA200
OA200
OA200
OA200
OA200
OA200
OA200
OA200
OA200
OA200
OA200
OA200
OA200
OA200
OA200
OA200
OA200
OA200
OA200
OA200
OA200
OA200
OA200
OA200
OA200
OA200
OA200
OA200
OA200
OA200
OA200
OA200
OA200
OA200
OA200
OA200
OA00
OA | ып 500
500 500 500 500 500 500 500 500 500 500 | p 24 pin p 24 pin p 28 pin p 40 pin RIA PLAS 3A 400V 6A 400V 6A 500V 8A 400V 8A 400V 8A 400V 8A 400V 8A 400V 8A 500V 12A 400V 12A 500D 16A 500V 12A 400V 16A 500V 12A 400V 16A 500V 12A 400V 8A 600V 12A 400V 8A 600V 12A 400V 16A 500V 12A 400V 16A 500V 12A 400V 16A 400V 12A 400V 12A 400V 12A 40V 12A 40V 6 or 12V I 12A 40V Coil SPD1 24V DC Coil SPD1 | 70p
80p
100p
CS
TIC
60p
70p
88p
75p
95p
75p
95p
75p
105p
130p
130p
130p
130p
130p
140p
140p
140p
140p
140p
140p
140p
14 |
| 00 £16
TORS
1905 45p
1905 45p
1908 45p
1908 45p
1915 45p
1924 45p
115 45p
115 45p
115 45p
115 45p
115 45p
120p
120p
120p
120p
155p
120p
120p
120p
150p
150p
150p
150p
150p
150p
150p
150p
150p
150p
150p
150p
150p
150p
150p
150p
150p
150p
150p
150p
150p
150p
150p
150p
150p
150p
150p
150p
150p
150p
150p
150p
150p
150p
150p
150p
150p
150p
150p
150p
150p
150p
150p
150p
150p
150p
150p
150p
150p
150p
150p
150p
150p
150p
150p
150p
150p
150p
150p
150p
150p
150p
150p
150p
150p
150p
150p
150p
150p
150p
150p
150p
150p
150p
150p
150p
150p
150p
150p
150p
150p
150p
150p
150p
150p
150p
150p
150p
150p
150p
150p
150p
150p
150p
150p
150p
150p
150p
150p
150p
150p
150p
150p
150p
150p
150p
150p
150p
150p
150p
150p
150p
150p
150p
150p
150p
150p
150p
150p
150p
150p
150p
150p
150p
150p
150p
150p
150p
150p
150p
150p
150p
150p
150p
150p
150p
150p
150p
150p
150p
150p
150p
150p
150p
150p
150p
150p
150p
150p
150p
150p
150p
150p
150p
150p
150p
150p
150p
150p
150p
150p
150p
150p
150p
150p
150p
150p
150p
150p
150p
150p
150p
150p
150p
150p
150p
150p
150p
150p
150p
150p
150p
150p
150p
150p
150p
150p
150p
150p
150p
150p
150p
150p
150p
150p
150p
150p
150p
150p
150p
150p
150p
150p
150p
150p
150p
150p
150p
150p
150p
150p
150p
150p
150p
150p
150p
150p
150p
150p
150p
150p
150p
150p
150p
150p
150p
150p
150p
150p
150p
150p
150p
150p
150p
150p
150p
150p
150p
150p
150p
150p
150p
150p
150p
150p
150p
150p
150p
150p
150p
150p
150p
150p
150p
150p
150p
150p
150p
150p
150p
150p
150p
150p
150p
150p
150p
150p
150p
150p
150p
150p
150p
150p
150p
150p
150p
150p
150p
150p
150p
150p
150p
150p
150p
150p
150p
150p
150p
150p
150p
150p
150p
150p
150p
150p
150p
150p
150p
150p
150p
150p
150p
150p
150p
150p
150p
150p
150p
150p
150p
150p
150p
150p
1

 | 2N428E
2N1034E
2N1034E
2N1040E
2N1034E
2N1040E
2N1040E
2N124
2N124
2N124
2N124
2N124
2N124
2N124
2N124
2N124
2N124
2N124
2N124
2N124
2N124
2N124
2N124
2N124
2N124
2N124
2N124
2N124
2N124
2N124
2N124
2N124
2N124
2N124
2N124
2N124
2N124
2N124
2N124
2N124
2N124
2N124
2N124
2N124
2N124
2N124
2N124
2N124
2N124
2N124
2N124
2N124
2N124
2N124
2N124
2N124
2N124
2N124
2N124
2N124
2N124
2N124
2N124
2N124
2N124
2N124
2N124
2N124
2N124
2N124
2N124
2N124
2N124
2N124
2N124
2N124
2N124
2N124
2N124
2N124
2N124
2N124
2N124
2N124
2N124
2N124
2N124
2N124
2N124
2N124
2N124
2N124
2N124
2N124
2N124
2N124
2N124
2N124
2N124
2N124
2N124
2N124
2N124
2N124
2N124
2N124
2N124
2N124
2N124
2N124
2N124
2N124
2N124
2N124
2N124
2N124
2N124
2N124
2N124
2N124
2N124
2N124
2N124
2N124
2N124
2N124
2N124
2N124
2N124
2N124
2N124
2N124
2N124
2N124
2N124
2N124
2N124
2N124
2N124
2N124
2N124
2N124
2N124
2N124
2N124
2N124
2N124
2N124
2N124
2N124
2N124
2N124
2N124
2N124
2N124
2N124
2N124
2N124
2N124
2N124
2N124
2N124
2N124
2N124
2N124
2N124
2N124
2N124
2N124
2N124
2N124
2N124
2N124
2N124
2N124
2N124
2N124
2N124
2N124
2N124
2N124
2N124
2N124
2N124
2N124
2N124
2N124
2N124
2N124
2N124
2N124
2N124
2N124
2N124
2N124
2N124
2N124
2N124
2N124
2N124
2N124
2N124
2N124
2N124
2N124
2N124
2N124
2N124
2N124
2N124
2N124
2N124
2N124
2N124
2N124
2N124
2N124
2N124
2N124
2N124
2N124
2N124
2N124
2N124
2N124
2N124
2N124
2N124
2N124
2N124
2N124
2N124
2N124
2N124
2N124
2N124
2N124
2N124
2N124
2N124
2N124
2N124
2N124
2N124
2N124
2N124
2N124
2N124
2N124
2N124
2N124
2N124
2N124
2N124
2N124
2N124
2N124
2N124
2N124
2N124
2N124
2N124
2N124
2N124
2N124
2N124
2N124
2N124
2N124
2N124
2N124
2N124
2N124
2N124
2N124
2N124
2N124
2N124
2N124
2N124
2N124
2N124
2N124
2N124
2N124
2N124
2N124
2N124
2N124
2N124
2N124
2N124
2N124
2N124
2N124
2N124
2N124
2N124
2N124
2N124
2N124
2N124
2N124
2N124
2N124
2N124
2N124
2N124
2N124
2N124
2N124
2N124
2N124
2N124
2N124
2N124
2N124
2N124
2N124
2N124
2N124
2N124
2N124
2N124
2N124
2N124
2N124
2N124
2N124
2N124
2N124
2N124
2N124
2N124
2N124
2N124
2N124
2N124
2N12 | 5300 5300 5300 5300 5300 5300 5300 5300 | 8 pin 1
14 pin 1
16 pin 1
BFX29
BFX847
BFX867
BFX867
BFX88
BFX88
BFX88
BFX89
BFY50
BFY50
BFY51/2
BFY55
BFY39
BU108
BU109
BU108
BU108
BU108
BU108
BU108
BU108
BU108
BU108
BU108
BU108
BU108
BU108
BU108
BU108
BU108
BU108
BU108
BU108
BU108
BU108
BU108
BU108
BU108
BU108
BU108
BU108
BU108
BU108
BU108
BU108
BU108
BU108
BU108
BU108
BU108
BU108
BU108
BU109
BU108
BU108
BU109
BU108
BU109
BU108
BU108
BU108
BU108
BU208
BU208
BU208
BU208
BU208
BU208
BU208
BU208
BU208
BU208
BU208
BU208
BU208
BU208
BU208
BU208
BU208
BU208
BU208
BU208
BU208
BU208
BU208
BU208
BU208
BU208
BU208
BU208
BU208
BU208
BU208
BU208
BU208
BU208
BU208
BU208
BU208
BU208
BU208
BU208
BU208
BU208
BU208
BU208
BU208
BU208
BU208
BU208
BU208
BU208
BU208
BU208
BU208
BU208
BU208
BU208
BU208
BU208
BU208
BU208
BU208
BU208
BU208
BU208
BU208
BU208
BU208
BU208
BU208
BU208
BU208
BU208
BU208
BU208
BU208
BU208
BU208
BU208
BU208
BU208
BU208
BU208
BU208
BU208
BU208
BU208
BU208
BU208
BU208
BU208
BU208
BU208
BU208
BU208
BU208
BU208
BU208
BU208
BU208
BU208
BU208
BU208
BU208
BU208
BU208
BU208
BU208
BU208
BU208
BU208
BU208
BU208
BU208
BU208
BU208
BU208
BU208
BU208
BU208
BU208
BU208
BU208
BU208
BU208
BU208
BU208
BU208
BU208
BU208
BU208
BU208
BU208
BU208
BU208
BU208
BU208
BU208
BU208
BU208
BU208
BU208
BU208
BU208
BU208
BU208
BU208
BU208
BU208
BU208
BU208
BU208
BU208
BU208
BU208
BU208
BU208
BU208
BU208
BU208
BU208
BU208
BU208
BU208
BU208
BU208
BU208
BU208
BU208
BU208
BU208
BU208
BU208
BU208
BU208
BU208
BU208
BU208
BU208
BU208
BU208
BU208
BU208
BU208
BU208
BU208
BU208
BU208
BU208
BU208
BU208
BU208
BU208
BU208
BU208
BU208
BU208
BU208
BU208
BU208
BU208
BU208
BU208
BU208
BU208
BU208
BU208
BU208
BU208
BU208
BU208
BU208
BU208
BU208
BU208
BU208
BU208
BU208
BU208
BU208
BU208
BU208
BU208
BU208
BU208
BU208
BU2 | Spp 1 00p 2 01p 2 02p 3 02p

 | 8 pin 16p
0 pin 18p
2 pin 22p
TIP33C
TIP34A
TIP34A
TIP35A
TIP35A
TIP35A
TIP36A
TIP36A
TIP36A
TIP41A
TIP36A
TIP42A
TIP42A
TIP42A
TIP42A
TIP42A
TIP42A
TIP42A
TIP42A
TIP42A
TIP42A
TIP42A
TIP42A
TIP42A
TIP42A
TIP43A
TIP44A
TIP42A
TIP44A
TIP44A
TIP44A
TIP44A
TIP44A
TIP44A
TIP44A
TIP44A
TIP44A
TIP44A
TIP44A
TIP44A
TIP44A
TIP44A
TIP44A
TIP44A
TIP44A
TIP44A
TIP44A
TIP44A
TIP44A
TIP44A
TIP44A
TIP44A
TIP44A
TIP44A
TIP44A
TIP44A
TIP44A
TIP44A
TIP44A
TIP44A
TIP44A
TIP44A
TIP44A
TIP44A
TIP44A
TIP44A
TIP44A
TIP44A
TIP44A
TIP44A
TIP44A
TIP44A
TIP44A
TIP44A
TIP44A
TIP44A
TIP44A
TIP44A
TIP44A
TIP44A
TIP44A
TIP44A
TIP44A
TIP44A
TIP44A
TIP44A
TIP44A
TIP44A
TIP44A
TIP44A
TIP44A
TIP44A
TIP44A
TIP44A
TIP44A
TIP44A
TIP44A
TIP44A
TIP44A
TIP44A
TIP44A
TIP44A
TIP44A
TIP44A
TIP44A
TIP44A
TIP44A
TIP44A
TIP44A
TIP44A
TIP44A
TIP44A
TIP44A
TIP44A
TIP44A
TIP44A
TIP44A
TIP44A
TIP44A
TIP44A
TIP44A
TIP44A
TIP44A
TIP44A
TIP44A
TIP44A
TIP44A
TIP44A
TIP44A
TIP44A
TIP44A
TIP44A
TIP44A
TIP44A
TIP44A
TIP44A
TIP44A
TIP44A
TIP44A
TIP44A
TIP44A
TIP44A
TIP44A
TIP44A
TIP44A
TIP44A
TIP44A
TIP44A
TIP44A
TIP44A
TIP44A
TIP44A
TIP44A
TIP44A
TIP44A
TIP44A
TIP44A
TIP44A
TIP44A
TIP44A
TIP44A
TIP44A
TIP44A
TIP44A
TIP44A
TIP44A
TIP44A
TIP44A
TIP44A
TIP44A
TIP44A
TIP44A
TIP44A
TIP44A
TIP44A
TIP44A
TIP44A
TIP44A
TIP44A
TIP44A
TIP44A
TIP44A
TIP44A
TIP44A
TIP44A
TIP44A
TIP44A
TIP44A
TIP44A
TIP44A
TIP44A
TIP44A
TIP44A
TIP44A
TIP44A
TIP44A
TIP44A
TIP44A
TIP44A
TIP44A
TIP44A
TIP44A
TIP44A
TIP44A
TIP44A
TIP44A
TIP44A
TIP44A
TIP44A
TIP44A
TIP44A
TIP44A
TIP44A
TIP44A
TIP44A
TIP44A
TIP44A
TIP44A
TIP44A
TIP44A
TIP44A
TIP44A
TIP44A
TIP44A
TIP44A
TIP44A
TIP44A
TIP44A
TIP44A
TIP44A
TIP44A
TIP44A
TIP44A
TIP44A
TIP44A
TIP44A
TIP44A
TIP44A
TIP44A
TIP44A
TIP44A
TIP44A
TIP44A
TIP44A
TIP44A
TIP44A
TIP44A
TIP44A
TIP44A
TIP44A
TIP44A
TIP44A
TIP44A
TIP44A
TIP44A
TIP44A
TIP44A
TIP44A
TIP44A
TIP44A
TIP44A
TIP44A
TIP44A
TIP44A
TIP44A
TIP44A
TIP44A
TIP44A
TIP44A
TIP44A
TIP44A
TIP44A
TIP44A
TIP44A
TIP44A
TIP44A
TIP44A
TIP44A
TIP44A
TIP44A
TIP44A
TIP44A
TIP44A
TIP44A
TIP44A
TIP44A
TIP44A
TIP44A | 24 pini
28 pini
28 pini
120p
120p
120p
120p
120p
120p
120p
120p | 24p
25p
30p
21302
213702
213702
213706
213706
213706
213706
213706
213706
213706
213706
213706
213706
213820
213820
213820
213820
213820
213820
213820
213820
213820
213820
213820
213820
213820
213820
213820
214122
214122
214122
214122
214122
214122
214122
214122
214122
214122
214122
214122
214122
214122
214122
214122
214122
214122
214122
214122
214122
214122
214122
214122
214122
214122
214122
214122
214122
214122
214122
214122
214122
214122
214122
214122
214122
214122
214122
214122
214122
214122
214122
214122
214122
214122
214122
214122
214122
214122
214122
214122
214122
214122
214122
214122
214122
214122
214122
214122
214122
214122
214122
214122
214122
214122
214122
214122
214122
214122
214122
214122
214122
214122
214122
214122
214122
214122
214122
214122
214122
214122
214122
214122
214122
214122
214122
214122
214122
214122
214122
214122
214122
214122
214122
214122
214122
214122
214122
214122
214122
214122
214122
214122
214122
214122
214122
214122
214122
214122
214122
214122
214122
214122
214122
214122
214122
214122
214122
214122
214122
214122
214122
214122
214122
214122
214122
214122
214122
214122
214122
214122
214122
214122
214122
214122
214122
214122
214122
214122
214122
214122
214122
214122
214122
214122
214122
214122
214122
214122
214122
214122
214122
214122
214122
214122
214122
214122
214122
214122
214122
214122
214122
214122
214122
214122
214122
214122
214122
214122
214122
214122
21412
21412
21412
21412
21412
21412
21412
21412
21412
21412
21412
21412
21412
21412
21412
21412
21412
21412
21412
21412
21412
21412
21412
21412
21412
21412
21412
21412
21412
21412
21412
21412
21412
21412
21412
21412
21412
21412
21412
21412
21412
21412
21412
21412
21412
21412
21412
21412
21412
21412
21412
21412
21412
21412
21412
21412
21412
21412
21412
21412
21412
21412
21412
21412
21412
21412
21412
21412
21412
21412
21412
21412
21412
21412
21412
21412
21412
21412
21412
21412
21412
21412
21412
21412
21412
21412
21412
21412
21412
21412
21412
21412
21412
21412
21412
21412
21412
21412
21412
21412
21412
21412
21412
21412
21412
21411 | 8 pin 14 pin 14 pin 250p 250p 270 100 200p 200p 270 270 270 270 270 270 270 270 270 270
 | 25p 18 p
35p 20 p
40p 22 p
409 22 p
40871/2
DIOD
BY127
BYX36300
OA367/91
OA367/91
OA367/91
OA362
IN916
IN4001/2
IN916
IN4006/7
IN5404/7
IN5404/7
IN5404/7
IN5404/7
IN5404/7
IN5404/7
IN5404/7
IN5404/7
IN5404/7
IN5404/7
IN5404/7
IN5404/7
IN5404/7
IN5404/7
IN5404/7
IN5404/7
IN5404/7
IN5404/7
IN5404/7
IN5404/7
IN5404/7
IN5404/7
IN5404/7
IN5404/7
IN5404/7
IN5404/7
IN5404/7
IN5404/7
IN5404/7
IN5404/7
IN5404/7
IN5404/7
IN5404/7
IN5404/7
IN5404/7
IN5404/7
IN5404/7
IN5404/7
IN5404/7
IN5404/7
IN5404/7
IN5404/7
IN5404/7
IN5404/7
IN5404/7
IN5404/7
IN5404/7
IN5404/7
IN5404/7
IN5404/7
IN5404/7
IN5404/7
IN5404/7
IN5404/7
IN5404/7
IN5404/7
IN5404/7
IN5404/7
IN5404/7
IN5404/7
IN5404/7
IN5404/7
IN5404/7
IN5404/7
IN5404/7
IN5404/7
IN5404/7
IN5404/7
IN5404/7
IN5404/7
IN5404/7
IN5404/7
IN5404/7
IN5404/7
IN5404/7
IN5404/7
IN5404/7
IN5404/7
IN5404/7
IN5404/7
IN5404/7
IN5404/7
IN5404/7
IN5404/7
IN5404/7
IN5404/7
IN5404/7
IN5404/7
IN5404/7
IN5404/7
IN5404/7
IN5404/7
IN5404/7
IN5404/7
IN5404/7
IN5404/7
IN5404/7
IN5404/7
IN5404/7
IN5404/7
IN5404/7
IN5404/7
IN5404/7
IN5404/7
IN5404/7
IN5404/7
IN5404/7
IN5404/7
IN5404/7
IN5404/7
IN5404/7
IN5404/7
IN5404/7
IN5404/7
IN5404/7
IN5404/7
IN5404/7
IN5404/7
IN5404/7
IN5404/7
IN5404/7
IN5404/7
IN5404/7
IN5404/7
IN5404/7
IN5404/7
IN5404/7
IN5404/7
IN5404/7
IN5404/7
IN5404/7
IN5404/7
IN5404/7
IN5404/7
IN5404/7
IN5404/7
IN5404/7
IN5404/7
IN5404/7
IN5404/7
IN5404/7
IN5404/7
IN5404/7
IN5404/7
IN5404/7
IN5404/7
IN5404/7
IN5404/7
IN5404/7
IN5404/7
IN5404/7
IN5404/7
IN5404/7
IN5404/7
IN5404/7
IN5404/7
IN5404/7
IN5404/7
IN5404/7
IN5404/7
IN5404/7
IN5404/7
IN5404/7
IN5404/7
IN5404/7
IN5404/7
IN5404/7
IN5404/7
IN5404/7
IN5404/7
IN5404/7
IN5404/7
IN5404/7
IN5404/7
IN5404/7
IN5404/7
IN5404/7
IN5404/7
IN5404/7
IN5404/7
IN5404/7
IN5404/7
IN5404/7
IN5404/7
IN5404/7
IN5404/7
IN5404/7
IN5404/7
IN5404/7
IN5404/7
IN5404/ | ain 500
ain 650
75p
100p
35p
20p
35p
35p
35p
30p
35p
30p
35p
30p
35p
30p
35p
30p
35p
35p
30p
35p | p 24 pin p 24 pin p 28 pin p 40 pin Adout Adout GA 400V Adout GA 400V BA 400V BA 400V BA 400V BA 400V BA 400V BA 400V BA 400V BA 500V 12A 500C THYRIS 3A 400V BA 600V 12A 400V BA 400V BA 600V BA 400V BA 600V BA 600V 12A 400V Ciod D MCR101 MCR101 TIC44444 ZM 5060 2M 5064 Coil SPD124V DC Coil DPD124V DC Coil DPD124V AC <t< td=""><td>70p
80p
100p
CS
TIC
60p
70p
88p
75p
95p
75p
95p
75p
100p
130p
130p
130p
130p
130p
140p
140p
140p
140p
140p
140p
140p
14</td></t<> |
70p
80p
100p
CS
TIC
60p
70p
88p
75p
95p
75p
95p
75p
100p
130p
130p
130p
130p
130p
140p
140p
140p
140p
140p
140p
140p
14 |
| 00 £16 TORS

 | 2N428E
2N1034E
2N1034E
2N1040E
2N1034E
2N1040E
2NA234
2N124
2N124
2N124
2N124
2N127
2N127
2N127
2N127
2N127
2N127
2N127
2N127
2N127
2N127
2N127
2N127
2N127
2N127
2N127
2N127
2N127
2N127
2N127
2N127
2N127
2N127
2N127
2N127
2N127
2N127
2N127
2N127
2N127
2N127
2N127
2N127
2N127
2N127
2N127
2N127
2N127
2N127
2N127
2N127
2N127
2N127
2N127
2N127
2N127
2N127
2N127
2N127
2N127
2N127
2N127
2N127
2N127
2N127
2N127
2N127
2N127
2N127
2N127
2N127
2N127
2N127
2N127
2N127
2N127
2N127
2N127
2N127
2N127
2N127
2N127
2N127
2N127
2N127
2N127
2N127
2N127
2N127
2N127
2N127
2N127
2N127
2N127
2N127
2N127
2N127
2N127
2N127
2N127
2N127
2N127
2N127
2N127
2N127
2N127
2N127
2N127
2N127
2N127
2N127
2N127
2N127
2N127
2N127
2N127
2N127
2N127
2N127
2N127
2N127
2N127
2N127
2N127
2N127
2N127
2N127
2N127
2N127
2N127
2N127
2N127
2N127
2N127
2N127
2N127
2N127
2N127
2N127
2N127
2N127
2N127
2N127
2N127
2N127
2N127
2N127
2N127
2N127
2N127
2N127
2N127
2N127
2N127
2N127
2N127
2N127
2N127
2N127
2N127
2N127
2N127
2N127
2N127
2N127
2N127
2N127
2N127
2N127
2N127
2N127
2N127
2N127
2N127
2N127
2N127
2N127
2N127
2N127
2N127
2N127
2N127
2N127
2N127
2N127
2N127
2N127
2N127
2N127
2N127
2N127
2N127
2N127
2N127
2N127
2N127
2N127
2N127
2N127
2N127
2N127
2N127
2N127
2N127
2N127
2N127
2N127
2N127
2N127
2N127
2N127
2N127
2N127
2N127
2N127
2N127
2N127
2N127
2N127
2N127
2N127
2N127
2N127
2N127
2N127
2N127
2N127
2N127
2N127
2N127
2N127
2N127
2N127
2N127
2N127
2N127
2N127
2N127
2N127
2N127
2N127
2N127
2N127
2N127
2N127
2N127
2N127
2N127
2N127
2N127
2N127
2N127
2N127
2N12
2N12 | 5300 5300 5300 5300 5300 5300 5300 5300 | 8 pin :
14 pin 1
16 pin 1
BFX29
BFX30
BFX84/5
BFX86/7
BFX88
BFX88
BFX88
BFY50
BFY51/2
BFY50
BFY51/2
BFY50
BFY59
BU104
BU105
BU105
BU105
BU105
BU105
BU105
BU105
BU105
BU105
BU105
BU105
BU105
BU105
BU105
BU105
BU105
BU105
BU105
BU105
BU105
BU105
BU105
BU105
BU105
BU105
BU105
BU105
BU105
BU105
BU105
BU105
BU105
BU105
BU105
BU105
BU105
BU105
BU105
BU105
BU105
BU105
BU105
BU105
BU105
BU105
BU105
BU105
BU105
BU105
BU105
BU105
BU105
BU105
BU105
BU105
BU105
BU105
BU105
BU105
BU105
BU105
BU105
BU105
BU105
BU105
BU105
BU105
BU105
BU105
BU105
BU105
BU105
BU105
BU105
BU105
BU105
BU105
BU105
BU105
BU105
BU105
BU105
BU105
BU105
BU105
BU105
BU105
BU105
BU105
BU105
BU105
BU105
BU105
BU105
BU105
BU105
BU105
BU105
BU105
BU105
BU105
BU105
BU105
BU105
BU105
BU105
BU105
BU105
BU105
BU105
BU105
BU105
BU105
BU105
BU105
BU105
BU105
BU105
BU105
BU105
BU105
BU105
BU105
BU105
BU105
BU105
BU105
BU105
BU105
BU105
BU105
BU105
BU105
BU105
BU105
BU105
BU105
BU105
BU105
BU105
BU105
BU105
BU105
BU105
BU105
BU105
BU105
BU105
BU105
BU105
BU105
BU105
BU105
BU105
BU105
BU105
BU105
BU105
BU105
BU105
BU105
BU105
BU105
BU105
BU105
BU105
BU105
BU105
BU105
BU105
BU105
BU105
BU105
BU105
BU105
BU105
BU105
BU105
BU105
BU105
BU105
BU105
BU105
BU105
BU105
BU105
BU105
BU105
BU105
BU105
BU105
BU105
BU105
BU105
BU105
BU105
BU105
BU105
BU105
BU105
BU50
BU50
BU50
BU50
BU50
BU50
BU50
BU50
BU50
BU50
BU50
BU50
BU50
BU50
BU50
BU50
BU50
BU50
BU50
BU50
BU50
BU50
BU50
BU50
BU50
BU50
BU50
BU50
BU50
BU50
BU50
BU50
BU50
BU50
BU50
BU50
BU50
BU50
BU50
BU50
BU50
BU50
BU50
BU50
BU50
BU50
BU50
BU50
BU50
BU50
BU50
BU50
BU50
BU50
BU50
BU50
BU50
BU50
BU50
BU50
BU50
BU50
BU50
BU50
BU50
BU50
BU50
BU50
BU50
BU50
BU50
BU50
BU50
BU50
BU50
BU50
BU50
BU50
BU50
BU50
BU50
BU50
BU50
BU50
BU50
B | Spp 1 0pp 2 1p 40p 27p 27p 27p 27p 27p 27p 180p 24p 24p 24p 24p 24p 24p 27p 180p 24p 24p 24p 30p 30p 30p

 | 8 pin 16p
0 pin 18p
2 pin 22p
11P33C
11P34A
11P35A
11P35A
11P35A
11P35A
11P36A
11P36A
11P41C
11P42C
11P42
11P422
11P422
11P422
11P422
11P422
11P422
11P422
11P422
11P422
11P422
11P422
11P422
11P422
11P422
11P422
11P422
11P422
11P422
11P422
11P422
11P422
11P422
11P422
11P422
11P422
11P422
11P422
11P422
11P422
11P422
11P422
11P422
11P422
11P422
11P422
11P422
11P422
11P422
11P422
11P422
11P422
11P422
11P422
11P422
11P422
11P422
11P422
11P422
11P422
11P422
11P422
11P422
11P422
11P422
11P422
11P422
11P422
11P422
11P422
11P422
11P422
11P422
11P422
11P422
11P422
11P422
11P422
11P422
11P422
11P422
11P422
11P422
11P422
11P422
11P422
11P422
11P422
11P422
11P422
11P422
11P422
11P422
11P422
11P422
11P422
11P422
11P422
11P422
11P422
11P422
11P422
11P422
11P422
11P422
11P422
11P422
11P422
11P422
11P422
11P422
11P422
11P422
11P422
11P422
11P422
11P422
11P422
11P422
11P422
11P422
11P422
11P422
11P422
11P422
11P422
11P422
11P422
11P422
11P422
11P422
11P422
11P422
11P422
11P422
11P422
11P422
11P422
11P422
11P422
11P422
11P422
11P422
11P422
11P422
11P422
11P422
11P422
11P422
11P422
11P422
11P422
11P422
11P422
11P422
11P422
11P422
11P422
11P422
11P422
11P422
11P422
11P422
11P422
11P422
11P422
11P422
11P422
11P422
11P422
11P422
11P422
11P422
11P422
11P422
11P422
11P422
11P422
11P422
11P422
11P422
11P422
11P422
11P422
11P422
11P422
11P422
11P422
11P422
11P422
11P422
11P422
11P422
11P422
11P422
11P422
11P422
11P422
11P422
11P422
11P422
11P422
11P422
11P422
11P422
11P422
11P422
11P422
11P422
11P422
11P422
11P422
11P422
11P422
11P422
11P422
11P422
11P422
11P422
11P422
11P422
11P422
11P422
11P422
11P422
11P422
11P422
11P422
11P422
11P422
11P422
11P422
11P422
11P422
11P422
11P422
11P422
11P422
11P422
11P422
11P422
11P422
11P422
11P422
11P422
11P422
11P422
11P422
11P422
11P422
11P422
11P422
11P422
11P422
11P422
11P422
11P422
11P422
11P422
11P422
11P422
11P422
11P422
11P422
11P422
11P422
11P422
11P422
11P422
11P422
11P422
11P422
11P422
11P422
11P422
11P422
11P422
11P422
11P422
11P422
11P422
11P422
11P422
11P422
11P422
11P422
11P422
11P422
1 | 24 pini
28 pini
28 pini
120p
120p
120p
120p
120p
120p
120p
120p | 24p
26p
26p
26p
26p
270
2007
2007
2007
2007
2007
2007
2007 | 8 pin 14 pin 14 pin 14 pin 14 pin 14 pin 150 pin 150 pin 10 pin 1
 | 25p 18 p
35p 20 p
40p 22 p
400 22 c
409 72 c
8071/2
04071/2
04071/2
04071/2
04071/2
04071/2
04071/2
04071/2
04070
04200
04200
04200
04200
04200
04200
04200
04200
04200
04200
04200
04200
04200
04200
04200
04200
04200
04200
04200
04200
04200
04200
04200
04200
04200
04200
04200
04200
04200
04200
04200
04200
04200
04200
04200
04200
04200
04200
04200
04200
04200
04200
04200
04200
04200
04200
04200
04200
04200
04200
04200
04200
04200
04200
04200
04200
04200
04200
04200
04200
04200
04200
04200
04200
04200
04200
04200
04200
04200
04200
04200
04200
04200
04200
04200
04200
04200
04200
04200
04200
04200
04200
04200
04200
04200
04200
04200
04200
04200
04200
04200
04200
04200
04200
04200
04200
04200
04200
04200
04200
04200
04200
04200
04200
04200
04200
04200
04200
04200
04200
04200
04200
04200
04200
04200
04200
04200
04200
04200
04200
04200
04200
04200
04200
04200
04200
04200
04200
04200
04200
04200
04200
04200
04200
04200
04200
04200
04200
04200
04200
04200
04200
04200
04200
04200
04200
04000
04200
04000
04200
04000
04200
04000
04000
04000
040000
040000
040000
040000
040000
040000
04000000 | ain 50
ain 65
75p
100p
100p
100p
100p
100p
100p
100p
100p
100p
100p
100p
100p
100p
100p
100p
100p
100p
100p
100p
100p
100p
100p
100p
100p
100p
100p
100p
100p
100p
100p
100p
100p
100p
100p
100p
100p
100p
100p
100p
100p
100p
100p
100p
100p
100p
100p
100p
100p
100p
100p
100p
100p
100p
100p
100p
100p
100p
100p
100p
100p
100p
100p
100p
100p
100p
100p
100p
100p
100p
100p
100p
100p
100p
100p
100p
100p
100p
100p
100p
100p
100p
100p
100p
100p
100p
100p
100p
100p
100p
100p
100p
100p
100p
100p
100p
100p
100p
100p
100p
100p
100p
100p
100p
100p
100p
100p
100p
100p
100p
100p
100p
100p
100p
100p
100p
100p
100p
100p
100p
100p
100p
100p
100p
100p
100p
100p
100p
100p
100p
100p
100p
100p
100p
100p
100p
100p
100p
100p
100p
100p
100p
100p
100p
100p
100p
100p
100p
100p
100p
100p
100p
100p
100p
100p
100p
100p
100p
100p
100p
100p
100p
100p
100p
100p
100p
100p
100p
100p
100p
100p
100p
100p
100p
100p
100p
100p
100p
100p
100p
100p
100p
100p
100p
100p
100p
100p
100p
100p
100p
100p
100p
100p
100p
100p
100p
100p
100p
100p
100p
100p
100p
100p
100p
100p
100p
100p
100p
100p
100p
100p
100p
100p
100p
100p
100p
100p
100p
100p
100p
100p
100p
100p
100p
100p
100p
100p
100p
100p
100p
100p
100p
100p
100p
100p
100p
100p
100p
100p
100p
100p
100p
100p
100p
100p
100p
100p
100p
100p
100p
100p
100p
100p
100p
100p
100p
100p
100p
100p
100p
100p
100p
100p
100p
100p
100p
100p
100p
100p
100p
100p
100p
100p
100p
100p
100p
100p
100p
100p
100p
100p
100p
100p
100p
100p
100p
100p
100p
100p
100p
100p
100p
100p
100p
100p
100p
100p
100p
100p
100p
100p
100p
100p
100p
100p
100p
100p
100p
100p
100p
100p
100p
100p
100p
100p
100p
100p
100p
100p
100p
100p
100p
100p
100p
100p
100p
100p
100p
100p
100p
100p
100p
100p
100p
100p
100p
100p
100p
100 | p 24 pin p 24 pin p 28 pin p 40 pin RIA PLAS 3A 400V 6A 400V 6A 500V 8A 400V 8A 400V 8A 400V 8A 400V 8A 400V 8A 500V 12A 400V 12A 500D 16A 500V 12A 400V 16A 500V 12A 400V 16A 500V 12A 400V 8A 600V 12A 400V 8A 600V 12A 400V 16A 500V 12A 400V 16A 500V 12A 400V 16A 400V 12A 400V 12A 400V 12A 40V 12A 40V 6 or 12V I 12A 40V Coil SPD1 24V DC Coil SPD1 | 70p
80p
100p
CS
TIC
60p
70p
88p
75p
95p
75p
95p
75p
100p
130p
130p
130p
130p
130p
140p
140p
140p
140p
140p
140p
140p
14 |
| 00 £16 TORS

 | 2N428E
2N1034E
2N1034E
2N1040E
2NA234
AD161/2
BC107/8
BC109C
BC117/8
BC147/8
BC147/8
BC147/8
BC147/8
BC147/8
BC147/8
BC147/8
BC147/8
BC147/8
BC147/8
BC147/8
BC147/8
BC147/8
BC147/8
BC147/8
BC147/8
BC147/8
BC147/8
BC147/8
BC147/8
BC147/8
BC147/8
BC212/3
BC147/8
BC212/4
BC212/4
BC212/4
BC212/4
BC214
BC214
BC214
BC214
BC214
BC214
BC214
BC214
BC214
BC217/8
BC578
BC548C
BC548C
BC548C
BC559C
BC548C
BC559C
BC5471
BD132
BD135/8
BD135/8
BD132
BD135/8
BD132
BD135/8
BD132
BD132
BD132
BD232
BD242
BD235
BD241
BD232
BD241
BD235
BD241
BD235
BD241
BD235
BD241
BD235
BD241
BD235
BD241
BD235
BD241
BD235
BD241
BD235
BD241
BD235
BD241
BD235
BD241
BD235
BD241
BD356
BD241
BD357
BD241
BD357
BD241
BD357
BD241
BD357
BD241
BD357
BD241
BD357
BD241
BD357
BD241
BD357
BD241
BD357
BD241
BD357
BD241
BD357
BD241
BD357
BD241
BD357
BD241
BD357
BD241
BD357
BD241
BD357
BD241
BD357
BD241
BD357
BD241
BD357
BD241
BD357
BD241
BD357
BD241
BD357
BD241
BD357
BD241
BD357
BD241
BD357
BD241
BD357
BD241
BD357
BD241
BD357
BD241
BD357
BD241
BD235
BD241
BD357
BD241
BD357
BD241
BD357
BD241
BD357
BD241
BD357
BD241
BD357
BD241
BD357
BD241
BD357
BD241
BD357
BD241
BD357
BD241
BD357
BD241
BD357
BD241
BD357
BD241
BD357
BD241
BD357
BD241
BD357
BD241
BD357
BD241
BD357
BD241
BD357
BD241
BD357
BD242
BD357
BD242
BD357
BD242
BD357
BD242
BD357
BD242
BD357
BD242
BD357
BD242
BD357
BD242
BD357
BD242
BD357
BD242
BD357
BD242
BD357
BD242
BD357
BD242
BD357
BD242
BD357
BD242
BD357
BD242
BD357
BD242
BD357
BD242
BD357
BD242
BD357
BD357
BD357
BD357
BD357
BD357
BD357
BD357
BD357
BD357
BD357
BD357
BD357
BD357
BD357
BD357
BD357
BD357
BD357
BD357
BD357
BD357
BD357
BD357
BD357
BD357
BD357
BD357
BD357
BD357
BD357
BD357
BD357
BD357
BD357
BD357
BD357
BD357
BD357
BD357
BD357
BD357
BD357
BD357
BD357
BD357
BD357
BD357
BD357
BD357
BD357
BD357
BD357
BD357
BD357
BD357
BD357
BD357
BD357
BD357
BD357
BD357
BD357
BD357
BD357
BD357
BD357
BD357
BD357
BD357
BD357
BD357
BD357
BD357
BD357
BD357
BD357
BD357
BD357
BD357
BD357
BD357
BD357
BD357
BD357
BD357
BD357
BD357
BD357
BD357
BD357
BD357
BD357
BD357
BD357
B | 5300 p
5400 p
2009 p | 8 pin 1
14 pin 1
16 pin 1
BFX29
BFX80
BFX86/7
BFX88
BFX88
BFX88
BFX88
BFY50
BFY51/2
BFY56
BFY39
BSY99/2
BSY99/2
BSY99/2
BY99/2
BY99/2
BY99/2
BY99/2
BY99/2
BY99/2
BY99/2
BY99/2
BY99/2
BY99/2
BY99/2
BY99/2
BY99/2
BY99/2
BY99/2
BY99/2
BY99/2
BY99/2
BY99/2
BY99/2
BY99/2
BY99/2
BY99/2
BY99/2
BY99/2
BY99/2
BY99/2
BY99/2
BY99/2
BY99/2
BY99/2
BY99/2
BY99/2
BY99/2
BY99/2
BY99/2
BY99/2
BY99/2
BY99/2
BY99/2
BY99/2
BY99/2
BY99/2
BY99/2
BY99/2
BY99/2
BY99/2
BY99/2
BY99/2
BY99/2
BY99/2
BY99/2
BY99/2
BY99/2
BY99/2
BY99/2
BY99/2
BY99/2
BY99/2
BY99/2
BY99/2
BY99/2
BY99/2
BY99/2
BY99/2
BY99/2
BY99/2
BY99/2
BY99/2
BY99/2
BY99/2
BY99/2
BY99/2
BY99/2
BY99/2
BY99/2
BY99/2
BY99/2
BY99/2
BY99/2
BY99/2
BY99/2
BY99/2
BY99/2
BY99/2
BY99/2
BY99/2
BY99/2
BY99/2
BY99/2
BY99/2
BY99/2
BY99/2
BY99/2
BY99/2
BY99/2
BY99/2
BY99/2
BY99/2
BY99/2
BY99/2
BY99/2
BY99/2
BY99/2
BY99/2
BY99/2
BY99/2
BY99/2
BY99/2
BY99/2
BY99/2
BY99/2
BY99/2
BY99/2
BY99/2
BY99/2
BY99/2
BY99/2
BY99/2
BY99/2
BY99/2
BY99/2
BY99/2
BY99/2
BY99/2
BY99/2
BY99/2
BY99/2
BY99/2
BY99/2
BY99/2
BY99/2
BY99/2
BY99/2
BY99/2
BY99/2
BY99/2
BY99/2
BY99/2
BY99/2
BY99/2
BY99/2
BY99/2
BY99/2
BY99/2
BY99/2
BY99/2
BY99/2
BY99/2
BY99/2
BY99/2
BY99/2
BY99/2
BY99/2
BY99/2
BY99/2
BY99/2
BY99/2
BY99/2
BY99/2
BY99/2
BY99/2
BY99/2
BY99/2
BY99/2
BY99/2
BY99/2
BY99/2
BY99/2
BY99/2
BY99/2
BY99/2
BY99/2
BY99/2
BY99/2
BY99/2
BY99/2
BY99/2
BY99/2
BY99/2
BY99/2
BY99/2
BY99/2
BY99/2
BY99/2
BY99/2
BY99/2
BY99/2
BY99/2
BY99/2
BY99/2
BY99/2
BY99/2
BY99/2
BY99/2
BY99/2
BY99/2
BY99/2
BY99/2
BY99/2
BY99/2
BY99/2
BY99/2
BY99/2
BY99/2
BY99/2
BY99/2
BY99/2
BY99/2
BY99/2
BY99/2
BY99/2
BY99/2
BY99/2
BY99/2
BY99/2
BY99/2
BY99/2
BY99/2
BY99/2
BY99/2
BY99/2
BY99/2
BY99/2
BY99/2
BY99/2
BY99/2
BY99/2
BY99/2
BY99/2
BY99/2
BY99/2
BY99/2
BY99/2
BY99/2
BY99/2
BY99/2
BY99/2
BY99/ | Sp 1 00p 2 1 40p 27p 27p 27p 27p 27p 27p 280p 240p 240p 240p 2423p 240p 2424p 350p 2424p 350p 2400p 145p 90p 140p 400p 30p 30p 30p 30p 50p 50p 50p
 | 8 pin 16p
0 pin 18p
2 pin
22p
11P33C
11P34A
11P34A
11P35A
11P35A
11P35A
11P36A
11P36A
11P41A
11P42A
11P42A
11P42A
11P42A
11P42A
11P42A
11P42A
11P42A
11P42A
11P42A
11P42A
11P42A
11P42A
11P42A
11P42A
11P42A
11P42A
11P42A
11P42A
11P42A
11P42A
11P42A
11P42A
11P42A
11P42A
11P42A
11P42A
11P42A
11P42A
11P42A
11P42A
11P42A
11P42A
11P42A
11P42A
11P42A
11P42A
11P42A
11P42A
11P42A
11P42A
11P42A
11P42A
11P42A
11P42A
11P42A
11P42A
11P42A
11P42A
11P42A
11P42A
11P42A
11P42A
11P42A
11P42A
11P42A
11P42A
11P42A
11P42A
11P42A
11P42A
11P42A
11P42A
11P42A
11P42A
11P42A
11P42A
11P42A
11P42A
11P42A
11P42A
11P42A
11P42A
11P42A
11P42A
11P42A
11P42A
11P42A
11P42A
11P42A
11P42A
11P42A
11P42A
11P42A
11P42A
11P42A
11P42A
11P42A
11P42A
11P42A
11P42A
11P42A
11P42A
11P42A
11P42A
11P42A
11P42A
11P42A
11P42A
11P42A
11P42A
11P42A
11P42A
11P42A
11P42A
11P42A
11P42A
11P42A
11P42A
11P42A
11P42A
11P42A
11P42A
11P42A
11P42A
11P42A
11P42A
11P42A
11P42A
11P42A
11P42A
11P42A
11P42A
11P42A
11P42A
11P42A
11P42A
11P42A
11P42A
11P42A
11P42A
11P42A
11P42A
11P42A
11P42A
11P42A
11P42A
11P42A
11P42A
11P42A
11P42A
11P42A
11P42A
11P42A
11P42A
11P42A
11P42A
11P42A
11P42A
11P42A
11P42A
11P42A
11P42A
11P42A
11P42A
11P42A
11P42A
11P42A
11P42A
11P42A
11P42A
11P42A
11P42A
11P42A
11P42A
11P42A
11P42A
11P42A
11P42A
11P42A
11P42A
11P42A
11P42A
11P42A
11P42A
11P42A
11P42A
11P42A
11P42A
11P42A
11P42A
11P42A
11P42A
11P42A
11P42A
11P42A
11P42A
11P42A
11P42A
11P42A
11P42A
11P42A
11P42A
11P42A
11P42A
11P42A
11P42A
11P42A
12P42A
12P42A
12P42A
12P42A
12P42A
12P42A
12P42A
12P42A
12P42A
12P42A
12P42A
12P42A
12P42A
12P42A
12P42A
12P42A
12P42A
12P42A
12P42A
12P42A
12P42A
12P42A
12P42A
12P42A
12P42A
12P42A
12P42A
12P42A
12P42A
12P42A
12P42A
12P42A
12P42A
12P42A
12P42A
12P42A
12P42A
12P42A
12P42A
12P42A
12P42A
12P42A
12P42A
12P42A
12P42A
12P42A
12P42A
12P42A
12P42A
12P42A
12P42A
12P42A
12P42A
12P42A
12P42A
12P42A
12P42A
12P42A
12P42A
12P42A
12P42A
12P42A
12P42A
12P42A
12P42A
12P42A
12P42A
12P42A
12P42A
12P42A
12P42A
12P42A
12P42A
12P42A
12P42A
12P42A
12P42A
12P42A
12P42A
12P42A
12P42A | 24 pinini
28 pinini
80p
90p
920p
120p
120p
120p
120p
120p
120p
120p
1 | 24p
25p
26p
26p
26p
26p
270
2007
2007
2007
2007
2007
2007
2007 | 8 pin 14 pin 14 pin 14 pin 14 pin 14 pin 14 pin 15 14 pin 15 14 pin 15 15 15 15 15 15 15 15 15 15 15 15 15
 | 25p 18 p
35p 20 p
40p 22 p
40p 22 p
409 22 p
409 71/2
DIOD
BY127
BYX36300
OA47
OA30/91
OA95
OA4200
OA200
OA200
OA200
OA200
OA202
IN914
IN4108
IN4001/2
IN9401/2
IN4005
IN9401/2
IN94001/2
IN9400/7
IN5404/5
IN4005
IN5404/5
IN5404/5
IN5404/5
IN5404/5
IN5404/5
IN5404/5
IN5404/5
IN5404/5
IN5404/5
IN5404/5
IN5404/5
IN5404/5
IN5404/5
IN5404/5
IN5404/5
IN5404/5
IN5404/5
IN5404/5
IN5404/5
IN5404/5
IN5404/5
IN5404/5
IN5404/5
IN5404/5
IN5404/5
IN5404/5
IN5404/5
IN5404/5
IN5404/5
IN5404/5
IN5404/5
IN5404/5
IN5404/5
IN5404/5
IN5404/5
IN5404/5
IN5404/5
IN5404/5
IN5404/5
IN5404/5
IN5404/5
IN5404/5
IN5404/5
IN5404/5
IN5404/5
IN5404/5
IN5404/5
IN5404/5
IN5404/5
IN5404/5
IN5404/5
IN5404/5
IN5404/5
IN5404/5
IN5404/5
IN5404/5
IN5404/5
IN5404/5
IN5404/5
IN5404/5
IN5404/5
IN5404/5
IN5404/5
IN5404/5
IN5404/5
IN5404/5
IN5404/5
IN5404/5
IN5404/5
IN5404/5
IN5404/5
IN5404/5
IN5404/5
IN5404/5
IN5404/5
IN5404/5
IN5404/5
IN5404/5
IN5404/5
IN5404/5
IN5404/5
IN5404/5
IN5404/5
IN5404/5
IN5404/5
IN5404/5
IN5404/5
IN5404/5
IN5404/5
IN5404/5
IN5404/5
IN5404/5
IN5404/5
IN5404/5
IN5404/5
IN5404/5
IN5404/5
IN5404/5
IN5404/5
IN5404/5
IN5404/5
IN5404/5
IN5404/5
IN5404/5
IN5404/5
IN5404/5
IN5404/5
IN5404/5
IN5404/5
IN5404/5
IN5404/5
IN5404/5
IN5404/5
IN5404/5
IN5404/5
IN5404/5
IN5404/5
IN5404/5
IN5404/5
IN5404/5
IN5404/5
IN5404/5
IN5404/5
IN5404/5
IN5404/5
IN5404/5
IN5404/5
IN5404/5
IN5404/5
IN5404/5
IN5404/5
IN5404/5
IN5404/5
IN5404/5
IN5404/5
IN5404/5
IN5404/5
IN5404/5
IN5404/5
IN5404/5
IN5404/5
IN5404/5
IN5404/5
IN5404/5
IN5404/5
IN5404/5
IN5404/5
IN5404/5
IN5404/5
IN5404/5
IN5404/5
IN5404/5
IN5404/5
IN5404/5
IN5404/5
IN5404/5
IN5404/5
IN5404/5
IN5404/5
IN5404/5
IN5404/5
IN5404/5
IN5404/5
IN5404/5
IN5404/5
IN5404/5
IN5404/5
IN5404/5
IN5404/5
IN5404/5
IN5404/5
IN5404/5
IN5404/5
IN5404/5
IN5404/5
IN5404/5
IN5404/5
IN5404/5
IN5404/5
IN5404/5
IN5404/5
IN5404/5
IN5404/5
IN5404/5
IN5404/5
IN5404/5
IN5404/5
IN5404/5
IN5404/5
IN5404/5
IN5404/5
IN5404/5
IN5404/5
IN5404/5
IN5404/5
IN5404/5
IN5404/5
IN5404/5
IN5404/5
IN5404/5
IN5404/5
IN5404/5
IN5404/5
IN5404/5 | bin 50
50
50
50
50
50
50
50
50
50 | p 24 pin p 24 pin p 28 pin p 40 pin stand 40 pin PLAS 3A 400V SA 400V 8A 400V SA 400V 8A 400V SA 400V 8A 400V BA 500V 12A 5000 THYRIS 3A 400V SA 600V 12A 600V T2A 5000 12A 400V TAS 500V 12A 400V SA 400V 8A 600V T2A 400V 12A 400V BA 600V 12A 400V BA 400V 12A 400V BA 400V 12A 400V BA 400V 12A 400V BA 400V 12A 400V Ciod D 12A 400V Coil SPDI 24V DC Coil SPDI 24V DC Coil SPDI 24V DC Sortan 12A 10V
 | 70p
80p
100p
CS
TIC
88p
75p
95p
75p
95p
110p
130p
130p
130p
130p
130p
130p
130 |
| 00 £16 TORS 1 100 £500 111 6000 111 1100 1110 1100 1110 1100 11100 1100 11100 1100 11100 1100 11100 1100 11100 1100 11100 1100 11100 1100 </td <td>2N428E
2N1034E
2N1034E
2N1040E
2NA234
4
1000
2010
2010
2010
2010
2010
2010
2</td> <td>5300 5300 5300 5300 5300 5300 5300 5300</td> <td>8 pin 1
14 pin 1
16 pin 1
16 pin 1
BFX29
BFX30
BFX84/5
BFX86/7
BFX86/7
BFX88
BFX88
BFX88
BFX88
BFY50
BFY50
BFY51/2
BFY50
BFY51/2
BFY50
BFY50
BU104
BU105
BU105
BU105
BU105
BU105
BU105
BU105
BU105
BU105
BU105
BU105
BU105
BU105
BU105
BU105
BU105
BU105
BU105
BU105
BU105
BU105
BU105
BU105
BU105
BU105
BU105
BU105
BU105
BU105
BU105
BU105
BU105
BU105
BU105
BU105
BU105
BU105
BU105
BU105
BU105
BU105
BU105
BU105
BU105
BU105
BU105
BU105
BU105
BU105
BU105
BU105
BU105
BU105
BU105
BU105
BU105
BU105
BU105
BU105
BU105
BU105
BU105
BU105
BU105
BU105
BU105
BU105
BU105
BU105
BU105
BU105
BU105
BU105
BU105
BU105
BU105
BU105
BU105
BU105
BU105
BU105
BU105
BU105
BU105
BU105
BU105
BU105
BU105
BU105
BU105
BU105
BU105
BU105
BU105
BU105
BU105
BU105
BU105
BU105
BU105
BU105
BU105
BU105
BU105
BU105
BU105
BU105
BU105
BU105
BU105
BU105
BU105
BU105
BU105
BU105
BU105
BU105
BU105
BU105
BU105
BU105
BU105
BU105
BU105
BU105
BU105
BU105
BU105
BU105
BU105
BU105
BU105
BU105
BU105
BU105
BU105
BU105
BU105
BU105
BU105
BU105
BU105
BU105
BU105
BU105
BU105
BU105
BU105
BU105
BU105
BU105
BU105
BU105
BU105
BU105
BU105
BU105
BU105
BU105
BU105
BU105
BU105
BU105
BU105
BU105
BU105
BU105
BU105
BU105
BU105
BU105
BU105
BU105
BU105
BU105
BU105
BU105
BU105
BU105
BU105
BU105
BU105
BU105
BU105
BU105
BU105
BU105
BU105
BU105
BU105
BU105
BU105
BU105
BU105
BU105
BU105
BU105
BU105
BU105
BU105
BU105
BU105
BU105
BU105
BU105
BU105
BU105
BU105
BU105
BU105
BU105
BU105
BU105
BU105
BU105
BU105
BU105
BU105
BU105
BU105
BU105
BU105
BU105
BU105
BU105
BU105
BU105
BU105
BU105
BU105
BU105
BU105
BU105
BU105
BU105
BU105
BU105
BU105
BU105
BU105
BU105
BU105
BU105
BU105
BU105
BU105
BU105
BU105
BU105
BU105
BU105
BU105
BU105
BU105
BU105
BU105
BU105
BU105
BU105
BU105
BU105
BU105
BU105
BU105
BU105
BU105
BU105
BU105
BU</td> <td>Spp 1 9p 2 1p 2 27p 27p 27p 27p 27p 27p 180p 24p 24p 27p 27p 27p 180p 24p 24p 24p 200p 50p 50p 50p 50p 50p 50p 50p 50p 50p 50p 30p 30p 35p 90p 35p 90p 40p 40p</td> <td>8 pin 16p
0 pin 18p
2 pin 22p
11P33C
11P34A
11P35A
11P35A
11P35A
11P35A
11P36A
11P36A
11P41C
11P42C
11P42
11P422
11P422
11P422
11P422
11P422
11P422
11P422
11P422
11P422
11P422
11P422
11P422
11P422
11P422
11P422
11P422
11P422
11P422
11P422
11P422
11P422
11P422
11P422
11P422
11P422
11P422
11P422
11P422
11P422
11P422
11P422
11P422
11P422
11P422
11P422
11P422
11P422
11P422
11P422
11P422
11P422
11P422
11P422
11P422
11P422
11P422
11P422
11P422
11P422
11P422
11P422
11P422
11P422
11P422
11P422
11P422
11P422
11P422
11P422
11P422
11P422
11P422
11P422
11P422
11P422
11P422
11P422
11P422
11P422
11P422
11P422
11P422
11P422
11P422
11P422
11P422
11P422
11P422
11P422
11P422
11P422
11P422
11P422
11P422
11P422
11P422
11P422
11P422
11P422
11P422
11P422
11P422
11P422
11P422
11P422
11P422
11P422
11P422
11P422
11P422
11P422
11P422
11P422
11P422
11P422
11P422
11P422
11P422
11P422
11P422
11P422
11P422
11P422
11P422
11P422
11P422
11P422
11P422
11P422
11P422
11P422
11P422
11P422
11P422
11P422
11P422
11P422
11P422
11P422
11P422
11P422
11P422
11P422
11P422
11P422
11P422
11P422
11P422
11P422
11P422
11P422
11P422
11P422
11P422
11P422
11P422
11P422
11P422
11P422
11P422
11P422
11P422
11P422
11P422
11P422
11P422
11P422
11P422
11P422
11P422
11P422
11P422
11P422
11P422
11P422
11P422
11P422
11P42
11P42
11P42
11P42
11P42
11P42
11P42
11P42
11P42
11P42
11P42
11P42
11P42
11P42
11P42
11P42
11P42
11P42
11P42
11P42
11P42
11P42
11P42
11P42
11P42
11P42
11P42
11P42
11P42
11P42
11P42
11P42
11P42
11P42
11P42
11P42
11P42
11P42
11P42
11P42
11P42
11P42
11P42
11P42
11P42
11P42
11P42
11P42
11P42
11P42
11P42
11P42
11P42
11P42
11P42
11P42
11P42
11P42
11P42
11P42
11P42
11P42
11P42
11P42
11P42
11P42
11P42
11P42
11P42
11P42
11P42
11P42
11P42
11P42
11P42
11P42
11P42
11P42
11P42
11P42
11P42
11P42
11P42
11P42
11P42
11P42
11P42
11P42
11P42
11P42
11P42
11P42
11P42
11P42
11P42
11P42
11P42
11P42
11P42
11P42
11P42
11P42
11P42
11P42
11P42
11P42
11P42
11P42
11P42
11P42
11P42
11P42
11P42
11P42
11P42
11P42
11P42
11P42
11P42
11P42
11P42
11P42
11P42
11P42
11P42
11P42
11P42
11P42
11P</td> <td>24 pinini
28 pinini
200 pinini
1200 pinini</td> <td>24p
25p
26p
26p
26p
26p
270
2007
2007
2007
2007
2007
2007
2007</td> <td>8 pin 14 pin 14 pin 14 pin 14 pin 14 pin 15 pin 15</td> <td>25p 18 p
35p 20 p
40p 22 p
409 22
p
40871/2
BY127
BY127
BY127
BY127
BY127
BY127
BY127
BY127
CA30791
CA30791
CA30791
CA30791
CA30791
CA30791
CA30791
CA30791
CA30791
CA30791
CA30791
CA30791
CA30791
CA30791
CA30791
CA30791
CA30791
CA30791
CA30791
CA30791
CA30791
CA30791
CA30791
CA30791
CA30791
CA30791
CA30791
CA30791
CA30791
CA30791
CA30791
CA30791
CA30791
CA30791
CA30791
CA30791
CA30791
CA30791
CA30791
CA30791
CA30791
CA30791
CA30791
CA30791
CA30791
CA30791
CA30791
CA30791
CA30791
CA30791
CA30791
CA30791
CA30791
CA30791
CA30791
CA30791
CA30791
CA30791
CA30791
CA30791
CA30791
CA30791
CA30791
CA30791
CA30791
CA30791
CA30791
CA30791
CA30791
CA30791
CA30791
CA30791
CA30791
CA30791
CA30791
CA30791
CA30791
CA30791
CA30791
CA30791
CA30791
CA30791
CA30791
CA30791
CA30791
CA30791
CA30791
CA30791
CA30791
CA30791
CA30791
CA30791
CA30791
CA30791
CA30791
CA30791
CA30791
CA30791
CA30791
CA30791
CA30791
CA30791
CA30791
CA30791
CA30791
CA30791
CA30791
CA30791
CA30791
CA30791
CA30791
CA30791
CA30791
CA30791
CA30791
CA30791
CA30791
CA30791
CA30791
CA30791
CA30791
CA30791
CA30791
CA30791
CA30791
CA30791
CA30791
CA30791
CA30791
CA30791
CA30791
CA30791
CA30791
CA30791
CA30791
CA30791
CA30791
CA30791
CA30791
CA30791
CA30791
CA30791
CA30791
CA30791
CA30791
CA30791
CA30791
CA30791
CA30791
CA30791
CA30791
CA30791
CA30791
CA30791
CA30791
CA30791
CA30791
CA30791
CA30791
CA30791
CA30791
CA30791
CA30791
CA30791
CA30791
CA30791
CA30791
CA3070
CA3070
CA3070
CA3070
CA3070
CA3070
CA3070
CA3070
CA3070
CA3070
CA3070
CA3070
CA3070
CA3070
CA3070
CA3070
CA3070
CA3070
CA3070
CA3070
CA3070
CA3070
CA3070
CA3070
CA3070
CA3070
CA3070
CA3070
CA3070
CA3070
CA3070
CA3070
CA3070
CA3070
CA3070
CA3070
CA3070
CA3070
CA3070
CA3070
CA3070
CA3070
CA3070
CA3070
CA3070
CA3070
CA3070
CA3070
CA3070
CA3070
CA3070
CA3070
CA3070
CA3070
CA3070
CA3070
CA3070
CA3070
CA3070
CA3070
CA3070
CA3070
CA3070
CA3070
CA3070
CA3070
CA3070
CA3070
CA3070
CA3070
CA3070
CA3070
CA3070
CA3070
CA3070
CA3070
CA3070
CA3070
CA3070
CA3070
CA3070
CA3070
CA3070
CA3070
CA3070
CA3070
CA3070
CA3070
CA</td> <td>ain 500
bin 65
75p
100p
100p
100p
100p
100p
100p
100p
10</td> <td>pp 24 pin pp 24 pin pp 28 pin pin 40 pin pin 40 pin PLAS 3A 400V SA 400V 8A 400V SA 400V 8A 400V BA 500V 12A 5000 THYRIS 3A 400V BA 500V 12A 400V T2A 500V 12A 500V T2A 400V 16A 500V T2A 400V 12A 400V BA 600V 12A 600V T2A 400V 16A 400V Colid SPDI 24V DC Colid SPDI 24V DC Z40V AC 240V AC Z40V AC 240V AC Z40V AC</td> <td>70p
80p
100p
CS
TIC
88p
75p
95p
105p
130p
130p
130p
130p
130p
130p
130p
130</td> | 2N428E
2N1034E
2N1034E
2N1040E
2NA234
4
1000
2010
2010
2010
2010
2010
2010
2
 | 5300 5300 5300 5300 5300 5300 5300 5300 | 8 pin 1
14 pin 1
16 pin 1
16 pin 1
BFX29
BFX30
BFX84/5
BFX86/7
BFX86/7
BFX88
BFX88
BFX88
BFX88
BFY50
BFY50
BFY51/2
BFY50
BFY51/2
BFY50
BFY50
BU104
BU105
BU105
BU105
BU105
BU105
BU105
BU105
BU105
BU105
BU105
BU105
BU105
BU105
BU105
BU105
BU105
BU105
BU105
BU105
BU105
BU105
BU105
BU105
BU105
BU105
BU105
BU105
BU105
BU105
BU105
BU105
BU105
BU105
BU105
BU105
BU105
BU105
BU105
BU105
BU105
BU105
BU105
BU105
BU105
BU105
BU105
BU105
BU105
BU105
BU105
BU105
BU105
BU105
BU105
BU105
BU105
BU105
BU105
BU105
BU105
BU105
BU105
BU105
BU105
BU105
BU105
BU105
BU105
BU105
BU105
BU105
BU105
BU105
BU105
BU105
BU105
BU105
BU105
BU105
BU105
BU105
BU105
BU105
BU105
BU105
BU105
BU105
BU105
BU105
BU105
BU105
BU105
BU105
BU105
BU105
BU105
BU105
BU105
BU105
BU105
BU105
BU105
BU105
BU105
BU105
BU105
BU105
BU105
BU105
BU105
BU105
BU105
BU105
BU105
BU105
BU105
BU105
BU105
BU105
BU105
BU105
BU105
BU105
BU105
BU105
BU105
BU105
BU105
BU105
BU105
BU105
BU105
BU105
BU105
BU105
BU105
BU105
BU105
BU105
BU105
BU105
BU105
BU105
BU105
BU105
BU105
BU105
BU105
BU105
BU105
BU105
BU105
BU105
BU105
BU105
BU105
BU105
BU105
BU105
BU105
BU105
BU105
BU105
BU105
BU105
BU105
BU105
BU105
BU105
BU105
BU105
BU105
BU105
BU105
BU105
BU105
BU105
BU105
BU105
BU105
BU105
BU105
BU105
BU105
BU105
BU105
BU105
BU105
BU105
BU105
BU105
BU105
BU105
BU105
BU105
BU105
BU105
BU105
BU105
BU105
BU105
BU105
BU105
BU105
BU105
BU105
BU105
BU105
BU105
BU105
BU105
BU105
BU105
BU105
BU105
BU105
BU105
BU105
BU105
BU105
BU105
BU105
BU105
BU105
BU105
BU105
BU105
BU105
BU105
BU105
BU105
BU105
BU105
BU105
BU105
BU105
BU105
BU105
BU105
BU105
BU105
BU105
BU105
BU105
BU105
BU105
BU105
BU105
BU105
BU105
BU105
BU105
BU105
BU105
BU105
BU105
BU105
BU105
BU105
BU105
BU105
BU105
BU105
BU105
BU105
BU105
BU105
BU105
BU | Spp 1 9p 2 1p 2 27p 27p 27p 27p 27p 27p 180p 24p 24p 27p 27p 27p 180p 24p 24p 24p 200p 50p 50p 50p 50p 50p 50p 50p 50p 50p 50p 30p 30p 35p 90p 35p 90p 40p 40p
 | 8 pin 16p
0 pin 18p
2 pin 22p
11P33C
11P34A
11P35A
11P35A
11P35A
11P35A
11P36A
11P36A
11P41C
11P42C
11P42
11P422
11P422
11P422
11P422
11P422
11P422
11P422
11P422
11P422
11P422
11P422
11P422
11P422
11P422
11P422
11P422
11P422
11P422
11P422
11P422
11P422
11P422
11P422
11P422
11P422
11P422
11P422
11P422
11P422
11P422
11P422
11P422
11P422
11P422
11P422
11P422
11P422
11P422
11P422
11P422
11P422
11P422
11P422
11P422
11P422
11P422
11P422
11P422
11P422
11P422
11P422
11P422
11P422
11P422
11P422
11P422
11P422
11P422
11P422
11P422
11P422
11P422
11P422
11P422
11P422
11P422
11P422
11P422
11P422
11P422
11P422
11P422
11P422
11P422
11P422
11P422
11P422
11P422
11P422
11P422
11P422
11P422
11P422
11P422
11P422
11P422
11P422
11P422
11P422
11P422
11P422
11P422
11P422
11P422
11P422
11P422
11P422
11P422
11P422
11P422
11P422
11P422
11P422
11P422
11P422
11P422
11P422
11P422
11P422
11P422
11P422
11P422
11P422
11P422
11P422
11P422
11P422
11P422
11P422
11P422
11P422
11P422
11P422
11P422
11P422
11P422
11P422
11P422
11P422
11P422
11P422
11P422
11P422
11P422
11P422
11P422
11P422
11P422
11P422
11P422
11P422
11P422
11P422
11P422
11P422
11P422
11P422
11P422
11P422
11P422
11P422
11P422
11P422
11P422
11P422
11P422
11P422
11P422
11P422
11P422
11P422
11P422
11P422
11P422
11P422
11P422
11P422
11P42
11P42
11P42
11P42
11P42
11P42
11P42
11P42
11P42
11P42
11P42
11P42
11P42
11P42
11P42
11P42
11P42
11P42
11P42
11P42
11P42
11P42
11P42
11P42
11P42
11P42
11P42
11P42
11P42
11P42
11P42
11P42
11P42
11P42
11P42
11P42
11P42
11P42
11P42
11P42
11P42
11P42
11P42
11P42
11P42
11P42
11P42
11P42
11P42
11P42
11P42
11P42
11P42
11P42
11P42
11P42
11P42
11P42
11P42
11P42
11P42
11P42
11P42
11P42
11P42
11P42
11P42
11P42
11P42
11P42
11P42
11P42
11P42
11P42
11P42
11P42
11P42
11P42
11P42
11P42
11P42
11P42
11P42
11P42
11P42
11P42
11P42
11P42
11P42
11P42
11P42
11P42
11P42
11P42
11P42
11P42
11P42
11P42
11P42
11P42
11P42
11P42
11P42
11P42
11P42
11P42
11P42
11P42
11P42
11P42
11P42
11P42
11P42
11P42
11P42
11P42
11P42
11P42
11P42
11P42
11P42
11P42
11P42
11P42
11P42
11P42
11P42
11P42
11P
 24 pinini
28 pinini
200 pinini
1200 pinini | 24p
25p
26p
26p
26p
26p
270
2007
2007
2007
2007
2007
2007
2007 | 8 pin 14 pin 14 pin 14 pin 14 pin 14 pin 15 | 25p 18 p
35p 20 p
40p 22 p
409 22 p
40871/2
BY127
BY127
BY127
BY127
BY127
BY127
BY127
BY127
CA30791
CA30791
CA30791
CA30791
CA30791
CA30791
CA30791
CA30791
CA30791
CA30791
CA30791
CA30791
CA30791
CA30791
CA30791
CA30791
CA30791
CA30791
CA30791
CA30791
CA30791
CA30791
CA30791
CA30791
CA30791
CA30791
CA30791
CA30791
CA30791
CA30791
CA30791
CA30791
CA30791
CA30791
CA30791
CA30791
CA30791
CA30791
CA30791
CA30791
CA30791
CA30791
CA30791
CA30791
CA30791
CA30791
CA30791
CA30791
CA30791
CA30791
CA30791
CA30791
CA30791
CA30791
CA30791
CA30791
CA30791
CA30791
CA30791
CA30791
CA30791
CA30791
CA30791
CA30791
CA30791
CA30791
CA30791
CA30791
CA30791
CA30791
CA30791
CA30791
CA30791
CA30791
CA30791
CA30791
CA30791
CA30791
CA30791
CA30791
CA30791
CA30791
CA30791
CA30791
CA30791
CA30791
CA30791
CA30791
CA30791
CA30791
CA30791
CA30791
CA30791
CA30791
CA30791
CA30791
CA30791
CA30791
CA30791
CA30791
CA30791
CA30791
CA30791
CA30791
CA30791
CA30791
CA30791
CA30791
CA30791
CA30791
CA30791
CA30791
CA30791
CA30791
CA30791
CA30791
CA30791
CA30791
CA30791
CA30791
CA30791
CA30791
CA30791
CA30791
CA30791
CA30791
CA30791
CA30791
CA30791
CA30791
CA30791
CA30791
CA30791
CA30791
CA30791
CA30791
CA30791
CA30791
CA30791
CA30791
CA30791
CA30791
CA30791
CA30791
CA30791
CA30791
CA30791
CA30791
CA30791
CA30791
CA30791
CA30791
CA30791
CA30791
CA30791
CA30791
CA30791
CA30791
CA30791
CA30791
CA30791
CA30791
CA30791
CA30791
CA30791
CA30791
CA30791
CA3070
CA3070
CA3070
CA3070
CA3070
CA3070
CA3070
CA3070
CA3070
CA3070
CA3070
CA3070
CA3070
CA3070
CA3070
CA3070
CA3070
CA3070
CA3070
CA3070
CA3070
CA3070
CA3070
CA3070
CA3070
CA3070
CA3070
CA3070
CA3070
CA3070
CA3070
CA3070
CA3070
CA3070
CA3070
CA3070
CA3070
CA3070
CA3070
CA3070
CA3070
CA3070
CA3070
CA3070
CA3070
CA3070
CA3070
CA3070
CA3070
CA3070
CA3070
CA3070
CA3070
CA3070
CA3070
CA3070
CA3070
CA3070
CA3070
CA3070
CA3070
CA3070
CA3070
CA3070
CA3070
CA3070
CA3070
CA3070
CA3070
CA3070
CA3070
CA3070
CA3070
CA3070
CA3070
CA3070
CA3070
CA3070
CA3070
CA3070
CA3070
CA3070
CA3070
CA3070
CA3070
CA3070
CA3070
CA3070
CA | ain 500
bin 65
75p
100p
100p
100p
100p
100p
100p
100p
10
 | pp 24 pin pp 24 pin pp 28 pin pin 40 pin pin 40 pin PLAS 3A 400V SA 400V 8A 400V SA 400V 8A 400V BA 500V 12A 5000 THYRIS 3A 400V BA 500V 12A 400V T2A 500V 12A 500V T2A 400V 16A 500V T2A 400V 12A 400V BA 600V 12A 600V T2A 400V 16A 400V Colid SPDI 24V DC Colid SPDI 24V DC Z40V AC 240V AC Z40V AC 240V AC Z40V AC | 70p
80p
100p
CS
TIC
88p
75p
95p
105p
130p
130p
130p
130p
130p
130p
130p
130 |
| 000 £16
TORS
199
1905 45p
1905 45p
1905 45p
1912 45p
1912 45p
1913 45p
1112 60p
1115 6
 | 2N428E
2N1034E
2N1034E
2N1040E
2NA234
4
1000
2010
2010
2010
2010
2010
2010
2
 | 5300 5300 5300 5300 5300 5300 5300 5300 | 8 pin 1
14 pin 1
16 pin 1
16 pin 1
BFX29
BFX30
BFX84/5
BFX86/7
BFX86/7
BFX88
BFY50
BFY56
BFY90
BFY56
BFY90
BFY56
BFY90
BHY99
BU104
BU105
BU108
BU108
BU108
BU108
BU109
BU109
BU109
BU109
BU109
BU109
BU109
BU109
BU109
BU109
BU1206
BU205
BU205
BU205
BU205
BU205
BU205
BU205
BU205
BU205
BU205
BU205
BU205
BU205
BU205
BU205
BU205
BU205
BU205
BU205
BU205
BU205
BU205
BU205
BU205
BU205
BU205
BU205
BU205
BU205
BU205
BU205
BU205
BU205
BU205
BU205
BU206
MP5025
MPF102
MP5045
MP5A12
MP5A31
MPSA43
MPSA06
MPSA43
MPSA06
MPSA31
MPSA05
MPSA07
MPSA05
MPSA07
MPSA05
MPSA07
MPSA07
MPSA07
MPSA07
MPSA07
MPSA07
MPSA07
MPSA07
MPSA07
MPSA07
MPSA07
MPSA07
MPSA07
MPSA07
MPSA07
MPSA07
MPSA07
MPSA07
MPSA07
MPSA07
MPSA07
MPSA07
MPSA07
MPSA07
MPSA07
MPSA07
MPSA07
MPSA07
MPSA07
MPSA07
MPSA07
MPSA07
MPSA07
MPSA07
MPSA07
MPSA07
MPSA07
MPSA07
MPSA07
MPSA07
MPSA07
MPSA07
MPSA07
MPSA07
MPSA07
MPSA07
MPSA07
MPSA07
MPSA07
MPSA07
MPSA07
MPSA07
MPSA07
MPSA07
MPSA07
MPSA07
MPSA07
MPSA07
MPSA07
MPSA07
MPSA07
MPSA07
MPSA07
MPSA07
MPSA07
MPSA07
MPSA07
MPSA07
MPSA07
MPSA07
MPSA07
MPSA07
MPSA07
MPSA07
MPSA07
MPSA07
MPSA07
MPSA07
MPSA07
MPSA07
MPSA07
MPSA07
MPSA07
MPSA07
MPSA07
MPSA07
MPSA07
MPSA07
MPSA07
MPSA07
MPSA07
MPSA07
MPSA07
MPSA07
MPSA07
MPSA07
MPSA07
MPSA07
MPSA07
MPSA07
MPSA07
MPSA07
MPSA07
MPSA07
MPSA07
MPSA07
MPSA07
MPSA07
MPSA07
MPSA07
MPSA07
MPSA07
MPSA07
MPSA07
MPSA07
MPSA07
MPSA07
MPSA07
MPSA07
MPSA07
MPSA07
MPSA07
MPSA07
MPSA07
MPSA07
MPSA07
MPSA07
MPSA07
MPSA07
MPSA07
MPSA07
MPSA07
MPSA07
MPSA07
MPSA07
MPSA07
MPSA07
MPSA07
MPSA07
MPSA07
MPSA07
MPSA07
MPSA07
MPSA07
MPSA07
MPSA07
MPSA07
MPSA07
MPSA07
MPSA07
MPSA07
MPSA07
MPSA07
MPSA07
MPSA07
MPSA07
MPSA07
MPSA07
MPSA07
MPSA07
MPSA07
MPSA07
MPSA07
MPSA07
MPSA07
MPSA07
MPSA07
MPSA07
MPSA07
MPSA07
MPSA07
MPSA07
MPSA07
MPSA07
MPSA07
MPSA07
MPS | Sp 1 00p 2 1p 40p 27p 210p 242 225p 225p 225p 2000p 200p 2000p 50p 500p 50p 50p 50p 50p 50p 50p 50p 50p 50p 50p 50p 50p 50p 5
 | 8 pin 16p
0 pin 18p
2 pin
22p
11P33C
11P34A
11P35A
11P35A
11P35A
11P35C
11P36A
11P36A
11P41C
11P42C
11P42
11P42
11P42
11P42
11P121
11P121
11P121
11P122
11P142
11P142
11P142
11P142
11P142
11P142
11P142
11P142
11P142
11P142
11P142
11P142
11P142
11P142
11P142
11P142
11P142
11P142
11P142
11P142
11P142
11P142
11P142
11P142
11P142
11P142
11P142
11P142
11P142
11P142
11P142
11P142
11P142
11P142
11P142
11P142
11P142
11P142
11P142
11P142
11P142
11P142
11P142
11P142
11P142
11P142
11P142
11P142
11P142
11P142
11P142
11P142
11P142
11P142
11P142
11P142
11P142
11P142
11P142
11P142
11P142
11P142
11P142
11P142
11P142
11P142
11P142
11P142
11P142
11P142
11P142
11P142
11P142
11P142
11P142
11P142
11P142
11P142
11P142
11P142
11P142
11P142
11P142
11P142
11P142
11P142
11P142
11P142
11P142
11P142
11P142
11P142
11P142
11P142
11P142
11P142
11P142
11P142
11P142
11P142
11P142
11P142
11P142
11P142
11P142
11P142
11P142
11P142
11P142
11P142
11P142
11P142
11P142
11P142
11P142
11P142
11P142
11P142
11P142
11P142
11P142
11P142
11P142
11P142
11P142
11P142
11P142
11P142
11P142
11P142
11P142
11P142
11P142
11P142
11P142
11P142
11P142
11P142
11P142
11P142
11P142
11P142
11P142
11P142
11P142
11P142
11P142
11P142
11P142
11P142
11P142
11P142
11P142
11P142
11P142
11P142
11P142
11P142
11P142
11P142
11P142
11P142
11P142
11P142
11P142
11P142
11P142
11P142
11P142
11P142
11P142
11P142
11P142
11P142
11P142
11P142
11P142
11P142
11P142
11P142
11P142
11P142
11P142
11P142
11P142
11P142
11P142
11P142
11P142
11P142
11P142
11P142
11P142
11P142
11P142
11P142
11P142
11P142
11P142
11P142
11P142
11P142
11P142
11P142
11P142
11P142
11P142
11P142
11P142
11P142
11P142
11P142
11P142
11P142
11P142
11P142
11P142
11P142
11P142
11P142
11P142
11P142
11P142
11P142
11P142
11P142
11P142
11P142
11P142
11P142
11P142
11P142
11P142
11P142
11P142
11P142
11P142
11P142
11P142
11P142
11P142
11P142
11P142
11P142
11P142
11P142
11P142
11P142
11P142
11P142
11P142
11P142
11P142
11P142
11P142
11P142
11P142
11P142
11P142
11P142
11P142
11P142
11P142
11P142
11P142
11P142
11P142
11P142
11P142
11P142
11P1 | 24 pinin
28 pinin
28 pinin
120p
120p
120p
120p
120p
120p
120p
120p | 24p
26p
26p
26p
26p
270
2007
2007
2007
2007
2007
2007
2007 | 8 pin 14 pin 14 pin 14 pin 14 pin 14 pin 14 pin 150 pin 150 pin 10 pin 15 pin 1 | 25p 18 p
35p 20 p
40p 22 p
40p 22 p
409 22 p
409 71/2
DIOD
BY127
BYX36300
OA47
OA47
OA47
OA47
OA47
OA47
OA47
OA47
 | ain 500
500
500
500
500
500
500
500 | P 24 pin P 24 pin P 28 pin 40 pin 40 pin RIA PLAS 3A 400V 6A 400V 6A 400V 6A 400V 6A 500V 8A 400V 8A 400V 8A 400V 8A 400V 8A 400V 9A 400V 8A 500V 12A 500D 16A 500V 12A 400V 8A 600V 12A 400V 16A 400V 16A 400V 16A 400V 16A 400V 16A 400V 16A 400V 16A 400V 12A 400V 12A 400V 2005060 2N5064 PCC 6 or 12V C 240V AC 240V AC 240V AC 240V AC< | 70p
80p
100p
CS
TIC
50p
75p
85p
75p
85p
75p
130p
130p
130p
130p
130p
130p
130p
130 |
| 000 £16
TORS
19
19
19
19
19
19
19
19
19
19

 | 2N428E
2N1034E
2N1034E
2N1040E
2N1034E
2N1040E
2N124
2N124
2N124
2N124
2N124
2N124
2N127
2N127
2N127
2N127
2N127
2N127
2N127
2N127
2N127
2N127
2N127
2N127
2N127
2N127
2N127
2N127
2N127
2N127
2N127
2N127
2N127
2N127
2N127
2N127
2N127
2N127
2N127
2N127
2N127
2N127
2N127
2N127
2N127
2N127
2N127
2N127
2N127
2N127
2N127
2N127
2N127
2N127
2N127
2N127
2N127
2N127
2N127
2N127
2N127
2N127
2N127
2N127
2N127
2N127
2N127
2N127
2N127
2N127
2N127
2N127
2N127
2N127
2N127
2N127
2N127
2N127
2N127
2N127
2N127
2N127
2N127
2N127
2N127
2N127
2N127
2N127
2N127
2N127
2N127
2N127
2N127
2N127
2N127
2N127
2N127
2N127
2N127
2N127
2N127
2N127
2N127
2N127
2N127
2N127
2N127
2N127
2N127
2N127
2N127
2N127
2N127
2N127
2N127
2N127
2N127
2N127
2N127
2N127
2N127
2N127
2N127
2N127
2N127
2N127
2N127
2N127
2N127
2N127
2N127
2N127
2N127
2N127
2N127
2N127
2N127
2N127
2N127
2N127
2N127
2N127
2N127
2N127
2N127
2N127
2N127
2N127
2N127
2N127
2N127
2N127
2N127
2N127
2N127
2N127
2N127
2N127
2N127
2N127
2N127
2N127
2N127
2N127
2N127
2N127
2N127
2N127
2N127
2N127
2N127
2N127
2N127
2N127
2N127
2N127
2N127
2N127
2N127
2N127
2N127
2N127
2N127
2N127
2N127
2N127
2N127
2N127
2N127
2N127
2N127
2N127
2N127
2N127
2N127
2N127
2N127
2N127
2N127
2N127
2N127
2N127
2N127
2N127
2N127
2N127
2N127
2N127
2N127
2N127
2N127
2N127
2N127
2N127
2N127
2N127
2N127
2N127
2N127
2N127
2N127
2N127
2N127
2N127
2N127
2N127
2N127
2N127
2N127
2N127
2N127
2N127
2N127
2N127
2N127
2N127
2N127
2N127
2N127
2N127
2N127
2N127
2N127
2N127
2N127
2N127
2N127
2N127
2N127
2N127
2N127
2N127
2N127
2N12
2N12 | 5300 5300 5300 5300 5300 5300 5300 5300 | 8 pin 1
14 pin 1
16 pin 1
16 pin 1
BFX29
BFX30
BFX84/5
BFX86/7
BFX86/7
BFX88
BFY50
BFY56
BFY90
BFY56
BFY90
BFY56
BFY90
BHY39
BU104
BU108
BU108
BU108
BU108
BU108
BU108
BU108
BU108
BU108
BU108
BU108
BU109
BU1205
BU205
BU205
BU205
BU205
BU206
BU205
BU206
BU205
BU205
BU205
BU205
BU205
BU205
BU205
BU205
BU205
BU205
BU205
BU205
BU205
BU205
BU205
BU205
BU205
BU205
BU205
BU205
BU205
BU205
BU205
BU205
BU205
BU205
BU205
BU205
BU205
BU205
BU205
BU205
BU205
BU205
BU205
BU205
BU205
BU205
BU205
BU205
BU205
BU205
BU205
BU205
BU205
BU205
BU205
BU205
BU205
BU205
BU205
BU205
BU205
BU205
BU205
BU205
BU205
BU205
BU205
BU205
BU205
BU205
BU205
BU205
BU205
BU205
BU205
BU205
BU205
BU205
BU205
BU205
BU205
BU205
BU205
BU205
BU205
BU205
BU205
BU205
BU205
BU205
BU205
BU205
BU205
BU205
BU205
BU205
BU205
BU205
BU205
BU205
BU205
BU205
BU205
BU205
BU205
BU205
BU205
BU205
BU205
BU205
BU205
BU205
BU205
BU205
BU205
BU205
BU205
BU205
BU205
BU205
BU205
BU205
BU205
BU205
BU205
BU205
BU205
BU205
BU205
BU205
BU205
BU205
BU205
BU205
BU205
BU205
BU205
BU205
BU205
BU205
BU205
BU205
BU205
BU205
BU205
BU205
BU205
BU205
BU205
BU205
BU205
BU205
BU205
BU205
BU205
BU205
BU205
BU205
BU205
BU205
BU205
BU205
BU205
BU205
BU205
BU205
BU205
BU205
BU205
BU205
BU205
BU205
BU205
BU205
BU205
BU205
BU205
BU205
BU205
BU205
BU205
BU205
BU205
BU205
BU205
BU205
BU205
BU205
BU205
BU205
BU205
BU205
BU205
BU205
BU205
BU205
BU205
BU205
BU205
BU205
BU205
BU205
BU205
BU205
BU205
BU205
BU205
BU205
BU205
BU205
BU205
BU205
BU205
BU205
BU205
BU205
BU205
BU205
BU205
BU205
BU205
BU205
BU205
BU205
BU205
BU205
BU205
BU205
BU205
BU205
BU205
BU205
BU205
BU205
BU205
BU205
BU205
BU205
BU205
BU205
BU205
BU205
BU205
BU205
BU205
BU205
BU205
BU205
BU205
BU205
BU205
BU205
BU205
BU205
BU205
BU205
BU205
BU205
BU205 | Sp 1 00p 2 1p 40p 27p 21p 27p 27p 27p 27p 27p 27p 180p 27p 27p 27p 27p 27p 27p 27p 27p 27p 280p 27p 225p 24p 225p 24p 200p
200p 200p 50p 50p 35p 90p 35p 90p 35p 90p 78p 70p 70p
 | 8 pin 16p
0 pin 18p
2 pin 22p
11P33C
11P34A
11P34A
11P35A
11P35A
11P36A
11P36A
11P41C
11P42C
11P42
11P42
11P42
11P42
11P42
11P42
11P42
11P42
11P42
11P42
11P42
11P42
11P42
11P42
11P42
11P42
11P42
11P42
11P42
11P42
11P42
11P42
11P42
11P42
11P42
11P42
11P42
11P42
11P42
11P42
11P42
11P42
11P42
11P42
11P42
11P42
11P42
11P42
11P42
11P42
11P42
11P42
11P42
11P42
11P42
11P42
11P42
11P42
11P42
11P42
11P42
11P42
11P42
11P42
11P42
11P42
11P42
11P42
11P42
11P42
11P42
11P42
11P42
11P42
11P42
11P42
11P42
11P42
11P42
11P42
11P42
11P42
11P42
11P42
11P42
11P42
11P42
11P42
11P42
11P42
11P42
11P42
11P42
11P42
11P42
11P42
11P42
11P42
11P42
11P42
11P42
11P42
11P42
11P42
11P42
11P42
11P42
11P42
11P42
11P42
11P42
11P42
11P42
11P42
11P42
11P42
11P42
11P42
11P42
11P42
11P42
11P42
11P42
11P42
11P42
11P42
11P42
11P42
11P42
11P42
11P42
11P42
11P42
11P42
11P42
11P42
11P42
11P42
11P42
11P42
11P42
11P42
11P42
11P42
11P42
11P42
11P42
11P42
11P42
11P42
11P42
11P42
11P42
11P42
11P42
11P42
11P42
11P42
11P42
11P42
11P42
11P42
11P42
11P42
11P42
11P42
11P42
11P42
11P42
11P42
11P42
11P42
11P42
11P42
11P42
11P42
11P42
11P42
11P42
11P42
11P42
11P42
11P42
11P42
11P42
11P42
11P42
11P42
11P42
11P42
11P42
11P42
11P42
11P42
11P42
11P42
11P42
11P42
11P42
11P42
11P42
11P42
11P42
11P42
11P42
11P42
11P42
11P42
11P42
11P42
11P42
11P42
11P42
11P42
11P42
11P42
11P42
11P42
11P42
11P42
11P42
11P42
11P42
11P42
11P42
11P42
11P42
11P42
11P42
11P42
11P42
11P42
11P42
11P42
11P42
11P42
11P42
11P42
11P42
11P42
11P42
11P42
11P42
11P42
11P42
11P42
11P42
11P42
11P42
11P42
11P42
11P42
11P42
11P42
11P42
11P42
11P42
11P42
11P42
11P42
11P42
11P42
11P42
11P42
11P42
11P42
11P42
11P42
11P42
11P42
11P42
11P42
11P42
11P42
11P42
11P42
11P42
11P42
11P42
11P42
11P42
11P42
11P42
11P42
11P42
11P42
11P42
11P42
11P42
11P42
11P42
11P42
11P42
11P42
11P42
11P42
11P42
11P42
11P42
11P42
11P42
11P42
11P42
11P42
11P42
11P42
11P42
11P42
11P42
11P42
11P42
11P42
11P42
11P42
11P42
11P42
11P42
11P42
11P42
11P42
11P42
11P42
11P42
11P42
11P42
11P42
11P42
11P42
11P42
11P42
11P42
11P42
11P42
11P42
11P42
11P | 24 pini
28 pini
280 pini
120p
120p
120p
120p
120p
120p
120p
120p | 24p
25p
30p
23p
23p
213706/
213706/
213706/
213706/
213706/
213706/
213706/
213706/
213706/
213706/
213706/
213706/
213706/
213706/
213706/
213706/
213706/
213706/
213706/
213706/
213706/
213706/
213706/
213706/
213706/
213706/
213706/
213706/
213706/
213706/
213706/
213706/
213706/
213706/
213706/
213706/
213706/
213706/
213706/
213706/
213706/
213706/
213706/
213706/
213706/
213706/
213706/
213706/
213706/
213706/
213706/
213706/
213706/
213706/
213706/
213706/
213706/
213706/
213706/
213706/
213706/
213706/
213706/
213706/
213706/
213706/
213706/
213706/
213706/
213706/
213706/
213706/
213706/
213706/
213706/
213706/
213706/
213706/
213706/
213706/
213706/
213706/
213706/
213706/
213706/
213706/
213706/
213706/
213706/
213706/
213706/
213706/
213706/
213706/
213706/
213706/
213706/
213706/
213706/
213706/
213706/
213706/
213706/
213706/
213706/
213706/
213706/
213706/
213706/
213706/
213706/
213706/
213706/
213706/
213706/
213706/
213706/
213706/
213706/
213706/
213706/
213706/
213706/
213706/
213706/
213706/
213706/
213706/
213706/
213706/
213706/
213706/
213706/
213706/
213706/
213706/
213706/
213706/
213706/
213706/
213706/
213706/
213706/
213706/
213706/
213706/
213706/
213706/
213706/
213706/
213706/
213706/
213706/
213706/
213706/
213706/
213706/
213706/
213706/
213706/
213706/
213706/
213706/
213706/
213706/
213706/
213706/
213706/
213706/
213706/
213706/
213706/
213706/
213706/
213706/
213706/
213706/
213706/
213706/
213706/
213706/
213706/
213706/
213706/
213706/
213706/
213706/
213706/
213706/
213706/
213706/
213706/
213706/
213706/
213706/
213706/
213706/
213706/
213706/
213706/
213706/
213706/
213706/
213706/
213706/
213706/
213706/
213706/
213706/
213706/
213706/
213706/
213706/
213706/
213706/
213706/
213706/
213706/
213706/
213706/
213706/
213706/
213706/
213706/
213706/
213706/
213706/
213706/
213706/
213706/
213706/
213706/
213706/
213706/
213706/
213706/
213706/
213706/
213706/
213706/
213706/
213706/
213706/
213706/
213706/
213706/
213706/
213706/
213706/
213706/
213706/
213706/
213706/
21 | 8 pin 14
 | 25p 18 p
35p 20 p
40p 22 p
40p 22 p
409 22 c
40871/2
DIOD
BY127
BYX36300
OA47
OA30/1
OA95
OA4200
OA200
OA200
OA200
OA200
OA200
OA200
OA200
OA200
OA200
OA200
OA200
OA200
OA200
OA200
OA200
OA200
OA200
OA200
OA200
OA200
OA200
OA200
OA200
OA200
OA200
OA200
OA200
OA200
OA200
OA200
OA200
OA200
OA200
OA200
OA200
OA200
OA200
OA200
OA200
OA200
OA200
OA200
OA200
OA200
OA200
OA200
OA200
OA200
OA200
OA200
OA200
OA200
OA200
OA200
OA200
OA200
OA200
OA200
OA200
OA200
OA200
OA200
OA200
OA200
OA200
OA200
OA200
OA200
OA200
OA200
OA200
OA200
OA200
OA200
OA200
OA200
OA200
OA200
OA200
OA200
OA200
OA200
OA200
OA200
OA200
OA200
OA200
OA200
OA200
OA200
OA200
OA200
OA200
OA200
OA200
OA200
OA200
OA200
OA200
OA200
OA200
OA200
OA200
OA200
OA200
OA200
OA200
OA200
OA200
OA200
OA200
OA200
OA200
OA200
OA200
OA200
OA200
OA200
OA200
OA200
OA200
OA200
OA200
OA200
OA200
OA200
OA200
OA200
OA200
OA200
OA200
OA200
OA200
OA200
OA200
OA200
OA200
OA200
OA200
OA200
OA200
OA200
OA200
OA200
OA200
OA00
OA | bin 505
75p
100p
100p
100p
100p
100p
100p
100p
100p
100p
100p
100p
100p
100p
100p
100p
100p
100p
100p
100p
100p
100p
100p
100p
100p
100p
100p
100p
100p
100p
100p
100p
100p
100p
100p
100p
100p
100p
100p
100p
100p
100p
100p
100p
100p
100p
100p
100p
100p
100p
100p
100p
100p
100p
100p
100p
100p
100p
100p
100p
100p
100p
100p
100p
100p
100p
100p
100p
100p
100p
100p
100p
100p
100p
100p
100p
100p
100p
100p
100p
100p
100p
100p
100p
100p
100p
100p
100p
100p
100p
100p
100p
100p
100p
100p
100p
100p
100p
100p
100p
100p
100p
100p
100p
100p
100p
100p
100p
100p
100p
100p
100p
100p
100p
100p
100p
100p
100p
100p
100p
100p
100p
100p
100p
100p
100p
100p
100p
100p
100p
100p
100p
100p
100p
100p
100p
100p
100p
100p
100p
100p
100p
100p
100p
100p
100p
100p
100p
100p
100p
100p
100p
100p
100p
100p
100p
100p
100p
100p
100p
100p
100p
100p
100p
100p
100p
100p
100p
100p
100p
100p
100p
100p
100p
100p
100p
100p
100p
100p
100p
100p
100p
100p
100p
100p
100p
100p
100p
100p
100p
100p
100p
100p
100p
100p
100p
100p
100p
100p
100p
100p
100p
100p
100p
100p
100p
100p
100p
100p
100p
100p
100p
100p
100p
100p
100p
100p
100p
100p
100p
100p
100p
100p
100p
100p
100p
100p
100p
100p
100p
100p
100p
100p
100p
100p
100p
100p
100p
100p
100p
100p
100p
100p
100p
100p
100p
100p
100p
100p
100p
100p
100p
100p
100p
100p
100p
100p
100p
100p
100p
100p
100p
100p
100p
100p
100p
100p
100p
100p
100p
100p
100p
100p
100p
100p
100p
100p
100p
100p
100p
100p
100p
100p
100p
100p
100p
100p
100p
100p
100p
100p
100p
100p
100p
100p
100p
100p
100p
100p
100p
100p
100p
100p
100p
100p
100p
100p
100p
100p
100p
100p
100p
100p
100p
100p
100p
100p
100p
100p
100p
100p
100p
100p
100p
100p
100p
100p
100p
100p
100p
100p
100p
100p
100p
100p
100p
100p
100p
100p
100p | P 24 pin P 24 pin P 28 pin # 40 pin 40 pin RIA PLAS 3A 400V 6A 400V 6A 400V 6A 400V 8A 400V 8A 400V 8A 400V 8A 400V 8A 500V 12A 5000 THYRIS 3A 400V 8A 600V 12A 5000 THYRIS 204 444 2N3525 2N4444 2N5060 2N5064 PCC 6 or 12V C Coil SPD1 240V AC 240V AC 2000 240V DC 240V C 2400 AC 240V C 2400 AC 240V C | 70p
80p
100p
CS
TIC
88p
75p
95p
105p
130p
130p
130p
130p
130p
130p
130p
130 |
| 000 £16
TORS
199
1905 45p
1905 45p
1905 45p
1908 45p
1918 45p
1918 45p
1112 80p
1115 80p
1105 8
 |
2N428E
2N1034E
2N1034E
2N1040E
2N1034E
2N1040E
2N124
2N124
2N124
2N124
2N124
2N124
2N127
2N127
2N127
2N127
2N127
2N127
2N127
2N127
2N127
2N127
2N127
2N127
2N127
2N127
2N127
2N127
2N127
2N127
2N127
2N127
2N127
2N127
2N127
2N127
2N127
2N127
2N127
2N127
2N127
2N127
2N127
2N127
2N127
2N127
2N127
2N127
2N127
2N127
2N127
2N127
2N127
2N127
2N127
2N127
2N127
2N127
2N127
2N127
2N127
2N127
2N127
2N127
2N127
2N127
2N127
2N127
2N127
2N127
2N127
2N127
2N127
2N127
2N127
2N127
2N127
2N127
2N127
2N127
2N127
2N127
2N127
2N127
2N127
2N127
2N127
2N127
2N127
2N127
2N127
2N127
2N127
2N127
2N127
2N127
2N127
2N127
2N127
2N127
2N127
2N127
2N127
2N127
2N127
2N127
2N127
2N127
2N127
2N127
2N127
2N127
2N127
2N127
2N127
2N127
2N127
2N127
2N127
2N127
2N127
2N127
2N127
2N127
2N127
2N127
2N127
2N127
2N127
2N127
2N127
2N127
2N127
2N127
2N127
2N127
2N127
2N127
2N127
2N127
2N127
2N127
2N127
2N127
2N127
2N127
2N127
2N127
2N127
2N127
2N127
2N127
2N127
2N127
2N127
2N127
2N127
2N127
2N127
2N127
2N127
2N127
2N127
2N127
2N127
2N127
2N127
2N127
2N127
2N127
2N127
2N127
2N127
2N127
2N127
2N127
2N127
2N127
2N127
2N127
2N127
2N127
2N127
2N127
2N127
2N127
2N127
2N127
2N127
2N127
2N127
2N127
2N127
2N127
2N127
2N127
2N127
2N127
2N127
2N127
2N127
2N127
2N127
2N127
2N127
2N127
2N127
2N127
2N127
2N127
2N127
2N127
2N127
2N127
2N127
2N127
2N127
2N127
2N127
2N127
2N127
2N127
2N127
2N127
2N127
2N127
2N127
2N127
2N127
2N127
2N127
2N127
2N127
2N127
2N127
2N127
2N127
2N127
2N127
2N127
2N127
2N127
2N127
2N127
2N127
2N127
2N127
2N127
2N127
2N127
2N127
2N127
2N127
2N12
2N12 | 5300 5300 5300 5300 5300 5300 5300 5300 | 8 pin 1
14 pin 1
16 pin 1
16 pin 1
BFX23
BFX847
BFX847
BFX847
BFX848
BFX889
BFY50
BFY56
BFY56
BFY56
BFY56
BHY39
BU104
BU105
BU105
BU105
BU105
BU105
BU105
BU105
BU105
BU105
BU105
BU105
BU105
BU105
BU105
BU105
BU105
BU105
BU105
BU105
BU105
BU105
BU105
BU105
BU105
BU105
BU105
BU105
BU105
BU105
BU105
BU105
BU105
BU105
BU105
BU105
BU105
BU105
BU105
BU105
BU105
BU105
BU105
BU105
BU105
BU105
BU105
BU105
BU105
BU105
BU105
BU105
BU105
BU105
BU105
BU105
BU105
BU105
BU105
BU105
BU105
BU105
BU105
BU105
BU105
BU105
BU105
BU105
BU105
BU105
BU105
BU105
BU105
BU105
BU105
BU105
BU105
BU105
BU105
BU105
BU105
BU105
BU105
BU105
BU105
BU105
BU105
BU105
BU105
BU105
BU105
BU105
BU105
BU105
BU105
BU105
BU105
BU105
BU105
BU105
BU105
BU105
BU105
BU105
BU105
BU105
BU105
BU105
BU105
BU105
BU105
BU105
BU105
BU105
BU105
BU105
BU105
BU105
BU105
BU105
BU105
BU105
BU105
BU105
BU105
BU105
BU105
BU105
BU105
BU105
BU105
BU105
BU105
BU105
BU105
BU105
BU105
BU105
BU105
BU105
BU105
BU105
BU105
BU105
BU105
BU105
BU105
BU105
BU105
BU105
BU105
BU105
BU105
BU105
BU105
BU105
BU105
BU105
BU105
BU105
BU105
BU105
BU105
BU105
BU105
BU105
BU105
BU105
BU105
BU105
BU105
BU105
BU105
BU105
BU105
BU105
BU105
BU105
BU105
BU105
BU105
BU105
BU105
BU105
BU105
BU105
BU105
BU105
BU105
BU105
BU105
BU105
BU105
BU105
BU105
BU105
BU105
BU105
BU105
BU105
BU105
BU105
BU105
BU105
BU105
BU105
BU105
BU105
BU105
BU105
BU105
BU105
BU105
BU105
BU105
BU105
BU105
BU105
BU105
BU105
BU105
BU105
BU105
BU105
BU105
BU105
BU105
BU105
BU105
BU105
BU105
BU105
BU105
BU105
BU105
BU105
BU105
BU105
BU105
BU105
BU105
BU105
BU105
BU105
BU105
BU105
BU105
BU105
BU105
BU105
BU105
BU105
BU105
BU105
BU105
BU105
BU105
BU105
BU105
BU105
BU105
BU105
BU105
BU105
BU105
BU105
BU105
BU105
BU105
BU105
BU105
BU105
BU105
BU105 | Sp 1 00p 2 1p 40p 27p 21p 27p 27p 27p 27p 27p 27p 180p 27p 27p 27p 27p 27p 27p 27p 27p 27p 280p 27p 225p 24p 225p 24p 200p 200p 200p 50p 50p 35p 90p 35p 90p 35p 90p 78p 70p 70p
 | 8 pin 16p
0 pin 18p
2 pin
22p
11P33C
11P33C
11P34A
11P35A
11P35A
11P35C
11P36C
11P36C
11P41C
11P42C
11P42
11P42C
11P42
11P42C
11P42C
11P42C
11P42C
11P42C
11P42C
11P42C
11P42C
11P42C
11P42C
11P42C
11P42C
11P42C
11P42C
11P42C
11P42C
11P42C
11P42C
11P42C
11P42C
11P42C
11P42C
11P42C
11P42C
11P42C
11P42C
11P42C
11P42C
11P42C
11P42C
11P42C
11P42C
11P42C
11P42C
11P42C
11P42C
11P42C
11P42C
11P42C
11P42C
11P42C
11P42C
11P42C
11P42C
11P42C
11P42C
11P42C
11P42C
11P42C
11P42C
11P42C
11P42C
11P42C
11P42C
11P42C
11P42C
11P42C
11P42C
11P42C
11P42C
11P42C
11P42C
11P42C
11P42C
11P42C
11P42C
11P42C
11P42C
11P42C
11P42C
11P42C
11P42C
11P42C
11P42C
11P42C
11P42C
11P42C
11P42C
11P42C
11P42C
11P42C
11P42C
11P42C
11P42C
11P42C
11P42C
11P42C
11P42C
11P42C
11P42C
11P42C
11P42C
11P42C
11P42C
11P42C
11P42C
11P42C
11P42C
11P42C
11P42C
11P42C
11P42C
11P42C
11P42C
11P42C
11P42C
11P42C
11P42C
11P42C
11P42C
11P42C
11P42C
11P42C
11P42C
11P42C
11P42C
11P42C
11P42C
11P42C
11P42C
11P42C
11P42C
11P42C
11P42C
11P42C
11P42C
11P42C
11P42C
11P42C
11P42C
11P42C
11P42C
11P42C
11P42C
11P42C
11P42C
11P42C
11P42C
11P42C
11P42C
11P42C
11P42C
11P42C
11P42C
11P42C
11P42C
11P42C
11P42C
11P42C
11P42C
11P42C
11P42C
11P42C
11P42C
11P42C
11P42C
11P42C
11P42C
11P42C
11P42C
11P42C
11P42C
11P42C
11P42C
11P42C
11P42C
11P42C
11P42C
11P42C
11P42C
11P42C
11P42C
11P42C
11P42C
11P42C
11P42C
11P42C
11P42C
11P42C
11P42C
11P42C
11P42C
11P42C
11P42C
11P42C
11P42C
11P42C
11P42C
11P42C
11P42C
11P42C
11P42C
11P42C
11P42C
11P42C
11P42C
11P42C
11P42C
11P42C
11P42C
11P42C
11P42C
11P42C
11P42C
11P42C
11P42C
11P42C
11P42C
11P42C
11P42C
11P42C
11P42C
11P42C
11P42C
11P42C
11P42C
11P42C
11P42C
11P42C
11P42C
11P42C
11P42C
11P42C
11P42C
11P42C
11P42C
11P42C
11P42C
11P42C
11P42C
11P42C
11P42C
11P42C
11P42C
11P42C
11P42C
11P42C
11P42C
11P42C
11P42C
11P42C
11P42C
11P42C
11P42C
11P42C
11P42C
11P42C
11P42C
11P42C
11P42C
11P42C
11P42C
11P42C
11P42C
11P42C
11P42C
11P42C
11P42C
11P42C
11P42C
11P42C
11P42C
11P42C
11P42C
11P42C
11P42C
11P42C
11P42C
11P42C
11P42C
11P42C
11P42C
11P42C
11P42C
11P42C
11 | 24 pini
28 pini
28 pini
120p
120p
120p
120p
120p
120p
120p
120p | 24p
25p
30p
27n
30p
27n
27n
27n
27n
27n
27n
27n
27n
27n
27n | 8 pin 14 pin 14 pin 14 pin 14 pin 14 pin 14 pin 150 pin 14 pin 150 pin 16 pin 1 | 25p 18 p
35p 20 p
40p 22 p
40p 22 p
409 22 p
409 22 p
409 22 p
80 p
81 p
81 p
81 p
81 p
81 p
81 p
81 p
81
 | bin 505
75p
100p
100p
100p
100p
100p
100p
100p
100p
100p
100p
100p
100p
100p
100p
100p
100p
100p
100p
100p
100p
100p
100p
100p
100p
100p
100p
100p
100p
100p
100p
100p
100p
100p
100p
100p
100p
100p
100p
100p
100p
100p
100p
100p
100p
100p
100p
100p
100p
100p
100p
100p
100p
100p
100p
100p
100p
100p
100p
100p
100p
100p
100p
100p
100p
100p
100p
100p
100p
100p
100p
100p
100p
100p
100p
100p
100p
100p
100p
100p
100p
100p
100p
100p
100p
100p
100p
100p
100p
100p
100p
100p
100p
100p
100p
100p
100p
100p
100p
100p
100p
100p
100p
100p
100p
100p
100p
100p
100p
100p
100p
100p
100p
100p
100p
100p
100p
100p
100p
100p
100p
100p
100p
100p
100p
100p
100p
100p
100p
100p
100p
100p
100p
100p
100p
100p
100p
100p
100p
100p
100p
100p
100p
100p
100p
100p
100p
100p
100p
100p
100p
100p
100p
100p
100p
100p
100p
100p
100p
100p
100p
100p
100p
100p
100p
100p
100p
100p
100p
100p
100p
100p
100p
100p
100p
100p
100p
100p
100p
100p
100p
100p
100p
100p
100p
100p
100p
100p
100p
100p
100p
100p
100p
100p
100p
100p
100p
100p
100p
100p
100p
100p
100p
100p
100p
100p
100p
100p
100p
100p
100p
100p
100p
100p
100p
100p
100p
100p
100p
100p
100p
100p
100p
100p
100p
100p
100p
100p
100p
100p
100p
100p
100p
100p
100p
100p
100p
100p
100p
100p
100p
100p
100p
100p
100p
100p
100p
100p
100p
100p
100p
100p
100p
100p
100p
100p
100p
100p
100p
100p
100p
100p
100p
100p
100p
100p
100p
100p
100p
100p
100p
100p
100p
100p
100p
100p
100p
100p
100p
100p
100p
100p
100p
100p
100p
100p
100p
100p
100p
100p
100p
100p
100p
100p
100p
100p
100p
100p
100p
100p
100p
100p
100p
100p
100p
100p
100p
100p
100p
100p
100p
100p
100p
100p
100p
100p
100p
100p
100p
100p
100p
100p
100p
100p
100p
100p
100p
100p
100p
100p
100p
100p
100p
100p
100p
100p
100p
100p
100p
100p | P 24 pin P 24 pin P 28 pin # 40 pin 40 pin RIA PLAS 3A 400V 6A 400V 6A 400V 6A 400V 8A 400V 8A 400V 8A 400V 8A 400V 8A 500V 12A 5000 THYRIS 3A 400V 8A 600V 12A 5000 THYRIS 204 444 2N3525 2N4444 2N5060 2N5064 PCC 6 or 12V C Coil SPD1 240V AC 240V AC 2000 240V DC 240V C 2400 AC 240V C 2400 AC 240V C | 70p
80p
100p
CS
TIC
88p
75p
95p
105p
130p
130p
130p
130p
130p
130p
130p
130 |
| 000 £16
TORS
19
19
19
19
19
19
19
19
19
19

 | 2N428E
2N1034E
2N1034E
2N1040E
2N1034E
2N1040E
2N124
2N124
2N124
2N124
2N124
2N124
2N127
2N127
2N127
2N127
2N127
2N127
2N127
2N127
2N127
2N127
2N127
2N127
2N127
2N127
2N127
2N127
2N127
2N127
2N127
2N127
2N127
2N127
2N127
2N127
2N127
2N127
2N127
2N127
2N127
2N127
2N127
2N127
2N127
2N127
2N127
2N127
2N127
2N127
2N127
2N127
2N127
2N127
2N127
2N127
2N127
2N127
2N127
2N127
2N127
2N127
2N127
2N127
2N127
2N127
2N127
2N127
2N127
2N127
2N127
2N127
2N127
2N127
2N127
2N127
2N127
2N127
2N127
2N127
2N127
2N127
2N127
2N127
2N127
2N127
2N127
2N127
2N127
2N127
2N127
2N127
2N127
2N127
2N127
2N127
2N127
2N127
2N127
2N127
2N127
2N127
2N127
2N127
2N127
2N127
2N127
2N127
2N127
2N127
2N127
2N127
2N127
2N127
2N127
2N127
2N127
2N127
2N127
2N127
2N127
2N127
2N127
2N127
2N127
2N127
2N127
2N127
2N127
2N127
2N127
2N127
2N127
2N127
2N127
2N127
2N127
2N127
2N127
2N127
2N127
2N127
2N127
2N127
2N127
2N127
2N127
2N127
2N127
2N127
2N127
2N127
2N127
2N127
2N127
2N127
2N127
2N127
2N127
2N127
2N127
2N127
2N127
2N127
2N127
2N127
2N127
2N127
2N127
2N127
2N127
2N127
2N127
2N127
2N127
2N127
2N127
2N127
2N127
2N127
2N127
2N127
2N127
2N127
2N127
2N127
2N127
2N127
2N127
2N127
2N127
2N127
2N127
2N127
2N127
2N127
2N127
2N127
2N127
2N127
2N127
2N127
2N127
2N127
2N127
2N127
2N127
2N127
2N127
2N127
2N127
2N127
2N127
2N127
2N127
2N127
2N127
2N127
2N127
2N127
2N127
2N127
2N127
2N127
2N127
2N127
2N127
2N127
2N127
2N127
2N127
2N127
2N127
2N127
2N127
2N127
2N127
2N127
2N127
2N127
2N127
2N127
2N127
2N127
2N127
2N127
2N127
2N127
2N127
2N127
2N127
2N127
2N127
2N12
2N12 | 5300 5300 5300 5300 5300 5300 5300 5300 | 8 pin 1
14 pin 1
16 pin 1
16 pin 1
BFX29
BFX30
BFX84/5
BFX86/7
BFX86/7
BFX88
BFY50
BFY56
BFY90
BFY56
BFY90
BFY56
BFY90
BHY39
BU104
BU108
BU108
BU108
BU108
BU108
BU108
BU108
BU108
BU108
BU108
BU108
BU109
BU1205
BU205
BU205
BU205
BU205
BU206
BU205
BU206
BU205
BU205
BU205
BU205
BU205
BU205
BU205
BU205
BU205
BU205
BU205
BU205
BU205
BU205
BU205
BU205
BU205
BU205
BU205
BU205
BU205
BU205
BU205
BU205
BU205
BU205
BU205
BU205
BU205
BU205
BU205
BU205
BU205
BU205
BU205
BU205
BU205
BU205
BU205
BU205
BU205
BU205
BU205
BU205
BU205
BU205
BU205
BU205
BU205
BU205
BU205
BU205
BU205
BU205
BU205
BU205
BU205
BU205
BU205
BU205
BU205
BU205
BU205
BU205
BU205
BU205
BU205
BU205
BU205
BU205
BU205
BU205
BU205
BU205
BU205
BU205
BU205
BU205
BU205
BU205
BU205
BU205
BU205
BU205
BU205
BU205
BU205
BU205
BU205
BU205
BU205
BU205
BU205
BU205
BU205
BU205
BU205
BU205
BU205
BU205
BU205
BU205
BU205
BU205
BU205
BU205
BU205
BU205
BU205
BU205
BU205
BU205
BU205
BU205
BU205
BU205
BU205
BU205
BU205
BU205
BU205
BU205
BU205
BU205
BU205
BU205
BU205
BU205
BU205
BU205
BU205
BU205
BU205
BU205
BU205
BU205
BU205
BU205
BU205
BU205
BU205
BU205
BU205
BU205
BU205
BU205
BU205
BU205
BU205
BU205
BU205
BU205
BU205
BU205
BU205
BU205
BU205
BU205
BU205
BU205
BU205
BU205
BU205
BU205
BU205
BU205
BU205
BU205
BU205
BU205
BU205
BU205
BU205
BU205
BU205
BU205
BU205
BU205
BU205
BU205
BU205
BU205
BU205
BU205
BU205
BU205
BU205
BU205
BU205
BU205
BU205
BU205
BU205
BU205
BU205
BU205
BU205
BU205
BU205
BU205
BU205
BU205
BU205
BU205
BU205
BU205
BU205
BU205
BU205
BU205
BU205
BU205
BU205
BU205
BU205
BU205
BU205
BU205
BU205
BU205
BU205
BU205
BU205
BU205
BU205
BU205
BU205
BU205
BU205
BU205
BU205
BU205
BU205
BU205
BU205
BU205
BU205
BU205
BU205
BU205
BU205
BU205
BU205
BU205
BU205
BU205
BU205
BU205
BU205
BU205
BU205 | Spp 1 0pp 2 1p 40p 27p 27p 27p 27p 27p 27p 180p 27p 27p 27p 27p 27p 280p 27p 242 27p 242 27p 225p 24p 225p 24p 2000p 2200p 2000p
 50p 50p 30p 50p 50p 50p 50p 50p 35p 90p 90p 90p 70p 70p 70p 70p 70p
 | 8 pin 16p
0 pin 18p
2 pin 22p
11P33C
11P33C
11P34A
11P35A
11P35A
11P35C
11P36C
11P36C
11P41C
11P42C
11P42
11P42C
11P42
11P42C
11P42C
11P42C
11P42C
11P42C
11P42C
11P42C
11P42C
11P42C
11P42C
11P42C
11P42C
11P42C
11P42C
11P42C
11P42C
11P42C
11P42C
11P42C
11P42C
11P42C
11P42C
11P42C
11P42C
11P42C
11P42C
11P42C
11P42C
11P42C
11P42C
11P42C
11P42C
11P42C
11P42C
11P42C
11P42C
11P42C
11P42C
11P42C
11P42C
11P42C
11P42C
11P42C
11P42C
11P42C
11P42C
11P42C
11P42C
11P42C
11P42C
11P42C
11P42C
11P42C
11P42C
11P42C
11P42C
11P42C
11P42C
11P42C
11P42C
11P42C
11P42C
11P42C
11P42C
11P42C
11P42C
11P42C
11P42C
11P42C
11P42C
11P42C
11P42C
11P42C
11P42C
11P42C
11P42C
11P42C
11P42C
11P42C
11P42C
11P42C
11P42C
11P42C
11P42C
11P42C
11P42C
11P42C
11P42C
11P42C
11P42C
11P42C
11P42C
11P42C
11P42C
11P42C
11P42C
11P42C
11P42C
11P42C
11P42C
11P42C
11P42C
11P42C
11P42C
11P42C
11P42C
11P42C
11P42C
11P42C
11P42C
11P42C
11P42C
11P42C
11P42C
11P42C
11P42C
11P42C
11P42C
11P42C
11P42C
11P42C
11P42C
11P42C
11P42C
11P42C
11P42C
11P42C
11P42C
11P42C
11P42C
11P42C
11P42C
11P42C
11P42C
11P42C
11P42C
11P42C
11P42C
11P42C
11P42C
11P42C
11P42C
11P42C
11P42C
11P42C
11P42C
11P42C
11P42C
11P42C
11P42C
11P42C
11P42C
11P42C
11P42C
11P42C
11P42C
11P42C
11P42C
11P42C
11P42C
11P42C
11P42C
11P42C
11P42C
11P42C
11P42C
11P42C
11P42C
11P42C
11P42C
11P42C
11P42C
11P42C
11P42C
11P42C
11P42C
11P42C
11P42C
11P42C
11P42C
11P42C
11P42C
11P42C
11P42C
11P42C
11P42C
11P42C
11P42C
11P42C
11P42C
11P42C
11P42C
11P42C
11P42C
11P42C
11P42C
11P42C
11P42C
11P42C
11P42C
11P42C
11P42C
11P42C
11P42C
11P42C
11P42C
11P42C
11P42C
11P42C
11P42C
11P42C
11P42C
11P42C
11P42C
11P42C
11P42C
11P42C
11P42C
11P42C
11P42C
11P42C
11P42C
11P42C
11P42C
11P42C
11P42C
11P42C
11P42C
11P42C
11P42C
11P42C
11P42C
11P42C
11P42C
11P42C
11P42C
11P42C
11P42C
11P42C
11P42C
11P42C
11P42C
11P42C
11P42C
11P42C
11P42C
11P42C
11P42C
11P42C
11P42C
11P42C
11P42C
11P42C
11P42C
11P42C
11P42C
11P42C
11P42C
11P42C
11P42C
11P42C
11P42C
11P42C
11P42C
11P42C
11P42C
11P42C
11P42C
11P42C
11P42C
11P42C
11P42C
11P42C
11P42C
11P42C
11 | 24 pini
28 pini
280 pini
120p
120p
120p
120p
120p
120p
120p
120p | 24p
25p
26p
26p
26p
270
2007
2007
2007
2007
2007
2007
2007 | 8 pin 14 pin 14 pin 14 pin 14 pin 14 pin 14 pin 250p 14 pin 16 pin 10 pin 16 pi
 | 25p 18 p
35p 20 p
40p 22 p
40p 22 p
409 22 c
40871/2
DIOD
BY127
BYX36300
OA47
OA30/1
OA95
OA47
OA30/0
A47
OA30/0
A47
OA30/0
A47
OA30/0
A47
OA30/0
A47
OA30/0
A47
OA30/0
A47
OA30/0
A47
OA30/0
A47
IN4004/2
IN4004/2
IN4004/2
IN4004/2
IN4004/2
IN4004/2
IN5404/5
IN5404/5
IN5404/5
IN5404/5
IN5404/5
IN5404/5
IN5404/5
IN5404/5
IN5404/5
IN5404/7
IN5404/5
IN5404/5
IN5404/5
IN5404/5
IN5404/5
IN5404/5
IN5404/5
IN5404/5
IN5404/5
IN5404/5
IN5404/5
IN5404/5
IN5404/5
IN5404/5
IN5404/5
IN5404/5
IN5404/5
IN5404/5
IN5404/5
IN5404/5
IN5404/5
IN5404/5
IN5404/5
IN5404/5
IN5404/5
IN5404/5
IN5404/5
IN5404/5
IN5404/5
IN5404/5
IN5404/5
IN5404/5
IN5404/5
IN5404/5
IN5404/5
IN5404/5
IN5404/5
IN5404/5
IN5404/5
IN5404/5
IN5404/5
IN5404/5
IN5404/5
IN5404/5
IN5404/5
IN5404/5
IN5404/5
IN5404/5
IN5404/5
IN5404/5
IN5404/5
IN5404/5
IN5404/5
IN5404/5
IN5404/5
IN5404/5
IN5404/5
IN5404/5
IN5404/5
IN5404/5
IN5404/5
IN5404/5
IN5404/5
IN5404/5
IN5404/5
IN5404/5
IN5404/5
IN5404/5
IN5404/5
IN5404/5
IN5404/5
IN5404/5
IN5404/5
IN5404/5
IN5404/5
IN5404/5
IN5404/5
IN5404/5
IN5404/5
IN5404/5
IN5404/5
IN5404/5
IN5404/5
IN5404/5
IN5404/5
IN5404/5
IN5404/5
IN5404/5
IN5404/5
IN5404/5
IN5404/5
IN5404/5
IN5404/5
IN5404/5
IN5404/5
IN5404/5
IN5404/5
IN5404/5
IN5404/5
IN5404/5
IN5404/5
IN5404/5
IN5404/5
IN5404/5
IN5404/5
IN5404/5
IN5404/5
IN5404/5
IN5404/5
IN5404/5
IN5404/5
IN5404/5
IN5404/5
IN5404/5
IN5404/5
IN5404/5
IN5404/5
IN5404/5
IN5404/5
IN5404/5
IN5404/5
IN5404/5
IN5404/5
IN5404/5
IN5404/5
IN5404/5
IN5404/5
IN5404/5
IN5404/5
IN5404/5
IN5404/5
IN5404/5
IN5404/5
IN5404/5
IN5404/5
IN5404/5
IN5404/5
IN5404/5
IN5404/5
IN5404/5
IN5404/5
IN5404/5
IN5404/5
IN5404/5
IN5404/5
IN5404/5
IN5404/5
IN5404/5
IN5404/5
IN5404/5
IN5404/5
IN5404/5
IN5404/5
IN5404/5
IN5404/5
IN5404/5
IN5404/5
IN5404/5
IN5404/5
IN5404/5
IN5404/5
IN5404/5
IN5404/5
IN5404/5
IN5404/5
IN5404/5
IN5404/5
IN5404/5
IN5404/5
IN5404/5
IN5404/5
IN5404/5
IN5404/5
IN5404/5
IN5404/5
IN5404/5
IN5404/5
IN5404/5
IN5404/5
IN5404/5
IN5404/5
IN5404/5
IN5404/5
IN5404/5
IN5404/5
IN5404/5
IN5404/5
IN5404/5
IN5404/5
IN5404 | bin 50
50
75p
100p
100p
100p
100p
100p
100p
100p
100p
100p
100p
100p
100p
100p
100p
100p
100p
100p
100p
100p
100p
100p
100p
100p
100p
100p
100p
100p
100p
100p
100p
100p
100p
100p
100p
100p
100p
100p
100p
100p
100p
100p
100p
100p
100p
100p
100p
100p
100p
100p
100p
100p
100p
100p
100p
100p
100p
100p
100p
100p
100p
100p
100p
100p
100p
100p
100p
100p
100p
100p
100p
100p
100p
100p
100p
100p
100p
100p
100p
100p
100p
100p
100p
100p
100p
100p
100p
100p
100p
100p
100p
100p
100p
100p
100p
100p
100p
100p
100p
100p
100p
100p
100p
100p
100p
100p
100p
100p
100p
100p
100p
100p
100p
100p
100p
100p
100p
100p
100p
100p
100p
100p
100p
100p
100p
100p
100p
100p
100p
100p
100p
100p
100p
100p
100p
100p
100p
100p
100p
100p
100p
100p
100p
100p
100p
100p
100p
100p
100p
100p
100p
100p
100p
100p
100p
100p
100p
100p
100p
100p
100p
100p
100p
100p
100p
100p
100p
100p
100p
100p
100p
100p
100p
100p
100p
100p
100p
100p
100p
100p
100p
100p
100p
100p
100p
100p
100p
100p
100p
100p
100p
100p
100p
100p
100p
100p
100p
100p
100p
100p
100p
100p
100p
100p
100p
100p
100p
100p
100p
100p
100p
100p
100p
100p
100p
100p
100p
100p
100p
100p
100p
100p
100p
100p
100p
100p
100p
100p
100p
100p
100p
100p
100p
100p
100p
100p
100p
100p
100p
100p
100p
100p
100p
100p
100p
100p
100p
100p
100p
100p
100p
100p
100p
100p
100p
100p
100p
100p
100p
100p
100p
100p
100p
100p
100p
100p
100p
100p
100p
100p
100p
100p
100p
100p
100p
100p
100p
100p
100p
100p
100p
100p
100p
100p
100p
100p
100p
100p
100p
100p
100p
100p
100p
100p
100p
100p
100p
100p
100p
100p
100p
100p
100p
100p
100p
100p
100p
100p
100p
100p
100p
100p
100p
100p
100p
100p
100p
100p
100p
100p
100p
100p
100p
100p
100p
100p
100p
100p
100p
100p
100p
100p
100p
100p
100p
100p
100p
100p
100p
1 | P 24 pin P 24 pin P 28 pin # 40 pin 40 pin RIA PLAS 3A 400V 6A 400V 6A 400V 6A 400V 8A 400V 8A 400V 8A 400V 8A 400V 8A 500V 12A 5000 THYRIS 3A 400V 8A 600V 12A 5000 THYRIS 204 444 2N3525 2N4444 2N5060 2N5064 PCC 6 or 12V C Coil SPD1 240V AC 240V AC 2000 240V DC 240V C 2400 AC 240V C 2400 AC 240V C | 70p
80p
100p
CS
TIC
88p
75p
95p
105p
130p
130p
130p
130p
130p
130p
130p
130 |



Hons of sign for the second seco

BECRIMAR TURNS COUNTER DIALS Miniature type (22mm diam.). Counting up to 15 turn "Helipots". Brand new with mounting instructions. Only £2.50 each. ★ VARIACS' - SPECIAL PURCHASE ★ We now have a stock of used but excellent condi-tion, fully tested, variable (0-260V) transformers at the following rating.

GPO JACK SOCKET STRIPS. 20-WAY Type 320 (3-pole) £2.50 ea. Type 520 (3-pole with switching contacts) £4 ea. Please include 35p each for postage on these. GPO type 316 jack plugs for above 20p ea. (10+ post free). Plus VAT please. Also recent stock of new, mint condition 720 Type, £6 each.

★ PHILIPS RF SIGNAL GENERATOR ★ ★ As new condition Philips PM 5326. AM/FM RF Sig-nal generator covering 0.1-125MHz. Integral 5 digit Frequency display. Mod AM & FM + Sweep facili-ties. 1 only available.



OS2000 20MHz dual-beam. 10mV/cm. (2002Y & 2003X P.I.s) £200. OS2100 30MHz dual-beam. 10mV/cm. (plug-in units as above) £230. OS2200 25MHz dual-beam. 10mV/cm STORAGE. 2005X plug-in £316.

N.B. All these prices INCLUDE 15% VAT. Securicor despatch if required + £10 ea. We also have in stock various optional plug-in units such as Differential (50uV) Y-amp., Sweep-delay X-amp, etc. Please call for de-tails. For full spec SAE please.

ADVANCE VM77D Millivoltmeters. 15Hz-4.5MHz. 1mV Full scale -300V

ADVANCE VM77D Millivoltmeters. 19Hz-4-5MHz. Thiv Full sc AC 555 AVO Type 1 LCR Component Bridge. WAYNE KERR AF Signal Generator Type 5121 £75 AIRMEC Wave Analysers Models 853 and 248A. CENTRONICS P1 Printer, one only. AND Type 663 Printer. ROHDE & SCHWARZ SDR Signal Generator. 300MHz-1GHz. HEWLETT PACKARD 608C Signal Generator. 10-490MHz-1GHz. MARCONIC Component Bridge Model TF2700. (LC&R). OKIDATA CORP Series 3300 Hard-Disc Drives. TALLY Model 220 Line Printers.

★ DISC CARTRIDGES ★ BASF 12-Segment Single Hard Disc Cartridges. Brand new sur-plus stock. BELL & HOWELL MICROFICHE VIEWERS Type SR5. Screen size 9×5". Re-cent small quantity now avail. £55

★ SWEEPERS ★ TELONIC Sweep generator system type 2003. Fitted with Marker, attenuator, Detector plug-in units and Generator covering 800-1500MHz. £325 HUIRHEAD FACSIMILE UNITS * MUFAX 'COURIER' facsimile re-ceiver type K441-CH and transmit-ters K400 AMCH in stock in excel-lent coefficien **MUIRHEAD**

PLEASE NOTE. All the pre-owned equipment shown has been carefully tested in our workshop and reconditioned where necessery. It is sold in first-class operational condition and most items carry s three months' guarantee. For our mail order customers we have a money-back scheme. Repairs and servicing to all equipment at very reasonable rates. PLEASE ADD 15% VAT TO ALL PRICES.

★ DC POWER SUPPLIES ★
 1. APT.10459/8. Stabilised Regulated supplies. New stock arrival hence LOWER PRICES. Available in preset output voltages between 6 and 30V DC (state requirements) ±4V approx. Three sizes available, 5A, 71/2A & 10A. Prices £20, £25 & £30 respectively (plus postage £2, £25 Jand E4).
 2. Mullard Dual supplies. Pos/Neg 12V @ 1A & 0.4A, Dimensions 9×4×5", £10 ea. (+£1 p&p).
 3. Farnell Current limited. 13-17V DC @ 2A £15. 27-32V DC @ 1A. £15 (+£1 p&p).
 4. Lambda LXS Series supplied 110V AC Input. 5V @ 14A £20 (+£2.5 0 p&p). Various other voltages available from stock in small quantity.
 5. Coutant 5/6V @ 5A. Small size (7×5×3"). £20 (+£1).

6. Variable 0-30V @ 1A. Volt-metered. £30. 7. Farnell 5V Switching, 60A. £85.

★ RF SIGNAL GENERATORS ★ ADVANCE Type E2. 100kHz-100MHz. Internal AM & Audio O/P. 1uV-100mV output. Price each £50 inc. VAT. TAYLOR Type 68A/M. 100kHz-240MHz. Internal Modulation. £60 inc. VAT. All of these units are in full working condition and carry our usual 90-Day Warranty. In both cases please add £2 each for carriage.

MILLI-VOLT MEASURPHEIT, ANALOGUE MARCONI TF2600. Twelve ranges 1mV-300V FSD. Wide-band to 10MHz. MARCONI TF2603. Frequency range 50kHz-1.5GHz. High Sensitivity from 300uV. MARCONI TF2604. Electronic Multi-meter. AC/DC 300mV Full scale to 300V (1kV DC). Re-sistance ranged. AC Frequency range 20Hz-1500MHz.

★ BRUEL & KJOER ★ Model 2006 Heterodyne Voltmeter, AM/FM/ Voltage measurements to 240MHz.

CLAUDE LYONS 240V AC

* -REGULATORS Small quantity available of constant voltage mains regulators. Continuous current rating 5A. Model no. CVR-1200. Input 204-252V. Output adjustable 200-254V AC± 0.3%. 45-65Hz. Condition as new. (Dims-11"×7"×6", Weight 20Kgs). Price £95 ea. + Carriage £5.

*	ROTRON INSTRUMENT	7
*	COOLING FANS Supplied in excellent condition, fully	7
*	tested. 115V, 4.5×4.5×1.5" £4.50. 230V £5. 115V.	
×	3×3×1.5" £4 + postage ea. 35p. Also brand new 230V at £6 ea. WW-11	1

Sowter **Transformers** ence in the design and manufacture of usand transformers we can supply AUDIO FREQUENCY **TRANSFORMERS OF EVERY TYPE** YOU NAME IT! WE MAKE IT! **OUR RANGE INCLUDES**

OUR HANGE INCLUDES Microphone transformers (all types), Microphone Splitter/Combiner transfor-mers. Input and Output transformers, Direct Injection transformers for Guitars, Multi-Secondary output transformers, Bridging transformers, Line transformers to G.P.O. Isolating Test Specification, Tapped impedance matching transformers, Gramophone Pickup transformers, Audio Mixing Desk transformers (all types), Miniature transformers, Microminiature transformers for PCB mounting, Experimental transformers, Ultra linear and other transformers for Transistor and Valve Amplifiers up to 500 watts, Inductive Loop Transformers (from a few watts up to 1,000 watts), 100 volt line transformers to speakers, Speaker matching transformers (all powers), Column Loudspeaker transformers up to 300 watts or more.

Loudspeaker transformers up to 300 watts or more. We can design for RECORDING QUALITY, STUDIO QUALITY, HI-FI QUALITY OR P.A. QUALITY. OUR PRICES ARE HIGHLY COMPETITIVE AND WE SUPPLY LARGE OR SMALL QUANTITIES AND EVEN SINGLE TRANSFORMERS. Many standard types are in stock and normal dispatch times are short and sensible. OUR CLIENTS COVER A LARGE NUMBER OF BROADCASTING AUTHORITIES, MIXING DESK MANUFACTURERS, RECORDING STUDIOS, HI-FI ENTHUSIASTS, BAND GROUPS, AND PUBLIC ADDRESS FIRMS. Export is a speciality and we have overseas clients in the COMMONWEALTH, E.E.C., USA, MIDDLE EAST, etc. Send for our questionnaire which, when completed, enables us to post quota-tions by return.



Telex 987703G Sowter

WW - 023 FOR FURTHER DETAILS



Weighing in at only 35 grams, and sitting lightly on the ears, the Danavox HMT 808 is probably the most comfortable headset on the market.

Particularly as it can be worn either over the head, or under the chin.

And for such an advanced piece of equipment, it's also remarkably easy on the pocket.

It has a multiple version microphone, either magnetic or electret, with a noise cancelling

WW - 059 FOR FURTHER DETAILS

Harrison Bros.

6ft. dia. dishes, feed horns and electronics for

use in 4GHz satellite reception. GaAs Fet tran-

sistors, SMA connectors, P.T.F.E., etc. available.

Please send s.a.e. for full details and data sheets.

22 Milton Road, Westcliff-on-Sea, Essex SS0 7JX

Tel. Southend (0702) 332338

WIRELESS WORLD MAY 1983

www.americanradiohistory.com

Electronic Distributor

EASY ON THE EARS.

feature and pre-amp for matching

into communications systems. Servicing and repairs are readily available, as the components are all easily replaced.

And naturally, Danavox quality means it carries the Danavox guarantee.

If you'd like to hear more, contact John Carter.

Danavox

Danavox (Great Britain) Limited, 1 Cheyne Walk, Northampton, NN1 5PT Tel: Northampton (0604) 36351 Telex: 312395

ACOMPETITION OPEN DREADERS WIRELESS $H \pounds 8000$ **IN CASH PRIZES**

Design an Electronic Device to help the Disabled

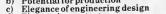
Could you design a piece of equipment to help a disabled person? If so, you would - in addition to undertaking this worthy task — be eligible to win a substantial cash prize.

Our competition is open to individuals or groups resident in the UK. You register your entry using the form below, sending it to the Editor to arrive at his office not later than June 30th 1983. The designs themselves must be submitted to his office by 1st October 1983.

Entries, which will be judged by a group of eminent engineers and doctors, must consist of the following: - a statement of the design objectives; an overall description of the device; detailed circuit descriptions and diagrams; a model of the device or a model of a unique aspect of the design sufficient to demonstrate its feasibility.

The finalists will be invited to London to talk over their entries with the judges and be awarded their prizes. The prizes are:

and the 4 runners up will be awarded prizes each of **1st prize £2,500** £1,000 2nd prize £1,500 To make sure you have the maximum time to undertake your design, return your entry form now! wireless "DESIGN AN ELECTRONIC DEVICE TO HELP THE DISABLED" COMPETITION LIST OF RULES WO The competition is open to U.K. residents only. Entrants can be individuals or groups. All participants must register their interest in entering the competition on the form provided which must be returned to the Wireless World Editorial Department by the 30th June 1983. All entrants agree to give Wireless World first serial publication rights to an article describing the network. All entrants agree to give Wireless World Inststerial pointexture points the entry. All entrants indemnify Wireless World from any liability in respect of injury to people or damage to property arising from the use of the design. All submitted designs must be the original work of the entrant or entrants and must not infringe the rights of third parties in anyway. All submitted design objectives and should consist of: A statement of design objectives the design of the design smust be submitted to the design. An overall description of the design smust be submitted to the design. Name of competitor_ Address The judges' decision is final. All designs must be submitted to the Wireless World Editor by the 1st Telephone (home). device c) Detailed circuit descriptions and October 1983. (business). 12. Shortlisted entrants must be prepared diagrams d) A model of the device or the unique aspect of the design sufficient to demonstrate its Snortisted entrants in London sometime during November and December 1983 to demonstrate their design. All costs will be paid by the journal. I intend to enter the competition and to abide by the rules as laid dow in the May 1983 issue of Wireless World. feasibility. The design will be judged on: Originality and benefit to the udges by 1st October, 1983 13. Employees of Business Press International are not allowed to enter this competition. a) Originality and bencher and be Signature



- naintenance
- h) Safety.
- Software only solutions are not accepted.

ENTRY FORM *Design an electronic device to help the disabled"

5

understand that, in order to qualify, my entry must be in the hands of the

Please send this form, as soon as possible, to: The Editor, WIRELESS WORLD Room L302, Quadrant House, The Quadrant

Sutton, Surrey SM2 5AS. Receipt of the form will be acknowledged

	UCTORS		BD131 0.44	677 2 BF257 0.27 BF258 0.27	424 T GEX341 5.00 GJ3M 1.50			8 ZTX504 0.21 ZTX531 0.24	2N1671 5.00 2N1893 0.32	2N3819 2N3820
AA119 0.10 A AAY30 0.17 A AAY30 0.17 A AAZ13 0.15 A AAZ15 0.15 A AAZ17 0.15 A	ASZ15 1.20 ASZ16 1.10 ASZ17 1.00 ASZ20 2.30 ASZ21 2.50 AU113 2.50	BC172 0.11 BC173 0.11 BC177 0.28 BC178 0.28 BC179 0.28 BC182 0.11	BD135 0.40 BD136 0.40 BD137 0.40 BD138 0.48 BD139 0.48 BD140 0.50	BF259 0.28 BF336 0.34 BF337 0.33 BF338 0.36 BF521 4.00 BF528 2.25	GM0378A 1.75 KS100A 0.45 MJE340 0.60 MJE370 0.73 MJE371 0.71 MJE520 0.47	OC20 2.50 OC22 2.50 OC23 4.00 OC24 3.00 OC25 1.00 OC26 1.50	OC205 2.75 OC206 2.75 OC207 2.50 OCP71 2.00 ORP12 1.00 R2008B 2.00 R2009 2.25 R2010B 2.00	Z1X531 0.24 ZTX550 0.25 1N914 0.05 1N916 0.09 1N4001 0.06 1N4002 0.06 1N4003 0.06	2N1893 0.32 2N2147 4.00 2N2148 3.75 2N2218 0.32 2N2219 0.32 2N2220 0.20 2N2221 0.20	2N3820 2N3823 2N3866 2N3904 2N3905 2N3906 2N4058
AC107 0.55 A AC125 0.25 A AC126 0.25 B AC127 0.25 B AC128 0.30 B AC141 0.28 B	AUY10 3.00 AUY10 3.00 BA145 0.13 BA148 0.15 BA154 0.10 BA155 0.11	BC183 0.11 BC184 0.11 BC212 0.11 BC213 0.11 BC214 0.11 BC237 0.11	BD144 2.00 BD181 1.20 BD183 0.80 BD2137 0.54 BD238 0.54 BDX10 0.91	BFS61 0.20 BFS98 0.20 BFW10 0.97 BFW11 0.96 BFX84 0.30 BFX85 0.30	MJE221 0.73 MJE2955 1.30 MJE3055 1.10 MPF102 0.35 MPF103 0.35 MPF104 0.35	OC28 2.00 OC29 2.00 OC35 1.50 OC36 1.50 OC41 0.90 OC42 0.90	TIC44 0.27 TIC226D 1.20 T1L209 0.16 T1P29A 0.43 T1P30A 0.45 T1P31A 0.33	1N4004 0.07 1N4005 0.09 1N4006 0.11 1N4007 0.12 1N4009 0.07	2N2222 0.20 2N2223 4.25 2N2368 0.25 2N2369A 0.25 2N2484 0.25	2N4059 2N4060 2N4061 2N4062 2N4124
AC141K 0.35 E AC142 0.28 E AC142K 0.35 E AC176 0.30 E AC187 0.28 E	BA156 0.10 BAW62 0.05 BAX13 0.06 BAX16 0.06 BC107 0.16	BC238 0.11 BC301 0.33 BC303 0.34 BC307 0.11 BC308 0.11	BDX10 0.91 BDX32 2.00 BDY20 1.50 BDY60 2.75 BF115 0.35 BF152 0.16	BFX87 0.30 BFX88 0.30 BFY50 0.25 BFY51 0.25 BFY52 0.25	MPF104 0.35 MPF105 0.35 MPSA06 0.26 MPSA56 0.28 MPSU01 0.53 MPSU06 0.65	OC42 0.50 OC43 1.50 OC44 0.85 OC45 0.65 OC71 0.55 OC72 1.00	T1P31A 0.33 T1P32A 0.36 T1P33A 0.54 T1P34A 0.67 T1P41A 0.44 T1P42A 0.42	1N4148 0.04 1N5400 0.13 1N5401 0.13 1S44 0.04 1S920 0.08 1S921 0.09	2N2646 0.50 2N2904 0.32 2N2905 0.32 2N2906 0.21 2N2907 0.21 2N2924 0.26	2N4126 2N4286 2N4288 2N4289 2N5457 2N5458
ACY17 1.30 H ACY18 1.15 H ACY19 1.10 H ACY20 1.10 H	3C108 0.16 3C109 0.16 3C113 0.15 3C114 0.15 3C115 0.18 3C116 0.19	BC327 0.12 BC328 0.12 BC337 0.12 BC338 0.12 BCY30 1.25 BCY31 1.50	BF153 0.16 BF154 0.17 BF159 0.17 BF160 0.17 BF167 0.24	BFY64 0.30 BFY90 0.95 BSX19 0.27 BSX20 0.27 BSX21 0.29	MPSU56 0.69 NE555 0.45 NKT401 3.50 NKT403 2.50 NKT404 2.20 OA5 1.20	OC73 1.00 OC74 0.70 OC75 0.65 OC76 1.00 OC77 1.00	T1P2955 0.70 T1P3055 0.56 T1S43 0.43 ZS140 0.25 ZS170 0.21	2G301 1.00 2G302 1.00 2G306 1.00 2N404 1.30 2N696 0.32	2N2925 0.22 2N2926 0.15 2N3053 0.26 2N3054 0.55 2N3055 0.65	2N5459 2S017 2S019 2S026 2S103
ACY39 2.50 E AD149 0.75 E AD161 0.35 E AD162 0.35 E AF106 0.35 E	3C117 0.23 3C118 0.18 3C125 0.18 3C126 0.18 3C135 0.15	BCY32 1.50 BCY33 1.10 BCY34 1.00 BCY39 3.40 BCY40 2.80 BCY42 0.30	BF173 0.30 BF177 0.35 BF178 0.35 BF179 0.35 BF180 0.28 BF181 0.28	BT106 1.20 BTY79/400R 2.00 BU205 1.30 BU206 1.50 BU208 2.00	OA7 0.60 OA10 0.55 OA47 0.12 OA70 0.25	OC81 0.65 OC81Z 1.20 OC82 0.90 OC83 0.80 OC84 0.80 OC122 2.75	ZS178 0.54 ZS271 0.23 ZS278 0.57 ZTX107 0.12 ZTX108 0.12 ZTX109 0.12	2N697 0.32 2N698 0.32 2N705 1.25 2N706 0.25 2N708 0.25 2N930 0.25	2N3440 0.70 2N3441 0.85 2N3442 1.25 2N3614 2.20 2N3702 0.11 2N3703 0.11	2\$302 2\$303 2\$322 2\$324 2\$701 2\$745A
AF114 0.75 E AF115 0.75 F AF116 0.75 F AF117 0.75 F AF139 0.33 F	3C136 0.19 3C137 0.19 3C147 0.12 3C148 0.12 3C149 0.13	BCY43 0.30 BCY58 0.19 BCY70 0.17 BCY71 0.18	BF182 0.30 BF183 0.28 BF184 0.28 BF185 0.30 BF194 0.14	BY100 0.40 BY126 0.13 BY127 0.14 BZX61 0.17 Series	OA81 0.17 OA85 0.17 OA90 0.08 OA91 0.08 OA95 0.08	OC123 2.00 OC139 3.00 OC140 4.00 OC141 4.25 OC170 1.25	ZTX300 0.13 ZTX301 0.14 ZTX302 0.18 ZTX303 0.18 ZTX304 0.20	2N930 0.25 2N1131 0.30 2N1132 0.30 2N1302 1.20 2N1303 0.80 2N1304 1.20	2N3703 0.11 2N3704 0.11 2N3705 0.11 2N3706 0.11 2N3707 0.11 2N3707 0.11 2N3708 0.10	25745A 25746A
AF239 0.39 E AFZ11 4.00 E AFZ12 4.00 E ASY26 1.40 E	3C157 0.13 3C158 0.13 3C159 0.13 3C167 0.11 3C170 0.11 3C171 0.11	BCY72 0.17 BC211 1.75 BD115 0.42 BD121 1.70 BD123 2.80 BD124 2.00	BF195 0.12 BF196 0.13 BF197 0.14 BF200 0.40 BF224 0.25 BF244 0.28	BZY88 0.10 Series CRS1/40 0.60 CRS3/40 0.75 CRS3/60 0.90 GEX66 3.00	OA200 0.15 OA202 0.15 OA211 1.50 OAZ200 1.50 OAZ201 1.50 OAZ206 1.50	OC171 1.25 OC200 1.50 OC201 2.50 OC202 2.75 OC203 3.00 OC204 3.00	2TX311 0.13 2TX314 0.25 ZTX500 0.14 ZTX501 0.14 ZTX502 0.18 ZTX503 0.19	2N1305 1.00 2N1306 1.50 2N1307 1.10 2N1308 1.75 2N1309 1.20	2N3709 0.11 2N3710 0.10 2N3711 0.10 2N3771 1.40 2N3772 1.60	
VALVES A1834 9.00 A2087 13.50 A2134 17.50	El30L 18.50 C180CC 10.50 C180F 9.90 S182CC 13.25 C186F 11.50	EF85 1.75 EF86 1.75 EF89 2.50 EF91 2.95	GU51 20.00 GXU1 15.35 GXU2 30.00 GXU3 25.00 GXU4 44.50	PC86 2.50 PC88 2.50 PC95 1.75 PC97 1.75 PC970 1.75	QY4-250 73.15 QY4-400 76.80 QY5-500 175.00 QY5-3000A 335.00	UF85 1.75 UF89 2.00 UL41 3.50 UL84 1.75 UM80 2.00	4C35 78.00 4CX250B 40.00 4CX350A 73.00 4X150A 60.00 4X150D 56.00	2N1613 0.32 6CW4 8.00 6D2 1.50 6DK6 3.00 6DQ6B 4.75 6EA8 3.00	2N3773 1.80 12BA6 2.50 12BE6 2.50 12BH7 1.50 12BY7 3.00 12E1 20.00	5670 5675 5687 5696 5718
A2293 16.00 E A2426 18.75 E A2521 22.50 E A2900 22.50 E A3343 45.00 E	E188CC 8.25 1280F 22.51 1283CC 12.00 1288CC 17.50 1285C2 32.25	EF93 1.50 EF94 2.50 EF95 5.99 EF98 2.00 EF183 2.00	GXU50 20.00 GY501 3.00 GZ32 2.50 GZ33 4.75 GZ34 3.00	PCC84 1.50 PCC85 1.50 PCC88 2.00 PCC89 1.75 PCC189 2.50	QZ06-20 32.70 R10 6.00 R17 3.00 R18 3.00 R19 9.24	UY41 2.25 ·UY85 2.25 ·US631 15.00 XG1-2500 45.80 XG2-6400	5B254M 35.00 5B255M 35.00 5C22 160.00 5J180E 1650.00 5R4GY 3.50	6EB8 2.50 6EW6 2.25 6F6 3.00 6F23 1.60 6F28 1.60	12E1 20.00 12E11TT 170.00 12E14 35.00 13E1 20.00 19H4 27.50 19H5 47.50	5725 5726 5727 5749 5751
AZ41 2.60 E BK448 114.90 E BK484 155.35 E BS90 58.00 E	A76 2.50 ABC80 1.25 AC91 3.50 AF42 2.50 AAF801 2.00 B41 4.00	EF184 2.00 EF804S 12.00 EF805S 9.80 EH90 1.75 EK90 1.50 EL32 2.50	GZ37 4.75 KT61 5.00 KT66 8.00 KT88 11.00 KTW61 2.50 KTW62 2.50	PCC806 1.60 PCE82 2.00 PCF80 2.00 PCF82 1.50	R20 2.50 RG3-250 32.68 RG3-250A 32.68 RG3-1250 59.50 RG4-1250 61.60	141.90 XG5-500 26.60 XG2-6400 162.00 XR1-1600A	5U4G 3.00 5U4GB 2.50 5V4G 2.50 5Y3GT 2.50 5Z3 4.00 5Z4G 2.50 5Z4G 2.50 5Z4G 2.50 6-30L2 1.75	6F33 33.50 6H1 14.00 6H2N 2.75 6H3N 2.75 6H6 3.00	24B9 67.25 30C15 2.00 30C17 2.00 30C18 2.00 30F5 1.60	5763 5814A 5840 5842 5876A
BS810 60.00 E BT5 58.95 E BT17 151.00 E BT19 44.05 E	Image: Bold state Image:	EL33 4.00 EL34MUI 3.00 EL36 2.50 EL41 2.80 EL42 2.50 EL81 5.25	KTW63 2.50 M8079 12.34 M8080 8.25 M8081 9.82 M8082 9.69	PCF86 2.50 PCF87 2.00 PCF200 3.25 PCF201 3.25 PCF801 2.50 PCF802 2.50 PCF805 1.70	RG4-3000 99.45 RR3-250 40.00 RR3-1250 45.75 S11E12 65.00 S130 6.00 S130P 6.00	53.75 XR1-3200 81.97 XR1-3200A XR1-6400 102.00 YD1120 395.00	5Z4G 2.50 5Z4GT 2.50 6-30L2 1.75 6AB4 1.75 6AB7 3.00 6AC7 3.00	614 5.50 616 8.93 617 4.75 6K4N 2.50 6K6GT 2.75	30FL1/2 1.38 30FL12 1.80 30FL14 2.00 30L1 1.50 30L15 2.00 30L17 2.00	5879 5886 5963 5965 6005 6021
BT69 354.80 E BT95 129.00 E CBL31 4.00 E CL33 4.00 E CY31 3.00 E	BF80 1.50 BF83 1.75 BF89 1.50 BL31 6.00 C90 1.25	EL83 6.00 EL84 2.25 EL86 2.75 EL90 2.25	M8083 8.58 M8091 10.43 M8096 6.80 M8097 8.10 M8098 6.15	PCF806 1.70 PCF808 1.70 PCL82 2.00 PCL83 3.00	STV280-40 STV280-80 STV280-80 21.00 SU41 5.00	YD1240 351.00 Z759 25.00 ZM1000 8.00 ZM1001 8.00 ZM1020 9.00	6AF4A 4.25 6AG7 3.00 6AH6 5.00 6AK5 7.10 6AK6 2.50 6AL5 1.50	6K7 3.00 6K8 3.00 6KD6 7.00 6L6G 3.00 6L6GA 2.25 6L6GT 2.25	30P4 2.50 30P19 2.50 30PL1 3.00 30PL14 1.80	6057 6058 6059 6061 6063
C3A 22.00 E C3JA 22.00 E DA41 25.00 E DA42 18.70 E	C91 8.00 C92 1.75 C157 325.40 CC33 4.50 CC35 4.50 CC40 4.50	EL91 9.69 EL95 2.00 EL156 25.00 EL360 8.50 EL500/504 3.00 EL509 7.00	M8099 8.00 M8100 9.52 M8136 10.23 M8137 10.23 M8140 6.00 M8141 6.50	PCL84 2.00 PCL85 2.50 PCL86 2.50 PCL805/85 2.50 PD500 6.00 PE06-40N 30.00	SU42 10.00 TD03-10 35.00 TD03-10F 35.00 TT15 35.00 TT21 23.00	ZM1021 9.00 ZM1022 9.00 ZM1023 9.00 ZM1040 19.36 ZM1041 16.66	6AM4 4.00 6AM5 9.69 6AM6 6.00 6AN5 4.75	6L6GC 2.50 6L7 2.50 6N2P 2.50 6N3P 2.50 6N7 3.00	35W4 1.00 50C5 1.50 75B1 6.05 75C1 3.50 85A1 7.50	6064 6067 6072 6080 6097A
DAF96 1.75 E DET22 35.00 E DET24 49.00 E DF91 1.75 E	CC81 1.75 CC81 1.75 CC83 1.75 CC83 1.75 CC84 1.75 CC85 1.75	EL821 13.00 EL821 13.00 EL822 13.97 EM34 5.00 EM80 2.50 EM81 2.50 EM84 2.00	M8141 8.75 M8142 8.75 M8144 7.50 M8149 6.50 M8161 9.35 M8162 10.40	PFL200 2.50 PL36 2.50 PL81 1.75 PL81A 2.00 PL82 1.50	TT22 23.00 TT100 60.00 TY2-125 60.00 TW4-400 71.40 TY4-500 98.35 TY5-500 175.00	2M1042 17.77 1B3GT 3.00 1B24 25.00 1B35A 48.00 1B63 64.00 1R5 1.75	6AN8A 3.50 6AQ5 2.25 6AS6 8.66 6AS7G 8.75 6AT6 1.25 6AU5GT 5.00	6P25 4.00 6Q7 3.75 6R7 3.25 6SA7 3.00 6SC7 2.75 6SF7 2.50	85A2 4.45 90AG 12.96 90AV 12.96 90C1 6.00 90CG 14.54 90CV 15.45	6097B 6146A 6146B 6159B 6189 6201
DK91 1.75 E DK92 2.00 E DK96 1.75 E DL92 2.00 E DL92 1.75 E DL94 1.75 E	CC86 2.50 CC88 2.10 CC89 2.00 CC91 8.93 CC189 2.10	EM85 2.75 EM87 2.50 EN32 17.46	M8163 8.25 M8190 5.00 M8195 10.85 M8196 7.50 M8204 7.05	PL83 2.50 PL84 2.00 PL504/5 2.50 PL508 2.50 PL509 6.00	TY6-800 188.00 TY6-5000A 375.00 TY6-5000B 395.00	1K5 1.75 1S5 1.75 1T4 1.75 2A\$15 11.50 2C39A 60.00 -2C43 70.00	6AU6 2.50 6AV5GA 4.50 6AV6 1.50 6AX5GT 3.00 6B7 3.25	6SH7 3.00 6SH7 3.25 6SK7 3.50 6SK7GT 3.00 6SN7GT 3.00	92AG 12.96 92AV 12.96 95A1 8.45 150B2 6.50 150B3 8.35	6201 6442 6883B 6973 7025 7551
DLS10 14.00 E DLS15 12.50 E DLS16 12.50 E DLS19 12.50 E	CC807 1.75 CC808 3.50 CC80 1.55 CC82 1.50 CC82 1.50 CC86 2.50 CC83 3.00	EN91 7.50 EN92 6.96 EY51 2.75 EY81 2.50 EY83 2.50 EY83 2.50 EY84 9.24 EY86 1.75 EY88 1.75	M8212 11.37 M8223 6.00 M8224 6.30 M8225 4.50 M8248 14.03 MD2901 60.00	PL519 6.00 PL801 1.50 PL802 6.00 PY33 2.50 PY81 1.75 PY82 1.50	TY6-5000W 325.00 TY7-6000A 374.00 TY7-6000W	2D21 3.25 2E26 8.25 2J42 98.00 2J55 175.00 2J70A 383.00	6B8 3.25 6BA6 1.50 6BA7 5.00 6BA8A 4.00 6BC4 4.00 6BE6 1.50	6SQ7 3.40 6SR7 4.00 6SS7 2.75 6U5G 3.50 6U8A 2.25	150C2 3.25 150C4 6.00 211 35.00 723AB 125.00 803 25.00	7586 7587 7609 7868 7895
DM71 2.00 E DM160 4.75 E DY87 1.50 E DY802 1.50 E E55L 22.00 E	CH42 3.50 CH81 3.00 CH83 2.50 CH84 2.50 CH84 2.50 CL80 1.50	EY500A 3.00 EY802 1.75 EZ35 1.75 EZ40 2.50	MU14 2.50 MX119 55.00 MX123 72.00 MX145 56.70 MX151 17.25	PY83 2.50 PY88 2.00 PY500A 3.00 PY800 1.50 PY801 1.50	303.60 TZ40 25.00 U18-20 3.50 U19 13.75 U25 2.50 U26 2.50	2j70B 336.00 2K25 125.00 3-400Z 85.00 3-500Z 85.00 3A5 3.00 3B24 11.00	6BH6 2.50 6BJ6 2.25 6BK4 4.50 6BL6 85.00 6BL7GT 4.50	6X4 2.00 6X5GT 1.75 7B7 2.50 7C5 4.00	805 45.00 807 3.75 811A 18.33 812A 18.33 813 125.86 833A 193.16	8005 8068 8122 8136 8417 18042
E80CF 11.27 E E80F 13.58 E E80L 13.37 E E81CC 8.00 E	CL81 1.75 CL82 1.50 CL83 3.00 CL84 1.50 CL85 1.50 CL86 1.75	EZ80 1.50 EZ81 1.50 EZ90 2.00 FW4-500 3.50	MX152 131.25 MX161 152.25 MX163 20.25 MX164 25.52 MX166 147.00 MX168 48.00	QQV02-6 16.50 QQV03-10 14.00 QQV03-20A 48.38 QQV06-40A	U37 12.00 UABC80 1.25 UAF42 2.50 UB41 3.00 UBC41 2.25	3B28 15.35 3B29 20.00 3B240M 17.50 3B241M 17.50 3C23 25.00	6BM6 115.00 6BN6 2.00 6BQ7A 3.50 6BR7 6.00 6BR8A 3.50	7C6 2.50 7H7 4.00 7R7 4.25 7S7 3.50 7Y4 2.25 7Z4 2.00	866A 20.03 872A 20.00 922 6.00 931A 18.52 1624 4.00	18045 Teste Ex-Equip 4CX250B
E82CC 8.10 E E83CC 8.40 E E86C 8.25 E E88C 8.25 E	R37A 5.00 F39 2.75 F40 5.00 F41 3.50 F42 4.50 F50 2.50	FW4-800 3.50 G1.371K 35.00 G551K 12.00 G180.2M 17.50 G240.2D 12.00 G400.1K 17.50	N78 15.00 OA2 3.25 OA3 2.50	48.38 QQV07-50 66.90 QQZ06-40A 62.20 QU37 12.50 QV03-12 6.80	UBF89 1.50 UCC84 1.75 UCC85 1.85 UCF80 2.00 UCH42 2.50 UCH81 2.50 UCL82 1.75	3C45 24.50 3CX100A5 47.00 3E29 45.00 3S4 2.00 3V4 1.75	6BS7 6.00 6BW6 6.00 6BW7 1.50 6BX7GT 5.00 6BZ6 2.75 6C4 1.25	11E3 55.00 12AH8 5.00 12AT6 1.50 12AT7 1.75 12AU6 2.50 12AU7 1.75	1625 3.50 2050 17.46 4212E 300.00 4212H 300.00 5544 81.97 5545 102.00	
E90CC 8.61 E E90F 9.90 E E91H 6.25 E E92CC 8.75 E	EF50 2.50 EF54 5.00 EF55 3.50 EF80 1.75 EF83 4.00	GN4 9.00 GN4A 9.00 GS16 16.00 GT1C 15.00 GU50 20.00	OA4 6.00 OB2 4.35 OB3 2.50 OC2 4.35 OC3 2.50 OC3 2.50 OC4 3.50 OZ4 3.50	QV03-12 6.80 QV04-7 3.50 QV08-100 136.85 QY3-65 54.26 QY3-125 60.40	UCL82 1.75 UCL83 2.75 UF41 2.00 UF42 2.10 UF80 1.75	465A 60.00 4125A 60.00 4250A 80.00 4400A 87.00 4B32 20.00	6CB6A 2.50 6CD6GA 5.00 6CG7 2.50 6CH6 13.00 6CL6 3.75	12AV6 2.50 12AV7 3.50 12AV7 1.75 12AY7 4.00 12B4A 3.50	5551A 114.90 5552A 155.35 5642 9.00 5654 3.00 5651 4.45	
BASES	CRTs	5ADP1 35.00	VCR517A 10.00	INTEGI 7400 0.16 7401 0.17			7495 0.73 7496 0.82 7497 3.15 74100 1.54	74136 0.51 74141 0.89 74142 2.30 74143 2.60	74175 1.02 74176 1.16 74178 1.36 74179 1.36	TBA4800 TBA5200 TBA530 TBA5400
B7G unskirted 0.22 B7G skirted 0.30 B9A unskirted 0.22 B9A skirted 0.22 Int Octal 0.35	2AP1 8.50 2BP1 9.00 3BP1 12.00 3DP1 5.00 3EG1 10.00	5BP1 10.00 5CP1 10.00 SCP1A 40.00 SEP15A 15.00 SUP7 25.00 DC75 62.32	VCR517B 10.00 VCR517C 10.00	7402 0.17 7403 0.17 7404 0.18 7405 0.18 7406 0.43	7427 0.30 7428 0.43 7430 0.17 7432 0.30 7433 0.40	7472 0.33 7473 0.38 7474 0.38 7475 0.54 7476 0.42	74107 0.45 74109 0.73 74110 0.51 .74111 0.71 74116 1.85	74144 2.60 74145 1.00 74147 2.00 74148 1.76 74150 1.80	74180 1.20 74190 1.90 74191 1.90 74192 1.90 74193 1.90	TBA550C TBA560C TBA673 TBA700
Loctal 0.55 Nuvistor base 0.75 8 pin DIL 0.15 14 pin DIL 0.15 16 pin DIL 0.17	3FP7 6.00 3GP1 6.00 3JP1 8.00 3JP2 8.00 3JP7 10.00	DG7-5 63.32 DG7-31 58.07 DG7-32 58.07 DH3-91 56.83 DH7-11 113.12 VCR97 12.00	Tube Bases Prices on application	7407 0.43 7408 0.20 7409 0.20 7410 0.17 7412 0.29 7413 0.37	7437 0.32 7438 0.32 7440 0.32 7441 0.90 7442 0.72	7480 0.56 7482 0.75 7483 1.00 7484 1.05 7486 0.39	74118 1.00 74119 1.54 74120 0.83 74121 0.43 74122 0.62 74123 1	74151 0.94 74154 1.80 74155 0.90 74156 0.90 74157 0.75 74159 2.20	74195 1.20 74196 1.35 74197 1.35 74198 2.70	TBA720C TBA750C TBA800 TBA920 TBA920C TBA990C
Valve screening cans all sizes 0.30	3KP1 15.00 3RP1 35.00 3WP1 20.00	VCR138 12.00 VCR138 12.00 VCR138A 12.50 VCR139A 8.00		7413 0.32 7416 0.32 7417 0.32 7420 0.18 7422 0.20	7447AN 1.17 7450 0.18 7451 0.18 7453 0.18 7454 0.18	7490 0.60 7491 0.82 7492 0.60 7493 0.60 7494 0.82	74123 1.18 74125 0.58 74126 0.58 74128 0.63 74132 0.72	74159 2.20 74170 2.40 74172 4.40 74173 1.42 74174 1.60	74199 2.30 76013N 1.76 TAA570 2.30 TAA630S 3.50 TAA700 3.90	TBA9900 TCA2700 TCA760A



LINSLEY-HOOD **300 SERIES AMPLIFIERS** . Ceero N These latest designs from the drawing board of John Linsley-Hood, engineered to the very highest standard, represent the very best that is available on the kit market today. The delicacy and transparency of the tone quality enable these amplifiers to outperform on a side-by-side comparison, the bulk of amplifiers in the commercial market-place and even exceed the high stan-dard set by his earlier 75-wett design. Three versions are offered, a 30-wett with Darlington output transistors, end a 35- and 45-wett, both with Mosfet output devices. All are of identical outside appearance which is de-signed to match and stack with our Linsley-Hood cassette re-corder 2. whole unit. A writh all Hart kits the constructor's interests have been looked after in a unique way by reducing the conventional (and boring) writing almost to the point of extinction. Any of these kits represents a most cost-effective route to the very highest sound quality with the extra bonus of the en-joyment of building a sophisticated piece of equipment. 30-watt Daribington amplifier, fully integrated with tone controls and magnetic pick-up facility. Total cost of all parts is £81.12. Special offer price for complete kits is £65. 35-watt Mosfet amplifier. Total cost of parts £38.41. Special offer for complete kits £79.50. 45-watt Mosfet amplifier. Total cost of parts £104.95. Special offer price for complete kits £83.50. (Reprints of original Articles from Hi-Fi News 50p. Post free. No nts of MOSFET article 25p. No V.A.T. Post free. **'P.W. WINTON' TUNER AND AMPLIFIER** A 65 Snazzy matching slimline tuner and amplifier in beautiful wooden cabinets. These Ted Rule designs are for the enthusiast. Tuner covers LW, MW, SW, FM and TV sound! Digital frequency readout with clock and timer features. FM has 6 section front end and switchable bandwidth for exceptional fringe area per-formance. Amolifier has Toroidal transformer, Mosfet output stages, 50 watts per channel and got a cracking review in Practi-cal Wireless. Tuner. Complete Kit. LINSLEY-HOOD CASSETTE RECORDERS o kits to this design, one using the original car sm and the newer version using a very high ng deck. This new deck has an excellent W & F fitted with our latest Sendust Alloy Super uality from requency range (with good tape you £75.00 £94.90 70p. No VAT Please Note: New Phone Number: (0691) 652894 Personal callers are always very welcome but please note that we are closed all day Saturday PICOTUTOR & ANALOGUE **COST EFFECTIVE** ELECTRONIC ASSEMBLY LANGUAGE TRAINER The ideal way to learn machine IGNITION language and become acquainter with the new "single chip" contro oriented microprocessors 1.8K or EPROM, 20 I/O lines, 112 bytes of RAM and a timer all in a single 28pin I.C. As featured in this, and subsequent issues of WW. wire, all components, hardware COMPLETE KIT £39.87 68705 DATA £1.95 and instructions. £14.92 P&P 45p ANALOGUE INTERFACE COMPLETE KIT £9.39 16 WAY LEAD £2.35 extra

WW - 055 FOR FURTHER DETAILS

MAGENTA ELECTRONICS LIMITED (W17) 135 Hunter Street, Burton-on-Trent, Staffs. DE14 2ST, 0283 65435

WIRELESS WORLD MAY 1983

www.americanradiohistory.com

WIRELESS WORLD MAY 1983



ELECTRONICS LIMITED PUTTING THE BEST WITHIN YOUR GRASP

WW - 060 FOR FURTHER DETAILS

THIS MONTH'S SPECIAL OFFER **COMPLETE STEREO CASSETTE DECK**

Brand-new high-quality stereo cassette unit with built-in record and play electronics. Ideal for use with any hi-fi system or music centre. Only a single 9volt DC supply is required to power the

Microphone and line inputs are pro-vided on both channels and the line out-put will feed into any normal hi-fi ampli-fier. Erase and bias is provided by an ultrasonic oscillator, automatically switching to the correct level when a chrome or ferric cassette is put in place. Overall size 180mm × 130mm × 73mm. Complete with 3-digit counter.

We value this deck at about £30. OUR VERY SPECIAL PRICE INCLUDING VAT AND POSTAGE – THIS IS ALL YOU PAY – ONLY £18.34 (while stocks last).

FEED YOUR MICRO BYTES WITH OUR SOLENOID CONTROLLED CASSETTE DECK



Front loading deck with full solenoid control of all functions including optional read in fast wind modes. 12 volt operation. Fitted 3-digit memory counter and Hall IC Motion Sensor. Stan-dard erase and stereo R/P Heads. Cheapest price ever for all these features. Only 23.8 plus VAT. Full technical specification

LINSLEY-HOOD 100 WATT POWER AMPLIFIER

Our complete kit for this brilliant new design is the same size as our Linsley-Hood Cassette Recorder 2. Kit includes all parts for two power amplifiers with large heatsink area, huge power supply and speaker protection circuit. Total cost of all parts is £114.46 but our special introductory price for all parts bought together is only £105.00.



HIGH QUALITY REPLACEMENT CASSETTE HEADS

Do your tapes lack trebler of your additional to be additional to be the set of our replacement heads could restore performance to better than new! Standard mountings make fitting easy and our TC1 Test Cassette helps you set the azimuth spot-on. We are the actual importers which means you get the benefit of lower prices for primes which means you get the benefit of lower the state of the top of the set o

original equipment on most decks. It is to be the source of the source o fantastic £8.20

 Frequency response
 52.20

 HQ514 - Track Head for auto-reverse or quadrophonic use. Full specification record and playback head
 57.40

 Please consult our list for technical data on these and other Special Purpose Heads.
 57.40

STUART TAPE CIRCUITS

(Forreel-to-real deck) (Forreel-to-real deck) These circuits are just the thing for converting that oid valve tape deck into a useful transistorised recorder. Total system is a full three head recorder with separate record and replay sections for simultaneous off tape monitoring. We also stock the heads. This kit is well engineered but does not have the detailed instructions that we give with our more recent designs. We would not therefore recom-mend if to beginners. Reprints of the original three articles 45p. Post free. No VAT.

HART TRIPLE-PURPOSE TEST **CASSETTE TC1**

One inexpensive test cassette enables you to set up VU level, head azimuth and tape speed. Invaluable when fitting new heads. Only £3.80 plus VAT and 50p postage.

CASSETTE MOTORS

Brand New Governed 12v DC Tape Drive Motor Type MMI-6A2LK. 6A2LK. As used in SF925 and many other decks. 40mm Dia x 35mm Long, Shaft 10.5mm long x 2mm Dia. 6 x 2.5mm Mounting Holes on 26mm PCD on shaft end face. Anti-clockwise rotation at rated speed of 2200 RPM. Free run current 25mA. £4.85 each.

Full details of the entire range of HART products is contained in

Ask for your FREE copy NOW. Enquiries for lists are also welcome from overseas but please let us have three IRCs to cover the cost of surface post or 5 IRCs for

airmail. In a hurry? A telephone order with credit card number placed before 3 p.m. will be despatched THAT DAY! Please add part cost of post, packing and insurance as follows:


 $\begin{array}{l} \textbf{inLAND} \\ \textbf{Orders up to \pm10-50p} \\ \textbf{Orders \pm10 to \pm49-\pm1} \\ \textbf{Orders \pm10 to \pm49-\pm1} \\ \textbf{documentation and handling} \\ \textbf{orders over \pm50-\pm1.50} \end{array}$



METAL FILM RESIST 1/4 Watt, 1% tolerance, 3p each. 89 Values, E24, see left. Minimum order £20. Minimum 10 pcs per value. VAT, P&P incl. 100k 110k 120k 130k 150k 160k 180k 200k 220k 240k 270k 100R 110R 120R 130R 150R 150R 200R 240R 240R 240R 240R 330R 350R 350R 550R 620R 620R 620R 750R 820R 910R 10k 11k 12k 13k 15k 16k 22k 22k 22k 27k 33k 43k 47k 56k 68k 82k 91k SPECIAL OFFER 10 pcs of each value, 890 pcs £25.30 330k **SPECIAL 'POP' PACK** 100 pcs: 100R, 1K, 4K7, 10K, 47K, 100K, 1M. 50 pcs: 330R, 470R, 1K5, 2K2, 3K3, 22K. Total 1000 pcs. £28.50. 470k 560k 680k One of each 820k pack £50 only ORION SCIENTIFIC LTD - 16 Orange Street - London WC2H 7ED WW - 054 FOR FURTHER DETAILS



ACT AT ONCE – DELAY IS FATAL



Display the ELECTRICAL REVIEW shock first aid chart (356x508mm) supplied in thousands to destinations world-wide. Recent deliveries include consignments to companies in Papua New Guinea. Dubai, United Arab Emirates, The Philippines, apart from UK commercial and industrial, educational, Central Government, Local Authorities' orders.

Carry the ELECTRICAL **REVIEW** pocket-size shock card (92x126mm) designed to help safety and training officers, medical and welfare personnel; all who might find themselves called to save a life. Always pocket your card; there's a useful two-year calendar on the back.

GET IT - READ IT - PRACTISE 1-4

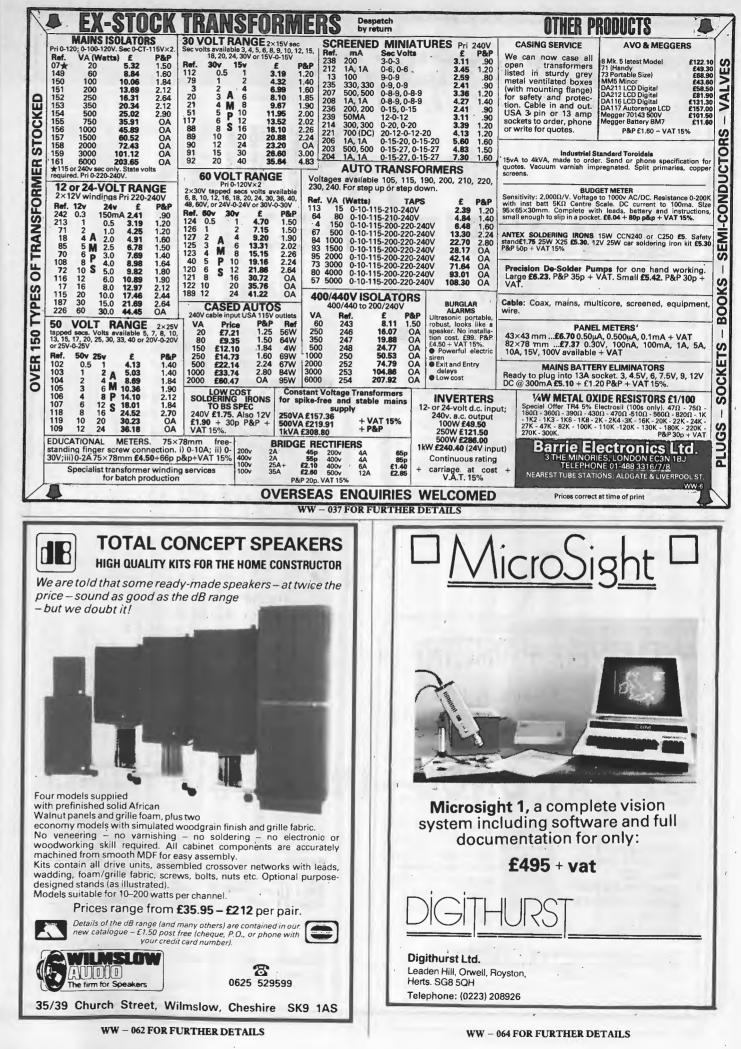
BE READY TO SAVE A LIFE. SOMEONE MIGHT SAVE YOURS.

ACT AT ONCE-DELAY IS FATAL!

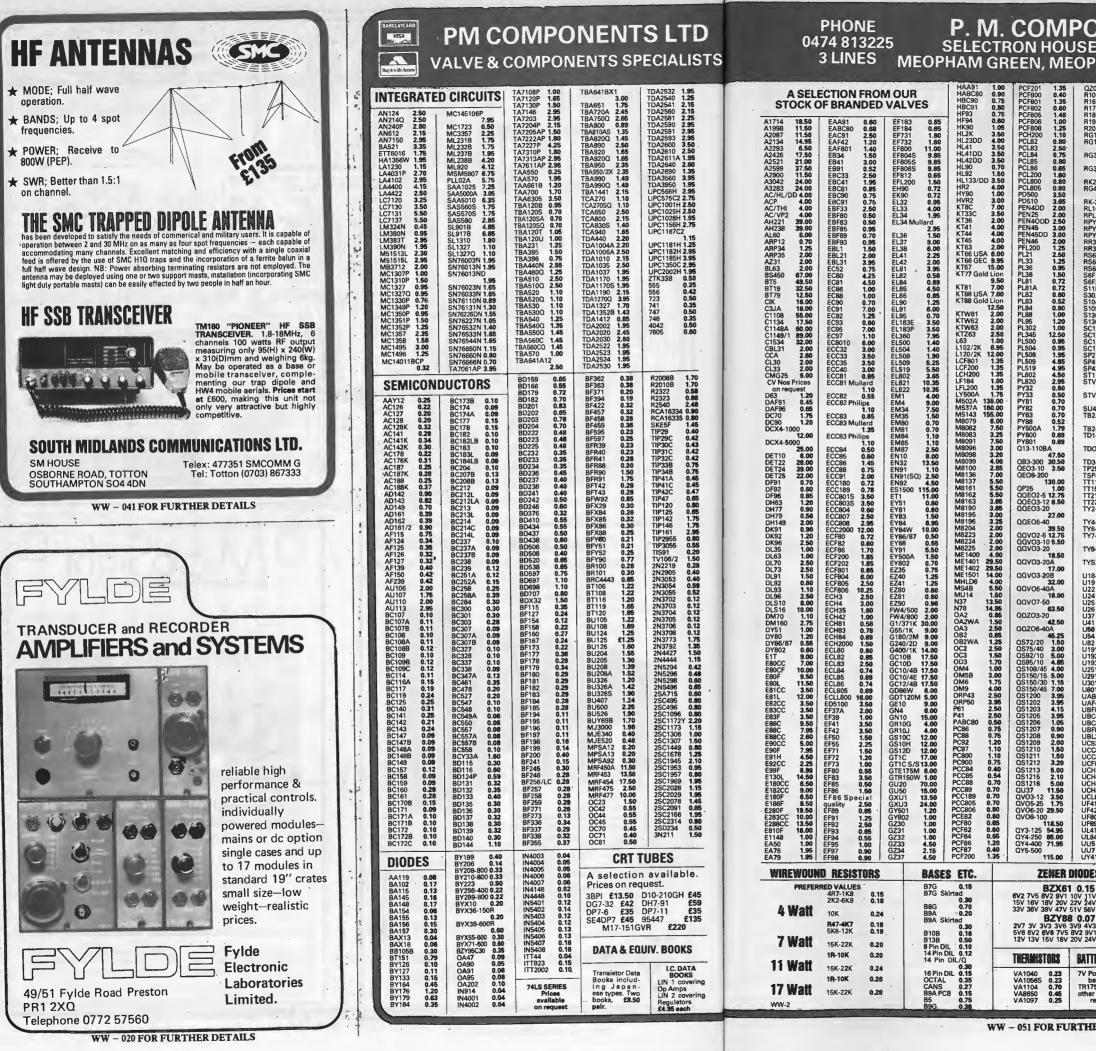
To Electrical-Electronic Press General Sales Department Room 205 **Quadrant House** Sutton SM2 5AS Surrey England

Company Registered Number: 151537 (ENGLAND) Registered Office: Quadrant House, The Quadrant Sutton, Surrey SM2 5AS

Please sendco	py/copies as ir	ndicated
Pocket Card @ 70p eac Paper Chart @ £1.00 ea Card Chart @ £2.00 eac Plastic Chart @ £3.00 e	ch post free ch post free	
Discounts: 100 + cop 500 + cop	ies 10% ies 15%	
(Overseas surface and on application.)	l air mail rates :	supplied



WIRELESS WORLD MAY 1983



E, WRC	NTS L DTHAM F KENT D		96	ELEX 6371 COMP	BARCLAYCARD 1754 Days to the Access
10 4.00 10 4.00 11 15.00 17 1.50 18 2.50 19 6.95 12.00 1.20 17 1.20 18 2.50 19 6.95 16.122 4.95 12.20 1.20 12.21 1.20 14.50 2.50 32.50 2.50 K2X25 82.50 7.1250 7.00 R3.1250 5.00 7.83.250 37.00 R3.250 5.00 5863 54.95 5813 45.00 5868 54.95 5873 2.895 1112 300 1300 5.95 1300 5.95 1112 300 1302 5.95 1112 300 1302 5.95 1100/11.05 1.90	V339 3.50 VLSS31 10.95 VLSS31 10.95 VP48 4.50 VP48 4.50 VP44 4.50 VP48 4.50 VP41 2.50 VP41 2.50 VP41 2.50 VR77/30 3.00 VR137 1.50 VR107/30 1.55 VR107/30 1.50 VR107/30 1.50 VR133 5.00 VX139 1.50 VX139 1.50 VX139 1.50 VX139 1.50 VX139 1.50 VX139 1.50 X79 3.50 XC15 1.50 XC15 1.50 XC15 1.50 XL1-5V 1.50 XNP122 2.50 XNP122 2.50 XNP122 2.50 XNP122 2.50 XL1-5V 1.50 <th>2228 7.35 2JA2 83.00 2K25 24.95 3A/147/ 7.50 3A/147/ 10.00 3A2 3.55 3AA4 1.10 3A15 0.55 3A4 1.10 3A12 1.50 3A4 1.10 3A12 1.50 3B28 1.20 3B28 1.20 3A44 2.00 3A44 2.00 3A45 1.50 3A48 1.50</th> <th>6858 2.50 6858 2.50 6854 1.50 6877 1.50 6877 2.95 682 2.00 6827 2.95 624 0.80 6827 2.95 624 0.80 6827 2.95 624 0.80 6827 2.95 624 0.80 6626 0.55 627 2.95 624 0.80 6211 2.50 6211 2.50 6211 2.50 6211 2.50 6211 2.50 6211 1.50 6211 2.50 6214 1.00 6214 2.00 6214 2.00 6215 1.60 6216 2.00 6417 2.75 6418 1.00 6417 2.75 6418</th> <th>10D2 1.25 10F1 0.75 10GK6 1.95 10F14 0.75 10D111 0.07 10LD11 0.06 11E2 16.50 11E2 16.50 11E2 16.50 11E2 16.50 12AK6 0.38 12AAF 1.09 12AK6 1.09 12AK7 0.45 12AV6 1.00 12AK7 0.55 12AV6 0.55 12AV6 0.55 12AV6 1.00 12AX7 0.45 12AY7 0.55 12AY7 0.55 12AY7 0.55 12AY7 0.55 12AY7 0.50 12AY7 0.55 12AY7 0.55 12AY7 0.50 12BH7A 1.50 12BH7A 1.50 12BH7A</th> <th>92AV 11.85 95A1 6.50 108C1 1.50 150E2 2.55 150C2 2.15 150E2 2.15 125C4 2.50 135E 25.00 205F 12.00 205A 6.00 205F 12.00 205F 12.00 205A 4.00 328A 1.50 205F 12.00 328A 1.50 328A 1.50 328A 1.50 328A 1.50 3313 115.00 80.00 715A 1.50 813 813 115.00 814 2.00 813 115.00 813 115.00 813 115.00 813 115.00 813 115.00 813 115.00 813 115.00 813 115.00 <tr< th=""></tr<></th>	2228 7.35 2JA2 83.00 2K25 24.95 3A/147/ 7.50 3A/147/ 10.00 3A2 3.55 3AA4 1.10 3A15 0.55 3A4 1.10 3A12 1.50 3A4 1.10 3A12 1.50 3B28 1.20 3B28 1.20 3A44 2.00 3A44 2.00 3A45 1.50 3A48 1.50	6858 2.50 6858 2.50 6854 1.50 6877 1.50 6877 2.95 682 2.00 6827 2.95 624 0.80 6827 2.95 624 0.80 6827 2.95 624 0.80 6827 2.95 624 0.80 6626 0.55 627 2.95 624 0.80 6211 2.50 6211 2.50 6211 2.50 6211 2.50 6211 2.50 6211 1.50 6211 2.50 6214 1.00 6214 2.00 6214 2.00 6215 1.60 6216 2.00 6417 2.75 6418 1.00 6417 2.75 6418	10D2 1.25 10F1 0.75 10GK6 1.95 10F14 0.75 10D111 0.07 10LD11 0.06 11E2 16.50 11E2 16.50 11E2 16.50 11E2 16.50 12AK6 0.38 12AAF 1.09 12AK6 1.09 12AK7 0.45 12AV6 1.00 12AK7 0.55 12AV6 0.55 12AV6 0.55 12AV6 1.00 12AX7 0.45 12AY7 0.55 12AY7 0.55 12AY7 0.55 12AY7 0.55 12AY7 0.50 12AY7 0.55 12AY7 0.55 12AY7 0.50 12BH7A 1.50 12BH7A	92AV 11.85 95A1 6.50 108C1 1.50 150E2 2.55 150C2 2.15 150E2 2.15 125C4 2.50 135E 25.00 205F 12.00 205A 6.00 205F 12.00 205F 12.00 205A 4.00 328A 1.50 205F 12.00 328A 1.50 328A 1.50 328A 1.50 328A 1.50 3313 115.00 80.00 715A 1.50 813 813 115.00 814 2.00 813 115.00 813 115.00 813 115.00 813 115.00 813 115.00 813 115.00 813 115.00 813 115.00 <tr< th=""></tr<>
5 1V 12V 13V 4V 27V 30V 5V 68V 75V 7 V3 4V7 5V1		O YDS SOUT	RANCE ON H OF MEOP	A227 HAM GREEN	18042 10.00 18045 10.00
100 110 40 270 300 TERIES		OPEN MONDA 24 HOUR A ACCESS AND BAI	RKING AVA AY TO FRIDAY 9 ANSWERPHONE RCLAYCARD OR THER ITEMS AV	a.m5.30p.m. SERVICE ★ DERS WELCOME	×
Power Mike batteries 175 £1.40 en er prices on request		ORDERS P&P	50p PLEASE A	DD V.A.T. AT 15	
ER DETAL	LS				

Looking for a Distortion **Measurement System?**

The Amber model 3501 is quite simply the highest performance, most featured, yet lowest cost audio distortion and noise measurement system available.

It offers state-of-the-art performance with THD measurements to below 0.0008% (-102dB). maximum output level to +30dBm and noise measurements to below - 120dBm.

It has features like automatic operation, optional balanced input/output and powerful IMD measurement capability. It includes comprehensive noise weighting with four user changeable filters. Unique features like manual spectrum analysis and selectable bandwidth signal-to-noise measurements

The 3501 is fast, easy to use and its light weight and small size make it very portable. It can even be battery powered.

ber Electro Design Inc. 4810 Jean Talon West. Montreal. Canada H4P 2N5. Telephone (514) 735 4105 Ring to-day for a demonstration



Scenic Sounds Equipment Limited 97-99 Dean Street, London WIV 5RA Telephone: 01-734 2812/3/4/5 Telex: 27 939 SCENIC G Worldwide Export: Gotham Export Corporation, 741 Washington Street New York NY10014

WW - 071 FOR FURTHER DETAILS



s.a.s. Via Veracini 9, 20124 Milano

To obtain further details of any of the coded items mentioned in the **Editorial or Advertisement pages** of this issue, please complete one or more of the attached cards entering the reference number(s). Your enquiries will be passed on to the manufacturers concerned and you can expect to hear from them direct in due course. Cards posted from abroad require a stamp. These Service Cards are valid for six months from the date of publication.

Please Use Capital Letters

If you are way down on the circulation list, you may not be getting the information you require from the journal as soon as you should. Why not have your own copy?

To start a one year's subscription you may apply direct to us by using the card at the bottom of this page. You may also apply to the agent nearest to you, their

U.S.A.: John Barios, Business Prese Intern 205 East 42nd Street, New York, N.Y. 10017

Do not affix Postage Stamps if posted in Postage Gt Britain, Channel Islands, N Ireland or the Isle of Man Licensee

Enquiry Service for P Readers

WW.... WW...

will be

paid by

ww	ww
ww	ww
ww	ww
vw	ww
ww	₩₩
ww	ww
ww	ww
w	WW
vw	WW
vw	ww
w	ww

WW.... WW...

WIRELESS WORLD MAY 1983

BUSINESS REPLY SERVICE Licence No 12045

WIRELESS WORLD **Reader Enquiry Service Oakfield House Perrymount Road Haywards Heath** Sussex RH16 3DH England

ofessional	WIRELESS WO	ORLD W	ireless World, N	lay 1983	WW 8365
ww	Please arrange for the appropriate r space provided.				
ww	Name				
ww	Name of Compan	ı y			
ww	(Address	-			
ww	1000				
WW					
ww	Telephone Numb	er			
ww	PUBLISHERS USE ONLY			A/E,	
ww	Position in Comp		<u>.</u>		
ww					
ww	Nature of Compa				
ww	No. of employees	s at this est	ablishment	•••••	•••••
ww	I wish to subscrib	e to Wirele	ss World		
ww					

Wireless World: **Subscription Order Form**

To become a subscriber to Wireless World please complete the reverse side of this form and return it with your remittance to:

Subscription Manager, **Business Press International Ltd, Oakfield House, Perrymount Road.** Haywards Heath, Sussex RH16 3DH, England

Enquiry Service for Professional Readers ONLY. WIRELESS WORLD Wireless World, May 1983 WW 8365		
WW WW Please arrange for me to receive further details of the products listed,	Superior Quality Precision Made	VARIABLE VO
WW WW WW space provided.	NEW POWER RHEOSTATS	INPUT 230/240V a.c. 50 200W 1 amp inc. a.c. voltage
WW WW Name	New ceramic construction, heavy duty brush assembly, continuously rated. 25 WATT 5/10/25/50/100/150/250/300/500/1K0	0.5 KVA (2 /2 amp MAX) 1 KVA (5 amp MAX) 2 KVA (10 amp MAX) 3 KVA (15 amp MAX) 5 KVA (25 amp MAX) 10 KVA (25 amp MAX)
WAN WAN WAN	1.5kΩ £3.10, + 30p p&p (£3.91 inc. VAT). 50 WATT 250Ω £5.50 + 50p p&p (£6.90 inc. VAT).	3 KVA (15 amp MAX) 5 KVA (25 amp MAX)
WW WW	OVERSEAS ADVERTISEMENT AGENTS 100 WATT 1/5/10/25/50/100/250/500/1kΩ/1.5kΩ/2.5kΩ P25 + 75p p8p (£9.20 inc. VAT) Black Silver Skirted Knob calibrated in Nos. 1-9, 11/2in dia. brass bush. Ideal for above Rhoostats 30p ea. + VAT.	10 KVA (50 amp MAX) 15 KVA (75 amp MAX)
WW WW Name of Company	AGENTS Ideal for above Rhoostats 30p ea. + VAT.	3-PHASE VARIABLE
	Hungary Mrs. Edit Bajusz, Hungexpo Solution State Set 750 page. (Total inc. VAT 2004 A).	TRANSFORMERS Dual input 200 - 240V or 380 3 KVA 5 amp per phase max
WW WW	Hungary Mrs. Edit Bajusz, Hungexpo Advertising Agency, Budapest XIV, Budapest XIV,	6 KVA 10 amp per phase ma 10 KVA 16 amp per phase m
	Advertising Agency, Budapest XIV, Varosliget – Telephone: 225 008 – 225 008	Comprehensive ran ISOLATION TRANS
····· ···· ···· ····	Telex : Budapest 22-4525 INTFOIRE METERS (New) - 90mm DIAMETER AC Amp. Type 6212: 0, 1A, 0-5A, 0-10A AC Amp. Type 6212: 0, 1A, 0-5A, 0-10A	mediate delivery. L
WW WW Telephone Number	AC Volt. 0-300V. DC Amp. Type 65C5 0-5A, 0-10A, 0-50A, 0-10A, DC Volt 30V. All types £3.60 ea + p8p.75p.(£5.00 inc. VAT) except 0-50A DC, 0-100A DC. Price £6.00 + 75p.p8p.(£7.76 inc. VAT).	EPROM ERASU
www www	Italy Sig. C. Epis Etas-Kompass, S.p.a. –	tion of the price of a mac
WW WW Nature of Company/Business	Servizio Estero, Via Mantegna 6, FLUORESCENT TUBES	to include 12" 8 watt 25 leads. Neon indicetor, se cuit.
WW WW No. of employees at this establishment	20154 Milan – Telephone 347051 – Telex: 37342 Kompass 212 20 watts 6520. Post £1.25 (68.57 inc. VAT & Pape). (Presenstanderd bipin fittings). (Presenstanderd bipin fittings).	LESS CASE. Price: £13.60 Warning: Tube used in the Unit MUST be fitted in su
ww ww		Child widd't be litted in su
ww ww	6 in 4 watt 22-50. + 45p (E3.39 inc. VA1 p6p). Complete ballast unit for either 6V, 9V or 12V tube 230V AC op. 55.50	FROM STO
WW WW	(Japan) P212 Azabu Heights 1 5 10 BLACK LIGHT BUI BS	THAT DEF
VALID FOR SIX MONTHS ONLY	(Japan), 8212 Azabu Heights, 1-5-10 Roppongi, Minato-Ku, Tokyo 106– Telephone : (03) 585-0581 Self-ballasted Mercury UV. 175W Bulbs. Available for either B.C. or E.S. fitting. Price £11.79 incl. p&p and VAT. 400W UV LAMP AND BALLAST complete £38.00 post £3.50 (£47.73 inc. VAT & p&p.). 400W UV LAMP only £14.00 post £2.00 (£19.40 inc. VAT &	AC GEARED MOT
	400W UV LAMP AND BALLAST complete £38.00 post £3.50 (£47.73 inc. Telephone : (03) 585-0581 VAT & p&p). 400W UV LAMP only £14.00 post £2.00 (£18.40 inc. VAT & p&p).	DC MOTORS MICROSWITCHES
	Quiet smooth-running COOLING or EXTRACTOR	RELAYS
Postage Do not affix Postage Stamps if posted in	Quiet smooth-running COOLING or EXTRACTOR FAN, Size: 44%x434%x1 ½2. Supplied for 240V A.C. operation. Price 24.75 + £1 p&p (total incl. VAT 25.21)	REED SWITCHES SOLENOIDS A.C.
will be Gt Britain, Channel Islands, N Ireland		PROGRAMME TIN
paid by or the Isle of Man Licensee	United States of America Ray Barnes, Powerful multi-stage dynamically balanced, totally enclosed. 9" dia. Rotators. 3,500 rpm. 12" ID, Inite and outlet. 110V A.C. Price 220.00.	Phone
	*Business Press International Suitable transformer for 240V A.C. £5.00 + £3.00 pkp (total incl. VAI \$22.20)	Stockists for Finnigans
The second s	205 East 42nd Street,	VICET
	New York, NY 10017 - Telephone: Ample parking space (212) 689 5961 - Telex: 421710 Showroom open	N ROAD, CHISWI
	(212) 689 5961 – Telex: 421710 Mr. Jack Farley Jnr., The Farley Co., Monday-Friday	ACCOUNT CUSTO
	Suite 1548, 35 East Wacker Drive,	WW-005 FOR
BUSINESS REPLY SERVICE	Chicago, Illinois 60601 – Telephone :	WW UDION
Licence No 12045	(312) 6 3074 Mr. Victor A, Jauch,	
	Elmatex International	
WIRELESS WORLD	P.O. Box 34607,	
Reader Enquiry Service Oakfield House	Los Angeles Calif. 90034 U.S.A.	
Perrymount Road	Los Angeles Calif. 90034 U.S.A. Telephone: (213) 821 8581 Telex: 18 – 1059. THE ON	
Haywards Heath	Telex: 18 – 1059. Mr. Jack Mentel, The Farley Co., Suite 605,	
Sussex RH16 3DH England	Pages Building Clausiand Obio 1415	
Lugiana	Telephone · (216) 621 1919	4444
	Mr. Ray Rickles, Ray Rickles & Co.,	
	P.O. Box 2008, Miami Beach, Florida 33140 - Telephone (305) 532 7301 THERMOCOUPLE	10 11 12 13
	33140 – Telephone : (305) 532 7301 IHERMOCOUPLE Mr. Jim Parks, Ray Rickles & Co., SIMULATOR	
Wireless World Subscription Order Form Wireless World May 1983 WW 8365	3116 Maple Drive N.E., Atlanta, Georgia	
Wireless World Subscription Order Form Wireless World, May 1983 WW 8365	30305. Telephone : (404) 237 7432 STRAIN GAUGE	SEOX
IV subscription rates 1 LICA & Conside subscription rates	Mike Loughlin, Business Press International, MONITOR	TOR
UK subscription rates USA & Canada subscription rates	15055 Memorials, Ste 119, Houston, Texas	
1 year: £14.00 1 year: \$44.00	77079 – Telephone: (713) 783 8673	11 INPUTS
Overseas 1 year: £17.00		11 mpuls
	Auto range = Zero	
Please enter my subscription to Wireless World for 1 year	Canada Mr. Colin H. MacCulloch, Thermocouple	
	International Advertising Consultants Ltd., 915 Carlton Tower, 2 Carlton Street, Strain calculation	bes
l enclose remittance valuemade payable to	Toronto 2 Talanhono (416) 264 2269 Strain Calculation	
BUSINESS PRESS INTERNATIONAL Ltd.	Automatic recalibration	1 6
	Battery backup memory for vita	I functions
loma	N	
tonie	DECOY ROAD,	
Address		
*	*Also subscription agents Tel: (0903) 200	0/3
างเรื่องสารที่สารเรื่องการตูดก็สารเรื่องการรับสืบสุดสารการการการการการการที่สารแต่หน้ามีสู่อาจสารการการการการกา 	0	
	and the second se	WW - 056 F





VOLTMETER

VOLTAGE CALIBRATOR

MILLIVOLT SOURCE

TS = 3 OUTPUTS

By combining the power of a Z80 microprocessor, and sophisticated analogue circuitry, the MULTIMONITOR gives you all these features, making it the most effective test instrument yet. As well as the 41/2 Digit Local Display the Multimonitor carries

AND RS232 AS STANDARD IEEE - 488

Test Instruments

These instruments have all the features, accuracy and reliability you would expect from professional-quality equipment at less than you might expect them to cost

31/2-DIGITAL MULTIMETERS

Both these instruments have the following features: Only two input terminals, common to all functions.

- Overload protection, autozero, autopolarity, over-range and low
- battery indications. Basic 0.3% DCV accuracy.
- Supplied with test leads, spare fuse, 9V battery and operator's manual.

£85.95 incl.VAT

plus p&p at £1.00

DMM2500

(bench model) Push-button operation providing 24 ranges in 5 modes. ±2A A.C./D.C. +1000V A.C./D.C. 200Ω to $20M\Omega$ resistance Re-settable overload circuit breaker 2000 hours operation from 9V battery Size: 155 x 120 x 57mm

DMM2200B



Please allow up to 28 days for delivery. Official orders accepted from colleges, schools, companies, etc.

WW - 074 FOR FURTHER DETAILS

NEW! ICOM ICH2 SYNTHESIZED FM HANDPORTABLE The ICH2 is the first of a new breed of synthesized hand-held radio transceivers. Being synthesized, it requires no crystals to be set on to frequency. All that is required is to lift a recessed panel on the top of the set and cut the correct diodes to program the set to one or two channels, Duplex or simplex is obtained in the same way. This really is a boon to the busy dealer and convenient for the customer who wants those extra few sets "yesterdav' The ICH2 is very versatile, coming com-plete with a rechargeable ni-cad pack, small mains charger, rubber helical antenna, earphone and strong spring belt clip. Optional extras include: A speaker/ microphone, cigarette lighter plug 12V charging lead, 12V convertor to operate direct from the car supply, leather and leatherette cases, various different types of slide on/off battery packs both rechargeable and dry and a desk charger that fast charges some of the battery packs in 1 to 1½ hours. The battery packs slide on and off very easily, enabling a spare to be carried in your pocket and an exchange made in the field. Sizes are $6.5''H \times 2.6''W \times 1.4''D$, weighing 1.1lb. Power output is 1-3 watts and covers a frequency range of 164.975-174.975Mhz, duplex or simplex. Retail price is 269 pounds each plus VAT. We are also looking for dealers for gen-eral distribution. More details from Thanet Electronics 🚺 ICOM 143 Reculver Road, Herne Bay, Kent Tel: 02273 63859. Telex 965179 WW - 048 FOR FURTHER DETAILS **Constructor Series Speakers** KEF IT'S SO EASY Have fun, save money, building a Kef design with a Wilmslow Audio CS Total kit. No electronic or woodworking knowledge necessary and the end result is a proven topquality design that you'll be proud of Each kit contains all cabinet components, accurately machined for easy assembly, speaker drive units, crossovers, wadding, grille fabric, terminals, nuts, bolts, etc. The cabinets can be painted or stained or finished with iron-on veneer or self adhesive woodgrain vynil. Easy foolproof assembly instructions supplied. Set of constructor leaflets sent free on receipt of large S.A.E. £110 pr. inc. VAT, plus carr./ins. £ 5.50 Prices: CS1 (As 101) CS1A (simplified LS3/5A) £103 pr. inc. VAT, plus carr./ins. £ 5.50 £129 pr. inc. VAT, plus carr./ins. £10.00 CS3 (as 103.2) £192 pr. inc. VAT, plus carr./ins. £15.00 CS5 (as Carlton II) £250 pr. inc. VAT, plus carr./ins. £18.00 CS7 (as Cantata) **TLMSLOW** 8 2 0625 529599 The firm for Spe 35/39 Church Street, Wilmslow, Cheshire SK9 1AS Catalogue - £1.50 post free Lightning service on telephoned credit card orders! WW - 061 FOR FURTHER DETAILS



01-689 7702 - 01-689 6800 Telex 27924 WW - 073 FOR FURTHER DETAILS

MARK 1983 WITH GAPS IN CIRCUIT FILES WELL-PLUGGED

WIRELESS WORLD CIRCARDS last year benefited many 'new generation' readers who bought at 1976 bargain prices + 10% discount for 10 sets! Most sets are still available although companion volumes CIRCUIT DESIGNS 1, 2 and 3 are out of print (CIRCARDS sets 1 to 30).

> The Offer stands, so order now your sets of 127 x 204mm cards in plastic wallets. These unique circuit cards normally contain descriptions and performance data of 10 tested circuits, together with ideas for modifying them to suit special needs.

1 Basic Active filters 2 Switching Circuits, comparators and Schmitts (But these gaps cannot be filled) * 6 Constant current circuits 7 Power amplifiers 8 Astable circuits 9 Optoelectronics 10 Micro power circuits 11 Basic logic gates 12 Wideband amplifiers 13 Alarm circuits 14 Digital Counters 15 Pulse modulators 16 Current differencing amplifiers - signal processing 17 Current differencing amplifiers - signal generation 18 Current differencing amplifiers - measurement and detection 19 Monostable circuits 20 Transistor pairs 21 Voltage-to-frequency converters 22 Amplitude modulation and detection 23 Reference circuits 24 Voltage regulators 25 RC oscillators – 1 26 RC oscillators - 2 27 Linear cmos - 1 28 Linear cmos - 2 29 Analogue multipliers 30 Rms/log/power laws 31 Digital multipliers 32 Transistor arrays 33 Differential and bridge amplifiers 34 Analogue gate applications - 1 35 Analogue gate applications - 2.

*Photocopies only: 3 Waveform generators 4A.C. measurement 5 Audio circuits @ £3.20 each set,

Digital counters-2

(or T --) input of the next flip-flop. This gives a natural count of 2° where s is the number of stages, and 2^s is the number of states through which the counter progresses.

Clevest analitestem Range of R₄, R₄: 4,7k to 475:20 Frequency variation: 150 to 30kHz Range of C₇, C₄: 330 to 3300pF Prequency variation: 140 to 30kHz Increase turn-on spead with capacitors across relators R₄ and R₄ typically 3 to 20% of C₄: C₇.

Set 14: Digital counters-1

Creat med

main in it

To Electrical-Electronic Press General Sales Department Room 108 Quadrant House Sutton Surrey SM2 5AS

wireless world circard

Company Registered Number: 151537 (ENGLAND). Registered Office: Quadrant House, The Quadrant Sutton, Surrey SM2 5AS

Please send me the following sets of
Circards£2 each,
£18 for 10 post free.
Remittance enclosed payable
to BUSINESS PRESS INTERNATIONAL LIMITED
Name (Please print)
Address (Please print)
· · · · · · · · · · · · · · · · · · ·

	OPU	5 50	PPLIE	5
SCOOPASE PURCHASE		SCI	-	
SCOCHAZ				
PUH		514-8		
//	★ FD 650			
*	CASE TO			
A Specie	FAN AN			
price. Th	al Purchase ne drives ar	e manu	facture	d bv
		-	-	d
5¼	in. DISC D	DRIVES		
CAI	NNON S/S D/D	40-TRAC	K	-
Format	ted 175kByte	- ONLY £1	29.95	
Single d	5F D/S 80-TRA lensity 400k	double	density	
	800k ONLY £2			
	for use with		d other	N
Heading ★ Full wa	g micros			
★ Slimlin	e latest techn			Si
★ See	us at Midland -30 April – Sta	Compute	er Fair	m Ta
	ngley Hall, Bi			fu
		ur order t TE	LEPHO	NE: (
	techni	TE		NE: 0
pant	echni	TE C	THE POW	NE: 0
(pant POW	echni Erfet Ami	TE	THE POW SPECIAL	NE: 0 ww - 0 ERFET ISTS
pant POW MODEL	echni	TE DELIFIER I TYPICAL LO	THE POW SPECIAL	NE: 0 WW - 0 ERFET ISTS ES (one o
pant POW MODEL PFA 100 PFA 200 PFA 500	ERFET AMI POWER RANGE (Continuous RMS) 50W-150W 100W-300W 250W-600W	TE DLIFIER I TYPICAL LO 4Ω, 8Ω 2Ω, 4Ω, 8Ω	THE POW SPECIAL MODUL Ads Pric	NE: 0 WW - 07 ERFET ISTS LES 223.87 242.00
pant Pow Model PFA 100 PFA 200 PFA 500 PFA HV	ERFET AME POWER RANGE (Continuous RMS) 50W-150W 100W-300W	TE C PLIFIER I TYPICAL LO 4Ω, 8Ω 4Ω, 8Ω	THE POW SPECIAL MODUL Ads Pric	NE: 0 WW - 07 ERFET ISTS .ES .ES .ES .ES .23.87
pant POW MODEL PFA 100 PFA 200 PFA 500	ERFET AMI POWER RANGE (Continuous RMS) 50W-150W 100W-300W 200W-300W 200W-300W	TE C DLIFIER I TYPICAL LO 4Ω, 8Ω 4Ω,	THE POW SPECIAL MODUL ADS PRIC	NE: 0 WW - 07 ERFET ISTS ES (one of £17.35 £23.87 £42.00 £34.30
Pant POW MODEL PFA 100 PFA 200 PFA 500 PFA HV Key features: • RELIABLE • LINEAR	ERFET AME POWER RANGE (Continuous RIMS) 50W-150W 100W-300W 250W-600W 200W-300W 200W-300W	TE C	THE POW SPECIAL MODUL ADS PRIC Ω thermal run full power (mi	NE: 0 WW - 07 ERFET JSTS ES (one o £17.35 £22.87 £42.00 £34.30
PA 100 PFA 100 PFA 200 PFA 500 PFA 4V Key festures: • RELIABLE • LINEAR • FAST • QUIET	ERFET AMI ERFET AMI FOWER RANGE (Continuous RMS) 50W-150W 100W-300W 250W-600W 200W-300W 250W-600W 200W-300W - Powerfet fr secondary br - TID zero, IM down to 0.001 - Slew rate >3 - Signal to pois	TE C	THE POW SPECIAL MODUL ADS PRIC Ω thermal run full power (mi	NE: 0 WW - 07 ERFET JSTS ES (one o £17.35 £22.87 £42.00 £34.30
Pant POW MODEL PFA 100 PFA 200 PFA 500 PFA HV Kay features: • RELIABLE • LINEAR • FAST • QUIET • BRIDGEA • STABLE	E C C h ni ERFET AMI POWER RANGE (Continuous RMS) 50W-150W 100W-300W 250W-600W 200W-300W 200W-300W 200W-300W = - Powerfet fr secondary br - TID zero, IM down to 0.001 - Siew rate >3 - Signal to nois BLE = Without extra - Unconditiona	TE PLIFIER I TYPICAL LO $4\Omega, 8\Omega$ $4\Omega, 8\Omega, 2\Omega, 4\Omega, 8\Omega$ $4\Omega, 8\Omega, 16$ recedom from meakdown THD < 0.01% f 5%) 00//µS (45V/µS ty e ratio 120dB circuitry Ily	THE POW SPECIAL MODUL ADS PRIC Ω thermal run full power (mi /pical)	NE: 0 WW - 07 ERFET JSTS ES (one o £17.35 £23.87 £42.00 £34.30 haway al d-band Th
Pant Pow Model PFA 100 PFA 200 PFA 200 PFA 400 PFA 500 PFA 400 PFA 500 PFA 50 PFA 50 P	ERFET AME POWER RANGE (Continuous RMS) SOW-150W 100W-300W 250W-600W 200W-300W 250W-600W 200W-300W - Powerfet fr secondary br - TID zero, IM down to 0.001 - Siew rate >3 - Signal to nois BLE - Without extra - Signal to nois BLE - Without extra - 10 watts to 2 quantity	TE DIFIER L TYPICAL LO $4\Omega, 8\Omega$ $4\Omega, 8\Omega$ $2\Omega, 4\Omega, 8\Omega$ $4\Omega, 8\Omega$, 16 TYPICAL LO $4\Omega, 8\Omega$ $4\Omega, 8D$ $4\Omega, 8D$	THE POW SPECIAL MODUL ADS PRIC Ω thermal run will power (mi vpical) depending on	NE: 0 WW - 07 ERFET JSTS ES (one o £17.35 £22.87 £42.00 £34.30 raway a d-band Th
Pani POW MODEL PFA 100 PFA 200 PFA 200 PFA 400 PFA 500 PFA HV Key features: • RELIABLE • LINEAR • FAST • QUIET • FAST • QUIET • FAST • QUIET • STABLE • LOW COS As they stand th all foreseeable	ERFET AMI POWER RANGE (Continuous RMS) SOW-150W 100W-300W 250W-600W 200W-300W 250W-600W 200W-300W = Powerfet fi secondary br - TID zero, IM down to 0.001 - Siew rate >3 - Signal to nois BLE - Without extra - Unconditiona T - 10 wetts to 2 quantity ese modules suit most	TE C C C C C C C C C C C C C	THE POW SPECIAL MODUL ADS PRIC Ω thermal run full power (mi /pical) depending on aimed at di	NE: 0 WW - 07 ERFET JSTS ES (one of £17.35 £23.87 £42.00 £34.30 haway an d-band Th a model at s and satisfi
PA 100 PFA 100 PFA 200 PFA 500 PFA 500 PFA HV Kay fasturas: • RELIABLE • LINEAR • FAST • GUIET • BRIDGEA • STABLE • LOW COS As they stand th all foreseeable Where aspects or powerl low-c	ERFET AMI POWER RANGE (Continuous RMS) 50W-150W 100W-300W 250W-600W 200W-300W 250W-600W 200W-300W - TID zero, IM down to D.001 - Signal to nois BLE - Without extra - Unconditiona T - 10 watts to 2 quantity ese modules suit most audiophile requirement of performance fail to ost customising is ofter	TE C C C C C C C C C C C C C	THE POW SPECIAL MODUL ADS PRIC Ω thermal run will power (mi /pical) depending on aimed at di aguirements (e	NE: 0 WW - 07 ERFET JSTS ES (one o £17.35 £22.87 £42.00 £34.30 haway a d-band Th haway a d-band Th haway a d-band Th
PA 100 PFA 100 PFA 200 PFA 500 PFA 500 PFA HV Kay faaturas: • RELIABLE • LINEAR • FAST • DUIET • BRIDGEA • STABLE • LOW COS As they stand th all foreseeable Where aspects or power low-co boards can be pu	ERFET AME POWER RANGE (Continuous RMS) 50W-300W 250W-600W 200W-300W 250W-600W 200W-300W - TID zero, IM down to 2001 - Signal to nois BLE - Without extra - Unconditiona T - 10 watts to 2 quantity ese modules suit most audiophile requirement of performance fail to performance fail to post customising is other roduced.	TE C C C C C C C C C C C C C	THE POW SPECIAL MODUL ADS PRIC Ω Ω thermal run will power (mi rpical) depending on al applications aimed at di quirements (e Alternatively of	NE: 0 WW - 07 ERFET JSTS ES (one of £17.35 £22.87 £42.00 £34.30 haway an d-band Th haway an d-band Th
PA 100 PFA 100 PFA 200 PFA 200 PFA 500 PFA HV Kay features: • RELIABLE • LINEAR • FAST • DUIET • BRIDGEA • STABLE • LOW COS As they stand th all foreseeable Where aspects or power low-co boards can be put ALSO- PAN 20 - Ultra-Io	ERFET AME POWER RANGE (Continuous RMS) 50W-150W 10W-300W 250W-600W 200W-300W 250W-600W 200W-300W - TID zero, IM down to 2001 - Signal to nois BLE - Without extra - 10 watts to 2 quantity ese modules suit most audiophile requirement obst customising is ofter roduced.	TE C C C C C C C C C C C C C	THE POW SPECIAL MODUL ADS PRIC Ω Ω thermal run full power (mi rpical) depending on al applications aimed at di quirements (a Alternatively of	NE: 0 WW - 07 ERFET JSTS ES (one o £17.35 £42.00 £34.30 naway au d-band Th a model a s and satis gital audi p.g. in spei entirely ne
PD and PD and PD and PD and PFA 100 PFA 200 PFA 200 PFA 200 PFA 200 PFA 500 PFA 400 PFA 500 PFA 400 PFA 500 PFA 400 PFA 500 PFA 400 PFA 500 PFA 400 PFA 500 PFA 400 PFA 500 PFA 500	ERFET AME POWER RANGE (Continuous RMS) 50W-300W 250W-600W 200W-300W 250W-600W 200W-300W - TID zero, IM down to 2001 - Signal to nois BLE - Without extra - Unconditiona T - 10 watts to 2 quantity ese modules suit most audiophile requirement of performance fail to performance fail to post customising is other roduced.	TE C C C C C C C C C C C C C	THE POW SPECIAL MODUL ADS PRIC Ω thermal run will power (mi rpical) depending on ail applications aimed at di squirements (e Alternatively of d, £5.76 plus regulator	NE: 0 WW - 07 ERFET JSTS ES (one of £17.35 £42.00 13Way ar d-band Th a model ar s and satisfigital audit .9, in specentirely ne
PAN 20-Ultra-lo PAX 2/24-2-way THE HEAT EXCH	ECCANI ERFET AMS FOWER RANGE (Continuous RMS) 50W-150W 100W-300W 20W-300W 20W-300W 20W-300W - Powerfet fr secondary br - TiD zero, IM down to 0.001 - Slew rate >3 Signal to nois BLE - Without extra - Unconditiona T - 10 watts to 2 quantity ese modules suit most audiophile requirement of performance fail to ost customising is ofter roduced. w-noise/distortion, mo y active crossover boar ANGER-New, super- - X 4in. × 2/vin., £7.50	TE DIFFERICAL LO PLIFIER LO AQ, 8Q 4Q, 8Q	THE POW SPECIAL MODUL ADS PRIC Ω Ω thermal run will power (mi vpical) depending on al applications aimed at di popuirements (e Alternatively of d, £5.76 plus regulators (; handles 300	NE: 0 WW - 07 ERFET JSTS ES (one of £17.35 £22.87 £42.60 £34.30 raway ar d-band Th a model ar s and satis gital audio .g. in spece entirely ne s, £9.70 W or 1.2kt
PAN 20-Ultra-lo PAX 2/24-2-way THE HEAT EXCH	ERFET AMS POWER RANGE (Continuous RMS) SOW-150W 100W-300W 200W-300W 200W-300W 200W-300W 200W-300W - TiD zero, IM - Signal to nois SIEE - Without extra - Unconditiona T - 10 watts to 2 - Signal to nois signal to nois - Signal to nois - Sign	TE C C C C C C C C C C C C C	THE POW SPECIAL MODUL ADS PRIC Ω Ω thermal run will power (mi vpical) depending on aimed at dii quirements (e Atternatively of c, tes.76 plus regulator c, handles 300 ble from Pante	NE: 0 WW - 07 ERFET JSTS ES (one of £17.35 £22.87 £42.00 £34.30 naway an d-band Th n model an s and satis gital audit .g. in spee entirely ne s, £9.70 W or 1.2k webnic
PA 100 PFA 100 PFA 200 PFA 200 PFA 500 PFA 4V Key features: • RELIABLE • LINEAR • FAST • QUIET • BRIDGEA • BRIDGEA • STABLE • LOW COS As they stand th all foresseable Where aspects or power! low-co boards can be pi ALSO- PAN 20 - Ultra-lo PAN 20 - Ultra-l	ECC In I ERFET AMIE POWER RANGE (Continuous RMS) 50%-150% 100%-300% 250%-600% 200%-300W 250%-600% 200%-300W = Powerfet fr secondary br - TID zero, IM down to 0.001 - Silew rate >3 - Signal to noise BLE - Without extra - Signal to noise suitophile requirement of performance fail to not customising is ofter roduced. - Stew-noise/distortion, mo y active crossover boar ANGER-New, super-et- . × 4in. × 2/4in., £7.50 to fraction of the new - check (A.T.	TE PLIFIER I TYPICAL LO 4Ω, 8Ω 4Ω, 8Ω 2Ω, 4Ω, 8Ω 2Ω, 4Ω, 8Ω 2Ω, 4Ω, 8Ω 1Ω 2Ω, 4Ω, 8Ω 1Ω 2Ω 2Ω, 4Ω, 8Ω 1Ω 2Ω 2Ω, 4Ω, 8Ω 1Ω 2Ω 2Ω 2Ω 2Ω 2Ω 2Ω 2Ω 2Ω 2Ω 2	THE POW SPECIAL MODUL ADS PRIC Ω thermal run full power (mi /pical) depending on aimed at di aimed at di aimed at di aimed at di aimed at di Atternatively of Atternatively of Atternatively of the from Panto (hnicel Enquiri	NE: 0 WW - 07 WW - 07 ERFET JSTS ES (one of £17.35 £23.87 £42.00 £34.30 haway ar d-band Tr a model at s and satistic gital audic s, f9.70 W or 1.2kt wchaic Carriage 7
PAN 20-Ultra-lo PAX 2/24-2-way The HEAT EXCH When blown; 7in This is just Prices exclude W	ERFET AMI POWER RANGE (Continuous RMS) SOW-150W 100W-300W 250W-600W 200W-300W 250W-600W 200W-300W - TID zero, IM down to 0.001 - TID zero, IM down to 0.001 - Siew rate >3 - Signal to noise BLE - Without extra - Signal to noise - Si	TE C C C C C C C C C C C C C C C C C C C	THE POW SPECIAL MODUL ADS PRIC Ω thermal run ul power (mi /pical) depending on aimed at di aimed at di aimed at di aimed at di oquirements (e Alternatively of d, £5.76 plus regulator s; handles 300 ble from Panto	NE: 0 WW - 07 WW - 07 ERFET JSTS ES (one of £17.35 £23.87 £42.00 £34.30 haway ar d-band Tr a model at s and satistic gital audic s, f9.70 W or 1.2kt wchaic Carriage 7

WIRELESS WORLD MAY 1983

· · · · · · · · · · ·

www.americanradiohisto

PECIAL OFFERS DISCOUNTS **RIVE FORMATTED 600KBYTE £149** /E FORMATTED 1.2 MBYTE £199 WITH COSSOR POWER SUPPLY DLES-BRAND NEW-ONLY £99.95 nited quantity of these items at this remarkable ertec - are Shugart compatible and have a 90warranty. A DAISYWHEEL PRINTER **ONLY £499**

The TEC Starwriter FP1500-25 Serial Printer - Diablo type Print Mechanism - 25 C.P. Second

THE MAGIC BOARD


Add-on memory for your BBC MICRO

oly plug into a spare Eprom socket - fits inside your o. Gives up to 16k of additional ram – 64k of Eprom. Is the following 2716/2732/2764/6116/5516. Supplied with oftware instructions. **ONLY £29.95**

PRESS

itor £10, Drives and Case £7, Board free; and V.A.T. at 15% ES, 10 BECKENHAM GROVE, SHORTLANDS, KENT 464 5040 or 01-464 1598

OR FURTHER DETAILS





section is also responsible for the long-term mainten-

The work may occasionally involve travel with ENG teams to remote locations.

Previous maintenance experience with U-matic equipment and/or lightweight cameras is essential.

Generous pension scheme, free life assurance.

ance of our two camera OB unit.

Please telephone the Personnel Office on 01-637 3144 auoting reference number 303005. (2074)

The 1980s herald a new

era in personal communications development.

Course Series

0

We're determined Standard Telephones and Cables plc, Oakleigh Road South, New Southgate N11 1HB. Tel: 01-368 1234, ext. 2215. to turn state-of-the-art theory into world-class quality products. Join our team now!

Section Head

a demanding role for a mature and very determined professional to lead a design team creating our next generation of successful products. You'll need to be a senior electronic engineering professional who has progressed through to management via technical achievement.

Senior **Software Engineer**

to be closely involved in all aspects of new product

STC Telecommunications

WIRELESS WORLD MAY 1983

Minimum qualifications: MRGC and DTI

Apply, in the first instance, by telephone

to:- Dave Poynter, RFA Personnel

Office, (Radio), on 01-385 1244 ext. 3041.

Radar Maintenance Certificate.

ROYALFLEETAUXILIARY

ppointments

ELECTRONICS PROFESSIONALS

With a respected pedigree of world leadership in advanced communications, STC are breaking new ground in the exciting and fast expanding field of personal communications. Achievements in this high technology area have already earned recognition with the 1982 Design Council Award for the STC Radiopager - one of the smallest and most highly attractive pagers on the market. We are determined to build on this success by taking our micro engineering expertise through into a new era of personal communications.

To continue innovation in this challenging field, we intend to strengthen our successful team by appointing a select number of talented professionals.

Our salary package is first-class and is further enhanced by a full range of valuable benefits including life, health and pension schemes, and, where appropriate, generous assistance with relocation to our location on the fringe of London's northern green belt. Future career prospects are excellent with progression being on a 'dual ladder' basis, where both technical and management abilities achieve equal recognition.

So join the STC team and help lead our drive into a new era of personal communications technology. For more information, please write or better still telephone: Vaughan Hartridge,

development from planning through to realisation of software. A minimum of 5 years' experience with microprocessors and software engineering is essential.

Senior **Digital Engineer**

who must be capable of taking a lead responsibility for the hardware design of the digital section of our product range. A broad experience of digital circuit design including microprocessors is essential.

Appointments



TRAINEE BROADCAST

 \sim

Vacancies exist at ITN for Engineering Trainees which could provide the opportunity to start a career in Broadcast Television Engineering with ITV.

Firstly, a firm interest in persuing a career in the technical branch of broadcasting is necessary.

Then you should have completed or expect this year to complete, theoretical training in Electronic Engineering with a bias towards Television or Audio applications. Qualifications most suitable are T.E.C. Higher Technical Diploma, T.E.C. Higher Technical Certificate or the HND/HNC equivalent.

Initially, you would be involved in a familiarisation period by a rotational attachment to our four maintenance areas and the Projects Department. This lasts for up to 15 months.

After successful training you would be employed on the main-tenance or operation of a wide range of broadcast equipment in our Central London Studios near Oxford Circus, from which the ITN national news programmes are networked.

Successful applicants will join ITN in early September, 1983. Starting salaries would lie within the range of £5,642 (at 18) rising to £7,109 at age 20.

If you have the qualifications and the drive to work with us in a busy lively environment, then call us on 01-637 3144 or write to:

The Personnel Manager Independent Television News Limited **ITN House 48 Wells Street** London

W1P 4DE

for an application form quoting reference number 0476007.

BROADCAST ENGINEER

Required by the Broadcast Division of The Services Sound and Vision Corporation, who provide broadcast television and radio services to H.M. Forces and their dependants abroad.

Candidates (preferably aged 22-35) should be educated to HND/HNC standard in electrical or electronic engineering and have work experience in the broadcasting industry.

Their work (mostly overseas) includes the installation, opera-tion, repair and maintenance of the full range of professional radio studio equipment and MW and VHF broadcast transmitters

A tax free salary in the range of £7,914 to £9,994 is paid over-seas, plus generous tax-free overseas allowances and other fringe benefits. There are promotion prospects to higher grades, and opportunities for training and transfer to the Television Division.

Please apply in writing to:

Personnel Manager. The Services Sound and Vision Corporation **Chalfont Grove, Gerrards Cross Bucks SL9 8TN**

ADVANCED TELECOMMUNICATIONS:

careers with extensive scope at Cheltenham

Join the Government Communications Headquarters, one of Join the Government Communications Headquarters, one of the world's foremost centres for R & D and production in voice/data communications ranging from HF to satellite – and their security. Some of GCHQ's facilities are unique and there is substantial emphasis on creative solutions for solving com-plex communications problems using state-of-the-art techniques including computer/microprocessor applications. Cur-rent opportunities are for:

Telecommunication **Technical Officers**

Two levels of entry providing two salary scales: £5980-£8180 and £8065-£9085

Minimum qualifications are TEC/SCOTEC in Electronics/Tele-communications or a similar discipline or C & G Part II Tele-communications Technicians Certificate or Part I plus Maths B, communications Technicians Certificate or Part I plus Maths B, Telecommunications Principles B and either Radio Line Trans-mission B or Computers B or equivalent: ONC in Electrical, Electronics or Telecommunications Engineering or a CIE Part I Pass, or formal approved Service technical training. Addi-tionally, at least four years' (lower level) or seven years' (higher level) appropriate experience is essential in either radio communications or radar, data, computer or similar electronic systems. At the lower entry level first line technical/ supervisory control of technicians involves "hands-on" participation and may involve individual work of a highly technical nature. The higher level involves application of technical knowledge and experience to work planning including imple-mentation of medium to large scale projects.

Radio Technicians

£5232-£7450

111.4

-

60

(2054)

(2052)

To provide all aspects of technical support. Promotion pros-pects are good and linked with active encouragement to ac-quire further skills and experience. Minimum qualifications are a TEC Certificate in Telecommunications or equivalent

are a TEC Certificate in Telecommunications of equivalent plus two or more years' practical experience. Cheltenham, a handsome Regency town, is finely-endowed with cultural, sports and other facilities which are equally available in nearby Gloucester. Close to some of Britain's most magnificent countryside, the area also offers reasonably-priced housing. Relocation assistance may be

For further information and your application form, please

Recruitment Office GCHQ Oakley, Priors Road Cheltenham, Gloucestershire GL52 5AJ or phone 0242 21491, Ext. 2269.

CAPITAL APPOINTMENTS LTD THE UK'S NO. 1 ELECTRONICS AGENCY If you have HNC/TEC or higher qualifications and are looking for a job in design, test, customer service, technical sales or similar fields: Telephone now for our free lobs list We have vacancies in all areas of the UK

Salaries to £15.000 pa 01-637 5551 or 01-636 9659 (24 hours)

Or if you prefer send a FULL CV to: **CAPITAL APPOINTMENTS LTD** 29-30 WINDMILL STREET, LONDON W1P 1HG

RF Engineers & Senior Engineers

Our Client is an internationally successful Company that you'll both know and respect. A world-renowned force in advanced communications products, they have a track record of technological innovation and commercial success that is second to none.

The Company's achievements in the fast expanding personal communications market are considerable - and their product range continues to receive wide acclaim - both in the market and also within the industry. Now to maintain this momentum of success, they intend to lead the way in developing the next generation of advanced, high technology personal communications products.

They therefore wish to strengthen their highly talented. integrated design and development teams by appointing several key Engineers - at Senior and Middleweight levels.

The need is for experienced professionals to become immediately involved in projects which will fully exploit the latest state-of-the-art technology in the ever-advancing field of circuit integration. You will initiate designs for large sections of a major project workload - and when you are ready for more responsibility, there are opportunities in both

In the race to develop the next generation of personal communications products... MOXON ...Join the DOLPHIN Company that will win! & KERBY LTD

Royal Marsden Hospital, Fullham Road, London SW3 **Medical Physics Technician** MPT2

required in the Physics and Radiotherapy Departments. The appointed person will be responsible for the supervision of a pleasantly situated, well-equipped electronics workshop and the maintenance and service of an interesting variety of radiotherapy equipment.

The Department has 3 cobalt treatment machines, 150kv and 300ky X-ray units, a Philips 10my linear accelerator and a simulator. Current developments include the installation of a Philips 5mv linear accelerator and caesium Selectron unit.

Applicants should hold ONC, HNC or similar qualification in electrical engineering or (preferably) in electronics, and have relevant technical experience particularly with Philips linear accelerators. To be appointed on to the MPT2 scale applicants should have served at least 2 years as MPT3 or equivalent. Salary scale from 1st April 1983 £8,383-£10,209 per annum,

Application form and job description available from the Personnel Department, Royal Marsden Hospital, at the above address. Tel: 01-352 8171 Ext. 446/447. (2053)

WIRELESS WORLD MAY 1983

(291)

Appointments

project and man-management.

To be considered, you must have an HND/Degree in electronics together with between 2-7 years' experience in analogue circuit VHF/UHF design and application. A background in mobile, military or airborne radio would be an advantage - but most importantly, you must demonstrate the ability to liaise with related engineering disciplines. manufacturing and marketing.

We recognise that we are looking for a "rare breed" of Engineer - and the remuneration package will reflect the importance of your role. Initial salaries will be highly attractive and individually negotiable, further enhanced by a full range of benefits. As far as the future is concerned, there are opportunities for very positive career progression within this successful and dynamic organisation.

Find out the full story about the Company of the future in RF technology. Please telephone Kevin Long on 01-636 5538 in complete confidence or write with a c.v. to him at: Moxon Dolphin & Kerby Ltd., 178-202 Great Portland Street, London W1N 5TB, guoting ref: KL/980/W.

VIDEO ENGINEERS Rediffusion Consumer Manufacturing Ltd is seeking intermediate and senior video engin-eers with OND, HND or similar qualifications, together with a knowledge of analogue and digital circuits, to join a small team working on a wide variety of projects associated with video cassette recorders, video cameras, disc players, colour TV receivers and monitors. In addition to analysis of performance and long term reliability factors, assessment reporting is an important part of the team's function and the ability to express oneself verbally and in writing is essential Our laboratories are situated at Chessington within easy commuting distance of the Surrey countryside Attractive salaries and the usual big company benefits are offered to suitably qualified and experienced engineers. If you believe you can make an effective contribution to our future video projects please write to or phone: Mr Harry Brearley Rediffusion Consumer Manufacturing Ltd. Fullers Way South Chessington, Surrey KT9 1HJ Telephone: 01-397 5411 REDIFFUSION (2070)

(2084

Appointments

Civil Aviation Gollege (Gulf States) Doha, Qatar

requires for September 1983:

INSTRUCTOR **AVIATION ELECTRONICS**

University Degree and Professional qualifications in Aviation Electronics, qualified and experienced in installation and maintenance of Modern Radio Systems Must have minimum ten years' experience with three years' instructional experience at an ICAO recognised Training Centre.

Salary and Allowances up to US\$3400 per month

Applications to:

The Principal **Civil Aviation College (Gulf States)** P.O. Box 4050 Doha State of Qatar



Botswana

Assistant Force Communications Officer

Up to £16,470 p.a. substantially tax-free A challenging post with the Police in a democratic, multi-racial developing country in southern Africa.

Candidates, preferably aged between 30 and 45, must possess City and Guilds Part II or equivalent and have at least five years' experience in police or armed forces communications with HF, SSB and VHF (FM) communications equipment.

Duties include the maintenance, installation and fitting of communications equipment and the training of junior technicians for C&G examinations.

Benefits include free passages, generous paid leave, children's holiday visit passages and education allowances. Basic salary attracts 25% tax-free gratuity on completion of three year contract.

For further details and application form ring Linda Mitchell on 01-222 7730 extension 3714 or write quoting YX/1013/WW.

Crown Agents

The Crown Agents for Oversea Governments & Administrations, Recruitment Division, 4 Millbank, London SWIP 3JD

THIS IS ENGINEERING PAR EXCELLENCE

UNIVERSITY OF ABERDEEN

Department of Bio-Medical

Physics and Bio-Engineering

ELECTRONIC

OFFICER

required for well-equipped Electronics Sec-tion (staff 15) of internationally known De-partment to be associated with design, ser-vicing and maintenance of modern medical electronic equipment in hospitals and laboratories. The Officer will be expected to wide toerhoise and hen actively research

addreadness ins binter win de expecter to guide technicians and help actively research in bio-medical applications of electronics. Additional experience desired in one or more relevant areas of instrumentation — eg vacuum, lasers, high voltage, high fre-

Salary within the Grade 1A scale for Other Related Staff (£6,375-£11,105 per annum) with appropriate placing.

Further particulars and application forms from The Secretary, The University, Aber-deen, with whom applications (two copies) should be lodged by 10 May, 1983.

Manor Studios

Require a full-time

MAINTENANCE ENGINEER

Based in Oxfordshire, duties will include work at the Manor

Studio and on location with

the mobile. For details please

ring:

PAUL WARD - 08675 77551

(2072)

An opinion of our client company shared by the highest in the land – yes, a Queen's Award winner 1982

DESIGN ENGINEERS

are required to augment this exceptionally talented team who have achieved the following:


Launched a video graphic product for broadcast TV in 1978 which still has no rival in the British or European television industry. Not surprising - modern bit slice technology designed for maximum reliability, rugged environment and artistic appearance.

Designed a second generation product which has burgeoned into a whole family of new products including devices for graphic animation. Teletext peripherals, encoding and data logging products for future TV applications

Have the next generation of products in the pipeline confidential of course - however, one look around the laboratory and you can bet they will be one of the first into 32 bit micros and mega-byte rams.

Created an extremely pleasant working environment and attractive financial package for their staff. Salary is above average, also BUPA, life assurance and subsidised canteen.

Graduates with relevant experience, don't sit around, ring or send your C.V. to their chosen agents.



Tempo House, 15 Falcon Road, Battersea, London SW11 2PJ Telephone: 01-223 7662 or 228 6294 (2061)

BORED?

Then change your job!

1) Test Equipment Controller Plan and procure test equipment and control team of test equipment engineers. To £12,670

2) Maintenance Engineer Start an in-house test of communications equipment — then move to field service when fully conversant. To £8,000 + car - London.

3) Service Engineer Analogue and digital detection and alarm systems. Middx-Essex – to £8,000.

-systems. Middx-Essex - to £8,000. 4) Test Engineer In-house work on modems and data commu-nications systems. To £7,500 - Bucks. 5) Service Personnel (RAF, RN, Army) We have many clients interested in employing ex-service fitters and technicians at sites throughout the UK. Phone for details. 6) £500 per week

We are paying very high rates for contract design and test engineers who have a back-ground in RF, MICROWAVE, DIGITAL, ANAL-DIGUE or SOFTWARE, at sites throughout the

Hundreds of other Electronic and Computer Vacancies to £12,500

Phone or write: Roger Howard, C.Eng.M.I.E.E., M.I.E.R. Roger Howard, C.Eng.M.I.E.E., M.I.E.N.E. CLIVEDEN CONSULTANTS 87 St. Leonard's Road, Windsor, Berks. Windsor (07535) 58022 (5 lines) (1646)

CLIVEDEN

UNIVERSITY OF YORK

Department of Electronics

Applications are invited for the post of

Senior Technician (GRADE 5)

in the central workshop of the new Department of Electronics. The workshop staff are responsible for the maintenance of electronic instruments and for the development and con-struction of electronic equipment for teaching and research purposes.

Applicants are expected to have an appropriate qualification and consid-erable experience of electronic engi-neering, preferably including compu-ters. The salary scale is currently £6,009-£7,016 p.a.

Applications giving full details of age, education and experience, together with the names and addresses of two referees, should be sent to Mr D. Rymer, Assistant Bursar, University of York, York YO1 5DD by Tuesday, May 3, 1983.

Hospital Medical Equipment Technicians C. £15,400* Tax Free + substantial benefits in Saudia Arabia

As a leading international healthcare company, staffing and managing several hospital projects in the Middle East, the efficient maintenance of medical equipment is a vital part of our operation. Consequently we are seeking additional male technicians with the following experience to join us at one of these hospitals in the Kingdom of Saudi Arabia.

You must hold an HNC in Medical Electronics or Electronic Engineering and have at least 3 years' post qualification experience of hospital medical equipment including microprocessor controlled patient monitoring or X-ray equipment. The substantial tax free salary offered (*paid in US dollars and converted in this instance at a rate of US\$ $1.55 = \pounds 1.00$) is supported by the wide range of benefits

outlined below:

* Choice of 1 or 2 year contracts * 7 weeks holiday * Mid-year holiday allowance * Return air fare * Comprehensive insurance cover * Free local transport * End-of-contract bonus * Storage allowance * Free recreation facilities * Free, furnished, fully-equipped. air-conditioned accommodation.

You'll be ideally placed to make the most of your holidays, travelling even further afield-to Nairobi, Singapore, Hong Kong or Bangkok for example.

If you hold a UK or Irish passport and are interested in a 1 or 2 year renewable, single status contract, phone Irene Cooper or Michelle Chudley on 01-434 1081 reversing the charges and quoting ref: E360. Alternatively, write to Whittaker Life Sciences Limited, Freepost 35, London W1E 5QZ.

(2075 INNER LONDON EDUCATION AUTHORITY Learning Resources Branch Television Centre Thackeray Road Battersea SW8 3TB

ENGINEER - ELECTRONIC MAINTENANCE Salary range: (ST2) £7,035 to £7,974 plus £1,284 London Weighting

The ILEA's Television Centre produces a wide range of educational programmes on video and audio cassettes.

The Maintenance section numbers four persons and a vacancy has arisen for an engineer with a sound knowledge of the principles of colour television, and preferably a working experience of maintaining broadcast type TV equipment. Applicants must wish to specialise on the video side (cameras, vision mixers, telecine, etc.), and will receive appropriate training.

An engineering degree, TEC or other equivalent qualifications are desirable.

Application forms from the Education Officer (EO/Estab. 1B), Room 365, The County Hall, London SE1 7PB. Please enclose a stamped and addressed foolscap envelope. Completed forms to be returned by May 4, 1983

ILEA is an equal opportunities employer.

WIRELESS WORLD MAY 1983 WIRELESS WORLD MAY 1983

Appointments

The Whittaker Benefits Package -



(2093)

RADIO ENGINEER

To work as a technical adviser with a Latin American organisation for ation by radio, with 40 affiliated radio stations in 17 count

The engineer will initially be based in Quito, Ecuador and will later travel to radio stations in other countries. The job consists of planning and running training courses for local technicians in maintenance of mainly small, short and medium wave transmitters, aerials and studios.

Applicants should have radio engineering experience, gained in a broadcasting environment: the post will demand skills in training people with non-technical backgrounds and in planning and improvising equipment. Spanish speakers especially welcome, but language training can be provided

The post is initially for three years on a basic salary. Because of extensive travel, it is unlikely to suit applicants with families. ClIR will provide orientation and language training, insurance, air-fares and various allow ances

For a job description and application form, please send a brief cv to CIIR Overseas Programme, 22 Coleman Fields, London N1 7AF, quoting ref WW/1

(2087

Appointments

TRAINEE ASSISTANT PICTURE EDITORS **Television News**

Assistant Picture Editors will work with film and ENG on all programmes produced by Television News. Trainee Assistant Picture Editors will be given a comprehensive training to enable them to progress to Assistant Picture Editors and eventually to compete for posts as Picture Editors. Most duties involve shift working, including nights.

Candidates with an Arts or Engineering based background and at least 'O' level standard in Maths, English and a Science subject, preferably Physics, will be considered and they will be required to demonstrate an ability and potential to undertake the necessary technical training. Higher qualifications in either Arts or Science subjects would be an advantage. Candidates should be able to work under pressure, react quickly to changing circumstances and have normal hearing and colour vision, with an informed and lively interest in News and Current Affairs.

Initial salary will be £6734 which includes a continuing shift allowance. (General salary review due in April). Based West London. Relocation expenses considered.

Contact us immediately for application form (quote ref. 1283/WW and enclose s.a.e.): BBC Appointments, London, W1A 1AA. Tel. 01-580 4468 Ext. 4619.

We are an Equal Opportunities employer

BBGtv

A NUMBER OF THINGS YOU SHOULD KNOW ABOUT COMMUNICATIONS TECHNOLOGY

Those 'things you should know' are the opportunities available to people with experience in high technology areas of the communications industry. Below are a sample. Telephone Paul Hecquet on Lewes (07916) 71271 to discuss these and many more.

Video (Image Processing) Design Enginee	r c£15,000	Home Counties
Experience in fields such as slowscan wou	ld be desirable. Ref: 3/80.	
RF Senior Development Engineer	c£11,000	West Country
Design and Development on advanced ra nents. Ref: 4/13.	nge of signal processing (High f	requency) compo-
Cabel TV Systems Engineer	c£16,000+	Home Counties
To work on cable TV proposals involving t	otal systems (turnkey) design. Re	f: 5/79.
RF Circuit Design c	£9,000	Home Counties
Design and Development RF circuitry for c	ommercial mobile radio systems	. Ref: 3/28.
RF/ATE Group Manager		c £20,000
Responsible for Design/Development and	manufacture of RF/ATE. Ref: 6/4	18. (2079)
▲ The Electron	nics	
Recruitment	Company	
Temple House		
25/26 High Street, Lewes	i 1.	*

East Sussex BN7 2LU

Tel: Lewes (07916) 71271

SOUTHERN DERBYSHIRE HEALTH AUTHORITY **Telecommunications** MANOR HOSPITAL, UTTOXETER ROAD DERBY DE3 3NB **Technicians ENGINEERING ELECTRONICS TECHNICIAN III** Up to £9403 o carry out maintenance, repair and nodification of electronic equipmem ised in medical and engineering appli-ations. The successful applicant will be The posts available are varied, but broadly they fall into 2 groups at used in medical and engineering appli cations. The successful applicant will be expected to undertake necessary training to enable him/her to maintain medical gas oquipment. A current driv ing licence and possession of a car are 3 different locations HANSLOPE PARK (MILTON KEYNES) and CENTRAL LONDON g incence and possession of a car are ssential. Applicants should be qualifier o O.N.C. or equivalent standard and ave at least three years' experience in a milar position of responsibility. for installation, maintenance and other work associated with HF communications equipment, VHF, UHF and microwave links and Application form and further detail. from: Mr. D. Hargreaves, Assistant District Works Officer (Engineering). Ref. No. 895). associated test equipment; teleprinters, telephone subscribers' apparatus, PMBXs, PAXs, PABXs and ancillary equipment including that using analogue and digital techniques and voice frequency telegraph (2057) **CROWBOROUGH, SUSSEX** for maintenance and operation of high power, medium and short wave broadcasting transmitters and associated equipment. Applicants should normally have 4 years' relevant experience, and **Filter Engineer** must hold one or more of the following: An opportunity has arisen for a profes-sional filter engineer experienced in the specification and design of complex passive filters. Experience in active and SAW filters or other areas of electronics would be advantageous. This is a permanent, senior position in an ex-panding company ★ ONC in Engineering (with pass in Electrical Engineering 'A') ★ ONC in Applied Physics ★ TEC/SCOTEC certificate ★ City & Guilds Telecommunications Technicians Certificate Part II (Course No. 271) or Part I plus Maths 'B', Telecommunications Principles 'B' and one other subject. a pass in the Council of Engineering Institutions Part I examina-Apply to: WIRELESS WORLD BOX NO. 2077 an equivalent or higher relevant qualification. for further details Ex-Service personnel who have had suitable training and at least 3 (2077) years' appropriate service (as Staff Sergeant or equivalent) will also be considered. Salary: £5983-£8183; London £1220 more. Starting salary may be above minimum for those with additional relevant experience. Broadcast/ Promotion prospects are good. Relocation assistance may be available. **Data Comms** For an application form (to be returned by 19 May) write to: Foreign Engineers & Commonwealth Office, Hanslope Park, Hanslope, Milton Keynes MK19 7BH, or telephone Milton Keynes (0908) 510444 Ext. 232. HNC standard for both perma-nent and contract positions. Please quote reference YHU/TT2/83. Foreign & Commonwealth Office Tel. Camberley 0276 62466 Jenrick (agy) (2083) LOGEX **ELECTRONICS Telecommunications** RECRUITMENT ecialists in Field & Customer Engineering appoin ints, all locations and disciplines. Engineer Logex House, Burleigh, Stroud Gloucestershire GL5 2PW 0453 883264 & 01-290 0267 (24 hours) £9,504-£10.071 The responsibilities will cover the design, construction and installation of purpose-built telecommunications equipment and modifications to installed equipment subject to CAA approval. The successful applicant will also be required to assist other members of the Telecommunications Section in **G** Services

communications Department. Applicants should be educated to at least HNC or equivalent in Electronics and have a minimum of five years' practical experience in fields including RF, AF and Digital Techniques.

_uton

Airport

the maintenance and repair of equipment within the Tele-

Generous relocation expenses are payable in appropriate cases and temporary housing accommodation may be available.

Application forms, returnable by May 6th, 1983, may be obtained from the Personnel Department, Town Hall, Luton LU1 2BQ. Tel: Luton 31291 ext 2300 (2090)

WIRELESS WORLD MAY 1983 WIRELESS WORLD, MAY 1983 rica

The Professional CV people

We prepare top-quality résumés at a price you can afford

For further information write/phone: V Services, 10 Wilton Road, Hitchin Herts SG5 1SS.Tel: Hitchin (0462) 31836

R & D OPPORTUNITIES. Senior level vacan cies for Communications Hardware and Software Engineers, based in West Sussex. Competitive salaries offered. Please ring David Bird at Redif-fusion Radio Systems on 01-874 7281. (1162

★ Quick ★ Efficient ★ Confidential

SITUATIONS VACANT

Classified



Classified

SITUATIONS VACANT

BROADCAST ENGINEER

REQUIRED FOR VIDEO FACILITIES COMPANY

to service and maintain Sony 330 cameras, Sony and Ampex one inch "C" format recorders, colour monitors and a large range of broadcast ancillary equipment. Due to the nature of the business, the pace is fast, but the work is interesting and the people friendly.

The applicant will need to be educated to HND, HNC or higher tech level. Salary is in accordance with ACTT rates.

Please apply in the first instance to:

R. G. Gold, Managing Director, Samuelson Video Limited, 303 Cricklewood Broadway, London NW2 6PQ. 01-452 8090.



British subsidiary of French X-Ray Company requires service and installation engineers to work on modern X-ray equipment in National Health and Private Hospitals.

The work involves an unusual blend of high-voltage plus anal-ogue and digital technologies. Successful candidates will be qualified to BSc or HND level, be practically minded and have the initiative to cope with problem solving in the field.

Company car provided, salary negotiable, expenses paid. Please write, enclosing CV for interview to M W Ridgeon, Asst. Service Manager, 01-572 1431.



94 Alfriston Gardens nolling, Southampton SO2 8FU Telephone: (0703) 431 323

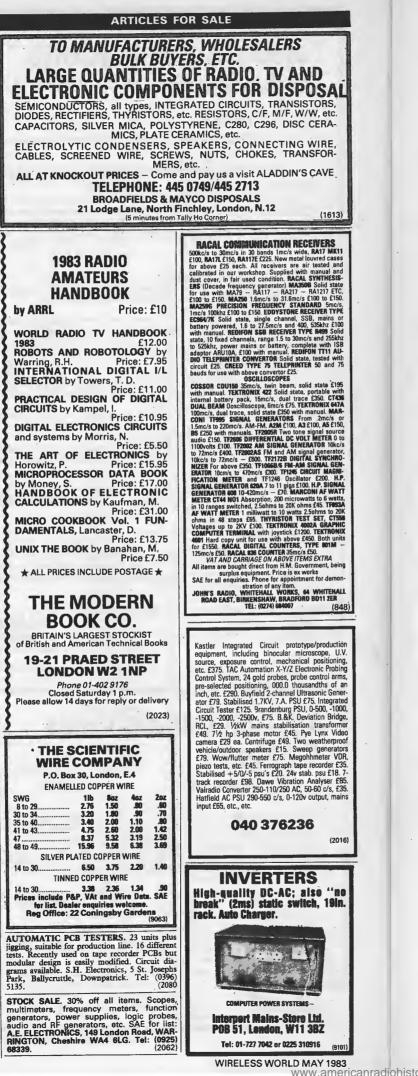
0274 684007 **84 Whitehall Road Fast Rickenshaw** Bradford BD11 2ER (2049)

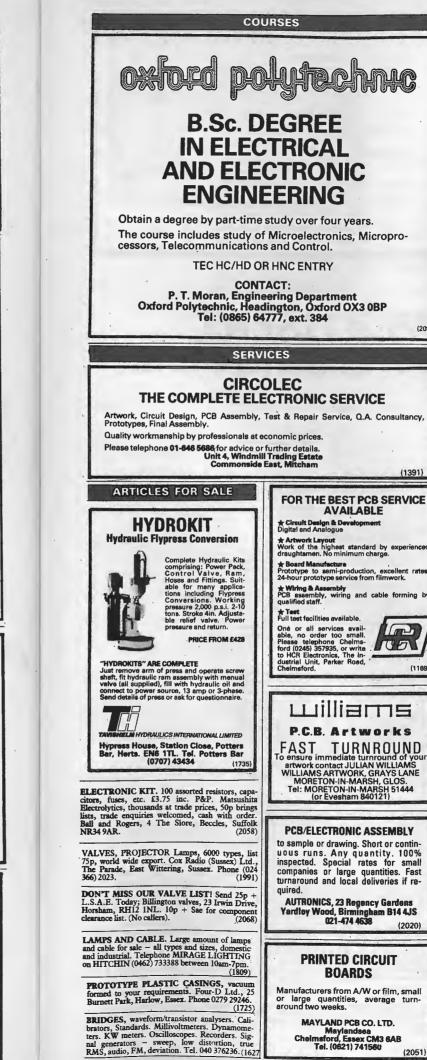
(2076)

(2092)

WANTED: Design and possible manufacture TURN YOUR SURPLUS Capacitors, Tran-sistors, etc., into cash. Contact COLES. HARDING & CO., 103 South Brink, Wisbech, Cambs. 0945 584188. Immediate settlement. We also welcome the opportunity to quote for com-plete factory clearance. (9509 WANTED: Design and possible maintaine of complete unit for transmitting a narrow beam of Microwave in the low Gigahertz range. Also com-plete unit for transmitting high-power 25kHz Ultrasound. Write for further information to Bur-rabella Py. Ltd., 5 Moon Street, East Burwood, Victoria 3151, Australia. (2082







WIRELESS WORLD MAY 1983

(2051)

Classified TENDERS **County Surveyor's** Milton Keynes Link Road Southern **Provision of a Site Radio Telephone System** Applications are invited from companies wishing to be considered for the supply and maintenance of a site radio telephone system on the basis of a medium-term hire contract. The equipment is to be used for a period of approximately fifteen months on the abovementioned contract. (2086) Companies wishing to be considered should apply to: The County Surveyor, County Hall, Cauldwell Street, Bedford MK43 9AP. Telephone: Bedford (STD 0234) 63222 Extension 8. Iummentani (2091) COUNTY COUNCIL ARTICLES WANTED WANTED WANTED Scrap and re-usable mainframe Test equipment, receivers computer and industrial electronic valves, transmitters, compoequipment. nents, cable and electronic E.M.A. Telecommunications Engi-neers, Orford, Woodbridge, Suf-folk. Tel. 039-45 328. scrap, and quantity. Prompt service and cash. Member of A.R.R.A (1720) **M&BRADIO** CAPACITY AVAILABLE 86 Bishopsgate Street Leeds LS1 4BB 0532 35649 **TW ELECTRONICS LTD** THE PCB ASSEMBLERS More and more companies are investi gating the advantages of using a profes sional subcontractor. Such an undertak ing requires certain assurences. WANTED Redundant/surplus electronic compo-nents and equipment. Telephone and TW are able to satisfy all of them computer spares. quality, competitive pricing, firm delive and close co-operation with the cus Prompt service and payment. J. B. PATTRICK Assembled boards at 100% inspected before flow soldering and reinspected after automatic cropping and cleaning. (Electronics) 191/193 London Road Romford, Essex Romford 44473 Every batch of completed boards is is sued with a signed cartificate of confor-mity and quality – our final assurance. (1979) SERVICES For further details, contact us at our new DESIGN SERVICES. Electronic design de-velopment and production service available for digital and analogue instruments. RF Transmit-ters and receivers, telemetery and control systems. 20 years' experience. R.C.S. Electronics, Wolsey Road, Ashford, Middlesex. Phone Mr Falkner 53661. (8341 Blenheim Industrial Park Bury St. Edmunds Suffolk IP33 3UT Telephone: 0284 3931 (1466) Falkner 53661. TURN YOUR SURPLUS Capacitors, transistors, etc, into cash. Contact COLES-HAR-DING & Co., 103 South Brink, Wisbech, Cambs. 0945-4188. Immediate settlement. We also wel-come the opportunity to quote for complete fac-tory clearance. ELECTRONIC DESIGN SERVICE. Immediate capacity available for circuit design and de-velopment work, PC artwork, etc. Small batch and prototype production welcome. – E.P.D.S. Ltd., 1A Eva Road, Gillingham, Kent. Tel: Med-way (0634) 577854. (9667 Way (0054) 577.534. (9067) BATCH PRODUCTION wiring and assembly to sample or drawings. McDeane Electricals Ltd, 19b Station Parade, Ealing Common, London W5. Tel: 01-992 8976. (169 SMALL BATCH PCBs produced from your art work. Also DIALS, PANELS, LABELS. Cam-era work undertaken. FAST TURNAROUND. Details: Winston Promotions, 9 Hatton Place, London ECIN 8RU. Tel. 01-405 4123/0960. (9794) BATCH PRODUCTION PC assembly to sample or drawings, any quantity. Stagecraft (Electron-ics) Ltd, Unit 7, Carew Street Industrial Estate, Camberwell SE5 9DF. Tel: 01-737 1422. (1942) DESIGN AND DEVELOPMENT. ANAL-OGUE, DIGITAL, RF AND MICROWAVE CIRCUIT AND SYSTEM DESIGN. Also PCB BATCH PRODUCTION PC assembly to sample design, mechanical design and prototype/small batch production. – Adeamore Limited, 27 Longshot Estate, Bracknell, Berks. Tel: Bracknell (0344) 52023. (656) or drawings, any quantity. Stagecraft (Electronics Ltd, 3, Churchfield Rd, Acton W3 6BH. Tel: (01 993 3660. (2059



WW - 031 FOR FURTHER DETAILS

INDEX TO ADVERTISERS

Appointments Vacant Advertisements appear on pages 102-111

PAGE	PAGE	. PAGE
	Galatrek International	Pantechnic
coustical Mfg. Co. LtdCover iii	Galatrek International	PM Components
mbit International 07	Global Specialities Corp (UK) Lu	P&R Computer Shop
alome Associates	G.P. Industrial Electronics Ltd	r art comparer onep (institution
mon Electronics Ltd.		
udio Electronics 20		Radford Audio Ltd
vel Lindberg (Cotswold Electronics) 25	24	Radio Component Specialists 81
Ver Lindoers (Constront Incon one) the	Happy Memories	Ralfe, P. F. Electronics
	Harris Electropics (London)	Research Communications
	Harrison Broc Electronic Distributors	RST Valves
5 D Thursday 1 1 1 1 1 1 2 2 2	Hart Electronic Kite I td	Kol valves
amber, B. Electronics	Unmmings Electronics and Microcomputers	
arrie Electronics Ltd		Sagin, M. R
lack Star Ltd	House of Instruments Ltd	Sandwell Plant Ltd
roadfields & Mayco Disposals	House of this uniteries Field	Sandwell Plant Ltd.
		Scenic Sounds Equipment Ltd
		Sche Tronics Ltd
	ILP Electronics Ltd	Service Trading Co. Ltd
mbridge Kits	ILP Electronics Ltd.	Sifam Ltd
moton Flootronics Itd	Integrex Ltd	South Midland Communications Ltd.
IT Microsystems I to	Interface Quartz Devices Ltd	Sowter, E. A. Ltd
IL Microsystems Ltd	s 5	Special Products (Distributors) Ltd.
(CD) lives (Electronics) I td 14	3	Stewart of Reading
lef Products (Electronics) Ltd		Stratford Auctions
omputer Trade Show	Keithley Instuments Ltd9	Surrey Electronics Ltd
ontrol Universal I.I.		Surrey Electronics Ltd.
moon Flektrik		
rotech Instruments Ltd		
	Langrex Supplies Ltd	Technomatic Ltd
AND ADDRESS OF A DAMAGE AND ADDRESS OF A DAMAGE AND ADDRESS AD	Langues Supplies Liu	Thandor Electronics
		Thanet Flectronics
Danavox (Gt. Britain)		Theatre Projects
Janavox (UL Dritali)	11	Thurlby Electronics (Reltech)
Digithurst Ltd	Magenta Electronics	Timebase I td
Display Electronics	Manners, K. T. Design Ltd	T.O. Supplies (Export) Ltd.
	Maplin Electronic Supplies Ltd Cover iv	Turnkey 1
	Midwich Computer Co. Ltd 15	I ullikey
Easibind Ltd		
Electrical Review Shock Cards		Valradio Ltd 1
Electronic Brokers I td	NT 1.7	Vigilant Communications Ltd.
Electronic Equipment Co.	Nicolet Instruments Ltd	
T F International	Nova Products (APB Ltd.)	
Essex Electronics Centre		Watford Electronics
2000A LIGHT OHIGO CONTRO CONTRO CONTROL CONTRO		White House Electronics
	1. A	Wilmslow Audio
	Olson Electronics Ltd	Willinslow Audio
Farnell InstrumentsCover ii	Onue Supplies	Wireless World Circards
Fylde Electronics Laboratories Ltd	Orion Scientific Products Ltd	Wireless World Competition
ryide Electronics Laboratories Eld.		
OVERSEAS ADVERTISEMENT AGENTS	Jepan: Mr. Inatsuki, Trade Media – IBPA (Japan), B.212.	Jack Mantel, The Farley Co., Suite 650, Ranna Buildi Claveland, Ohio 4415 – Telephone (216) 621 1919.
France & Belglum: Norbert Hellin, 50 Rue de Chemin Veat, F-9100, Boulogne, Paris.	Azabu Heights, 1-5-10 Roppongi, Minato-ku, Tokyo 106. Telephone: (03) 585 0581.	Ray Rickles, Ray Rickles & Co., P.O. Box 2028, Miami Beau Florida 33140 – Telephone (305) 532 7301. Tim Parks Ray Rickles & Co., 3116 Maple Drive N.
Hungary: Ms Edit, Bajusz, Hungexpo Advertising Agency, Budapest XIV, Varosliget. Telephone: 225 008 - Telex: Budapest 22-4525	United States of America: Ray Barnes, Business Press Inter- national Ltd, 205 East 42nd Street, New York, NY 10017 – Telephone (212) 867-2080 – Telex: 238327.	Atlanta, Georgia 30305. Telephone (404) 237 7432. Mike Loughlin Business Press International, 1505 Memorial Ste 119, <i>Houston</i> , Texas 77079 – Telephone (71 783 8673.
INTFOIRE	Jack Farley Jnr., The Farley Co., Suite 1584, 35 East Walker Drive Chicage Illiancis 60601 - Telephone (312) 63074.	Canada: Colin H. MacCulloch, International Advertisi

Italy: Sig C. Epis, Etas-Kompass, S.p.a. – Servizio Estero, Via Mantegna 6, 20154 Milan. Telephone: 347051 – Telex: 37342 Kompass.

Drive, Chicago, Illionois 60601 – Telephone (312) 63074. Victor A. Jauch, Elmatex International, P.O. Box 34607, Los Angeles, Calif. 90034, USA – Telephone (213) 821-8581 – Telex: 18-1059. Canada: Colin H. MacCullocn, International Autority, Consultants Ltd., 915 Carlton Tower, 2 Carlton Street, Toronto 2 – Telephone (416) 364 2269. * Also subscription agents.

Printed in Great Britain by QB Ltd, Sheepen Place, Colchester, for the proprietors, Business Press International Ltd, Quadrant House, The Quadrant, Sutton, Surrey SM2 5AS. © Business Press International Ltd 1983. Wirelest World can be obtained abroad from the following: AUSTRALIA and NEW ZEALAND: Gordon & Gotch Ltd. INDIA: A. H. Wheeler & Co. CANADA: The Wm. Dawson Subscription Services Ltd; Gordon & Gotch Ltd. SOUTH AFRICA: Central News Agency Ltd; William Dawson & Son (SA) Ltd. UNITED STATES: Eastern News Distribution Inc., 14th Floor, 111 Eighth Avenue, New York, NY 10011.

ricanradiohistory con

"As it grew dark, the curtains remained undrawn and, with the darkness, the walls of my room slowly melted away to reveal in turn a favourite concert hall, a church, an intimate studio for solo voice, a rowdy jazz club, even an opera house, and finished with that patriotic indulgence from Philips "The Last Night of the Proms." ??

> Geoffrey Horn, writing in the evening at home with a pair of Quad ESL-63's.

Eighteen years of research development and dedication are embodied in the ESL-63 which sets new standards for low colouration, low distortion and controlled directivity and creates a little magic in the home.

The Quad dealers listed below have ESL-63's on permanent demonstration in convivial surroundings and will provide home demonstrations to potential customers. "Book your moment of revelation with one now" wrote Peter Herring, in Practical Hi-Fi June 1981.

For full details of the Quad range of products and the name and address of your nearest dealer contact; QUAD, Huntingdon, Cambs PE18 7DB. Telephone: (0480) 52561




ABERDEEN TELEMECH AUDIO VIDEO LTD., 23/29 MARISCHAL STREET. NORVAL BONNEY 0224 574248 • ALDERLEY EDGE ASTON AUDIO, 4 WEST STREET. DERKE ASTON -DARKE 0625 583 702 • BIRNINGHAM GRIFFINRADIO, 94 BRISTOL STREET. BOB GRIFFIND21 692 1359 • BOLTON STEREO.LCOTRICS, 203 ST.GEORGES ROAD.MKK WURRAY 0204 23093 • BRADFORD ERRICKS, FOTOSONICHOUSE, RAWSON SOUARE. JULIAN HOBSON027 43 09266 • BRIGHTON JEFFRIES HI-FI, 65 LONDON ROAD. JULIAN CHARMAN 0273 60931 • BRISTOL RAPORDE HI-FILTD., 52/54 GLOUDCESTER ROAD. MKK BANINNIG 0272 42709 • CAMBINGE STEVE BOXSHALL LUDIO, 41 VICTORIA ROAD. STEVE BOXSHALL LUDIO, 41 VICTORIA ROAD. STEVE BOXSHALL 2023 68305 • CARDIFF AUDIO EXCELLENCE, 13 KINSS ROAD, CANTON. TONY PEVELLE 0222 23655 • CHANDERS FORD HAMPSHIFE AUDIO, 8 HURSLEY ROAD. DAVID BLOCK 0421 52827 • CHICHESTER HIGH FIDELITY, 40 UTTLE LONDON BOS SHINGLER 0243 776402 • CHORLEY MONTOR SOUND, 54 CHAPEL STREET. BILL FILKINGTON 027 27 71935 • C.FOYDON SPALIDING ELECTRICAL LTD., 3524 / LOWER ADDISCOMER CAD. ERIC MCOUCEM 01-654 1237 • EASTDOURNE JEFFRIES HI-FI ALBERT PARADE, GREEN STREET KEVIN MAXIFELD 023 3138 • EASTCOTE LONDON SOUND, 26 GREED END ROAD. MKK SOLOMONS 01-668 9222 • EDINBURGHAUDIO ADDS, 526 601 • ROMONT 03 1565 701 • CPPING CHEWA 0500 ROME, 143 HIGH STREET. MEYN OSBORNE 0378 7424 • EXETER HOWARDS (EXETER) LTD. 90/91 SIDWELL STREET. CHIS AND WAYSON 03 043 71542 • HI-DUDERS FIREEL MEINTW OSBORNE 0378 7424 • EXETER HOWARDS (EXETER) LTD. 90/91 SIDWELL STREET. CHIS AND ROM 0343 571627 • HI-DUDINGTON FLUE CHORS CHURCH ONSTREET LACK LAWSON 001 221 257 • GAINSBY GE MANDERS, 2/4 EDWARD • STREET. GEORGE MANDERS 047 21339 • GUIDDFORD UNILETHI-R, 270HIGH STREET. BOB EUBANK 0433 71542 • HI-DUDERS FIREEL DHILD 200 CROSS CHURCH OSTS REET LACK LAWSON 001 221 257 • GAINSBY GE MANDERS, 2/4 EDWARD • STREET. GOORGE MANDERS 047 25139 • GUIDDFORD UNILETHI-R, 270HIGH STREET. BOB EUBANK 0438 71542 • HUDDERS FILEEL DHILD 200 CROSS CHURCH OSTS REET. JACK LAWSON 0041 221 257 • SHARDEV CASE • STREET. GOORGE MANDERS 047 25139 • GUIDDFORD UNILETHI-R, 200/ ARERDEEN TELEMECHALIDIO VIDEO LTD., 23/29 MARISCHAL STREET, NORVAL BONNEY 0224 574248 • ALDERLEY EDGE ASTON AUDIO, 4 WEST STREET, DEREK ASTON-DARKE 0625 583 702 • BIRMIN

Gramophone July 1981, of his first



QUAD is a registered trade mark.

WW-002 FOR FURTHER DETAILS




from

Look at these examples from our huge range.

Code	Description	Cat. Page	Retail Price Incl. VAT	Min. Trade Qnty.	Price Each for Min. Tr. Quantity excl. VAT	
XB54J	Aerial Rotator	25	£39.95	5	£29.00	
YGOOA	Ni-Cad AA 500mAh	26	£1.25	50	75p	
FB15R	Electrolytic 2.2uF 63V	90	10p	500	4.5p	
FB22Y	Electrolytic 10uF 25V	90	9p	1000	3.5p	
FB49D	Electrolytic 100uF 25V	90	14p	500	6.5p	
FB73Q	Electrolytic 470uF 25V	90	30p	250	12p	
FB83E	Electrolytic 1000uF 25V	90	40p	250	17p	
FB96E	Electrolytic 4700uF 25V	90	£1.25	50	58p	
YG41U	27MHz Rubber Duck	99	£4.75	25	£2.95	
XG13P	1.5m CB Aerial	99	£13.95	5	£8.45	
LB72P	2-Station Intercom	102	£8.75	10	£4.95	
HF85G	¹ / ₄ in. Jack Plug plastic barrel	142	19p	500	9p	
HF88V	¹ / ₄ in. Jack Plug stereo plastic barrel		28p	250	15p	
HF87U	¼in. Jack Plug metal barrel	142	39p	250	22p	
HF89W	¹ / ₄ in. Jack Plug stereo metal barrel	142	45p	250	28p	
RW67X	13A nylon Mains Plug British	157	79p	100	45p	
WL27E	LED 0.2in. Red	182	12p	500	6p	
WL28F	LED 0.2in. Green	182	19p	500	10p	
WL29G	LED 0.2in. Orange	182	33p	250	19p	
WL30H	LED 0.2in. Yellow	182	17p	500	9p	
RK07H	Panel Meter 100uA	197	£2.95	25	£1.95	
RK09K RK19V	Panel Meter 1mA Panel Meter VU	197 197	£2.95 £2.95	25 25	£1.95	
Y047B	Dual VU Meter	197	£2.95 £3.90	25	£1.95 £2.30	
YR84F	Professional Plugblock	201	£6.95	10	£4.95	
RX96E	20mm Fuse Holder	250	45p	250	24p	
M10R-M1M	Metal Film 0.4W 1% Resistor	262	2p	1000	1p	
FW00A-FW09K	Rotary Potentiometers linear	265	45p	250	32p	
FW21X-FW29G	Rotary Potentiometers log	265	45p	250	32p	
QL80B	1N4148	270	4p	1000	2p	
QL22Y	741C 8-pin DIL	270	23p	500	12p	
0H66W	NE555	270	21p	500	12p	
QQ06G	4164 64K dynamic RAM	271	£5.99	100	£3.84	
BL18U	DIL Socket 14-pin	336	11p	500	7.5p	
BL17T	DIL Socket 8-pin	336	9p	1000	4.5p	
WF14Q	Stereo Headphone with					
	slide volume controls	342	£7.99	10	£4.95	
FHOOA	Sub-min Toggle Switch SPDT	347	70p	100	45p	
FH04E	Sub-min Toggle Switch DPDT	347	99p	100	59p	
FF73Q-FF76H	Rotary Switch break before make	348	74p	100	46p	
FH42V-FH45Y	Rotary Switch make before break		70p	100	42p	
YW93B	1000 ohm per volt Multimeter	362	£4.85	25	£2.95	
YW68Y	20,000 ohm per volt Multimeter			_		
	with Transistor Tester	363	£16.25	5	£10.45	
BR75S	Box-joint Insulated 4½in. Cutters		£6.93	10	£4.45	
BR78K	Box-joint Insulated 4½in. Pliers	371	£5.72	10	' £3.95	
Retail prices guara	Retail prices guaranteed until 4th May 1983. Quantity prices shown are subject to change without					

Retail prices guaranteed until 4th May 1983. Quantity prices shown are subject to change without notice. Please check with us before ordering.

Most items in our catalogue are available at competitive trade prices; the bigger the quantity the better the price. If you find the example prices attractive, then contact us now with your requirements for a quotation. Phone Southend (0702) 552911 or write to us at P.O. Box 3, Rayleigh, Essex, SS6 8LR. Please ask for trade sales desk.



20

Copies of our catalogue are available in all branches of W.H. Smith, price £1.25. In case of difficulty, send £1.50 to our mail-order address. Overseas price £1.90.

Maplin Electronic Supplies Ltd.

All mail to P.O. Box 3, Rayleigh, Essex SS6 8LR. Tel. (0702) 552911. Shops at 159 King St., Hammersmith, W6. Tel. 01-748 0926. Lynton Square, Perry Barr, Birmingham. Tel: 021-356 7292. 284 London Road, Westcliff-on-Sea, Essex. Tel. (0702) 554000. Shops closed all day Monday. WW5/83

www.americanradiohistory.com